Ref.: SSE-0000078641

Page: 1/74

# COMMON CRITERIA SECURITY TARGET LITE

IAS ECC - Secure Signature Creation Device - CC Ideal Citiz

Reference: SSE-0000078641

Date: 2010-03-24



Ref.: SSE-0000078641

Page: 2/74

# **TABLE OF CONTENTS**

1	SEC	SECURITY TARGET INTRODUCTION4									
	1.1	SECU	RITY TARGET AND TOE REFERENCE	4							
	1.2	GENE	RAL OVERVIEW OF THE TARGET OF EVALUATION (TOE)	4							
		1.2.1	TOE Type								
		1.2.2	Usage and major security features of the TOE	5							
	1.3	TOE D	DESCRIPTION	7							
		1.3.1	TOE boundary	7							
		1.3.2	TOE architecture	7							
		1.3.3	TOE life cycle	8							
2	CC C	ONFOR	RMANCE CLAIM	11							
	2.1	CONF	ORMANCE WITH THE COMMON CRITERIA	11							
	2.2	CONF	ORMANCE WITH AN ASSURANCE PACKAGE	11							
	2.3	CONF	ORMANCE WITH A PROTECTION PROFILE	11							
		2.3.1	Protection Profile reference	11							
		2.3.2	Protection Profile Refinements	12							
		2.3.3	Protection Profile addition	12							
		2.3.4	Protection Profile Claims rationale	13							
	2.4	CONF	ORMANCE WITH THE CC SUPPORTING DOCUMENTS	13							
		2.4.1	Application of Attack Potential to Smartcards	13							
		2.4.2	Composite product evaluation for Smartcards and similar devices	14							
3	SEC	URITY F	PROBLEM DEFINITION	15							
	3.1	ASSE	TS	15							
	3.2	SUBJE	ECTS	15							
		3.2.1	Subjects Definition	15							
		3.2.2	Threat agents	16							
	3.3		ATS								
	3.4	ORGA	NISATIONAL SECURITY POLICIES	17							
	3.5	ASSUI	MPTIONS	18							
4	SEC	URITY (	OBJECTIVES	19							
	4.1	SECU	RITY OBJECTIVES FOR THE TOE	19							
	4.2	SECU	RITY OBJECTIVES FOR THE OPERATIONAL ENVIRONMENT	21							
	4.3	SECU	RITY OBJECTIVES RATIONALE	22							
		4.3.1	Security Objectives Coverage	22							
		4.3.2	Security Objectives Sufficiency	23							



Ref.: SSE-0000078641

Page: 3/74

5	EXT	ENDED	COMPONENTS DEFINITION	27
6	SEC	URITY F	REQUIREMENTS	28
	6.1	SECU	RITY FUNCTIONAL REQUIREMENTS	28
		6.1.1	TOE Security Functional Requirements	28
		6.1.2	Protection of the TSF (FPT)	41
		6.1.3	Security Functional Requirements for the IT Environment	46
		6.1.4	Security Functional Requirements for the Non-IT Environment	50
	6.2	SECU	RITY ASSURANCE REQUIREMENTS	51
		6.2.1	Rationale for Assurance Level 5 Augmented	51
		6.2.2	Rationale for TOE assurance requirements conformance to PPs [R8] & [R9]	52
	6.3	SECU	RITY REQUIREMENTS RATIONALE	53
		6.3.1	Security Requirement Coverage	53
		6.3.2	Security Requirements Sufficiency	55
		6.3.3	Dependency Rationale	59
		6.3.4	Security Requirements Grounding in Objectives	62
7	TOE	SUMMA	ARY SPECIFICATION	64
	7.1	SECU	RITY FUNCTIONALITY DESCRIPTION	64
		7.1.1	Chip security functionalities	64
		7.1.2	Low level security functionalities	65
		7.1.3	Operating system security functionalities	66
		7.1.4	Application manager security functionalities	66
		7.1.5	Application security functionalities	66
8	DEF	INITION	S, GLOSSARY AND ACRONYMS	68
	8.1	GLOS	SARY	68
	8.2	ACRO	NYMS	70
9	REF	ERENCI	E AND APPLICABLE DOCUMENTS	72
	9.1	REFE	RENCE DOCUMENTS	72
	9.2	APPLI	CABLE DOCUMENTS	74
Lis	st of	figur	es	
			al view of the SSCD	a
Fig	ure 2:	Architec	ture of the CC Ideal Citiz	8

Ref.: SSE-0000078641

Page: 4/74

# 1 SECURITY TARGET INTRODUCTION

### 1.1 SECURITY TARGET AND TOE REFERENCE

ST reference:

Title: IAS ECC - SECURE SIGNATURE CREATION DEVICE - CC

**IDEAL CITIZ** 

Security target identifier: SSE-0000078641

**TOE** reference:

Chip identifier: SB23YR48 Version B

TOE Identifier IDEAL/SB23YR48/1.4.5

Administration guidance: 0000064845-01 - IDEAL - AGD - IAS ECC PERSONALIZATION

GUIDANCE

User guidance: 0000065958-01 - IDeal - AGD - IAS ECC Operational user

guidance

**CC** compliance:

Version: 3.1

Assurance level: EAL5+ augmented with ALC\_DVS.2 and AVA\_VAN.5.

Chip certificate reference: ANSSI-2010/02

Protection Profile: PP SSCD Type 2 [R8] and Type 3 [R9]

# 1.2 GENERAL OVERVIEW OF THE TARGET OF EVALUATION (TOE)

### **1.2.1 TOE Type**

This security target specifies the functional and security assurance requirements applicable to the CC IDeal Citiz smart card. The CC IDeal Citiz is comprised of embedded software masked on a referenced IC and its cryptographic library.

The IC and the cryptographic library have been evaluated separately. The TOE evaluation is thus a composite evaluation of an embedded software on a certified IC with its cryptographic library.

The IAS application provides services responding to the new needs of the electronic administration (e-administration). In its operating environment, the IAS application especially offers electronic signature services, responding to the characteristics of a Secure Signature Creation Device (SSCD), in compliance with the European directive [R13]:

- Generation of an electronic signature key pair;
- Destruction of the electronic signature key pair;
- Loading of electronic signature private key;
- Electronic signature creation.



Ref.: SSE-0000078641

Page: 5/74

Note: as the card is a DUAL interface card, the IAS application provides its services over the contact and the contact less interface.

# 1.2.2 Usage and major security features of the TOE

The TOE is a secure signature-creation device (SSCD Type 2 and SSCD Type 3) according to Directive 1999/93/ec of the European parliament and of the council of 13 December 1999 on a Community framework for electronic signatures [R13]. The destruction of the SCD is mandatory before the TOE loads or generates a new pair SCD/SVD.

The TOE provides the following functions necessary for devices involved in creating qualified electronic signatures:

- 1) to generate the SCD and the correspondent signature-verification data (SVD) and
- 2) to create qualified electronic signatures:
  - a) after allowing for the data to be signed (DTBS) to be displayed correctly where the display function may either be provided by the TOE itself or by appropriate environment
  - b) using appropriate hash functions that are, according to **[R14]**, agreed as suitable for qualified electronic signatures
  - c) after appropriate authentication of the signatory by the TOE.
  - d) using appropriate cryptographic signature function that employs appropriate cryptographic parameters agreed as suitable according to [R14].

Signature generation by means of a SSCD Type 2 TOE requires that the SCD/SVD pair has been generated by and imported from a SSCD Type 1. Consequently, there is an interdependence where a SSCD Type 1 constitutes the environment of the TOE.

The TOE implements all IT security functionalities which are necessary to ensure the secrecy of the SCD. To prevent the unauthorised usage of the SCD the TOE provides user authentication and access control. To this end, the TOE may implement IT measures to support a trusted path to a trusted human interface device.

The SSCD protects the SCD during the whole life cycle as to be solely used in the signature-creation process by the legitimate signatory. The TOE will be initialised for the signatory's use by:

- 1) import of the SCD or generating a SCD/SVD pair,
- 2) personalisation for the signatory by means of the signatory's verification authentication data (VAD).

The SVD corresponding to the signatory's SCD will be included in the certificate of the signatory by the certificate-service-provider (CSP). The TOE will destroy the SCD if the SCD is no longer used for signature generation.

Ref.: SSE-0000078641

Page: 6/74

The TOE allows implementing a human interface for user authentication by a trusted human interface device connected via a trusted channel with the TOE.

Figure 1 shows the structural perspective of the TOE and its environment. The SSCD, i.e. the TOE, comprises the underlying hardware, the operating system (OS), the SCD/SVD generation, SCD storage and use, and signature-creation functionality. The SCA and the CGA (and possibly other applications) are part of the immediate environment of the TOE. They shall communicate with the TOE over a trusted channel, a trusted path for the human interface provided by the SCA, respectively.

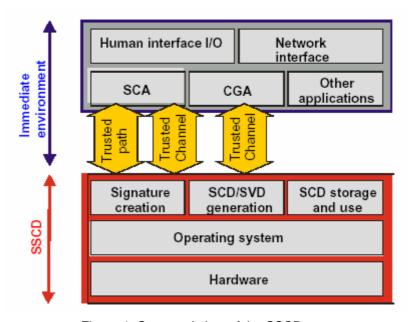


Figure 1: Structural view of the SSCD

**Application note 1**: This ST refers to qualified certificates as electronic attestation of the SVD corresponding to the signatory's SCD that is implemented by the TOE.

While the main application scenario of a SSCD will assume a qualified certificate to be used in combination with a SSCD, there still is a large benefit in the security when such SSCD is applied in other areas and such application is encouraged. This ST may as well be applied to environments where the certificates expressed as 'qualified certificates' in this ST do not fulfil the requirements laid down in Annex I and Annex II of the Directive [R13].

With this respect the notion of qualified certificates in this ST refers to the fact that when an instance of a SSCD is used with a qualified certificate, such use is from the technical point of view eligible for an electronic signature as referred to in Directive [R13], article 5, paragraph 1. As a consequence, this standard does not prevent a device itself from being regarded as a SSCD, even when used together with a non-qualified certificate.



Ref.: SSE-0000078641

Page: 7/74

### 1.3 TOE DESCRIPTION

# 1.3.1 TOE boundary

The Target Of Evaluation (TOE) is a DUAL (contact & contactless) integrated circuit chip.

The TOE boundary encompasses:

- The Operating System
- The IAS application
- The ST embedded crypto library: NesLib Version 3.0
- The ST chip: SB23YR48 Version B

### 1.3.2 TOE architecture

The TOE is embedding:

- the IAS application, which meets all the needs of the electronic administration and is compliant with **[R31]**. The IAS application may be instantiated several times,

The TOE allows any additional applets loading during its operational use.

Ref.: SSE-0000078641

Page: 8/74

The architecture of the CC IDeal Citiz is given in:

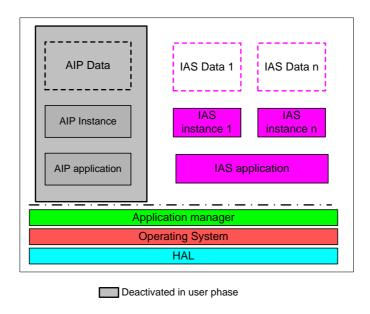


Figure 2: Architecture of the CC Ideal Citiz

# 1.3.3 TOE life cycle

The TOE is a smart card, whose life cycle may be divided into 7 phases:

### Phase 1 Development of the smart card embedded software

Sagem Sécurité is in charge of the development of the smart card integrated software and of the specification requirements for the initialisation of the integrated circuit.

### Phase 2 Integrated Circuit (IC) Development

STMicroelectronics designs the IC, develops the dedicated software IC and transmits the information, the software and the tools to the developer's embedded software (Sagem Sécurité), by protected verification and delivery procedures. From the integrated circuit, the dedicated software and the embedded software, they build the integrated circuit smart card data base, indispensable for creating the integrated circuit mask.

# Phase 3 Manufacture and test of the integrated circuit



Ref.: SSE-0000078641

Page: 9/74

STMicroelectronics is in charge of the production of the integrated circuit which occurs in three principal steps: manufacture, test and initialisation of the integrated circuit.

### Phase 4 Encapsulation and test of the integrated circuit

The integrated circuit packaging manufacturer in charge of packaging (encapsulation) and testing of the integrated circuit.

### Phase 5 Smart card product Finish

The smart card manufacturer in charge of finishing and testing the smart card.

### Phase 6 Smart card personalisation

The personaliser is in charge of personalising the smart card and performing final tests.

#### Phase 7 Smart card use

The smart card issuer is in charge of product delivery to the end user, as well as for the end of the life cycle.

The TOE life cycle as a SSCD is shown below. Basically, it consists of a development phase and the operational phase. This document refers to the operational phase which starts with personalisation including SCD/SVD generation and SCD import if necessary. This phase represents installation, generation, and start-up in the CC terminology. The main functionality in the usage phase is signature-creation including all supporting functionality (e.g., SCD storage and SCD use). The life cycle ends with the destruction of the SSCD.

Ref.: SSE-0000078641

Page: 10/74

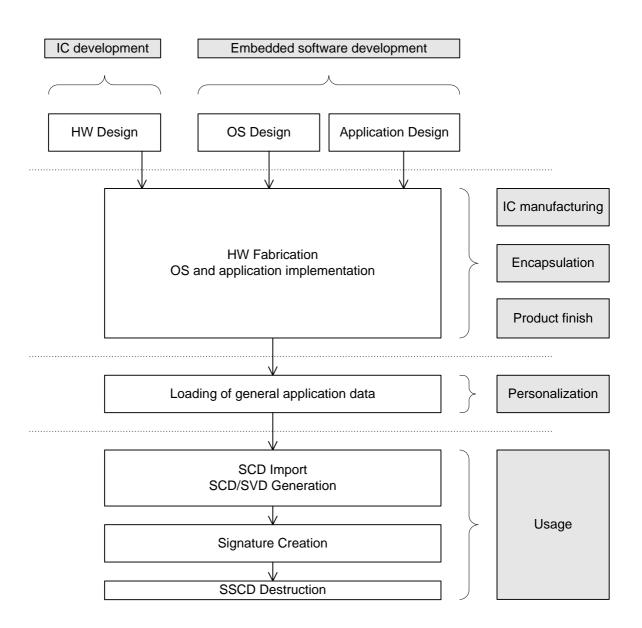


Figure 3: TOE life cycle

Ref.: SSE-0000078641

Page: 11/74

# 2 CC CONFORMANCE CLAIM

#### 2.1 CONFORMANCE WITH THE COMMON CRITERIA

This Security Target is compliant with Common Criteria v3.1 [R5], [R6]:

- Part 1 of the Common Criteria, Version 3.1, Release 1, dated September 2006 (see [R4])
- Part 2 of the Common Criteria, Version 3.1, Release 2, dated September 2007 (see [R5]),
- Part 3 of the Common Criteria, Version 3.1, Release 2, dated September 2007 (see [R6]),

#### as follows

- Part 2 extended,
- Part 3 conformant.

### 2.2 CONFORMANCE WITH AN ASSURANCE PACKAGE

The assurance level specified in the present security target and in its documentation is EAL 5 augmented by the following components defined in CC part 3 [R6]:

- ALC\_DVS.2,
- AVA\_VAN.5.

### 2.3 CONFORMANCE WITH A PROTECTION PROFILE

#### 2.3.1 Protection Profile reference

This Security Target is compliant with the SSCD Type 2 and SSCD Type 3 Protection Profiles [R8] & [R9].

However, as those PPs [R8] & [R9] are compliant with CC v2.1 [R1], [R2], [R3] and this ST is compliant with CC v3.1 [R4], [R5], [R6], some requirements from the PPs [R8] & [R9] have been updated to match CC v3.1 [R4], [R5], [R6]. A rationale on how the modified requirements still fulfil the PPs [R8] & [R9] requirements is given in §2.3.4 and §6.2.2.

Therefore this Security Target claims conformance to the PPs [R8] & [R9]:

- Protection Profile Secure Signature-Creation Device Type 2 Ref. PP0005, Version 1.04, 25
   July 2001
- Protection Profile Secure Signature-Creation Device Type 3 Ref. PP0006, Version 1.05, 25
   July 2001

Those PPs [R8] & [R9] are established by CEN/ISSS for use by the European Commission in accordance with the procedure laid down in Article 9 of the Directive 1999/93/ec of the European parliament and of the council of 13 December 1999 on a Community framework for electronic signatures [R13], as generally recognised standard for electronic-signature products in the Official Journal of the European Community.



Ref.: SSE-0000078641

Page: 12/74

The intent of those PPs [R8] & [R9] is to specify functional and assurance requirements defined in the Directive [R13], Annex III for secure signature-creation devices (SSCD) which is the target of evaluation (TOE). Member States shall presume that there is compliance with the requirements laid down in Annex III of the Directive [R13] when an electronic signature product is evaluated to a Security Target (ST) that is compliant with one or both of those PPs [R8] & [R9].

Those PPs [R8] & [R9] define the security requirements of a SSCD for the generation of signature-creation data (SCD) and the creation of qualified electronic signatures. The TOE may implement additional functions and security requirements e.g. for editing and displaying the data to be signed (DTBS), but these additional functions and security requirements are not subject of those PPs [R8] & [R9].

### 2.3.2 Protection Profile Refinements

No specific refinement was performed to the Protection Profile [R8] & [R9].

### 2.3.3 Protection Profile addition

The following threats are considered in addition to the threats listed in the PP ([R8] & [R9]):

- T.Tracking
- T.Skimming
- T.Listening

These additional threats are marked in italics in this ST.

The following objective is considered in addition to the objectives listed in the PPs ([R8] & [R9]):

- O.Privacy

This additional objective is marked in italics in this ST.

The following requirements are considered in addition to the requirements listed in the PPs ([R8] & [R9]):

- FCS\_COP.1/TDES (to cover the secure messaging)
- FCS\_COP.1/MAC (to cover the secure messaging)

Additional requirements are marked in italics in this ST.

The assignments of the following requirements have been augmented compared to those of the PPs [R8] & [R9], in order to cover the protection for communication in contactless mode:

- FIA\_UID.1
- FIA\_UAU.1

Augmentations are marked in italics inside the SFRs.



Ref.: SSE-0000078641

Page: 13/74

#### 2.3.4 Protection Profile Claims rationale

As the PPs SSCD [R8] & [R9] are compliant with CC v2.1, there is no specification about the type of conformance required (strict or demonstrable). Therefore, the goal of this Security Target is to be conformant to the PPs [R8] & [R9] in the sense of CC v2.

The differences between this Security Target security objectives and requirements and those of the PPs SSCD [R8] & [R9], to which conformance is claimed, have been identified and justified in each impacted chapter. They have been recalled in the previous section.

The TOE type defined in this security target is exactly the same than the one defined in the PPs [R8] & [R9]: an IC with embedded software, and the SSCD application conformant to the European directive [R13].

In the following, the statements of the security problem definition, the security objectives, and the security requirements are consistent with those of the PPs SSCD [R8] & [R9].

The security problem definition presented in chapter 3 clearly shows the additions to the security problem statement of the PPs.

The security objectives rationale presented in chapter 4.3 clearly identifies modifications and additions made to the rationale presented in the PPs SSCD [R8] & [R9].

Similarly, the security requirements rationale presented in chapter 6.3 has been updated with respect to the protection profile.

All PP requirements have been shown to be satisfied in the extended set of requirements whose completeness, consistency and soundness has been argued in the rationale sections of the present document.

Some assignments operations in the SFRs are determined in the PPs [R8] & [R9], some are left with unspecified values. Assignments made by the PPs [R8] & [R9] authors are marked as bold text, while assignments made by the ST author are marked as bold text and in italics.

### 2.4 CONFORMANCE WITH THE CC SUPPORTING DOCUMENTS

This security target address a smartcard TOE and therefore, the associated evaluation shall be performed in compliance with all CC mandatory supporting documents related to smartcard evaluations:

### 2.4.1 Application of Attack Potential to Smartcards

This document **[R20]** shall be used instead of the CEM [R7] when calculating the attack potential of the successful attack performed during AVA\_VAN analysis. This document impacts only the vulnerability analysis performed by the ITSEF, and is not detailed here.

Ref.: SSE-0000078641

Page: 14/74

### 2.4.2 Composite product evaluation for Smartcards and similar devices

This document **[R21]** shall be used in addition to the CC part 3 [R6] and to the CEM [R7]. This document specifies the additional information to be provided by a developer, and the additional checks to be performed by the ITSEF when performing a "composite evaluation". This is the case for the current TOE as the underlying IC SB23YR48 Version B is already evaluated and certified under the reference: ANSSI-2010/02. Therefore, the following additional assurance requirements apply for this TOE:

- ASE\_COMP.1 for the security target;
- ALC\_COMP.1 for the life cycle support;
- ADV\_COMP.1 for the development activity;
- ATE\_COMP.1 for the tests activity;
- AVA\_COMP.1 for the vulnerability assessment.

The "statement of compatibility" required by ASE\_COMP additional requirements can be found in this security target, chapter 8.

Ref.: SSE-0000078641

Page: 15/74

# 3 SECURITY PROBLEM DEFINITION

#### 3.1 ASSETS

#### SCD

Private key used to perform an electronic signature operation (confidentiality of the SCD must be maintained).

#### SVD

Public key linked to the SCD and used to perform an electronic signature verification (integrity of the SVD when it is exported must be maintained).

### **DTBS and DTBS-representation**

Set of data, or its representation which is intended to be signed (Their integrity must be maintained).

#### VAD

PIN entered by the End User to perform a signature operation (confidentiality and authenticity of the VAD as needed by the authentication method employed)

#### **RAD**

Reference PIN code used to identify and authenticate the End User (integrity and confidentiality of RAD must be maintained).

# Signature-creation function of the SSCD using the SCD

The quality of the function must be maintained so that it can participate to the legal validity of electronic signatures.

### **Electronic signature**

Unforgeability of electronic signatures must be assured.

# 3.2 SUBJECTS

### 3.2.1 Subjects Definition

#### S.User

End user of the TOE which can be identified as S.Admin or S.Signatory

### S.Admin

User who is in charge to perform the TOE initialisation, TOE personalisation or other TOE administrative functions.

### S.Signatory

User who holds the TOE and uses it on his own behalf or on behalf of the natural or legal person or entity he represents.

Ref.: SSE-0000078641

Page: 16/74

### 3.2.2 Threat agents

#### S.OFFCARD

Attacker. A human or a process acting on his behalf being located outside the TOE. The main goal of the S.OFFCARD attacker is to access Application sensitive information. The attacker has a high level potential attack and knows no secret.

### 3.3 THREATS

TOE threats	PP SSCD Type 2 threats	PP SSCD Type 3 threats	Additional threats
T.Hack_Phys	T.Hack_Phys	T.Hack_Phys	
T.SCD_Divulg	T.SCD_Divulg	T.SCD_Divulg	
T.SCD_Derive	T.SCD_Derive	T.SCD_Derive	
T.Sig_Forgery	T.Sig_Forgery	T.Sig_Forgery	
T.Sig_Repud	T.Sig_Repud	T.Sig_Repud	
T.SVD_Forgery	T.SVD_Forgery	T.SVD_Forgery	
T.DTBS_Forgery	T.DTBS_Forgery	T.DTBS_Forgery	
T.SigF_Misuse	T.SigF_Misuse	T.SigF_Misuse	
T.Tracking			T.Tracking
T.Skimming			T.Skimming
T.Listening			T.Listening

# T.Hack\_Phys Physical attacks through the TOE interfaces

An attacker interacts with the TOE interfaces to exploit vulnerabilities, resulting in arbitrary security compromises. This threat addresses all the assets.

### T.SCD\_Divulg Storing, copying, and releasing of the signature-creation data

An attacker can store, copy the SCD outside the TOE. An attacker can release the SCD during generation, storage and use for signature-creation in the TOE.

# T.SCD\_Derive Derive the signature-creation data

An attacker derives the SCD from public known data, such as SVD corresponding to the SCD or signatures created by means of the SCD or any other data communicated outside the TOE, which is a threat against the secrecy of the SCD.

### T.Sig\_Forgery Forgery of the electronic signature

An attacker forges the signed data object maybe together with its electronic signature created by the TOE and the violation of the integrity of the signed data object is not detectable by the signatory or by third parties. The signature generated by the TOE is subject to deliberate attacks by experts possessing a high attack potential with advanced knowledge of security principles and concepts employed by the TOE.

### T.Sig\_Repud Repudiation of signatures



Ref.: SSE-0000078641

Page: 17/74

If an attacker can successfully threaten any of the assets, then the non repudiation of the electronic signature is compromised. The signatory is able to deny having signed data using the SCD in the TOE under his control even if the signature is successfully verified with the SVD contained in his unrevoked certificate.

### T.SVD\_Forgery Forgery of the signature-verification data

An attacker forges the SVD presented by the TOE. This result in loss of SVD integrity in the certificate of the signatory.

### T.DTBS\_Forgery Forgery of the DTBS-representation

An attacker modifies the DTBS-representation sent by the SCA. Thus the DTBS-representation used by the TOE for signing does not match the DTBS the signatory intends to sign.

### T.SigF\_Misuse Misuse of the signature-creation function of the TOE

An attacker misuses the signature-creation function of the TOE to create SDO for data the signatory has not decided to sign. The TOE is subject to deliberate attacks by experts possessing a high attack potential with advanced knowledge of security principles and concepts employed by the TOE.

### T.Tracking Remote tracking of the TOE

An attacker tries to trace the movement of the TOE by identifying remotely the TOE by establishing or listening a communication through the contactless communication interface.

# T.Skimming Remote unauthorized disclosure of TOE data

An attacker tries to read parts of data stored in the TOE via the contactless interface.

### T.Listening Listening of contactless communications

An attacker listens exchanges between the TOE and an authorized terminal communicating using the contactless interface in order to get the exchanged data.

### 3.4 ORGANISATIONAL SECURITY POLICIES

TOE OSP	PP SSCD Type 2 OSP	PP SSCD Type 3 OSP
P.CSP_QCERT	P.CSP_QCERT	P.CSP_Qcert
P.QSign	P.QSign	P.QSign
P.Sigy_SSCD	P.Sigy_SSCD	P.Sigy_SSCD

# P.CSP\_Qcert Qualified certificate

The CSP uses a trustworthy CGA to generate the qualified certificate for the SVD generated by the SSCD. The qualified certificates contains at least the elements defined in Annex I of the Directive, i.e., inter alia the name of the signatory and the SVD matching the SCD implemented in the TOE under sole control of the signatory. The CSP ensures that the use of the TOE is evident with signatures through the certificate or other publicly available information.



Ref.: SSE-0000078641

Page: 18/74

### P.QSign Qualified electronic signatures

The signatory uses a signature-creation system to sign data with qualified electronic signatures. The DTBS are presented to the signatory by the SCA. The qualified electronic signature is based on a qualified certificate and is created by a SSCD.

### P.Sigy\_SSCD TOE as secure signature-creation device

The TOE implements and stores the SCD used for signature creation under sole control of the signatory. The SCD used for signature generation can practically occur only once.

### 3.5 ASSUMPTIONS

TOE assumptions	PP SSCD Type 2 assumptions	PP SSCD Type 3 assumptions
A.CGA	A.CGA	A.CGA
A.SCA	A.SCA	A.SCA
A.SCD_Generate	A.SCD_Generate	

# A.CGA Trustworthy certification-generation application

The CGA protects the authenticity of the signatory's name and the SVD in the qualified certificate by an advanced signature of the CSP.

# A.SCA Trustworthy signature-creation application

The signatory uses only a trustworthy SCA. The SCA generates and sends the DTBS-representation of data the signatory wishes to sign in a form appropriate for signing by the TOE.

### A.SCD\_Generate Trustworthy SCD/SVD generation

If a party other than the signatory generates the SCD/SVD-pair of a signatory, then

- this party will use a SSCD for SCD/SVD-generation,
- confidentiality of the SCD will be guaranteed until the SCD is under the sole control of the signatory and
- the SCD will not be used for signature-creation until the SCD is under the sole control of the signatory.
- The generation of the SCD/SVD is invoked by authorised users only
- The SSCD Type1 ensures the authenticity of the SVD it has created an exported

Ref.: SSE-0000078641

Page: 19/74

# **4 SECURITY OBJECTIVES**

This section identifies and defines the security objectives for the TOE and its environment. Security objectives reflect the stated intent and counter the identified threats, as well as comply with the identified organisational security policies and assumptions.

### 4.1 SECURITY OBJECTIVES FOR THE TOE

TOE objectives	PP SSCD Type 2	PP SSCD Type 3	Additional objectives
	objectives	objectives	
OT.EMSEC_DESIGN	OT.EMSEC_DESIGN	OT.EMSEC_DESIGN	
OT.LIFECYCLE_SECURIT	OT.LIFECYCLE_SECURI	OT.LIFECYCLE_SECURI	
Υ	TY	TY	
OT.SCD_SECRECY	OT.SCD_SECRECY	OT.SCD_Secrecy	
OT.SCD_SVD_Corresp	OT.SCD_SVD_Corresp	OT.SCD_SVD_Corresp	
OT.SVD_Auth_TOE	OT.SVD_Auth_TOE	OT.SVD_Auth_TOE	
OT.Tamper_ID	OT.Tamper_ID	OT.Tamper_ID	
OT.Tamper_Resistance	OT.Tamper_Resistance	OT.Tamper_Resistance	
OT.SCD_Transfer	OT.SCD_Transfer		
OT.Init		OT.Init	
OT.SCD_Unique		OT.SCD_Unique	
OT.DTBS_Integrity_TOE	OT.DTBS_Integrity_TOE	OT.DTBS_Integrity_TOE	
OT.Sigy_SigF	OT.Sigy_SigF	OT.Sigy_SigF	
OT.Sig_Secure	OT.Sig_Secure	OT.Sig_Secure	
O.Privacy			O.Privacy

### OT.EMSEC\_Design

### Provide physical emanations security

Design and build the TOE in such a way as to control the production of intelligible emanations within specified limits.

### OT.Lifecycle\_Security Lifecycle security

The TOE shall detect flaws during the initialisation, personalisation and operational usage. The TOE shall provide safe destruction techniques for the SCD in case of re-import and in case of regeneration.

# OT.SCD\_Secrecy Secrecy of the signature-creation data

The secrecy of the SCD (used for signature generation) is reasonably assured against attacks with a high attack potential.

### OT.SCD\_SVD\_Corresp Correspondence between SVD and SCD

The TOE shall ensure the correspondence between the SVD and the SCD. The TOE shall verify on demand the correspondence between the SCD stored in the TOE and the SVD if it has been sent to the TOE.

### OT.SVD\_Auth\_TOE

TOE ensures authenticity of the SVD



Ref.: SSE-0000078641

Page: 20/74

The TOE provides means to enable the CGA to verify the authenticity SVD that has been exported by that TOE.

### OT.Tamper\_ID Tamper detection

The TOE provides system features that detect physical tampering of a system component, and use those features to limit security breaches.

### OT.Tamper\_Resistance Tamper resistance

The TOE prevents or resists physical tampering with specified system devices and components.

### OT.SCD\_Transfer Secure transfer of SCD between SSCD

The TOE shall ensure the confidentiality of the SCD transferred between SSCDs.

### OT.Init SCD/SVD generation

The TOE provides security features to ensure that the generation of the SCD and the SVD is invoked by authorised users only.

### OT.SCD\_Unique Uniqueness of the signature-creation data

The TOE shall ensure the cryptographic quality of the SCD/SVD pair for the qualified electronic signature. The SCD used for signature generation can practically occur only once and cannot be reconstructed from the SVD. In that context 'practically occur once' means that the probability of equal SCDs is negligible low.

### OT.DTBS\_Integrity\_TOE Verification of the DTBS-representation integrity

The TOE shall verify that the DTBS-representation received from the SCA has not been altered in transit between the SCA and the TOE. The TOE itself shall ensure that the DTBS-representation is not altered by the TOE as well. Note, that this does not conflict with the signature-creation process where the DTBS itself could be hashed by the TOE.

### OT.Sigy\_SigF Signature generation function for the legitimate signatory only

The TOE provides the signature generation function for the legitimate signatory only and protects the SCD against the use of others. The TOE shall resist attacks with high attack potential.

# OT.Sig\_Secure Cryptographic security of the electronic signature

The TOE generates electronic signatures that cannot be forged without knowledge of the SCD through robust encryption techniques. The SCD cannot be reconstructed using the electronic signatures. The electronic signatures shall be resistant against these attacks, even when executed with a high attack potential.

### O.Privacy Protection of TOE identification and of stored data

During the TOE operational use phase, when communicating using the contactless interface, the TOE shall disclose identification data or data stored on the card only to a successfully authenticated



Ref.: SSE-0000078641

Page: 21/74

terminal through a communication channel that protects data from disclosure to an unauthorized third party.

### 4.2 SECURITY OBJECTIVES FOR THE OPERATIONAL ENVIRONMENT

TOE objectives for the environment	objectives for the environment	objectives for the environment
OE.SCD_SVD_CORRESP	OE.SCD_SVD_CORRESP	
OE.SCD_TRANSFER	OE.SCD_TRANSFER	
OE.SCD_UNIQUE	OE.SCD_UNIQUE	
OE.CGA_QCERT	OE.CGA_QCERT	OE.CGA_QCERT
OE.SVD_AUTH_CGA	OE.SVD_AUTH_CGA	OE.SVD_AUTH_CGA
OE.HI_VAD	OE.HI_VAD	OE.HI_VAD
OE.SCA_Data_Intend	OE.SCA_Data_Intend	OE.SCA_Data_Intend

### OE.SCD\_SVD\_Corresp Correspondence between SVD and SCD

The SSCD Type1 shall ensure the correspondence between the SVD and the SCD. The SSCD Type1 shall verify the correspondence between the SCD sent to the TOE and the SVD sent to the CGA or TOE.

### OE.SCD Transfer Secure transfer of SCD between SSCD

The SSCD Type1 shall ensure the confidentiality of the SCD transferred to the TOE. The SSCD Type1 shall prevent the export of a SCD that already has been used for signature generation by the SSCD Type2. The SCD shall be deleted from the SSCD Type1 whenever it is exported into the TOE.

# OE.SCD\_Unique Uniqueness of the signature-creation data

The SSCD Type1 shall ensure the cryptographic quality of the SCD/SVD pair for the qualified electronic signature. The SCD used for signature generation can practically occur only once and cannot be reconstructed from the SVD. In that context 'practically occur once' means that the probability of equal SCDs is negligible low.

### OE.CGA\_Qcert Generation of qualified certificates

The CGA generates qualified certificates which include inter alia

- (a) the name of the signatory controlling the TOE,
- (b) the SVD matching the SCD implemented in the TOE under sole control of the signatory,
- (c) the advanced signature of the CSP.

### OE.SVD Auth CGA CGA verifies the authenticity of the SVD

The CGA verifies that the SSCD is the sender of the received SVD and the integrity of the received SVD. The CGA verifies the correspondence between the SCD in the SSCD of the signatory and the SVD in the qualified certificate.

Ref.: SSE-0000078641

Page: 22/74

### OE.HI\_VAD Protection of the VAD

If an external device provides the human interface for user authentication, this device will ensure confidentiality and integrity of the VAD as needed by the authentication method employed.

#### 

The SCA

- generates the DTBS-representation of the data that has been presented as DTBS and which the signatory intends to sign in a form which is appropriate for signing by the TOE,
- sends the DTBS-representation to the TOE and enables verification of the integrity of the DTBS-representation by the TOE
- attaches the signature produced by the TOE to the data or provides it separately.

#### 4.3 SECURITY OBJECTIVES RATIONALE

### 4.3.1 Security Objectives Coverage

Table 4-1 provides the mapping of the security objectives for the TOE.

	OT.EMSEC_Design	OT.Lifecycle_Security	OT.SCD_Transfer	OT.SCD_Secrecy	OT.SCD_SVD_Corresp	OT.SVD_Auth_TOE	OT.Tamper_ID	OT.Tamper_Resistance	OT.DTBS_Integrity_TOE	OT.Sigy_SigF	OT.Sig_Secure	OT.Init	OT.SCD_Unique	OT.Privacy	OE.SCD_SVD_Corresp	OE.SCD_Transfer	OE.SCD_Unique	OE.CGA_Qcert	OE.SVD_Auth_CGA	OE.HI_VAD	OE.SCA_Data_Intend
T.Hack_Phys	Χ			Χ			Χ	Χ													
T.SCD_Divulg			Χ	Χ												Χ					
T.SCD_Derive											Χ		Χ				Χ				
T.SVD_Forgery						Χ													Χ		
T.DTBS_Forgery									Χ												Х
T.SigF_Misuse									Χ	Χ										Χ	Х
T.Sig_Forgery	Χ	Χ	Χ	Χ	Χ	Χ	Χ	Χ			Χ				Χ	Χ		Χ	Χ		Χ
T.Sig_Repud	Χ	Χ	Χ	Χ	Χ	Χ	Χ	Χ	Χ	Χ	Χ		Χ		Χ	Χ	Χ	Χ	Χ		Х
T.Tracking														Χ							
T.Skimming														Χ							
T.Listening														Χ							
A.SCD_Generat															Х	Х	Х				
e																					<del>                                     </del>
A.CGA																		Х	Х		
A.SCA																					Χ
P.CSP_Qcert					Х										Х			Х			
P.QSign										Χ	Χ							Χ			Χ



Ref.: SSE-0000078641 Page: 23/74

Table 4-1: Security Environment to Security Objectives Mapping

# 4.3.2 Security Objectives Sufficiency

### 4.3.2.1 POLICIES AND SECURITY OBJECTIVE SUFFICIENCY

**P.CSP\_QCert (CSP generates qualified certificates)** establishes the qualified certificate for the signatory and provides that the SVD matches the SCD that is implemented in the SSCD under sole control of this signatory. P.CSP\_QCert is addressed by the TOE by OT.SCD\_SVD\_Corresp and OE.SCD\_SVD\_Corresp concerning the correspondence between the SVD and the SCD, in the TOE IT environment, by OE.CGA\_QCert for generation of qualified certificates by the CGA, respectively.

**P.QSign (Qualified electronic signatures)** provides that the TOE and the SCA may be employed to sign data with qualified electronic signatures, as defined by the Directive **[R13]**, article 5, paragraph 1. Directive **[R13]**, recital (15) refers to SSCDs to ensure the functionality of advanced signatures. The requirement of qualified electronic signatures being based on qualified certificates is addressed by OE.CGA\_QCert. OE.SCA\_Data\_Intend provides that the SCA presents the DTBS to the signatory and sends the DTBS-representation to the TOE. OT.Sig\_Secure and OT.Sigy\_SigF address the generation of advanced signatures by the TOE.

**P.Sigy\_SSCD** (TOE as secure signature-creation device) establishes the TOE as secure signature-creation device of the signatory with practically unique SCD. This is addressed by OT.Sigy\_SigF ensuring that the SCD is under sole control of the signatory and OE.SCD\_Unique (if SCD is imported) or OT.SCD\_Unique (if SCD/SVD pair is generated) ensuring the cryptographic quality of the SCD/SVD pair for the qualified electronic signature. OT.Init provides that generation of the SCD/SVD pair is restricted to authorised users.

### 4.3.2.2 THREATS AND SECURITY OBJECTIVE SUFFICIENCY

**T.Hack\_Phys (Exploitation of physical vulnerabilities)** deals with physical attacks exploiting physical vulnerabilities of the TOE. OT.SCD\_Secrecy preserves the secrecy of the SCD. Physical attacks through the TOE interfaces or observation of TOE emanations are countered by



Ref.: SSE-0000078641

Page: 24/74

OT.EMSEC\_Design. OT.Tamper\_ID and OT.Tamper\_Resistance counter the threat T.Hack\_Phys by detecting and by resisting tamper attacks.

**T.SCD\_Divulg (Storing and copying and releasing of the signature-creation data)** addresses the threat against the legal validity of electronic signature due to storage and copying of SCD outside the TOE, as expressed in the Directive **[R13]**, recital (18). This threat is countered by OT.SCD\_Secrecy which assures the secrecy of the SCD used for signature generation. OT.SCD\_Transfer and OE.SCD\_Transfer ensure the confidentiality of the SCD transferred between SSCDs.

**T.SCD\_Derive (Derive the signature-creation data)** deals with attacks on the SCD via public known data produced by the TOE. This threat is countered by OE.SCD\_Unique (if SCD is imported) or by OT.SCD\_Unique (if SCD/SVD pair is generated) that provides cryptographic secure generation of the SCD/SVD-pair. OT.Sig\_Secure ensures cryptographic secure electronic signatures.

**T.DTBS\_Forgery (Forgery of the DTBS-representation)** addresses the threat arising from modifications of the DTBS-representation sent to the TOE for signing which then does not correspond to the DTBS-representation corresponding to the DTBS the signatory intends to sign. The TOE counters this threat by the means of OT.DTBS\_Integrity\_TOE by verifying the integrity of the DTBS-representation. The TOE IT environment addresses T.DTBS\_Forgery by the means of OE.SCA\_Data\_Indent.

T.SigF\_Misuse (Misuse of the signature-creation function of the TOE) addresses the threat of misuse of the TOE signature-creation function to create SDO by others than the signatory to create SDO for data the signatory has not decided to sign, as required by the Directive [R13], Annex III, paragraph 1, literal (c). This threat is addressed by the OT.Sigy\_SigF (Signature generation function for the legitimate signatory only), OE.SCA\_Data\_Intend (Data intended to be signed), OT.DTBS\_Integrity\_TOE (Verification of the DTBS-representation integrity), and OE.HI\_VAD (Protection of the VAD) as follows: OT.Sigy\_SigF ensures that the TOE provides the signature-generation function for the legitimate signatory only. OE.SCA\_Data\_Intend ensures that the SCA sends the DTBS-representation only for data the signatory intends to sign. The combination of OT.DTBS\_Integrity\_TOE and OE.SCA\_Data\_Intend counters the misuse of the signature generation function by means of manipulation of the channel between the SCA and the TOE. If the SCA provides the human interface for the user authentication, OE.HI\_VAD provides confidentiality and integrity of the VAD as needed by the authentication method employed.

T.Sig\_Forgery (Forgery of the electronic signature) deals with non-detectable forgery of the electronic signature. This threat is in general addressed by OT.Sig Secure (Cryptographic security of the electronic signature), OE.SCA\_Data\_Intend (SCA sends representation of data intended to be OE.CGA QCert (Generation of qualified certificates), OT.SCD SVD Corresp signed), (Correspondence between SVD and SCD), OT.SVD Auth TOE (TOE ensures authenticity of the SVD), OE.SVD\_Auth\_CGA (CGA proves the authenticity of the SVD), OT.SCD\_Secrecy (Secrecy of the signature-creation data), OT.SCD Transfer (Secure transfer of SCD between SSCD), OT.EMSEC Design (Provide physical emanations security), OT.Tamper ID (Tamper detection), OT.Tamper\_Resistance (Tamper resistance) and OT.Lifecycle\_Security (Lifecycle security), as follows: OT.Sig Secure ensures by means of robust encryption techniques that the signed data and



Ref.: SSE-0000078641

Page: 25/74

the electronic signature are securely linked together. OE.SCA\_Data\_Intend provides that the methods used by the SCA (and therefore by the verifier) for the generation of the DTBS-representation is appropriate for the cryptographic methods employed to generate the electronic signature. The combination of OE.CGA\_QCert, OT.SCD\_SVD\_Corresp, OT.SVD\_Auth\_TOE, and OE.SVD\_Auth\_CGA provides the integrity and authenticity of the SVD that is used by the signature verification process. OT.Sig\_Secure, OT.SCD\_Secrecy, OT.SCD\_Transfer, OT.EMSEC\_Design, OT.Tamper\_ID, OT.Tamper\_Resistance, and OT.Lifecycle\_Security ensure the confidentiality of the SCD implemented in the signatory's SSCD and thus prevent forgery of the electronic signature by means of knowledge of the SCD.

T.Sig Repud (Repudiation of electronic signatures) deals with the repudiation of signed data by the signatory, although the electronic signature is successfully verified with the SVD contained in his un-revoked certificate. This threat is in general addressed by OE.CGA\_Qcert (Generation of qualified certificates), OT.SVD Auth TOE (TOE ensures authenticity of the SVD), OE.SVD Auth CGA (CGA proves the authenticity of the SVD), OT.SCD\_SVD\_Corresp (Correspondence between SVD and SCD), OE\_SCD\_Unique or OT.SCD\_Unique (Uniqueness of the signature-creation data), OT.SCD\_Transfer (Secure transfer of SCD between SSCD), OT.SCD\_Secrecy (Secrecy of the signature-creation data), OT.EMSEC\_Design (Provide physical emanations security), OT.Tamper\_ID (Tamper detection), OT.Tamper Resistance (Tamper resistance), OT.Lifecycle Security (Lifecycle security), OT.Sigy\_SigF (Signature generation function for the legitimate signatory only), OT.Sig\_Secure (Cryptographic security of the electronic signature), OE.SCA\_Data\_Intend (SCA sends representation of data intended to be signed) and OT.DTBS Integrity TOE (Verification of the DTBS-representation integrity). OE.CGA\_QCert ensures qualified certificates which allow to identify the signatory and thus to extract the SVD of the signatory. OE.CGA\_QCert, OT.SVD\_Auth\_TOE and OE.SVD Auth CGA ensure the integrity of the SVD. OE.CGA QCert and OT.SCD SVD Corresp ensure that the SVD in the certificate correspond to the SCD that is implemented by the SSCD of the signatory. OE SCD Unique or OT.SCD Unique provides that the signatory's SCD can practically OT.Sig Secure, OT.SCD Transfer, OT.SCD Secrecy, OT.Tamper\_Resistance, OT.EMSEC\_Design, and OT.Lifecycle\_Security ensure the confidentiality of the SCD implemented in the signatory's SSCD. OT.Sigy\_SigF provides that only the signatory may use the TOE for signature generation. OT.Sig Secure ensures by means of robust cryptographic techniques that valid electronic signatures may only be generated by employing the SCD corresponding to the SVD that is used for signature verification and only for the signed data. OE.SCA\_Data\_Intend and OT.DTBS\_Integrity\_TOE ensure that the TOE generates electronic signatures only for DTBS-representations which the signatory has decided to sign as DTBS.

**T.SVD\_Forgery (Forgery of the signature-verification data)** deals with the forgery of the SVD exported by the TOE to the CGA for the generation of the certificate. T.SVD\_Forgery is addressed by OT.SVD\_Auth\_TOE which ensures that the TOE sends the SVD in a verifiable form to the CGA, as well as by OE.SVD\_Auth\_CGA which provides verification of SVD authenticity by the CGA.

**T.Tracking (Remote tracking of the TOE)** is met by O.Privacy, as O.Privacy does not allow the TOE to identify itself to an unknown terminal, therefore an attacker will not be able to identify and track a dedicated TOE.



Ref.: SSE-0000078641

Page: 26/74

**T.Skimming (Remote unauthorized disclosure of TOE data)** is met by O.Privacy because O.Privacy forbids to disclose data stored on the TOE to an unauthorized terminal, therefore an attacker will not be able to access to data stored on the TOE.

**T.Listening (Listening of contactless communications)** is met by O. Privacy because O.Privacy protects data exchanged between the TOE and an authorized terminal from disclosure to an unauthorized third party.

### 4.3.2.3 ASSUMPTIONS AND SECURITY OBJECTIVE SUFFICIENCY

**A.SCD\_Generate (Trustworthy SCD/SVD generation)** establishes a trustworthy SCD/SVD pair. This requires that the SCD must be unique, objective met by OE.SCD\_Unique, that the SCD and the SVD must correspond, objective met by OE.SCD\_SVD\_Corresp. The secrecy of the SCD must be maintained while it is transferred to the TOE before being deleted, OE.SCD\_Transfer.

**A.SCA (Trustworthy signature-creation application)** establishes the trustworthiness of the SCA according to the generation of DTBS-representation. This is addressed by OE.SCA\_Data\_Intend (Data intended to be signed) which ensures that the SCA generates the DTBS-representation of the data that has been presented to the signatory as DTBS and which the signatory intends to sign in a form which is appropriate for being signed by the TOE.

**A.CGA** (Trustworthy certification-generation application) establishes the protection of the authenticity of the signatory's name and the SVD in the qualified certificate by the advanced signature of the CSP by means of the CGA. This is addressed by OE.CGA\_QCert (Generation of qualified certificates) which ensures the generation of qualified certificates and by OE.SVD\_Auth\_CGA (CGA proves the authenticity of the SVD) which ensures the verification of the integrity of the received SVD and the correspondence between the SVD and the SCD that is implemented by the SSCD of the signatory.

Ref.: SSE-0000078641

Page: 27/74

# 5 EXTENDED COMPONENTS DEFINITION

The additional family FPT\_EMSEC (TOE Emanation) of the Class FPT (Protection of the TSF) is defined here to describe the IT security functional requirements of the TOE. The TOE shall prevent attacks against the SCD and other secret data where the attack is based on external observable physical phenomena of the TOE. Examples of such attacks are evaluation of TOE's electromagnetic radiation, simple power analysis (SPA), differential power analysis (DPA), timing attacks, etc. This family describes the functional requirements for the limitation of intelligible emanations.

Family behaviour

This family defines requirements to mitigate intelligible emanations.

Component levelling: FPT\_EMSEC TOE Emanation ------1

FPT\_EMSEC.1 TOE Emanation has two constituents:

- FPT\_EMSEC.1.1 Limit of Emissions requires to not emit intelligible emissions enabling access to TSF data or user data.
- FPT\_EMSEC.1.2 Interface Emanation requires not emit interface emanation enabling access to TSF data or user data.

Management: FPT\_EMSEC.1

There are no management activities foreseen.

Audit: FPT\_EMSEC.1

There are no action defined to be auditable.

### FPT EMSEC.1 TOE Emanation

FPT_EMSEC.1.1	The TOE shall not emit [assignment: types of emissions] in excess of [assignment: specified limits] enabling access to [assignment: list of types of TSF data] and [assignment: list of types of user data].
FPT_EMSEC.1.2	The TSF shall ensure [assignment: type of users] are unable to use the following interface [assignment: type of connection] to gain access to [assignment: list of types of TSF data] and [assignment: list of types of user data].

Hierarchical to: No other components.

Dependencies: No other components.

Ref.: SSE-0000078641

Page: 28/74

# **6 SECURITY REQUIREMENTS**

This chapter gives the security functional requirements and the security assurance requirements for the TOE and the environment.

Security functional requirements components given in section 6.1.1, excepting FPT\_EMSEC.1 which is explicitly stated, are drawn from Common Criteria part 2 [R5]. Some security functional requirements represent extensions to [R5].

Operations for assignment, selection and refinement have been made. Some operations in the SFRs are determined in the PPs [R8] & [R9], some are let with unspecified values. Assignments made by the PPs [R8] & [R9] authors are marked as bold text, while assignments made by the ST author are marked as bold text and in italics.

The TOE security assurance requirements statement given in section 6.2 is drawn from the security assurance components from Common Criteria part 3 [R6].

Section 6.1.3 identifies the IT security requirements that are to be met by the IT environment of the TOE.

The non-IT environment is described in section 6.1.4.

# 6.1 SECURITY FUNCTIONAL REQUIREMENTS

6.1.1 TOE Security Functional Requirements

TOE SFR	PP SSCD type 2 SFR	PP SSCD type 3 SFR	Additional SFR
	Cryptog	raphic support	
FCS_CKM.1		FCS_CKM.1	
FCS_CKM.4	FCS_CKM.4	FCS_CKM.4	
FCS_COP.1	FCS_COP.1	FCS_COP.1	FCS_COP.1
	USER DA	TA PROTECTION	
FDP_ACC.1	FDP_ACC.1	FDP_ACC.1	
FDP_ACF.1	FDP_ACF.1	FDP_ACF.1	
FDP_ETC.1	FDP_ETC.1	FDP_ETC.1	
FDP_ITC.1	FDP_ITC.1	FDP_ITC.1	
FDP_RIP.1	FDP_RIP.1	FDP_RIP.1	
FDP_SDI.2	FDP_SDI.2	FDP_SDI.2	
FDP_UCT.1	FDP_UCT.1		
FDP_UIT.1	FDP_UIT.1	FDP_UIT.1	
	IDENTIFICATION	AND AUTHENTICATION	
FIA_AFL.1	FIA_AFL.1	FIA_AFL.1	



Ref.: SSE-0000078641 Page: 29/74

TOE SFR	PP SSCD type 2 SFR	PP SSCD type 3 SFR	Additional SFR
FIA_ATD.1	FIA_ATD.1	FIA_ATD.1	
FIA_UAU.1	FIA_UAU.1	FIA_UAU.1	FIA_UAU.1
FIA_UID.1	FIA_UID.1	FIA_UID.1	FIA_UID.1
	SECURIT	Y MANAGEMENT	
FMT_MOF.1	FMT_MOF.1	FMT_MOF.1	
FMT_MSA.1	FMT_MSA.1	FMT_MSA.1	
FMT_MSA.2	FMT_MSA.2	FMT_MSA.2	
FMT_MSA.3	FMT_MSA.3	FMT_MSA.3	
FMT_MTD.1	FMT_MTD.1	FMT_MTD.1	
FMT_SMR.1	FMT_SMR.1	FMT_SMR.1	
	Protect	tion of the TSF	
	FPT_AMT.1	FPT_AMT.1	
FPT_EMSEC.1	FPT_EMSEC.1	FPT_EMSEC.1	
FPT_FLS.1	FPT_FLS.1	FPT_FLS.1	
FPT_PHP.1	FPT_PHP.1	FPT_PHP.1	
FPT_PHP.3	FPT_PHP.3	FPT_PHP.3	
FPT_TST.1	FPT_TST.1	FPT_TST.1	
	TRUSTED F	PATHS/CHANNELS	
FTP_ITC.1	FTP_ITC.1	FTP_ITC.1	
FTP_TRP.1	FTP_TRP.1	FTP_TRP.1	

FPT\_AMT.1 is removed according to Common Criteria 3.1 R2 [R4].

# 6.1.1.1 CRYPTOGRAPHIC SUPPORT (FCS)

# 6.1.1.1.1 CRYPTOGRAPHIC KEY GENERATION (FCS\_CKM.1)

# FCS\_CKM.1 Cryptographic key generation

FCS_CKM.1.1	The TSF shall generate cryptographic keys in accordance with a specified cryptographic key generation algorithm [assignment: cryptographic key generation algorithm] and specified cryptographic key sizes [assignment: cryptographic key sizes] that meet the following: List of approved algorithms and parameters.
Assignment	Cryptographic key generation algorithm: [R15], [R16], [R19]  Cryptographic key sizes: 1024, 1280, 1536, 1792, 2048, 2560, 3072, 3584



Ref.: SSE-0000078641

Page: 30/74

and 4096 bits for RSA, and 192, 224, 256, 384 and 521 for Elliptic
curves

### 6.1.1.1.2 CRYPTOGRAPHIC KEY DESTRUCTION (FCS\_CKM.4)

# FCS\_CKM.4 Cryptographic key destruction

FCS_CKM.4.1	The TSF shall destroy cryptographic keys in case of re-importation of the SCD in accordance with a specified cryptographic key destruction method [assignment: cryptographic key destruction method] that meets the following: [assignment: list of standards].
Assignment	Cryptographic key destruction method: <i>Key overwriting</i> List of standards: <i>None</i>

**Application note 2**: The cryptographic key SCD will be destroyed on demand of the Signatory or Administrator. The destruction of the SCD is mandatory before the SCD is re-imported into the TOE. The destruction of the SCD is mandatory before the SCD/SVD pair is re-generated by the TOE.

# 6.1.1.1.3 CRYPTOGRAPHIC OPERATION (FCS\_COP.1)

### FCS\_COP.1/CORRESP Cryptographic operation

FCS_COP.1.1 / CORRESP	The TSF shall perform SCD / SVD correspondence verification in accordance with a specified cryptographic algorithm [assignment: cryptographic algorithm] and cryptographic key sizes [assignment: cryptographic key sizes] that meet the following: List of approved algorithms and parameters.
Assignments	Cryptographic algorithms:  RSASSA PKCS1-v1_5 SHA-1 [R22] RSASSA PKCS1-v1_5 SHA-256 [R22] ISO15946 ECDSA  Cryptographic key sizes: 1024, 1280, 1536, 1792, 2048, 2560 or 3072 bits for RSA, and 192, 224, 256, 384 and 521 for Elliptic curves

### FCS\_COP.1/SIGNING Cryptographic operation

FCS COP.1.1/	The TSF shall perform digital signature-generation in accordance with a
SIGNING	specified cryptographic algorithm [assignment: cryptographic algorithm]
	and cryptographic key sizes [assignment: cryptographic key sizes] that
	meet the following: List of approved algorithms and parameters.



Ref.: SSE-0000078641

Page: 31/74

Assignments	Cryptographic algorithms:	
	<ul> <li>□ RSASSA PKCS1-v1_5 SHA-1 [R22]</li> <li>□ RSASSA PKCS1-v1_5 SHA-256 [R22]</li> <li>□ ISO15946 ECDSA</li> </ul>	
	Cryptographic key sizes: 1024, 1280, 1536, 1792 or 2048, 2560 or 3072 bits for RSA, and 192, 224, 256, 384 and 521 for Elliptic curves	

# FCS\_COP.1/TDES

# Cryptographic operation – Encryption / Decryption Triple DES

FCS_COP.1.1 / TDES	The TSF shall perform [assignment: list of cryptographic operations] in accordance with a specified cryptographic algorithm [assignment: cryptographic algorithm] and cryptographic key sizes [assignment: cryptographic key sizes] that meet the following: [assignment: list of standards].			
Assignment	List of cryptographic operations: secure messaging – encryption and decryption			
	Cryptographic algorithm: Triple-DES in CBC mode			
	Cryptographic key sizes: 112 bits			
	List of standards: ANSI X9.52			

# FCS\_COP.1/MAC

# Cryptographic operation - Retail MAC

FCS_COP.1.1 / MAC	The TSF shall perform [assignment: list of cryptographic operations] in accordance with a specified cryptographic algorithm [assignment: cryptographic algorithm] and cryptographic key sizes [assignment: cryptographic key sizes] that meet the following: [assignment: list of standards].		
Assignment	List of cryptographic operations: secure messaging – message authentication code  Cryptographic algorithm: Retail MAC  Cryptographic key sizes: 112 bits  List of standards: ISO 9797 (MAC algorithm 3, block cipher DES, Sequence Message Counter, padding mode 2)		



Ref.: SSE-0000078641

Page: 32/74

### 6.1.1.2 USER DATA PROTECTION (FDP)

### 6.1.1.2.1 SUBSET ACCESS CONTROL (FDP\_ACC.1)

# FDP\_ACC.1/SVD Transfer SFP Subset access control

FDP_ACC.1.1 / SVD	The TSF shall enforce the SVD Transfer SFP on import and on export of
Transfer SFP	SVD by User.

**Application note 3**: FDP\_ACC.1/SVD Transfer SFP will be required only, if the TOE is to import the SVD from a SSCD Type1 so it will be exported to the CGA for certification.

### FDP\_ACC.1/SCD Import SFP

### Subset access control

FDP_ACC.1.1 / SCD	The TSF shall enforce the SCD Import SFP on import of SCD by User.
Import SFP	

### FDP\_ACC.1/Personalisation SFP

### Subset access control

FDP ACC.1.1/	The TSF shall enforce the <b>Personalisation SFP</b> on <b>creation of RAD by</b>
Personalisation SFP	Administrator.

# FDP\_ACC.1/Signature-creation SFP

# Subset access control

FDP_ACC.1.1 /	The TSF shall enforce the <b>Signature-creation SFP</b> on	
Signature-creation	1.	sending of DTBS-representation by SCA,
SFP	2.	signing of DTBS-representation by Signatory.

# FDP\_ACC.1/Initialisation SFP Subset access control

FDP_ACC.1.1 /	The TSF shall enforce the Initialisation SFP on generation of SCD/SVD
Initialisation SFP	pair by User.

### 6.1.1.2.2 SECURITY ATTRIBUTE BASED ACCESS CONTROL (FDP\_ACF.1)

The security attributes for the user, TOE components and related status are:

User, subject or object the	Attribute	Status	
attribute is associated with			
General attribute			
User	Role	Administrator, Signatory	
Initialisation attribute group			
User	SCD / SVD management	authorised, not authorised	
SCD	secure SCD import allowed	no, yes	
Signature-creation attribute group			
SCD	SCD operational	no, yes	



Ref.: SSE-0000078641 Page: 33/74

DTBS	sent by an authorised SCA	no, yes

# FDP\_ACF.1/SVD Transfer SFP Security attribute based access control

FDP_ACF.1.1 / SVD Transfer SFP	The TSF shall enforce the SVD Transfer SFP to objects based on General attribute.
FDP_ACF.1.2 / SVD Transfer SFP	The TSF shall enforce the following rules to determine if an operation among controlled subjects and controlled objects is allowed:  The user with the security attribute "role" set to "Administrator" or to "Signatory" is allowed to export SVD.
FDP_ACF.1.3 / SVD Transfer SFP	The TSF shall explicitly authorise access of subjects to objects based on the following additional rules: <b>none</b> .
FDP_ACF.1.4 / SVD Transfer SFP	The TSF shall explicitly deny access of subjects to objects based on the rule: <b>none</b> .

**Application note 4**: FDP\_ACF.1/SVD Transfer SFP will be required only, if the TOE holds the SVD and the SVD is exported to the CGA for certification.

### FDP\_ACF.1/SCD Import SFP Security attribute based access control

FDP_ACF.1.1 / SCD Import SFP	The TSF shall enforce the <b>SCD Import SFP</b> to objects based on <b>General</b> attribute and Initialisation attribute group.
FDP_ACF.1.2 / SCD Import SFP	The TSF shall enforce the following rules to determine if an operation among controlled subjects and controlled objects is allowed:
	The user with the security attribute "role" set to "Administrator" or to "Signatory" and with the security attribute "SCD / SVD management" set to "authorised" is allowed to import SCD if the security attribute "secure SCD import allowed" is set to "yes".
FDP_ACF.1.3 / SCD Import SFP	The TSF shall explicitly authorise access of subjects to objects based on the following additional rules: <b>none</b> .



Ref.: SSE-0000078641 Page: 34/74

FDP_ACF.1.4 / SCD Import SFP	The TSF shall explicitly deny access of subjects to objects based on the rule:
	(a) The user with the security attribute "role" set to "Administrator" or to "Signatory" and with the security attribute "SCD / SVD management" set to "not authorised" is not allowed to import SCD if the security attribute "secure SCD import allowed" is set to "yes".
	(b) The user with the security attribute "role" set to  "Administrator" or to "Signatory" and with the security  attribute "SCD / SVD management" set to "authorised" is not  allowed to import SCD if the security attribute "secure SCD  import allowed" is set to "no".

# FDP\_ACF.1/Personalisation SFP Security attribute based access control

FDP_ACF.1.1 / Personalisation SFP	The TSF shall enforce the <b>Personalisation SFP</b> to objects based on <b>General attribute</b> .
FDP_ACF.1.2 / Personalisation SFP	The TSF shall enforce the following rules to determine if an operation among controlled subjects and controlled objects is allowed:  User with the security attribute "role" set to "Administrator" is allowed to create the RAD.
FDP_ACF.1.3 / Personalisation SFP	The TSF shall explicitly authorise access of subjects to objects based on the following additional rules: <b>none</b> .
FDP_ACF.1.4 / Personalisation SFP	The TSF shall explicitly deny access of subjects to objects based on the rule: <b>none</b> .

# FDP\_ACF.1/Signature-creation SFP Security attribute based access control

FDP_ACF.1.1 / Signature-creation SFP	The TSF shall enforce the <b>Signature-creation SFP</b> to objects based on <b>General attribute</b> and <b>Signature-creation attribute group</b> .
FDP_ACF.1.2 / Signature-creation	The TSF shall enforce the following rules to determine if an operation among controlled subjects and controlled objects is allowed:
SFP	User with the security attribute "role" set to "Signatory" is allowed to create electronic signatures for DTBS sent by an authorised SCA with SCD by the Signatory which security attribute "SCD operational" is set to "yes".



Ref.: SSE-0000078641 Page: 35/74

FDP_ACF.1.3 / Signature-creation SFP	The TSF shall explicitly authorise access of subjects to objects based on the following additional rules: <b>none</b> .
FDP_ACF.1.4 / Signature-creation SFP	The TSF shall explicitly deny access of subjects to objects based on the rule:  (a) User with the security attribute "role" set to "Signatory" is not allowed to create electronic signatures for DTBS which is not sent by an authorised SCA with SCD by the Signatory which security attribute "SCD operational" is set to "yes".  (b) User with the security attribute "role" set to "Signatory" is not allowed to create electronic signatures for DTBS sent by an authorised SCA with SCD by the Signatory which security

# FDP\_ACF.1/Initialisation SFP Security attribute based access control

FDP_ACF.1.1 / Initialisation SFP	The TSF shall enforce the <b>Initialisation SFP</b> to objects based on <b>General</b> attribute and <b>Initialisation</b> attribute.
FDP_ACF.1.2 / Initialisation SFP	The TSF shall enforce the following rules to determine if an operation among controlled subjects and controlled objects is allowed:
	The user with the security attribute "role" set to "Administrator" or set to "Signatory" and with the security attribute "SCD / SVD management" set to "authorised" is allowed to generate SCD/SVD pair.
FDP_ACF.1.3 / Initialisation SFP	The TSF shall explicitly authorise access of subjects to objects based on the following additional rules: <b>none</b> .
FDP_ACF.1.4 / Initialisation SFP	The TSF shall explicitly deny access of subjects to objects based on the rule:
	The user with the security attribute "role" set to "Administrator" or set to "Signatory" and with the security attribute "SCD / SVD management" set to "not authorised" is not allowed to generate SCD/SVD pair.

# 6.1.1.2.3 EXPORT OF USER DATA WITHOUT SECURITY ATTRIBUTES (FDP\_ETC.1)

FDP\_ETC.1/SVD Transfer Export of user data without security attributes



Ref.: SSE-0000078641 Page: 36/74

•	ago.	00/1	•	

FDP_ETC.1.1 / SVD Transfer	The TSF shall enforce the <b>SVD Transfer</b> when exporting user data, controlled under the SFP(s), outside of the TOE.
FDP_ETC.1.2 / SVD Transfer	The TSF shall export the user data without the user data's associated security attributes.

**Application note 5**: FDP\_ETC.1/SVD Transfer SFP will be required only, if the TOE holds the SVD and the SVD is exported to the CGA for certification.

### 6.1.1.2.4 IMPORT OF USER DATA WITHOUT SECURITY ATTRIBUTES (FDP\_ITC.1)

# FDP\_ITC.1/SCD Import of user data without security attributes

FDP_ITC.1.1 / SCD	The TSF shall enforce the <b>SCD Import SFP</b> when importing user data, controlled under the SFP, from outside of the TOE.
FDP_ITC.1.2 / SCD	The TSF shall ignore any security attributes associated with the user data when imported from outside the TOE.
FDP_ITC.1.3 / SCD	The TSF shall enforce the following rules when importing user data controlled under the SFP from outside the TOE: <b>SCD shall be sent by an authorised SSCD</b> .

**Application note 6**: A SSCD of Type 1 is authorised to send SCD to a SSCD of Type 2, if it is designated to generate the SCD for this SSCD of Type 2 and to export the SCD for import into this SSCD of Type 2. Authorised SSCD of Type 1 are able to establish a trusted channel to the SSCD of Type 2 for SCD transfer as required by FTP\_ITC.1.3/SCD export.

# FDP\_ITC.1/DTBS Import of user data without security attributes

FDP_ITC.1.1 / DTBS	The TSF shall enforce the <b>Signature-creation SFP</b> when importing user data, controlled under the SFP, from outside of the TOE.
FDP_ITC.1.2 / DTBS	The TSF shall ignore any security attributes associated with the user data when imported from outside the TOE.
FDP_ITC.1.3 / DTBS	The TSF shall enforce the following rules when importing user data controlled under the SFP from outside the TOE: <b>DTBS-representation</b> shall be sent by an authorised SCA.

**Application note 7**: A SCA is authorised to send the DTBS-representation if it is actually used by the Signatory to create an electronic signature and able to establish a trusted channel to the SSCD as required by FTP\_ITC.1.3/SCA DTBS.



Ref.: SSE-0000078641

Page: 37/74

### 6.1.1.2.5 SUBSET RESIDUAL INFORMATION PROTECTION (FDP\_RIP.1)

# FDP\_RIP.1 Subset residual information protection The TSF shall ensure that any previous information content of a resource is made unavailable upon the de-allocation of the resource from the following objects: SCD, VAD, RAD.

#### 6.1.1.2.6 STORED DATA INTEGRITY MONITORING AND ACTION (FDP\_SDI.2)

The following data persistently stored by TOE have the user data attribute "integrity checked persistent stored data":

- 1. SCD
- 2. RAD
- 3. SVD (if persistent stored by TOE).

#### FDP\_SDI.2/Persistent Stored data integrity monitoring and action

FDP_SDI.2.1 / Persistent	The TSF shall monitor user data stored in containers controlled by the TSF for integrity error on all objects, based on the following attributes: integrity checked persistent stored data.
FDP_SDI.2.2 / Persistent	Upon detection of a data integrity error, the TSF shall  1. prohibit the use of the altered data  2. inform the Signatory about integrity error.

The DTBS-representation temporarily stored by TOE has the user data attribute "integrity checked stored data":

### FDP\_SDI.2/DTBS Stored data integrity monitoring and action

FDP_SDI.2.1 / DTBS	The TSF shall monitor user data stored in containers controlled by the TSF for <b>integrity error</b> on all objects, based on the following attributes: <b>integrity checked stored data</b> .
FDP_SDI.2.2 / DTBS	Upon detection of a data integrity error, the TSF shall  1. prohibit the use of the altered data  2. inform the Signatory about integrity error.

### 6.1.1.2.7 BASIC DATA EXCHANGE CONFIDENTIALITY (FDP\_UCT.1)

### FDP\_UCT.1/Receiver Basic data exchange confidentiality

FDP UCT.1.1/	The TSF shall enforce the <b>SCD Import SFP</b> to be able to <b>receive</b> objects in



Ref.: SSE-0000078641 Page: 38/74

Receiver	a manner protected from unauthorised disclosure.

### 6.1.1.2.8 DATA EXCHANGE INTEGRITY (FDP\_UIT.1)

SVD Transfer SFP will be required only if the TOE holds the SVD and the SVD is exported to the CGA for certification.

# FDP\_UIT.1/SVD Transfer Data exchange integrity

FDP_UIT.1.1 / SVD Transfer	The TSF shall enforce the <b>SVD Transfer SFP</b> to be able to <b>transmit</b> user data in a manner protected from <b>modification and insertion</b> errors.
FDP_UIT.1.2 / SVD Transfer	The TSF shall be able to determine on receipt of user data, whether modification and insertion has occurred.

### FDP\_UIT.1/TOE DTBS

# Data exchange integrity

FDP_UIT.1.1 / TOE DTBS	The TSF shall enforce the <b>Signature-creation SFP</b> to be able to <b>receive</b> the DTBS-representation in a manner protected from <b>modification</b> , <b>deletion and insertion</b> errors.
FDP_UIT.1.2 / TOE DTBS	The TSF shall be able to determine on receipt of user data, whether modification, deletion and insertion has occurred.

### 6.1.1.3 IDENTIFICATION AND AUTHENTICATION (FIA)

# 6.1.1.3.1 AUTHENTICATION FAILURE HANDLING (FIA\_AFL.1)

# FIA\_AFL.1 Authentication failure handling

FIA_AFL.1.1	The TSF shall detect when [assignment: number] unsuccessful authentication attempts occur related to consecutive failed authentication attempts.
FIA_AFL.1.2	When the defined number of unsuccessful authentication attempts has been met or surpassed, the TSF shall <b>block RAD</b> .
Assignment	Number: 3

### 6.1.1.3.2 USER ATTRIBUTE DEFINITION (FIA\_ATD.1)

### FIA\_ATD.1 User attribute definition



FIA\_UAU.1.2

# IAS ECC - Secure Signature Creation Device - CC Ideal Citiz

Ref.: SSE-0000078641 Page: 39/74

FIA_ATD.1.1	The TSF shall maintain the following list of security attributes belonging to
	individual users: RAD.

### 6.1.1.3.3 TIMING OF AUTHENTICATION (FIA\_UAU.1)

FIA_UAU.1	Timing of authentication
FIA_UAU.1.1	The TSF shall allow
	<ol> <li>Identification of the user by means of TSF required by FIA_UID.1.</li> </ol>
	<ol><li>Establishing a trusted channel between the TOE and a SSCD of Type 1 by means of TSF required by FTP_ITC.1/SCD import.</li></ol>
	<ol><li>Establishing a trusted path between local user and the TOE by means of TSF required by FTP_TRP.1/TOE.</li></ol>
	<ol> <li>Establishing a trusted channel between the SCA and the TOE by means of TSF required by FTP_ITC.1/DTBS import.</li> </ol>
	5. Establishing a trusted channel with an authorized terminal through the contactless interface

**Application note 8**: "Local user" mentioned in component FIA\_UAU.1.1 is the user using the trusted path provided between the SGA in the TOE environment and the TOE as indicated by FTP\_TRP.1/SCA and FTP\_TRP.1/TOE.

on behalf of the user to be performed before the user is authenticated.

The TSF shall require each user to be successfully authenticated before

allowing any other TSF-mediated actions on behalf of that user.

### 6.1.1.3.4 TIMING OF IDENTIFICATION (FIA\_UID.1)

### FIA\_UID.1 Timing of identification

FIA_UID.1.1	The TSF shall allow
	<ol> <li>Establishing a trusted channel between the TOE and a SSCD of Type 1 by means of TSF required by FTP_ITC.1/SCD import.</li> </ol>
	<ol><li>Establishing a trusted path between local user and the TOE by means of TSF required by FTP_TRP.1/TOE.</li></ol>
	3. Establishing a trusted channel between the SCA and the TOE by means of TSF required by FTP_ITC.1/DTBS import
	4. Establishing a trusted channel with an authorized terminal through the contactless interface
	on behalf of the user to be performed before the user is identified.



Ref.: SSE-0000078641 Page: 40/74

<del>-</del>	The TSF shall require each user to be successfully identified before allowing
	any other TSF-mediated actions on behalf of that user.

### 6.1.1.4 SECURITY MANAGEMENT (FMT)

### 6.1.1.4.1 MANAGEMENT OF SECURITY FUNCTIONS BEHAVIOUR (FMT\_MOF.1)

FMT_MOF.1	Management of security functions behaviour
FMT_MOF.1.1	The TSF shall restrict the ability to <b>enable</b> the <b>signature-creation function</b> to <b>Signatory</b> .

### 6.1.1.4.2 MANAGEMENT OF SECURITY ATTRIBUTES (FMT\_MSA.1)

### FMT\_MSA.1/Administrator

### Management of security attributes

FMT_MSA.1.1 / Administrator	The TSF shall enforce the SCD Import SFP and the Initialisation SFP to restrict the ability to modify [assignment: other operations] the security attributes SCD / SVD management and secure SCD import allowed to Administrator.
Assignment	Other operations: <i>none</i>

### FMT\_MSA.1/Signatory Management of security attributes

FMT_MSA.1.1 /	The TSF shall enforce the <b>Signature-creation SFP</b> to restrict the ability to
Signatory	modify the security attributes SCD operational to Signatory.

# 6.1.1.4.3 SECURE SECURITY ATTRIBUTES (FMT\_MSA.2)

#### FMT\_MSA.2 Secure security attributes

FMT_MSA.2.1	The TSF shall ensure that only secure values are accepted for security
	attributes.

### 6.1.1.4.4 STATIC ATTRIBUTE INITIALISATION (FMT\_MSA.3)

#### FMT\_MSA.3 Static attribute initialisation

ĺ		
	FMT_MSA.3.1	The TSF shall enforce the SCD Import SFP, Initialisation SFP and



Ref.: SSE-0000078641 Page: 41/74

	<b>Signature-creation SFP</b> to provide <b>restrictive</b> default values for security attributes that are used to enforce the SFP.
Refinement	The security attribute of the SCD "SCD operational" is set to "no" after import of the SCD.
	The security attribute of the SCD "SCD operational" is set to "no" after generation of the SCD.
FMT_MSA.3.2	The TSF shall allow the <b>Administrator</b> to specify alternative initial values to override the default values when an object or information is created.

# 6.1.1.4.5 MANAGEMENT OF TSF DATA (FMT\_MTD.1)

# FMT\_MTD.1 Management of TSF data

FMT_MTD.1.1	The TSF shall restrict the ability to modify [assignment: other operations] the RAD to Signatory.
Assignment	Other operations: <i>none</i>

# 6.1.1.4.6 SECURITY ROLES (FMT\_SMR.1)

# FMT\_SMR.1 Security roles

FMT_SMR.1.1	The TSF shall maintain the roles <b>Administrator</b> and <b>Signatory</b> .
FMT_SMR.1.2	The TSF shall be able to associate users with roles.

# 6.1.2 Protection of the TSF (FPT)

# 6.1.2.1 ABSTRACT MACHINE TESTING (FPT\_AMT.1)

# FPT\_AMT.1 Abstract machine testing

FPT_AMT.1.1	The TSF shall run a suite of tests [selection: during initial start-up, periodically during normal operation, at the request of an authorised user, other conditions] to demonstrate the correct operation of the security assumptions provided by the abstract machine that underlies the TSF.
Selection	during initial start-up

Ref.: SSE-0000078641

Page: 42/74

#### 6.1.2.2 TOE EMANATION (FPT\_EMSEC.1)

#### FPT EMSEC.1 TOE Emanation

FPT_EMSEC.1.1	The TOE shall not emit [assignment: types of emissions] in excess of [assignment: specified limits] enabling access to RAD and SCD.
Assignment	Types of emissions: <i>side channel</i> Specified limits: <i>state of the art</i>
FPT_EMSEC.1.2	The TSF shall ensure [assignment: type of users] are unable to use the following interface [assignment: type of connection] to gain access to RAD and SCD.
Assignment	Type of users: <i>any user</i> Type of connection: <i>external interface</i>

**Application note 9**: The TOE shall prevent attacks against the SCD and other secret data where the attack is based on external observable physical phenomena of the TOE. Such attacks may be observable at the interfaces of the TOE or may origin from internal operation of the TOE or may origin by an attacker that varies the physical environment under which the TOE operates. The set of measurable physical phenomena is influenced by the technology employed to implement the TOE. Examples of measurable phenomena are variations in the power consumption, the timing of transitions of internal states, electromagnetic radiation due to internal operation, radio emission.

Due to the heterogeneous nature of the technologies that may cause such emanations, evaluation against state-of-the-art attacks applicable to the technologies employed by the TOE is assumed. Examples of such attacks are, but are not limited to, evaluation of TOE's electromagnetic radiation, simple power analysis (SPA), differential power analysis (DPA), timing attacks, etc.

# 6.1.2.3 FAILURE WITH PRESERVATION OF SECURE STATE (FPT\_FLS.1)

# FPT\_FLS.1 Failure with preservation of secure state

FPT_FLS.1.1	The TSF shall preserve a secure state when the following types of failures occur: [assignment: list of types of failures in the TSF].
Assignment	List of types of failures in the TSF:  (1) Exposure to out-of-range operating conditions where therefore
	a malfunction could occur,
	(2) Failure detected by TSF according to FPT_TST.1

Ref.: SSE-0000078641

Page: 43/74

#### 6.1.2.4 PASSIVE DETECTION OF PHYSICAL ATTACK (FPT\_PHP.1)

### FPT\_PHP.1 Passive detection of physical attack

FPT_PHP.1.1	The TSF shall provide unambiguous detection of physical tampering that might compromise the TSF.
FPT_PHP.1.2	The TSF shall provide the capability to determine whether physical tampering with the TSF's devices or TSF's elements has occurred.

#### 6.1.2.5 RESISTANCE TO PHYSICAL ATTACK (FPT\_PHP.3)

### FPT\_PHP.3 Resistance to physical attack

FPT_PHP.3.1	The TSF shall resist [assignment: physical tampering scenarios] to the [assignment: list of TSF devices/elements] by responding automatically such that the SFR are always enforced.
Assignment	
	Physical tampering scenarios: physical manipulation and physical probing  List of TSF devices/elements: TSF

**Application note 10**: The TOE will implement appropriate measures to continuously counter physical manipulation and physical probing. Due to the nature of these attacks (especially manipulation) the TOE can by no means detect attacks on all of its elements. Therefore, permanent protection against these attacks is required ensuring that the TSP could not be violated at any time. Hence, "automatic response" means here

- assuming that there might be an attack at any time and
- countermeasures are provided at any time.

# 6.1.2.6 TSF TESTING (FPT\_TST.1)

### FPT\_TST.1 TSF testing

FPT_TST.1.1	The TSF shall run a suite of self tests [selection: during initial start-up, periodically during normal operation, at the request of the authorised user, at the conditions [assignment: conditions under which self test should occur]] to demonstrate the correct operation of the TSF.
Selection	during initial start-up



Ref.: SSE-0000078641 Page: 44/74

FPT_TST.1.2	The TSF shall provide authorised users with the capability to verify the integrity of TSF data.
FPT_TST.1.3	The TSF shall provide authorised users with the capability to verify the integrity of stored TSF executable code.

# 6.1.2.7 TRUSTED PATH/CHANNELS (FTP)

# 6.1.2.7.1 INTER-TSF TRUSTED CHANNEL (FTP\_ITC.1)

# FTP\_ITC.1/SCD Import Inter-TSF trusted channel

FTP_ITC.1.1 / SCD Import	The TSF shall provide a communication channel between itself and a remote trusted IT product that is logically distinct from other communication channels and provides assured identification of its end points and protection of the channel data from modification or disclosure.
FTP_ITC.1.2 / SCD Import	The TSF shall permit [selection: the TSF, the remote trusted IT product] to initiate communication via the trusted channel.
Selection	the remote trusted IT product
FTP_ITC.1.3 / SCD Import	The TSF or the remote trusted IT shall initiate communication via the trusted channel for <b>SCD import</b> .
Refinement	The mentioned remote trusted IT product is a SSCD of type 1.

# FTP\_ITC.1/ SVD Transfer Inter-TSF trusted channel

FTP_ITC.1.1 / SVD Transfer	The TSF shall provide a communication channel between itself and a remote trusted IT product that is logically distinct from other communication channels and provides assured identification of its end points and protection of the channel data from modification or disclosure.
FTP_ITC.1.2 / SVD Transfer	The TSF shall permit [selection: the TSF, the remote trusted IT product] to initiate communication via the trusted channel.
Selection	the remote trusted IT product
FTP_ITC.1.3 / SVD Transfer	The TSF or the remote trusted IT shall initiate communication via the trusted channel for <b>transfer of SVD</b> .
Refinement	The mentioned remote trusted IT product is a SSCD of type 1 for SVD



Ref.: SSE-0000078641 Page: 45/74

	import and the CGA for the SVD export.
--	--

**Application note 11**: FTP\_ITC.1/SVD Transfer will be required only, if the TOE is to import the SVD from a SSCD Type1 so it will be exported to the CGA for certification.

# FTP\_ITC.1/DTBS Import Inter-TSF trusted channel

FTP_ITC.1.1 / DTBS Import	The TSF shall provide a communication channel between itself and a remote trusted IT product that is logically distinct from other communication channels and provides assured identification of its end points and protection of the channel data from modification or disclosure.
FTP_ITC.1.2 / DTBS Import	The TSF shall permit [selection: the TSF, the remote trusted IT product] to initiate communication via the trusted channel.
Selection	SCA
FTP_ITC.1.3 / DTBS Import	The TSF or the remote trusted IT shall initiate communication via the trusted channel for <b>signing DTBS-representation</b> .
Refinement	The mentioned remote trusted IT product is the SCA.

# 6.1.2.7.2 TRUSTED PATH (FTP\_TRP.1)

The trusted path between the TOE and the SCA will be required only if the human interface for user authentication is not provided by the TOE itself but by the SCA.

# FTP\_TRP.1/TOE Trusted path

FTP_TRP.1.1 / TOE	The TSF shall provide a communication path between itself and <b>local</b> users that is logically distinct from other communication paths and provides assured identification of its end points and protection of the communicated data from modification or disclosure.
FTP_TRP.1.2 / TOE	The TSF shall permit [selection: the TSF, local users] to initiate communication via the trusted path.
Selection	local users
FTP_TRP.1.3 / TOE	The TSF shall require the use of the trusted path for [selection: initial user authentication, [assignment: other services for which trusted path is required]].
Selection	initial user authentication

Ref.: SSE-0000078641 Page: 46/74

### 6.1.3 Security Functional Requirements for the IT Environment

# 6.1.3.1 SIGNATURE KEY GENERATION (SSCD TYPE1)

# 6.1.3.1.1 CRYPTOGRAPHIC KEY GENERATION (FCS\_CKM.1)

### FCS\_CKM.1 Cryptographic key generation

FCS_CKM.1.1	The TSF shall generate cryptographic keys in accordance with a specified cryptographic key generation algorithm [assignment: cryptographic key generation algorithm] and specified cryptographic key sizes [assignment: cryptographic key sizes] that meet the following: List of approved algorithms and parameters.
Assignment	Cryptographic key generation algorithm: [R15], [R16], [R19] Cryptographic key sizes: 1024, 1280, 1536, 1792, 2048, 2560, 3072, 3584 and 4096 bits for RSA, and 192, 224, 256, 384 and 521 for Elliptic curves

# 6.1.3.1.2 CRYPTOGRAPHIC KEY DESTRUCTION (FCS\_CKM.4)

# FCS\_CKM.4/Type1 Cryptographic key destruction

FCS_CKM.4.1/Type1	The TSF shall destroy cryptographic keys in accordance with a specified cryptographic key destruction method [assignment: cryptographic key destruction method] that meets the following: [assignment: list of standards].
Assignment	Cryptographic key generation algorithm: <i>Key overwriting</i> List of standards: <i>None</i>

Application note 12: The cryptographic key SCD will be destroyed automatically after export.

# 6.1.3.1.3 CRYPTOGRAPHIC OPERATION (FCS\_COP.1)

# FCS\_COP.1/CORRESP Cryptographic operation

FCS_COP.1.1 / CORRESP	The TSF shall perform SCD / SVD correspondence verification in accordance with a specified cryptographic algorithm [assignment: cryptographic algorithm] and cryptographic key sizes [assignment:
	cryptographic key sizes] that meet the following: List of approved algorithms and parameters.



Ref.: SSE-0000078641 Page: 47/74

Assignment	Cryptographic algorithm: one of the following:
	□ RSASSA PKCS1-v1_5 SHA-1 [R22]
	□ RSASSA PKCS1-v1_5 SHA-256 [R22]
	□ ISO15946 ECDSA
	Cryptographic key sizes: 1024, 1280, 1536, 1792, 2048, 2560 or 3072 bits for RSA, and 192, 224, 256, 384 and 521 for Elliptic curves

# 6.1.3.1.4 SUBSET ACCESS CONTROL (FDP\_ACC.1)

### FDP\_ACC.1/SCD Export SFP Subset access control

FDP_ACC.1.1 / SCD	The TSF shall enforce the SCD Export SFP on export of SCD by
Export SFP	Administrator.

# 6.1.3.1.5 BASIC DATA EXCHANGE CONFIDENTIALITY (FDP\_UCT.1)

# FDP\_UCT.1/Sender Basic data exchange confidentiality

FDP UCT.1.1/	The TSF shall enforce the <b>SCD Export SFP</b> to be able to <b>transmit</b> objects	
	-	
Sender	in a manner protected from unauthorised disclosure.	

### 6.1.3.1.6 INTER-TSF TRUSTED CHANNEL (FTP\_ITC.1)

# FTP\_ITC.1/SCD Export Inter-TSF trusted channel

FTP_ITC.1.1 / SCD Export	The TSF shall provide a communication channel between itself and a remote trusted IT product that is logically distinct from other communication channels and provides assured identification of its end points and protection of the channel data from modification or disclosure.
FTP_ITC.1.2 / SCD Export	The TSF shall permit [selection: the TSF, the remote trusted IT product] to initiate communication via the trusted channel.
Selection	The TSF (the SSCD type 1)
FTP_ITC.1.3 / SCD Export	The TSF or the SSCD type2 shall initiate communication via the trusted channel for <b>SCD Export</b> .
Refinement	The mentioned remote trusted IT product is a SSCD of type 2.

**Application note 13**: If the TOE exports the SVD to a SSCD Type 2 and the SSCD Type 2 holds the SVD then the trusted channel between the TOE and the SSCD type 2 will be required.



Ref.: SSE-0000078641

Page: 48/74

### 6.1.3.2 CERTIFICATION GENERATION APPLICATION (CGA)

# 6.1.3.2.1 CRYPTOGRAPHIC KEY DISTRIBUTION (FCS\_CKM.2)

### FCS\_CKM.2/CGA Cryptographic key distribution

FCS_CKM.2.1 / CGA	The TSF shall distribute cryptographic keys in accordance with a specified cryptographic key distribution method <b>qualified certificate</b> that meets the
	following: List of approved algorithms and parameters.

# 6.1.3.2.2 CRYPTOGRAPHIC KEY ACCESS (FCS\_CKM.3)

# FCS\_CKM.3/CGA Cryptographic key access

FCS_CKM.3.1 / CGA	The TSF shall perform <b>import the SVD</b> in accordance with a specified cryptographic key access method <b>import through a secure channel</b> that meets the following: <b>[assignment: list of standards]</b> .
Assignment	List of standards: [R15], [R16]

# 6.1.3.2.3 DATA EXCHANGE INTEGRITY (FDP\_UIT.1)

# FDP\_UIT.1/SVD Import Data exchange integrity

FDP_UIT.1.1 / SVD Import	The TSF shall enforce the <b>SVD Import SFP</b> to be able to <b>receive</b> user data in a manner protected from <b>modification and insertion</b> errors.
FDP_UIT.1.2 / SVD Import	The TSF shall be able to determine on receipt of user data, whether modification and insertion has occurred.

# 6.1.3.2.4 INTER-TSF TRUSTED CHANNEL (FTP\_ITC.1)

# FTP\_ITC.1/ SVD Import Inter-TSF trusted channel

FTP_ITC.1.1 / SVD Import	The TSF shall provide a communication channel between itself and a remote trusted IT product that is logically distinct from other communication channels and provides assured identification of its end points and protection of the channel data from modification or disclosure.
FTP_ITC.1.2 / SVD Import	The TSF shall permit [selection: the TSF, the remote trusted IT product] to initiate communication via the trusted channel.
Selection	The TSF (the CGA)



Ref.: SSE-0000078641 Page: 49/74

FTP_ITC.1.3 / SVD	The TSF or the remote trusted IT shall initiate communication via the trusted
Import	channel for <b>import of SVD</b> .

# 6.1.3.3 SIGNATURE CREATION APPLICATION (SCA)

# 6.1.3.3.1 CRYPTOGRAPHIC OPERATION (FCS\_COP.1)

# FCS\_COP.1/SCA Hash Cryptographic operation

FCS_COP.1.1 / SCA Hash	The TSF shall perform hashing the DTBS in accordance with a specified cryptographic algorithm [assignment: cryptographic algorithm] and cryptographic key sizes none that meet the following: List of approved algorithms and parameters.
Assignment	Cryptographic algorithm: <i>One of the following:</i>

# 6.1.3.3.2 DATA EXCHANGE INTEGRITY (FDP\_UIT.1)

# FDP\_UIT.1/SCA DTBS Data exchange integrity

FDP_UIT.1.1 / SCA DTBS	The TSF shall enforce the <b>Signature-creation SFP</b> to be able to <b>transmit</b> user data in a manner protected from <b>modification</b> , <b>deletion and insertion</b> errors.
FDP_UIT.1.2 / SSC DTBS	The TSF shall be able to determine on receipt of user data, whether modification, deletion and insertion has occurred.

# 6.1.3.3.3 INTER-TSF TRUSTED CHANNEL (FTP\_ITC.1)

# FTP\_ITC.1/ SCA DTBS Inter-TSF trusted channel

FTP_ITC.1.1 / SCA DTBS	The TSF shall provide a communication channel between itself and a remote trusted IT product that is logically distinct from other communication channels and provides assured identification of its end points and protection of the channel data from modification or disclosure.
FTP_ITC.1.2 / SCA DTBS	The TSF shall permit <b>the TSF</b> to initiate communication via the trusted channel.
FTP_ITC.1.3 / SCA	The TSF or the remote trusted IT shall initiate communication via the trusted



Ref.: SSE-0000078641

Page: 50/74

DTBS	channel for signing DTBS-representation by means of the SSCD.
------	---

#### 6.1.3.3.4 TRUSTED PATH (FTP\_TRP.1)

The trusted path between the TOE and the SCA will be required only if the human interface for user authentication is not provided by the TOE itself but by the SCA.

#### FTP\_TRP.1/SCA Trusted path

FTP_TRP.1.1 / SCA	The TSF shall provide a communication path between itself and <b>local</b> users that is logically distinct from other communication paths and provides assured identification of its end points and protection of the communicated data from modification or disclosure.
FTP_TRP.1.2 / SCA	The TSF shall permit [selection: the TSF, local users] to initiate communication via the trusted path.
Selection	The TSF (the SCA)
FTP_TRP.1.3 / SCA	The TSF shall require the use of the trusted path for [selection: initial user authentication, [assignment: other services for which trusted path is required]].
Selection	initial user authentication

#### 6.1.4 Security Functional Requirements for the Non-IT Environment

#### R.Administrator\_Guide Application of Administrator Guidance

The implementation of the requirements of the Directive, ANNEX II "Requirements for certification-service-providers issuing qualified certificates", literal (e), stipulates employees of the CSP or other relevant entities to follow the administrator guidance provided for the TOE. Appropriate supervision of the CSP or other relevant entities shall ensures the ongoing compliance.

### R.Sigy\_Guide Application of User Guidance

The SCP implementation of the requirements of the Directive, ANNEX II "Requirements for certification-service-providers issuing qualified certificates", literal (k), stipulates the signatory to follow the user guidance provided for the TOE.

#### R.Sigy\_Name Signatory's name in the Qualified Certificate

The CSP shall verify the identity of the person to which a qualified certificate is issued according to the Directive [R13], ANNEX II "Requirements for certification-service-providers issuing qualified certificates", literal (d). The CSP shall verify that this person holds the SSCD which implements and stores the SCD corresponding to the SVD to be included in the qualified certificate.

Ref.: SSE-0000078641

Page: 51/74

#### 6.2 SECURITY ASSURANCE REQUIREMENTS

The assurance level specified in the present security target and in its documentation is EAL 5 augmented by the following components defined in CC part 3 [R6]:

- ALC\_DVS.2,
- AVA\_VAN.5.

Table 6-1 list all the Assurance Requirements applicable.

Assurance	Assurance Components
Class	
ADV	ADV_ARC.1, ADV_IMP.1, ADV_INT.2, ADV_TDS.4
AGD	AGD_OPE.1, AGD_PRE.1
ALC	ALC_CMC.4, ALC_CMS.5, ALC_DEL.1, ALC_DVS.2, ALC_LCD.1 ALC_TAT.2
ATE	ATE_COV.2, ATE_DPT.3, ATE_FUN.1, ATE_IND.2
AVA	AVA_ VAN.5

Table 6-1

As there is no specific operation or refinement on the security assurance requirements, they are not detailed in this security target.

#### 6.2.1 Rationale for Assurance Level 5 Augmented

The assurance level for this ST is EAL5+ augmented. The TOE is semiformally designed and tested. EAL5+ allows a developer to attain a reasonably high assurance level without the need for highly specialized processes and practices. The TOE is intended to operate in open environments, where attackers can easily exploit vulnerabilities. According to the usage of the TOE, it represents a significant value to perform attacks. In some malicious usages, of the TOE the statistical or probabilistic mechanisms in the TOE, for instance, may be subjected to analysis and attack in the normal course of operation. This level seems to be the reasonable minimum level for card hosting sensitive operations.

Augmentation results from the selection of:

ALC\_DVS.2 Life-cycle support - Development security – Sufficiency of security measures

The TOE shall be protected in confidentiality and integrity during its development to meet the security objective OT.Lifecycle\_Security. ALC\_DVS.2 has no dependency.

**AVA\_VAN.5** Vulnerability Assessment - Vulnerability Analysis - Advanced Methodical Vulnerability Analysis

The TOE shall be shown to be highly resistant to penetration attacks to meet the security objectives OT.SCD\_Secrecy, OT.Sigy\_SigF and OT.Sig\_Secure. AVA\_VAN.5 has the following dependencies:

ADV\_ARC.1 Security architecture description

ADV\_FSP.2 Security-enforcing functional specification

ADV\_IMP.1 Implementation representation of the TSF



Ref.: SSE-0000078641

Page: 52/74

ADV\_TDS.3 Basic modular design

AGD\_OPE.1 Operational user guidance

AGD\_PRE.1 Preparative procedures

All of these are met or exceeded in the EAL5+ assurance package.

# 6.2.2 Rationale for TOE assurance requirements conformance to PPs [R8] & [R9]

The set of assurance requirements has been chosen among component defined in CC v3.1 part 3, in a manner that ensures that all assurance requirements listed in PPs [R8] & [R9] and defined in CC v2.3 part 3 are fulfilled or exceeded.

[R8] & [R9] CC v2	TOE CC v3	Rationale
assurance	assurance	
requirements	requirements	
ADV_FSP.2	ADV_FSP.5	Both SARs require to provide functional specifications of
		the TOE. CC v3 ADV_FSP.5 additionally requires those
		specifications to be written using a semi formal style.
	ADV_INT.2	This SAR is an augmentation to the PPs SARs.
ADV_HLD.2	ADV_TDS.4	The CC v3 ADV_TDS.4 requires the developer to provide
		a description of the sub-systems, which corresponds to the
		HLD description required by CC v2 ADV_HLD.2. CC v3
		ADV_TDS.4 additionally requires this description to be
ADV IMP 4	ADV IMD 4	written using a semi formal style.
ADV_IMP.1	ADV_IMP.1	Both SARs require to provide the implementation representation of the TSF to the evaluator for analysis.
ADV_LLD.1	ADV_TDS.4	The CC v3 ADV_TDS.4 requires the developer to provide
ADV_LLD.1	ADV_103.4	a description of the modules, which corresponds to the
		LLD description required by CC v2 ADV_LLD.1. CC v3
		ADV_TDS.4 additionally requires this description to be
		written using a semi formal style.
ADV_RCR.1	ADV FSP.5	In CC v2, a specific SAR requires the developer to provide
7.5	ADV TDS.4	evidence at each description level of the TSF
	1.2.7	representation that the TSF is correctly and completely
		implemented, whereas in CC v3 the requirement for this
		rationale is done in each corresponding SAR.
ADV_SPM.1	ASE	The informal SPM is given by the collection of Security
		Objectives in the ST.
AGD_ADM.1	AGD_OPE.1	All available functions and interfaces with their use
		conditions, including the administration ones, are required
		by CC v3 AGD_OPE.1 to be described.
AGD_USR.1	AGD_OPE.1	All available functions and interfaces with their use
		conditions, including the user non-administration ones, are
11.0.51/0.1	11.0.51/0.0	required by CC v3 AGD_OPE.1 to be described.
ALC_DVS.1	ALC_DVS.2	CC v3 ALC_DVS.1 is equivalent to CC v2 ALC_DVS.1. So
ALO LOD 4	ALO LOD 4	CC v3 ALC_DVS.2 exceeds CC v2 ALC_DVS.1.
ALC_LCD.1	ALC_LCD.1	CC v3 ALC_ LCD.1 is equal to CC v2 ALC_ LCD.1.
ALC_TAT.1	ALC_TAT.2	CC v3 ALC_ TAT.2 is equivalent to CC v2 ALC_TAT.2,
ADO DEL O	ALC DEL 4	therefore the CC v2 ALC_TAT.1 is met.
ADO_DEL.2	ALC_DEL.1	CC v3 ALC_ DEL.1 is equivalent to CC v2 ADO_DEL.1.

Ref.: SSE-0000078641

Page: 53/74

[R8] & [R9] CC v2	TOE CC v3	Rationale
assurance	assurance	radionalo
requirements	requirements	
1	AGD_PRE.1	AGD_PRE.1 by requiring secure acceptance procedures
	_	allows to detect any modification during delivery if any.
ADO_IGS.1	AGD_PRE.1	CC v3 AGD_PRE.1 requires secure procedures for
		installation as well as CC v2 ADO_IGS.1
		As the TOE is a smart card, the whole installation,
		generation and start-up of the TOE consist in powering the
		TOE and in verifying the value of the ATR.
ACM_AUT.1	ALC_CMC.4	CC v3 ALC_CMC requires at least as much as CC v2
		ACM_AUT.1: use of a CM system, CM plan and
		documentation, automated measures for authorizing
		changes, automated means for TOE generation.
ACM_CAP.4	ALC_CMC.4	CC v3 ALC_CMC requires: unique TOE reference, use of a
	ALC_CMS.5	CM system, CM documentation, measures for authorizing
		changes, TOE generation, new item creation as well as CC v2 ACM CAP.4.
		Other requirements of CC v2 ACM_CAP.4 are enforced by
		ALC_CMS.5: configuration list, unique identification for
		each item.
ACM_SCP.2	ALC_CMS.5	CC v3 ALC CMS.5 requires to provide a configuration list,
_		including implementation representation, security flaws and
		evaluation evidence required by the SARs, as it is
		demanded by CC v2 ACM_SCP.2.
ATE_COV.2	ATE_COV.2	CC v3 ATE_COV.2 is equivalent to CC v2 ATE_COV.2 at
		the exception that the coverage is demonstrated using TSFI instead of TSF.
ATE_DPT.1	ATE_DPT.3	Both SARs define the depth at which the analysis of the
		testing coverage must be done. CC v3 ATE_DPT.3
		requires the coverage to be demonstrated at the sub-
		system and module level, while CC v2 ATE_DPT.1 require
		the demonstration to be at the sub-system level (HLD)
ATE FUN.1	ATE FUNIA	only.
ATE_FUN.1 ATE_IND.2	ATE_FUN.1 ATE_IND.2	CC v3 ATE_FUN.1 is equivalent to CC v2 ATE_FUN.1. CC v3 ATE_IND.2 is equivalent to CC v2 ATE_IND.2.
AVA_MSU.3	AGD OPE.1	The analysis of misuse of the guidances required by CC v2
AVA_IVIOU.S	AGD_PRE.1	AVA_MSU.3 is done through CC v3 AGD_OPE.1 and
	AOD_I RE.I	AGD_PRE.1.
AVA_SOF.1	AVA_ VAN.5	The analysis if the strength of the security functionality is
		done trough the TOE vulnerability analysis required by
		AVA_VAN.5.
AVA_VLA.4	AVA_ VAN.5	Both SARs require that the vulnerability testing shall be
		performed with a high level attack potential.

# 6.3 SECURITY REQUIREMENTS RATIONALE

# 6.3.1 Security Requirement Coverage

The following tables in sub-section "Security Requirement Coverage" provide the mapping of the security requirements for the TOE and for the environment.



Ref.: SSE-0000078641

Page: 54/74

					,	,	,							
TOE SFR / TOE Security Objectives	OT.EMSEC_Design	OT.lifecycle_Security	OT.Init	OT.SCD_Secrecy	OT.SCD_SVD_Corresp	OT.SVD_Auth_TOE	OT.Tamper_ID	OT.Tamper_Resistance	OT.SCD_Unique	OT.DTBS_Integrity_TOE	OT.Sigy_SigF	OT.Sig_Secure	OT.SCD_Transfer	O.Privacy
ECC CKW 4	O	O	0	X	X	0	0	0	X	0	0	O	0	$\overline{}$
FCS_CKM.1 FCS_CKM.4		Х		X	^				^				Х	
FCS_COP.1/CORRESP		^		^	Х								^	
FCS_COP.1/CORRESP					^							Х		
FCS_COP.1/TDES												^		_
FCS_COP.1/IDES														X
FDP_ACC.1/SVD Transfer SFP						Х								^
FDP_ACC.1/Initialisation SFP			Х	Х		^								
FDP_ACC.1/Personalisation SFP			^	^							~			
FDP_ACC.1/Fersonalisation SFP  FDP_ACC.1/Signature-Creation SFP										Х	X			_
FDP_ACC.1/SCD Import SFP										^	^		Х	_
FDP_ACF.1/Initialisation SFP			Х	Х									^	_
FDP_ACF.1/Initialisation SFP  FDP_ACF.1/SVD Transfer SFP			^	^		Х								_
FDP_ACF.1/SVD Transfer SFP  FDP_ACF.1/Personalisation SFP						^					~			
FDP_ACF.1/Felsonalisation SFP										Х	X			_
FDP_ACF.1/Signature-Creation SFP  FDP_ACF.1/SCD Import SFP										^	^		~	_
FDP_ACF.1/SCD Import SFP  FDP_ETC.1/SVD Transfer						v							Х	_
						Х				~				_
FDP_ITC.1.DTBS FDP_ITC.1/SCD										Х			Х	
FDP_RIP.1				v							~		^	
				X	v						X	~		
FDP_SDI.2/Persistent FDP_SDI.2/DTBS				^	Х					~	^	Х		
										Х			~	
FDP_UCT.1/Receiver						v							Х	
FDP_UIT.1/SVD Transfer						Х				· ·				
FDP_UIT.1/TOE DTBS			~							Х	~			
FIA_AFL.1 FIA_ATD.1			X								X			
FIA_UAU.1														_
			X								X			X
FIA_UID.1 FMT_MOF.1			^	v							X			^
			v	X							^			_
FMT_MSA.1/Administrator FMT_MSA.1/Signatory			Х	X							v			
FMT_MSA.1/Signatory FMT_MSA.2											X		~	_
			~	Х							X		X	_
FMT_MSA.3 FMT_MTD.1			Х	^							X		^	
	-			v									_	
FMT_SMR.1 FPT_EMSEC.1	v			Х							Х		Х	
FPT FLS.1	Х			Х		-								
				٨		-	v							
FPT_PHP.1	-						Х	v						
FPT_PHP.3		v						Х				~		
FPT_TST.1 FTP_ITC.1/SCD Import		Х		<u> </u>		-						Х	_	
FTP_ITC.1/SVD Import FTP_ITC.1/SVD Transfer				<u> </u>		Х							Х	
				<u> </u>		٨				v				
FTP_ITC.1/DTBS Import				<u> </u>		-				Х	Х			
FTP_TRP.1/TOE	L			<u> </u>	<u> </u>	<u> </u>	<u> </u>				٨			

Table 6.2: Functional Requirements to TOE Security Objective Mapping



Ref.: SSE-0000078641

Page: 55/74

Environment Security Requirements / Environment Security Objectives	OE.CGA_Qcert	OE.HI_VAD	OE.SCA_Data_Intend	OE.SVD_Auth_CGA	OE.SCD_SVD_Corresp	OE.SCD_Transfer	OE.SCD_Unique
FCS_CKM.1					Х		Χ
FCS_CKM.4/Type1						Х	
FCS_COP.1/CORRESP					Х		
FDP_ACC.1/SCD Export SFP						Х	
FDP_UCT.1/Sender						Х	
FTP_ITC.1/SCD Export						Х	
FCS_CKM.2/CGA	Х						
FCS_CKM.3/CGA	Х						
FCS_COP.1/SCA Hash			Х				
FDP_UIT.1/SVD Import				Х			
FTP_ITC.1/SVD Import				Х			
FDP_UIT.1/SCA DTBS			Χ				
FTP_ITC.1/SCA DTBS			Χ				
FTP_TRP.1/SCA		Х					
R.Sigy_Name	Χ						

Table 6.3: IT Environment Functional requirement to Environment Security Objective Mapping

Objectives	Requirements
OT.Lifecycle_Security	ALC_DVS.2, ALC_LCD.1, ALC_TAT.2, ALC_DEL.1, AGD_PRE.1
OT.SCD_Secrecy	ADV_IMP.1, AVA_VAN.5
OT.Sigy_SigF	AGD_PRE.1, AGD_OPE.1, AVA_VAN.5
OT.Sig_Secure	AVA_VAN.5
	ALC_CMC.4, ALC_CMS.5, ALC_DEL.1, ADV_ARC.1, ADV_FSP.5, ADV_IMP.1,
Security objectives	ADV_TDS.4, AGD_OPE.1, AGD_PRE.1, ATE_COV.2, ATE_DPT.3, ATE_FUN.1, ATE_IND.2

**Table 6.4: Assurance Requirement to Security Objective Mapping** 

#### 6.3.2 Security Requirements Sufficiency

### 6.3.2.1 TOE SECURITY REQUIREMENTS SUFFICIENCY

**OT.EMSEC\_Design (Provide physical emanations security)** covers that no intelligible information is emanated. This is provided by FPT\_EMSEC.1.

**OT.Lifecycle\_Security (Lifecycle security)** is provided by the security assurance requirements ALC\_DVS.2, ALC\_LCD.1, ALC\_TAT.2, ALC\_DEL.1, and AGD\_PRE.1 that ensure the lifecycle security during the development, configuration and delivery phases of the TOE. The test functions FPT\_TST.1 and FPT\_AMT.1 provide failure detection throughout the lifecycle. FCS\_CKM.4 provides secure destruction of the SCD to conclude the operational usage of the TOE as SSCD.

OT.SCD\_Secrecy (Secrecy of signature-creation data) counters that, with reference to recital (18) of the Directive, storage or copying of SCD causes a threat to the legal validity of electronic signatures. When SCD/SVD pair is generated, OT.SCD\_Secrecy is provided by the security



Ref.: SSE-0000078641

Page: 56/74

functionalities specified by FDP\_ACC.1/INITIALISATION SFP and FDP\_ACF.1/INITIALISATION SFP that ensure that only authorised user can initialise the TOE and create or load the SCD. The authentication and access management functions specified by FMT\_MOF.1, FMT\_MSA.1/Administrator, FMT\_MSA.3 and FMT\_SMR.1 ensure that only the signatory can use the SCD and thus avoid that an attacker may gain information on it.

The security functionalities specified by FDP\_RIP.1 and FCS\_CKM.4 ensure that residual information on SCD is destroyed after the SCD has been use for signature creation and that destruction of SCD leaves no residual information. Cryptographic quality of SCD/SVD pair shall prevent disclosure of SCD by cryptographic attacks using the publicly known SVD.

The security functionalities specified by FDP\_SDI.2/Persistent ensure that no critical data is modified which could alter the efficiency of the security functionalities or leak information of the SCD.

FPT\_AMT.1 and FPT\_FLS.1 test the working conditions of the TOE and guarantee a secure state when integrity is violated and thus assure that the specified security functionalities are operational. An example where compromising error conditions are countered by FPT\_FLS is differential fault analysis (DFA).

The assurance requirements ADV\_IMP.1 by requesting evaluation of the TOE implementation and AVA\_VAN.5 by requesting that the TOE resists attacks with a high attack potential assure that the security functionalities are efficient.

**OT.SCD\_SVD\_Corresp (Correspondence between SVD and SCD)** addresses that the SVD corresponds to the SCD implemented by the TOE. When SCD/SVD pair is generated, this is provided by the algorithms specified by FCS\_CKM.1 to generate corresponding SVD/SCD pairs. The security functionalities specified by FDP\_SDI.2/Persistent ensure that the keys are not modified, so to retain the correspondence. Cryptographic correspondence is provided by FCS\_COP.1/CORRESP.

**OT.SCD\_Transfer (Secure transfer of SCD between SSCD)** is provided by FDP\_ITC.1/SCD Import and FDP\_UCT.1/Receiver that ensure that a trusted channel is provided and that confidentiality is maintained. Security functionalities specified by FDP\_ACC.1/SCD Import SFP, FMT\_MSA.2, FMT\_MSA.3, FMT\_SMR.1, and FDP\_ACF.1/SCD Import SFP ensure that transfer of SCDs is restricted to administrators. This supports the confidentiality-oriented functions. Security functionality FCS\_CKM.4 destroys the SCD before a SCD is re-imported into the TOE.

**OT.DTBS\_Integrity\_TOE** (Verification of DTBS-representation integrity) covers that integrity of the DTBS-representation to be signed is to be verified, as well as the DTBS-representation is not altered by the TOE. This is provided by the trusted channel integrity verification mechanisms of FDP\_ITC.1/DTBS, FTP\_ITC.1/DTBS Import, and by FDP\_UIT.1/TOE DTBS. The verification that the DTBS-representation has not been altered by the TOE is done by integrity functions specified by FDP\_SDI.2/DTBS. The access control requirements of FDP\_ACC.1/Signature-creation SFP and FDP\_ACF.1/Signature-creation SFP keeps unauthorised parties off from altering the DTBS-representation.



Ref.: SSE-0000078641

Page: 57/74

**OT.Sigy\_SigF** (Signature generation function for the legitimate signatory only) is provided by FIA\_UAU.1 and FIA\_UID.1 that ensure that no signature generation function can be invoked before the signatory is identified and authenticated.

The security functionalities specified by FDP\_ACC.1/Personalisation SFP, FDP\_ACC.1/Signature-Creation SFP, FDP\_ACF.1/Personalisation SFP, FDP\_ACF.1/Signature-Creation SFP, FMT\_MTD.1 and FMT\_SMR.1 ensure that the signature process is restricted to the signatory.

The security functionalitiess specified by FIA\_ATD.1, FMT\_MOF.1, FMT\_MSA.2, and MSA.3 ensure that the access to the signature generation functions remain under the sole control of the signatory, as well as FMT\_MSA.1/Signatory provides that the control of corresponding security attributes is under signatory's control.

The security functionalities specified by FDP\_SDI.2/Persistent and FPT\_TRP.1/TOE ensure the integrity of stored data both during communication and while stored.

The security functionalities specified by FDP\_RIP.1 and FIA\_AFL.1 provide protection against a number of attacks, such as cryptographic extraction of residual information, or brute force attacks against authentication.

The assurance measures specified by AGC\_OPE.1 and AGD\_PRE.1 provide the misuse of the TOE implementation.

The assurance measures specified by AVA\_VAN.5 by requesting that the TOE resists attacks with a high attack potential assure that the security functionalities are efficient.

**OT.Sig\_Secure (Cryptographic security of the electronic signature)** is provided by the cryptographic algorithms specified by FCS\_COP.1/SIGNING which ensures the cryptographic robustness of the signature algorithms. The security functionalities specified by FPT\_AMT.1 and FPT\_TST.1 ensure that the security functionalities are performing correctly. FDP\_SDI.2/Persistent corresponds to the integrity of the SCD implemented by the TOE.

OT.SVD\_Auth\_TOE (TOE ensures authenticity of the SVD) is provided by a trusted channel guaranteeing SVD origin and integrity by means of FTP\_ITC.1/SVD Transfer and FDP\_UIT.1/SVD Transfer. The cryptographic algorithms specified by FDP\_ACC.1/SVD Transfer SFP, FDP\_ACF.1/SVD Transfer SFP and FDP\_ETC.1/SVD Transfer ensure that only authorised user can Import the SVD from a SSCD Type1 (if SCD is imported) and Export the SVD to the CGA.

**OT.Tamper\_ID (Tamper detection)** is provided by FPT\_PHP.1 by the means of passive detection of physical attacks.

**OT.Tamper\_Resistance (Tamper resistance)** is provided by FPT\_PHP.3 to resist physical attacks.

**OT.Init (SCD/SVD generation)** addresses that generation of a SCD/SVD pair requires proper user authentication. FIA\_ATD.1 define RAD as the corresponding user attribute. The TSF specified by FIA\_UID.1 and FIA\_UAU.1 provide user identification and user authentication prior to enabling access to authorised functions. The attributes of the authenticated user are provided by FMT\_MSA.1/ADMINISTRATOR, FMT\_MSA.3 for static attribute initialisation. Access control is



Ref.: SSE-0000078641

Page: 58/74

provided by FDP\_ACC.1/INITIALISATION SFP and FDP\_ACF.1/INITIALISATION SFP. Effort to bypass the access control by a frontal exhaustive attack is blocked by FIA\_AFL.1.

**OT.SCD\_Unique (Uniqueness of the signature-creation data)** implements the requirement of practically unique SCD as laid down in the Directive [R13], Annex III, article 1(a), which is provided by the cryptographic algorithms specified by FCS\_CKM.1.

**O.Privacy (Protection of TOE identification and of stored data)** requires that the contactless interface does not allow an attacker to track the TOE or to get access to data stored on the TOE or exchanged with an authorized terminal. This is met by FIA\_UID.1 and FIA\_UAU.1 which requires that a terminal can only set up a trusted channel before it is identified and authenticated by the TOE, therefore an attacker will not be able to identify the TOE or interact with the TOE to get information. Setting up a trusted channel will also protect the exchanged data from disclosure. O.Privacy is also met by FCS.COP/TDES and FCS\_COP.1/MAC, which allow to set up a secure messaging in integrity and confidentiality.

#### 6.3.2.2 TOE ENVIRONMENT SECURITY REQUIREMENTS SUFFICIENCY

**OE.SCD\_SVD\_Corresp (Correspondence between SVD and SCD)** addresses that the SVD corresponds to the SCD implemented by the TOE. This is provided by the algorithms specified by FCS\_CKM.1 to generate corresponding SVD/SCD pairs. Cryptographic correspondence is provided by FCS\_COP.1/CORRESP.

**OE.SCD\_Transfer (Secure transfer of SCD between SSCD)** is provided by FDP\_UCT.1/Sender, that ensure that a trusted channel is provided and that confidentiality is maintained. Security functionalities complying with FDP\_ACC.1/Export SFP and FTP\_ITC.1/ SCD Export ensure that only TOE may export the SCD. Security functionality specified by FCS\_CKM.4/Type1 destroy the SCD, once exported from the TOE.

**OE.SCD\_Unique (Uniqueness of the signature-creation data)** stores the requirement of practically unique SCD as laid down in the Directive [R13], Annex III, article 1(a), which is provided by the cryptographic algorithms specified by FCS\_CKM.1.

**OE.CGA\_QCert (Generation of qualified certificates)** addresses the requirement of qualified certificates. The functions specified by FCS\_CKM.2/CGA provide the cryptographic key distribution method. The functions specified by FCS\_CKM.3/CGA ensure that the CGA imports the SVD using a secure channel and a secure key access method.

**OE.HI\_VAD (Protection of the VAD)** covers confidentiality and integrity of the VAD which is provided by the trusted path FTP\_TRP.1/SCA.

**OE.SCA\_Data\_Intend** (Data intended to be signed) is provided by the functions specified by FTP\_ITC.1/SCA DTBS and FDP\_UIT.1/SCA DTBS that ensure that the DTBS can be checked by the TOE, and FCS\_COP.1/SCA HASH that provides that the hashing function corresponds to the approved algorithms.



Ref.: SSE-0000078641

Page: 59/74

**OE.SVD\_Auth\_CGA** (**CGA** proves the authenticity of the **SVD**) is provided by FTP\_ITC.1/SVD.Import which assures identification of the sender and by FDP\_UIT.1/ SVD Import, which guarantees its integrity.

### 6.3.3 Dependency Rationale

#### 6.3.3.1 FUNCTIONAL AND ASSURANCE REQUIREMENTS DEPENDENCIES

The functional and assurance requirements dependencies for the TOE are completely fulfilled. The functional requirements dependencies for the TOE environment are not completely fulfilled (see section 6.3.3.2 for justification).

Requirements		Dependencies				
Functional Requ	irements					
FCS_CKM.1		FCS_COP.1/SIGNING, FCS_CKM.4, FMT_MSA.2				
FCS_CKM.4		FCS_CKM.1, FDP_ITC.1/SCD				
FCS_COP.1/COF	RRESP	FDP_ITC.1/DTBS, FCS_CKM.1, FCS_CKM.4				
FCS_COP.1/SIGN	NING	FDP_ITC.1/DTBS, FCS_CKM.1, FCS_CKM.4, FDP_ITC.1/SCD				
FCS_COP.1/TDE	S	FDP_ITC.1, FCS_CKM.1, FCS_CKM.4				
FCS_COP.1.MAC		FDP_ITC.1, FCS_CKM.1, FCS_CKM.4				
FDP_ACC.1/Initia	lisation SFP	FDP_ACF.1/Initialisation SFP				
FDP_ACC.1/Pers	onalisation SFP	FDP_ACF.1/Personalisation SFP				
	ature-Creation SFP	FDP_ACF.1/ Signature-Creation SFP				
FDP_ACC.1/SVD		FDP_ACF.1/ SVD Transfer SFP				
FDP_ACC.1/SCD	Import SFP	FDP_ACF.1/ SCD Import SFP				
FDP_ACF.1/Initia	lisation SFP	FDP_ACC.1/Initialisation SFP, FMT_MSA.3				
FDP_ACF.1/Pers	onalisation SFP	FDP_ACC.1/Personalisation SFP, FMT_MSA.3				
FDP_ACF.1/ Sign	nature-Creation SFP	FDP_ACC.1/ Signature-Creation SFP, FMT_MSA.3				
FDP_ACF.1/ SVD	Transfer SFP	FDP_ACC.1/ SVD Transfer SFP, FMT_MSA.3				
FDP_ACF.1/ SCD	Import SFP	FDP_ACC.1/ SCD Import SFP, FMT_MSA.3				
FDP_ETC.1/ SVD	Transfer SFP	FDP_ACC.1/ SVD Transfer SFP				
FDP_ITC.1/SCD		FDP_ACC.1/ SCD Import SFP, FMT_MSA.3				
FDP_ITC.1/DTBS	3	FDP_ACC.1/ Signature-Creation SFP, FMT_MSA.3				
FDP_UCT.1/Rece	eiver	FTP_ITC.1/ SCD Import SFP, FDP_ACC.1/ SCD Import SFP				
FDP_UIT.1/SVD		FTP_ITC.1/ SVD Transfer, FDP_ACC.1/ SVD Transfer SFP				
FDP_UIT.1/TOE I	DTBS	FDP_ACC.1/ Signature-Creation SFP, FTP_ITC.1/DTBS Import				
FIA_AFL.1		FIA_UAU.1				
FIA_UAU.1		FIA_UID.1				
FMT_MOF.1		FMT_SMF.1, FMT_SMR.1				
FMT_MSA.1/Adm	ninistrator	FDP_ACC.1/Initialisation SFP, FDP_ACC.1/ SCD Import SFP, FMT_SMF.1, FMT_SMR.1				
FMT_MSA.1/Sign	atory	FDP_ACC.1/ Signature-Creation SFP, FMT_SMF.1, FMT_SMR.1				
FMT_MSA.2		ADV_SPM.1, FDP_ACC.1/Personalisation SFP, FMT_SMR.1				
		FMT_MSA.1/Administrator, FMT_MSA.1/Signatory				
FMT_MSA.3		FMT_MSA.1/Administrator, FMT_MSA.1/Signatory, FMT_SMR.1				
FMT_MTD.1		FMT_SMF.1, FMT_SMR.1				
FMT_SMR.1		FIA_UID.1				
FPT_FLS.1		ADV_SPM.1				
FPT_PHP.1		FMT_MOF.1				
FPT_TST.1		None				
Assurance Requirements						
	PPs SARs ST SARs					
ACM_AUT.1	ALC_CMC.4	ALC_CMS.1, ALC_DVS.2, ALC_LCD.1				
ACM_CAP.4	ALC_CMC.4 ALC_CMS.5	ALC_CMS.1, ALC_DVS.2, ALC_LCD.1 /				
ACM_SCP.2	ALC_CMS.5	/				

Ref.: SSE-0000078641 Page: 60/74

ADO_DEL.2	
AGD_PRE.1	
ADV_ARC.1	
ADV_FSP.2         ADV_FSP.5         ADV_TDS.1, ADV_IMP.1           ADV_HLD.2         ADV_TDS.4         ADV_FSP.5           ADV_IMP.1         ADV_IMP.1         ADV_TDS.3, ALC_TAT.1           ADV_LLD.1         ADV_TDS.4         ADV_FSP.5           ADV_RCR.1         ADV_FSP.5         ADV_TDS.1, ADV_IMP.1           ADV_SPM.1         ASE         ASE           AGD_ADM.1         AGD_OPE.1         ADV_FSP.1           AGD_USR.1         AGD_OPE.1         ADV_FSP.1           ALC_DVS.1         ALC_DVS.2         /           ALC_LCD.1         ALC_LCD.1         /           ALC_TAT.1         ALC_TAT.2         ADV_IMP.1	
ADV_HLD.2         ADV_TDS.4         ADV_FSP.5           ADV_IMP.1         ADV_IDS.3, ALC_TAT.1           ADV_LLD.1         ADV_TDS.4         ADV_FSP.5           ADV_RCR.1         ADV_FSP.5         ADV_TDS.1, ADV_IMP.1           ADV_SPM.1         ASE         ASE           AGD_ADM.1         AGD_OPE.1         ADV_FSP.1           ACC_DVS.1         ALC_DVS.2         /           ALC_LCD.1         ALC_LCD.1         /           ALC_TAT.1         ALC_TAT.2         ADV_IMP.1	
ADV_IMP.1	
ADV_INT.2	
ADV_LLD.1	
ADV_RCR.1	
ADV_RCR.1 ADV_TDS.4 ADV_FSP.5 ADV_SPM.1 ASE AGD_ADM.1 AGD_OPE.1 ADV_FSP.1 AGD_USR.1 AGD_OPE.1 ALC_DVS.1 ALC_DVS.1 ALC_LCD.1 ALC_LCD.1 ALC_TAT.1 ALC_TAT.2 ADV_FSP.5 ASE ASE ADV_FSP.1 ADV_	
ADV_SPM.1 ASE ASE  AGD_ADM.1 AGD_OPE.1 ADV_FSP.1  AGD_USR.1 AGD_OPE.1 ADV_FSP.1  ALC_DVS.1 ALC_DVS.2 /  ALC_LCD.1 ALC_LCD.1 /  ALC_TAT.1 ALC_TAT.2 ADV_IMP.1	
AGD_ADM.1         AGD_OPE.1         ADV_FSP.1           AGD_USR.1         AGD_OPE.1         ADV_FSP.1           ALC_DVS.1         ALC_DVS.2         /           ALC_LCD.1         ALC_LCD.1         /           ALC_TAT.1         ALC_TAT.2         ADV_IMP.1	
AGD_USR.1         AGD_OPE.1         ADV_FSP.1           ALC_DVS.1         ALC_DVS.2         /           ALC_LCD.1         ALC_LCD.1         /           ALC_TAT.1         ALC_TAT.2         ADV_IMP.1	
ALC_DVS.1	
ALC_LCD.1	
ALC_TAT.1 ALC_TAT.2 ADV_IMP.1	
ATE COV 2 ATE COV 2 ADV ESP 2 ATE FUN 1	
[ME_00v.2   ME_00v.2   MDv_101.2, ME_101.1	
ATE_DPT.1 ATE_DPT.3 ADV_ARC.3, ADV_TDS.4, ATE_FUN.1	
ATE_FUN.1 ATE_FUN.1 ATE_COV.1	
ATE_IND.2 ATE_IND.2 ADV_FSP.2, AGD_OPE.1, AGD_PRE.1, ATE_COV.1, ATE_FUN.1	
AVA_MSU.3 AGD_OPE.1 ADV_FSP.1 AGD_PRE.1	
AVA_SOF.1 AVA_VAN.5 ADV_ARC.1, ADV_FSP.2, ADV_TDS.3, ADV_IMP.1, AGD_OPE.1, A	GD PRE.1
AVA_VLA.4 AVA_VAN.5 ADV_ARC.1, ADV_FSP.2, ADV_TDS.3, ADV_IMP.1, AGD_OPE.1, A	
Functional Requirements for Certification generation application (CGA)	
FCS_CKM.2/CGA unsupported dependencies, see sub-section 6.3.3.2 for justification	
FCS_CKM.3/CGA unsupported dependencies, see sub-section 6.3.3.2 for justification	
FDP_UIT.1/SVD Import FTP_ITC.1/SVD Import, unsupported dependencies, see sub-section	6.3.3.2 for justification
FTP_ITC.1/SVD Import None	
Functional Requirements for Signature creation application (SCA)	
FCS_COP.1/SCA HASH unsupported dependencies, see sub-section 6.3.3.2 for justification	
FDP_UIT.1/SCA DTBS FTP_ITC.1/ SCA DTBS, unsupported dependencies, see sub-section	6.3.3.2 for justification
FTP_ITC.1/SCA DTBS None	
FTP_TRP.1/SCA   None	
Functional Requirement for SSCD Type1	
FCS_CKM.1 FCS_CKM.4/Type1, FCS_COP.1/CORRESP, unsupported dependen 6.3.3.2 for justification	
FCS_CKM.4/Type1 FCS_CKM.1, unsupported dependencies, see sub-section 6.3.3.2 for	justification
FCS_COP.1/CORRESP unsupported dependencies, see sub-section 6.3.3.2 for justification	
FDP_ACC.1/SCD Export SFP unsupported dependencies, see sub-section 6.3.3.2 for justification	
FDP_UCT.1/Sender FDP_ACC.1/SCD Export, FTP_ITC/SCD Export	
FTP_ITC.1/SCD Export None	

**Table 6.5: Functional and Assurance Requirements Dependencies** 

### 6.3.3.2 JUSTIFICATION OF UNSUPPORTED DEPENDENCIES

The security functional dependencies for the TOE environment SSCD Type1, CGA and SCA are not completely supported by security functional requirements in section 6.1.3.

FCS CKM.1

The SSCD Type1 generates the SCD/SVD pair. The dependency for cryptographic secure key generation is supported by FCS\_COP.1/CORRESP, proof of SCD/SVD correspondence, and the key destruction by FCS\_CKM.4/Type1.

FCS\_CKM.4/Type1



Ref.: SSE-0000078641 Page: 61/74

The SSCD Type1 destroys the SCD once it has been exported. The dependency for key generation is supported by FCS\_CKM.1.

FCS\_COP.1/CORRESP

The SSCD Type1 does a cryptographic operation when creating the SCD/SVD pair, FCS\_CKM.1 and when destroying it, FCS\_CKM.4/Type1.

FDP/ACC.1/ SCD Export SFP

The SSCD Type1 will follow the SCD export SFP when exporting the SCD. The access control required by this SFP, FDP\_ACF.1 Security attribute based access control, is outside the scope of this ST.

FCS\_CKM.2/CGA

The CGA generates qualified electronic signatures including the SVD imported from the TOE. The FCS\_CKM.1 is not necessary because the CGA does not generate the SVD. There is no need to destroy the public SVD and therefore FCS\_CKM.4 is not required for the CGA.

FCS\_CKM.3/CGA

The CGA imports SVD via trusted cannel implemented by FTP\_ITC.1/ SVD import. The FCS\_CKM.1 is not necessary because the CGA does not generate the SVD. There is no need to destroy the public SVD and therefore FCS\_CKM.4 is not required for the CGA.

FDP\_UIT.1/ SVD Import (CGA)

The access control (FDP ACC.1) for the CGA is outside the scope of this Security Target.

FCS\_COP.1/ SCA HASH

The hash algorithm implemented by FCS\_COP.1/SCA HASH does not require any key or security management. Therefore FDP\_ITC.1, FCS\_CKM.1 and FCS\_CKM.4 are not required for FCS\_COP.1/SCA HASH in the SCA.

FDP\_UIT.1/ SCA DTBS

Access control (FDP\_ACC.1.1) for the SCA is outside of the scope of this Security Target.

FMT MOF.1

The TOE manage management function only during personalization phases, therefore FMT\_SMF.1 is not required.

FMT\_MOF.1/administrator

The TOE manage management function only during personalization phases, therefore FMT\_SMF.1 is not required.

FMT\_MOF.1/Signatory

The TOE manage management function only during personalization phases, therefore FMT\_SMF.1 is not required.



Ref.: SSE-0000078641 Page: 62/74

FMT\_MTD.1

The TOE manage management function only during personalization phases, therefore FMT\_SMF.1 is not required.

# 6.3.4 Security Requirements Grounding in Objectives

This chapter covers the grounding that has not been done in the precedent chapter.



Ref.: SSE-0000078641

Page: 63/74

Requirements		Security Objectives
PPs Security assurance requirements	ST Security assurance requirements	
ACM_AUT.1	ALC_CMC.4	EAL 5
ACM_CAP.4	ALC_CMC.4 ALC_CMS.5	EAL 5
ACM_SCP.2	ALC_CMS.5	EAL 5
ADO_DEL.2	ALC_DEL.1 AGD_PRE.1	EAL 5
ADO_IGS.1	AGD_PRE.1	EAL 5
ADV_FSP.2	ADV_FSP.5 EAL 5	
	ADV_INT.2	EAL 5
ADV_HLD.2	ADV_TDS.4	EAL 5
ADV_IMP.1	ADV_IMP.1	EAL 5
ADV_LLD.1	ADV_TDS.4	EAL 5
ADV_RCR.1	ADV_FSP.5 ADV TDS.4	EAL 5
ADV_SPM.1	ASE	EAL 5
AGD_ADM.1	AGD_OPE.1	EAL 5
AGD_USR.1	AGD_OPE.1	EAL 5
ALC_DVS.1	ALC_DVS.2	EAL 5, OT.Lifecycle_Security
ALC_LCD.1	ALC_LCD.1	EAL 5, OT.Lifecycle_Security
ALC_TAT.1	ALC_TAT.2	EAL 5, OT.Lifecycle_Security
ATE_COV.2	ATE_COV.2	EAL 5
ATE_DPT.1	ATE_DPT.3	EAL 5
ATE_FUN.1	ATE_FUN.1	EAL 5
ATE_IND.2	ATE_IND.2	EAL 5
AVA_MSU.3	AGD_OPE.1 AGD_PRE.1	OT.Sigy_SigF
AVA_SOF.1	AVA_VAN.5	OT.SCD_Secrecy, OT.Sigy_SigF
AVA_VLA.4	AVA_VAN.5	OT.SCD_Secrecy, OT.Sig_Secure,
Security requirements for the non IT environment		
R.Administrator_Guide		AGD_ADM.1
R.Sigy_Guide		AGD_USR.1
R.Sigy_Name		OE.CGA_QCert

Table 6.6: Assurance and Functional Requirement to Security Objective Mapping

Ref.: SSE-0000078641

Page: 64/74

# 7 TOE SUMMARY SPECIFICATION

#### 7.1 SECURITY FUNCTIONALITY DESCRIPTION

### 7.1.1 Chip security functionalities

The following functionalities of the product are directly addressed by the chip. The complete list the chip security functionality can be check in the chip Security Target [R11].

#### **TSF INTEGRITY**

This security functionality is responsible for:

- correcting single bit fails upon a read operation on each NVM byte,
- verifying valid CPU usage,
- checking integrity loss when accessing NVM, ROM or RAM,
- providing a sign engine to check code and/or data integrity loss,
- monitoring various manifestations of fault injection attempts,
- providing a security timeout feature (watchdog timer),
- providing the embedded software developer with the traceability information of the TOE.

### TSF\_PHYSICAL\_TAMPERING

This security functionality ensures that:

- The TOE detects clock and voltage supply operating changes by the environment,
- The TOE detects attempts to violate its physical integrity, and glitch attacks,
- The TOE is always clocked with shape and timing within specified operating conditions.

#### TSF SECURITY ADMIN

This security functionality ensures the management of the following security violation attempts:

- Incorrect CPU usage,
- Integrity loss in NVM, ROM or RAM
- Code signature alarm,
- Fault injection attempt,
- access attempt to unavailable or reserved memory areas,
- MPU errors,
- Clock and voltage supply operating changes,
- TOE physical integrity abuse.

Ref.: SSE-0000078641

Page: 65/74

#### TSF UNOBSERVABILITY

This security functionality prevents the disclosure of user data and of TSF data when it is transmitted between separate parts of the TOE (the different memories, the CPU and other functional units of the TOE such as a cryptographic co-processor are seen as separated parts of the TOE):

This functionality provides additional support mechanisms to the embedded software developer contributing to avoid information leakage.

#### TSF\_SYM\_CRYPTO

This security functionality provides DES and TDES data encryption / decryption capability, in order to compute Message Authentication code (MAC) or the encrypted data.

#### TSF ASYM CRYPTO

This security functionality provides:

- RSA verification (encryption) with an RSA modulo up to 4096 bits,
  - RSA signature (decryption) using or not using the Chinese Remainder Theorem (CRT), with an RSA modulo up to 4096 bits,
  - RSA private and public keys computation with an RSA modulo up to 4096 bits,
  - Prime number generation up to 3200 bits, with Rabin-Miller primality tests.

This functionality implements also the following standard hash function:

- SHA-1 hash function chaining blocks of 512 bits to get a 160 bits result,
- SHA-224 hash function chaining blocks of 512 bits to get a 224-bit result,
- SHA-256 hash function chaining blocks of 512 bits to get a 256-bit result.

This security function provides also the following basic functions for Elliptic Curves Cryptography over prime fields:

- general point addition,
- point expansion and compression,
- public scalar multiplication,
- private scalar multiplication.

#### TSF\_ALEAS

This security functionality provides a hardware Random Number Generator (RNG) to support security operations performed by cryptographic applications. The RNG complies with the AIS31 Class P2 quality metric.

# 7.1.2 Low level security functionalities

#### TSF\_PHYS



Ref.: SSE-0000078641 Page: 66/74

This security functionality provides protection mechanism of the TOE towards observation and physical tampering, such as random delay and desynchronization capability. This security functionality may call TSF\_UNOBSERVABILITY.

#### 7.1.3 Operating system security functionalities

#### TSF\_ACCESS

This security function manages the access to objects (files, directories, data and secrets) stored in E2PROM.

#### TSF INIT

This security function performs TOE testing and initialization after each reset of the TOE.

#### TSF MEMORY

This security function manages E<sup>2</sup>PROM and RAM erasure.

#### TSF\_CHECK

This security function performs data integrity checks.

#### TSF TEST

This security function performs self-tests at start-up and monitors code integrity during execution.

#### **TSF AUDIT**

This security function reacts when a fault or an anomaly is detected.

# 7.1.4 Application manager security functionalities

### TSF\_GESTION

This security function manages:

- Management of the secure state of the TOE.
- Application selection.
- Application separation.

# 7.1.5 Application security functionalities

#### TSF\_SECRET

This security function ensures secure management of secret such as cryptographic keys.

### TSF\_CRYPTO

This security function performs high level cryptographic operations.



Ref.: SSE-0000078641

Page: 67/74

### TSF\_AUTH

This security functionalities manages the authentication of the user, whether the signatory or the administrator.

### TSF\_RATIF

A counter may be associated to an authentication secret, which is used to count the number of successive unsuccessful authentication attempts.

Ref.: SSE-0000078641

Page: 68/74

# 8 DEFINITIONS, GLOSSARY AND ACRONYMS

#### 8.1 GLOSSARY

**Administrator** means a user that performs TOE initialisation, TOE personalisation, or other TOE administrative functions.

**Advanced electronic signature** (defined in the Directive [R13], article 2.2) means an electronic signature which meets the following requirements:

- (a) it is uniquely linked to the signatory;
- (b) it is capable of identifying the signatory;
- (c) it is created using means that the signatory can maintain under his sole control, and
- (d) it is linked to the data to which it relates in such a manner that any subsequent change of the data is detectable.

Authentication data is information used to verify the claimed identity of a user.

**CEN workshop agreement** (CWA) is a consensus-based specification, drawn up in an open workshop environment of the European Committee for Standardization (CEN). The SSCD Protection Profile (PP) [R8] & [R9] represent Annex A to the CWA that has been developed by the European Electronic Signature Standardisation Initiative (EESSI) CEN/ISSS electronic signature (E-SIGN) workshop, Area F on secure signature-creation devices (SSCD).

**Certificate** means an electronic attestation which links the SVD to a person and confirms the identity of that person. (defined in the Directive [R13], article 2.9)

**Certification generation application** (CGA) means a collection of application elements which requests the SVD from the SSCD for generation of the qualified certificate. The CGA stipulates the generation of a correspondent SCD / SVD pair by the SSCD, if the requested SVD has not been generated by the SSCD yet. The CGA verifies the authenticity of the SVD by means of

- (a) the SSCD proof of correspondence between SCD and SVD and
- (b) checking the sender and integrity of the received SVD.

**Certification-service-provider** (CSP) means an entity or a legal or natural person who issues certificates or provides other services related to electronic signatures. (defined in the Directive [R13], article 2.11)

**Data to be signed** (DTBS) means the complete electronic data to be signed (including both user message and signature attributes).

**Data to be signed representation** (DTBS-representation) means the data sent by the SCA to the TOE for signing and is

- (a) a hash-value of the DTBS or
- (b) an intermediate hash-value of a first part of the DTBS and a remaining part of the DTBS or
- (c) the DTBS.

The SCA indicates to the TOE the case of DTBS-representation, unless implicitly indicated. The hash-value in case



Ref.: SSE-0000078641 Page: 69/74

- (a) or the intermediate hash-value in case
- (b) is calculated by the SCA. The final hash-value in case
- (c) or the hash-value in case
- (d) is calculated by the TOE.

**Directive** The Directive 1999/93/ec of the European parliament and of the council of 13 December 1999 on a Community framework for electronic signatures [R13] is also referred to as the 'Directive' in the remainder of the PP.

**Qualified certificate** means a certificate which meets the requirements laid down in Annex I of the Directive [R13] and is provided by a CSP who fulfils the requirements laid down in Annex II of the Directive [R13]. (defined in the Directive [R13], article 2.10)

**Qualified electronic signature** means an advanced signature which is based on a qualified certificate and which is created by a SSCD according to the Directive [R13], article 5, paragraph 1.

**Reference authentication data** (RAD) means data persistently stored by the TOE for verification of the authentication attempt as authorised user.

**Secure signature-creation device** (SSCD) means configured software or hardware which is used to implement the SCD and which meets the requirements laid down in Annex III of the Directive [R13]. (SSCD is defined in the Directive [R13], article 2.5 and 2.6).

**Signatory** means a person who holds a SSCD and acts either on his own behalf or on behalf of the natural or legal person or entity he represents. (defined in the Directive [R13], article 2.3).

**Signature attributes** means additional information that is signed together with the user message.

**Signature-creation application** (SCA) means the application used to create an electronic signature, excluding the SSCD. I.e., the SCA is a collection of application elements

- to perform the presentation of the DTBS to the signatory prior to the signature process according to the signatory's decision,
- to send a DTBS-representation to the TOE, if the signatory indicates by specific non-misinterpretable input or action the intend to sign,
- to attach the qualified electronic signature generated by the TOE to the data or provides the qualified electronic signature as separate data.

**Signature-creation data** (SCD) means unique data, such as codes or private cryptographic keys, which are used by the signatory to create an electronic signature. (defined in the Directive [R13], article 2.4).

**Signature-creation system** (SCS) means the overall system that creates an electronic signature. The signature-creation system consists of the SCA and the SSCD.

**Signature-verification data** (SVD) means data, such as codes or public cryptographic keys, which are used for the purpose of verifying an electronic signature. (defined in the Directive [R13], article 2.7)



Ref.: SSE-0000078641

Page: 70/74

**Signed data object** (SDO) means the electronic data to which the electronic signature has been attached to or logically associated with as a method of authentication.

SSCD provision service means a service that prepares and provides a SSCD to subscribers.

User means any entity (human user or external IT entity) outside the TOE that interacts with the TOE.

**Verification authentication data** (VAD) means authentication data provided as input by knowledge or authentication data derived from user's biometric characteristics.

#### 8.2 ACRONYMS

CC Common Criteria

CGA Certification Generation Application

CM Configuration Management

DTBS Data To Be Signed

EAL Evaluation Assurance Level

IAS Identité Authentification Signature

ICAO International Civil Aviation Organization

IT Information Technology

JCRE Java Card Runtime Environment

JVM Java Virtual Machine

OS Operating System

PP Protection Profile

RAD Reference Authentication Data

RNG Random Number Generator

SAR Security Assurance Requirement

SCA Signature-Creation Application

SCD Signature-Creation Data

SCS Signature-Creation System

SDO Signed Data Object

SFP Security Function Policy

SFR Security Functional Requirement



Ref.: SSE-0000078641

Page: 71/74

SSCD Secure Signature-Creation Device

ST Security Target

SVD Signature-Verification Data

TOE Target of Evaluation

TSC TSF Scope of Control

TSF TOE Security Functions

TSFI TSF Interface

TSP TOE Security Policy

VAD Verification Authentication Data

VGP Visa Global Platform

Ref.: SSE-0000078641

Page: 72/74

# 9 REFERENCE AND APPLICABLE DOCUMENTS

### 9.1 REFERENCE DOCUMENTS

Designation	Reference	Title	Revision	Date
		Common Criteria v2.3		
[R1]	CCMB-2005-08-001	Common Criteria for Information Technology Security Evaluation, Part 1: Introduction and general model	Version 2.3	August 2005
[R2]	CCMB-2005-08-002	Common Criteria for Information Technology Security Evaluation, Part 2: Security Functional Components	Version 2.3	August 2005
[R3]	CCMB-2005-08-003	Common Criteria for Information Technology Security Evaluation, Part 3: Security Assurance Components	Version 2.3	August 2005
		Common Criteria v3.1		
[R4]	CCMB-2006-09-001	Common Criteria for Information Technology Security Evaluation, Part 1: Introduction and general model	Version 3.1, Revision 1	September 2006
[R5]	CCMB-2007-09-002	Common Criteria for Information Technology Security Evaluation, Part 2: Security Functional Components	Version 3.1, Revision 2	September 2007
[R6]	CCMB-2007-09-003	Common Criteria for Information Technology Security Evaluation, Part 3: Security Assurance Components	Version 3.1, Revision 2	September 2007
[R7]	CCMB-2007-09-004	Common Methodology for Information Technology Security Evaluation, Evaluation Methodology	Version 3.1, Revision 2	September 2007
	Protection	on Profiles and Security Target		
[R8]	PP0005	Protection Profile - Secure Signature- Creation Device Type 2	Version 1.04	25 July 2001
[R9]	PP0006	Protection Profile - Secure Signature- Creation Device Type 3	version 1.05	25 July 2001
[R10]	BSI-PP-0002-2001	Protection Profile, Security IC Platform Protection Profile. Certified by BSI (Bundesamt für Sicherheit in der Informationstechnik).	Version 1.0	July 2001
[R11]	SMD_SB23YR80_ST_09_00 1	SB23YR80B Security Target - Public Version	Rev 01.00	March 2009
[R11]	ANSSI-2010/02	SB23YR80 Version B with NesLib Version 3 – Chip Certificate	Version 1.0	January 2010
	Tech	nical or legal specifications		



Ref.: SSE-0000078641

Page: 73/74

Designation	Reference	Title	Revision	Date
[R13]	199/93/EC	DIRECTIVE 1999/93/EC OF THE EUROPEAN PARLIAMENT AND OF THE COUNCIL of 13 December 1999 on a Community framework for electronic signatures Passports with Biometric Identification Capability.		13 December 1999
[R14]		Algorithms and parameters for algorithms, list of algorithms and parameters eligible for electronic signatures, procedures as defined in the directive 1999/93/EC, article 9 on the 'Electronic Signature Committee' in the Directive.		
[R15]	CWA 14890-1	CWA 14890-1: Application Interface for smart cards used as Secure Signature Creation Devices – Part 1: Basic requirements – (AREA-K-1)		April 2004
[R16]	CWA 14890-2	CWA 14890-2: Application Interface for smart cards used as Secure Signature Creation Devices – Part 2: Additional Services – (AREA-K-2)		May 2004
[R17]		Plate-forme commune pour l'eAdministration – Spécification technique	Version 1.01	
[R18]	ICAO Doc 9303	part 1 volume 1, Sixth edition, 2006, Passports with Machine Readable Data Stored in Optical Character Recognition Format; part 1 volume 2, Sixth edition, 2006, Specifications for Electronically Enabled Passports with Biometric Identification	Sixth edition	2006
		Capability.		
[R19]		The Elliptic Curve Digitale Signature Algorithm (ECDSA)		
	С	C supporting document		
[R20]	CCDB-2008-04-001	Supporting Document - Mandatory Technical Document - Application of Attack Potential to Smartcards	V2.5, R1	April 2008
[R21]	CCDB-2007-09-001	Supporting Document - Mandatory Technical Document - Composite product evaluation for Smartcards and similar devices	V1.0, R1	September 2007

Ref.: SSE-0000078641

Page: 74/74

# 9.2 APPLICABLE DOCUMENTS

Designation	Reference	Title	Revision	Date
		Cryptography		
[R22]	RSASSA-PKCS1-v1_5	RSA Laboratories, PKCS#1 v2.1: RSA Cryptography Standard	Version 2.1	June 14, 2002
[R23]	ISO/IEC 15946	ISO/IEC 15946: Information technology – Security techniques – Cryptographic techniques based on elliptic curves – Part 3: Key establishment.		2002
[R24]	FIPS PUB 46-3	Federal Information Processing Standards Publication FIPS PUB 46-3, Data Encryption Standards (DES), U.S. Department Of Commerce / National Institute of Standards and Technology.		Reaffirmed 1999 October 25
[R25]	ANSI X9.31	American Bankers Association, Digital Signatures Using Reversible Public Key Cryptography for the Financial Services Industry (rDSA), ANSI X9.31-1998 - Appendix A.2.4		1998
[R26]		Federal Information Processing Standards Publication 180-2 SECURE HASH STANDARD (+ Change Notice to include SHA-224), U.S. DEPARTMENT OF COMMERCE/National Institute of Standards and Technology		2002 August 1
		OTHER		
[R27]		VISA global platform requirements configuration 3 – compact	v2.1.1	May 2003
[R28]		Java Card 2.2.2 - Application Programming Interfaces, Sun Microsystems	V2.2.2	March 2006
[R29]		Java Card 2.2.2 - JCRE, Sun Microsystems	V2.2.2	March 2006
[R30]		Java Card 2.2.2 - Virtual Machine Specifications, Sun Microsystems	V2.2.2	March 2006
[R31]		Plate-forme commune pour l'eAdministration – Spécification technique	Version 1.01	
[R32]		EMV CPS	1.0 Final	16 June 2003
[R33]	ANSI X9.31	American Bankers Association, Digital Signatures Using Reversible Public Key Cryptography for the Financial Services Industry (rDSA) - Appendix A.2.4		1998