ASEPCOS-TS/CNS STMicroelectronics

Public Security Target

ASEPCOS-TS/CNS STM with Digital Signature Application on ST23YR48/80 with NesLib v3.0

Version 1.1

August 30, 2010



Contents

2.1. GENERAL 8 2.2. SECURE SIGNATURE CREATION DEVICES 9 2.3. LIMITS OF THE TOE 10 2.4. TOE LIFE CYCLE 12 2.5. FEATURES OF THE TOE – INFORMATIONAL 14 3. CONFORMANCE CLAIMS 16 3.1. CC CONFORMANCE CLAIM 16 3.2. PP CLAIM 16 4. TOE SECURITY ENVIRONMENT 17 4.1. ASSETS 17 4.2. SUBJECTS 17 4.3. THREATS 18 4.4. ORGANISATIONAL SECURITY POLICIES 18 4.5. ASSUMPTIONS 19 5. SECURITY OBJECTIVES 20 5.1. SECURITY OBJECTIVES FOR THE TOE 20 5.2. SECURITY OBJECTIVES FOR THE ENVIRONMENT 21 6. EXTENDED COMPONENTS DEFINITION 23 6.1. TOE EMANATION (FPT_EMSEC.1) 23 7. SECURITY REQUIREMENTS 24 7.1. TOE SECURITY FUNCTIONAL REQUIREMENTS 24 7.1. TOE SECURITY FUNCTIONS 34 8. TOE SUMMARY SPECIFICATION 34 8.1. TOE SECURITY FUNCTIONS 34 9.2. SECURITY REQUIREMENTS GROUNDING IN OBJECTIVES 35 9.3. TOE SUMMARY SPECI	1. S	ST INTRODUCTION	4
1.3. ST OVERVIEW 6 1.4. CC CONFORMANCE 7 2. TOE DESCRIPTION 8 2.1. GENERAL 8 2.2. SECURE SIGNATURE CREATION DEVICES 9 2.3. LIMITS OF THE TOE 10 2.4. TOE LIFE CYCLE 12 2.5. FEATURES OF THE TOE — INFORMATIONAL 14 3. CONFORMANCE CLAIMS 16 3.1. CC CONFORMANCE CLAIM 16 3.2. PP CLAIM 16 3.2. PP CLAIM 16 4. TOE SECURITY ENVIRONMENT 17 4.1. ASSETS 17 4.2. SUBJECTS 17 4.2. SUBJECTS 17 4.3. THREATS 18 4.4. ORGANISATIONAL SECURITY POLICIES 19 4.5. ASSUMPTIONS 19 5.1. SECURITY OBJECTIVES 20 5.1. SECURITY OBJECTIVES FOR THE TOE 20 5.2. SECURITY OBJECTIVES FOR THE ENVIRONMENT 21 6. EXTENDED COMPONENTS DEFINITION </th <th>1.1.</th> <th>ST IDENTIFICATION</th> <th>4</th>	1.1.	ST IDENTIFICATION	4
1.4. CC CONFORMANCE 7 2. TOE DESCRIPTION 8 2.1. GENERAL 8 2.2. SECURE SIGNATURE CREATION DEVICES 9 2.3. LIMITS OF THE TOE 10 2.4. TOE LIFE CYCLE 12 2.5. FEATURES OF THE TOE – INFORMATIONAL 14 3. CONFORMANCE CLAIMS 16 3.1. CC CONFORMANCE CLAIM 16 3.2. PP CLAIM 16 4. TOE SECURITY ENVIRONMENT 17 4.1. ASSETS 17 4.2. SUBJECTS 17 4.3. THREATS 18 4.4. ORGANISATIONAL SECURITY POLICIES 19 4.5. ASSUMPTIONS 19 5.1. SECURITY OBJECTIVES 20 5.1. SECURITY OBJECTIVES FOR THE TOE 20 5.2. SECURITY OBJECTIVES FOR THE TOE 20 5.2. SECURITY OBJECTIVES FOR THE ETOE 20 5.1. SECURITY OBJECTIVES FOR THE ETOE 20 5.2. SECURITY OBJECTIVES FOR THE ETOE 20 <tr< th=""><td>1.2.</td><td>. Composite TOE</td><td>5</td></tr<>	1.2.	. Composite TOE	5
2. TOE DESCRIPTION 8 2.1. GENERAL 8 2.2. SECURE SIGNATURE CREATION DEVICES 9 2.3. LIMITS OF THE TOE 10 2.4. TOE LIFE CYCLE 12 2.5. FEATURES OF THE TOE – INFORMATIONAL 14 3. CONFORMANCE CLAIMS 16 3.1. CC CONFORMANCE CLAIM 16 3.2. PP CLAIM 16 4. TOE SECURITY ENVIRONMENT 17 4.1. ASSETS 17 4.2. SUBJECTS 17 4.3. THREATS 18 4.4. ORGANISATIONAL SECURITY POLICIES 19 4.5. ASSUMPTIONS 19 5. SECURITY OBJECTIVES 20 5. SECURITY OBJECTIVES FOR THE TOE 20 5. S. SECURITY OBJECTIVES FOR THE ENVIRONMENT 21 6. EXTENDED COMPONENTS DEFINITION 23 6.1. TOE EMANATION (FPT_EMSEC.1) 23 7. SECURITY REQUIREMENTS 24 7.1. TOE SECURITY FUNCTIONAL REQUIREMENTS 24 7.2. TOE SECURITY FUNCTIONS 34 8. TOE SUMMARY SPECIFICATION 34 8.1. TOE SECURITY FUNCTIONS 35 9.2. SECURITY REQUIREMENTS GROUNDING IN OBJECTIVES	1.3.	ST OVERVIEW	6
2.1. GENERAL 8 2.2. SECURE SIGNATURE CREATION DEVICES 9 2.3. LIMITS OF THE TOE 10 2.4. TOE LIFE CYCLE 12 2.5. FEATURES OF THE TOE – INFORMATIONAL 14 3. CONFORMANCE CLAIMS 16 3.1. CC CONFORMANCE CLAIM 16 3.2. PP CLAIM 16 4. TOE SECURITY ENVIRONMENT 17 4.1. ASSETS 17 4.2. SUBJECTS 17 4.3. THREATS 18 4.4. ORGANISATIONAL SECURITY POLICIES 19 4.5. ASSUMPTIONS 19 5. SECURITY OBJECTIVES 20 5.1. SECURITY OBJECTIVES FOR THE TOE 20 5.2. SECURITY OBJECTIVES FOR THE ENVIRONMENT 21 6. EXTENDED COMPONENTS DEFINITION 23 6.1. TOE EMANATION (FPT_EMSEC.1) 23 6.1. TOE EMANATION (FPT_EMSEC.1) 23 7. SECURITY REQUIREMENTS 24 7.2. TOE SECURITY FUNCTIONAL REQUIREMENTS 24 7.2. TOE SECURITY FUNCTIONS 34 8. TOE SUMMARY SPECIFICATION 34 8.1. TOE SECURITY FUNCTIONS 35 9.2. SECURITY REQUIREMENTS GROUNDING IN	1.4.	. CC CONFORMANCE	7
2.2. SECURE SIGNATURE CREATION DEVICES. 9 2.3. LIMITS OF THE TOE. 10 2.4. TOE LIFE CYCLE. 12 2.5. FEATURES OF THE TOE. INFORMATIONAL. 14 3. CONFORMANCE CLAIMS. 16 3.1. CC CONFORMANCE CLAIM. 16 3.2. PP CLAIM. 16 4. TOE SECURITY ENVIRONMENT. 17 4.1. ASSETS. 17 4.2. SUBJECTS. 17 4.3. THREATS. 18 4.4. ORGANISATIONAL SECURITY POLICIES. 19 4.5. ASSUMPTIONS. 19 5. SECURITY OBJECTIVES 20 5.1. SECURITY OBJECTIVES FOR THE TOE. 20 5.2. SECURITY OBJECTIVES FOR THE ENVIRONMENT 21 6. EXTENDED COMPONENTS DETINITION 23 6.1. TOE EMANATION (FPT_EMSEC.1) 23 6.1. TOE EMANATION (FPT_EMSEC.1) 23 7. SECURITY REQUIREMENTS 24 7.2. TOE SECURITY FUNCTIONAL REQUIREMENTS 24 7.2. TOE SECURITY FUNCTIONS 34 8. TOE SUMMARY SPECIFICATION 34 8.1. TOE SECURITY FUNCTIONS 35 9.2. SECURITY REQUIREMENTS GROUNDING IN OBJECTIVES 35 <tr< th=""><th>2. T</th><th>TOE DESCRIPTION</th><th>8</th></tr<>	2. T	TOE DESCRIPTION	8
2.3. LIMITS OF THE TOE 10 2.4. TOE LIFE CYCLE 12 2.5. FEATURES OF THE TOE – INFORMATIONAL 14 3. CONFORMANCE CLAIMS 16 3.1. CC CONFORMANCE CLAIM 16 3.2. PP CLAIM 16 4. TOE SECURITY ENVIRONMENT 17 4.1. ASSETS 17 4.2. SUBJECTS 17 4.3. THREATS 18 4.4. ORGANISATIONAL SECURITY POLICIES 19 4.5. ASSUMPTIONS 19 5. SECURITY OBJECTIVES 20 5.1. SECURITY OBJECTIVES FOR THE TOE 20 5.2. SECURITY OBJECTIVES FOR THE ENVIRONMENT 21 6. EXTENDED COMPONENTS DEFINITION 23 6.1. TOE EMANATION (FPT_EMSEC.I) 23 7. SECURITY REQUIREMENTS 24 7.2. TOE SECURITY FUNCTIONAL REQUIREMENTS 24 7.2. TOE SECURITY FUNCTIONAL REQUIREMENTS 33 8. TOE SUMMARY SPECIFICATION 34 8.1. TOE SECURITY FUNCTIONS 34 9.1. DEPENDENCIES RATIONALE 35 9.2. SECURITY REQUIREMENTS GROUNDING IN OBJECTIVES 35 9.3. TOE SUMMARY SPECIFICATIONS RATIONALE 35 <tr< th=""><td>2.1.</td><td>General</td><td>8</td></tr<>	2.1.	General	8
2.4. TOE LIFE CYCLE	2.2.	SECURE SIGNATURE CREATION DEVICES	9
2.5. FEATURES OF THE TOE – INFORMATIONAL 14 3. CONFORMANCE CLAIMS 16 3.1. CC CONFORMANCE CLAIM 16 3.2. PP CLAIM 16 4. TOE SECURITY ENVIRONMENT 17 4.1. ASSETS 17 4.2. SUBJECTS 17 4.3. THREATS 18 4.4. ORGANISATIONAL SECURITY POLICIES 19 4.5. ASSUMPTIONS 19 5. SECURITY OBJECTIVES 20 5.1. SECURITY OBJECTIVES FOR THE TOE 20 5.2. SECURITY OBJECTIVES FOR THE ENVIRONMENT 21 6. EXTENDED COMPONENTS DEFINITION 23 6.1. TOE EMANATION (FPT_EMSEC.1) 23 7. SECURITY REQUIREMENTS 24 7.1. TOE SECURITY FUNCTIONAL REQUIREMENTS 24 7.2. TOE SECURITY ASSURANCE REQUIREMENTS 33 8. TOE SUMMARY SPECIFICATION 34 8.1. TOE SECURITY REQUIREMENTS GROUNDING IN OBJECTIVES 35 9.3. TOE SUMMARY SPECIFICATIONS RATIONALE 35 </th <td>2.3.</td> <td>LIMITS OF THE TOE</td> <td>10</td>	2.3.	LIMITS OF THE TOE	10
3. CONFORMANCE CLAIMS 16 3.1. CC CONFORMANCE CLAIM 16 3.2. PP CLAIM 16 4. TOE SECURITY ENVIRONMENT 17 4.1. ASSETS 17 4.2. SUBJECTS 17 4.3. THREATS 18 4.4. ORGANISATIONAL SECURITY POLICIES 19 4.5. ASSUMPTIONS 19 5. SECURITY OBJECTIVES 20 5.1. SECURITY OBJECTIVES FOR THE TOE 20 5.2. SECURITY OBJECTIVES FOR THE ENVIRONMENT 21 6. EXTENDED COMPONENTS DEFINITION 23 6.1. TOE EMANATION (FPT_EMSEC.1) 23 7. SECURITY REQUIREMENTS 24 7.1. TOE SECURITY FUNCTIONAL REQUIREMENTS 24 7.2. TOE SECURITY ASSURANCE REQUIREMENTS 33 8. TOE SUMMARY SPECIFICATION 34 8.1. TOE SECURITY FUNCTIONS 34 9. RATIONALE 35 9.1. DEPENDENCIES RATIONALE 35 9.2. SECURITY REQUIREMENTS GROUNDING IN OBJECTIVES 35 9.3. TOE SUMMARY SPECIFICATIONS RATIONALE 35 9.4. RATIONALE FOR EXTENSIONS 35 9.5. PP CLAIM RATIONALE 35 9.5. P	2.4.	TOE LIFE CYCLE	12
3.1. CC CONFORMANCE CLAIM. 16 3.2. PP CLAIM. 16 4. TOE SECURITY ENVIRONMENT. 17 4.1. ASSETS. 17 4.2. SUBJECTS. 17 4.3. THREATS. 18 4.4. ORGANISATIONAL SECURITY POLICIES. 19 4.5. ASSUMPTIONS. 19 5. SECURITY OBJECTIVES 20 5.1. SECURITY OBJECTIVES FOR THE TOE. 20 5.2. SECURITY OBJECTIVES FOR THE ENVIRONMENT. 21 6. EXTENDED COMPONENTS DEFINITION. 23 6.1. TOE EMANATION (FPT_EMSEC.1) 23 7. SECURITY REQUIREMENTS 24 7.1. TOE SECURITY ASSURANCE REQUIREMENTS 24 7.2. TOE SECURITY ASSURANCE REQUIREMENTS 33 8. TOE SUMMARY SPECIFICATION 34 8.1. TOE SECURITY FUNCTIONS 34 9.1. DEPENDENCIES RATIONALE 35 9.2. SECURITY REQUIREMENTS GROUNDING IN OBJECTIVES 35 9.3. TOE SUMMARY SPECIFICATIONS RATIONALE 35 <td>2.5.</td> <td>. FEATURES OF THE TOE – INFORMATIONAL</td> <td>14</td>	2.5.	. FEATURES OF THE TOE – INFORMATIONAL	14
3.2. PP CLAIM 16 4. TOE SECURITY ENVIRONMENT 17 4.1. ASSETS 17 4.2. SUBJECTS 17 4.3. THREATS 18 4.4. ORGANISATIONAL SECURITY POLICIES 19 4.5. ASSUMPTIONS 19 5. SECURITY OBJECTIVES 20 5.1. SECURITY OBJECTIVES FOR THE TOE 20 5.2. SECURITY OBJECTIVES FOR THE ENVIRONMENT 21 6. EXTENDED COMPONENTS DEFINITION 23 6.1. TOE EMANATION (FPT_EMSEC.1) 23 7. SECURITY REQUIREMENTS 24 7.1. TOE SECURITY FUNCTIONAL REQUIREMENTS 24 7.2. TOE SECURITY ASSURANCE REQUIREMENTS 33 8. TOE SUMMARY SPECIFICATION 34 8.1. TOE SECURITY FUNCTIONS 34 9. RATIONALE 35 9.1. DEPENDENCIES RATIONALE 35 9.2. SECURITY REQUIREMENTS GROUNDING IN OBJECTIVES 35 9.3. TOE SUMMARY SPECIFICATIONS RATIONALE 35 9.4. RATIONALE FOR EXTENSIONS 35 9.5. PP CLAIM RATIONALE 35 9.5. PP CLAIM RATIONALE 35 10. TERMINOLOGY 36	3. (CONFORMANCE CLAIMS	16
4. TOE SECURITY ENVIRONMENT 17 4.1. ASSETS 17 4.2. SUBJECTS 17 4.3. THREATS 18 4.4. ORGANISATIONAL SECURITY POLICIES 19 4.5. ASSUMPTIONS 19 5. SECURITY OBJECTIVES 20 5.1. SECURITY OBJECTIVES FOR THE TOE 20 5.2. SECURITY OBJECTIVES FOR THE ENVIRONMENT 21 6. EXTENDED COMPONENTS DEFINITION 23 6.1. TOE EMANATION (FPT_EMSEC.1) 23 7. SECURITY REQUIREMENTS 24 7.1. TOE SECURITY FUNCTIONAL REQUIREMENTS 24 7.2. TOE SECURITY ASSURANCE REQUIREMENTS 24 7.2. TOE SECURITY FUNCTIONS 34 8.1. TOE SECURITY FUNCTIONS 34 8.1. TOE SECURITY FUNCTIONS 34 9.1. DEPENDENCIES RATIONALE 35 9.2. SECURITY REQUIREMENTS GROUNDING IN OBJECTIVES 35 9.3. TOE SUMMARY SPECIFICATIONS RATIONALE 35 9.4. RATIONALE FOR EXTENSIONS 35 9.5. PP CLAIM RATIONALE 35 10. TERMINOLOGY 36	3.1.	. CC CONFORMANCE CLAIM	16
4.1. ASSETS. 17 4.2. SUBJECTS. 17 4.3. THREATS. 18 4.4. ORGANISATIONAL SECURITY POLICIES 19 4.5. ASSUMPTIONS. 19 5. SECURITY OBJECTIVES 20 5.1. SECURITY OBJECTIVES FOR THE TOE. 20 5.2. SECURITY OBJECTIVES FOR THE ENVIRONMENT 21 6. EXTENDED COMPONENTS DEFINITION 23 6.1. TOE EMANATION (FPT_EMSEC.1) 23 7. SECURITY REQUIREMENTS 24 7.1. TOE SECURITY FUNCTIONAL REQUIREMENTS 24 7.2. TOE SECURITY ASSURANCE REQUIREMENTS 33 8. TOE SUMMARY SPECIFICATION 34 8.1. TOE SECURITY FUNCTIONS 34 9.1. DEPENDENCIES RATIONALE 35 9.2. SECURITY REQUIREMENTS GROUNDING IN OBJECTIVES 35 9.3. TOE SUMMARY SPECIFICATIONS RATIONALE 35 9.4. RATIONALE FOR EXTENSIONS 35 9.5. PP CLAIM RATIONALE 35 9.6. PP CLAIM RATIONALE 35 10. TERMINOLOGY 36	3.2.	PP CLAIM	16
4.2. SUBJECTS. 17 4.3. THREATS 18 4.4. ORGANISATIONAL SECURITY POLICIES 19 4.5. ASSUMPTIONS 19 5. SECURITY OBJECTIVES 20 5.1. SECURITY OBJECTIVES FOR THE TOE 20 5.2. SECURITY OBJECTIVES FOR THE ENVIRONMENT 21 6. EXTENDED COMPONENTS DEFINITION 23 6.1. TOE EMANATION (FPT_EMSEC.1) 23 7. SECURITY REQUIREMENTS 24 7.1. TOE SECURITY FUNCTIONAL REQUIREMENTS 24 7.2. TOE SECURITY ASSURANCE REQUIREMENTS 33 8. TOE SUMMARY SPECIFICATION 34 8.1. TOE SECURITY FUNCTIONS 34 9.1. DEPENDENCIES RATIONALE 35 9.2. SECURITY REQUIREMENTS GROUNDING IN OBJECTIVES 35 9.3. TOE SUMMARY SPECIFICATIONS RATIONALE 35 9.4. RATIONALE FOR EXTENSIONS 35 9.5. PP CLAIM RATIONALE 35 10. TERMINOLOGY 36	4. T	TOE SECURITY ENVIRONMENT	17
4.3. THREATS. 18 4.4. ORGANISATIONAL SECURITY POLICIES 19 4.5. ASSUMPTIONS. 19 5. SECURITY OBJECTIVES 20 5.1. SECURITY OBJECTIVES FOR THE TOE 20 5.2. SECURITY OBJECTIVES FOR THE ENVIRONMENT 21 6. EXTENDED COMPONENTS DEFINITION 23 6.1. TOE EMANATION (FPT_EMSEC.1) 23 7. SECURITY REQUIREMENTS 24 7.1. TOE SECURITY FUNCTIONAL REQUIREMENTS 24 7.2. TOE SECURITY ASSURANCE REQUIREMENTS 33 8. TOE SUMMARY SPECIFICATION 34 8.1. TOE SECURITY FUNCTIONS 34 9. RATIONALE 35 9.1. DEPENDENCIES RATIONALE 35 9.2. SECURITY REQUIREMENTS GROUNDING IN OBJECTIVES 35 9.3. TOE SUMMARY SPECIFICATIONS RATIONALE 35 9.4. RATIONALE FOR EXTENSIONS 35 9.5. PP CLAIM RATIONALE 35 10. TERMINOLOGY 36	4.1.	. Assets	17
4.4. ORGANISATIONAL SECURITY POLICIES 19 4.5. ASSUMPTIONS 19 5. SECURITY OBJECTIVES 20 5.1. SECURITY OBJECTIVES FOR THE TOE 20 5.2. SECURITY OBJECTIVES FOR THE ENVIRONMENT 21 6. EXTENDED COMPONENTS DEFINITION 23 6.1. TOE EMANATION (FPT_EMSEC.1) 23 7. SECURITY REQUIREMENTS 24 7.1. TOE SECURITY FUNCTIONAL REQUIREMENTS 24 7.2. TOE SECURITY ASSURANCE REQUIREMENTS 33 8. TOE SUMMARY SPECIFICATION 34 8.1. TOE SECURITY FUNCTIONS 34 9. RATIONALE 35 9.1. DEPENDENCIES RATIONALE 35 9.2. SECURITY REQUIREMENTS GROUNDING IN OBJECTIVES 35 9.3. TOE SUMMARY SPECIFICATIONS RATIONALE 35 9.4. RATIONALE FOR EXTENSIONS 35 9.5. PP CLAIM RATIONALE 35 10. TERMINOLOGY 36	4.2.	. Subjects	17
4.5. ASSUMPTIONS. 19 5. SECURITY OBJECTIVES 20 5.1. SECURITY OBJECTIVES FOR THE TOE 20 5.2. SECURITY OBJECTIVES FOR THE ENVIRONMENT 21 6. EXTENDED COMPONENTS DEFINITION 23 6.1. TOE EMANATION (FPT_EMSEC.1) 23 7. SECURITY REQUIREMENTS 24 7.1. TOE SECURITY FUNCTIONAL REQUIREMENTS 24 7.2. TOE SECURITY ASSURANCE REQUIREMENTS 33 8. TOE SUMMARY SPECIFICATION 34 8.1. TOE SECURITY FUNCTIONS 34 9. RATIONALE 35 9.1. DEPENDENCIES RATIONALE 35 9.2. SECURITY REQUIREMENTS GROUNDING IN OBJECTIVES 35 9.3. TOE SUMMARY SPECIFICATIONS RATIONALE 35 9.4. RATIONALE FOR EXTENSIONS 35 9.5. PP CLAIM RATIONALE 35 10. TERMINOLOGY 36	4.3.	THREATS	18
5. SECURITY OBJECTIVES 20 5.1. SECURITY OBJECTIVES FOR THE TOE 20 5.2. SECURITY OBJECTIVES FOR THE ENVIRONMENT 21 6. EXTENDED COMPONENTS DEFINITION 23 6.1. TOE EMANATION (FPT_EMSEC.1) 23 7. SECURITY REQUIREMENTS 24 7.1. TOE SECURITY FUNCTIONAL REQUIREMENTS 24 7.2. TOE SECURITY ASSURANCE REQUIREMENTS 33 8. TOE SUMMARY SPECIFICATION 34 8.1. TOE SECURITY FUNCTIONS 34 9. RATIONALE 35 9.1. DEPENDENCIES RATIONALE 35 9.2. SECURITY REQUIREMENTS GROUNDING IN OBJECTIVES 35 9.3. TOE SUMMARY SPECIFICATIONS RATIONALE 35 9.4. RATIONALE FOR EXTENSIONS 35 9.5. PP CLAIM RATIONALE 35 10. TERMINOLOGY 36	4.4.	ORGANISATIONAL SECURITY POLICIES	19
5.1. SECURITY OBJECTIVES FOR THE TOE	4.5.	. Assumptions	19
5.2. SECURITY OBJECTIVES FOR THE ENVIRONMENT. 21 6. EXTENDED COMPONENTS DEFINITION 23 6.1. TOE EMANATION (FPT_EMSEC.1) 23 7. SECURITY REQUIREMENTS 24 7.1. TOE SECURITY FUNCTIONAL REQUIREMENTS 24 7.2. TOE SECURITY ASSURANCE REQUIREMENTS 33 8. TOE SUMMARY SPECIFICATION 34 8.1. TOE SECURITY FUNCTIONS 34 9. RATIONALE 35 9.1. DEPENDENCIES RATIONALE 35 9.2. SECURITY REQUIREMENTS GROUNDING IN OBJECTIVES 35 9.3. TOE SUMMARY SPECIFICATIONS RATIONALE 35 9.4. RATIONALE FOR EXTENSIONS 35 9.5. PP CLAIM RATIONALE 35 10. TERMINOLOGY 36	5. S	SECURITY OBJECTIVES	20
6. EXTENDED COMPONENTS DEFINITION 23 6.1. TOE EMANATION (FPT_EMSEC.1) 23 7. SECURITY REQUIREMENTS 24 7.1. TOE SECURITY FUNCTIONAL REQUIREMENTS 24 7.2. TOE SECURITY ASSURANCE REQUIREMENTS 33 8. TOE SUMMARY SPECIFICATION 34 8.1. TOE SECURITY FUNCTIONS 34 9. RATIONALE 35 9.1. DEPENDENCIES RATIONALE 35 9.2. SECURITY REQUIREMENTS GROUNDING IN OBJECTIVES 35 9.3. TOE SUMMARY SPECIFICATIONS RATIONALE 35 9.4. RATIONALE FOR EXTENSIONS 35 9.5. PP CLAIM RATIONALE 35 10. TERMINOLOGY 36	5.1.	SECURITY OBJECTIVES FOR THE TOE	20
6.1. TOE EMANATION (FPT_EMSEC.1) 23 7. SECURITY REQUIREMENTS 24 7.1. TOE SECURITY FUNCTIONAL REQUIREMENTS 24 7.2. TOE SECURITY ASSURANCE REQUIREMENTS 33 8. TOE SUMMARY SPECIFICATION 34 8.1. TOE SECURITY FUNCTIONS 34 9. RATIONALE 35 9.1. DEPENDENCIES RATIONALE 35 9.2. SECURITY REQUIREMENTS GROUNDING IN OBJECTIVES 35 9.3. TOE SUMMARY SPECIFICATIONS RATIONALE 35 9.4. RATIONALE FOR EXTENSIONS 35 9.5. PP CLAIM RATIONALE 35 10. TERMINOLOGY 36	5.2.	SECURITY OBJECTIVES FOR THE ENVIRONMENT	21
7. SECURITY REQUIREMENTS 24 7.1. TOE SECURITY FUNCTIONAL REQUIREMENTS 24 7.2. TOE SECURITY ASSURANCE REQUIREMENTS 33 8. TOE SUMMARY SPECIFICATION 34 8.1. TOE SECURITY FUNCTIONS 34 9. RATIONALE 35 9.1. DEPENDENCIES RATIONALE 35 9.2. SECURITY REQUIREMENTS GROUNDING IN OBJECTIVES 35 9.3. TOE SUMMARY SPECIFICATIONS RATIONALE 35 9.4. RATIONALE FOR EXTENSIONS 35 9.5. PP CLAIM RATIONALE 35 10. TERMINOLOGY 36	6. E	EXTENDED COMPONENTS DEFINITION	23
7.1. TOE SECURITY FUNCTIONAL REQUIREMENTS 24 7.2. TOE SECURITY ASSURANCE REQUIREMENTS 33 8. TOE SUMMARY SPECIFICATION 34 8.1. TOE SECURITY FUNCTIONS 34 9. RATIONALE 35 9.1. DEPENDENCIES RATIONALE 35 9.2. SECURITY REQUIREMENTS GROUNDING IN OBJECTIVES 35 9.3. TOE SUMMARY SPECIFICATIONS RATIONALE 35 9.4. RATIONALE FOR EXTENSIONS 35 9.5. PP CLAIM RATIONALE 35 10. TERMINOLOGY 36	6.1.	. TOE EMANATION (FPT_EMSEC.1)	23
7.2. TOE SECURITY ASSURANCE REQUIREMENTS 33 8. TOE SUMMARY SPECIFICATION 34 8.1. TOE SECURITY FUNCTIONS 34 9. RATIONALE 35 9.1. DEPENDENCIES RATIONALE 35 9.2. SECURITY REQUIREMENTS GROUNDING IN OBJECTIVES 35 9.3. TOE SUMMARY SPECIFICATIONS RATIONALE 35 9.4. RATIONALE FOR EXTENSIONS 35 9.5. PP CLAIM RATIONALE 35 10. TERMINOLOGY 36	7. S	SECURITY REQUIREMENTS	24
7.2. TOE SECURITY ASSURANCE REQUIREMENTS 33 8. TOE SUMMARY SPECIFICATION 34 8.1. TOE SECURITY FUNCTIONS 34 9. RATIONALE 35 9.1. DEPENDENCIES RATIONALE 35 9.2. SECURITY REQUIREMENTS GROUNDING IN OBJECTIVES 35 9.3. TOE SUMMARY SPECIFICATIONS RATIONALE 35 9.4. RATIONALE FOR EXTENSIONS 35 9.5. PP CLAIM RATIONALE 35 10. TERMINOLOGY 36	7.1.	TOE SECURITY FUNCTIONAL REQUIREMENTS	24
8.1. TOE SECURITY FUNCTIONS. 34 9. RATIONALE. 35 9.1. DEPENDENCIES RATIONALE. 35 9.2. SECURITY REQUIREMENTS GROUNDING IN OBJECTIVES. 35 9.3. TOE SUMMARY SPECIFICATIONS RATIONALE. 35 9.4. RATIONALE FOR EXTENSIONS. 35 9.5. PP CLAIM RATIONALE. 35 10. TERMINOLOGY. 36	7.2.		
9. RATIONALE 35 9.1. DEPENDENCIES RATIONALE 35 9.2. SECURITY REQUIREMENTS GROUNDING IN OBJECTIVES 35 9.3. TOE SUMMARY SPECIFICATIONS RATIONALE 35 9.4. RATIONALE FOR EXTENSIONS 35 9.5. PP CLAIM RATIONALE 35 10. TERMINOLOGY 36	8. T	TOE SUMMARY SPECIFICATION	34
9.1. DEPENDENCIES RATIONALE	8.1.	. TOE SECURITY FUNCTIONS	34
9.2. SECURITY REQUIREMENTS GROUNDING IN OBJECTIVES 35 9.3. TOE SUMMARY SPECIFICATIONS RATIONALE 35 9.4. RATIONALE FOR EXTENSIONS 35 9.5. PP CLAIM RATIONALE 35 10. TERMINOLOGY 36	9. R	RATIONALE	35
9.2. SECURITY REQUIREMENTS GROUNDING IN OBJECTIVES 35 9.3. TOE SUMMARY SPECIFICATIONS RATIONALE 35 9.4. RATIONALE FOR EXTENSIONS 35 9.5. PP CLAIM RATIONALE 35 10. TERMINOLOGY 36	9.1.	DEPENDENCIES RATIONALE	35
9.3. TOE SUMMARY SPECIFICATIONS RATIONALE 35 9.4. RATIONALE FOR EXTENSIONS 35 9.5. PP CLAIM RATIONALE 35 10. TERMINOLOGY 36			
9.4. RATIONALE FOR EXTENSIONS 35 9.5. PP CLAIM RATIONALE 35 10. TERMINOLOGY 36			
10. TERMINOLOGY36			
	9.5.	. PP CLAIM RATIONALE	35
11. REFERENCES	10.	TERMINOLOGY	36
	11.	REFERENCES	38

List of Tables

TABLE 2 – ASSURANCE REQUIREMENTS: EAL4 AUGMENTED WITH AVA_VAN.5	33
List of Figures	
Figure 1 - TOE Description	8
FIGURE 2 - SSCD TYPES AND MODES OF OPERATION	9
FIGURE 3 - SCOPE OF THE SSCD, STRUCTURAL VIEW	11
FIGURE 4 - SSCD LIFE CYCLE	12

1. ST introduction

1.1. ST identification

ST title	ASEPCOS-TS/CNS ST	M with Digital Signature Application
	on ST23YR48/80 with	NesLib v3.0
Authors	Athena Smartcard Solu	itions
General Status	Public	
ST Version Number	1.1	
Date of production	August 30, 2010	
TOE	ASEPCOS TS/CNS	Athena Smartcard
	Version Build Corrective Patch	1.82 001 Athena Smartcard
	Build ST23YR48/80	003 STMicroelectronics
	Revision Configuration Maskset Certificate	G SB K2M0A ANSSI-CC-2010/02 [10]
	NesLib	ST Microelectronics
	Version Certificate	3.0 ANSSI-CC-2010/02 [10]
Common Criteria	Part 2: CCMB 2	2009-07-001 revision 3 2009-07-002 revision 3 2009-07-003 revision 3
PP Claim	Protection Profile — Secure Signature-Creation Device Type 2 Version: 1.04, EAL 4+ Wednesday, 25 July 2001 Prepared By: ESIGN Workshop - Expert Group F Identification PP0005b Protection Profile — Secure Signature-Creation Device Type 3 Version: 1.05, EAL 4+ Wednesday, 25 July 2001 Prepared By: ESIGN Workshop - Expert Group F Identification PP0006b	

ANSSI-CC-2010/02

"Microcontrôleurs sécurisés SA23YR48/80B et SB23YR48/80B, incluant la bibliothèque cryptographique NesLib v2.0 ou v3.0 en configuration SA ou SB"

CC v3 .1

EAL 6+ (ALC_FLR.1)

Compliant to BSI-PP-0035-2007 version 1.0

1.2. Composite TOE

ASEPCOS TS/CNS with associated patch(s) is embedded on STMicroelectronics ST23YR48/80 IC.

The composition analysis conducted in this section will use the words:

- <u>Platform</u> to designate the STMicroelectronics ST23YR48/80 IC [15,8] with its cryptographic library NesLib [14],
- Application to designate the Athena software components of ASEPCOS TS/CNS, and
- Composite Product to designate the TOE.

According to the Composite product documentation [16], the different roles considered in the composition activities are associated as follows:

Platform Developer	STMicroelectronics
Platform Evaluator	Serma Technologies
Platform Certification Body	ANSSI
Application Developer	Athena
Composite Product Integrator	STMicroelectronics
Composite Product Evaluator	Thales
Composite Product Certification Body	ANSSI
Composite Product evaluation Sponsor	Athena

1.3. ST overview

This ST describes the security functions of the ASEPCOS with EU compliant Digital Signature Application 'TS/CNS' (Hereinafter referred to as the TOE). This configuration of ASEPCOS enforces the security functions required for digital signature and supports usage only through secure trusted communication channels. The TOE implements a Secure Signature Creation Device (SSCD) in accordance with the European Directive 1999/93/EC [1] as a smart card which allows the generation and importation of signature creation data (SCD) and the creation of qualified electronic signatures. The TOE protects the SCD and ensures that only an authorized Signatory can use it.

ASEPCOS is a multi-application ISO7816 compatible smart card OS which supports RSA cryptography of up to 2048 RSA.

The TOE meets all the following requirements as defined in the European Directive (article 2.2):

- (a) it is uniquely linked to the signatory
- (b) it is capable of identifying the signatory
- (c) it is created using means that the signatory can maintain under his sole control
- (d) it is linked to the data to which it relates in such a manner that any subsequent change of the data is detectable

The underlying hardware platform on which the ASEPCOS software is implemented is the STMicroelectronics ST23YR48/80 IC [15, 8] supporting contact and contactless interfaces. This IC is certified according to CC EAL 6+ [10] and its Security Target is compliant with BSI-PP-0035-2007 [9].

The TOE consists of the software and hardware parts available in a variety of form factors:

Dual interface cards and modules			2. Contact on	ly cards and modules
	(antenna embedded in plastic)			(contactless interface absent or disabled)
3. SOIC8 package	4. QFN44 package)	5. C	hip on Board (PCB)
	PANSO .	100		

1.4. CC conformance

The ST is conformant to CC Version 3.1 Part 2 [3] (with extension made in SSCD PP [7]) and CC Version 3.1 Part 3 [4].

The ST claims conformance to SSCD Type 2 Protection Profile [6] and SSCD Type 3 Protection Profile [7]. These protections profiles are compliant to CC v2.3 and an analysis of conformity with CC version 3.1 was conducted as part of this evaluation. See section 9.5 for more details.

The assurance level for this ST is EAL4+, augmented with AVA_VAN.5. The claimed PPs are compliant with CC v2.3 and EAL4 augmented by AVA_MSU.3 and AVA_VLA.4, which translates in CC v3.1 by an augmentation to AVA_VAN.5. See section 9.5 for more details.

The minimum strength level for the TOE security functions is 'SOF High' (Strength of Functions High).

2. TOE Description

2.1. General

The TOE is a module where digital application software is masked in ROM.

The TOE is linked to a card reader/writer via its HW and physical interfaces.

- The contact type interface of the TOE smartcard is ISO/IEC 7816 compliant.
- The contactless type interface of the TOE smartcard is ISO/IEC 14443 compliant.
- The interfaces of the TOE SOIC-8 are ISO 9141 compliant.
- The interfaces of the TOE QNF-44 are JEDEC compliant.

The TOE smartcard may be applied to a contact type card reader/writer or to a contactless card reader/writer when the contactless interface of the smartcard is available. The card reader/writer is connected to a computer such as a personal computer and allows application programs (APs) to use the TOE.

Figure 2-1 shows the boundaries of the TOE within the module.

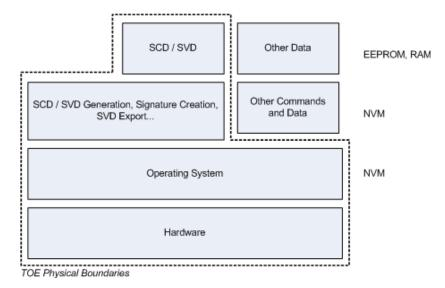


Figure 1 - TOE Description

2.2. Secure Signature Creation Devices

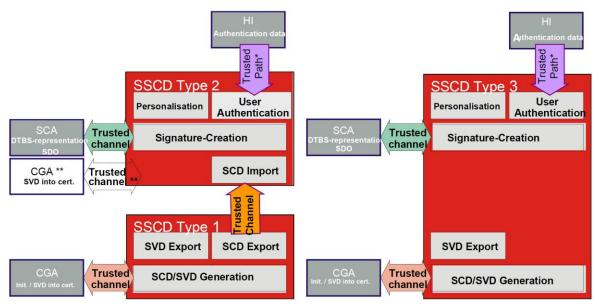
The following is an introduction to SSCD based on the SSCD Protection Profile [7] and [6].

The PP documents assume a well defined process signature-creation to take place. The present chapter defines three possible SSCD implementations, referred to as 'SSCD types', as illustrated in Figure 2.

If the SSCD holds the SVD and exports the SVD to a CGA for certification, a trusted channel is to be provided. The CGA initiates SCD/SVD generation ("Init.") and the SSCD exports the SVD for generation of the corresponding certificate ("SVD into cert.").

The signatory must be authenticated to create signatures that he sends his authentication data (e.g., a PIN) to the SSCD Type 2 or Type 3 (e.g., a smart card). If the Human Interface (HI) for such signatory authentication is not provided by the SSCD, and thus a trusted path (e.g., a encrypted channel) between the SSCD and the SCA implementing to HI is to be provided. The data to be signed (DTBS) representation (i.e., the DTBS itself, a hash value of the DTBS, or a pre-hashed value of the DTBS) shall be transferred by the SCA to the SSCD only over a trusted channel. The same shall apply to the signed data object (SDO) returned from a SSCD to the SCA.

SSCD Type 2 and 3 components are personalized components: they can be used for signature creation by one specific user – the signatory - only.



^{*} The trusted path for user authentication will be required if the HI is not provided by the TOE itself (e. g., it is provided by a SCA outside the SSCD)

Figure 2 - SSCD types and modes of operation

^{**} The trusted channel between the SSCD Type 2 and the CGA is required for cases where the SSCD type 2 holds the SVD and export of the SVD to the CGA for certification is provided

2.3. Limits of the TOE

The TOE is a secure signature-creation device (combination of SSCD type 2 and type 3) according to Directive 1999/93/ec of the European parliament and of the council of 13 December 1999 on a Community framework for electronic signatures [1]. The destruction of the SCD is mandatory before the TOE generate a new pair SCD/SVD or loads a new pair SCD/SVD.

A SSCD is configured software or hardware used to implement the signature-creation data (SCD). The smart card HW and Software in which the SSCD application is installed can contain additional functions and files which are not related to the digital signature application and do not influence it or interact with it in any way and are regarded as data structures. Such applications and files are beyond the scope of this TOE.

The TOE described in this ST is a smart card operating system implemented on a smart card IC which is certified CC EAL 6+. The TOE includes embeddable software in the NVM of the IC and a file system including the digital signature application stored in EEPROM. Parts of the operating systems may be stored in EEPROM. NVM (Non Volatile Memory) corresponds to ROM memory for the STMicroelectronics ST23YR48/80 IC [15, 8].

The TOE provides the following functions necessary for devices involved in creating qualified electronic signatures:

- (1) to generate the SCD and the correspondent signature-verification data (SVD)
- (2) to create qualified Electronic Signatures
 - (a) after allowing for the Data To Be Signed (DTBS) to be displayed correctly by the appropriate environment
 - (b) using appropriate hash functions that are, according to [5], agreed as suitable for qualified electronic signatures
 - (c) after appropriate authentication of the signatory by the TOE
 - (d) using appropriate cryptographic signature function that employ appropriate cryptographic parameters agreed as suitable according to [5]

The generation of the SCD/SVD key pair by means of a SSCD type 1 requires the export of the SCD into the TOE (Type 2). Vice versa, signature generation by means of the TOE (Type 2) requires that the SCD/SVD has been generated by and imported from an SSCD Type 1, or has been generated by the TOE itself. Consequently, there is interdependence where an SSCD Type 1 constitutes the environment of the TOE.

The TOE implements all IT security functionality which are necessary to ensure the secrecy of the SCD. To prevent the unauthorised usage of the SCD the TOE provides user authentication and access control. The TOE may provide an interface for user authentication by its own or implements IT measures to support a trusted path to a trusted human interface device.

This TOE does not implement, in addition to the functions of the SSCD, the signature-creation application (SCA). The SCA presents the data to be signed (DTBS) to the signatory and prepares the DTBS-representation the signatory wishes to sign for performing the cryptographic function of the signature. The SCA is considered as part of the environment of the TOE.

The SSCD protects the SCD during the whole life cycle as to be solely used in the signature creation process by the legitimate signatory. The TOE will be initialised for the signatory's use by

- (1) importation of the SCD or generation of SCD/SVD pair
- (2) personalization for the signatory by means of the signatory's verification authentication data (VAD)

The SVD corresponding to the signatory's SCD will be included in the certificate of the signatory by the certificate-service-provider (CSP). The TOE will destroy the SCD if the SCD is no longer used for signature generation.

The TOE allows to implement a Human Interface (HI) for user authentication:

- (i) by the TOE itself or
- (ii) by a trusted human interface device connected via a trusted channel with the TOE.

The human interface device is used for the input of VAD for authentication by knowledge or for the generation of VAD for authentication by biometric characteristics. The TOE holds RAD to check the provided VAD. The human interface implies appropriate hardware. The second approach allows to reduce the TOE hardware to a minimum e. g. a smart card.

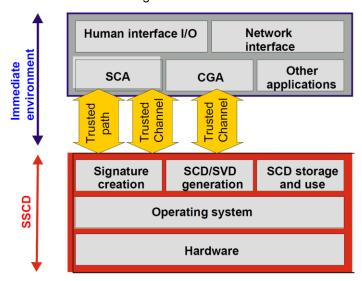


Figure 3 - Scope of the SSCD, structural view

Figure 3 shows the PP scope from the structural perspective. The SSCD, i.e. the TOE, comprises the underlying hardware, the operating system (OS), the SCD/SVD generation, SCD storage and use, and signature-creation functionality. The SCA and the CGA (and possibly other applications) are part of the immediate environment of the TOE. They shall communicate with the TOE over a trusted channel, a trusted path for the human interface provided by the SCA, respectively.

2.4. TOE life cycle

The TOE life cycle is shown in Figure 4. Basically, it consists of a development phase and the operational phase.

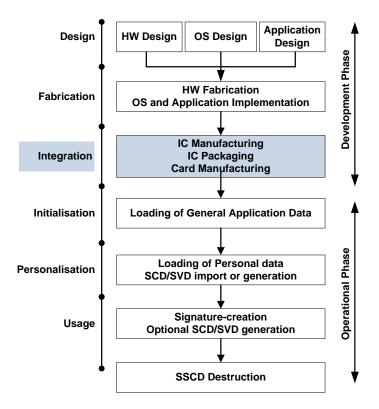


Figure 4 - SSCD life cycle

The integration phase is added to the PP generic lifecycle as this particular TOE requires that cards production phase is refined.

2.4.1. Development Phase

HW Design - STMicroelectronics

OS Design - Athena Development department - Edinburgh, Scotland

Application Design - Athena Development department - Edinburgh, Scotland

2.4.2. Fabrication phase

HW Fabrication and OS & Application implementation – STMicroelectronics

The operating system part of the TOE which is developed by Athena is sent in a secure way to STMicroelectronics for masking in NVM (both ROM and EEPROM). In addition to the TOE, the mask contains confidential data, knowledge of which is required in order to initialize and personalize the chip.

2.4.3. Integration phase

IC Manufacturing - STMicroelectronics

IC Packaging – STMicroelectronics or specialized companies such as NedCard

Card Manufacturing - STMicroelectronics or specialized companies such as Polygrafico, Cardag

REF: ST-SSCD STM-01

This phase corresponds to the integration of the hardware and firmware components into the final product body. In the case of this TOE it will be a smart card, but it could also be a USB token.

The TOE is protected during transfer between various parties.

IC Packaging and Card Manufacturing are not part of the scope of this TOE.

2.4.4. Operational Phase

The chip may be sent by STMicroelectronics to Athena or to a 3rd party initialization centre/card manufacturer and Athena sends to itself or the 3rd party initialization centre the confidential information required in order to proceed with initialization. Initialization may be done in parts at various facilities (for example, start at Athena and continue in a 3rd Party or start at 3rd Party and transfer to another 3rd Party) and personalization can be done by Athena, 3rd Party initialization facility or Card Issuer/Customer. The TOE is protected during transfer between various parties by the confidential information which resides in the card during mask production.

This ST addresses the functions used in the operational phases but developed during development phase.

<u>Initialization</u> – Athena or 3rd Party initialization facility/Card Manufacturer which includes loading of the General Application Data

<u>Personalization</u> – Athena or 3rd Party Personalization facility which includes the loading of Personal Application Data and optional generation of the SCD/SVD pair if loading does not include importing an SCD/SVD pair

<u>Usage</u> – Where upon the card is delivered from the Customer (the Card Issuer) to the End User and the End User may use it for signature-creation including all supporting functionality (e.g., SCD storage and SCD use) but only following a correct verification of the initial PIN-Activate PIN which allows the End User to make sure that he is the first user to ever use this SCA for digital signature.

2.4.5. Application note: Scope of SSCD PP application

This ST refers to qualified certificates as electronic attestation of the SVD corresponding to the signatory's SCD that is implemented by the TOE.

While the main application scenario of a SSCD will assume a qualified certificate to be used in combination with a SSCD, there still is a large benefit in the security when such SSCD is applied in other areas and such application is encouraged. The SSCD may as well be applied to environments where the certificates expressed as 'qualified certificates' in the SSCD do not fulfil the requirements laid down in Annex I and Annex II of the Directive [1].

When an instance of a SSCD is used with a qualified certificate, such use is from the technical point of view eligible for an electronic signature as referred to in Directive [1], article 5, paragraph 1. This Directive does not prevent TOE itself from being regarded as a SSCD, even when used together with a non-qualified certificate.

2.5. Features of the TOE – Informational

This section is information and intended to provide general details about the ASEPCOS-TS/CNS STM OS which implements the TOE. Information in this section does not extend the TOE description or claims of this ST.

ASEPCOS-TS/CNS STM is a general purpose multi-application cryptographic smart card operating system supporting CNS, NetLink, Transport/ePurse applications and ICAO LDS. It complies with ISO 7816 and ISO14443.

ASEPCOS-TS/CNS STM is designed to comply with the Italian CNS specification, Netlink HPC/PDC specifications, the Italian Digital Signature law and the European Electronic Signature Directive.

The API exposed by ASEPCOS allows for fast development of cryptographic supported applications for National ID, ePassport, Enterprise ID, Healthcare, Transportation, and payment applications.

2.5.1. File System

Directory structure depth up to 8 levels

Maximum number of active authentication keys – 256

DF can have DF Name and/or DF-ID

Record files can have Binary or TLV records

Records can be accessed using current record pointer and tag value, in addition to record number

2.5.2. Features

ASEPCOS-TS/CNS STM is designed for the STMicroelectronics ST23 family of smart card microprocessors and specifically the STMicroelectronics ST23YR48/80 IC [15, 8] certified according to the CC EAL 6+ [10]. ASEPCOS is protected against state of the art attacks.

The OS:

- supports ISO 14443-4 Type B, ISO 7816-4, 8 and 9 standards
- supports PC/SC applications
- provides fast cryptography
- enforces smart memory management
- provides strong security and data integrity mechanisms
- has been designed with PKI in mind
- supports patching

Note that the corrective patch that is included in the TOE (EEPROM mask) disables the Patch Loading Mechanism in addition to performing software corrections.

2.5.3. Secure Messaging

All commands can be secured

ASEPCOS-TS/CNS STM supports both CNS and ICAO Secure Messaging schemes (static keys and session keys)

The OS supports extended length APDUs with data file length up to 64K bytes (ICAO mode).

2.5.4. Keys and security

ASEPCOS-TS/CNS STM provides up to 256 authentication keys (or PINS) under secure conditions.

Private RSA keys that are generated from internal random source are tagged. Application can differentiate between keys that have never left the card and keys that were imported from outside.

REF: ST-SSCD_STM-01

All keys have attributes that can help detect and prevent unauthorized usage and change of keys. Authentication keys may have the AutoClear attribute. After such a key is used, the corresponding bit in the security status is automatically cleared.

Security Status protects application's data from being accessed by other applications.

All DES keys are checked against "weak key" values.

ECC keys are between 160 bits and 512 bits long.

2.5.5. Memory Management

All internal file system structures in non-volatile memory are updated using "atomic operations". This provides safe operations even when power is interrupted.

Key data integrity is verified using CRC16 each time before a key is used.

Deleted files are erased and returned to the "free memory pool" for reuse.

DF can optionally have a "size quota" (pre-allocated fixed memory area). Otherwise, a DF can expand dynamically to the full memory capacity of the card.

2.5.6. Cryptography

Counter measures against state of the art attacks such as SPA/DPA/HO-DPA and Faults.

FIPS compatible Random Number Generator algorithm.

RSA signature calculation and verification according to PKCS#1 standard [12] and [13] (1024 to 2048 bits).

SHA1, SHA 256, and RIPEMD160 hash algorithms (ISO 7816-8 compatible).

3DES encryption and decryption (16 or 24 bytes, ECB and CBC modes).

3DES Message Authentication Code (16 or 24 bytes, MAC).

Key Pair generation (RSA).

AIS31 True RNG.

ECC 160 to 512 bits for Sign and Verify.

2.5.7. Performance

ASEPCOS-TS/CNS STM supports T=1 protocol, with speeds of up to 115200 baud/s, and T=CL, with speeds up to 424000 baud/s.

Fast RSA Key Generation.

Fast implementation of Rabin-Miller prime-number test algorithm. The number of iterations is by default according to the size of the key as per ANSSI recommendation, or can be set manually.

Fast RSA Signature Calculation.

All RSA private key operations (Signature Calculation, Internal Authentication, Decrypt) use the Chinese Remainder Theorem, resulting in faster operations (this includes RSA private keys that are imported as <d, n>).

3. Conformance Claims

3.1. CC Conformance Claim

The ST claims compliance with the following references:

- CC Version 3.1 Part 2 [1] extended
- CC Version 3.1 Part 3 [2]

Extensions are based on the Protection Profiles (PP [6] and PP [7]) presented in section 6:

- FPT_EMSEC.1 'TOE emanation'

The assurance level for this ST is EAL 4 augmented with: AVA_VAN.5.

The minimum strength level for the TOE security functions is 'SOF High' (Strength of Functions High).

3.2. PP Claim

This ST claims compliance with:

[6]	Protection Profile — Secure Signature-Creation Device Type 2
Version	1.04
Date	Wednesday, 25 July 2001
Prepared by	ESIGN Workshop - Expert Group F
Identification	PP0005b
Approved by	WS/E-SIGN on the 30 November 2001
Registration	BSI-PP-0005-2002

[7]	Protection Profile — Secure Signature-Creation Device Type 3
Version	1.05
Date	Wednesday, 25 July 2001
Prepared by	ESIGN Workshop - Expert Group F
Identification	PP0006b
Approved by	WS/E-SIGN on the 30 November 2001
Registration	BSI-PP-0006-2002

4. TOE security environment

4.1. Assets

- 1. **SCD**: private key used to perform an electronic signature operation (confidentiality of the SCD must be maintained).
- 2. **SVD**: public key linked to the SCD and used to perform an electronic signature verification (integrity of the SVD when it is exported must be maintained).
- 3. **DTBS** and DTBS-representation: set of data, or its representation which is intended to be signed (Their integrity must be maintained).
- 4. **VAD**: PIN, PUK, Activate-PIN code or biometrics data entered by the End User to perform a signature operation, changing and unblocking (confidentiality and authenticity of the VAD as needed by the authentication method employed)
- RAD: Reference PIN, PUK, Activate-PIN code or biometrics authentication reference used to identify and authenticate the End User (integrity and confidentiality of RAD must be maintained)
- 6. **Signature-creation function**: Code of the SSCD dedicated to the generation of digital signature of DTBS using the SCD (The quality of the function must be maintained so that it can participate to the legal validity of electronic signatures)
- 7. **Electronic signature**: output of the Signature-creation function (Unforgeability of electronic signatures must be assured).

Note: Biometrics is no supported by the TOE and thus Biometric Data and Authentication Reference assets, as presented in the SSCD type 3 PP, are not included.

4.2. Subjects

Subjects	Definition
S.User	End user of the TOE which can be identified as S.Admin or S.Signatory
S.Admin	User who is in charge to perform the TOE initialization, TOE personalization or other TOE administrative functions.
S.Signatory	User who holds the TOE and uses it on his own behalf or on behalf of the natural or legal person or entity he represents.

4.3. Threats

4.3.1. Threat agents

S.OFFCARD Attacker. A human or process acting on his behalf being located outside the TOE. The main goal of the S.OFFCARD attacker is to access Application sensitive information. The attacker has a high level potential attack and knows no secret.

4.3.2. Threats to Security

T.Hack_Phys Physical attacks through the TOE interfaces

An attacker interacts with the TOE interfaces to exploit vulnerabilities, resulting in arbitrary security compromises. This threat addresses all the assets.

T.SCD_Divulg Storing, copying, and releasing of the signature-creation data

An attacker can store, copy, the SCD outside the TOE. An attacker can release the SCD during generation, storage and use for signature-creation in the TOE.

T.SCD_Derive Derive the signature-creation data

An attacker derives the SCD from public known data, such as SVD corresponding to the SCD or signatures created by means of the SCD or any other data communicated outside the TOE, which is a threat against the secrecy of the SCD.

T.SVD Forgery Forgery of the signature-verification data

An attacker forges the SVD presented by the TOE to the CGA. This results in loss of SVD integrity in the certificate of the signatory.

T.DTBS_Forgery Forgery of the DTBS-representation

An attacker modifies the DTBS-representation sent by the SCA. Thus the DTBS-representation used by the TOE for signing does not match the DTBS the signatory intended to sign.

T.SigF_Misuse Misuse of the signature-creation function of the TOE

An attacker misuses the signature-creation function of the TOE to create SDO for data the signatory has not decided to sign. The TOE is subject to deliberate attacks by experts possessing a high attack potential with advanced knowledge of security principles and concepts employed by the TOE.

T.Sig_Forgery Forgery of the electronic signature

An attacker forges the signed data object maybe together with its electronic signature created by the TOE and the violation of the integrity of the signed data object is not detectable by the signatory or by third parties. The signature generated by the TOE is subject to deliberate attacks by experts possessing a high attack potential with advanced knowledge of security principles and concepts employed by the TOE.

T.Sig_Repud Repudiation of signatures

If an attacker can successfully threaten any of the assets, then the non repudiation of the electronic signature is compromised. This results in the signatory being able to deny having signed data using the SCD in the TOE under his control even if the signature is successfully verified with the SVD contained in his un-revoked certificate.

T.SOFT MOD Unauthorized Software Modification

Unauthorized modification of the Smart Card Embedded Software using the patch mechanism.

4.4. Organisational Security Policies

P.CSP QCert Qualified certificate

The CSP uses a trustworthy CGA to generate the qualified certificate for the SVD generated by the SSCD. The qualified certificates contains at least the elements defined in Annex I of the Directive, i.e., inter alias the name of the signatory and the SVD matching the SCD implemented in the TOE under sole control of the signatory. The CSP ensures that the use of the TOE is evident with signatures through the certificate or other publicly available information.

P.QSign Qualified electronic signatures

The signatory uses a signature-creation system to sign data with qualified electronic signatures. The DTBS are presented to the signatory by the SCA. The qualified electronic signature is based on a qualified certificate (according to directive Annex 1) and is created by a SSCD.

P.Sigy_SSCD TOE as secure signature-creation device

The TOE implements the SCD used for signature creation under sole control of the signatory. The SCD used for signature generation can practically occur only once.

4.5. Assumptions

A.CGA Trustworthy certification-generation application

The CGA protects the authenticity of the signatory's name and the SVD in the qualified certificate by an advanced signature of the CSP.

A.SCA Trustworthy signature-creation application

The signatory uses only a trustworthy SCA. The SCA generates and sends the DTBS-representation of data the signatory wishes to sign in a form appropriate for signing by the TOE.

A.SCD_Generate Trustworthy SCD/SVD generation

If a party other than the signatory generates the SCD/SVD-pair of a signatory, then

- (a) this party will use a SSCD for SCD/SVD-generation,
- (b) confidentiality of the SCD will be guaranteed until the SCD is under the sole control of the signatory and
- (c) the SCD will not be used for signature-creation until the SCD is under the sole control of the signatory.
- (d) The generation of the SCD/SVD is invoked by authorised users only
- (e) The SSCD Type1 ensures the authenticity of the SVD it has created an exported

5. Security Objectives

This section identifies and defines the security objectives for the TOE and its environment. Security objectives reflect the stated intent and counter the identified threats, as well as comply with the identified organizational security policies and assumptions.

5.1. Security Objectives for the TOE

OT.EMSEC_Design Provide physical emanations security

Design and build the TOE in such a way as to control the production of intelligible emanations within specified limits.

OT.Lifecycle_Security Lifecycle security

The TOE shall detect flaws during the initialization, personalization and operational usage. The TOE shall provide safe destruction techniques for the SCD in case of re-import or re-generation.

OT.Init SCD/SVD generation

The TOE provides security features to ensure that the generation of the SCD and the SVD is invoked by authorized users only

OT.SCD_Secrecy Secrecy of the signature-creation data

The secrecy of the SCD (used for signature generation) is reasonably assured against attacks with a high attack potential.

OT.SCD SVD Corresp Correspondence between SVD and SCD

The TOE shall ensure the correspondence between the SVD and the SCD. The TOE shall verify the correspondence between the SCD and the SVD when they are generated by the TOE on demand. The TOE shall verify on demand the correspondence between the SCD stored in the TOE and the SVD if it has been sent to the TOE.

OT.SVD Auth TOE TOE ensures authenticity of the SVD

The TOE provides means to enable the CGA to verify the authenticity SVD that has been exported by that TOE.

OT.Tamper_ID Tamper detection

The TOE provides system features that detect physical tampering of a system component, and use those features to limit security breaches.

OT.Tamper Resistance Tamper resistance

The TOE prevents or resists physical tampering with specified system devices and components.

OT.SCD_Unique Uniqueness of the signature-creation data

The TOE shall ensure the cryptographic quality of the SCD/SVD pair for the qualified electronic signature. The SCD used for signature generation can practically occur only once and cannot be reconstructed from the SVD. In that context 'practically occur once' means that the probability of equal SCDs is negligible low.

OT.DTBS_Integrity_TOE Verification of the DTBS-representation integrity

The TOE shall verify that the DTBS-representation received from the SCA has not been altered in transit between the SCA and the TOE. The TOE itself shall ensure that the DTBS-representation is not altered by the TOE as well. Note, that this does not conflict with the signature-creation process where the DTBS itself could be hashed by the TOE.

OT.Sigy_SigF Signature generation function for the legitimate signatory only

The TOE provides the signature generation function for the legitimate signatory only and protects the SCD against the use of others. The TOE shall resist attacks with high attack potential.

OT.Sig_Secure Cryptographic security of the electronic signature

The TOE generates electronic signatures that cannot be forged without knowledge of the SCD through robust encryption techniques. The SCD cannot be reconstructed using the electronic signatures. The electronic signatures shall be resistant against these attacks, even when executed with a high attack potential.

OT.SCD_Transfer Secure transfer of SCD between SSCD

The TOE shall ensure the confidentiality of the SCD transferred between SSCDs.

OT.Patch End Secure Patch Termination

The TOE shall ensure that a mechanism to close the TOE patching mechanism is available to the Administrator. Terminating patching feature implies that it is not possible for an attacker to load any patch in the card.

OT.Patch Integrity Patch code and data integrity

The TOE shall ensure that the integrity of code and data loaded in a corrective patch cannot be altered and then used. The patched code (i.e. original code) could not be recovered and the patched data could not be changed.

5.2. Security Objectives for the Environment

Because ASEPCOS-TS/CNS STM is both SSCD type 2 and SSCD type3 means that the TOE environment consists of a CGA, an SCA, an SSCD type 1 and a specific development environment.

OE.CGA_QCert Generation of qualified certificates

The CGA generates qualified certificates which include inter alia

- (f) the name of the signatory controlling the TOE,
- (g) the SVD matching the SCD implemented in the TOE under sole control of the signatory,
- (h) the advanced signature of the CSP

OE.SVD_Auth_CGA CGA verifies the authenticity of the SVD

The CGA verifies that the SSCD is the sender of the received SVD and the integrity of the received SVD. The CGA verifies the correspondence between the SCD in the SSCD of the signatory and the SVD in the qualified certificate.

OE.HI_VAD Protection of the VAD

If an external device provides the human interface for user authentication, this device will ensure confidentiality and integrity of the VAD as needed by the authentication method employed.

OE.SCA_Data_Intend Data intended to be signed

The SCA

- (a) generates the DTBS-representation of the data that has been presented as DTBS and which the signatory intends to sign in a form which is appropriate for signing by the TOE.
- (b) sends the DTBS-representation to the TOE and enables verification of the integrity of the DTBS-representation by the TOE
- (c) attaches the signature produced by the TOE to the data or provides it separately

OE.SCD_SVD_Corresp Correspondence between SVD and SCD

The SSCD Type1 shall ensure the correspondence between the SVD and the SCD. The SSVD Type1 shall verify the correspondence between the SCD sent to the TOE and the SVD sent to the CGA or TOE.

OE.SCD_Transfer Secure transfer of SCD between SSCD

The SSCD Type1 shall ensure the confidentiality of the SCD transferred to the TOE. The SSCD Type1 shall prevent the export of a SCD that already has been used for signature generation by the SSCD Type2. The SCD shall be deleted from the SSCD Type1 whenever it is exported into the TOE.

OE.SCD_Unique Uniqueness of the signature-creation data

The SSCD Type1 shall ensure the cryptographic quality of the SCD/SVD pair for the qualified electronic signature. The SCD used for signature generation can practically occur only once and cannot be reconstructed from the SVD. In that context 'practically occur once' means that the probability of equal SCDs is negligible low.

6. Extended Components Definition

This ST contains the following extended component:

- SFR FPT EMSEC.1 'TOE emanation'

6.1. TOE emanation (FPT_EMSEC.1)

Family behaviour

This family defines requirements to mitigate intelligible emanations.

Component levelling:

FPT_EMSEC.1 TOE Emanation has two constituents:

- FPT_EMSEC.1.1 Limit of Emissions requires to not emit intelligible emissions enabling access to TSF data or user data.
- FPT_EMSEC.1.2 Interface Emanation requires not to emit interface emanation enabling access to TSF data or user data.

Management: FPT_EMSEC.1

There are no management activities foreseen.

Audit: FPT EMSEC.1

There are no actions identified that should be auditable if FAU_GEN Security audit data generation is included in the PP/ST.

FPT_EMSEC.1 TOE Emanation

Hierarchical to: No other components.

Dependencies: No other components.

FPT_EMSEC.1.1 The TOE shall not emit [assignment: types of emissions] in excess of [assignment: specified limits] enabling access to [assignment: list of types of TSF data] and [assignment: list of types of user data].

FPT_EMSEC.1.2 The TSF shall ensure [assignment: type of users] are unable to use the following interface [assignment: type of connection] to gain access to [assignment: list of types of TSF data] and [assignment: list of types of user data].

7. Security Requirements

This chapter gives the security functional requirements and the security assurance requirements for the TOE and the environment.

Security functional requirements components given in section 7.1, except FPT_EMSEC.1 which is explicitly stated, are drawn from Common Criteria part 2 v2.3: they are extracted from the claimed PPs which have been certified before CC v3.0 was issued. The content of the SFRs present in this ST have not been impacted by the CC v3.1: FDP_ITC.1 and FDP_SDI.1 have only been rephrased.

Some security functional requirements represent extensions to [3]. Operations for assignment, selection and refinement have been made and are designated by an <u>underline</u>, in addition, where operations that were uncompleted in the PP [7] are also identified by *italic underlined* type.

The TOE security assurance requirements statement given in section 7.2 is drawn from the security assurance components from Common Criteria part 3 [4].

Section **Error! Reference source not found.** identifies the IT security requirements that are to be met by the TOE IT environment.

The non-IT environment is described in section Error! Reference source not found...

7.1. TOE Security Functional Requirements

7.1.1. Cryptographic support (FCS)

7.1.1.1. Cryptographic key generation (FCS CKM.1)

FCS CKM.1.1

The TSF shall generate cryptographic keys in accordance with a specified cryptographic key generation algorithm <u>RSA</u> and specified cryptographic key sizes <u>between 1024 bit and 2048 bit</u> that meet the following: <u>Algorithms and parameters for algorithms [5].</u>

7.1.1.2. Cryptographic key destruction (FCS CKM.4)

FCS_CKM.4.1

The TSF shall destroy cryptographic keys <u>in case of re-importation and regeneration of a new SCD</u> in accordance with a specified cryptographic key destruction method <u>overwriting old key with new key</u> that meets the following: <u>none</u>.

Application notes:

The cryptographic key SCD will be destroyed on demand of the Signatory or Administrator. The destruction of the SCD is mandatory before the SCD/SVD pair is re-generated by the TOE. Re-importation is not supported by the TOE.

7.1.1.3. Cryptographic operation (FCS COP.1)

FCS_	COP.1	.1/
COR	RESP	

The TSF shall perform <u>SCD / SVD correspondence verification</u> in accordance with a specified cryptographic algorithm <u>RSA</u> and cryptographic key sizes <u>between 1024 bit and 2048 bit</u> that meet the following: Algorithms and parameters for algorithms [5].

FCS_COP.1.1/ SIGNING

The TSF shall perform <u>digital signature-generation</u> in accordance with a specified cryptographic algorithm <u>RSA</u> and cryptographic key sizes <u>between 1024 bit and 2048 bit</u> that meet the following: <u>Algorithms and parameters for algorithms</u> [5].

7.1.2. User data protection (FDP)

7.1.2.1. Subset access control (FDP_ACC.1)

FDP_ACC.1.1/ The TSF shall enforce the <u>SVD Transfer SFP</u> on <u>import and on export of</u>

SVD Transfer SFP SVD by User.

Application note:

FDP_ACC.1/SVD Transfer SFP is only required to protect the exportation of the SVD as the SVD is never imported from an SSCD type 1 into the TOE. Actually, this TOE only provides SCD/SVD import with a fixed SVD that is known by the TOE: only SCD is transferred during an SCD/SVD import.

FDP_ACC.1.1/ The TSF shall enforce the <u>SCD Import SFP</u> on <u>Import of SCD by User</u>.

SCD Import SFP

FDP_ACC.1.1/ The TSF shall enforce the <u>Initialisation SFP</u> on <u>generation of</u>

Initialisation SFP <u>SCD/SVD pair by User.</u>

FDP_ACC.1.1/ The TSF shall enforce the <u>Personalisation SFP</u> on <u>creation of RAD by</u>

Personalisation SFP <u>Administrator</u>.

FDP_ACC.1.1/ The TSF shall enforce the <u>Signature-creation SFP</u> on

Signature Creation SFP 1. sending of DTBS-representation by SCA,

2. signing of DTBS-representation by Signatory.

7.1.2.2. Security attribute based access control (FDP_ACF.1)

The security attributes for the user, TOE components and related status are:

User, subject or object the attribute is associated with	Attribute	Status
General attribute		
User	Role	Administrator, Signatory
Initialization attribute		
User	SCD / SVD management	authorized, not authorized
SCD	Secure SCD import allowed	No, yes
Signature-creation attribute group		
SCD	SCD operational	no, yes
DTBS	sent by an authorized SCA	no, yes

Initialisation SFP

FDP_ACF.1.1/ Initialisation SFP	The TSF shall enforce the <u>Initialisation SFP</u> to objects based on the following: <u>General attribute and Initialisation attribute</u> .
FDP_ACF.1.2/ Initialisation SFP	The TSF shall enforce the following rules to determine if an operation among controlled subjects and controlled objects is allowed:
	The user with the security attribute "role" set to "Administrator" or set to "Signatory" and with the security attribute "SCD / SVD management" set to "authorised" is allowed to generate SCD/SVD pair.
FDP_ACF.1.3/ Initialisation SFP	The TSF shall explicitly authorise access of subjects to objects based on the following additional rules: none.

FDP_ACF.1.4/ Initialisation SFP	The TSF shall explicitly deny access of subjects to objects based on the rule: The user with the security attribute "role" set to "Administrator" or set to "Signatory" and with the security attribute "SCD / SVD management" set to "not authorised" is not allowed to generate SCD/SVD pair.
SVD Transfer SFP	
FDP_ACF.1.1/ SVD Transfer SFP	The TSF shall enforce the <u>SVD Transfer SFP</u> to objects based on the following: <u>General attribute</u> .
FDP_ACF.1.2/ SVD Transfer SFP	The TSF shall enforce the following rules to determine if an operation among controlled subjects and controlled objects is allowed: The user with the security attribute "role" set to "Administrator" or to "Signatory" is allowed to export SVD.
FDP_ACF.1.3/ SVD Transfer SFP	The TSF shall explicitly authorise access of subjects to objects based On the following additional rules: <u>none</u> .
FDP_ACF.1.4/ SVD Transfer SFP	The TSF shall explicitly deny access of subjects to objects based on the rule: none.
SCD Import SFP	
FDP_ACF.1.1/ SCD Import SFP	The TSF shall enforce the <u>SCD Import SFP</u> to objects based on the following: <u>General attribute and Initialisation attribute group</u> .
FDP_ACF.1.2/ SCD Import SFP	The TSF shall enforce the following rules to determine if an operation among controlled subjects and controlled objects is allowed:
	The user with the security attribute "role" set to "Administrator" or to "Signatory" and with the security attribute "SCD / SVD management" set to "authorised" is allowed to import SCD if the security attribute "secure SCD import allowed" is set to "yes".
FDP_ACF.1.3/	The TSF shall explicitly authorise access of subjects to objects based
SCD Import SFP	On the following additional rules: none.
FDP_ACF.1.4/ SCD Import SFP	The TSF shall explicitly deny access of subjects to objects based on the rule: (a) The user with the security attribute "role" set to "Administrator" or to "Signatory" and with the security attribute "SCD / SVD management" set to "not authorised" is not allowed to import SCD if the security attribute "secure SCD import allowed" is set to "yes". (b) The user with the security attribute "role" set to "Administrator" or to "Signatory" and with the security attribute "SCD / SVD management" set to "authorised" is not allowed to import SCD if the security attribute "secure SCD import allowed" is set to "no".

Personalisation SFP

FDP_ACF.1.1/ Personalisation SFP	The TSF shall enforce the <u>Personalisation SFP</u> to objects based on the following: <u>General attribute</u> .
FDP_ACF.1.2/ Personalisation SFP	The TSF shall enforce the following rules to determine if an operation among controlled subjects and controlled objects is allowed:
	<u>User with the security attribute "role" set to "Administrator" is allowed to create the RAD.</u>
FDP_ACF.1.3/ Personalisation SFP	The TSF shall explicitly authorise access of subjects to objects based on the following additional rules: <u>none</u> .
FDP_ACF.1.4/ Personalisation SFP	The TSF shall explicitly deny access of subjects to objects based on the rule: none

Signature-creation SFP

FDP_ACF.1.1/

Signature Creation SFP

The TSF shall enforce the <u>Signature-creation SFP</u> to objects based on the following: <u>General attribute and Signature-creation attribute group</u>.

REF: ST-SSCD STM-01

FDP ACF.1.2/

Signature Creation SFP

The TSF shall enforce the following rules to determine if an operation among controlled subjects and controlled objects is allowed:

User with the security attribute "role" set to "Signatory" is allowed to create electronic signatures for DTBS sent by an authorised SCA with SCD by the Signatory which security attribute "SCD operational" is set to "yes".

FDP ACF.1.3/

Signature Creation SFP

The TSF shall explicitly authorise access of subjects to objects based on the following additional rules: none.

FDP ACF.1.4/

Signature Creation SFP

The TSF shall explicitly deny access of subjects to objects based on the rules:

- (a) <u>User with the security attribute "role" set to "Signatory" is not allowed to create electronic signatures for DTBS which is not sent by an authorised SCA with SCD by the Signatory which security attribute "SCD operational" is set to "yes".</u>
- (b) <u>User with the security attribute "role" set to "Signatory" is not allowed to create electronic signatures for DTBS sent by an authorised SCA with SCD by the Signatory which security attribute "SCD operational" is set to "no".</u>

7.1.2.3. Export of user data without security attributes (FDP_ETC.1)

FDP_ETC.1.1/ The TSF shall enforce the <u>SVD Transfer SFP</u> when exporting user data, sVD Transfer controlled under the SFP(s), outside of the TOE.

FDP_ETC.1.2/

SVD Transfer attributes

The TSF shall export the user data without the user data's associated security attributes.

7.1.2.4. Import of user data without security attributes (FDP_ITC.1)

FDP_ITC.1.1/
SCD
The TSF shall enforce the <u>SCD Import SFP</u> when importing user data, controlled under the SFP, from outside of the TOE.

FDP_ITC.1.2/
SCD
The TSF shall ignore any security attributes associated with the user data when imported from outside the TOE.

FDP_ITC.1.3/
SCD
The TSF shall enforce the following rules when importing user data controlled under the SFP from outside the TOE: <u>SCD shall be sent by an authorised SSCD</u>.

Application note:

An SSCD of Type 1 is authorised to send SCD to an SSCD of Type 2, if it is designated to generate the SCD for this SSCD of Type 2 and to export the SCD for import into this SSCD of Type 2. Authorised SSCD of Type 1 is able to establish a trusted channel to the SSCD of Type 2 for SCD transfer as required by FTP_ITC.1.3/SCD export.

FDP_ITC.1.1/	The TSF shall enforce the Signature-creation SFP when importing user data,
DTBS	controlled under the SFP, from outside of the TOE.

FDP_ITC.1.2/ The TSF shall ignore any security attributes associated with the user data when imported from outside the TOE.

FDP_ITC.1.3/ The TSF shall enforce the following rules when importing user data controlled under the SFP from outside the TOE: DTBS Under the TSF shall enforce the following rules when importing user data controlled under the SFP from outside the TOE: DTBS-representation shall be sent by an

authorised SCA.

Application note:

An SCA is authorised to send the DTBS-representation if it is actually used by the Signatory to create an electronic signature and able to establish a trusted channel to the SSCD as required by FTP_ITC.1.3/SCA DTBS.

7.1.2.5. Subset residual information protection (FDP RIP.1)

FDP_RIP.1.1

The TSF shall ensure that any previous information content of a resource is made unavailable upon the <u>de-allocation of the resource from</u> the following objects: <u>SCD, VAD, RAD</u>.

REF: ST-SSCD STM-01

7.1.2.6. Stored data integrity monitoring and action (FDP_SDI.2)

The following data persistently stored by TOE have the user data attribute "integrity checked persistent stored data" (integrity redundancy code):

- 1. SCD
- 2. RAD
- 3. SVD (if persistent stored by TOE)
- 4. Corrective patch code and data

FDP_SDI.2.1/ The TSF shall monitor user data stored in containers controlled by the TSF for integrity error on all objects, based on the following attributes: integrity checked persistent data.

FDP_SDI.2.2/ Upon detection of a data integrity error, the TSF shall

Persistent 1. <u>prohibit the use of the altered data</u>

2. <u>inform the Signatory about integrity error</u>.

The DTBS-representation temporarily stored by TOE has the user data attribute "integrity checked stored data":

FDP_SDI.2.1/ The TSF shall monitor user data stored in containers controlled by the TSF for integrity error on all objects, based on the following attributes: integrity checked stored data.

FDP_SDI.2.2/ DTBS Upon detection of a data integrity error, the TSF shall

- 1. prohibit the use of the altered data
- 2. inform the Signatory about integrity error.

7.1.2.7. Basic data exchange confidentiality (FDP_UCT.1)

FDP_UCT.1.1/ Receiver The TSF shall enforce the <u>SCD Import SFP</u> to be able to <u>receive</u> user data in a manner protected from unauthorised disclosure.

7.1.2.8. Data exchange integrity (FDP UIT.1)

FDP_UIT.1.1/ SVD Transfer	The TSF shall enforce the <u>SVD Transfer SFP</u> to be able to <u>transmit</u> user data in a manner protected from <u>modification and insertion</u> errors.
FDP_UIT.1.2/ SVD Transfer	The TSF shall be able to determine on receipt of user data, whether modification and insertion has occurred.
FDP_UIT.1.1/ TOE DTBS	The TSF shall enforce the <u>Signature-creation SFP</u> to be able to <u>receive</u> the DTBS-representation in a manner protected from <u>modification</u> , <u>deletion and insertion</u> errors.
FDP_UIT.1.2/ TOE DTBS	The TSF shall be able to determine on receipt of user data, whether modification, deletion and insertion has occurred.

7.1.3. Identification and authentication (FIA)

7.1.3.1. Authentication failure handling (FIA_AFL.1)

FIA_AFL.1.1 The TSF shall detect when <u>a certain number of</u> unsuccessful authentication attempts occur related to: <u>RAD authentication (3 attempts are allowed) and PUK authentication (10 attempts are allowed).</u>

FIA_AFL.1.2 When the defined number of unsuccessful authentication attempts has been met or surpassed, the TSF shall block RAD.

7.1.3.2. User attribute definition (FIA ATD.1)

FIA_ATD.1.1 The TSF shall maintain the following list of security attributes belonging to individual users: RAD.

7.1.3.3. Timing of authentication (FIA UAU.1)

FIA UAU.1.1 The TSF shall allow

- 1. <u>Identification of the user by means of TSF required by FIA_UID.1.</u>
- 2. Establishing a trusted path between the TOE and a SSCD of Type 1 by means of TSF required by FTP_ITC.1/SCD Import
- 3. <u>Establishing a trusted path between local user and the TOE by means of TSF required by FTP_TRP.1/TOE</u>
- Establishing a trusted channel between the SCA and the TOE by means of TSF required by FTP ITC.1/DTBS import.

on behalf of the user to be performed before the user is authenticated.

FIA_UAU.1.2 The TSF shall require each user to be successfully authenticated before allowing any other TSF-mediated actions on behalf of that user.

Application note:

"Local user" mentioned in component FIA_UAU.1.1 is the user using the trusted path provided between the SGA in the TOE environment and the TOE as indicated by FTP_TRP.1/SCA and FTP_TRP.1/TOE.

7.1.3.4. Timing of identification (FIA UID.1)

FIA_UID.1.1 The TSF shall allow

- 1. <u>Establishing a trusted channel between the TOE and a SSCD of Type 1 by means of TSF required by FTP_ITC.1/SCD import.</u>
- 2. <u>Establishing a trusted path between local user and the TOE by means of TSF required by FTP_TRP.1/TOE.</u>
- 3. <u>Establishing a trusted channel between the SCA and the TOE by</u> means of TSF required by FTP_ITC.1/DTBS import.

on behalf of the user to be performed before the user is identified.

FIA_UID.1.2 The TSF shall require each user to be successfully identified before allowing any other TSF-mediated actions on behalf of that user.

7.1.4. Security management (FMT)

7.1.4.1. Management of security functions behaviour (FMT_MOF.1)

FMT_MOF.1/ Sign	The TSF shall restrict the ability to <u>enable</u> the functions <u>signature-creation</u> <u>function</u> to <u>Signatory</u> .
FMT_MOF.1/ Patch	The TSF shall restrict the ability to <u>disable</u> the functions <u>Patching</u> to Administrator.

7.1.4.2. Management of security attributes (FMT_MSA.1)

FMT_MSA.1.1/

Administrator

The TSF shall enforce the <u>SCD Import SFP and Initialisation SFP</u> to restrict the ability to <u>modify</u> the security attributes <u>SCD/SVD management and Secure SCD import allowed to Administrator.</u>

REF: ST-SSCD STM-01

FMT_MSA.1.1/ Signatory The TSF shall enforce the <u>Signature-creation SFP</u> to restrict the ability to <u>modify</u> the security attributes <u>SCD operational</u> to <u>Signatory</u>.

7.1.4.3. Secure security attributes (FMT_MSA.2)

FMT_MSA.2.1

The TSF shall ensure that only secure values are accepted for security attributes.

7.1.4.4. Static attribute initialisation (FMT_MSA.3)

FMT_MSA.3.1

The TSF shall enforce the <u>SCD Import SFP</u>, <u>Initialisation SFP and Signature-creation SFP</u> to provide <u>restrictive</u> default values for security attributes that are used to enforce the SFP.

Refinement: The security attribute of the SCD "SCD operational" is set to "No" after generation or Importation of the SCD. Also, the security Attribute of the SCD "Secure SCD import allowed" is set to "No" after creation of the SCD by the Administrator.

FMT_MSA.3.2 The TSF shall allow the <u>Administrator</u> to specify alternative initial values to override the default values when an object or information is created.

7.1.4.5. Management of TSF data (FMT MTD.1)

FMT MTD.1.1 The TSF shall restrict the ability to modify *or unblock* the RAD to Signatory.

7.1.4.6. Specifications of Management Functions (FMT_SMF.1)

FMT SMF.1.1

The TSF shall be capable of performing the following security management functions: <u>RAD creation, RAD Modification, Access Condition Management, Patching termination.</u>

7.1.4.7. Security roles (FMT_SMR.1)

FMT SMR.1.1 The TSF shall maintain the roles Administrator and Signatory.

FMT_SMR.1.2 The TSF shall be able to associate users with roles.

7.1.5. Protection of the TSF (FPT)

7.1.5.1. TOE Emanation (FPT_EMSEC.1)

FPT_EMSEC.1.1 The TOE shall not emit <u>information of IC Power consumption</u> in excess of <u>State of the Art values</u> enabling access to <u>RAD</u> and <u>SCD</u>.

FPT_EMSEC.1.2 The TSF shall ensure <u>S.OFFCARD</u> is unable to use the following interface physical chip contacts and contactless I/O to gain access to RAD and SCD.

Application note:

The TOE shall prevent attacks against the SCD and other secret data where the attack is based on external observable physical phenomena of the TOE. Such attacks may be observable at the interfaces of the TOE or may origin from internal operation of the TOE or may origin by an attacker that varies the physical environment under which the TOE operates. The set of measurable physical phenomena is influenced by the technology employed to implement the TOE. Examples of

measurable phenomena are variations in the power consumption, the timing of transitions of internal states, electromagnetic radiation due to internal operation, radio emission.

Due to the heterogeneous nature of the technologies that may cause such emanations, evaluation against state-of-the-art attacks applicable to the technologies employed by the TOE is assumed. Examples of such attacks are, but are not limited to, evaluation of TOE's electromagnetic radiation, simple power analysis (SPA), differential power analysis (DPA), timing attacks, etc.

7.1.5.2. Failure with preservation of secure state (FPT_FLS.1)

FPT FLS.1.1 The TSF shall preserve a secure state when the following types of failures occur: Random Number Generation failure, EEPROM failure, out of range temperature, clock and voltage of chip.

Passive detection of physical attack (FPT_PHP.1) 7.1.5.3.

- FPT PHP.1.1 The TSF shall provide unambiguous detection of physical tampering that might compromise the TSF.
- FPT PHP.1.2 The TSF shall provide the capability to determine whether physical tampering with the TSF's devices or TSF's elements has occurred.

7.1.5.4. Resistance to physical attack (FPT_PHP.3)

FPT PHP.3.1 The TSF shall resist *Physical Intrusions* to the *IC Hardware* by responding automatically such that the SFRs are always enforced.

Testing of external entities (FPT TEE.1) 7.1.5.5.

- FPT TEE.1.1 The TSF shall run a suite of tests <u>during initial start-up</u> to check the fulfilment of the correct operation of the underlying cryptography and RNG, memory initialization, and the integrity of TOE sensitive properties.
- FPT TEE.1.2 If the test fails, the TSF shall enter a mute state and possibly get TERMINATED.

7.1.5.6. TSF testing (FPT_TST.1)

- FPT_TST.1.1 The TSF shall run a suite of self tests during initial start-up or before running a secure operation to demonstrate the correct operation of the TSF.
- FPT TST.1.2 The TSF shall provide authorised users with the capability to verify the integrity of TSF data.
- The TSF shall provide authorised users with the capability to verify the integrity FPT_TST.1.3 of stored TSF executable code.

7.1.6. Trusted path/channels (FTP)

Inter-TSF trusted channel (FTP ITC.1) 7.1.6.1.

FTP_ITC.1.1/ SCD Import	The TSF shall provide a communication channel between itself and a remote trusted IT product that is logically distinct from other communication channels and provides assured identification of its end points and protection of the channel data from modification or disclosure.
FTP_ITC.1.2/	The TSF shall permit <u>the remote trusted IT product</u> to initiate communication via the trusted channel.

FTP ITC.1.3/ The TSF or the trusted IT shall initiate communication via the trusted channel for SCD Import. **SCD** Import

SCD Import

FTP_ITC.1.1/ SVD Transfer	The TSF shall provide a communication channel between itself and a remote trusted IT product that is logically distinct from other communication channels and provides assured identification of its end points and protection of the channel data from modification or disclosure.
FTP_ITC.1.2/ SVD Transfer	The TSF shall permit <u>the remote trusted IT product</u> to initiate communication via the trusted channel.
FTP_ITC.1.3/ SVD Transfer	The TSF or the trusted IT shall initiate communication via the trusted channel for <u>transfer of SVD</u> .
FTP_ITC.1.1/ DTBS Import	The TSF shall provide a communication channel between itself and a remote trusted IT product that is logically distinct from other communication channels and provides assured identification of its end points and protection of the channel data from modification or disclosure.
FTP_ITC.1.2/ DTBS Import	The TSF shall permit <u>the remote trusted IT product</u> to initiate communication via the trusted channel.
FTP_ITC.1.3/ DTBS Import	The TSF or the trusted IT shall initiate communication via the trusted channel for signing <u>DTBS-representation</u> .

Refinement

The mentioned remote trusted IT products are: an SSCD type 1 for SVD import, the CGA for the SVD export, and the SCA for DTBS Import.

7.1.6.2. Trusted path (FTP_TRP.1)

The trusted path between the TOE and the SCA will be required only if the human interface for user authentication is not provided by the TOE itself but by the SCA.

FTP_TRP.1.1/ TOE	The TSF shall provide a communication path between itself and <u>local</u> users that is logically distinct from other communication paths and provides assured identification of its end points and protection of the communicated data from modification or disclosure.
FTP_TRP.1.2/ TOE	The TSF shall permit <u>local users</u> to initiate communication via the trusted path.
FTP_TRP.1.3/ TOE	The TSF shall require the use of the trusted path for <u>initial user authentication</u> .

Refinement:

The local and initial user who can communicate and authenticate with the TOE via a trusted path is the Signatory only.

7.2. TOE Security Assurance Requirements

TOE Security Assurance Requirements as stated in section 5.2 of SSCD PPs [7] and [6].

AVA_VAN is augmented from 3 to 5 compared to the CC V3.1 package for EAL4.

This augmentation in CC v3.1 complies with the augmentation required by the claimed Protection Profiles [7] and [6].

7.2.1. SARs Measures

The assurance measures that satisfy the TOE security assurance requirements are the following:

Table 1 – Assurance Requirements: EAL4 augmented with AVA_VAN.5

Assurance Class	Component	Description
	ADV_ARC.1	Security architecture description
ADV:	ADV_FSP.4	Complete functional specification
Development	ADV_IMP.1	Implementation representation of the TSF
	ADV_TDS.3	Basic modular design
AGD:	AGD_OPE.1	Operational user guidance
Guidance documents	AGD_PRE.1	Preparative procedures
	ALC_CMC.4	Production support, acceptance procedures and automation
	ALC_CMS.4	Problem of Tracking CM coverage
ALC:	ALC_DEL.1	Delivery procedures
Life cycle support	ALC_DVS.1	Identification of security measures
	ALC_LCD.1	Developer defined life cycle model
	ALC_TAT.1	Well defined development tools
	ASE_CCL.1	Conformance claims
	ASE_ECD.1	Extended components definition
ASE:	ASE_INT.1	ST introduction
Security Target evaluation	ASE_OBJ.2	Security objectives
Security ranget evaluation	ASE_REQ.2	Derived security requirements
	ASE_SPD.1	Security problem definition
	ASE_TSS.1	TOE summary specification
	ATE_COV.2	Analysis of coverage
ATE:	ATE_DPT.2	Testing: security enforcing modules
Test	ATE_FUN.1	Functional testing
	ATE_IND.2	Independent testing - sample
AVA:	AVA_VAN.5	Advanced methodical vulnerability analysis
Vulnerability assessment	AVA_VAIV.5	Advanced methodical vulnerability analysis

8. TOE summary specification

8.1. TOE Security Functions

Description of TOE Security Functions:

- SF.Access Control
- SF.Identification and Authentication
- SF.Signature Creation
- SF.Secure Messaging
- SF.Crypto
- SF.Protection

Details of the TSFs is not provided in the Public version of the Security Target.

9. Rationale

9.1. Dependencies Rationale

Not provided in the Public version of the Security Target.

9.2. Security Requirements Grounding in Objectives

Not provided in the Public version of the Security Target.

9.3. TOE Summary Specifications Rationale

Not provided in the Public version of the Security Target.

9.4. Rationale for Extensions

Not provided in the Public version of the Security Target.

9.5. PP Claim Rationale

This ST includes all the security objectives and requirements claimed by PP [7], PP [6], and, all of the operations applied to the SFRs are in accordance with the requirements of these PPs.

9.5.1. PP compliancy

The TOE type is compliant with the claimed PPs: the TOE is a Secure Signature-Creation Device representing the SCD storage, SCD/SVD generation, and signature-creation component.

The TOE is compliant with the representation provided in both PPS:

- SSCD of Type 1 represents the SCD/SVD generation component,
- SSCD of Type 2 represents the SCD storage and signature-creation component.
- SCD generated on an SSCD Type 1 shall be exported to an SSCD Type 2 over a trusted channel.
- SSCD Type 3 is analogous to a combination of Type 1 and Type 2, but no transfer of the SCD between two devices is provided.
- SSCD Type 2 and Type 3 are personalized components; it means that they can be used for signature creation by one specific user the signatory only.

Actually, Type 2 and Type 3 are not necessarily to be considered mutually exclusive, as both PPs state.

10. Terminology

Term	Definition	
СС	Common Criteria	
CGA	Certification generation application (CGA) means a collection of application elements which requests the SVD from the SSCD for generation of the qualified certificate. The CGA stipulates the generation of a correspondent SCD / SVD pair by the SSCD, if the requested SVD has not been generated by the SSCD yet. The CGA verifies the authenticity of the SVD by means of the SSCD proof of correspondence between SCD and SVD and checking the sender and integrity of the received SVD.	
CSP	Certification-service-provider (CSP) means an entity or a legal or natural person who issues certificates or provides other services related to electronic signatures (defined in the Directive, article 2.11).	
DI	Dual Interface	
Directive	The Directive; DIRECTIVE 1999/93/EC OF THE EUROPEAN PARLIAMENT AND OF THE COUNCIL of 13 December 1999 on a Community framework for electronic signatures	
DTBS	Data to be signed (DTBS) means the complete electronic data to be signed (including both user message and signature attributes)	
	Data to be signed representation (DTBS-representation) means the representation data sent by the SCA to the TOE for signing and is - a hash-value of the DTBS or - an intermediate hash-value of a first part of the DTBS and a remaining part of the DTBS or	
DTBS Representation	- the DTBS	
	The SCA indicates to the TOE the case of DTBS-representation, unless implicitly indicated. The hash-value in case (a) or the intermediate hash-value in case (b) is calculated by the SCA. The final hash-value in case (b) or the hash-value in case (c) is calculated by the TOE.	
OS	Operating System	
Qualified Certificate	Means a certificate which meets the requirements laid down in Annex I of the Directive and is provided by a CSP who fulfils the requirements laid down in Annex II of the Directive. (defined in the Directive, article 2.10)	
RAD	Reference authentication data (RAD) means data persistently stored by the TOE for verification of the authentication attempt as authorised user.	
SCA	Signature-creation application (SCA) means the application used to create an electronic signature, excluding the SSCD. I.e., the SCA is a collection of application elements.	
	 to perform the presentation of the DTBS to the signatory prior to the signature process according to the signatory's decision, 	
	 to send a DTBS-representation to the TOE, if the signatory indicates by specific non misinterpretable input or action the intend to sign, 	
	 to attach the qualified electronic signature generated by the TOE to the data or provides the qualified electronic signature as separate data. 	
SCD	Signature-creation data (SCD) means unique data, such as codes or private cryptographic keys, which are used by the signatory to create an electronic signature. (defined in the Directive, article 2.4)	

Term	Definition
SDO	Signed data object (SDO) means the electronic data to which the electronic signature has been attached to or logically associated with as a method of authentication.
Signatory	Signatory means a person who holds a SSCD and acts either on his own behalf or on behalf of the natural or legal person or entity he represents. (defined in the Directive, article 2.3)
SSCD	Secure signature-creation device (SSCD) means configured software or hardware which is used to implement the SCD and which meets the requirements laid down in Annex III of the Directive. (SSCD is defined in the Directive, article 2.5 and 2.6)
SVD	Signature-verification data (SVD) means data, such as codes or public cryptographic keys, which are used for the purpose of verifying an electronic signature. (defined in the Directive, article 2.7)
TS	Tessera Sanitaria
VAD	Verification authentication data (VAD) means authentication data provided as input by knowledge or authentication data derived from user's biometric characteristics.

11. References

- [1] DIRECTIVE 1999/93/EC OF THE EUROPEAN PARLIAMENT AND OF THE COUNCIL of 13 December 1999 on a Community framework for electronic signatures
- [2] Common Criteria for Information Technology Security Evaluation CCMB-2009-07-001 Part 1: Introduction and general model, July 2009.
- [3] Common Criteria for Information Technology Security Evaluation CCMB-2009-07-002 Part 2: Security functional requirements, July 2009.
- [4] Common Criteria for Information Technology Security Evaluation CCMB-2009-07-003 Part 3: Security assurance requirements, July 2009.
- [5] Algorithms and parameters for algorithms, list of algorithms and parameters eligible for electronic signatures, procedures as defined in the directive 1999/93/EC, article 9 on the 'Electronic Signature Committee' in the Directive.
- [6] PP0005b Protection Profile Secure Signature-Creation Device Type 2 EAL 4+ Version: 1.04, 25 July 2001
- [7] PP0006b Protection Profile Secure Signature-Creation Device Type 3 EAL 4+ Version: 1.05, 25 July 2001
- [8] STMicroelectronics 23YR80 Technical Datasheet Revision 2
- [9] Protection Profile PP9806 Smartcard Integrated Circuit, version: 2.0 EAL4+
- [10] Certification Report ANSSI-2010/02 STMicroelectronics Feb 10, 2010
- [11] Sx23YRxxB Security Target Public Version Ref: SMD_Sx23YRxx_ST_09_002 STMicroelectronics version 02.01
- [12] PKCS#1: RSA Cryptography Standard, Version 1.5
- [13] PKCS#1: RSA Cryptography Standard, Version 2.1
- [14] ST23 NesLib 3.0 cryptographic library user manual STMicroelectronics Version 2
- [15] STMicroelectronics 23YR48 Technical Datasheet Revision 1