Fuji Xerox ApeosPort-III C4400 DocuCentre- III C4400 Series Controller Software

Security Target

Version 1.0.5

This document is a translation of the evaluated and certified security target written in Japanese



- Table of Contents -

1. ST	INTRODUCTION	1
1.1.	ST Identification	1
1.2.	ST Overview	1
1.3.	Common Criteria Conformance Claim	2
1.4.	References	2
1.5.	Acronyms and Terminology	3
1.5.1.	Acronyms	3
1.5.2.	Terminology	4
2. TC	DE DESCRIPTION	8
2.1.	TOE Overview	8
2.1.1.	Product Type	8
2.1.2.	Service Overview	8
2.1.	2.1. Environment Assumptions	8
2.1.	2.2. Security Function Overview	10
2.2.	User Assumptions	10
2.3.	Logical Scope and Boundary	11
2.3.1.	Basic Functions	12
2.3.	1.1. Control Panel Function	12
2.3.	1.2. Copy Function	12
2.3.	1.3. Print Function	12
2.3.	1.4. Scan Function, Network Scan Function	12
2.3.	1.5. FAX Function	12
2.3.	1.6. iFAX / D-FAX Functions	12
2.3.	1.7. CWIS Function	12
2.3.2.	Security Functions	13
2.3.	2.1. Hard Disk Data Overwrite (TSF_IOW)	13
2.3.	2.2. Hard Disk Data Encryption (TSF_CIPHER)	13
2.3.	2.3. System Administrator's Security Management (TSF_FMT)	13
2.3.	2.4. Customer Engineer Operation Restriction (TSF_CE_LIMIT)	13
2.3.	2.5. FAX Flow Security (TSF_FAX_FLOW)	14
2.4.	Physical Scope and Boundary	14
2.5.	Assets Protected by TOE	15
3. TC	E SECURITY ENVIRONMENT	17
3.1.	Assumptions	17
3.2.	Threats	
3.3.	Organizational Security Policy	
4 SF	CURITY ORIECTIVES	19

4.1.	Security Objectives for the TOE	19
4.2.	Security Objectives for the Environment	19
5. IT	SECURITY REQUIREMENTS	21
5.1.	TOE Security Functional Requirements	21
5.1.1.	Class FCS: Cryptographic support	
5.1.2.	Class FDP: User data protection	21
5.1.3.	Class FIA: Identification and authentication	23
5.1.4.	Class FMT: Security management	23
5.1.5.	Class FPT: Protection of TSF	25
5.1.6.	TOE Security Function Strength	25
5.2.	TOE Security Assurance Requirements	26
5.3.	Security Requirements for the IT Environment	26
6. TC	DE SUMMARY SPECIFICATION	27
6.1.	TOE Security Functions	27
6.1.1.	Hard Disk Data Overwrite (TSF_IOW)	
6.1.2.	Hard Disk Data Encryption (TSF_CIPHER)	28
6.1.3.	System Administrator's Security Management (TSF_FMT)	29
6.1.4.	Customer Engineer Operation Restriction (TSF_CE_LIMIT)	
6.1.5.	FAX Flow Security (TSF_FAX_FLOW)	
6.2.	Security Function Strength Level	30
6.3.	Assurance Measures	30
6.3.1.	Configuration Management Description (TAS_CONFIG)	31
6.3.2.	Source Code File Description (TAS_SOURCE)	31
6.3.3.	TOE Configuration List (TAS_CONFIG_LIST)	31
6.3.4.	Delivery, Introduction, and Operation Procedure Description (TAS_DELIVERY)	32
6.3.5.	Functional Specification (TAS_FUNC_SPEC)	32
6.3.6.	High-Level Design Specification (TAS_HIGHLDESIGN)	32
6.3.7.	Correspondence Analysis Description (TAS_REPRESENT)	32
6.3.8.	User Guide (TAS_GUIDANCE)	33
6.3.9.	Security (TAS_DEV_SEC)	34
6.3.10). Test Plan and Report (TAS_TEST)	34
6.3.11	. Vulnerability Analysis (TAS_VULNERABILITY)	34
7. PP	CLAIMS	36
7.1.	PP Reference	36
7.2.	PP Tailoring	
7.3.	PP Addition	
8. RA	ATIONALE	37
8.1.	Security Objectives Rationale	37
8.2	Security Requirements Rationale	39

8.2.1.	Security Functional Requirements Rationale	39
8.2.2.	Rationale for Security Functional Requirement of IT Environment	41
8.2.3.	Rationale for Minimum Functional Strength Level	41
8.2.4.	Dependencies of Security Functional Requirements	42
8.2.5.	Interactions among Security Functional Requirements	44
8.2.5	5.1. Bypass Prevention	44
8.2.5	5.2. De-activation Prevention	45
8.2.5	5.3. Interference	46
8.2.5	5.4. Detection of Defeat	46
8.2.6.	Consistency Rationale between Security Functional Requirements	46
8.2.7.	Requirement Rationale for Security Assurance	47
8.3.	TOE Summary Specification Rationale	48
8.3.1.	Rationale for TOE Security Function Requirements	48
8.3.2.	Security Function Strength Rationale	49
8.3.3.	Security Assurance Measures Rationale	49
8.4.	PP Claims Rationale	52

- List of Figures and Tables -

Figure 1: Intended Operational Environment	9
Figure 2: MFP Units and TOE Logical Scope	11
Figure 3: MFP Units and TOE Physical Scope	14
Figure 4: Assets under and not under Protection	16
Table 1: User Role Assumptions	10
Table 2: Categories of TOE Configuration Data	
Table 3: Assumptions	
Table 4: Threats Addressed by the TOE	18
Table 5: Organizational Security Policy	18
Table 6: Security Objectives for the TOE	19
Table 7: Security Objectives for the Environment	19
Table 8: Subjects, Information, and Operations Covered by FAX Information Flow Control SFP	22
Table 9: List of Security Functions	23
Table 10: Operation of TSF Data	24
Table 11: Security Management Functions Provided by TSF	24
Table 12: EAL3 Assurance Requirements	26
Table 13: Relations between Security Functional Requirements and TOE Security Functions	27
Table 14: Assurance Components and Assurance Measures	30
Table 15: Correspondences between TOE/Environment Security Objectives and TOE Security	
Environment	37
Table 16: Security Objectives Rationale for Each TOE Security Environment	37
Table 17: Correspondences between Security Functional Requirements and Security Objectives	
Table 18: Security Objectives to SFR Rationale	40
Table 19: Dependencies of Functional Security Requirements	
Table 20: Interactions among Security Functional Requirements	
Table 21: Bypass Prevention Rationale for Security Functional Requirements	45
Table 22: De-activation Prevention Rationale for Security Functional Requirements	46
Table 23: Management Requirements of TOE Security Functions	46
Table 24: Rationale for Relations between Security Functional Requirements and TOE Security Functional	ections
Table 25: Correspondences between Assurance Measures and Security Assurance Requirements	
Table 26: Sufficiency of Security Assurance Requirements by Assurance Measures	50

1. ST INTRODUCTION

This chapter describes Security Target (ST) identification information, an overview of the ST, the evaluation assurance level of Target of Evaluation (TOE), Common Criteria (CC) conformance, references, acronyms, and terminology.

1. 1. ST Identification

This section provides information needed to identify this ST and its Target of Evaluation (TOE). This ST complies with ISO/IEC 15408 (2005).

(1) ST Identification

ST Title: Fuji Xerox ApeosPort-III C4400 DocuCentre-III C4400 Series Controller

Software Security Target

ST Version: 1.0.5

Author: Fuji Xerox Co., Ltd.
Publication Date: February 28, 2008

CC Common Criteria for Information Technology Security Evaluation, Version 2.3

Identification: ISO/IEC 15408 (2005)

Interpretations-0512

Keywords: Multifunction System, Multi Function Peripheral, Copy, Print, Scan, FAX,

Internal Hard Disk Drive, Document Overwrite, Document Encryption

(2) TOE Identification

Fuji Xerox ApeosPort-III C4400, Fuji Xerox DocuCentre - III C4400 are identified by the same TOE identification and use the same ROM version:

TOE Fuji Xerox ApeosPort-III C4400 DocuCentre-III C4400 Series Controller

Identification: Software

Version: Controller ROM Ver. 1.0.8

Manufacturer: Fuji Xerox Co., Ltd.

1. 2. ST Overview

This ST provides the security specifications of the controller software of ApeosPort-III C4400 DocuCentre-III C4400 series (hereinafter referred to as "MFP"). This controller software is also used to realize functions of a data security kit, an option of the MFP.

MFP is the short name of Multi Function Peripheral which has copy, print, scan, and FAX functions. The data security kit is an option which protects, from unauthorized disclosure, the document data which is stored in the internal HDD after being processed by the MFP (hereinafter referred to as "used document data").

The document data and TOE configuration data on the internal network are protected from unauthorized access via FAX line using public telephone line.

This TOE provides the following security functions:

- Hard Disk Data Overwrite (TSF_IOW);
- Hard Disk Data Encryption (TSF_CIPHER);
- System Administrator's Security Management (TSF_FMT);
- Customer Engineer Operation Restriction (TSF_CE_LIMIT);
- FAX Flow Security (TSF_FAX_FLOW).

As for the security function, it is a premise to be equipped with the internal hard disk drive and the FAX card.

1. 3. Common Criteria Conformance Claim

This ST conforms to the following evaluation standards for information security (CC). The ST does not conform to a Protection Profile (PP).

- CC Part 2
- CC Part 3
- Evaluation Assurance Level: EAL 3

1. 4. References

The following documentation was used to prepare this ST:

Short Name	Document Title
	Common Criteria for Information Technology Security Evaluation - Version 2.3
	Part 1: Introduction and general model, dated August 2005, CCMB-2005-08-001
[CC Part 1]	(Translation version 1.0, dated December 2005,
	translated by Information Security Certification Office, IT Security Center,
	Information-Technology Promotion Agency, Japan)
	Common Criteria for Information Technology Security Evaluation - Version 2.3
	Part 2: Security functional requirements, dated August 2005, CCMB-2005-08-002
[CC Part 2]	(Translation version 1.0, dated December 2005,
	translated by Information Security Certification Office, IT Security Center,
	Information-Technology Promotion Agency, Japan)
	Common Criteria for Information Technology Security Evaluation - Version 2.3
	Part 3: Security assurance requirements, dated August 2005, CCMB-2005-08-003
[CC Part 3]	(Translation version 1.0, dated December 2005,
	translated by Information Security Certification Office, IT Security Center,
	Information-Technology Promotion Agency, Japan)
	Common Methodology for Information Technology Security Evaluation - Version 2.3
	Evaluation Methodology, dated August 2005, CCMB-2005-08-004
[CEM]	(Translation version 1.0, dated December 2005,
	translated by Information Security Certification Office, IT Security Center,
	Information-Technology Promotion Agency, Japan)

Short Name	Document Title
[IGO/IEC	WD N3374, Guide for the Production of PPs and STs - Version 0.93
[ISO/IEC	(Provisional translation, dated January 2004,
TR15446]	translated by IT Security Center, Information-Technology Promotion Agency, Japan)
	Interpretations-0512
[I-0512]	(Translation version 1.0, dated December 2005,
[1-0312]	translated by Information Security Certification Office, IT Security Center,
	Information-Technology Promotion Agency, Japan)

1. 5. Acronyms and Terminology

1. 5. 1. Acronyms

The following acronyms are used in this ST:

Acronym	Definition
ADF	Auto Document Feeder
CC	Common Criteria for Information Technology Security Evaluation
CE	Customer Engineer / Customer Service Engineer
CWIS	CentreWare Internet Service
DC	Digital Copier
DRAM	Dynamic Random Access Memory
EAL	Evaluation Assurance Level
IIT	Image Input Terminal
IOT	Image Output Terminal
IT	Information Technology
IP	Internet Protocol
MFP	Multi Function Peripheral
NVRAM	Non Volatile Random Access Memory
PDL	Page Description Language
PP	Protection Profile
SAR	Security Assurance Requirement
SEEPROM	Serial Electronically Erasable and Programmable Read Only Memory
SF	Security Function
SFP	Security Function Policy
SFR	Security Functional Requirement
SMTP	Simple Mail Transfer Protocol
SOF	Strength of Function
ST	Security Target
TOE	Target of Evaluation
TSC	TSF Scope of Control
TSF	TOE Security Function

Acronym	Definition
TSFI	TSF Interface
TSP	TOE Security Policy

1. 5. 2. Terminology

The following terms are used in this ST:

Term	Definition
TT	Any entity outside TOE, who interacts with the TOE: i.e. general user, customer
User	service engineer, and system administrator.
General User	Any person who uses copy, scan, and print functions of MFP.
K O	An authorized user who manages MFP maintenance and configures TOE
Key Operator	security functions.
System Administrator	A user authorized by key operator to manage MFP maintenance and configure
Privilege (SA)	TOE security functions.
G . A 1	An authorized user who manages MFP maintenance and configures TOE
System Administrator	security functions. This term covers both key operator and SA.
Customer Engineer	This term is equivalent to customer service engineer, a Xerox engineer who
(CE)	maintains and repairs MFP.
Attacker	A malicious user of TOE.
C	A panel of MFP on which buttons, lamps, and a touch screen panel are mounted
Control Panel	to operate the MFP.
General User Client	A client for general user.
System Administrator	A client for system administrator. An administrator can refer to and rewrite
Client	TOE configuration data of MFP via Web browser.
CentreWare Internet	A service to retrieve the document data scanned by MFP from Mailbox.
Service	It also enables a system administrator to refer to and rewrite TOE configuration
(CWIS)	data via Web browser.
	An operation mode that enables a system administrator to refer to and rewrite
System Administrator	TOE configuration for device operation and that for security functions
Mode	according to the operational environment. This mode is distinguished from the
	operation mode that enables a general user to use the MFP functions.
	Software for Direct FAX function, which enables a general user to FAX data to
FAX Driver	the destination directly from a general user client through MFP. A user can send
	the FAX data just as printing.
Network Scan Utility	Software for a general user client to retrieve the document data stored in
Network Scall Othicy	Mailbox of MFP.
	Software for a general user to convert the data on a general user client into the
Print Driver	print data written in page description language (PDL), a readable format for
	MFP.
Print Data	The data written in PDL, a readable format for MFP, which is to be converted
riill Dala	into bitmap data by TOE decompose function.

Term	Definition
Control Data	The data that is transmitted by command and response interactions. This is one
Control Data	type of data transmitted between MFP hardware units.
	The decomposed data of the data read by copy function and the print data
Bitmap Data	transmitted from a user client to MFP. Bitmap data is stored into the internal
· ····	HDD after being compressed in the unique process.
D From etile u	A function to analyze and convert the print data written in PDL into bitmap
Decompose Function	data.
Dagampaga	To analyze and convert the data written in PDL into bitmap data by decompose
Decompose	function.
Print Function	A function to decompose and print out the print data transmitted by a user
Print Function	client.
Print-Control	A function to control the device to enable point energical
Function	A function to control the device to enable print operation.
	A print function in which bitmap data (decomposed print data) is temporarily
	stored in the MFP internal HDD and then printed out according to the general
	user's instruction from the control panel. There are three ways for the Store
	Print:
	Security Print
	A user can start print operation by entering his/her password from the
	control panel. The user password needs to be preset from the print driver of
Store Print	the general user client.
	Sample Print
	When printing several copies, only one copy is printed out first as a
	sample document. A user can check its quality and print out the remaining
	copies by sending an instruction from the control panel.
	Mailbox Print
	Decomposed bitmap data is stored in Mailbox and printed out according to
	the general user's instruction from the control panel.
Original	Texts, images, and photos to be read from IIT by copy function.
	A function in which an original is read from IIT and then printed out from IOT
	according to the general user's instruction from the control panel. When more
Copy Function	than one copy for one original is ordered, the data read from IIT is first stored
	into the MFP internal HDD. Then, the stored data is read out from the HDD as
	needed so that required number of copies can be made.
Copy Control	A function to control the device to enable copy operation.
Function	71 tanetion to control the device to enable copy operation.
	A function in which the original data is read from IIT and then stored into
Scan Function	Mailbox within the MFP internal HDD according to the general user's
Scan i uncuon	instruction from the control panel.
	The stored document data can be retrieved via standard Web browser by CWIS

Term	Definition
	or Network Scan Utility function.
Scan Control Function	A function to control the device to enable scan operation.
Network Scan Function	A function in which original data is read from IIT and then transmitted to FTP server, SMB server, or Mail server according to the information set in the MFP. This function is operated according to the general user's instruction from the control panel.
Network Scan Control Function	A function to control the device to enable network scan operation.
FAX Function	A function to send and receive FAX data. According to the general user's instruction from the control panel to send a FAX, the original data is read from IIT and then sent to the destination via public telephone line. The document data is received from the sender's machine via public telephone line and then printed out from the recipient's IOT.
FAX Control Function	A function to control the device to enable FAX operation.
Direct FAX (D-FAX) Function	A FAX function in which data is sent via public telephone line directly from a user client. The data is first sent to MFP as a print job and then to the destination without being printed out.
Internet FAX (iFAX) Function	A FAX function in which the data is sent or received via the Internet, not public telephone line.
D-FAX / iFAX Control Function	A function to control the device to enable D-FAX / iFAX operation.
Mailbox	A logical box created in the MFP internal HDD. The scanned document data or the data to be printed later can be stored inside.
Document Data	 Document data means all the image data transmitted across the MFP when copy, print, scan, or FAX function is operated by a general user. The document data includes: Bitmap data read from IIT and printed out from IOT (copy function); Print data sent by general user client and its decomposed bitmap data (print function); Bitmap data read from IIT and then stored into the internal HDD (scan function); Bitmap data read from IIT and sent to the FAX destination and the bitmap data faxed from the sender's machine and printed out from the recipient's
Used Document Data	IOT (FAX function). The remaining data in the MFP internal HDD even after deletion. The document data is first stored into the internal HDD, used, and then only its file is deleted.
Internally Stored	The data which is stored in the general user client or in the general client and

Term	Definition
Data	server, but does not include data regarding TOE functions.
TOE Configuration Data	The data which is created by/for TOE and may affect TOE operations. Specifically, it includes the information regarding the functions of Hard Disk Data Overwrite, Hard Disk Data Encryption, System Administrator's Security Management, Customer Engineer Operation Restriction, and Mailbox.
General Client and Server	Client and server which do not engage in TOE operations.
Deletion from the Internal Hard Disk Drive (HDD)	Deletion from the internal HDD means deletion of the management information. When deletion of document data from the internal HDD is requested, only the management information corresponding to the data is deleted. Therefore, a user cannot access the document data which was logically deleted. However, the document data itself is not deleted but remains as the used document data until a new data is written over the same storage area.
Overwrite	To write over the area of the document data stored in the internal HDD when deleting the data.
Cryptographic Seed Key	The 12 alphanumeric characters to be entered by a user. When data in the internal HDD can be encrypted, a cryptographic key is generated based on the cryptographic seed key.
Cryptographic Key	The 128-bit data which is automatically generated based on the cryptographic seed key. Before the data is stored into the internal HDD, it is encrypted with the cryptographic key.
Network	A general term to indicate both external and internal networks.
External Network	The network which cannot be managed by the organization that manages TOE. This does not include the internal network.
Internal Network	Channels between MFP and highly reliable remote server / client PC. The channels are located in the network of the organization, the owner of TOE, and are protected from the security risks coming from the external network.

2. TOE DESCRIPTION

This chapter describes a TOE overview, assumption of TOE users, logical and physical scopes of TOE, and the assets protected by this TOE.

2. 1. TOE Overview

2.1.1. Product Type

This TOE, categorized as an IT product, is the controller software for MFP and has the following functions: copy, print, scan, FAX Control which enables FAX communication through linkage with the external FAX board, and FAX-Flow Security to prevent unauthorized access from the outside. The TOE is provided as the firmware product which controls the whole MFP and protects the TOE configuration data against threats. The TOE is stored on the controller ROM which is on the controller board.

2. 1. 2. Service Overview

2. 1. 2. 1. Environment Assumptions

This TOE is assumed to be used as an IT product at general office and to be linked to the internal network, public telephone line, and user clients.

Figure 1 shows the intended environment for TOE operation.

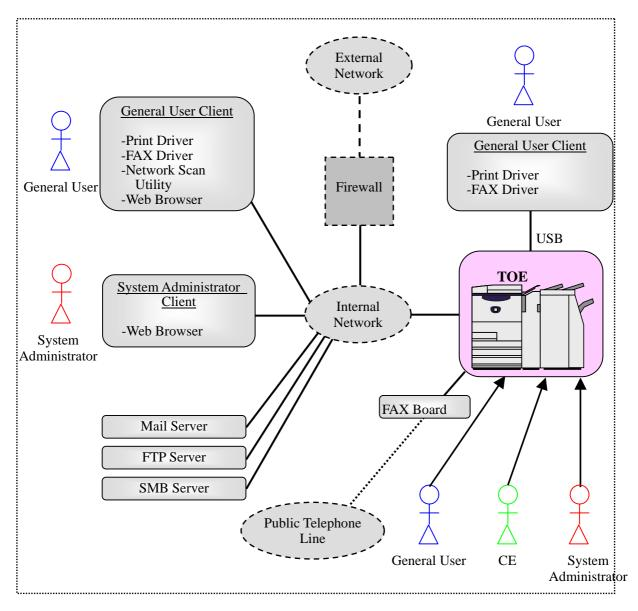


Figure 1: Intended Operational Environment

The following conditions are intended for the internal network environment linked to MFP:

(1) General user client:

When a client is linked to the MFP via the internal network and the print driver, Network Scan Utility, and FAX driver are installed to the client, the general user can request the MFP to print, FAX, and retrieve the document data.

The user can also request the MFP to retrieve the scanned document data via Web browser. Additionally, the user can change the configurations which he/she registered to the MFP: Mailbox name, password, access control and automatic deletion of document.

When the client is linked to the MFP directly via USB and print/FAX driver is installed to the client, the user can request the MFP to print/FAX the document data.

(2) System administrator client:

A system administrator can refer to and change TOE configuration data via Web browser.

(3) Mail server:

The MFP sends/receives document data to/from Mail server via mail protocol.

(4) FTP server:

The MFP sends document data to FTP server via FTP.

(5) SMB server:

The MFP sends document data to SMB server via SMB.

(6) FAX board:

The FAX board is connected to external public telephone line and supports G3/G4 protocols. The FAX board is connected to the MFP via USB interface to enable FAX communication.

The OSs of general user client (1) and system administrator client (2) are assumed to be Windows 2000, Windows XP, and Windows Vista.

To protect the devices within the internal network from unauthorized access, each device needs to be linked to the external network via Firewall.

2. 1. 2. 2. Security Function Overview

The overview of the functions provided by this TOE is the following:

- Hard Disk Data Overwrite prevents unauthorized disclosure of used document data. The document
 data created during each job processing is temporarily stored in the internal HDD. After each job is
 completed, the used data is overwritten with new data by this function.
 - The function of Hard Disk Data Encryption is also provided to prevent unauthorized disclosure of the document data which was created during each job processing. The document data is encrypted before stored into the internal HDD.
- System Administrator's Security Management restricts the right to configure TOE security functions to the authenticated system administrator. To refer to or renew TOE operational configurations, a system administrator needs to enter his/her ID and password from the control panel or Web browser.
- Customer Engineer Operation Restriction enables a system administrator to inhibit CE from configuring TOE security functions. This function prevents configuration change by an attacker who is impersonating CE.
- FAX Flow Security prevents unauthorized access to the internal network via telephone line / a modem used for FAX function. For this, the FAX function and network function are separated in the MFP.

2. 2. User Assumptions

Table 1 specifies the roles of TOE users assumed in this ST.

Table 1: User Role Assumptions

User	Role Description	
An organization	An administrator or responsible official of the organization which owns and uses	
administrator	TOE.	

User	Role Description	
General user	A user of TOE functions such as copy, print, and FAX.	
	A user who is authorized to manage the device using the system administrator	
System	mode. The system administrator can refer to and rewrite, via Web browser or the	
administrator	control panel, the TOE configuration for device operation and that for security	
	functions.	
Customer service	A user who configures the TOE operational configurations using the interface	
engineer (CE)	for CE.	

2. 3. Logical Scope and Boundary

The logical scope of this TOE consists of each function of the controller software recorded on the controller ROM.

Figure 2 shows the logical architecture of the MFP.

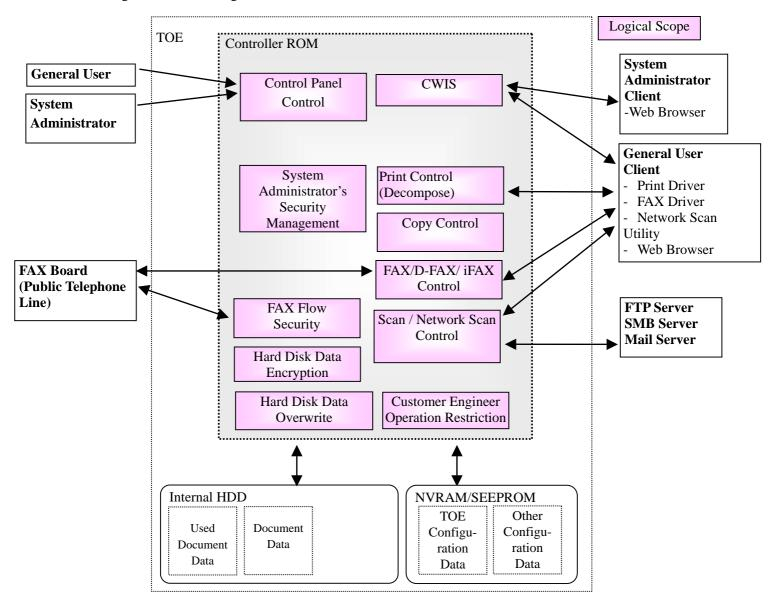


Figure 2: MFP Units and TOE Logical Scope

2. 3. 1. Basic Functions

The TOE provides the functions of control panel, copy, print, scan, FAX, iFAX / D-FAX, and CWIS to general user.

2. 3. 1. 1. Control Panel Function

Control panel function is a user interface function for general user and system administrator to operate MFP functions.

2. 3. 1. 2. Copy Function

Copy function is to read the original data from IIT and print it out from IOT according to the general user's instruction from the control panel.

2. 3. 1. 3. **Print Function**

Print function is to print out the data according to the instruction from the general user client. The print data created via print driver is sent to the MFP to be analyzed, decomposed, and printed out from IOT. The print function is of two types: the normal print in which the data is printed out from IOT directly after decomposed and the Store Print in which the bitmap data is temporarily stored in the internal HDD and then printed out from IOT according to the general user's instruction from the control panel.

2. 3. 1. 4. Scan Function, Network Scan Function

Scan function is to read the original data from IIT and then store it into the internal HDD according to the general user's instruction from the control panel.

A general user can retrieve the stored document data from the general user client via CWIS or Network Scan Utility.

Network scan function is to read the original data from IIT and then transmit it to the general user client, FTP server, Mail server, or SMB server according to the information set in the MFP. A general user can request this function from the control panel.

2. 3. 1. 5. FAX Function

FAX function is to send and receive FAX data. According to the general user's instruction from the control panel to send a FAX, the original data is read from IIT and then sent to the destination via public telephone line. The document data is received from the sender's machine and then printed out from the recipient's IOT.

2. 3. 1. 6. iFAX / D-FAX Functions

iFAX function is to send and receive FAX data as in the normal FAX function. According to the general user's instruction from the control panel to send a FAX, the original data is read from IIT and then sent to the destination via the Internet. The document data is received from the sender's machine via the Internet and then printed out from the recipient's IOT.

D-FAX function is to directly FAX document data to the destination. According to the instruction from the general user client to send a FAX, the print data created via FAX driver is sent to the MFP, analyzed, and decomposed. Then, the data is converted to the format for FAX sending and sent to the destination via public telephone line.

2. 3. 1. 7. **CWIS Function**

CWIS is to retrieve, from the internal HDD, the scanned document data and the received FAX data according to the instruction from Web browser of the general user client.

CWIS also enables System Administrator's Security Management by which a system administrator can access and rewrite TOE configuration data. For this, a system administrator must be authenticated by his/her ID and password entered from Web browser of the system administrator client.

2. 3. 2. Security Functions

The TOE is not a general-purpose computer nor software. Therefore, its security functions are not architecturally jeopardized by such factors as bypass, destruction, interception, and alteration. The security functions provided by the TOE are the following.

2. 3. 2. 1. Hard Disk Data Overwrite (TSF_IOW)

To completely delete the used document data in the internal HDD, the data is overwritten with new data after each job is completed. Without this function, the used document data remains and only its management data is deleted.

2. 3. 2. 2. Hard Disk Data Encryption (TSF_CIPHER)

The document data is encrypted before stored into the internal HDD.

2. 3. 2. 3. System Administrator's Security Management (TSF_FMT)

To accord a privilege to a specific user, this TOE allows only the authenticated system administrator to access the system administrator mode which enables him/her to configure the following security functions from the control panel:

- Enable or disable Hard Disk Data Overwrite;
- Enable or disable Hard Disk Data Encryption;
- Configure the cryptographic seed key for Hard Disk Data Encryption;
- Enable or disable use of password entered from MFP control panel in user authentication;
- Change the ID and password of key operator;
- Change the password of system administrator;
- Set the allowable number of system administrator's authentication failures before access denial;
- Enable or disable Customer Engineer Operation Restriction.

Additionally, this TOE allows only the system administrator authenticated from Web browser to configure the following security functions via CWIS:

- Change the ID and password of key operator;
- Change the password of system administrator;
- Set the allowable number of system administrator's authentication failures before access denial.

2. 3. 2. 4. Customer Engineer Operation Restriction (TSF_CE_LIMIT)

A system administrator can restrict CE's operation in the system administrator mode to inhibit CE from referring to or changing the configurations of the following TOE security functions. Customer Engineer Operation Restriction can prevent configuration change by an attacker who is impersonating CE.

- Hard Disk Data Overwrite;
- Hard Disk Data Encryption;
- Setting of the ID and password of key operator;
- Setting of the password of system administrator;
- Setting of access denial due to authentication failure of system administrator identification;

• Customer Engineer Operation Restriction.

2. 3. 2. 5. FAX Flow Security (TSF_FAX_FLOW)

A FAX board is an option and is connected to TOE controller board via USB interface. An attacker cannot access the TOE inside or TOE internal network via the FAX board.

2. 4. Physical Scope and Boundary

The physical scope of this TOE is the controller software recorded on the controller ROM which is mounted on the controller board. Figure 3 shows configuration of each unit and TOE physical scope.

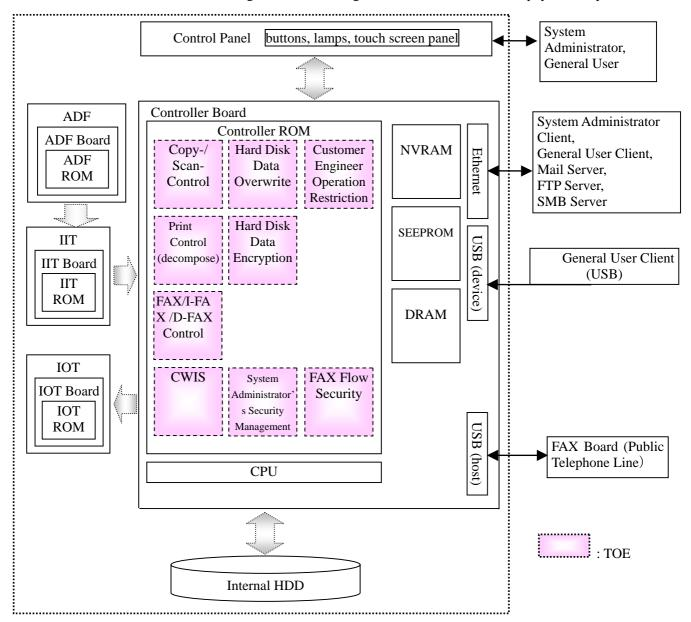


Figure 3: MFP Units and TOE Physical Scope

The MFP consists of the PWB units of controller board and control panel, IIT, and IOT.

The controller board is connected to the control panel via the internal interfaces which transmit control

data, to the IIT board and IOT board via the internal interfaces which transmit document data and control data, and to the FAX board via USB interface.

The controller board is a PWB which controls MFP functions of copy, print, scan, and FAX. The board has a network interface (Ethernet) and local interfaces (USB) and is connected to the IIT board and IOT board. The control panel is a panel on which buttons, lamps, and a touch screen panel are mounted to enable MFP functions of copy, print, scan, and FAX.

The IIT (Image Input Terminal) is a device to scan an original and send its data to the controller board for copy, print, scan, and FAX functions.

The IOT (Image Output Terminal) is a device to output image information which was sent from the controller board.

2. 5. Assets Protected by TOE

This TOE protects the following assets (Figure 4):

• Used document data

When a general user uses MFP functions of copy, FAX, and scan, the document data is temporarily stored in the internal HDD for image processing, transmission, and Store Print. When the jobs are completed or canceled, only the management information is deleted but the data itself remains. The residual data includes general user's confidential information. Therefore, it is assumed as an asset to be protected.

• TOE configuration data

A system administrator can configure TOE security functions from the MFP control panel or system administrator client by System Administrator's Security Management. The configuration data stored in the TOE (see Table 2) can be a threat to other assets if used without authorization. Therefore, it is assumed as an asset to be protected.

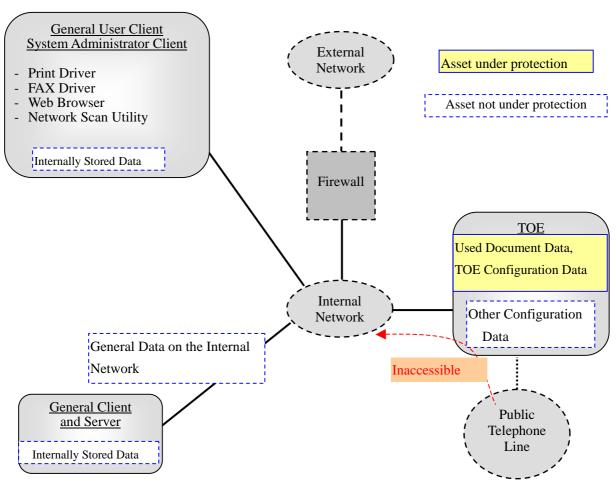


Figure 4: Assets under and not under Protection

The data stored in the general client and server within the internal network and the general data on the internal network are not assumed as assets to be protected. This is because TOE functions prevent the access to the internal network from public telephone line and it cannot be a threat.

Table 2 categorizes the TOE configuration data recorded on NVRAM and SEEPROM of the controller board.

Table 2: Categories of TOE Configuration Data

Categories of TOE Configuration Data (Note)		
Data on Hard Disk Data Overwrite		
Data on Hard Disk Data Encryption		
Data on System Administrator's Security Management		
Data on Customer Engineer Operation Restriction		
Data on Mailbox		

Note) Configuration data other than TOE configuration data are also stored on NVRAM and SEEPROM. Those configuration data, however, are not assumed as assets to be protected because they do not engage in TOE security functions.

3. TOE SECURITY ENVIRONMENT

This chapter describes the security aspects of the intended environment for the TOE. This includes assumptions regarding the TOE, threats to the TOE, and organizational security policy.

3. 1. Assumptions

Table 3 shows the assumptions for the operation and use of this TOE.

Table 3: Assumptions

Assumption (Identifier)	Description	
Personnel Confidence		
	A system administrator shall have the necessary knowledge of TOE security	
A.ADMIN	functions to perform the given role of managing the TOE and shall not	
	operate it viciously.	
Protection Mode		
	A system administrator shall configure the TOE as follows.	
	Use of password entered from MFP control panel in user authentication: enabled	
	Length of system administrator password: 7 characters or more	
	Access denial due to authentication failure of system administrator ID:	
	enabled	
A.SECMODE	Allowable number of system administrator's authentication failures	
	before access denial: 5	
	Customer Engineer Operation Restriction: enabled	
	Hard Disk Data Overwrite: enabled	
	Hard Disk Data Encryption: enabled	
	Size of cryptographic seed key for Hard Disk Data Encryption: 12	
	characters	
Network Connection Assu	umption	
	Interception on the internal network of the MFP with the TOE installed	
	shall be disabled.	
A.NET	When the internal network of the MFP with the TOE installed is linked to	
	the external network, access to the MFP from the external network shall	
	be disabled.	

3. 2. Threats

Table 4 identifies the threats addressed by the TOE. These threats are considered to be users with public knowledge of how the TOE operates. An attacker is considered to have low-level attack capability.

Table 4: Threats Addressed by the TOE

Threat (Identifier)	Description	
Unauthorized reproduction of document data stored in the internal HDD		
T.RECOVER	An attacker may remove the internal HDD and connect it to commercial	
1.RECOVER	tools so that he/she can read out and leak the used document data inside.	
Unauthorized access to TOE configuration data		
	An attacker may access, read, or alter, from control panel or Web browser,	
T.CONFDATA	the TOE configuration data which only a system administrator is allowed to	
	access.	

3. 3. Organizational Security Policy

Table 5 below describes the organizational security policy the TOE must comply with.

Table 5: Organizational Security Policy

Organizational Policy (Identifier)	Description	
P.FAX_OPT	At the behest of the U.S. Department of Defense, it must be ensured that the internal network cannot be accessed via public telephone line.	

4. SECURITY OBJECTIVES

This section describes the security objectives for the TOE and for the environment.

4. 1. Security Objectives for the TOE

Table 6 defines the security objectives to be accomplished by the TOE.

Table 6: Security Objectives for the TOE

Objectives (Identifier)	Description	
O CIDILED	The TOE encrypts the used document data to be stored into the HDD so that it	
O.CIPHER	cannot be analyzed even if retrieved.	
O EAV SEC	The TOE must prevent the unauthorized access to internal network via FAX	
O.FAX_SEC	modem from public telephone line.	
	The TOE must inhibit a general user from accessing TOE configuration data.	
O.MANAGE	The TOE allows only the authenticated system administrator to access the	
O.MANAGE	system administrator mode which enables him/her to configure the security	
	functions.	
O DEGIDITAL	The TOE must prevent the used document data in the internal HDD from	
O.RESIDUAL	being reproduced or recovered.	

4. 2. Security Objectives for the Environment

Table 7 defines the security objectives for the TOE environment.

Table 7: Security Objectives for the Environment

Security Objectives (Identifier)	Description	
OE.ADMIN	An organization administrator shall assign an appropriate and reliable person	
	for TOE management as a system administrator and train him/her.	
	A system administrator shall configure the TOE security functions as follows.	
	Use of password entered from MFP control panel in user	
OE.AUTH	authentication: enabled	
	Length of system administrator password: 7 characters or more	
	Access denial due to authentication failure of system administrator ID:	
	enabled	
	Allowable number of system administrator's authentication failures before	
	access denial: 5	
	Customer Engineer Operation Restriction: enabled	
OE.FUNCTION	A system administrator shall configure the TOE security functions as follows.	
OE.FUNCTION	Hard Disk Data Overwrite: enabled	

Security Objectives (Identifier)	Description	
	 Hard Disk Data Encryption: enabled Size of cryptographic seed key for Hard Disk Data Encryption: 12 	
	characters	
	An organization person in charge shall have a user install a device (client) and	
OE.NET	configure it properly to prevent interception on the internal network of the	
	MFP with the TOE installed.	
	An organization person in charge shall have a system administrator install a	
	device (Firewall) and configure it properly to block the access from the	
	external network to the MFP with the TOE installed.	

5. IT SECURITY REQUIREMENTS

This chapter describes TOE security requirements and the security functional requirements to the IT environment.

5. 1. TOE Security Functional Requirements

Security functional requirements which the TOE offers are described below. Security functional requirements are based on the class and component which are specified by the [CC part 2].

5. 1. 1. Class FCS: Cryptographic support

(1) FCS_CKM.1 Cryptographic key generation

Hierarchical to: No other components

FCS_CKM.1.1 The TSF shall generate cryptographic keys in accordance with a

specified cryptographic key generation algorithm [assignment: the

Fuji Xerox's standard method, FXOSENC] and specified cryptographic key sizes [assignment: 128 bits] that meet the

following: [assignment: none].

Dependencies: [FCS_CKM.2 Cryptographic key distribution,

or

FCS_COP. 1 Cryptographic operation]

FCS_CKM.4 Cryptographic key destruction

FMT_MSA.2 Secure security attributes

(2) FCS_COP.1 Cryptographic operation

Hierarchical to: No other components

FCS_COP.1.1 The TSF shall perform [assignment: encryption of the document data to be

stored into the internal HDD and decryption of the document data retrieved from the internal HDD] in accordance with a specified cryptographic

algorithm [assignment: AES] and cryptographic key sizes

[assignment: 128 bits] that meet the following: [assignment: FIPS

PUB 197].

Dependencies: [FDP_ITC.1 Import of user data without security attributes

or

FDP_ITC.2 Import of user data with security attributes

or

FCS_CKM.1 Cryptographic key generation]
FCS_CKM.4 Cryptographic key destruction
FMT_MSA.2 Secure security attributes

5. 1. 2. Class FDP: User data protection

(1) FDP IFC.1 Subset information flow control

Hierarchical to: No other components

FDP_IFC.1.1 The TSF shall enforce the [assignment: FAX information flow control SFP] on [assignment: subjects, information, and operations to cause the information flow, listed in Table 8.]

Table 8: Subjects, Information, and Operations Covered by FAX Information Flow Control SFP

Subject	Information	Operation
Receiving information from	Data on public	Delivery
public telephone line	telephone line	
Sending information to the		
internal network		

Dependencies: FDP_IFF.1 Simple security attribute

(2) FDP_IFF.1 Simple security attribute Hierarchical to: No other components

FDP_IFF.1.1 The TSF shall enforce the [assignment: FAX information flow control

SFP] based on the following types of subject and information security attributes: [assignment: none. (Sending information to public telephone line, receiving information from the internal network, and the corresponding data on the public telephone line are not controlled under the FAX information

flow control SFP)].

FDP_IFF.1.2 The TSF shall permit an information flow between a controlled subject and

controlled information via a controlled operation if the following rules hold: [assignment: the data received from public telephone line must not be sent to

the internal network at any case].

FDP_IFF.1.3 The TSF shall enforce the [assignment: *none*].

FDP_IFF.1.4 The TSF shall provide the following [assignment: *none*].

FDP_IFF.1.5 The TSF shall explicitly authorize an information flow based on the

following rules: [assignment: none].

FDP_IFF.1.6 The TSF shall explicitly deny an information flow based on the following

rules: [assignment: none].

Dependencies: FDP_IFC.1 Subset information flow control

FMT_MSA.3 Static attribute initialization

(3) FDP RIP.1 Subset Residual Information Protection

Hierarchical to: No other components

FDP_RIP.1.1 The TSF shall ensure that any previous information content of a resource is

made unavailable upon the [selection: deallocation of the resource from] the following objects: [assignment: used document data stored in the internal

HDD].

Dependencies: No dependencies.

5. 1. 3. Class FIA: Identification and authentication

(1) FIA_AFL.1 Authentication failure handling

Hierarchical to: No other components

FIA_AFL.1.1 The TSF shall detect when [selection: [assignment: *five*]] unsuccessful

authentication attempts occur related to [assignment: system administrator

authentication].

FIA_AFL.1.2 When the defined number of unsuccessful authentication attempts has been

met or surpassed, the TSF shall [assignment: never allow the control panel to accept any operation except power cycle. Web browser is also inhibited from accepting authentication operation until the main unit is cycled].

Dependencies: FIA UAU.1 Timing of Authentication

(2) FIA_UAU.2 User authentication before any action

Hierarchical to: FIA_UAU.1 Timing of authentication

FIA_UAU.2.1 The TSF shall require each user to be successfully authenticated before

allowing any other TSF-mediated actions on behalf of that user.

Dependencies: FIA_UID.1 Timing of identification

(3) FIA_UAU.7 Protected authentication feedback

Hierarchical to: No other components.

FIA_UAU.7.1 The TSF shall provide only [assignment: display of asterisks ("*") to hide

the entered password characters] to the user while the authentication is in

progress.

Dependencies: FIA_UAU.1 Timing of authentication

(4) FIA_UID.2 User identification before any action

Hierarchical to: FIA_UID.1 Timing of identification

FIA_UID.2.1 The TSF shall require each user to identify itself before allowing any other

TSF-mediated actions on behalf of that user.

Dependencies: No dependencies.

5. 1. 4. Class FMT: Security management

(1) FMT_MOF.1 Management of security functions behavior

Hierarchical to: No other components

FMT_MOF.1.1 The TSF shall restrict the ability to [selection: enable, disable, or modify the

behavior of] the functions [assignment: for security listed in Table 9] to

[assignment: system administrator].

Table 9: List of Security Functions

TSF Data	Behavior
Customer Engineer Operation Restriction	Enable, disable
Hard Disk Data Encryption	Enable, disable
System Administrator's Security Management	Enable, disable, modify

Hard Disk Data Overwrite	Enable, disable, modify
--------------------------	-------------------------

Dependencies: FMT_SMF.1 Specification of Management Functions

FMT_SMR.1 Security roles

(2) FMT_MTD.1 Management of TSF data

Hierarchical to: No other components

FMT_MTD.1.1 The TSF shall restrict the ability to [selection: *query and modify*

[assignment: none] the [assignment: TSF data listed in Table 9] to

[assignment: system administrator].

Table 10: Operation of TSF Data

TSF Data
Information on system administrator
Information on Customer Engineer Operation Restriction
Information on Hard Disk Data Encryption
Information on Hard Disk Data Overwrite

Dependencies: FMT_SMF.1 Specification of Management Functions

FMT_SMR.1 Security roles

(3) FMT_SMF.1 Specification of Management Functions

Hierarchical to: No other components

FMT_SMF.1.1 The TSF shall be capable of performing the following security management

functions: [assignment: Security Management Functions listed in Table 11].

Table 11: Security Management Functions Provided by TSF

Functional requirements	Management items defined by CC	Management functions of TOE
FCS_CKM.1	The management of changes to cryptographic key attributes. Examples of key attributes include user, key type (e.g. public, private, secret), validity period, and use (e.g. digital signature, key encryption, key agreement, data encryption).	None Reason: Management of changes in cryptographic- key attribute is not necessary because the size of cryptographic key is fixed and there are no other attributes.
FCS_COP.1	None	-
FDP_IFC.1	None	-
FDP_IFF.1	Managing the attributes used to make explicit access based decisions.	None Reason: Access is restricted and does not need to be managed.
FDP_RIP.1	The choice of when to perform residual information protection (i.e. upon allocation or deallocation) could be made configurable within the TOE.	None Reason: The timing is fixed to the time of document-data deletion.

FIA_AFL.1	a) Management of the threshold for unsuccessful authentication attempts;b) Management of actions to be taken in the event of an authentication failure.	System Administrator's Security Management: a) Management of allowable number of system administrator's authentication failures b) Denial of machine operation
FIA_UAU.2	a) Management of the authentication data by an administrator;b) Management of the authentication data by the user associated with this data.	System Administrator's Security Management: Management of information on system administrator (ID and password)
FIA_UAU.7	None	-
FIA_UID.2	The management of the user identities.	System Administrator's Security Management: Management of information on system administrator (ID and password)
FMT_MOF.1	Managing the group of roles that can interact with the functions in the TSF;	None Reason: The role group is only a system administrator and is not managed.
FMT_MTD.1.	Managing the group of roles that can interact with the TSF data.	None Reason: The role group is only a system administrator and is not managed.
FMT_SMF.1	None	-
FMT_SMR.1	Managing the group of users that are part of a role.	None Reason: The role group is fixed and is not managed.
FPT_RVM.1	None	-

Dependencies: FIA_UID.1 Timing of Identification

(4) FMT_SMR.1 Security role

Hierarchical to: No other components.

FMT_SMR.1.1 The TSF shall maintain the roles [assignment: *system administrator*].

FMT_SMR.1.2 The TSF shall be able to associate users with roles.

Dependencies: FIA_UID.1 Timing of identification

5. 1. 5. Class FPT: Protection of TSF

(1) FPT_RVM.1 Non-bypassability of the TSP

Hierarchical to: No other components

FPT_RVM.1.1 The TSF shall ensure that TSP enforcement functions are invoked and

succeed before each function within the TSC is allowed to proceed.

Dependencies: No dependencies.

5. 1. 6. TOE Security Function Strength

Minimum function strength level of TOE security functions is SOF-basic. TOE security functional requirements that use probabilistic or permutational mechanisms are FIA_AFL.1, FIA_UAU.2, and

FIA_UAU.7.

5. 2. TOE Security Assurance Requirements

The requirements for the TOE security assurance are described to Table 12.

The evaluation assurance level of TOE is EAL3. All the requirement components for assurance have quoted directly the component of EAL3 specified by [the CC part 3].

Table 12: EAL3 Assurance Requirements

Assurance Requirements	Assurance Component Name	Dependencies			
Class ACM: Configuration management					
ACM_CAP.3	Authorization controls	ALC_DVS.1			
ACM_SCP.1	TOE CM coverage	ACM_CAP.3			
Class ADO: Del					
ADO_DEL.1	Delivery procedures	None			
ADO_IGS.1	Installation, generation, and start-up procedures	AGD_ADM.1			
Class ADV: Dev	velopment				
ADV_FSP.1	Informal functional specification	ADV_RCR.1			
ADV_HLD.2	Descriptive high-level design	ADV_FSP.1, ADV_RCR.1			
ADV_RCR.1	Informal correspondence demonstration	None			
Class AGD: Gu	idance document				
AGD_ADM.1	Administrator guidance	ADV_FSP.1,			
AGD_USR.1	User guidance	ADV_FSP.1			
Class ALC: Life	e cycle support				
ALC_DVS.1	Identification of security measures	None			
Class ATE: Test	S				
ATE_COV.2	Evidence of coverage	ADV_FSP.1, ATE_FUN.1			
ATE_DPT.1	Testing: high-level design	ADV_HLD.1, ATE_FUN.1			
ATE_FUN.1	Functional testing	None			
ATE_IND.2	To demand and deather Comp. 1	ADV_FSP.1, AGD_ADM.1,			
ATE_IND.2	Independent testing-Sample	AGD_USR.1, ATE_FUN.1			
Class AVA: Vulnerability assessment					
AVA_MSU.1	Examination of guidance	ADO_IGS.1, ADV_FSP.1,			
71V/1_IVISO.1	Lamination of guidance	AGD_ADM.1, AGD_USR.1			
AVA_SOF.1	Strength of TOE security function evaluation	ADV_FSP.1, ADV_HLD.1			
AVA_VLA.1	Developer vulnerability analysis	ADV_FSP.1, ADV_HLD.1, AGD_ADM.1, AGD_USR.1			

5. 3. Security Requirements for the IT Environment

There is no security functional requirement provided by IT environment of TOE.

6. TOE SUMMARY SPECIFICATION

This chapter describes TOE summary specification.

6.1. TOE Security Functions

This TOE provides the following security functions to satisfy the TOE security functional requirements described in section 5.1 of this ST.

Table 13 shows the relations between the security functional requirements and TOE security functions.

- (1) Hard Disk Data Overwrite (TSF_IOW)
- (2) Hard Disk Data Encryption (TSF_CIPHER)
- (3) System Administrator's Security Management (TSF_FMT)
- (4) Customer Engineer Operation Restriction (TSF_CE_LIMIT)
- (5) FAX Flow Security (TSF_FAX_FLOW)

The TOE is not a general-purpose computer nor software. Therefore, its security functions are not architecturally jeopardized by such factors as bypass, destruction, interception, and alteration. The logical framework of TOE processing is that every "session" of the MFP is unique so that each TOE security function cannot have bypass measures. Moreover, the TOE security functional requirements control the object transfer between the TOE and its environment so that the interactions between a user and the TOE satisfy the following:

- A user cannot transfer data between domains.
- A user cannot upload the feasible codes, objects, or configuration files to the TOE.
- A user cannot refer to or rewrite the domain data.

The security functions provided by this TOE are configured to certainly operate because it is realized by unique software within the controller ROM, which does not have bypass measures.

Table 13: Relations between Security Functional Requirements and TOE Security Functions

Security functions					
TOE security functional requirements	TSF_IOW	TSF_CIPHER	TSF_FMT	TSF_CE_LIMIT	TSF_FAX_FLOW
FCS_CKM.1		0			
FCS_COP.1		0			
FDP_IFC.1					0
FDP_IFF.1					0
FDP_RIP.1	0				

TOE security functional requirements	TSF_IOW	TSF_CIPHER	TSF_FMT	TSF_CE_LIMIT	TSF_FAX_FLOW
FIA_AFL.1			0		
FIA_UAU.2			0		
FIA_UAU.7			0		
FIA_UID.2			0		
FMT_MOF.1			0	0	
FMT_MTD.1			0	0	
FMT_SMF.1			0		
FMT_SMR.1			0		
FPT_RVM.1	0	0	0	0	0

6. 1. 1. Hard Disk Data Overwrite (TSF_IOW)

According to Hard Disk Data Overwrite which is configured by a system administrator using the system administrator mode, the document data area in the internal HDD is deleted by either one- or three-pass overwrite procedure.

List of the used document data which is to be overwritten and deleted is on the internal HDD. When the existence of the used document data is found in this list at the time of booting the TOE, this function overwrites and deletes the used document data.

Hard Disk Data Overwrite is configured to certainly operate because it is realized by unique software that does not have bypass measures.

6. 1. 2. Hard Disk Data Encryption (TSF_CIPHER)

According to Hard Disk Data Encryption which is configured by a system administrator using the system administrator mode, the document data to be stored into the internal HDD is encrypted.

Using the "hard disk data encryption seed key" that was set by a system administrator using the system administrator mode, TOE generates 128-bit cryptographic key by the Fuji Xerox's unique FXOSENC method algorithm at the time of booting. (When the "hard disk data encryption seed key" is the same, the same cryptographic key is generated.)

Before the data is stored into the internal HDD, it is encrypted with the cryptographic key generated at the time of booting. The stored document data is read after being decrypted with the cryptographic key generated at the time of booting.

As a security mechanism, the cryptographic key is generated using the cryptographic mechanism (encryption with Rijndael Algorithm) at the time of booting and then stored on DRAM on the controller board. The cryptographic key is lost when the main unit is powered off.

Hard Disk Data Encryption is configured to certainly operate because it is realized by unique software that does not have bypass measures.

6. 1. 3. System Administrator's Security Management (TSF_FMT)

To accord a privilege to a specific user, this function allows only the authorized system administrator to access the system administrator mode which enables him/her to refer to and configure the following security functions from the control panel.

- Refer to the setting of TSF_IOW and enable/disable it;
- Refer to the setting of TSF_CIPHER and enable/disable it;
- Configure the cryptographic seed key for Hard Disk Data Encryption;
- Refer to the setting of use of password entered from MFP control panel in user authentication and enable/disable it;
- Refer to the setting of key operator ID and change the ID and password;
- Setting of SA password;
- Refer to the setting of access denial due to authentication failure of system administrator, enable/disable it, and set the allowable number of failures;
- Refer to the setting of TSF_CE_LIMIT and enable/disable it.

Additionally, the TSF_FMT allows only an authorized system administrator to configure the following TOE security functions via CWIS. For this, a system administrator needs to be authenticated via the Web browser.

- Refer to the setting of key operator ID and change the ID and password;
- Setting of SA password;
- Refer to the setting of access denial due to authentication failure of system administrator, enable/disable it, and set the allowable number of failures.

System Administrator's Security Management limits access to the above security functions to only the authenticated system administrator. To authenticate a system administrator, the MFP compares the system administrator ID and password preset in the MFP against those entered from the control panel or CWIS. When the authentication of a system administrator fails for wrong ID and password, reentry of the user information is required. However, when unsuccessful authentication attempts occurred five times, the control panel does not accept any operation except power cycle; Web browser does not accept authentication operation until the main unit is cycled.

The entered password characters are all displayed as asterisks ("*") to hide the password.

User Authentication is configured to certainly operate because it is realized by unique software that does not have bypass measures.

6. 1. 4. Customer Engineer Operation Restriction (TSF_CE_LIMIT)

According to Customer Engineer Operation Restriction which is configured by a system administrator using the system administrator mode, a system administrator can restrict CE's operation in the system administrator mode. This prevents TOE security configurations from being referred to or changed by CE. For this, CE cannot refer to or change the configurations of the following TOE security functions.

- Hard Disk Data Overwrite;
- Hard Disk Data Encryption;

- Setting of key operator ID and change the ID and password;
- Setting of SA password;
- Setting of access denial due to authentication failure of system administrator;
- Customer Engineer Operation Restriction.

Customer Engineer Operation Restriction is configured to certainly operate because it is realized by unique software that does not have bypass measures.

6. 1. 5. FAX Flow Security (TSF_FAX_FLOW)

The data received from public telephone line must not be sent to the internal network at any case.

6. 2. Security Function Strength Level

Among the TOE security functions, System Administrator's Security Management (TSF_FMT) is realized by the probabilistic or permutational mechanism. Its function strength level is SOF-basic.

6. 3. Assurance Measures

This TOE satisfies the evaluation assurance level of EAL3. Table 14 shows the TOE's security assurance measures which meet the TOE Security Assurance Requirements described in section 5.2 of this ST.

Table 14: Assurance Components and Assurance Measures

Assurance Requirements	Security Assurance Requirements	Assurance Measures (Identifier)			
Class ACM:	Configuration Management				
ACM_CAP.3	Authorization controls	TOE Configuration List Configuration Management			
ACM_SCP.1	TOE CM coverage	Description Source Code Description			
Class ADO:	Class ADO: Operation and Delivery				
ADO_DEL.1	Delivery Procedure	Delivery, Introduction, and Operation Procedure Description			
ADO_IGS.1	Installation, Generation, and Start-Up Procedures	User Guide			
Class ADV:	Development				
ADV_FSP.1	Informal Functional Specification	Functional Specification Disclosure Paper			
ADV_HLD.2	Descriptive High-Level Design	High-Level Design Specification			
ADV_RCR.1	Informal Correspondence Demonstration	Correspondence Analysis Description			
Class AGD:	Guidance Document				

Assurance Requirements	Security Assurance Requirements	Assurance Measures (Identifier)	
AGD_ADM.1	Administrator Guidance	User Guide	
AGD_USR.1	User Guidance	User Guide	
Class ALC:	Life cycle support		
ALC DVC 1	Identification of acquity massayues	Development Security	
ALC_DVS.1	Identification of security measures	Description	
Class ATE:	Test		
ATE_COV.2	Evidence of Coverage		
ATE_DPT.1	Identification of security measures	Test Dien and Demont	
ATE_FUN.1	Functional Test	Test Plan and Report	
ATE_IND.2	Independent Testing - Sample		
Class AVA:	Vulnerability Assessment		
AVA_MSU.1	Examination of guidance		
AVA_SOF.1	Evaluation of Security Function Strength	Vulnerability Analysis	
AVA_VLA.1	Developer Vulnerability Analysis		

6. 3. 1. Configuration Management Description (TAS_CONFIG)

The following are described in the "C4400 Series Configuration Management Description":

- Function and usage of configuration management system;
- Naming rule for the unique identification of TOE;
- Configuration items that are included in TOE;
- Unique identifier of each configuration item;
- How to track the changing history of TOE configuration items.
- Role and authority of TOE developer.
- CM plan which creates TOE from TOE Configuration items.
- Source code list

Corresponding security assurance requirement:

- ACM_CAP.3
- ACM_SCP.1

6. 3. 2. Source Code File Description (TAS_SOURCE)

The following are described in the "C4400 Series C3300 Series Source Code File Description

• Relation of ROM and the source code which identify TOE implementation representation.

Corresponding security assurance requirement:

• ACM_SCP.1

6. 3. 3. TOE Configuration List (TAS_CONFIG_LIST)

The following are described in the "C4400 Series TOE Configuration List":

- TOE configuration items that correspond to the evidential materials;
- Version for uniquely identifying TOE configuration items.

Corresponding security assurance requirement:

- ACM_CAP.3
- ACM_SCP.1

6. 3. 4. Delivery, Introduction, and Operation Procedure Description (TAS_DELIVERY)

The following are described in the "C4400 Series Delivery, Introduction, and Operation Procedure Description":

- Procedure to identify TOE and maintain the integrity of TOE in transit;
- All procedures that are applied from the creation environment to the delivery to user, for maintaining the security of TOE;
- Method to check that TOE is correct when user receives it;
- Notes on the security of introduction, installation, and booting, and method to check the correct introduction, installation, and booting;
- Exceptional events and measures to deal with such events;
- Minimum system requirement that is necessary for the safe introduction and installation.

Corresponding security assurance requirements:

- ADO_DEL.1
- ADO IGS.1

6. 3. 5. Functional Specification (TAS_FUNC_SPEC)

The following are described in the "C4400 Series C3300 Series Functional Specification":

- All security functions of TOE, and its external interfaces (only when such interfaces exist);
- Purpose, function, and usage (including parameter, exceptional item, and error message) of the above-described external interfaces;
- Complete description of TOE security functions.

Corresponding security assurance requirement:

• ADV_FSP.1

6. 3. 6. High-Level Design Specification (TAS_HIGHLDESIGN)

The following are described in the "C4400 Series C3300 Series High-Level Design Specifications":

- TOE security functions' configuration as seen from the subsystems;
- Purpose and usage (including exceptional item and error message) of the interfaces among all the subsystems;
- Identification of the subsystems that provide security functions and those that do not.

Corresponding security assurance requirement:

• ADV HLD.2

6. 3. 7. Correspondence Analysis Description (TAS_REPRESENT)

The following are described in the "C4400 Series C3300 Series Correspondence Analysis Description":

• Analysis of whether the security functions are reflected accurately and completely in all the design phases.

Corresponding security assurance requirement:

ADV RCR.1

6. 3. 8. User Guide (TAS_GUIDANCE)

In the development of TOE, Fuji Xerox creates manuals (ApeosPort-III C4400 DocuCentre-III C4400 Administrator Guide) and reviews the following in the development department, product evaluation department, and technical support department.

- (1) Review contents
 - Checks the manual's description of the influence on the security, the policy for maintaining the security, the operation mode, and the contents of the following:

What to do after the occurrence of the trouble of the hardware or software related to TOE,

What to do after the occurrence of operational error,

What to do at the time of initial setting,

What to do at the recovery from the trouble.

- Checks the unified terminology in all the manuals;
- Checks the clarity, rationality, and consistency of the description in the manual;
- Checks the consistency among the descriptions in TOE functional specification, test specification, and manual.

"ApeosPort-III C4400 DocuCentre-III C4400 Administrator Guide" is common to system administrator and general user. The following are described in these user guides.

- (2) Description for system administrator
 - Management functions that are used by a system administrator, and its interfaces;
 - How to manage TOE by ensuring the security;
- Notes on the functions and authority that should be managed in the environment where the security is ensured;
- Notes on all the security-related parameters under the management of a system administrator, and notes on the parameter values;
- Types of all the security events that are related to management functions;
- Assumptions about system-administrator's responsibility and behavior;
- Contents of warning messages to a system administrator, and clear indication of specific measures to be taken.
- (3) Description for general user
- How to use the security functions that can be used by a general user;
- Functions that are used by a general user, and their interfaces;
- Notes on the functions and authority that should be used in the environment where the security is ensured;
- Assumptions about general user's responsibility and behavior;
- Contents of warning messages to general user, and clear indication of the specific measures to be

taken.

Corresponding security assurance requirements:

- ADO_DEL.1
- ADO_IGS.1
- AGD_ADM.1
- AGD_USR.1

6. 3. 9. Security (TAS_DEV_SEC)

The following are described in the "C4400 Series C3300 Series Development Security Description":

- Physical access method to development environment.
- Operation management procedure of development environment.
- Developer's reliability

Corresponding security assurance requirements:

• ALC_DVS.1

6. 3. 10. Test Plan and Report (TAS_TEST)

The following are described in the "C4400 Series Test Plan and Report":

- Overall plan which describes the schedule, skills necessary for testers, and configuration of the system used for the test;
- Test items:
- Test coverage analysis that verifies that all the functions described in the "C4400 Series C3300 Series Functional Specification" are tested with the test items;
- Purpose of each test item;
- How to conduct each test item;
- Expected result of each test item;
- Date of conducting each test item, and name of the test conductor;
- Result of each test item.

Corresponding security assurance requirements:

- ATE_COV.
- ATE_DPT.1
- ATE FUN.1
- ATE_IND.2

6. 3. 11. Vulnerability Analysis (TAS_VULNERABILITY)

Fuji Xerox creates "C4400 Series C3300 Series Vulnerability Analysis" to check and evaluate the security strength and vulnerability of TOE. This document verifies that the TOE's security strength and identified vulnerability are not problematic in an assumed environment. The following are described in the document:

(1)Misuse

- The verification result to ensure that misleading, unreasonable and conflicting guidance is absent from the guidance documentation.
- The verification result of guidance described a secure procedure to all the functions of TOE.
- The verification result of TOE protection from the un-secure state by using guidance.

(2) Security strength

- Result of analyzing that the security strength of TOE security function is the same or more of the
 minimum strength specified in this ST and the same or more of the strength specified in each
 specification;
- Result of checking that strength analysis is conducted to all the functions that use the techniques of probability theory, permutation, combination, and others;
- Result of verifying the validity of the assumption of security strength analysis.

(3) Vulnerability

- Confirmation of vulnerability analysis being conducted using the information on general security issues and all the materials provided for the evaluation;
- Result of testing that all the identified vulnerability is not problematic in an assumed operational environment;
- Result of checking that notes on vulnerability related to TOE configuration and settings for functions' operation-conditions are described in the manual.

Corresponding security assurance requirement:

- AVA_MSU.1
- AVA_SOF.1
- AVA_VLA.1

7. PP CLAIMS

This chapter describes Protection Profile (PP) claims.

7. 1. PP Reference

There is no reference to PP.

7. 2. PP Tailoring

There is no refinement to PP.

7. 3. PP Addition

There is no addition to PP.

8. RATIONALE

This chapter describes security objectives rationale, security requirements rationale, and rationale for TOE summary specification.

8. 1. Security Objectives Rationale

Table 15 shows the correspondences between TOE/environment security objectives and TOE security environments such as assumptions, threats, and security policy of organization. Table 16 describes that each TOE security environment is assured by TOE/environment security objectives.

Table 15: Correspondences between TOE/Environment Security Objectives and TOE Security Environment

TOE security						
environment						
TOE/environment	A.ADMIN	A.SECMODE	A.NET	T.RECOVER	T.CONFDATA	P.FAX_OPT
security objectives	A./	A.9	A.I	T.F	T.C	P.F
O.CIPHER				0		
O.FAX_SEC						0
O.MANAGE					0	
O.RESIDUAL				0		
OE.ADMIN	0					
OE.AUTH		0			0	
OE.FUNCTION		0		0		
OE.NET			0			

Table 16: Security Objectives Rationale for Each TOE Security Environment

TOE Security	TOE Committy Objectives Deticated	
Environment	TOE Security Objectives Rationale	
	By satisfying the following objective, A.ADMIN can be realized:	
A ADMIN	- OE.ADMIN	
A.ADMIN	By OE.ADMIN, an organization person in charge selects a suitable member for	
	system administrator and provides management and education.	
	By satisfying the following objectives, A.SECMODE can be realized:	
A.SECMODE	- OE.AUTH	
	By OE.AUTH, a system administrator sets an appropriate ID and password and	
	enables Customer Engineer Operation Restriction.	
	- OE.FUNCTION	

TOE Security	TOE Sequeity Objectives Detionals
Environment	TOE Security Objectives Rationale
	By OE.FUNCTION, Hard Disk Data Overwrite and Hard Disk Data Encryption
	are enabled, which disables the recovery of the used document data in the internal
	HDD.
	A.NET is an intended environment in which interception on the internal network
	of MFP and attack by general public from the external network are inhibited. By
	satisfying the following objective, A.NET can be realized:
	- OE.NET
A.NET	By OE.NET, interception on the internal network and the access to the MFP from
71.1121	the external network are disabled. To prevent interception, a device (client) is
	installed and properly configured. For example, it is configured to encrypt the
	data transmitted between MFP and the client. To block the access to the MFP
	from the external network, a device (Firewall) is installed and properly
	configured.
	By satisfying the following objective, T.RECOVER can be countered:
	- OE.FUNCTION
	By OE.FUNCTION, it is necessary to enable the TOE security functions (i.e.
	Hard Disk Data Overwrite and Hard Disk Data Encryption) and disable the
	recovery of the used document data in the internal HDD. To be specific, this
	threat can be countered by the following security objectives: O.RESIDUAL
T.RECOVER	and O.CIPHER.
	- O.CIPHER
	By O.CIPHER, the document data to be stored into the internal HDD is
	encrypted.
	- O.RESIDUAL
	By O.RESIDUAL, the used document data is overwritten and deleted to disable
	the reproduction of the used document data stored in the internal HDD.
	By satisfying the following objective, T.CONFDATA can be countered:
	- OE.AUTH
	By OE.AUTH, it is necessary to enable the security functions (i.e. User
	Authentication with Password, System Administrator Password, Allowable
	Number of System Administrator's Authentication Failures before Access
T.CONFDATA	Denial, and Customer Engineer Operation Restriction) and permits only the
	authenticated system administrator to change the TOE configuration data. To be
	specific, this threat can be countered by the following security objective:
	- O.MANAGE
	By O.MANAGE, only the authenticated system administrator is allowed to
	enable/disable the TOE security functions and to refer to / update the TOE
	configuration data.
P.FAX_OPT	By satisfying the following objectives, P.FAX_OPT can be observed.

TOE Security Environment	TOE Security Objectives Rationale
	- O.FAX_SEC
	By O.FAX_SEC, the access to the internal network via public telephone line is
	disabled. This realizes P.FAX_OPT.
	Since the data received from public telephone line is not sent to the internal
	network, the internal network cannot be accessed.

8. 2. Security Requirements Rationale

8.2.1. Security Functional Requirements Rationale

Table 17 shows the correspondences between security functional requirements and security objectives. Table 18 describes the rationale demonstrating that each security objective is assured by TOE security functional requirements.

Table 17: Correspondences between Security Functional Requirements and Security Objectives

Security Objectives				
TOE Security Functional Requirements	O.CIPHER	O.FAX_SEC	O.MANAGE	O.RESIDUAL
FCS_CKM.1	0			
FCS_COP.1	0			
FDP_IFC.1		0		
FDP_IFF.1		0		
FDP_RIP.1				0
FIA_AFL.1			0	
FIA_UAU.2			0	
FIA_UAU.7			0	
FIA_UID.2			0	
FMT_MOF.1			0	
FMT_MTD.1			0	
FMT_SMF.1			0	
FMT_SMR.1			0	
FPT_RVM.1	0	0	0	0

Table 18: Security Objectives to SFR Rationale

Security Objectives	Security Functional Requirement Rationale
	O. CIPHER is an objective that encrypts the used document data in the internal
	HDD so that they cannot be analyzed even if retrieved.
	By satisfying the following security objectives, O.CIPHER can be realized.
	- FCS_CKM.1
	By FCS_CKM.1, the cryptographic key is generated in accordance with the
	specified cryptographic key size (128 bits).
O.CIPHER	- FCS_COP.1
	By FCS_COP.1, the document data to be stored into the internal HDD is
	encrypted and then decrypted when the data is read, in accordance with the
	determined cryptographic algorithm and cryptographic key size.
	- FPT_RVM.1
	By FPT_RVM.1, TOE security functions are certainly invoked and not
	bypassed. Thus, the functional requirements related to this objective are surely
	conducted.
	O.FAX_SEC is an objective that prevents the unauthorized access to the
	internal network via public telephone line. Py setisfying the following security objectives: O FAY, SEC can be realized:
	By satisfying the following security objectives, O.FAX_SEC can be realized:
	- FDP_IFC.1 and FDP_IFF.1 By EDP_IFC 1 and EDP_IFE 1, the internal network to which the TOE is
O.FAX_SEC	By FDP_IFC.1 and FDP_IFF.1, the internal network to which the TOE is connected is prevented from being accessed via public telephone line from the
O.PAA_SEC	communication path of TOE FAX modem.
	- FPT_RVM.1
	By FPT_RVM.1, TOE security functions are certainly invoked and not
	bypassed. Thus, the functional requirements related to this objective are surely
	conducted.
	O. MANAGE is an objective that allows only an authenticated system
	administrator to access the system administrator mode for security function
	setting and inhibits a general user from accessing the TOE configuration data.
O.MANAGE	By satisfying the following security objectives, O.MANAGE can be realized:
	- FIA_AFL.1
	By FIA_AFL.1, successive attacks are prevented because the power needs to be
	cycled when the number of system administrator authentication failures reaches
	the defined number of times.
	- FIA_UAU.2
	By FIA_UAU.2, user authentication is performed to identify a proper system
	administrator or individual.
	- FIA_UAU.7
	By FIA_UAU.7, illicit leakage of the authentication information is prevented
	because the authentication feedback is protected.

Security Objectives	Security Functional Requirement Rationale
	- FIA_UID.2
	By FIA_UID2, user authentication is performed to identify a proper system
	administrator or individual.
	- FMT_MOF.1
	By FMT_MOF.1, the person who enables/disables TOE security functions and
	makes functional settings is limited to system administrator.
	- FMT_MTD.1
	By FMT_MTD.1, the person who modifies settings of TOE security functions
	is limited to system administrator. Thus, only system administrators can query,
	modify, or delete TSF data.
	- FMT_SMF.1
	By FMT_SMF.1, TOE security management functions are provided for system
	administrator.
	- FMT_SMR.1
	By FMT_SMR.1, the role related to the security is limited to system
	administrator by maintaining the role of system administrator as a user who has
	special authority.
	- FPT_RVM.1
	By FPT_RVM.1, TOE security functions are certainly invoked and not
	bypassed. Thus, the functional requirements related to this objective are surely
	conducted.
	O.RESIDUAL is an objective that disables the reproduction and recovery of the
	used document data in the internal HDD.
	By satisfying the following security objectives, O.RESIDUAL can be realized:
	- FDP_RIP.1
O.RESIDUAL	By FDP_RIP.1, the previous information of the used document data file stored
	in the internal HDD is made unavailable.
	- FPT_RVM.1
	By FPT_RVM.1, TOE security functions are certainly invoked and not
	bypassed. Thus, the functional requirements related to this objective are surely
	conducted.

8. 2. 2. Rationale for Security Functional Requirement of IT Environment

There is no security functional requirement provided by TOE IT environment.

8. 2. 3. Rationale for Minimum Functional Strength Level

This ST is intended for MFP, which supports data overwrite, FAX, and network scan. The MFP is used within the facilities of the organization such as general office on internal network and public telephone line network. Thus, the TOE has low risk level towards assumed threats.

Therefore, the minimum functional strength level is SOF-basic. The dishonest act by low-level attacker using public information can be fully countered.

The functional strength level of FIA_AFL.1, FIA_UAU.2, and FIA_UAU.7 is SOF-basic, satisfying the functional security strength that TOE requires.

8. 2. 4. Dependencies of Security Functional Requirements

Table 19 describes the functional requirements that are depended on by security functional requirements and those that are not and the reason why it is not problematic even if dependencies are not satisfied.

Table 19: Dependencies of Functional Security Requirements

Functional Requirement	Dependencies of Functional Requirements		
Requirement and its name	Requirement that is	Requirement that is not dependent on and its	
Requirement and its name	dependent on	rationale	
FCS_CKM.1 Cryptographic key generation	FCS_COP.1	FMT_MSA.2: TOE automatically generates the cryptographic key of the fixed 128-bit size from the TOE setting data that was set by system administrator. For this, it is not necessary to assure that only the secure value is accepted. Therefore, the dependency on FMT_MSA.2 does not need to be satisfied. FCS_CKM.4: A cryptographic key is generated when MFP is booted, and stored on DRAM (volatile memory). A cryptographic key does not need to be destructed because this key is lost when the MFP main unit is powered off. Therefore, the dependency on FCS_CKM.4 does not need to be satisfied.	
FCS_COP.1 Cryptographic operation	FCS_CKM.1	FMT_MSA.2: TOE automatically generates the cryptographic key of the fixed 128-bit size from the TOE setting data that was set by system administrator. For this, it is not necessary to assure that only the secure value is accepted. Therefore, the dependency on FMT_MSA.2 does not need to be satisfied.	

Functional Requirement	Depe	endencies of Functional Requirements
D 114	Requirement that is	Requirement that is not dependent on and its
Requirement and its name	dependent on	rationale
		FCS_CKM.4:
		A cryptographic key is generated when MFP is
		booted, and stored on DRAM (volatile memory).
		The cryptographic key does not need to be
		destructed because this key is lost when the MFP
		main unit is powered off.
		Therefore, the dependency on FCS_CKM.4 does
		not need to be satisfied.
FDP_IFC.1		
Subset information flow	FDP_IFF.1	-
control		
EDD IEE 1		FMT_MSA.3:
FDP_IFF.1	FDP_IFC.1	The TOE does not support any function which
Simple security attributes		requires static attribute initialization.
FDP_RIP.1		
Subset residual information		None
protection		
		FIA_UAU.1:
FIA_AFL.1		The dependency on FIA_ UAU.1 is satisfied
Authentication failure	FIA_UAU.2	because FIA_UAU.2 is the functional security
handling		requirement that is an upper hierarchy of FIA_
		UAU.1.
FIA_UAU.2		FIA_UID.1:
User authentication before	_	The dependency on FIA_UID.1 is satisfied because
any action		FIA_UID.2 is the functional security requirement
any action		that is an upper hierarchy of FIA_UID.1.
		FIA_UAU.1:
FIA_UAU.7		The dependency on FIA_ UAU.1 is satisfied
Protected authentication	-	because FIA_UAU.2 is the functional security
feedback		requirement that is an upper hierarchy of FIA_
		UAU.1.
FIA_UID.2		
User identification before		None
any action		
FMT_MOF.1	FMT_SMF.1,	
Management of security	FMT_SMR.1	-
functions behavior		
FMT_MTD.1	FMT_SMF.1,	-

Functional Requirement	Dependencies of Functional Requirements		
Requirement and its name	Requirement that is	Requirement that is not dependent on and its	
Requirement and its name	dependent on	rationale	
Management of TSF data	FMT_SMR.1		
FMT_SMF.1	None		
Specification of			
management functions			
		FIA_UID.1:	
FMT_SMR.1	EIA LUD 2	The dependency on FIA_UID.1 is satisfied because	
Security roles	FIA_UID.2	FIA_UID.2 is the functional security requirement	
		that is an upper hierarchy of FIA_UID.1.	
FPT_RVM.1			
Non-bypassability of the	None		
TSP			

8. 2. 5. Interactions among Security Functional Requirements

Table 20 describes the interactions among TOE security functional requirements.

Table 20: Interactions among Security Functional Requirements

Functional Requirement			De-activation	
Functional Requirement ID	Requirement Name	Bypass Prevention	Prevention	
FCS_CKM.1	Cryptographic key generation	FPT_RVM.1	FMT_MOF.1	
FCS_COP.1	Cryptographic operation	FPT_RVM.1	FMT_MOF.1	
FDP_IFC.1	Subset information flow control	FPT_RVM.1	FMT_MOF.1	
FDP_IFF.1	Simple security attribute	FPT_RVM.1	FMT_MOF.1	
FDP_RIP.1	Subset residual information protection	FPT_RVM.1	FMT_MOF.1	
FIA_AFL.1	Authentication failure handling	FPT_RVM.1	-	
FIA_UAU.2	User authentication before any action	FPT_RVM.1	-	
FIA_UAU.7	Protected authentication feedback	FPT_RVM.1	-	
FIA_UID.2	User identification before any action	FPT_RVM.1	-	
FMT_MOF.1	Management of security functions behavior	-	-	
FMT_MTD.1	Management of TSF data	FPT_RVM.1	-	
FMT_SMF.1	Specification of management functions	-	-	
FMT_SMR.1	Security roles	-	-	
FPT_RVM.1	Non-bypassability of the TSP	-	-	

8. 2. 5. 1. Bypass Prevention

Table 21 describes the rationale for bypass prevention of each security functional requirement that is defined in the Table 20: "Interactions among Security Functional Requirements."

Table 21: Bypass Prevention Rationale for Security Functional Requirements

Functional Requirement	Bypass Prevention Rationale for Functional Requirements
FPT_RVM.1	
FCS_CKM.1, FCS_COP.1	These security functional requirements are configured by unique software that does not have bypass measures and cannot be replaced with another software or module. Based on system administrator setting, the functions are configured to certainly operate. Therefore, cryptographic-key generation and cryptographic operation cannot be circumvented, and non-bypassability is ensured.
FIA_AFL.1, FIA_UAU.2, FIA_UAU.7, FIA_UID.2	These security functional requirements are configured by unique software that does not have bypass measures and cannot be replaced with another software or module. Also, the function of identification and authentication of system administrator is always performed when functions that require user authentication are accessed. Therefore, "user identification before any action," "user authentication before any action," and "protected authentication-feedback" cannot be circumvented, and non-bypassability is ensured. For authentication of system administrator, there is no function to cancel the authentication-denial status that occurs when the number of access denials due to authentication failure reaches its maximum. Any operation other than power cycle is disabled.
FDP_IFC.1 FDP_IFF.1	These security functional requirements are configured by unique software that does not have bypass measures and cannot be replaced with another software or module. The data received from public telephone line can never be sent to the internal network at any case. Therefore, this function cannot be circumvented, and non-bypassability is ensured.
FDP_RIP.1	This security functional requirement is configured by unique software that does not have bypass measures and cannot be replaced with another software or module. Based on system administrator setting, the functions are also configured to certainly operate. In addition, the TOE is configured that, when overwrite processing is stopped due to power off, the overwrite deletion processing is re-started by power-on. Thus, this function cannot be circumvented, and non-bypassability is ensured.
FMT_MTD.	This security functional requirement is configured by unique software that does not have bypass measures and cannot be replaced with another software or module. When TOE configuration data is accessed, the authentication of system administrator always needs to be performed. Thus, this function cannot be circumvented, and non-bypassability is ensured.

8. 2. 5. 2. De-activation Prevention

Table 22 describes the rationale for de-activation prevention of each security functional requirement that is defined in the Table 20: "Interactions among Security Functional Requirements."

Table 22: De-activation Prevention Rationale for Security Functional Requirements

Functional Requirement	De-activation Prevention Rationale for Functional Requirements				
FMT_MOF.1					
FCS_CKM.1, FCS_COP.1, FDP_RIP.1	The person who manages the behavior of the following TOE security				
	functions is limited to the system administrator permitted by				
	FMT_MOF.1. Thus, the behavior is protected from being de-activated				
	by general users other than system administrator.				
	Hard Disk Data Overwrite (TSF_IOW)				
	Hard Disk Data Encryption (TSF_CIPHER)				
	System Administrator's Security Management (TSF_FMT)				
	Customer Engineer Operation Restriction (TSF_CE_LIMIT)				

8. 2. 5. 3. Interference

Although this TOE is connected to the public telephone line, no unauthorized objects can exist since FAX flow security function denies external access at any event. For other interfaces than FAX as well, since only a system administrator is allowed to manage the behaviors of security functions, no unauthorized programs and objects can exist. Therefore, access control is not necessary and TOE security functions are not destroyed.

8. 2. 5. 4. Detection of Defeat

Identification authentication allows only an identified administrator to operate the administrator interface, System Administrator's Security Management (TSF_FMT). Thus, a general user, untrusted subject, cannot disable (defeat) TOE security functions using the administrator interface.

Attack on password is realistically impossible for the following reasons:

- 1) The power needs to be cycled when the number of successive authentication failures reaches five (FIA_AFL.1).
- 2) The minimum password length is specified as seven characters (Assumptions).

8. 2. 6. Consistency Rationale between Security Functional Requirements

Some of TOE security functional requirements require security management functions. In [CC Part 2], the management activity that can be foreseen for each functional requirement is assigned as a management requirement of each component. Table 23 shows the management functions that each functional requirement component requires.

The security management functions that are defined in FMT_SMT.1 of "Specification of Management Functions" are in line with the management functions defined in Table 23. Thus, TOE security functional requirements are internally consistent in terms of security management functions.

Table 23: Management Requirements of TOE Security Functions

F	unctional Requirement	Management Functions Required
Component	Name	for Each Component
FCS_CKM.1	Cryptographic key generation	Management of cryptographic key data

I	Functional Requirement	Management Functions Required
Component	Name	for Each Component
FCS_COP.1	Cryptographic operation	-
FDP_IFC.1	Subset information flow control	-
FDP_IFF.1	Simple security attribute	-
FDP_RIP.1	Subset residual information protection	Management of the used document data stored in the internal HDD
FIA_AFL.1	Authentication failure handling	Management of the number of times for authentication failures
FIA_UAU.2	User authentication before any action	 Management of system administrator ID Management of system administrator password data
FIA_UAU.7	Protected authentication feedback	-
FIA_UID.2	User identification before any action	-
FMT_MOF.1	Management of security function behavior	Management of the following function settings: • Hard Disk Data Overwrite (TSF_IOW) • Hard Disk Data Encryption (TSF_CIPHER) • System Administrator's Security Management (TSF_FMT) • Customer Engineer Operation Restriction (TSF_CE_LIMIT)
FMT_MTD.1	Management of TSF data	Management of TSF data configuration
FMT_SMF.1	Specification of management functions	-
FMT_SMR.1	Security roles	-
FPT_RVM.1	Non-bypassability of the TSP	-

8. 2. 7. Requirement Rationale for Security Assurance

This TOE is for a MFP, a commercial product. The threats are assumed to be caused by a low-level attacker and to include: attack via a MFP external interface from control panel or Web browser of system administrator's client and reading-out of information by removing the internal HDD and connecting it to a commercial tool.

For these, this TOE has provided the following means;

Suitable configuration management, development under secure development environment, a secure delivery procedure and Guidance which prevents misuse, in addition to the vulnerability analysis and discernment of an external interface and its test, discernment of an internal structure and its test.

Therefore, the TOE is assigned EAL3 assurance level that is supposed to be enough for business use.

8. 3. TOE Summary Specification Rationale

8. 3. 1. Rationale for TOE Security Function Requirements

Table 24 describes the rationale upon which each TOE security functional requirement is satisfied by the corresponding security function as defined in Table 13: "Relations between Security Functional Requirements and TOE Security Functions" in the section "6.1 TOE Security Functions."

Table 24: Rationale for Relations between Security Functional Requirements and TOE Security Functions

Eventional Dagwinsmant	Rationale for Relations between Security Function Requirements and TOE			
Functional Requirement	Security Functions			
	By TSF_CIPHER, TOE uses the "hard disk data encryption seed key"			
ECC CVM 1	configured by a system administrator and generates a 128-bit encryption key			
FCS_CKM.1	through FXOSENC algorithm, a secure algorithm with sufficient complexity,			
	at the time of booting.			
FCS_COP.1	By TSF_CIPHER, TOE uses the automatically-generated encryption key and			
rcs_cor.i	can encrypt/decrypt the document data in the internal HDD.			
FDP_IFC.1	By TSF_FAX_FLOW, the data received from public telephone line is not			
FDP_IFF.1	sent to the internal network. Thus, the internal network is not accessed.			
	By TSF_IOW, TOE overwrites and deletes the used document data file			
	stored in the internal HDD.			
	To control overwrite/delete function, two options are available: one pass			
	(zero) overwrite procedure and three pass (random number / random number			
	/ zero) overwrite procedure. This is because whether to prioritize efficiency			
FDP_RIP.1	or security depends on the usage environment of the MFP.			
I DI _KII.I	When efficiency is prioritized, one pass overwrite procedure is applied.			
	When security is prioritized, three pass overwrite procedure is applied. Three			
	pass overwrite has lower processing speed than one pass but can provide			
	more solid overwrite function and thus can fully confront the low-level			
	attacks trying to reproduce the data. Therefore, three pass is an appropriate			
	number of times to overwrite.			
	By TSF_FMT, a system administrator needs to perform user authentication			
FIA_AFL.1	before accessing the system administrator mode. The function for			
	authentication failure handling is provided. When the defined number of			
	access denials due to unsuccessful authentication attempts of system			
	administrator ID has been met or surpassed, any operation except power			
	cycle is disabled.			
FIA_UAU.2	By TSF_FMT, TOE requests a user to enter the password before permitting a			
1111_0110.2	system administrator to operate at the control panel or Web browser. The			

F (: 1P : 4	Rationale for Relations between Security Function Requirements and TOE
Functional Requirement	Security Functions
	entered password is compared against the password registered on the TOE.
	This authentication and the identification (FIA_UID.2) are simultaneously
	performed, and the operation is allowed only when both of the identification
	and authentication succeed.
	By TSF_FMT, TOE offers the function to display the same number of
EIA HAH7	asterisks ("*") as the entered password characters on the control panel or the
FIA_UAU.7	Web browser in order to hide the password at the time of system
	administrator authentication.
	By TSF_FMT, TOE requests a user to enter the user ID before permitting a
	system administrator to operate at the control panel or Web browser.
FIA_UID.2	The entered ID is verified against the ID registered on the TOE.
FIA_OID.2	This identification and the authentication (FIA_UAU.2) are simultaneously
	performed, and the operation is allowed only when both of the identification
	and authentication succeed.
	By TSF_FMT and TSF_CE_LIMIT, TOE permits the authenticated system
FMT_MOF.1	administrator to set the TOE configuration data. The person who changes the
	TOE configuration data is limited to system administrator.
FMT_MTD.1	By TSF_FMT and TSF_CE_LIMIT, TOE limits the person who changes the
TWIT_WITD.I	TOE configuration data to the authenticated system administrator.
EMT SME 1	By TSF_FMT, TOE limits the person who changes the TOE configuration
FMT_SMF.1	data to the authenticated system administrator.
EMT SMD 1	By TSF_FMT, a system administrator's role is maintained and the role is
FMT_SMR.1	associated with the system administrator.
FPT_RVM.1	All TOE security functions are configured to certainly operate because they
1'F 1_K V IVI.1	are realized by unique software that does not have bypass measures.

8. 3. 2. Security Function Strength Rationale

Among TOE security functions, the function which is realized by probabilistic or permutational mechanism is the ID password method of System Administrator's Security Management (TSF_FMT). Its function strength is SOF-basic that is claimed in "6.2 Security Function Strength Level." This satisfies the minimum function strength level SOF-basic that is claimed in "5.1.6 TOE Security Function Strength." Therefore, both levels are consistent.

8. 3. 3. Security Assurance Measures Rationale

Table 25 describes the correspondences between assurance measures and security assurance requirements. Table 26 shows that each assurance measure is assured by security assurance requirements. All assurance measures are necessary to realize EAL3 security assurance requirements.

Table 25: Correspondences between Assurance Measures and Security Assurance Requirements

Assurance Measures (identifier) Security Assurance	TAS_CONFIG	TAS_SOURCE	TAS_CONFIG_LIST	TAS_DELIVERY	TAS_FUNC_SPEC	TAS_HIGHLDESIGN	TAS_REPRESENT	TAS_GUIDANCE	TAS_DEV_SEC	TAS_TEST	TAS_VULNERABILITY
Requirements ACM_SCM.1	0	0	0								
ADO_DEL.1				0				0			
ADO_IGS.1				0				0			
ADV_FSP.1					0						
ADV_HLD.2						0					
ADV_RCR.1							0				
AGD_ADM.1								0			
AGD_USR.1								0			
ALC_DVS.1									0		
ATE_COV.2										0	
ATE_DPT.1										0	
ATE_FUN.1										0	
ATE_IND.2										0	
AVA_MSU.1											0
AVA_SOF.1											0
AVA_VLA.1											0

Table 26: Sufficiency of Security Assurance Requirements by Assurance Measures

Assurance Measures	Assurance	Sufficiency of Security Assurance Requirements		
(identifier)	Requirement	Sufficiency of Security Assurance Requirements		
TAS_CONFIG	C4400 Series Configuration Management Description			
TAS_SOURCE	C4400 Series C3300 Series Source Code File Description			
TAS_CONFIG_LIST	C4400 Series TOE Configuration List			
		These documents satisfy the requirements such as naming		
	ACM CAD2	rule for the unique identification of TOE version, list of		
	ACM_CAP.3	configuration items, and unique identifier of each		
		configuration item.		
	ACM SCD1	These documents satisfy the requirements for identification		
	ACM_SCP.1	of the TOE configuration elements.		

Assurance Measures	Assurance				
(identifier)	Requirement	Sufficiency of Security Assurance Requirements			
TAS_DELIVERY	C4400 Series Delivery, Introduction, and Operation Procedure				
Description					
		This document satisfies the requirements such as procedure			
		to identify TOE and maintain the integrity of TOE in transit,			
	ADO_DEL.1	all procedures that are applied from the creation			
		environment to the delivery to user, and method for a			
		system administrator to check that TOE is correct.			
		This document satisfies the requirements such as notes on			
		security of installation, start-up procedures, method to			
	ADO_IGS.1	check that TOE is correct, and measures to deal with			
		exceptional events.			
TAS_FUNC_SPEC	C4400 Sea	ries C3300 Series Functional Specification			
		These documents satisfy the requirements such as the			
		consistent/complete description on TOE security functions			
	ADV_FSP.1	and its external interfaces and the detail description of			
		external interfaces.			
TAS_HIGHLDESIGN	C4400 Se	ries C3300 Series High-Level Design Specification			
		This document satisfies the requirements such as consistent			
		description on TOE security functions configuration,			
	ADV_HLD.2	identification/description of interfaces between subsystems,			
		and identification of the subsystems that provide security			
		functions and those that do not.			
TAS_REPRESENT	C4400 Sea	ries C3300 Series Correspondence Analysis Description			
		This document satisfies the requirements for TOE security			
	ADV_RCR.1	functions' complete correspondence at each level (TOE			
		summary specification, functional specification, and			
		configuration design specification that are described in this			
		ST).			
TAS_GUIDANCE	ApeosPor	t-III C4400 DocuCentre-III C4400 Series Administrator			
	Guide,				
		This document satisfies the requirements such as procedure			
		to identify TOE and maintain the integrity of TOE in transit,			
	ADO_DEL.1	all procedures that are applied from the creation			
		environment to the delivery to user, and method for a			
		system administrator to check that TOE is correct.			
		This document satisfies the requirements such as notes on			
		security of installation, start-up procedures, method to			
	ADO_IGS.1	check that TOE is correct, and measures to deal with			
		exceptional events.			
	1	*			

Assurance Measures	Assurance	Sufficiency of Security Assurance Requirements		
(identifier)	Requirement	Sufficiency of Security Assurance Requirements		
		This document satisfies the requirements for descriptions on		
	AGD_ADM.1	management functions and interfaces available for system		
		administrator, assumptions on system administrator's		
		responsibility and behavior, and measures against warning		
		messages.		
		This document satisfies the requirements for descriptions on		
	ACD HIRD 1	management functions and interfaces available for general		
	AGD_USR.1	user, assumptions on general user's responsibility and		
		behavior, and measures against warning messages.		
TAS_DEV_SEC	C4400 Serie	s C3300 Series Development Security Description		
		This document satisfies the requirements that the operation		
	ALC_DVS.1	management for the development environment of TOE is		
		carried out in the secure state		
TAS_TEST	C4400 Serie	s Test Plan and Report		
	ATE COV2	This document satisfies the requirement for checking the		
	ATE_COV.2	sufficiency/integrity of TOE security functions.		
		This document satisfies the requirement that the interface of		
	ATE_DPT.1	all the subsystems of TOE operate as high-level design		
		specifications.		
	ATE ELINI 1	This document satisfies the requirement for checking that		
	ATE_FUN.1	all the TOE security functions are executed as specified.		
		This document satisfies the requirement for recreating the		
	ATE_IND.2	test environment for TOE security functions and providing		
		the test materials.		
TAS_VULNERABILITY C4400 Series C3300 Series Vulnerability Analysis				
	AVA_MSU.1	This document satisfies the sufficiency of TOE guidance.		
	AVA_SOF.1	This document satisfies the sufficiency of TOE security		
	AVA_SUI.I	strength.		
		This document satisfies the requirement for checking that		
	AVA_VLA.1	the identified vulnerability of TOE is not illicitly used in an		
		assumed environment.		

As in Table 12 of "5.2 TOE Security Assurance Requirements," one or more assurance measures correspond to all the TOE security assurance requirements necessary for EAL3. The assurance measures cover the evidences that TOE security assurance requirements defined in this ST request. Therefore, the evidences that TOE security assurance requirements for EAL3 request are all satisfied.

8. 4. PP Claims Rationale

There is no applicable PP.