

<Project name>: ID ONE COSMO V8.1

FQR Num: 110 8240

FQR issue: 1



Legal Notice

© OT. All rights reserved.

Specifications and information are subject to change without notice.

The products described in this document are subject to continuous development and improvement.

All trademarks and service marks referred to herein, whether registered or not in specific countries, are the properties of their respective owners.

** Printed versions of this document are uncontrolled **

@ OT 2017 PUBLIC 2/228



Document Management

A. Identification

Business Unit - Department	CAI - R&D
Document type:	FQR
Document Title:	ID-One Cosmo V8.1 – Security Target Lite
FQR No:	110 8240
FQR Issue:	1

B. Document revision

Date	Revision-Issue	Modification	Modified by
08/2017	1	Creation	Sarra MESTIRI

@ OT 2017 PUBLIC 3/228



C. Table of contents

	1.1	Purpose	10
	1.2	OBJECTIVES OF THE DOCUMENT	10
	1.3	SCOPE OF THE DOCUMENT	10
	1.4	Abbreviations and Notations	10
	1.4.1	Abbreviations	10
	1.4.2	Notations	11
2	SECURI	ITY TARGET INTRODUCTION	13
	2.1	Product family	13
	2.2	Security Target reference	13
	2.3	TOE Reference	14
	2.4	TOE Identification	15
	2.4.1	Product Commercial Version (DO 'DF66')	16
	2.4.2	IC Card Manufacturing Data (tag 'DF50')	16
	2.4.3	Card Identification Data (tag 'DF52')	17
	2.4.4	Patch references	18
	2.4.5	Applications included in the TOE	20
3	TOE O\	/ERVIEW	21
	3.1	TOE Type	21
	3.1.1	Defensive Java Card Platform	22
	3.1.2	Global Platform	23
	3.1.3	Integrated Circuit (IC)	24
	3.1	.3.1 NXP P60D081/NXP Secure Smart Card Controller P6021y VB)	24
	3.1	.3.2 NXP P60D145/NXP Secure Smart Card Controller P6022y VB	24
	3.1.4	Operating System (OS)	25
	3.1	.4.1 BIOS	25
	3.1	.4.2 Cryptographic features	25
	3.1	.4.3 Biometric feature	26
	3.1	.4.4 Virtual Machine	26
	3.1	.4.5 The Java Card Runtime Environment	26
	3.1	.4.6 APIs	26
	3.1	.4.7 Open and isolating Platform	27
	3.1	.4.8 Resident Application	27



THE M COMPANY

3.1	4.9 Applets	27
3.2	Major Security feature of the TOE	27
3.3	NON-TOE HW/SW/FW AVAILABLE TO THE TOE	32
3.4	TOE usage	32
3.5	TOE Guidances	33
3.5.1	Platform isolation	34
3.5.2	Sensitive applications	34
3.6	TOE Life cycle	35
3.6.1	Phases	37
3.6.2	Phase 1: Security IC Embedded Software development	38
3.6	2.1 Description	38
3.6	2.2 Environment & Roles	39
3.6.3	Phase 2: Security IC Development	42
3.6	3.1 Description	42
3.6	3.2 Environment & Roles	42
3.6.4	Phase 3: Security IC Manufacturing	42
3.6	4.1 Description	42
3.6	4.2 Environment & Roles	43
3.6.5	Phase 4: JavaCard Platform Packaging	43
3.6	5.1 Description	43
3.6	5.2 Environment & Roles	43
3.6.6	Phase 5: Composite Product Integration	43
3.6	6.1 Description	43
3.6	6.2 Environment & Roles	45
3.6.7	Phase 6: Composite Product Personalisation	47
3.6	7.1 Description	47
3.6	7.2 Environment & Roles	48
3.6.8	Phase 7: Operational Usage	50
3.6	8.1 Description	50
3.6	8.2 Environment & Roles	51
3.7	Software Components Life Cycle	53
3.7.1	Card Life Cycle	53
3.7.2	Security Domain Life Cycle States	55
3.7.3	Load File Life Cycle	57
37/	Application Life Cycle	59



4	COMM	ION CRITERIA CONFORMANCE CLAIM	61
	4.1	Common Criteria	61
	4.2	Protection Profile	61
	4.3	Conformance claim rationale	61
	4.3.1	TOE Type conformance	62
	4.3.2	SPD Statement Consistency	62
	4.3	3.2.1 Assets	62
	4.3	3.2.2 Threats	62
	4.3	3.2.3 OSPs	62
	4.3	3.2.4 Assumptions	63
	4.3.3	Objectives	63
	4.3	3.3.1 Security Objectives for the TOE	63
	4.3	3.3.2 Security Objectives for the Operational Environment	63
	4.3.4	SFR and SARs Statements consistency	63
	4.3	3.4.1 SFRs Consistency	63
5	SECURI	ITY ASPECTS	67
	5.1	Confidentiality	67
	5.2	Integrity	68
	5.3	Unauthorized executions	68
	5.4	Bytecode verification	69
	5.4.1	CAP file verification	69
	5.4.2	Integrity and authentication	70
	5.4.3	Linking and authentication	70
	5.5	Card management	71
	5.6	Services	72
6	SECURI	ITY PROBLEM DEFINITION	75
	6.1	Assets	75
	6.1.1	User data	75
	6.1.2	TSF data	76
	6.1.3	Additional assets	76
	6.2	Users / Subjects	77
	6.2.1	Additional Users / Subjects	77
	6.2.2	Miscellaneous	78
	6.3	Threats	7 9



THE M COMPANY

	6.3.1	CONFIDENTIALITY	79
	6.3.2	INTEGRITY	79
	6.3.3	IDENTITY USURPATION	80
	6.3.4	UNAUTHORIZED EXECUTION	81
	6.3.5	DENIAL OF SERVICE	81
	6.3.6	CARD MANAGEMENT	81
	6.3.7	SERVICES	81
	6.3.8	MISCELLANEOUS	82
	6.3.9	Additional threats	82
	6.4	Organisational Security Policies	82
	6.5	Assumptions	82
7	SECURI	TY OBJECTIVES	84
	7.1	Security Objectives for the TOE	84
	7.1.1	IDENTIFICATION	84
	7.1.2	EXECUTION	84
	7.1.3	SERVICES	85
	7.1.4	OBJECT DELETION	85
	7.1.5	APPLET MANAGEMENT	86
	7.1.6	Additional security objectives for the TOE	86
	7.2	Security objectives for the Operational Environment	88
	7.3	Security Objectives Rationale	89
	7.3.1	Threats	89
	7.3	.1.1 CONFIDENTIALITY	89
		.1.2 INTEGRITY	
		.1.3 IDENTITY USURPATION	
		.1.4 UNAUTHORIZED EXECUTION	
		.1.5 DENIAL OF SERVICE	
		.1.6 CARD MANAGEMENT	
		.1.8 MISCELLANEOUS	
		.1.9 Additional threats	
	7.3.2	Organisational Security Policies	
	7.3.3	Assumptions	
	7.3.4	SPD and Security Objectives	



8	EXTEN	DED REQUIREMENTS	101
	8.1	Extended Families	101
	8.1.1	Extended Family FCS_RNG - FCS_RNG: Random Number Generation	101
	8.1	.1.1 Description	101
	Ext	ended Component FCS_RNG.1	101
9	SECUR	ITY REQUIREMENTS	103
	9.1	Security Functional Requirements	103
	9.1.1	CoreG_LC Security Functional Requirements	107
	9.1	.1.1 Firewall Policy	107
	9.1	.1.2 Application Programming Interface	114
	9.1	.1.3 Card Security Management	121
	9.1	.1.4 AID Management	123
	9.1.2	InstG Security Functional Requirements	125
	9.1.3	ADELG Security Functional Requirements	129
	9.1.4	ODELG Security Functional Requirements	133
	9.1.5	CarG Security Functional Requirements	133
	9.1	.5.1 Additional Security Functional Requirements for CM	137
	9.1	.5.2 Additional Security Functional Requirements for Resident application	141
	9.1	.5.3 Additional Security Functional Requirements for SmartCard Platform	147
	9.1	.5.4 Additional Security Functional Requirements for the applets	149
	9.1	.5.5 Additional Security Functional Requirements for BIO	150
	9.1	.5.6 Additional Security Functional Requirements for Runtime Verification	150
	9.2	Security Assurance Requirements	157
	9.3	Security Requirements Rationale	157
	9.3.1	Objectives	157
	9.3	3.1.1 Security Objectives for the TOE	157
	9.3.2	Rationale tables of Security Objectives and SFRs	164
	9.3.3	Dependencies	174
	9.3	3.3.1 SFRs Dependencies	174
	9.3	3.3.2 SARs Dependencies	183
	9.3.4	Rationale for the Security Assurance Requirements	184
	9.3.5	AVA_VAN.5 Advanced methodical vulnerability analysis	184
	9.3.6	ALC_DVS.2 Sufficiency of security measures	185
10	TOF SI	IMMARY SPECIFICATION	185



	10.1	TOE Summary Specification	185
	10.2	SFRs and TSS	193
	10.2.1	SFRs and TSS - Rationale	193
	Ado	litional Security Functional Requirements for Runtime Verification	205
	10.2.2	Association tables of SFRs and TSS	208
11	RATION	IALE FOR THE COMPOSITION WITH THE IC	218
	11.1	Common Criteria rationale	218
	11.2	Coverage of the IC Threats (IC.T vs TOE)	218
	11.3	Coverage of the IC assumptions (A.IC vs TOE)	219
	11.4	Coverage of the IC Security Objectives for the Environment (OE IC vs TOE)	220
	11.5	Coverage of the IC Organisational Security Policies (OSP IC vs TOE)	220
	11.6	Support of the IC SFR by TOE SFRs (SFR.IC vs SFR.TOE)	221
	11.7	Support of the IC Objectives by TOE Objectives (O.IC vs O.TOE)	225
12	RELATE	D DOCUMENTS	226



Introduction

1.1Purpose

1.2 OBJECTIVES OF THE DOCUMENT

The objective of this document is to present the security target of the ID-One Cosmo v8.1-N family.

1.3 SCOPE OF THE DOCUMENT

This document describes the Security Target for the ID-One Cosmo v8.1-N family.

This Security Target covers the development of the family which is able to receive and manage different types of applications:

- Basic: applications that do not require certificate, with no assets to protect. This is the case for fidelity applications, Information-on-demand (IOD) applications, etc.
- Secure: applications that require a Common criteria certificate.

The objectives of this Security Target are:

- To describe the Target of Evaluation (TOE), its life cycle and to position it in the smart card life cycle.
- To describe the security environment of the TOE including the assets to be protected and the threats to be countered by the TOE and by the operational environment during the platform active phases.
- To describe the security objectives of the TOE and its supporting environment in terms of integrity and confidentiality of sensitive information. It includes protection of the TOE (and its documentation) during the platform active phases.
- To specify the security requirements which include the TOE functional requirements, the TOE assurance requirements and the security requirements for the environment.

1.4 Abbreviations and Notations

1.4.1 Abbreviations

AES Advanced Encryption Standard

AID Applet Identifier

APDU Application Protocol Data Unit
API Application Programmer Interface
APSD Application Provider Security Domain

BIOS Basic Input/Output System

CASD Controlling Authority Security Domain

@ OT 2017 PUBLIC 10/228



CC Common Criteria
CM Card Manager

CPLC Card Production Life Cycle
DAP Data Authentication Pattern

DES Cryptographic module "Data Encryption Standard"

EAL Evaluation Assurance Level

EC Elliptic Curves

EEPROM Electrically Erasable and Programmable Read Only Memory

ES Embedded Software
FAT File Allocation Table
GP Global Platform
IC Integrated Circuit

ISD Issuer Security Domain
IT Information Technology
JCP Java Card Platform

JCRE Java Card Runtime Environment
OSP Organizational Security Policy

PP Protection Profile

RNG Random Number Generation

ROM Read Only Memory

RSA Cryptographic module "Rivest, Shamir, Adleman"

SF Security Function

SFP Security Function Policy

SHA-1 Cryptographic module "Secure hash standard"

ST Security Target
TOE Target of Evaluation.
TSC TSF Scope of Control
TSF TOE Security Functions
TSP TOE Security Policy

VASD Validation Authority Security Domain

VHBR Very High Bit Rates (contactless data transfer beyond the ISO14443)

VM Virtual Machine

1.4.2 Notations

Applet Application which can be loaded and executed with the environment of the

Java Card platform

Card Issuer Entity that owns the card and is ultimately responsible for the behavior of the

card



Card Manager Main entity which represents the issuer and supervises the whole services available on the card. The Card Manager entity encompasses the Open and the Issuer Security domain.

DAP

Part of the Load File used for ensuring authenticity of the Load File. The DAP is the signature of the Load File Data Block Hash and is provided during the loading.

Issuer Security Domain

The primary on-card entity providing support for the control, security, and communication requirements of the Card Issuer.

Load File Data Block Hash

The Load File Data Block Hash provides integrity of the Load File Data Block following receipt of the complete Load File Data Block.

OPEN

Part of the Card Manager entity which has the responsibilities to provide an API to applications, command dispatch, Application selection, logical channel management, and Card Content management. The OPEN also manages the installation of applications loaded to the card. The OPEN is responsible for enforcing the security policy defined for Card Content management.

Security DomainOn-card entity providing support for the control, security, and communication requirements of an off-card entity (e.g. the Card Issuer, an Application Provider or a Controlling Authority).



2 SECURITY TARGET INTRODUCTION

This Security Target aims to satisfy the requirements of Common Criteria level EAL5+, augmented with AVA_VAN.5, ALC_DVS.2 in defining the security enforcing functions of the Target Of Evaluation and describing the environment in which it operates.

The basis for this composite evaluation is the composite evaluation of Platform and the hardware plus the cryptographic library.

2.1 Product family

This Security target addresses a family COSMO v8.1-N constituted of 3 products based on 2 NXP components. The 2 NXP components are also issued from the same family P60.

Family Name	Product Name	OT reference code	Chip Reference OT reference	Chip Reference/Chip configuration In the public ST lite
	ID-One Cosmo v8.1-N -			P6021y VB/
ID One	Standard LDS Platform	08362x	P60D081	P6021M VB
ID-One	ID-One Cosmo v8.1-N Large			P6022y VB/
Cosmo V8.1-N	Platform	08402x	P60D145	P6022M VB
VO. 1-IN	ID-One Cosmo v8.1-N -			P6021y VB/
	Standard IAS Platform	08485x	P60D081	P6021M VB

The 3 products have the same base, same platform, but depending of the IC capacity and the customer needs, each product configuration is designed to host different applications:

The first platform 'ID-One Cosmo v8.1-N - Standard Platform' embeds LDS V10 and PIV 2.4 Applications in ROM.

The second platform 'ID-One Cosmo v8.1-N Large Platform' embeds all the applications: LDS V10, PIV 2.4 and IAS ECC V2 Applications in ROM and HiCOS PKI in E2PROM.

The third platform 'ID-One Cosmo v8.1-N - Standard IAS Platform' is dedicated to IAS applications (IAS ECC V2) in ROM.

The present security target addresses only the platform, regardless the ROMed applications.

2.2 Security Target reference

The following table defines the information related to the security target and associated evaluation.

Title:	Security Target ERATO COSMO v8.1-N
Product Family Name:	ID-One Cosmo v8.1-N

@ OT 2017 PUBLIC 13/228



Title:	Title: Security Target ERATO COSMO v8.1-N		
Editor:	Oberthur Technologies		
OT registration:	FQR 110 7986 Edition 4.0		
	EAL5+, augmented with:		
EAL:	ALC_DVS.2		
EAL.	AVA_VAN.5		
ITSEF:	CEA LETI		
Certification Body:	ANSSI		
Evaluation scheme: French			

More precisely, the security target describes:

- The Target Of Evaluation (TOE), including the TOE components, the components in the TOE environment, the product type and its life cycle
- The TOE security environment TOE, including assets to be protected and threats to be countered by the TOE and by the operational environment during the development and the platform active phases
- The TOE security objectives and its supporting environment in terms of integrity and confidentiality of sensitive information of the TOE
- The organizational security policies and the assumptions
- The security requirements which include the TOE functional requirements, the TOE assurance requirements and the security requirements for the environment
- The summary of the TOE specification including a description of the security functions and assurance measures that meet the TOE security requirements

This COSMO v8.1-N platform is able to receive and manage different types of applications, Basic and Sensitive one (IAS, LDS, PIV, Authentic and ID-One Classic for example...).

Some of these applications are in ROM (already loaded in the platform), others can be loaded in EEPROM at the Personalisation phase or at the use phase. The product is open at use phase.

2.3 TOE Reference

TOE Name	ID-One Cosmo v8.1-N -	ID-One Cosmo v8.1-N	ID-One Cosmo v8.1-N -
TOE Name	Standard LDS Platform	Large Platform	Standard IAS Platform
Mask /			
Hardware	083621	084021	084851
Identification			

@ OT 2017 PUBLIC 14/228



TOE Name	ID-One Cosmo v8.1-N - Standard LDS Platform	ID-One Cosmo v8.1-N Large Platform	ID-One Cosmo v8.1-N - Standard IAS Platform
Label PVCS code	COSMO_V81N_LDS_STAN DARD_PLATFORM_R10	COSMO_V81N_LARGE _PLATFORM_R10	COSMO_V81N_IAS_ST ANDARD_PLATFORM_ R10
Patch for the Generic	'089051'	'089041'	'086293''
Additional Patch	'086694'	'086684'	'086702'
IC reference version	NXP P60D081	NXP P60D145	NXP P60D081
IC configuration	NXP P6021M VB	NXP P6022M VB	NXP P6021M VB
IC ST identification	NXP Secure Smart Card Controller P6021y VB Security Target Lite Rev. 1.51 BSI-DSZ-CC-0955-V2-2016	NXP Secure Smart Card Controller P6022y VB Security Target Lite Rev. 1.52 BSI-DSZ-CC-0973-V2- 2016	NXP Secure Smart Card Controller P6021y VB Security Target Lite Rev. 1.51 BSI-DSZ-CC-0955-V2- 2016
IC EAL	EAL5 with augmentations: AVA_VAN.5, ALC_DVS.2, ASE_TSS.2	EAL5 with augmentations: AVA_VAN.5, ALC_DVS.2, ASE_TSS.2	EAL5 with augmentations: AVA_VAN.5, ALC_DVS.2, ASE_TSS.2
IC certificate	BSI-DSZ-CC-0955-V2-2016	BSI-DSZ-CC-0973-V2- 2016	BSI-DSZ-CC-0955-V2- 2016
Date of IC certification	11 October 2016	11 October 2016	11 October 2016

Nota bene:

Additional Patches are loaded on the platform and are part of the evaluation. The loading mechanism, part of the TOE, is under the present evaluation.

2.4 TOE Identification

This chapter described the TOE identification information that can be retrieved over the **GET DATA** command.

@ OT 2017 PUBLIC 15/228



This command is used to retrieve following data objects from the card's EEPROM. This command works when the Resident Application is active, i.e. when no applet (including the Card Manager itself) is selected or in terminated phase. In use life phase, this command is a Card Manager command.

DO Tag	DO Length	Meaning	Reference
'DF50'	'16'	IC Card Manufacturing	Proprietary tag
'DF52'	Variable	Card identification	Proprietary tag
'DF66'	'0D'	Product Commercial Version	Proprietary tag
'DF67'	'07'	Product Internal Version	Proprietary tag

Table 1: GET DATA P1/P2 – Supported data objects tags

2.4.1 Product Commercial Version (DO 'DF66')

This command is used to retrieve the Product Commercial Version.

The response of the **GET DATA** 'DF66' is structured as following:

os	SAAAAR code	Commercial Version
	4 bytes	4 bytes
Standard LDS	'083621FF'	'08010000 '
Standard IAS	'084851FF'	'08010000'
Large	'084021FF'	'08010000'

Table 2: Product Commercial Version data

2.4.2 IC Card Manufacturing Data (tag 'DF50')

The 37 bytes of the IC Card Manufacturing are structured as following:

	Die number	Wafer number	Batch number	Wafer XY Coordinates	Time stamp	Version subcode	Device code	ROM code number
	4 bytes	1 byte	4 bytes	2 bytes	2 bytes	1 byte	5 bytes	3 bytes
P60D081	'XXXXXXXX'	'XX'	'XXXXXXXX'	'XXXX'	'XXXX'	'42'	'22 40 XX1700'	'423931' '423532''
P60D145	'XXXXXXXX'	'XX'	'XXXXXXXX'	'XXXX'	'XXXX'	'42'	'22 30 XX1700'	'423630'

Table 3: IC Card Manufacturing data

@ OT 2017 PUBLIC 16/228



2.4.3 Card Identification Data (tag 'DF52')

This command is used to retrieve the card identification as the mask identification, locks identification and patches identification.

Tag	Length			Value			
		Hardware _I	ardware platform identifier				
1041	1041	Length	Content	Value	е	Meaning	
'01'	'01'	4	Composition and a supplier	Std '40'	Version of the commence		
		1	Component number	Large	'30'	 Version of the component 	
		Hardware _I	platform version				
		Length	Content	Valu	е	Meaning	
				'00'		Enable all available interfaces	
		1	Chip interface	'04'		TCL / contact is available	
'02'	'02'	'	Only interface	'05'		Only TCL is available	
				'06'		Only contact is available	
						Maximum NVM Size	
		1	NVM Size Configuration	Standard		'50'	
				Large		, 8C ,	
		Mask ident	tification				
'03' '02'	Length	Content	Valu	е	Meaning		
	'02'		Std	'60'	_		
03	02	1	Mask number	Std IAS	'62'	- ID-One Cosmo V8.1	
				Large	'5F'	_	
		1	Mask version	'01'			
		Optional co	odes identification				
		Length		Co	ntent		
			First codop (optional code) ide	entification (see	e Table	5)	
			Length			Content	
'04'	'XX'	6	3	Identificatio	n in BCI	D	
			1	Internal Ve	rsion in I	BCD	
			2	Signature			
		6	Second codop (optional code)	identification	(see Tal	ole 5)	
		•••			•••		
'05'	'01'	FIPS Mode	e ('00' card not configured, '01' ca	ard configured	for FIPS	S-140 – see FIPS card lock)	
		Locks iden	tification				
		Length		Со	ntent		
'06'	'12'	1	Checksum lock				
		1	FIPS lock				
		1	FIPS card lock				
		4	Post lock				

@ OT 2017 PUBLIC 17/228



		1 CVM lock
		1 RFU
		1 TCL management lock
		1 EC and RSA lock
		1 Security lock
		1 Biometry lock
		1 Rotation lock
		2 Erase lock
		1 MSK Div lock
		1 MSK Div verify lock
'07'	'01'	Card state (life cycle)
'08'	'xx'	TCL Historical bytes (only through TCL interface)
'09'	'07'	TCL area
'0A'	'06'	'80 XXXX 81 XXXX' Key Check Values (MSK KCV & LSK KCV)
'0B'	'06'	'08010000 0000' Commercial version & Extended Commercial version
		'083621 FF'
,0C,	'04'	'084021 FF' Item number encoded in BCD ('F' byte used for not signifying digits)
		'084851 FF'
'0D'	'01' '11'	Mifare identification : Mifare Classic 1K available

Table 4: Card identification data

2.4.4 Patch references

Targeted platform	Name	Loading	Identification
Cosmo V8.1-n - LARGE Platform	Optional Code Generic on ID-One Cosmo V8.1-n Large Platform Dual	Mandatory	'089041'
	Optional Code r1.0 on ID-One Cosmo V8.1-n Large Platform Dual	Mandatory	'086684'
Cosmo V8.1-n - LDS - Standard Platform	Optional Code Generic on ID-One Cosmo V8.1-n Standard LDS Platform Dual	Mandatory	'089051'
	Optional Code r1.0 on ID-One Cosmo V8.1-n Standard LDS Platform Dual	Mandatory	'086694'

@ OT 2017 PUBLIC 18/228



Cosmo V8.1-n - IAS - Standard Platform	Optional Code r1.0 Generic on ID-One Cosmo V8.1-n Platform Large and Standard Dual	Mandatory	'086293'
	Optional Code r1.0 on ID-One Cosmo V8.1-n Standard IAS Platform Dual	Mandatory	'086702'

Table 5: Codop/Patch references

@ OT 2017 PUBLIC 19/228



2.4.5 Applications included in the TOE

Some applications, Java card applets are included in the TOE, some are sensitive and others are basic. Except the Card Manager applet, part of the present evaluation; applications listed are not in the scope of the TOE evaluation and are considered as know applet as defined in [29].

Applet name	AID	Package	PTF
Version	Alb	name	Embedded on
	A00000007750726F7869434D72	securitygop	Cosmo V8.1-n -
	A00000015100	globalplatform	LARGE Platform
CM	A000000035351	Domaingop	
The card manager is part of the security evaluation Version GOP Ref 31	A0000001515350	Gsdgop	Cosmo V8.1-n - LDS - Standard Platform Cosmo V8.1-n - IAS - Standard
			Platform
CHV2.1	A00000007701080807200000000000003	Chv	Cosmo V8.1-n -
Part of the TOE.	A0000007701080807200000000000002	Cvm	LARGE Platform
Is not part of the	A000000770108080720000000000001	id3	
TSF	A000000770108080720000000000006	Pw	
V2.1	A000000770108080720000000000005	pw_fp	1
	4000000770400007400000000045	SAC Applet	Cosmo V8.1-n -
SAC Server	A0000000770108000710000000000015	Manager	LARGE Platform
Part of the TOE. Is not part of the TSF V1.1	A0000000770108000710000000000018	SAC Java Applet	Cosmo V8.1-n - IAS - Standard Platform
LDS V10	A00000077010000071000000000000E	Ldslib	Cosmo V8.1-n -
Part of the TOE. Is not part of the TSF V10	A0000000770100000710000000000005	Ldseac	LARGE Platform Cosmo V8.1-n - IAS - Standard Platform
	A000000077010800071000000000000B	Server Applet	Cosmo V8.1-n -
IAS ECC V2		Manager	LARGE Platform
Part of the TOE.	A000000077010800071000000000000D	IAS ECC API	
Is not part of the TSF V2.0	A0000000770108000710000000000013	IAS light Add-On	Cosmo V8.1-n - IAS - Standard Platform
PIV 2.4 V2.4	A000000770100000610000000000024	PIV	Cosmo V8.1-n - LARGE Platform Cosmo V8.1-n -

@ OT 2017 PUBLIC 20/228



			LDS - Standard Platform
HiCOS PKI Part of the TOE.			Cosmo V8.1-n - LARGE Platform
Is not part of the TSF V1.1	A0000002 83000006 220169640001	HiCOS	Cosmo V8.1-n - LDS - Standard Platform

Table 6: Aid(s) of applications included in the TOE

3 TOE OVERVIEW

The Smart Card intended to support the TOE is composed of hardware and software components, as listed below and described in Figure 1.

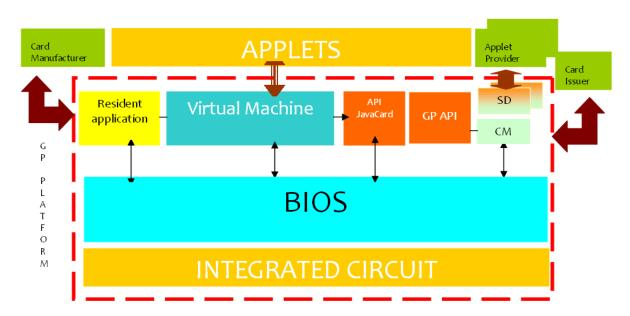


Figure 1: Java Platform Architecture

The TOE includes the BIOS, the Virtual Machine, the APIs, the Global Platform application, the Resident application and the IC component. Details of components are presented in the TOE description.

3.1 TOE Type

The Cosmo V8.1 on NXP is a contact/dual/contactless Java Card platform based, compatible with multi-application ID-One Cosmo product family.

@ OT 2017 PUBLIC 21/228



The functional level of the OS will be based on a Java[™] based multi-application platform, compliant with **Java Card 3.0.4 Classic Edition** and **Global Platform 2.2.1** specifications.

3.1.1 Defensive Java Card Platform

The Java technology, embedded on the TOE, combines a subset of the Java programming language with a runtime environment optimized for smart cards and similar small-memory embedded devices.

The Java CardTM platform is a smart card platform enabled with Java CardTM technology (also called, for short, a "Java Card"). This technology allows for multiple applications to run on a single card and provides facilities for secure interoperability of applications. Applications running on the Java Card platform ("Java Card applications") are called applets.

The TOE is compliant with the version of the Java Card 3.0.4 classic edition, specified by three documents related to Java Card API, Java Card Runtime Environment and Java Card Virtual Machine Specifications, defined respectively in [R6], [R7] and [R8]. The next paragraph introduces those three elements.

As the terminology is sometimes confusing, the term "Java Card System" has been introduced in **[R5]** that defines the set constituted by the Java Card RE, the Java Card VM and the Java Card API.

The Java Card System provides an intermediate layer between the operating system of the card and the applications. This layer allows applications written for one smart card platform enabled with Java Card technology to run on any other such platform.

The Java Card VM is a bytecode interpreter embedded in the smart card. The Java Card RE is responsible for card resource management, communication, applet execution, on-card system and applet security.

Applet isolation is achieved through the Java Card Firewall mechanism defined in [R7]. This mechanism confines an applet to its own designated memory area. Thus, each applet is prevented from accessing fields and operations related to objects owned by other applets, unless those applets provide a specific interface (shareable interface) for that purpose. This access control policy is enforced at runtime by the Java Card VM.

However, applet isolation cannot be entirely granted by the firewall mechanism if certain well-formedness conditions are not satisfied by loaded applications.

Therefore, a bytecode verifier (BCV) formally verifies those conditions. The BCV is out of the scope of the Java Card System defined in **[R5]**.

The Oberthur platform implements dynamic Verifier that allows the platform to be defensive. Verifications are done during execution of the byte code.

@ OT 2017 PUBLIC 22/228



And as this security target claims a demonstrable conformance to PP SUN Java Card™ System Protection Profile Open Configuration V3.0, May 2012. The off card verifier is also used. All applications are verified by the latest Oracle off card verifier.

Possible Verifier	Туре	When?
Off-card bytecode verifier	Static	Once, outside of the card
On-card bytecode verifier	Static	Once, on the card during the loading
Runtime verifier	Dynamic	Every time, during execution

The Java Card API (JCAPI) provides classes and interfaces for the core functionality of a Java Card application. It defines the calling conventions by which an applet may access the JCRE and services such as, among others, I/O management functions, PIN and cryptographic specific management and the exceptions mechanism. The JCAPI is compatible with formal international standards, such as ISO/IEC 7816 and industry specific standards.

3.1.2 Global Platform

The TOE is compliant with the Global Platform 2.2.1 (GP) standard **[R9]** which provides a set of APIs and technologies to perform in a secure way, the operations involved in the management of the applications hosted by the card. Using GP maximizes the compatibility and the opportunities of communication as it becomes the current card management standard.

The main features addressed by GP are:

- The authentication of users through secure channels
- The downloading, installation removal, and selection for execution of Java Card applications
- The life cycle management of both the card and the applications
- The sharing of a global common PIN among all the applications installed on the card

These operations are addressed by a set of APIs used by the applications hosted on the card in order to communicate with the external world on a standard basis.

The version considered in this document is version 2.2.1 of the GP Card specification. The following GP functionalities, at least, are present within the TOE:

- Card content loading
- Extradition
- Asymmetric keys
- DAP support, Mandated DAP support

@ OT 2017 PUBLIC 23/228



- DAP calculation with asymmetric cryptography
- Logical channels
- SCP02 support
- SCP03 support [R12]
- Support for contact and contactless cards different implicit selection on different interfaces and channels
- Support for Supplementary Security Domains
- Trusted path privileges
- Post-issuance personalisation of Security Domain [R12]
- Application personalisation [R12]

3.1.3 Integrated Circuit (IC)

The platform is designed on 2 NXP components:

3.1.3.1 NXP P60D081/NXP Secure Smart Card Controller P6021y VB)

The configuration used is the P6021M VB/ M for MIFARE Plus implementation.

ROM = 384KB

RAM = 9KB

EEPROM = 80KB

3.1.3.2 NXP P60D145/NXP Secure Smart Card Controller P6022y VB

The configuration used is the P6022M VB/ M for MIFARE Plus implementation.

ROM = 512KB

RAM = 11KB

EEPROM = 144KB

The IC is an NXP dual interface component that supports ISO/IEC 14443 Type A.

It is a hardware device composed of a processing unit, memories, security components and I/O interfaces. It has to implement security features able to ensure:

- The confidentiality and the integrity of information processed and flowing through the device,
- The resistance of the security IC to externals attacks such as physical tampering, environmental stress or any other attacks that could compromise the sensitive assets stored or flowing through it.

@ OT 2017 PUBLIC 24/228



The IC configuration used in this project doesn't include any optional software or optional toolbox.

The IC Dedicated Software with MIFARE Plus MF1PLUSx0 or MIFARE DESFire EV1, or both MIFARE Plus MF1PLUSx0 and MIFARE DESFire EV1 are not included in the Used IC for the COSMO v8-1-N Family. The IC configuration doesn't include any optional software or optional toolbox.

More information regarding the components is available in the 2 public security target of the chips **[R26]**.

3.1.4 Operating System (OS)

The TOE relies on an Operating System (OS) which is an embedded piece of software loaded into the Security IC. The Operating System manages the features and resources provided by the underneath chip. It is, generally divided into two levels:

- 1. Low level:
 - a. Drivers related to the I/O, RAM, ROM, EEPROM, , and any other hardware component present on the Security IC
- 2. High level:
 - a. Protocols and handlers to manage I/O
 - b. Memory and file manager
 - c. Cryptographic services and any other high level services provided by the OS

3.1.4.1 BIOS

The BIOS is an interface between hardware and native components like VM and APIs. The BIOS implements the following functionalities:

- APDU management, using T=0, T=1 and T=CL protocols (Type A and type A VHBR)
- Timer management
- Exceptions management
- Transaction management
- EEPROM access

3.1.4.2 Cryptographic features

The following crypto services are included in the OS:

@ OT 2017 PUBLIC 25/228



Cryptographic Services	
RSA from 1024 to 4096-bits by step of 256-bits	
ECC with , 192, 256, 384, 512 and 521-bits key sizes	
TDES with 56, 112 and 168-bits key sizes	
AES with 128, 192, 256 key sizes	References are standard
SHA-1, SHA 224, 256, 384 and 512, SHA3-224, SHA3-256,	ones
SHA3-384 and SHA3-512	
RSA, ECC Key generation	
CRC 16 and 32	
RNG FIPS DES SP800-90	
RSA signature/verification	Based on supported RSA key
NOA signature/verification	sizes
ECDSA signature/verification	Based on supported ECC key
LODGA Signature/ verification	sizes
ECDH	Based on supported ECC key
LODIT	sizes
AES secure messaging	References are standard
TDES secure messaging	ones
HMAC with SHA1 up to SHA 512	

3.1.4.3 Biometric feature

COSMO V8.1-N embeds the MOC algorithm.

The biometric feature allows matching a CANDIDATE Template with REFERENCE Templates (up to 10)

3.1.4.4 Virtual Machine

The Virtual Machine, which is compliant with the Java Card 3.0.4 classic edition, interprets the byte code of Java Card applets.

The Virtual Machine supports logical channels; this means that it allows an applet to be selected on a channel, while a different applet is selected on another channel.

It also supports secure execution of applets loaded and stored in ROM.

The Virtual Machine is activated upon the selection of an applet.

3.1.4.5 The Java Card Runtime Environment

The Java Card Runtime Environment (JCRE) contains the Java Card Virtual Machine (VM), the Java Card Application Programming Interface (API) classes and industry-specific extensions, and support services. For details please refer to reference [R7].

3.1.4.6 APIs

The APIs, compliant with the Java Card 3.0.4 classic edition, support key generation, Key Agreement, signature, ciphering of messages and proprietary OT API.

@ OT 2017 PUBLIC 26/228



Proprietary APIs have been developed like ISOSecureMessaging to assure the data are exchanged in confidentiality and integrity; OTPinBio to compare a candidate fingerprint template with one of the reference fingerprint template previously store in the card; utilBER_Reader to read BER-TLV; SecureStore to store integrity sensitive information

3.1.4.7 Open and isolating Platform

This security target claims conformance to the Application Note 10 on Open and Isolating platform, issued by ANSSI [R29].

An "open platform" can host new applications:

- Before its delivery to the end user (during phases 4, 5 or 6 of the traditional smartcard lifecycle). Such loadings are called "pre-issuance".
- After its delivery to the end user (phase 7). Such loadings are called "post-issuance".

An "isolating platform" is a platform that maintains the separation of the execution domains of all embedded applications on a platform, as of the platform itself. "Isolation" refers here to domain separation of applications as well as protection of application's data.

3.1.4.8 Resident Application

It provides a native code application, with a basic main dispatcher, to receive the card commands and dispatch them to the application and module functions to implement the application commands.

It also deals with the Card Manufacturer authentication and logical channels management.

The dispatcher is always activated. Some card commands (for administration) are only available during prepersonalisation phase.

3.1.4.9 Applets

Applets bytecodes shall go thru the latest Oracle or Oberthur Technologies off card verifiers before the loading.

The platform evaluation shall identify, if any, recommendations in order to maintain isolation properties. These recommendations then shall be followed by the applet developer and shall be checked before loading.

3.2 Major Security feature of the TOE

The main goal of the TOE is to provide a sound and secure execution environment to critical assets that need to be protected against unauthorized disclosure and/or modification.

The TOE with its security function has to protect itself and protect applets from bypassing, abuse or tampering of its services that could compromise the security of all sensitive data. Even if the applets are not in the scope of this evaluation.

Atomic Transactions

@ OT 2017 PUBLIC 27/228



The TOE shall provide a transaction mechanism. It shall execute a sequence of modifications and allocations on the persistent memory so that either all of them are completed, or the TOE behaves as if none of them had been attempted.

The transaction mechanism shall permit to update internal TSF data as well as to perform different functions of the TOE, like installing a new package on the card.

This mechanism shall be available for applet instances

The TOE shall perform the necessary actions to roll back to a safe state upon interruption.

Card Content Management

The TOE shall control the loading, installation, and deletion of packages and applet instances.

To remove the code of a package from the card, or to definitely deactivate an applet instance, so that it becomes no longer selectable; it shall perform physical removal of those packages and applet data stored in memories (except applet in ROM memory that shall only be logically removed).

Card Management Environment

This function shall initialize and manage the internal data structure of the Card Manager. During the initialization phase of the card, it creates the Installer and the Applet Deletion Manager and initializes their internal data structures. The internal data structure of the Card Manager includes the Package and Applet Registries, which respectively contains the currently loaded packages and the currently installed applet instances, together with their associated AIDs.

This function shall also be in charge of dispatching the APDU commands to the applet instances installed on the card and keeping trace of the currently active ones.

It therefore handles sensitive TSF data of other security functions, like the Firewall or the Remote Access Control function.

Cardholder Verification

The TOE shall implement mechanisms to identify and authenticate the user of the product. This function is available to applet instances.

Clearing of sensitive information

The TOE shall ensure that no residual information is available from memories, and shall protect sensitive information that is no longer used. The Platform has to securely clear and destroy this information. It concerns PINs, keys, sensitive data (such as D.BIO), buffer APDU.

This function is also available to applet.

DAP Verification

An Application Provider may require that its Application code to be loaded on the card shall be checked for integrity and authenticity. The DAP Verification privilege of the Application Provider's Security Domain shall provide this service on behalf of the Application Provider. A Controlling Authority may require that all Application code to be loaded onto the card shall be checked for integrity and authenticity. The Mandated

@ OT 2017 PUBLIC 28/228



DAP Verification privilege of the Controlling Authority's Security Domain shall provide this service on behalf of the Controlling Authority.

Data coherency

As coherency of data should be maintained, and as power is provided by the CAD and might be stopped at all moment (by tearing or attacks), a transaction mechanism need to be implemented.

When updating data, before writing the new ones, the old ones are saved in a specific memory area. If a failure appears, at the next start-up, if old data are valid in the transaction area, the system restores them for staying in a coherent state.

Data integrity

Sensitive data have to be protected from modifications: keys, pins, patch code and sensitive applet data.

Encryption and Decryption

The TOE provides the applet instances with a mechanism for encrypting and decrypting the contents of a byte array.

Ciphering operations are implemented to resist environmental stress and glitches and include measures for preventing information leakage through covert channels.

Entity authentication/secure Channel

Off-card entity authentication is achieved through the process of initiating a Secure Channel and provides assurance to the card that it is communicating with an authenticated off-card entity.

If any step in the off-card authentication process fails, the process shall be restarted (i.e. new session keys generated).

The Secure Channel initiation and off-card entity authentication implies the creation of session keys derived from card static key(s).

Exception

In case of abnormal event: data unavailable on an allocation or illegal access to a data, the system shall own an internal mechanism allowing it to stop the code execution and raise an exception.

Firewall

The TOE with the Firewall shall control information flow at runtime. It shall ensure controls object sharing between different applet instances, and between applet instances and the Java Card RE.

GP_Dispatcher

While a Security Domain or Card Manager is selected, the TOE shall test for every command if Security Domain Owner authentication is required. If a secure channel is opened, the TOE tests according to the Security Domain state and the Card state for every command if secure messaging is required.

Hardware operating

@ OT 2017 PUBLIC 29/228



The TOE shall boot after the IC has successfully powered-up. The TOE boot operations shall ensure the correct initialization of the TOE functionalities and the integrity of the code and data.

The TOE shall monitor IC detectors (e.g. out-of-range voltage, temperature, frequency, active shield, memory aging) and shall provide automatic answers to potential security violations through interruption routines that leave the device in a secure state.

Key Access

The TOE shall enforce secure access to all cryptographic keys on the card: RSA keys, DES keys, EC keys, AES keys

Key Agreement

The TOE shall provide to applet instances a mechanism for supporting key agreement algorithms such as EC Diffie-Hellman.

Key destruction

The TOE shall provide secure key destruction, such as keys cannot be retrieved from erased data.

Key Distribution

The TOE shall enforce the distribution of all the cryptographic keys of the card using a specific method.

Key Generation

The TOE shall enforce the creation and the on card generation of all the cryptographic keys of the card using a specific method.

Key management

The TOE shall manage key set: Loading keys, adding a new key set (version and value of the key) or updating a key set (update key value).

Manufacturer Authentication

During prepersonalisation phase, manufacturer authentication at the beginning of a communication session shall be mandatory prior to any relevant data being transferred to the TOE.

Memory failure

This security functionality is in charge of the management of bad usage of the memory.

Message Digest

Message digest generation shall be implemented to resist environmental stress and glitches and include measures for preventing information leakage through covert channels.

The TOE shall provide the applet instances with a mechanism for generating an (almost) unique value for the contents of a byte array. This value can be used as a short representative of the information contained in the whole byte array.

@ OT 2017 PUBLIC 30/228



For Hashing algorithms that do not pad the messages, the TSF checks that the information is block aligned before computing its hash value.

Pre-personalisation

This function shall permit to pre-initialize the internal data structures, to load the configuration of the card and to load patch code if needed and locks.

The TOE shall allow loading of TOE sensitive data: configuration data. Configuration data can contain patches. The TOE shall check the integrity of the incoming data. Unless stated otherwise, the origin of the incoming data shall be ensured by organisational means. The TOE shall ensure that TOE code and patches installed after delivery cannot be bypassed. The loading functionality of patches shall be disabled before entering the final usage phase. The TOE identification shall take into account the patches installed after delivery.

Random Number

This TOE functionality provides the card manager, the resident application and the applets a mechanism for generating challenges and key values.

The Number Generator is a combination of hardware and software RNG. The RNG is compliant with [R30].

Resident Application dispatcher

During prepersonalisation phase, this function shall verify for every command if manufacturer authentication is required.

Remote access

During prepersonalisation phase, this function shall verify for every command if manufacturer authentication is required.

Runtime Verifier

This security functionality ensures the secure processing of the stack, heap and transient by ensuring additional controls.

Security functions of the IC

This TOE functionality ensures the correct execution of the IC functionalities.

Signature

This TSF shall provide the applet instances with a mechanism for generating an electronic signature of the contents of a byte array and verifying an electronic signature contained in a byte array.

An electronic signature is made of a hash value of the information to be signed, encrypted with a secret key. The verification of the electronic signature includes decrypting the hash value and checking that it actually corresponds to the block of signed bytes. Signature operations shall be implemented to resist environmental stress and glitches and include measures for preventing information leakage through covert channels.

Unobservability

@ OT 2017 PUBLIC 31/228



The TOE shall use and manipulate sensitive information without revealing any element of this information.

3.3 NON-TOE HW/SW/FW AVAILABLE TO THE TOE

The only non-TOE component required on the product is the bytecode verifier. The bytecode verifier is a program that performs static checks on the bytecodes of the methods of a CAP file.

Bytecode verification is a **key** component of security: applet isolation, for instance, depends on the file satisfying the properties a verifier checks to hold. A method of a CAP file that has been verified shall not contain, for instance, an instruction that allows forging a memory address or an instruction that makes improper use of a return address as if it were an object reference. In other words, bytecodes are verified to hold up to the intended use to which they are defined. This TOE considers static bytecode verification; it has to be performed on the host at off-card verification and prior to the loading of the file on the card in any case.

3.4 TOE usage

This Platform is an open and isolating platform that is compliant with the ANSSI Application Note 10 that deals with open and isolating platforms.

Smart cards are used as data carriers that are secure against forgery and tampering as well as personal, highly reliable, small size devices capable of replacing paper transactions by electronic data processing. Data processing is performed by a piece of software embedded in the smart card chip, called an application.

The Java Card System is intended to transform a smart card into a platform capable of executing applications written in a subset of the Java programming language. The intended use of a Java Card platform is to provide a framework for implementing IC independent applications conceived to safely coexist and interact with other applications into a single smart card.

Applications installed on a Java Card platform can be selected for execution when the card communicates with a card reader.

Notice that these applications may contain other confidentiality (or integrity) sensitive data than usual cryptographic keys and PINs; for instance, passwords or pass-phrases are as confidential as the PIN, or the balance of an electronic purse.

So far, the most typical applications are:

- Financial applications, like Credit/Debit ones, stored value purse, or electronic commerce, among others.
- Transport and ticketing, granting pre-paid access to a transport system like the metro and bus lines of a city.
- Telephony, through the subscriber identification module (SIM) or the NFC chip for mobile phones.

@ OT 2017 PUBLIC 32/228



- Personal identification, for granting access to secured sites or providing identification credentials to participants of an event.
- Electronic passports and identity cards.
- Secure information storage, like health records, or health insurance cards.
- Loyalty programs, like the "Frequent Flyer" points awarded by airlines. Points are added and deleted from the card memory in accordance with program rules. The total value of these points may be quite high and they must be protected against improper alteration in the same way that currency value is protected.

This platform provides a highly secure technology for smartcards applications. The Match-On-Card technology is an entire part of the product, and enables the Authentication by way of digital prints.

3.5 TOE Guidances

The COSMO V8.1-N is evaluated with its guidance. The guidance's of the Platform are listed hereafter:

Audience	Mandatory	Ref	Title
Developer of sensitive applications	Yes	[R37]	COSMO V8.1-N Security Recommendations FQR 110 7999 Ed1
Guidance for application developer	No	[R38]	COSMO V8.1-N Reference Guide FQR 110 7744 Ed4
For pre- personalisation	Yes	[R39]	COSMO V8.1-N Pre-Perso Guide FQR 110 7743 Ed4
Issuer of the platform that aims to load applications	Yes	[R40]	COSMO V8.1-N Application Loading Protection Guidance FQR 110 8001

Table 7: Guidance references

Some guidance are mandatory, they shall be used by its users. Some guidance are not mandatory, they constitute a help to users of the TOE or developer of applet to load on the TOE.

@ OT 2017 PUBLIC 33/228



3.5.1 Platform isolation

To ensure the platform isolation, see objective OE1 [29] the following verifications must be done:

- 1: For library packages intended to be loaded on the platform, the versioning rules described in the Java Card Virtual Machine Specification at chapter "Binary Compatibility" and chapter "Package Version" must be applied in particular to determine the binary compatibility or incompatibility of this package with a previous version. These rules are also summarized in "GlobalPlatform Card Composition Model Security Guidelines for Basic Applications" at chapter "Versioning".
- 2: The byte code verification (required for any package intended to be loaded on the platform) must be done using export files provided by OT.

Those verifications shall be done for all application intended to be loaded on the platform.

3.5.2 Sensitive applications

For sensitive application, the recommendations listed in [R37] are mandatory. The evaluator of the sensitive application, checks that the guidance is followed by the sensitive application developer.

The integrity and optionally the confidentiality of the application shall be maintained after the Off card verifier check or after the evaluation and the loading on the TOE.

This check shall be ensured by the organisational measures or by security mechanisms.

The platform is evaluated without applications.

[R37]

If the applet needs to have a security certification, the applet must follow recommendations listed in the document.

If the applet is a basic application, and does not need security certification with the platform, the certificate of the Platform is still valid if the applet go through the verifier before the loading of this applet (the security function of the platform are still ok).

This guide is provided to the Developer and evaluator of a sensitive application to be certified.

[R38]

This document describes the Cosmo V8.1-N smart card usage. It describes how to use the card from an APDU commands point of view and gets onto topics such as common platform APDU commands, secure channels and security domains.

@ OT 2017 PUBLIC 34/228



This document also describes the available JavaCard and proprietary APIs for applet developers.

This guide is provided to the Developer of an application to be certified or not.

[R39]

This document describes the pre-personalisation steps that should be followed to correctly initialize the Cosmo V8.1-N platforms. The TOE is finalized once it's prepersonalised. This guide is provided to the user (in phases 4-5).

[R40]

This document describes the loading procedure, in compliance with ANSSI Note 10 and the Java Card Open Platform protection profile.

The [R40] is provided to the Loading Authority, who is in charge of loading an application.

3.6 TOE Life cycle

The development and manufacturing processes of the Composite Product is separated into seven distinct phases to be in accordance with the Java Card™ System Protection Profile (section 2.4, figure 3). Each phase is under the control of one (or several) administrator(s) and protected by an environment. Each phase is covered by the assurance components.

Phase	Phase name	Description	Covered by	Reference from [29] for loading application
1	Security IC Embedded Software development	3.6.2 Phase 1 3.6.2.2 Environment & Roles	ALC	NA
2	Security IC Development	3.6.3 Phase 2 3.6.3.2 Environment & Roles	ALC [IC]	NA
3	Security IC Manufacturing	3.6.4 Phase 3 3.6.4.2 Environment & Roles	ALC [IC]	NA
4	Security IC Packaging	3.6.5 Phase 4 3.6.5.2 Environment & Roles	AGD_PRE	NA
5	Composite Product Integration	3.6.6 Phase 5 3.6.6.2 Environment & Roles	AGD_PRE	[ISO_VERIF]: [ORG_LOAD]
6	Composite Product Personalisation	3.6.7 Phase 6 3.6.7.2 Environment & Roles	AGD_OPE	[ISO_VERIF]: [ORG_LOAD] Or [TECH_LOAD]

@ OT 2017 PUBLIC 35/228



Phase	Phase name	Description	Covered by	Reference from [29] for loading application
7	Operational Usage	3.6.8 Phase 7 3.6.8.2 Environment & Roles	AGD_OPE	[ISO_VERIF] [TECH_LOAD]

Table 8: TOE Life Cycle - Summary

[ISO_VERIF]: is related to chapter 3.5.1.

[ORG_LOAD] is related organisational measure to ensure the integrity and authenticity of the application after the verifications defined in chapter 3.5.1. This guidance is defined in [R40] [TECH_LOAD] is related to the mandatory use of the mandated DAP specified in the present security target. The guidance is defined in [R40] NB:

The patch loading mechanism is evaluated.

No patch code can be loaded after phase 5, as the patch loading mechanism is deactivated.

The loading is performed in accordance with ANSSI Note 6 [R33].

@ OT 2017 PUBLIC 36/228



3.6.1 Phases

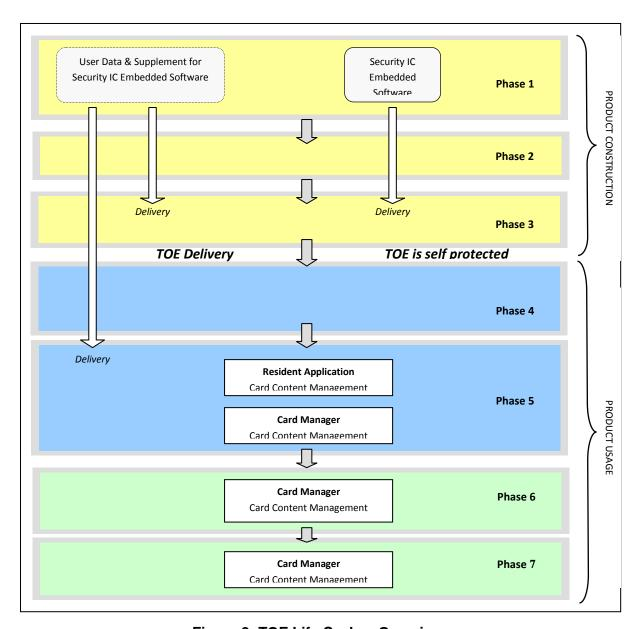


Figure 2: TOE Life Cycle - Overviews

@ OT 2017 PUBLIC 37/228



3.6.2 Phase 1: Security IC Embedded Software development

3.6.2.1 Description

The Phase 1 of the Composite Product life cycle covers:

- User Data definition:
 - Data written during the Security IC manufacturing (Phase 3) and used by the Security IC Embedded Software – covered by ALC [COSMO V8.1-N]
 - Data written during the Composite Product Integration (Phase 5) configuring the Security IC Embedded Software – covered by AGD_PRE [COSMO V8.1-N]
- Writing User Data:
 - Data not requiring encryption during the Security IC manufacturing (Phase 3)
 covered by ALC [COSMO V8.1-N]
 - Data not requiring encryption during the Composite Product Integration (Phase 5) – covered by AGD PRE [COSMO V8.1-N]
 - Data requiring encryption during the Composite Product Integration (Phase 5)
 covered by AGD_PRE [COSMO V8.1-N]
- Security IC Embedded Software development. The software components described in TOE are delivered to the Security IC Manufacturer (Phase 3).
- Supplement for Security IC Embedded Software development:
 - Patch Code written during the Security IC manufacturing (Phase 3) see TOE Reference (section 2.3) - Optional Code.
 - Patch Code loaded during the Composite Product Integration (Phase 5) see TOE Reference (section 2.3) - Optional Code.
- Writing Supplement for Security IC Embedded Software:
 - Patch Code written during the Security IC manufacturing (Phase 3) does not require encryption - see TOE Reference (section 2.3) - Optional Code.
 - o Patch Code loaded during the Composite Product Integration requires encryption (Phase 5) see TOE Reference (section 2.3) Optional Code.

This includes conception, design, implementation, testing and documentation by respecting the Environment & Roles (3.6.2.2).

The phase fulfils requirements defined in the TOE Reference.

At the end of this phase, the Security IC Embedded Software, User Data (written in Phase 3 or Phase 5) and Supplement for Security IC Embedded Software (required in Phase 3 or Phase 5) are transferred by the administrators from the premises of Oberthur Technologies to the IC Manufacturer or Card Manufacturer (by respecting the rules for integrity and confidentiality).

@ OT 2017 PUBLIC 38/228



3.6.2.2 Environment & Roles

The Security IC Embedded Software described in this document is developed in places under the control of administrators.

Phase	Phase name	Task	Company / Administrator	Locations	Destination	
		User Data definition	Oberthur Technologies / Security IC Embedded Software Integrator	Oberthur Colombes	AGD_PRE	
		Writing User Data without encryption	Oberthur Technologies / Security IC Embedded Software Integrator	Oberthur Colombes	Oberthur Technologies / Key Administrator – MSK	
		.,			AGD_PRE	
	Security IC Embedded Software development	Writing User Data with encryption	Oberthur Technologies / Security IC Embedded Software Integrator - LSK	Oberthur Colombes	Oberthur Technologies / Key Administrator – MSK	
1					AGD_PRE	
				Oberthur Technologies / Key Administrator - LSK	Oberthur Colombes	Oberthur Technologies / Key Administrator – MSK
			Transferring User Data	Oberthur Technologies / Key Administrator – MSK	Oberthur Colombes	IC Manufacturer
			•	ID3 (Biometry algorithm) / Software Developer	Grenoble	Oberthur Technologies and ID3 / Security IC Embedded Software Integrator

@ OT 2017 PUBLIC 39/228



Phase	Phase name	Task	Company / Administrator	Locations	Destination
			Oberthur Technologies / Software Developer	Oberthur Colombes Pessac	Oberthur Technologies / Security IC Embedded Software Integrator
		Security IC Embedded Software development	Oberthur Technologies / Security IC Embedded Software Integrator	Oberthur Colombes	Oberthur Technologies / Key Administrator - MSK
		Transferring Security IC	Oberthur Technologies / Key		IC Manufacturer
		Embedded Software	Administrator – MSK	Oberthur Colombes	Card Manufacturer
		Supplement for Security IC Embedded Software	Oberthur Technologies / Software Developer &	Oberthur Colombes	Oberthur Technologies / Security IC Embedded Software Integrator - LSK
		(patch code) development	Oberthur Technologies / Security IC Embedded Software Integrator		Oberthur Technologies / Key Administrator – LSK
		Supplement for Security IC Embedded Software	Oberthur Technologies / Security IC Embedded Software Integrator - LSK	Oberthur Colombes	Oberthur Technologies / Key
		(patch code) encryption	Oberthur Technologies / Key Administrator - LSK	Oberthur Colombes	Administrator – MSK
		Transferring Supplement for Security IC	Oberthur Technologies / Key	Ohadhar Odash	IC Manufacturer
		Embedded Software (patch code)	Administrator – MSK	Oberthur Colombes	Card Manufacturer

@ OT 2017 PUBLIC 40/228



Table 9: Security IC Embedded Software development Environment & Roles

@ OT 2017 PUBLIC 41/228



To ensure security, access to development tools and products elements (computer, emulator, card reader, documentation, source code including patches, locks, etc...) is protected. The protection is based on measures for prevention and detection of unauthorized access. The following levels of protection are applied:

- Access control to Oberthur Technologies offices and sensitive areas.
- o Access control to ID3 offices and sensitive areas, that lay on the ID3 site audit,
- Access to development data through the use of a secure computer system to design, implement and test software.

The <u>Software Developers</u> are in charge to develop software components (BIOS, Resident Application, API, ...) and Supplement for Security IC Embedded Softwares.

The <u>Security IC Embedded Software Integrators</u> are in charge to build the Security IC Embedded Software from the software components and define data managed by the Security IC Embedded Software (User Data). They may cipher User Data requiring a secure writing and the Supplement for Security IC Embedded Software by using LSK key.

The <u>Key Administrators</u> may cipher the User Data requiring a secure writing (not already ciphered by Security IC Embedded Software Integrators) and the Supplement for Security IC Embedded Software requiring a secure loading (not already ciphered by Security IC Embedded Software Integrators) by using LSK key. They transfer User Data (required in Phase 3), the Security IC Embedded Software and Supplement for Security IC Embedded Software (required in Phase 3) to IC Manufacturer by using MSK. They transfer the Supplement for Security IC Embedded Software (required in Phase 5) to Card Manufacturer by using MSK.

3.6.3 Phase 2: Security IC Development

3.6.3.1 Description

The Phase 2 of the Composite Product life cycle covers Security IC development which is described in the IC ST identification (see TOE Reference).

3.6.3.2 Environment & Roles

The Security IC Development is described in the certification reference of the Security IC (2.3 TOE Reference).

3.6.4 Phase 3: Security IC Manufacturing

3.6.4.1 Description

The Phase 3 of the Composite Product life cycle covers Security IC Manufacturing which is described in the IC ST identification (see TOE Reference).

The Security IC manufacturer writes:

- Security IC Embedded Software developed in Phase 1 in persistent memory (ROM)
- User Data (static or dynamic) needed by the Security IC Embedded Software in volatile memory (EEPROM)

@ OT 2017 PUBLIC 42/228



 Supplement for Security IC Embedded Software (if required in TOE Reference) developed in Phase 1 in volatile memory (EEPROM)

The delivery of the Security IC occurs at the end of this phase in form of wafers. The Security IC Embedded Software is protected by a secret (MSK).

The delivery of the TOE occurs at the end of the Phase 3.

3.6.4.2 Environment & Roles

The Security IC Manufacturing is described in the certification reference of the Security IC (2.3 TOE Reference).

3.6.5 Phase 4: JavaCard Platform Packaging

3.6.5.1 Description

The JavaCard Platform delivered by the IC Manufacturer to the Card Issuer / Integrator is integrated in an appropriate form factor (card, token ...) required by the end-consumer.

3.6.5.2 Environment & Roles

The JavaCard Platform described in this document is packaged in places under the control of administrators.

Phase	Phase name	Tasks	Administrators
4	Javacard Platform	Javacard Platform Packaging	IC Packaging Manufacturer
4	Packaging	Packaging Testing	IC Packaging Manufacturer

Table 10: Javacard Platform Packaging Roles

3.6.6 Phase 5: Composite Product Integration

3.6.6.1 Description

From this phase, the Javacard Platform Embedded Software is activated. The Card Life Cycle is defined by the Card Manager Life cycle. The states in this phase are Pre_production, OP READY and INITIALIZED.

This Card Life Cycle begins in state Pre_production. During this state, the Resident Application manages the Javacard Platform Embedded Software and ensures the security. This state supports:

 the Javacard Platform Embedded Software configuration (by loading User Data in clear, User Data ciphered, Supplement for Javacard Platform Embedded Software ciphered by LSK),

@ OT 2017 PUBLIC 43/228



- the Card Content Management (activating Load File from persistent memory, loading, installation, and deletion of Load Files and applet instances),
- o Card Manager configuration (first key-set, ...).

By switching from the Pre_production state up to OP_READY, the Card Manager replaces the Resident Application. From this state, the Card Manager ensures the Card Content Management (loading, installation, and deletion of Load Files and applet instances) and provides security in place of the Resident Application.

At the end of this phase, the Card Life Cycle state is INITIALIZED.

@ OT 2017 PUBLIC 44/228



3.6.6.2 Environment & Roles

The Composite Product described in this document is integrated under the control of administrators. This table below summarizes the administrators available during this phase and the secret securing it.

Phase	Phase Name	Card life cycle	Target Selected T	Target State	Authentication	
Filase		state	rarget Selected		Administrator	Secret
		Pre_production	Resident Application	Pre_production	Card Manufacturer	MSK (Table 12)
			Issuer SD (ISD)	OP_READY	Card Issuer / ISK Admin	(ISK)d (Table 12)
	Composite Product Integration	OP_READY	Supplementary SD (SSD)	INSTALLED SELECTABLE	The Security Domain can only be used if the keys have been populated (PERSONALIZED). In these states, the Issuer Security Domain is used for the Card Content Management. The possible actions are consistent with the selection of ISD.	
5				PERSONALIZED	Application Provider	(AMK)d (Table 12)
		INITIALIZED	Issuer SD (ISD)	INITIALIZED	Card Issuer / KMC Admin	(KMC)d (Table 12)
			Supplementary SD (SSD)	INSTALLED SELECTABLE	The Security Domain can only be use populated (PERSONALIZED). In these Domain is used for the Card Content M actions are consistent with the	states, the Issuer Security lanagement. The possible
				PERSONALIZED	Application Provider	(AMK)d (Table 12)

Table 11: Composite Product Integration – Administrators

@ OT 2017 PUBLIC 45/228



The Card Manufacturer is the entity responsible for producing smart cards on behalf of the Card Issuer. This entity manages applications through a secure communication channel with the card until the card manager is initialized (OP_READY state). It is in charge of:

- Authentication,
- configuring the Javacard Platform Embedded Software by writing the User Data (in clear or encrypted),
- loading securely Supplement for Javacard Platform Embedded Software (patch code developed in Phase 1) in volatile memory (EEPROM),
- activating Load Files from immutable persistent memory (ROM),
- o instantiating the Card Manager and populating the initialization key (ISK),
- Card Content Management,
- Switching the Card Life Cycle from Pre_production to OP_READY.

The <u>Card Issuer</u> is the entity that owns the card and is ultimately responsible for the behaviour of the card. It is initially the only entity authorized to manage applications through a secure communication channel with the card. According to the secret managed by the Card Issuer, we separate this entity in several:

- Card Issuer / ISK Admin (this entity replaces Card Manufacturer)
- o Card Issuer / KMC Admin (this entity replaces the Card Issuer / ISK Admin)

Each one is in charge of:

- o Authentication,
- Card Content Management,
- Card Life Cycle administration.

The <u>Application Provider</u> personalizes their applications and Security Domains (SSD) in a confidential manner. It has Security Domain keysets enabling them to be authenticated to the corresponding Security Domain and to establish a trusted channel between the TOE and an external trusted device. These Security Domain final keysets are not known by the Card issuer. The Application Provider is in charge of:

- o Authentication,
- Providing the Load Files,
- Personalizing the SSD associated (if required by the Application Provider).

The **Application Administrator** is in charge of:

Personalizing the application.

@ OT 2017 PUBLIC 46/228



The table below summarizes the secret used by the administrators during this phase.

Secret Name	Definition
MSK	Manufacturer MSK shared between the the Card Manufacturer and the Card Issuer and protects the card from any entity besides the Card Manufacturer and the Card Issuer.
(ISK)d	First key-set if the Card Issuer to protect the card during the transport if this step of personalisation is shared by two entities.
(KMC)d	Initial key-set of the Card Issuer that ensures mutual authentication, provides command integrity during the Secure Channel initiation and provides confidentiality for keys within Secure Channel session.
(AMK)d	Application Key-set that ensures mutual authentication, provides command integrity during the Secure Channel initiation and provides confidentiality for keys within Secure Channel session.
Kdap	This key ensures that application code being loaded to the card has been verified by the Controlling Authority or the Application Provider.

Table 12: Composite Product Integration – Keysets

3.6.7 Phase 6: Composite Product Personalisation

3.6.7.1 Description

The Card Life Cycle states defined in this phase are INITIALIZED and then SECURED. These states allow the Card Content Management. According to the "Environment & Roles", the applets already instantiated may be personalized. Additional Load Files may be loaded. The applets may be instantiated and personalized.

At the end of this phase:

 Card Life Cycle state is SECURED the Security Domain Mandated DAP is fully operational (PERSONALIZED) and protects the Load File loading during Phase 7.

@ OT 2017 PUBLIC 47/228



3.6.7.2 Environment & Roles

The Composite Product described in this document is personalized in places under the control of administrators.

Phase	Phase Name	Card life cycle	Target Selected Target State	Target State	Authentication	
1 11430	T Hase Name	state	ranger concered	raiger orace	Administrator	Secret
		INITIALIZED	Issuer SD (ISD)	INITIALIZED	Card Issuer / KMC Admin	(KMC)d (Table 14)
			Supplementary SD (SSD)	INSTALLED SELECTABLE	The Security Domain can only be use populated (PERSONA In these states, the Issuer Security Do Content Management. The possible action of ISI	ALIZED). main is used for the Card ons are consistent with the
6	Composite Product Personalisation			PERSONALIZED	Application Provider	(AMK)d (Table 14)
		SECURED	Issuer SD (ISD)	SECURED	Card Issuer / CMK Admin	(CMK)d (Table 14)
			Supplementary SD (SSD)	INSTALLED SELECTABLE	The Security Domain can only be use populated (PERSONA In these states, the Issuer Security Do Content Management. The possible action of ISI	ALIZED). main is used for the Card ons are consistent with the
					PERSONALIZED	Application Provider

Table 13: Composite Product Personalisation – Administrators

@ OT 2017 PUBLIC 48/228



The <u>Card Issuer</u> is the entity that owns the card and is ultimately responsible for the behaviour of the card. It is an entity authorized to manage applications through a secure communication channel with the card. According to the secret managed by the Card Issuer, we separate this entity in several:

- Card Issuer / KMC Admin
- o Card Issuer / CMK Admin (this entity replaces the Card Issuer / KMC Admin)

Each one is in charge of:

- o Authentication,
- Card Content Management,
- Card Life Cycle administration.

The <u>Application Provider</u> personalizes their applications and Security Domains (SSD) in a confidential manner. It has Security Domain keysets enabling them to be authenticated to the corresponding Security Domain and to establish a trusted channel between the TOE and an external trusted device. These Security Domain keysets are not known by the Card issuer. The Application Provider is in charge of:

- Authentication,
- Providing and Loading the Load Files
- Personalizing the SSD associated (if required by the Application Provider).

The **Application Administrator** is in charge of:

Instantiating and personalizing the application.

The <u>Controlling Authority</u> is a trusted third party which ensures the integrity of the Load Files. This Controlling Authority gives a DAP signature for all Load Files requiring a loading during the Phase 7. Without this signature, no more Load File can be added into the card. The Controlling Authority creates the Verification Authority into the card (SSD mandated DAP initialized with Kdap).

The <u>Verification Authority</u>, trusted third party represented on the card by a SSD mandated DAP is responsible for the verification of applications signatures during the loading process. This SSD is personalized by a Controlling Authority. This SSD is protected by a keyset (AMK)d. The key verification is named Kdap. This DAP signature is optional during this phase, but becomes mandatory during the Phase 7.

@ OT 2017 PUBLIC 49/228



Secret Name	Definition
(KMC)d	Initial key-set of the Card Issuer that ensures mutual authentication, provides command integrity during the Secure Channel initiation and provides confidentiality for keys within Secure Channel session.
(AMK)d	Application Key-set that ensures mutual authentication, provides command integrity during the Secure Channel initiation and provides confidentiality for keys within Secure Channel session.
Kdap	This key ensures that application code being loaded to the card has been verified by the Controlling Authority
(CMK)d	Final key-set of the Card Issuer that ensures mutual authentication, provides command integrity during the Secure Channel initiation and provides confidentiality for keys within Secure Channel session.

Table 14: Composite Product Personalisation – Keysets

3.6.8 Phase 7: Operational Usage

3.6.8.1 Description

In this phase, the Card Life Cycle state is SECURED.

This state allows the Card Content Management. According to the "Environment & Roles", the applets may be instantiated and personalized from Load File already present or from additional Load File loaded during this phase. The applets already instantiated may be personalized.

Additional Load File may be loaded but requires a DAP Verification to ensure the Load File integrity. This verification is carried out by Security Domain Mandated DAP (see Protection Profile).

@ OT 2017 PUBLIC 50/228



3.6.8.2 Environment & Roles

The Composite Product described in this document may be personalized in unprotected environment under the control of administrators.

Phase	Phase Name	Card life cycle state	Target Selected	Target State	Authentication	
					Administrator	Secret
		Operational Usage SECURED	Issuer SD (ISD)	SECURED	Card Issuer / CMK Admin	(CMK)d (Table 16)
7	Operational Usage		Supplementary SD (SDD)	INSTALLED SELECTABLE	The Security Domain can only be use populated (PERSONALIZED). In these Domain is used for the Card Content M actions are consistent with the	states, the Issuer Security lanagement. The possible
				PERSONALIZED	Application Provider	(AMK)d (Table 16)

Table 15: Operational Usage – Administrators

@ OT 2017 PUBLIC 51/228



The <u>Card Issuer</u> is the entity that owns the card and is ultimately responsible for the behaviour of the card. It manages applications through a secure communication channel with the card by using a secret. During this phase, the Card Issuer is named:

o Card Issuer / CMK Admin

It is in charge of:

- o Authentication,
- o Card Content Management,
- Card Life Cycle administration.

The <u>Application Provider</u> personalizes their applications and Security Domains (SSD) in a confidential manner. It has Security Domain keysets enabling them to be authenticated to the corresponding Security Domain and to establish a trusted channel between the TOE and an external trusted device. These Security Domain keysets are not known by the Card issuer. The Application Provider is in charge of:

- Authentication,
- Providing and Loading Load Files including the DAP signature (from the Controlling Authority). The Verification Authority ensures the verification of the DAP signature.
- o Instantiating and personalizing the SSD associated (if required).

The **Application Administrator** is in charge of:

o Instantiating and personalizing the application.

The <u>Controlling Authority</u> is a trusted third party which ensures the integrity of the Load Files. This Controlling Authority gives a DAP signature for all Load Files requiring a loading during this phase. Without this signature, no Load File can be added into the card. The Controlling Authority creates the Verification Authority into the card (SSD mandated DAP initialized with Kdap).

The <u>Verification Authority</u>, trusted third party represented on the card by a SSD mandated DAP is responsible for the verification of applications signatures during the loading process. This SSD is in the state PERSONALIZED (keyset and Kdap initialized). This DAP signature is mandatory during this phase for loading all new Load Files.

Keyset Name	Definition
(AMK)d	Application Key-set that ensures mutual authentication, provides command integrity during the Secure Channel initiation and provides confidentiality for keys within Secure Channel session.
Kdap	This key ensures that application code being loaded to the card has been verified by the Controlling Authority

@ OT 2017 PUBLIC 52/228



Final key-set of the Card Issuer that ensures mutual authentication, provides command integrity during the Secure Channel initiation and provides
confidentiality for keys within Secure Channel session.

Table 16: Operational Usage – Keysets

3.7 Software Components Life Cycle

3.7.1 Card Life Cycle

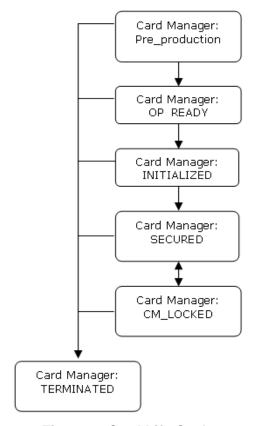


Figure 3: Card Life Cycle

Pre production

This initial life state of the Card allows managing the prepersonalisation of the Javacard Platform Embedded Software up to the Card Manager Life Cycle OP_READY. During this state, the Resident Application provides a set of APDU commands which allows:

Writing User Data for configuring the Javacard Platform Embedded Software. This
configuration (by using lock mechanism) is only carried out during this state.

@ OT 2017 PUBLIC 53/228



- Writing Supplement for Javacard Platform Embedded Software (patch code). It is developed at Oberthur Technologies premises (Phase 1), delivered and loaded securely in volatile memory (EEPROM) during the Composite Product Integration (Phase 5). The security of this loading is fully enforced by technical measures provided by the TOE, and evaluated by the ITSEF. This task is only carried out during this state.
- Activating Load Files from immutable persistent memory (ROM). This task is only carried out during this state.
- Loading Load Files from mutable persistent memory (EEPROM).
- Instantiating the Issuer Security Domain (Card Manager). Only one ISD is available by card.
- Populating with initialization key (ISK) and Chip CPLC. The Card Life Cycle switchs automatically in OP_READY state when the initialization key (ISK) is populated in the ISD.

The APDU commands depend on the mutual authentication carries out (by using MSK).

The next states possible are OP_READY or TERMINATED. The transition is irreversible.

OP READY

During this life cycle state, all the basic functionalities of the runtime environment are available and the Card Manager is ready to receive, execute and respond to APDU commands. During this state, a new keyset have to be loaded before switching to INITIALIZED life state.

The card is assumed to have the following functionalities in the OP_READY state:

- The runtime environment is ready for execution.
- o An Initialization key is available within the Card Manager.
- o Card Content Management operations are supported.
- Post-issuance personalisation of applets belonging to the Card Issuer can be carried out via the Card Manager.

The next states possible are INITIALIZED or TERMINATED. The transition is irreversible.

INITIALIZED

This life state is an administrative card production state. Most of the personalisation of the Card Manager is performed when entering in this state.

The card is assumed to have the following functionalities in the INITIALIZED state:

- o The runtime environment is ready for execution.
- o A keyset is available within the Card Manager.
- Card Content Management operations are supported.
- Post-issuance personalisation of applets belonging to the Card Issuer can be carried out via the Card Manager.

The next states possible are SECURED or TERMINATED. The transition is irreversible.

@ OT 2017 PUBLIC 54/228



SECURED

The Card life cycle state SECURED is the normal operating life cycle state of the card after issuance. This state is the indicator for the Card Manager to enforce the Card Issuer's security policies related to post-issuance card behaviour such as applet loading and activation.

The card is assumed to have the following functionality in the state SECURED:

- The Card Manager contains all necessary key sets and security elements for full functionality.
- Card Issuer initiated card content changes can be carried out through the Card Manager.
- o Card Content Management operations are supported.
- Post-issuance personalisation of applets belonging to the Card Issuer can be carried out via the Card Manager.

The next states possible are CM_LOCKED or TERMINATED.

The transition in the TERMINATED state is irreversible.

CM LOCKED

The state CM_LOCKED is used to instruct the Card Manager to temporarily disable all applets on the card except for the Card Manager. This state is created to give the Card Issuer the ability to temporarily disable functionality of the card on detection of security threats (either internal or external to the card).

Setting the Card Manager to this state implies that the card will no longer work, except via the Card Manager which is controlled by the Card Issuer. No Card Content Management operation is possible.

The next states possible are SECURED or TERMINATED.

The transition in the TERMINATED state is irreversible.

TERMINATED

The Card Manager is set to the life cycle state TERMINATED to permanently disable all card functionalities including the functionality of the Card Manager itself. This state is created as a mechanism for the Card Issuer to logically 'destroy' the card for such reasons as the detection of a severe security threat or upon expiration of the card.

Only GET DATA (CPLC) command is available. No Card Content Management operation is possible.

The Card Manager state TERMINATED is irreversible and signals the end of the card's life cycle.

3.7.2 Security Domain Life Cycle States

@ OT 2017 PUBLIC 55/228



The Security Domain Life Cycle begins when a Security Domain is instantiated in the card. The Security Domain Life Cycle States defined by Global Platform are INSTALLED, SELECTABLE, PERSONALIZED and LOCKED. There are no proprietary Security Domain Life Cycle States.

Figure 4: Security Domain Life Cycle illustrates the state transition diagram for the Security Domain Life Cycle. This can typically be viewed as a sequential process with certain possibilities for reversing a state transition or skipping states.

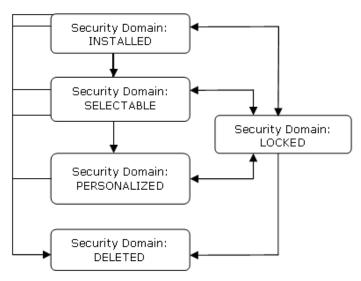


Figure 4: Security Domain Life Cycle

INSTALLED

The state INSTALLED means that the Security Domain becomes an entry in the Global Platform Registry and this entry is accessible to off-card entities authenticated by the associated Security Domain. The Security Domain is not yet available for selection. It cannot be associated with Executable Load Files or Applications yet and therefore its Security Domain services are not available to Applications.

SELECTABLE

The state SELECTABLE means that the Security Domain is able to receive commands (specifically personalisation commands) from off-card entities. As they still do not have keys, the Security Domains cannot be associated with Executable Load Files or Applications and therefore their services are not available to Applications when they are in this state. The state transition from INSTALLED to SELECTABLE is irreversible. The transition to SELECTABLE may be combined with the Security Domain installation process.

PERSONALIZED

@ OT 2017 PUBLIC 56/228



The definition of what is required for a Security Domain to transition to the state PERSONALIZED is Security Domain dependent but is intended to indicate that the Security Domain has all the necessary personalisation data and keys for full runtime functionality (i.e. usable in its intended environment). The transition from SELECTABLE to PERSONALIZED is irreversible.

In the state PERSONALIZED, the Security Domain may be associated with Applications and its services become available to these associated Applications.

LOCKED

The OPEN, the Security Domain itself, the Security Domain's associated Security Domain (if any), an Application with the Global Lock privilege or a Security Domain with the Global Lock privilege uses the state LOCKED as a security management control to prevent the selection of the Security Domain.

If the OPEN detects a threat from within the card and determines that the threat is associated with a particular Security Domain, that Security Domain may be prevented from further selection by the OPEN setting the Security Domain's Life Cycle State to LOCKED.

Alternatively, the off-card entity may determine that a particular Security Domain on the card needs to be locked for a business or security reason and may initiate the state transition via the OPEN.

Locking a Security Domain prevents this Security Domain from being associated with new Executable Load Files or Applications. In this state DAP verification, extradition and access to that Security Domain's services shall fail. In summary, if a Security Domain is in the lifecycle state LOCKED, it shall reject all received commands.

Once the Life Cycle State is LOCKED, only the Security Domain's associated Security Domain (if any), an Application with Global Lock privilege or a Security Domain with Global Lock privilege is allowed to unlock the Security Domain. The OPEN shall ensure that the Security Domain's Life Cycle returns to its previous state.

DELETED

At any point in the Security Domain Life Cycle, the OPEN may receive a request to delete a Security Domain.

The space previously used to store a physically deleted Security Domain is reclaimed and may be reused. The entry within the Global Platform Registry shall no longer be available, and the OPEN is not required to maintain a record of the deleted Security Domain's previous existence.

3.7.3 Load File Life Cycle

The Load Files Life Cycle begins when a Load File is activated from immutable persistent memory (ROM) or loaded in mutable persistent memory (EEPROM).

@ OT 2017 PUBLIC 57/228



Figure 5: Load File Life Cycle illustrates the state transition diagram for the Load File Life Cycle. This can typically be viewed as a sequential process.

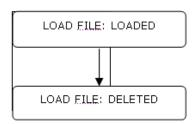


Figure 5: Load File Life Cycle

The Load Files activated (Phase 5) or loaded (Phase 5 and/or 6) must satisfy a process using the following tools:

- Compiler: software that generates machine-independent code (bytecode)
- Converter: software that preprocesses all of the Java programming language class files that make up a package, and converts the package to a standard file format for the binary compatibility of the Java Card platform (CAP file). The Converter also produces an export file.
- o Loader: software that transfers the Load File.

During the Phase 7, the TOE must prevent the installation of a package that has not been bytecode verified, or that has been modified after bytecode verification. The loading process requires adding the proof of the origin of the Load File (computed by off-card entity) and verifying it by a Security Domain with Mandated DAP privilege. The following tools are used:

- o Compiler: software that generates machine-independent code (bytecode)
- Converter: software that preprocesses all of the Java programming language class files that make up a package, and converts the package to a standard file format for the binary compatibility of the Java Card platform (CAP file). The Converter also produces an export file.
- Verifier: software that performs static checks on the bytecodes of the methods of a CAP file and generates a signature <DAPBlock>.
- Loader: software that transfers the Load File (including the <DAPBlock>).

The bytecode, CAP file, DAP Block can be generated from any software.

LOADED

The state LOADED is the initial life state just after it has been activated (from the Resident Application) or loaded (from the Resident Application or the Card Manager).

This state is independent of the visibility of the Load File (Get Status command of the Card Manager) and just depends on the presence in the Global Platform registry.

DELETED

@ OT 2017 PUBLIC 58/228



The OPEN may receive a request to delete a Load File. For Load Files in EEPROM, the space previously used to store a physically deleted Load File is reclaimed and may be reused. For Load Files in ROM, a flag definitely prohibits further use. The entry within the Global Platform Registry is also removed, and the OPEN is not required to maintain a record of the deleted Load File's previous existence.

3.7.4 Application Life Cycle

The Application Life Cycle begins when an applet is instantiated in the card. This instantiation may occur directly after loading transaction or alternatively from a Load File which is present on the card. The Application Life Cycle States defined by Global Platform are INSTALLED, SELECTABLE or LOCKED.

Figure 6: Application Life Cycle, illustrates the state transition diagram for the Application Life Cycle. This can typically be viewed as a sequential process with certain possibilities for reversing a state transition or skipping states.

In addition to these states, the Application may define its own Application dependent states. Once the Application reaches the SELECTABLE state, it is responsible for managing the next steps of its own Life Cycle. It may use any Application specific states as long as these do not conflict with the states already defined by Global Platform. The OPEN may not perform these transitions without instruction from the Application and the Application is responsible for defining state transitions and ensuring that these transitioning rules are respected.

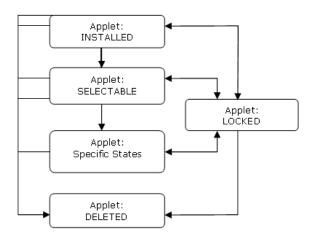


Figure 6: Application Life Cycle

INSTALLED

The INSTALLED state means that the Application executable code has been properly linked and that any necessary memory allocation has taken place. The Application becomes an entry in the Global Platform Registry and this entry is accessible to authenticated off-card

@ OT 2017 PUBLIC 59/228



entities. The Application is not yet selectable. The installation process is not intended to incorporate personalisation of the Application, which may occur as a separate step.

SELECTABLE

The SELECTABLE state implies that the applet is able to receive commands from off-card entities. The state transition from INSTALLED to SELECTABLE is irreversible. The Application shall be properly installed and functional before it may be set to the SELECTABLE state. The transition to SELECTABLE may be combined with the Application installation process. The behaviour of the Application in the SELECTABLE state is beyond the scope of this Specification.

LOCKED

The OPEN or the off-card entity authenticated by the Issuer Security Domain uses the state LOCKED as a security management control to prevent the selection, and therefore the execution, of the Application. If the OPEN detects a threat from within the card and determines that the threat is associated to a particular Application, this Application may be prevented from further selection by the OPEN setting its state to LOCKED. Alternatively, the off-card entity authenticated by the Issuer Security Domain may determine that a particular Application on the card needs to be locked for a business or security reason and may initiate the Application Life Cycle transition via the OPEN. Once the state is LOCKED, only the Issuer Security Domain is allowed to unlock the Application. The OPEN shall ensure that the Application Life Cycle returns to its previous state.

DELETED

At any point in the Application Life Cycle, the OPEN may receive a request to delete an Application. The space previously used to store a physically deleted Application is reclaimed and may be reused. The entry within the Global Platform Registry is also removed, and the OPEN is not required to maintain a record of the deleted Application's previous existence.

Application Specific Life Cycle States

These states are Application specific. The behaviour of the Applet during these states is determined by the Applet itself and is beyond the scope of this document. The OPEN does not enforce any control on Application specific Life Cycle State transitions.

@ OT 2017 PUBLIC 60/228



4 COMMON CRITERIA CONFORMANCE CLAIM

4.1 Common Criteria

This security Target claims conformance to the Common Criteria version 3.1 revision 4, with the following documents:

- [1] ""Common Criteria for information Technology Security Evaluation, Part 1: Introduction and general model", September 2012, Version 3.1 revision 4.
- [2] "Common Criteria for information Technology Security Evaluation, Part 2: Security Functional requirements", September 2012, Version 3.1 revision 4.
- [3] "Common Criteria for information Technology Security Evaluation, Part 3: Security Assurance requirements", September 2012, Version 3.1 revision 4.

The Conformance to the Common Criteria is claims as follows:

Common Criteria	Conformance rationale					
Part 1	conformance					
Part 2	Conformance to the extended part.					
rait 2	FCS_RNG.1: "Random number generation"					
	Compliant to EAL5 +, augmented with					
Part 3	- ALC_DVS.2: "Sufficiency of security measures" (highest component)					
	 AVA_VAN.5: "Advanced methodical vulnerability analysis" (highest component) 					

Table 17: CC conformance rationale

4.2 Protection Profile

This security target claims a demonstrable conformance to:

PP SUN Java Card™ System Protection Profile Open Configuration V3.0, May 2012.

The product is in conformance with the minimum assurance level EAL5+ augmented with ALC_DVS.2 and AVA_VAN.5 described in paragraph 3.2 of the Protection Profile by claiming an evaluation level EAL5+ augmented with ALC_DVS.2 and AVA_VAN.5.

4.3 Conformance claim rationale

This paragraph presents the consistency between the security target and the Java Card System Open configuration profile Protection Profile.

@ OT 2017 PUBLIC 61/228



4.3.1 TOE Type conformance

The TOE type is in conformance with the TOE type described in the protection profile. For more information on this point, please refer to chapter 2.1 of this security target.

4.3.2 SPD Statement Consistency

4.3.2.1 Assets

All assets from the protection profile are included in the security target.

The following assets have been added:

Assets	Rationale
D.CONFIG	This asset defines the elements of configuration during the prepresonalization phase
D.SENSITIVE_DATA	This asset describes the set of sensitive data to be protected
D.ARRAY	This asset describes the applets sensitive data
D.JCS_KEYS	This asset describes two cryptographic keys used during the loading of a file in the card
D.BIO	This asset describes the biometric sensitive data

NB:

D.BIO asset is already described in the protection profile in the appendix.

4.3.2.2 Threats

All threats from the protection profile are included in the security target.

Three additional threats have been added in the security target:

Threats	Rationale
T.CONFIGURATION	This threat is directly linked to D.CONFIG
T.CONF_DATA_APPLET	This threat is directly linked to D.ARRAY
T.PATCH_LOADING	This threat is directly linked to patch loading

4.3.2.3 OSPs

All the OSP from the protection profile is included in the security target, no additional OSP have been added.

@ OT 2017 PUBLIC 62/228



4.3.2.4 Assumptions

All the assumptions from the protection profile have been added in the security target, except A.DELETION.

A.DELETION has been removed from the security target because the deletion of applets is in the scope of the evaluation, as O.CARD_MANAGEMENT is an objective in this security target.

4.3.3 Objectives

4.3.3.1 Security Objectives for the TOE

All the security objectives for the TOE from the protection profile are included in the security target.

The following security objectives have been added:

Security objectives for the TOE	Rationale
O.SCP.SUPPORT	This security objective comes from a security objective for the operational environment
O.SCP.IC	This security objective comes from a security objective for the operational environment
O.SCP.RECOVERY	This security objective comes from a security objective for the operational environment
O.RESIDENT_APPLICATION	This security objective deals with the security of the resident application
O.CARD_MANAGEMENT	This security objective comes from a security objective for the operational environment
O.SECURE_COMPARE	This security objective is linked to D.ARRAY
O.PATCH_LOADING	This security objective is related to patch loading

4.3.3.2 Security Objectives for the Operational Environment

All the security objectives for the operational environment are included in the security target.

Some security objectives for the operational environment has been transformed in security objectives for the TOE, the rationale is presented in the previous chapter.

4.3.4 SFR and SARs Statements consistency

4.3.4.1 SFRs Consistency

All the SFR from the protection profile have been added in the security target.

The following SFR have been added in the security target:

@ OT 2017 PUBLIC 63/228



Additional SFR for the Card Manager

SFR	Rationale
FPT_TST.1	Initial startup test in case of future requirement
FCO_NRO.2/CM_DAP	Refinement of the requirements in terms of non-repudiation of the origin to the Card Manager during the DAP process
FIA_AFL.1/CM	Concerns applets composition evaluation
FIA_UAU.1/CM	Concerns smartcard product and composition
FIA_UAU.4/CardIssuer	Prevents from Card Issuer authentication reuse
FIA_UAU.7/CardIssuer	Defines the authentication process
FPR_UNO.1/Key_CM	Prevents from observation of import key operation
FPT_TDC.1/CM	Technical requirement for communication with another trusted IT product
FMT_SMR.2/CM	Defines several roles
FCS_COP.1/CM	Defines the Cryptographic algorithm available to the CM for the Card Issuer authentication

Additional SFR for the resident application

SFR	Rationale
FDP_ACC.2/PP	Access control policy during prepersonalisation
FDP_ACF.1/PP	Access control functions during prepersonalisation
FDP_UCT.1/PP	Precision of the prepersonalisation access control regarding inter-TSF user data confidentiality transfer protection
FDP_ITC.1/PP	Precision of the import of user data during prepersonalisation
FIA_AFL.1/PP	Precision of the authentication failures during prepersonalisation
FIA_UAU.1/PP	Precision of the user accessible functions before user authentication during prepersonalisation
FIA_UID.1/PP	Precision of the user accessible functions before user identification during prepersonalisation
FMT_MSA.1/PP	Precision of the management of the security attributes during prepersonalisation
FMT_SMF.1/PP	Precision of the specification of the management functions during prepersonalisation
FIA_ATD.1/CardManu	Precision of the user attribute during prepersonalisation
FIA_UAU.4/CardManu	Prevents from Card Manufacturer authentication reuse during prepersonalisation

@ OT 2017 PUBLIC 64/228



FIA_UAU.7/CardManu	Defines the authentication process of the Card Manufacturer during prepersonalisation
FMT_MOF.1/PP	Management of functions of the TSF during prepersonalisation, especially for the resident application
FMT_SMR.2/PP	Restrictions on security roles during prepersonalisation
FMT_MSA.3/PP	Precision of the security attribute initialization during prepersonalisation
FCS_COP.1/PP	Cryptographic operation available during prepersonalisation
FCS_CKM.4/PP	Cryptographic key destruction during prepersonalisation
FDP_UIT.1/PP	Ensures the integrity of the patch loaded
FCS_CKM.1/PP	Provides the MSK diversification
FTP_ITC.1/PP	Defines the trusted channel for the patch and locks loading
FAU_STG.2	Provides the patch identification evidence

Additional SFR for the SmartCard Platform

SFR	Rationale
FPT_PHP.3/SCP	Additional security features are added in the product, using security features of the IC
FPT_FLS.1/SCP	Technical requirement for composition
FPT_RCV.3/SCP	Additional SFR regarding operational objective on the operational environment transformed in security objectives
FPT_RCV.4/SCP	Additional SFR regarding operational objective on the operational environment transformed in security objectives
FRU_FLT.1/SCP	Additional SFR regarding operational objective on the operational environment transformed in security objectives
FCS_RNG.1/SCP	Additional SFR for RNG management
FPR_UNO.1/USE_KEY	Additional SFR for the unobservability of keys
FIA_AFL.1/PIN	Precision of the authentication failures for the PIN
FMT_MTD.2/GP_PIN	Additional SFR for the management of limits on TSF data regarding the GP PIN
FPR_UNO.1/Applet	Additional SFR for the unobservability of array comparison by applets, regarding D.ARRAY
FMT_MTD.1/PIN	Additional SFR for the management of TSF data regarding the PIN
FIA_AFL.1/GP_PIN	Precision of the authentication failures for the GP PIN

Additional SFR for the BIO

@ OT 2017 PUBLIC 65/228



SFR	Rationale
FIA_AFL.1/PIN_BIO	Precision of the authentication failures for the PIN BIO
FMT_MTD.1/PIN_BIO	Additional SFR for the management of TSF data regarding the PIN BIO

Additional SFR for the stack control

SFR	Rationale
FDP_ACC.2/RV_Stack	Access control policy for stack control
FDP_ACF.1/RV_Stack	Access control functions for stack control
FMT_MSA.1/RV_Stack	Precision of the Stack access control SFP
FMT_MSA.2/RV_Stack	Precision of the secure security attributes for stack control
FMT_MSA.3/RV_Stack	Precision of the static attribute initialization for stack control
FMT_SMF.1/RV_Stack	Specification of management functions for stack control

Additional SFR for the heap access

SFR	Rationale
FDP_ACC.2/RV_Heap	Access control policy for heap access
FDP_ACF.1/RV_Heap	Access control functions for heap access
FMT_MSA.1/RV_Heap	Precision of the heap access control SFP
FMT_MSA.2/RV_Heap	Precision of the secure security attributes for heap control
FMT_MSA.3/RV_Heap	Precision of the static attribute initialization for heap control
FMT_SMF.1/RV_Heap	Specification of management functions for heap control

Additional SFR for the transient control

SFR	Rationale
FDP_ACC.2/RV_Transient	Access control policy for transient control
FDP_ACF.1/RV_Transient	Access control functions for transient control
FMT_MSA.1/RV_Transient	Precision of the transient access control SFP
FMT_MSA.2/RV_Transient	Precision of the secure security attributes for transient control
FMT_MSA.3/RV_Transient	Precision of the static attribute initialization for transient control
FMT_SMF.1/RV_Transient	Specification of management functions for transient control

@ OT 2017 PUBLIC 66/228



5 SECURITY ASPECTS

This chapter describes the main security issues of the Java Card System and its environment addressed in this Security Target, called "security aspects", in a CC-independent way. In addition to this, they also give a semi-formal framework to express the CC security environment and objectives of the TOE. They can be instantiated as assumptions, threats, objectives (for the TOE and the environment) or organizational security policies.

For instance, we will define hereafter the following aspect:

#.OPERATE (1) The TOE must ensure continued correct operation of its security functions. (2) The TOE must also return to a well-defined valid state before a service request in case of failure during its operation.

TSFs must be continuously active in one way or another; this is called "OPERATE". The Security Target may include an assumption, called "A.OPERATE", stating that it is assumed that the TOE ensures continued correct operation of its security functions, and so on. However, it may also include a threat, called "T.OPERATE", to be interpreted as the negation of the statement #.OPERATE. In this example, this amounts to stating that an attacker may try to circumvent some specific TSF by temporarily shutting it down. The use of "OPERATE" is intended to ease the understanding of this document.

This section presents security aspects that will be used in the remainder of this document. Some being quite general, we give further details, which are numbered for easier cross-reference within the document. For instance, the two parts of #.OPERATE, when instantiated with an objective "O.OPERATE", may be met by separate SFRs in the rationale. The numbering then adds further details on the relationship between the objective and those SFRs.

5.1 Confidentiality

#.CONFID-APPLI-DATA:

Application data must be protected against unauthorized disclosure. This concerns logical attacks at runtime in order to gain read access to other application's data.

#.CONFID-JCS-CODE:

Java Card System code must be protected against unauthorized disclosure. Knowledge of the Java Card System code may allow bypassing the TSF. This concerns logical attacks at runtime in order to gain a read access to executable code, typically by executing an

@ OT 2017 PUBLIC 67/228



application that tries to read the memory area where a piece of Java Card System code is stored.

#.CONFID-JCS-DATA:

Java Card System data must be protected against unauthorized disclosure. This concerns logical attacks at runtime in order to gain a read access to Java Card System data. Java Card System data includes the data managed by the Java Card RE, the Java Card VM and the internal data of Java Card platform API classes as well.

5.2 Integrity

#.INTEG-APPLI-CODE:

Application code must be protected against unauthorized modification. This concerns logical attacks at runtime in order to gain write access to the memory zone where executable code is stored. In post-issuance application loading, this threat also concerns the modification of application code in transit to the card.

#.INTEG-APPLI-DATA:

Application data must be protected against unauthorized modification. This concerns logical attacks at runtime in order to gain unauthorized write access to application data. In post-issuance application loading, this threat also concerns the modification of application data contained in a package in transit to the card. For instance, a package contains the values to be used for initializing the static fields of the package.

#.INTEG-JCS-CODE:

Java Card System code must be protected against unauthorized modification. This concerns logical attacks at runtime in order to gain write access to executable code.

#.INTEG-JCS-DATA:

Java Card System data must be protected against unauthorized modification. This concerns logical attacks at runtime in order to gain write access to Java Card System data. Java Card System data includes the data managed by the Java Card RE, the Java Card VM and the internal data of Java Card API classes as well.

5.3 Unauthorized executions

#.EXE-APPLI-CODE:

Application (byte)code must be protected against unauthorized execution. This concerns (1) invoking a method outside the scope of the accessibility rules provided by the access modifiers of the Java programming language ([JAVASPEC], §6.6); (2) jumping inside a

@ OT 2017 PUBLIC 68/228



method fragment or interpreting the contents of a data memory area as if it was executable code; (3) unauthorized execution of a remote method from the CAD.

#.EXE-JCS-CODE:

Java Card System bytecode must be protected against unauthorized execution. Java Card System bytecode includes any code of the Java Card RE or API. This concerns (1) invoking a method outside the scope of the accessibility rules provided by the access modifiers of the Java programming language([JAVASPEC], §6.6); (2) jumping inside a method fragment or interpreting the contents of a data memory area as if it was executable code. Note that execute access to native code of the Java Card System and applications is the concern of #.NATIVE.

#.FIREWALL:

The Firewall shall ensure controlled sharing of class instances, and isolation of their data and code between packages (that is, controlled execution contexts) as well as between packages and the JCRE context. An applet shall not read, write, compare a piece of data belonging to an applet that is not in the same context, or execute one of the methods of an applet in another context without its authorization.

#.NATIVE:

Because the execution of native code is outside of the JCS TSF scope, it must be secured so as to not provide ways to bypass the TSFs of the JCS. Loading of native code, which is as well outside those TSFs, is submitted to the same requirements. Should native software be privileged in this respect, exceptions to the policies must include a rationale for the new security framework they introduce.

5.4 Bytecode verification

#.VERIFICATION

Bytecode must be verified prior to being executed. Bytecode verification includes (1) how well-formed CAP file is and the verification of the typing constraints on the bytecode, (2) binary compatibility with installed CAP files and the assurance that the export files used to check the CAP file correspond to those that will be present on the card when loading occurs.

5.4.1 CAP file verification

Bytecode verification includes checking at least the following properties: (3) bytecode instructions represent a legal set of instructions used on the Java Card platform; (4) adequacy of bytecode operands to bytecode semantics; (5) absence of operand stack overflow/underflow; (6) control flow confinement to the current method (that is, no control

@ OT 2017 PUBLIC 69/228



jumps to outside the method); (7) absence of illegal data conversion and reference forging; (8) enforcement of the private/public access modifiers for class and class members; (9) validity of any kind of reference used in the bytecodes (that is, any pointer to a bytecode, class, method, object, local variable, etc actually points to the beginning of piece of data of the expected kind); (10) enforcement of rules for binary compatibility (full details are given in [R8], [R42], [R43]). The actual set of checks performed by the verifier is implementation-dependent, but shall at least enforce all the "must clauses" imposed in [R8] on the bytecodes and the correctness of the CAP files' format.

As most of the actual Java Card VMs do not perform all the required checks at runtime, mainly because smart cards lack memory and CPU resources, CAP file verification prior to execution is mandatory. On the other hand, there is no requirement on the precise moment when the verification shall actually take place, as far as it can be ensured that the verified file is not modified thereafter. Therefore, the bytecodes can be verified either before the loading of the file on to the card or before the installation of the file in the card or before the execution, depending on the card capabilities, in order to ensure that each bytecode is valid at execution time. This Security Target assumes bytecode verification is performed off-card.

Another important aspect to be considered about bytecode verification and application downloading is, first, the assurance that every package required by the loaded applet is indeed on the card, in a binary-compatible version (binary compatibility is explained in [R8] §4.4), second, that the export files used to check and link the loaded applet have the corresponding correct counterpart on the card.

5.4.2 Integrity and authentication

Verification off-card is useless if the application package is modified afterwards. The usage of cryptographic certifications coupled with the verifier in a secure module is a simple means to prevent any attempt of modification between package verification and package installation. Once a verification authority has verified the package, it signs it and sends it to the card. Prior to the installation of the package, the card verifies the signature of the package, which authenticates the fact that it has been successfully verified. In addition to this, a secured communication channel is used to communicate into the card, ensuring that no modification has been performed on it.

Alternatively, the card itself may include a verifier and perform the checks prior to the effective installation of the applet or provide means for the bytecodes to be verified dynamically.

5.4.3 Linking and authentication

@ OT 2017 PUBLIC 70/228



Beyond functional issues, the installer ensures at least a property that matters for security: the loading order shall guarantee that each newly loaded package references only packages that have been already loaded on the card. The linker can ensure this property because the Java Card platform does not support dynamic downloading of classes.

5.5 Card management

#.CARD_MANAGEMENT:

(1) The card manager (CM) shall control the access to card management functions such as the installation, update or deletion of applets. (2) The card manager shall implement the card issuer's policy on the card.

#.INSTALL:

(1) The TOE must be able to return to a safe and consistent state when the installation of a package or an applet fails or be cancelled (whatever the reasons). (2) Installing an applet must have no effect on the code and data of already installed applets. The installation procedure should not be used to bypass the TSFs. In short, it is an atomic operation, free of harmful effects on the state of the other applets. (3) The procedure of loading and installing a package shall ensure its integrity and authenticity.

#.SID:

(1) Users and subjects of the TOE must be identified. (2) The identity of sensitive users and subjects associated with administrative and privileged roles must be particularly protected; this concerns the Java Card RE, the applets registered on the card, and especially the default applet and the currently selected applet (and all other active applets in Java Card System 2.2.x). A change of identity, especially standing for an administrative role (like an applet impersonating the Java Card RE), is a severe violation of the Security Functional Requirements (SFR). Selection controls the access to any data exchange between the TOE and the CAD and therefore, must be protected as well. The loading of a package or any exchange of data through the APDU buffer (which can be accessed by any applet) can lead to disclosure of keys, application code or data, and so on.

#OBJ-DELETION:

(1) Deallocation of objects should not introduce security holes in the form of references pointing to memory zones that are not longer in use, or have been reused for other purposes. Deletion of collection of objects should not be maliciously used to circumvent the TSFs. (2) Erasure, if deemed successful, shall ensure that the deleted class instance is no longer accessible.

#DELETION:

(1) Deletion of installed applets (or packages) should not introduce security holes in the form of broken references to garbage collected code or data, nor should they alter integrity or

@ OT 2017 PUBLIC 71/228



confidentiality of remaining applets. The deletion procedure should not be maliciously used to bypass the TSFs. (2) Erasure, if deemed successful, shall ensure that any data owned by the deleted applet is no longer accessible (shared objects shall either prevent deletion or be made inaccessible). A deleted applet cannot be selected or receive APDU commands. Package deletion shall make the code of the package no longer available for execution. (3) Power failure or other failures during the process shall be taken into account in the implementation so as to preserve the SFRs. This does not mandate, however, the process to be atomic. For instance, an interrupted deletion may result in the loss of user data, as long as it does not violate the SFRs.

The deletion procedure and its characteristics (whether deletion is either physical or logical, what happens if the deleted application was the default applet, the order to be observed on the deletion steps) are implementation-dependent. The only commitment is that deletion shall not jeopardize the TOE (or its assets) in case of failure (such as power shortage). Deletion of a single applet instance and deletion of a whole package are functionally different operations and may obey different security rules. For instance, specific packages can be declared to be undeletable (for instance, the Java Card API packages), or the dependency between installed packages may forbid the deletion (like a package using super classes or super interfaces declared in another package).

5.6 Services

#.ALARM:

The TOE shall provide appropriate feedback upon detection of a potential security violation. This particularly concerns the type errors detected by the bytecode verifier, the security exceptions thrown by the Java Card VM, or any other security-related event occurring during the execution of a TSF.

#.OPERATE:

(1) The TOE must ensure continued correct operation of its security functions. (2) In case of failure during its operation, the TOE must also return to a well-defined valid state before the next service request.

#.RESOURCES:

The TOE controls the availability of resources for the applications and enforces quotas and limitations in order to prevent unauthorized denial of service or malfunction of the TSFs. This concerns both execution (dynamic memory allocation) and installation (static memory allocation) of applications and packages.

#.CIPHER:

The TOE shall provide a means to the applications for ciphering sensitive data, for instance, through a programming interface to low-level, highly secure cryptographic services. In

@ OT 2017 PUBLIC 72/228



particular, those services must support cryptographic algorithms consistent with cryptographic usage policies and standards.

#.KEY-MNGT:

The TOE shall provide a means to securely manage cryptographic keys. This includes: (1) Keys shall be generated in accordance with specified cryptographic key generation algorithms and specified cryptographic key sizes, (2) Keys must be distributed in accordance with specified cryptographic key distribution methods, (3) Keys must be initialized before being used, (4) Keys shall be destroyed in accordance with specified cryptographic key destruction methods.

#.PIN-MNGT:

The TOE shall provide a means to securely manage PIN objects. This includes: (1) Atomic update of PIN value and try counter, (2) No rollback on the PIN-checking function, (3) Keeping the PIN value (once initialized) secret (for instance, no clear-PIN-reading function), (4) Enhanced protection of PIN's security attributes (state, try counter...) in confidentiality and integrity.

#.SCP:

The smart card platform must be secure with respect to the SFRs. Then: (1) After a power loss, RF signal loss or sudden card removal prior to completion of some communication protocol, the SCP will allow the TOE on the next power up to either complete the interrupted operation or revert to a secure state. (2) It does not allow the SFRs to be bypassed or altered and does not allow access to other low-level functions than those made available by the packages of the Java Card API. That includes the protection of its private data and code (against disclosure or modification) from the Java Card System. (3) It provides secure lowlevel cryptographic processing to the Java Card System. (4) It supports the needs for any update to a single persistent object or class field to be atomic, and possibly a low-level transaction mechanism. (5) It allows the Java Card System to store data in "persistent technology memory" or in volatile memory, depending on its needs (for instance, transient objects must not be stored in non-volatile memory). The memory model is structured and allows for low-level control accesses (segmentation fault detection). (6) It safely transmits low-level exceptions to the TOE (arithmetic exceptions, checksum errors), when applicable. Finally, itis required that (7) the IC is designed in accordance with a well-defined set of policies and standards (for instance, those specified in [R24]), and will be tamper resistant to actually prevent an attacker from extracting or altering security data (like cryptographic keys) by using commonly employed techniques (physical probing and sophisticated analysis of the chip). This especially matters to the management (storage and operation) of cryptographic keys.

#.TRANSACTION:

@ OT 2017 PUBLIC 73/228



The TOE must provide a means to execute a set of operations atomically. This mechanism must not jeopardise the execution of the user applications. The transaction status at the beginning of an applet session must be closed (no pending updates).

@ OT 2017 PUBLIC 74/228



6 SECURITY PROBLEM DEFINITION

6.1 Assets

Assets are security-relevant elements to be directly protected by the TOE. Confidentiality of assets is always intended with respect to un-trusted people or software, as various parties are involved during the first stages of the smart card product life-cycle; details are given in threats hereafter.

Assets may overlap, in the sense that distinct assets may refer (partially or wholly) to the same piece of information or data. For example, a piece of software may be either a piece of source code (one asset) or a piece of compiled code (another asset), and may exist in various formats at different stages of its development (digital supports, printed paper). This separation is motivated by the fact that a threat may concern one form at one stage, but be meaningless for another form at another stage.

The assets to be protected by the TOE are listed below. They are grouped according to whether it is data created by and for the user (User data) or data created by and for the TOE (TSF data). For each asset it is specified the kind of dangers that weigh on it.

6.1.1 User data

D.APP_CODE

The code of the applets and libraries loaded on the card.

To be protected from unauthorized modification.

D.APP C DATA

Confidential sensitive data of the applications, like the data contained in an object, a static field of a package, a local variable of the currently executed method, or a position of the operand stack.

To be protected from unauthorized disclosure.

D.APP_I_DATA

Integrity sensitive data of the applications, like the data contained in an object, a static field of a package, a local variable of the currently executed method, or a position of the operand stack.

To be protected from unauthorized modification.

D.APP_KEYs

Cryptographic keys owned by the applets.

To be protected from unauthorized disclosure and modification.

D.PIN

Any end-user's PIN.

To be protected from unauthorized disclosure and modification.

@ OT 2017 PUBLIC 75/228



6.1.2 TSF data

D.API DATA

Private data of the API, like the contents of its private fields.

To be protected from unauthorized disclosure and modification.

D.CRYPTO

Cryptographic data used in runtime cryptographic computations, like a seed used to generate a key.

To be protected from unauthorized disclosure and modification.

D.JCS_CODE

The code of the Java Card System.

To be protected from unauthorized disclosure and modification.

D.JCS DATA

The internal runtime data areas necessary for the execution of the Java Card VM, such as, for instance, the frame stack, the program counter, the class of an object, the length allocated for an array, any pointer used to chain data-structures.

To be protected from unauthorized disclosure or modification.

D.SEC DATA

The runtime security data of the Java Card RE, like, for instance, the AIDs used to identify the installed applets, the currently selected applet, the current context of execution and the owner of each object.

To be protected from unauthorized disclosure and modification.

6.1.3 Additional assets

D.CONFIG

The configuration DATA are put at prepersonalisation phase. These elements of configuration have to be loaded securely. To be protected from unauthorized disclosure or modification.

D.SENSITIVE_DATA

The other sensitive data are grouped in the same D.Sensitive Data. The list is presented below:

- o D.NB_AUTHENTIC: Number of authentications. This number is specified in the SFR
- o D.NB_REMAINTRYOWN: Number of remaining tries for owner PIN. This number is specified in the SFR
- o D.NB_REMAINTRYGLB: Number of remaining tries for a global PIN. This number is specified in the SFR
- ASG.CARDREG: Card registry (AS.APID: Applet Identifier (AID), AS.CMID: Card Manager ID (AID))

@ OT 2017 PUBLIC 76/228



- o ASG.APPRIV: Applet privileges group (Card Manager lock privilege, Card terminate privilege, Default selected privilege, PIN change privilege, Security Domain privilege, Security Domain with DAP verification privilege, Security Domain with Mandated DAP verification privilege)
- o AS.AUTH_MSK_STATUS: Authentication MSK Status
- o AS.AUTH CM STATUS: Authentication CM Status
- o AS.CMLIFECYC: Card life cycle state
- o AS.MSKKEY: MSK (Manufacturer Secret Key)
- o AS.SECURITY_LEVEL: Security levels of a Secure Channel (Confidentiality, Integrity or both) To be protected from unauthorized disclosure and modification.
- o D.NB_REMAINTRYOTPINBIO: Number of remaining tries for PIN BIO object. This number is specified by the applet.
- o D.TRESHOLDOTPINBIO: Threshold value used for Match On Card comparison. This value is specified by the applet.

D.ARRAY

Applets are enabled to store confidential data. To be protected from unauthorized disclosure and modification.

D.BIO

Any biometric template.

To be protected from unauthorized disclosure and modification.

Application note:

This asset is similar to D.PIN asset. The handling of D.BIO is performed in the same way than D.PIN. The same objectives (for the conformity, we added the O.BIO-MNGT, issued from appendix 2, chapter2), threats, SFR and others relevant security elements applicable to D.PIN are applicable to D.BIO.

D.JCS KEYS

AS.KEYSET_VERSION and AS.KEYSET_Value Cryptographic keys used when loading a file into the card. To be protected from unauthorized disclosure and modification.

6.2 Users / Subjects

6.2.1 Additional Users / Subjects

S.RESIDENT APPLICATION

The resident application

R.personaliser

Card Issuer or card Manufacturer

R.Prepersonaliser

Card manufacturer

@ OT 2017 PUBLIC 77/228



U.Card Issuer

The Card Issuer is the entity that own the card and is ultimately responsible for the behaviour of the card. It is initially the only entity authorized to manage applications through a secure communication channel with the card.

U.Card Manufacturer

The Card Manufacturer is the entity responsible for producing smart cards on behalf of the Card Issuer.

6.2.2 Miscellaneous

S.ADEL

The applet deletion manager which also acts on behalf of the card issuer. It may be an applet ([R7], §11), but its role asks anyway for a specific treatment from the security viewpoint. This subject is unique and is involved in the ADEL security policy defined in §7.1.3.1.

S.APPLET

Any applet instance.

S.BCV

The bytecode verifier (BCV), which acts on behalf of the verification authority who is in charge of the bytecode verification of the packages. This subject is involved in the PACKAGE LOADING security policy

S.CAD

The CAD represents the actor that requests, by issuing commands to the card, for RMI services. It also plays the role of the off-card entity that communicates with the S.INSTALLER.

S.INSTALLER

The installer is the on-card entity which acts on behalf of the card issuer. This subject is involved in the loading of packages and installation of applets.

S.JCRE

The runtime environment under which Java programs in a smart card are executed.

S.JCVM

The bytecode interpreter that enforces the firewall at runtime.

S.LOCAL

Operands stack of a JCVM frame, or local variable of a JCVM frame containing an object or an array of references.

S.MEMBER

@ OT 2017 PUBLIC 78/228



Any object's field, static field or array position.

S.PACKAGE

A package is a namespace within the Java programming language that may contain classes and interfaces, and in the context of Java Card technology, it defines either a user library, or one or several applets.

S.TOE

Source code.

6.3 Threats

This section introduces the threats to the assets against which specific protection within the TOE or its environment is required. Several groups of threats are distinguished according to the configuration chosen for the TOE and the means used in the attack. The classification is also inspired by the components of the TOE that are supposed to counter each threat.

6.3.1 CONFIDENTIALITY

T.CONFID-APPLI-DATA

The attacker executes an application to disclose data belonging to another application. See #.CONFID-APPLI-DATA for details.

Directly threatened asset(s): D.APP_C_DATA, D.PIN and D.APP_KEYs, D.BIO.

T.CONFID-JCS-CODE

The attacker executes an application to disclose the Java Card System code. See #.CONFID-JCS-CODE for details.

Directly threatened asset(s): D.JCS_CODE.

T.CONFID-JCS-DATA

The attacker executes an application to disclose data belonging to the Java Card System. See #.CONFID-JCS-DATA for details.

Directly threatened asset(s): D.API_DATA, D.SEC_DATA, D.JCS_DATA, D.CRYPTO and D.JCS_KEYS.

6.3.2 INTEGRITY

T.INTEG-APPLI-CODE

The attacker executes an application to alter (part of) its own code or another application's code. See #.INTEG-APPLI-CODE for details.

Directly threatened asset(s): D.APP_CODE.

T.INTEG-APPLI-CODE.LOAD

The attacker modifies (part of) its own or another application code when an application package is transmitted to the card for installation. See #.INTEG-APPLI-CODE for details.

@ OT 2017 PUBLIC 79/228



Directly threatened asset(s): D.APP_CODE.

T.INTEG-APPLI-DATA

The attacker executes an application to alter (part of) another application's data. See #.INTEG-APPLI-DATA for details.

Directly threatened asset(s): D.APP_I_DATA, D.PIN, D.BIO and D.APP_KEYs.

T.INTEG-APPLI-DATA.LOAD

The attacker modifies (part of) the initialization data contained in an application package when the package is transmitted to the card for installation. See #.INTEG-APPLI-DATA for details.

Directly threatened asset(s): D.APP_I_DATA and D_APP_KEY.

T.INTEG-JCS-CODE

The attacker executes an application to alter (part of) the Java Card System code. See #.INTEG-JCS-CODE for details.

Directly threatened asset(s): D.JCS CODE.

T.INTEG-JCS-DATA

The attacker executes an application to alter (part of) Java Card System or API data. See #.INTEG-JCS-DATA for details.

Directly threatened asset(s): D.API_DATA, D.SEC_DATA, D.JCS_DATA, D.JCS_KEYS and D.CRYPTO.

Other attacks are in general related to one of the above, and aimed at disclosing or modifying on-card information. Nevertheless, they vary greatly on the employed means and threatened assets, and are thus covered by quite different objectives in the sequel. That is why a more detailed list is given hereafter.

6.3.3 IDENTITY USURPATION

T.SID.1

An applet impersonates another application, or even the Java Card RE, in order to gain illegal access to some resources of the card or with respect to the end user or the terminal. See #.SID for details.

Directly threatened asset(s): D.SEC_DATA (other assets may be jeopardized should this attack succeed, for instance, if the identity of the JCRE is usurped), D.PIN, D.BIO, D.JCS_KEYS and D.APP_KEYs.

T.SID.2

The attacker modifies the TOE's attribution of a privileged role (e.g. default applet and currently selected applet), which allows illegal impersonation of this role. See #.SID for further details.

Directly threatened asset(s): D.SEC_DATA (any other asset may be jeopardized should this attack succeed, depending on whose identity was forged).

@ OT 2017 PUBLIC 80/228



6.3.4 UNAUTHORIZED EXECUTION

T.EXE-CODE.1

An applet performs an unauthorized execution of a method. See #.EXE-JCS-CODE and #.EXE-APPLI-CODE for details.

Directly threatened asset(s): D.APP_CODE.

T.EXE-CODE.2

An applet performs an execution of a method fragment or arbitrary data. See #.EXE-JCS-CODE and #.EXE-APPLI-CODE for details.

Directly threatened asset(s): D.APP_CODE.

T.NATIVE

An applet executes a native method to bypass a TOE Security Function such as the firewall. See #.NATIVE for details.

Directly threatened asset(s): D.JCS_DATA.

6.3.5 DENIAL OF SERVICE

T.RESOURCES

An attacker prevents correct operation of the Java Card System through consumption of some resources of the card: RAM or NVRAM. See #.RESOURCES for details.

Directly threatened asset(s): D.JCS_DATA.

6.3.6 CARD MANAGEMENT

T.DELETION

The attacker deletes an applet or a package already in use on the card, or uses the deletion functions to pave the way for further attacks (putting the TOE in an insecure state). See #.DELETION for details).

Directly threatened asset(s): D.SEC_DATA and D.APP_CODE.

T.INSTALL

The attacker fraudulently installs post-issuance of an applet on the card. This concerns either the installation of an unverified applet or an attempt to induce a malfunction in the TOE through the installation process. See #.INSTALL for details.

Directly threatened asset(s): D.SEC_DATA (any other asset may be jeopardized should this attack succeed, depending on the virulence of the installed application).

6.3.7 SERVICES

T.OBJ-DELETION

The attacker keeps a reference to a garbage collected object in order to force the TOE to execute an unavailable method, to make it to crash, or to gain access to a memory containing data that is now being used by another application. See #.OBJ-DELETION for further details.

Directly threatened asset(s): D.APP_C_DATA, D.APP_I_DATA and D.APP_KEYs.

@ OT 2017 PUBLIC 81/228



6.3.8 MISCELLANEOUS

T.PHYSICAL

The attacker discloses or modifies the design of the TOE, its sensitive data or application code by physical (opposed to logical) tampering means. This threat includes IC failure analysis, electrical probing, unexpected tearing, and DPA. That also includes the modification of the runtime execution of Java Card System or SCP software through alteration of the intended execution order of (set of) instructions through physical tampering techniques.

This threatens all the identified assets.

This threat refers to the point (7) of the security aspect #.SCP, and all aspects related to confidentiality and integrity of code and data.

6.3.9 Additional threats

T.CONFIGURATION

The attacker tries to observe or modify configuration information exchanged between the TOE and its environnment. The TOE in this phase must protect itself from modification or theft. Even the field is protected by assurance measures, each operations realised in this phase has to be protected.

T.CONF_DATA_APPLET

The attacker tries to observe the operation of comparison between two byte arrays in order to catch confidential information manipulated.

T.PATCH LOADING

The attacker tries to avoid the loading of a genuine patch, alter a patch (during loading or once loaded), or to exploit the patch loading mechanism to load unauthenticated code on the TOE, in order to get access to the assets, the TSF data or the TOE user data, or to modify the TSF.

6.4 Organisational Security Policies

This section describes the organizational security policies to be enforced with respect to the TOE environment.

OSP.VERIFICATION

This policy shall ensure the consistency between the export files used in the verification and those used for installing the verified file. The policy must also ensure that no modification of the file is performed in between its verification and the signing by the verification authority. See #.VERIFICATION for details. OE.VERIFICATION guarantees the correct integrity and authenticity evidences for each application, by means of elements provided by OE.CODE-EVIDENCE.

6.5 Assumptions

This section introduces the assumptions made on the environment of the TOE.

@ OT 2017 PUBLIC 82/228



Due to the Protection Profile and Security Target definition, T.DELETION replaces A.DELETION as O.CARD_MANAGEMENT replaces OE.CARD_MANAGEMENT.

A.APPLET

Applets loaded post-issuance do not contain native methods. The Java Card specification explicitly "does not include support for native methods" ([R8], §3.3) outside the API.

A.VERIFICATION

All the bytecodes are verified at least once, before the loading, before the installation or before the execution, depending on the card capabilities, in order to ensure that each bytecode is valid at execution time.

@ OT 2017 PUBLIC 83/228



7 SECURITY OBJECTIVES

7.1 Security Objectives for the TOE

This section defines the security objectives to be achieved by the TOE.

7.1.1 IDENTIFICATION

O.SID

The TOE shall uniquely identify every subject (applet, or package) before granting it access to any service.

7.1.2 EXECUTION

O.FIREWALL

The TOE shall ensure controlled sharing of data containers owned by applets of different packages or the JCRE and between applets and the TSFs. See #.FIREWALL for details.

O.GLOBAL ARRAYS CONFID

The TOE shall ensure that the APDU buffer that is shared by all applications is always cleaned upon applet selection.

The TOE shall ensure that the global byte array used for the invocation of the install method of the selected applet is always cleaned after the return from the install method.

O.GLOBAL ARRAYS INTEG

The TOE shall ensure that only the currently selected applications may have a write access to the APDU buffer and the global byte array used for the invocation of the install method of the selected applet.

O.NATIVE

The only means that the Java Card VM shall provide for an application to execute native code is the invocation of a method of the Java Card API, or any additional API. See #.NATIVE for details.

O.OPERATE

The TOE must ensure continued correct operation of its security functions. See #.OPERATE for details.

O.REALLOCATION

The TOE shall ensure that the re-allocation of a memory block for the runtime areas of the Java Card VM does not disclose any information that was previously stored in that block.

O.RESOURCES

The TOE shall control the availability of resources for the applications. See #.RESOURCES for details.

@ OT 2017 PUBLIC 84/228



7.1.3 SERVICES

O.ALARM

The TOE shall provide appropriate feedback information upon detection of a potential security violation. See #.ALARM for details.

O.CIPHER

The TOE shall provide a means to cipher sensitive data for applications in a secure way. In particular, the TOE must support cryptographic algorithms consistent with cryptographic usage policies and standards. See #.CIPHER for details.

O.KEY-MNGT

The TOE shall provide a means to securely manage cryptographic keys. This concerns the correct generation, distribution, access and destruction of cryptographic keys. See #.KEY-MNGT.

O.PIN-MNGT

The TOE shall provide a means to securely manage PIN objects. See #.PIN-MNGT for details.

Application Note:

PIN objects may play key roles in the security architecture of client applications. The way they are stored and managed in the memory of the smart card must be carefully considered, and this applies to the whole object rather than the sole value of the PIN. For instance, the try counter's value is as sensitive as that of the PIN.

O.BIO-MNGT

The TOE shall provide a means to securely manage biometric templates. This concerns the package javacardx.biometry of the Java Card platform.

Application note:

This objective is similar to O.PIN-MNGT. It answers to the same threats.

O.TRANSACTION

The TOE must provide a means to execute a set of operations atomically. See #.TRANSACTION for details.

O.KEY-MNGT, O.PIN-MNGT, O.BIO-MNGT, O.TRANSACTION, O.PIN-MNGT, O.BIO-MNGT and O.CIPHER are actually provided to applets in the form of Java Card APIs. Vendor-specific libraries can also be present on the card and made available to applets; those may be built on top of the Java Card API or independently. These proprietary libraries will be evaluated together with the TOE.

7.1.4 OBJECT DELETION

O.OBJ-DELETION

@ OT 2017 PUBLIC 85/228



The TOE shall ensure the object deletion shall not break references to objects. See #.OBJ-DELETION for further details.

7.1.5 APPLET MANAGEMENT

O.DELETION

The TOE shall ensure that both applet and package deletion perform as expected. See #.DELETION for details.

O.LOAD

The TOE shall ensure that the loading of a package into the card is safe. Besides, for code loaded post-issuance, the TOE shall verify the integrity and authenticity evidences generated during the verification of the application package by the verification authority. This verification by the TOE shall occur during the loading or later during the install process.

Application Note:

Usurpation of identity resulting from a malicious installation of an applet on the card may also be the result of perturbing the communication channel linking the CAD and the card. Even if the CAD is placed in a secure environment, the attacker may try to capture, duplicate, permute or modify the packages sent to the card. He may also try to send one of its own applications as if it came from the card issuer. Thus, this objective is intended to ensure the integrity and authenticity of loaded CAP files.

O.INSTALL

The TOE shall ensure that the installation of an applet performs as expected (See #.INSTALL for details).

7.1.6 Additional security objectives for the TOE

Four security objectives for the operational environment defined in the PP JCS have been transformed in security objectives for the TOE:

- OE.SCP.IC
- OE.SCP.SUPPORT
- OE.SCP.RECOVERY
- OE.CARD_MANAGEMENT

O.SCP.SUPPORT

The TOE shall support the following functionalities:

- o It does not allow the TSFs to be bypassed or altered and does not allow access to other low-level functions than those made available by the packages of the API. That includes the protection of its private data and code (against disclosure or modification) from the Java Card System.
- It provides secure low-level cryptographic processing to the Java Card System and Global Platform.
- o It supports the needs for any update to a single persistent object or class field to be atomic, and possibly a low-level transaction mechanism.

@ OT 2017 PUBLIC 86/228



o It allows the Java Card System to store data in "persistent technology memory" or in volatile memory, depending on its needs (for instance, transient objects must not be stored in non-volatile memory). The memory model is structured and allows for low-level control accesses (segmentation fault detection).

O.SCP.IC

The SCP shall possess IC security features. It shall provide all IC security features against physical attacks. It is required that the IC is designed in accordance with a well-defined set of policies and standards (likely specified in another protection profile), and will be tamper resistant to actually prevent an attacker from extracting or altering security data (like cryptographic keys) by using commonly employed techniques (physical probing and sophisticated analysis of the chip). This especially matters to the management (storage and operation) of cryptographic keys.

O.SCP.RECOVERY

If there is a loss of power, or if the smart card is withdrawn from the CAD while an operation is in progress, the SCP must allow the TOE to eventually complete the interrupted operation successfully, or recover to a consistent and secure state. The smart card platform must be secure with respect to the SFRs. Then after a power loss or sudden card removal prior to completion of some communication protocol, the SCP will allow the TOE on the next power up to either complete the interrupted operation or revert to a secure state.

O.RESIDENT_APPLICATION

This objective concerns the resident application. It provides a native code application, with a basic main dispatcher to receive card commands and dispatch them to the application and module functions that implement the application commands. It also deals with the Card Manufacturer authentication and logical channels management. The dispatcher is always activated. Some card commands (for administration) are only available during prepersonalisation phase. It ensures the personaliser authentication before allowing operations in writing of the resident application.

O.CARD_MANAGEMENT

The card manager shall control the access to card management functions such as the installation, update or deletion of applets. It shall also implement the card issuer's policy on the card.

The card manager is an application with specific rights, which is responsible for the administration of the smart card. This component will in practice be tightly connected with the TOE, which in turn shall very likely rely on the card manager for the effective enforcing of some of its security functions. Typically the card manager shall be in charge of the life cycle of the whole card, as well as that of the installed applications (applets). The card manager should prevent that card content management (loading, installation, deletion) is carried out, for instance, at invalid states of the card or by non-authorized actors. It shall also enforce security policies established by the card issuer.

O.SECURE COMPARE

The TOE shall provide to applet a means to securely compare two byte arrays.

@ OT 2017 PUBLIC 87/228



O.PATCH LOADING

The TOE shall provide a secure patch code loading mechanism.

7.2 Security objectives for the Operational Environment

This section introduces the security objectives to be achieved by the environment.

Four security objectives for the operational environment from the PP JCS have been transformed in security objectives for the TOE:

- OE.SCP.SUPPORT
- OE.SCP.IC
- OE.SCP.RECOVERY
- OE.CARD MANAGEMENT

OE.APPLET

No applet loaded post-issuance shall contain native methods.

OE.VERIFICATION

All the bytecodes shall be verified at least once, before the loading, before the installation or before the execution, depending on the card capabilities, in order to ensure that each bytecode is valid at execution time. See #.VERIFICATION for details. Additionally, the applet shall follow all the recommendations, if any, mandated in the platform guidance for maintaining the isolation property of the platform. *Application Note:*

Constraints to maintain the isolation property of the platform are provided by the platform developer in application development guidance. The constraints apply to all application code loaded in the platform.

OE.CODE-EVIDENCE

For application code loaded pre-issuance, evaluated technical measures implemented by the TOE or audited organizational measures must ensure that loaded application has not been changed since the code verifications required in OE.VERIFICATION. For application code loaded post-issuance and verified off-card according to the requirements of OE.VERIFICATION, the verification authority shall provide digital evidence to the TOE that the application code has not been modified after the code verification and that he is the actor who performed code verification. For application code loaded post-issuance and partially or entirely verified on-card, technical measures must ensure that the verification required in OE.VERIFICATION are performed. On-card bytecode verifier is out of the scope of this Security Target.

Application Note:

For application code loaded post-issuance and verified off-card, the integrity and authenticity evidence can be achieved by electronic signature of the application code, after code verification, by the actor who performed verification.

@ OT 2017 PUBLIC 88/228



7.3 Security Objectives Rationale

7.3.1 Threats

7.3.1.1 CONFIDENTIALITY

T.CONFID-APPLI-DATA This threat is countered by the security objective for the operational environment regarding bytecode verification (OE.VERIFICATION). It is also covered by the isolation commitments stated in the (O.FIREWALL) objective. It relies in its turn on the correct identification of applets stated in (O.SID). Moreover, as the firewall is dynamically enforced, it shall never stop operating, as stated in the (O.OPERATE) objective.

As the firewall is a software tool automating critical controls, the objective O.ALARM asks for it to provide clear warning and error messages, so that the appropriate countermeasure can be taken.

The objectives O.CARD_MANAGEMENT and OE.VERIFICATION contribute to cover this threat by controlling the access to card management functions and by checking the bytecode, respectively.

The objectives O.SCP.RECOVERY and O.SCP.SUPPORT are intended to support the O.OPERATE and O.ALARM objectives of the TOE, so they are indirectly related to the threats that these latter objectives contribute to counter.

As applets may need to share some data or communicate with the CAD, cryptographic functions are required to actually protect the exchanged information (O.CIPHER). Remark that even if the TOE shall provide access to the appropriate TSFs, it is still the responsibility of the applets to use them. Keys, PIN's are particular cases of an application's sensitive data (the Java Card System may possess keys as well) that ask for appropriate management (O.KEY-MNGT, O.PIN-MNGT, O.BIO-MNGT, O.TRANSACTION). If the PIN/BIO class of the Java Card API is used, the objective (O.FIREWALL) shall contribute in covering this threat by controlling the sharing of the global PIN/BIO between the applets.

Other application data that is sent to the applet as clear text arrives to the APDU buffer, which is a resource shared by all applications. The disclosure of such data is prevented by the security objective O.GLOBAL_ARRAYS_CONFID.

Finally, any attempt to read a piece of information that was previously used by an application but has been logically deleted is countered by the O.REALLOCATION objective. That objective states that any information that was formerly stored in a memory block shall be cleared before the block is reused.

T.CONFID-JCS-CODE This threat is countered by the list of properties described in the (#.VERIFICATION) security aspect. Bytecode verification ensures that each of the instructions used on the Java Card platform is used for its intended purpose and in the intended scope of accessibility. As none of those instructions enables reading a piece of code, no Java Card applet can therefore be executed to disclose a piece of code. Native applications are also harmless because of the objective O.NATIVE, so no application can be run to disclose a piece of code.

The (#.VERIFICATION) security aspect is addressed in this PP by the objective for the environment OE.VERIFICATION.

@ OT 2017 PUBLIC 89/228



The objectives O.CARD_MANAGEMENT and OE.VERIFICATION contribute to cover this threat by controlling the access to card management functions and by checking the bytecode, respectively.

T.CONFID-JCS-DATA This threat is covered by bytecode verification (OE.VERIFICATION) and the isolation commitments stated in the (O.FIREWALL) security objective. This latter objective also relies in its turn on the correct identification of applets stated in (O.SID). Moreover, as the firewall is dynamically enforced, it shall never stop operating, as stated in the (O.OPERATE) objective.

As the firewall is a software tool automating critical controls, the objective O.ALARM asks for it to provide clear warning and error messages, so that the appropriate countermeasure can be taken.

The objectives O.CARD_MANAGEMENT and OE.VERIFICATION contribute to cover this threat by controlling the access to card management functions and by checking the bytecode, respectively.

The objectives O.SCP.RECOVERY and O.SCP.SUPPORT are intended to support the O.OPERATE and O.ALARM objectives of the TOE, so they are indirectly related to the threats that these latter objectives contribute to counter.

7.3.1.2 INTEGRITY

T.INTEG-APPLI-CODE This threat is countered by the list of properties described in the (#.VERIFICATION) security aspect. Bytecode verification ensures that each of the instructions used on the Java Card platform is used for its intended purpose and in the intended scope of accessibility. As none of these instructions enables modifying a piece of code, no Java Card applet can therefore be executed to modify a piece of code. Native applications are also harmless because of the objective O.NATIVE, so no application can run to modify a piece of code.

The (#.VERIFICATION) security aspect is addressed in this configuration by the objective for the environment OE.VERIFICATION.

The objectives O.CARD_MANAGEMENT and OE.VERIFICATION contribute to cover this threat by controlling the access to card management functions and by checking the bytecode, respectively.

The objective OE.CODE-EVIDENCE contributes to cover this threat by ensuring that integrity and authenticity evidences exist for the application code loaded into the platform.

- **T.INTEG-APPLI-CODE.LOAD** This threat is countered by the security objective O.LOAD which ensures that the loading of packages is done securely and thus preserves the integrity of packages code. The objective OE.CODE-EVIDENCE contributes to cover this threat by ensuring that the application code loaded into the platform has not been changed after code verification, which ensures code integrity and authenticity. By controlling the access to card management functions such as the installation, update or deletion of applets the objective O.CARD_MANAGEMENT contributes to cover this threat.
- **T.INTEG-APPLI-DATA** This threat is countered by bytecode verification (OE.VERIFICATION) and the isolation commitments stated in the (O.FIREWALL) objective. This latter objective also relies in its turn on the correct identification of applets stated in (O.SID). Moreover, as the firewall is dynamically enforced, it shall never stop operating, as stated in the (O.OPERATE) objective. As the firewall is a software tool

@ OT 2017 PUBLIC 90/228



automating critical controls, the objective O.ALARM asks for it to provide clear warning and error messages, so that the appropriate counter-measure can be taken. The objectives O.CARD MANAGEMENT and OE.VERIFICATION contribute to cover this threat by controlling the access to card management functions and by checking the bytecode, respectively. The objective OE.CODE-EVIDENCE contributes to cover this threat by ensuring that the application code loaded into the platform has not been changed after code verification, which ensures code integrity and authenticity. The objectives O.SCP.RECOVERY and O.SCP.SUPPORT are intended to support the O.OPERATE and O.ALARM objectives of the TOE, so they are indirectly related to the threats that these latter objectives contribute to counter. Concerning the confidentiality and integrity of application sensitive data, as applets may need to share some data or communicate with the CAD, cryptographic functions are required to actually protect the exchanged information (O.CIPHER). Remark that even if the TOE shall provide access to the appropriate TSFs, it is still the responsibility of the applets to use them. Keys and PIN's are particular cases of an application's sensitive data (the Java Card System may possess keys as well) that ask for appropriate management (O.KEY-MNGT, O.PIN-MNGT, O.BIO-MNGT, O.TRANSACTION). If the PIN/BIO class of the Java Card API is used, the objective (O.FIREWALL) is also concerned. Other application data that is sent to the applet as clear text arrives to the APDU buffer, which is a resource shared by all applications. The integrity of the information stored in that buffer is ensured by the objective O.GLOBAL_ARRAYS_INTEG. Finally, any attempt to read a piece of information that was previously used by an application but has been logically deleted is countered by the O.REALLOCATION objective. That objective states that any information that was formerly stored in a memory block shall be cleared before the block is reused.

- **T.INTEG-APPLI-DATA.LOAD** This threat is countered by the security objective O.LOAD which ensures that the loading of packages is done securely and thus preserves the integrity of applications data. The objective OE.CODE-EVIDENCE contributes to cover this threat by ensuring that the application code loaded into the platform has not been changed after code verification, which ensures code integrity and authenticity. By controlling the access to card management functions such as the installation, update or deletion of applets the objective O.CARD_MANAGEMENT contributes to cover this threat.
- T.INTEG-JCS-CODE This threat is countered by the list of properties described in the (#.VERIFICATION) security aspect. Bytecode verification ensures that each of the instructions used on the Java Card platform is used for its intended purpose and in the intended scope of accessibility. As none of these instructions enables modifying a piece of code, no Java Card applet can therefore be executed to modify a piece of code. Native applications are also harmless because of the objective O.NATIVE, so no application can be run to modify a piece of code. The (#.VERIFICATION) security aspect is addressed in this configuration by the objective for the environment OE.VERIFICATION. The objectives O.CARD_MANAGEMENT and OE.VERIFICATION contribute to cover this threat by controlling the access to card management functions and by checking the bytecode, respectively. The objective OE.CODE-EVIDENCE contributes to cover this threat by ensuring that the application code loaded into the platform has not been changed after code verification, which ensures code integrity and authenticity.
- **T.INTEG-JCS-DATA** This threat is countered by bytecode verification (OE.VERIFICATION) and the isolation commitments stated in the (O.FIREWALL) objective. This latter objective also relies in its turn on the correct identification of applets stated in (O.SID). Moreover, as the firewall is dynamically enforced, it shall never stop operating, as stated in the

@ OT 2017 PUBLIC 91/228



(O.OPERATE) objective. As the firewall is a software tool automating critical controls, the objective O.ALARM asks for it to provide clear warning and error messages, so that the appropriate counter-measure can be taken. The objectives O.CARD MANAGEMENT and OE.VERIFICATION contribute to cover this threat by controlling the access to card management functions and by checking the bytecode, respectively. The objective OE.CODE-EVIDENCE contributes to cover this threat by ensuring that the application code loaded into the platform has not been changed after code verification, which ensures O.SCP.RECOVERY code integrity and authenticity. The objectives O.SCP.SUPPORT are intended to support the O.OPERATE and O.ALARM objectives of the TOE, so they are indirectly related to the threats that these latter objectives contribute to counter.

7.3.1.3 IDENTITY USURPATION

T.SID.1 As impersonation is usually the result of successfully disclosing and modifying some assets, this threat is mainly countered by the objectives concerning the isolation of application data (like PINs), ensured by the (O.FIREWALL). Uniqueness of subject-identity (O.SID) also participates to face this threat. It should be noticed that the AIDs, which are used for applet identification, are TSF data.

In this configuration, usurpation of identity resulting from a malicious installation of an applet on the card is covered by the objective O.INSTALL.

The installation parameters of an applet (like its name) are loaded into a global array that is also shared by all the applications. The disclosure of those parameters (which could be used to impersonate the applet) is countered by the objectives O.GLOBAL ARRAYS CONFID and O.GLOBAL ARRAYS INTEG.

The objective O.CARD_MANAGEMENT contributes, by preventing usurpation of identity resulting from a malicious installation of an applet on the card, to counter this threat.

T.SID.2 This is covered by integrity of TSF data, subject-identification (O.SID), the firewall (O.FIREWALL) and its good working order (O.OPERATE).

The objective O.INSTALL contributes to counter this threat by ensuring that installing an applet has no effect on the state of other applets and thus can't change the TOE's attribution of privileged roles.

The objectives O.SCP.RECOVERY and O.SCP.SUPPORT are intended to support the O.OPERATE objective of the TOE, so they are indirectly related to the threats that this latter objective contributes to counter.

7.3.1.4 UNAUTHORIZED EXECUTION

- **T.EXE-CODE.1** Unauthorized execution of a method is prevented by the objective OE.VERIFICATION. This threat particularly concerns the point (8) of the security aspect #VERIFICATION (access modifiers and scope of accessibility for classes, fields and methods). The O.FIREWALL objective is also concerned, because it prevents the execution of non-shareable methods of a class instance by any subject apart from the class instance owner.
- **T.EXE-CODE.2** Unauthorized execution of a method fragment or arbitrary data is prevented by the objective OE.VERIFICATION. This threat particularly concerns those points of the

@ OT 2017 PUBLIC 92/228



security aspect related to control flow confinement and the validity of the method references used in the bytecodes.

- **T.EXE-CODE-REMOTE** The O.REMOTE security objective contributes to prevent the invocation of a method that is not supposed to be accessible from outside the card.
- **T.NATIVE** This threat is countered by O.NATIVE which ensures that a Java Card applet can only access native methods indirectly that is, through an API. OE.APPLET also covers this threat by ensuring that no native applets shall be loaded in post-issuance. In addition to this, the bytecode verifier also prevents the program counter of an applet to jump into a piece of native code by confining the control flow to the currently executed method (OE.VERIFICATION).

7.3.1.5 DENIAL OF SERVICE

T.RESOURCES This threat is directly countered by objectives on resource-management (O.RESOURCES) for runtime purposes and good working order (O.OPERATE) in a general manner.

Consumption of resources during installation and other card management operations are covered, in case of failure, by O.INSTALL.

It should be noticed that, for what relates to CPU usage, the Java Card platform is single-threaded and it is possible for an ill-formed application (either native or not) to monopolize the CPU. However, a smart card can be physically interrupted (card removal or hardware reset) and most CADs implement a timeout policy that prevent them from being blocked should a card fails to answer. That point is out of scope of this Security Target, though.

Finally, the objectives O.SCP.RECOVERY and O.SCP.SUPPORT are intended to support the O.OPERATE and O.RESOURCES objectives of the TOE, so they are indirectly related to the threats that these latter objectives contribute to counter.

7.3.1.6 CARD MANAGEMENT

T.DELETION This threat is covered by the O.DELETION security objective which ensures that both applet and package deletion perform as expected.

The objective O.CARD_MANAGEMENT controls the access to card management functions and thus contributes to cover this threat.

T.INSTALL This threat is covered by the security objective O.INSTALL which ensures that the installation of an applet performs as expected and the security objectives O.LOAD which ensures that the loading of a package into the card is safe.

The objective O.CARD_MANAGEMENT controls the access to card management functions and thus contributes to cover this threat.

@ OT 2017 PUBLIC 93/228



7.3.1.7 SERVICES

T.OBJ-DELETION This threat is covered by the O.OBJ-DELETION security objective which ensures that object deletion shall not break references to objects.

7.3.1.8 MISCELLANEOUS

T.PHYSICAL Covered by O.SCP.IC. Physical protections rely on the underlying platform and are therefore an environmental issue.

7.3.1.9 Additional threats

T.CONFIGURATION This threat is covered by O.RESIDENT APPLICATION.

This objective ensures that any operation in this phase need authentication, it ensures also that D.CONFIG is loaded protected from theft and modification suchs as an attacker can not observe or modify configuration information exchanged between the TOE and its environment.

T.CONF_DATA_APPLET This threat is covered by the O.SECURE_COMPARE security objective.

If an attacker tries to catch confidential information "D.ARRAY", the objective O.SECURE_COMPARE ensures that no residual information is available to the attacker.

T.PATCH_LOADING This threat is covered by O.PATCH_LOADING security objective.

If an attacker tries to avoid the loading of a patch or alter a patch (during loading or once loaded), O.PATCH_LOADING ensures trustable identification and authentication (static signature) data of the loaded patch are returned by the TOE. This information enables to check the presence of the genuine patch. Moreover, O.PATCH_LOADING, ensures authentication of the entity loading the patch, as well as of the developer of the patch are successful before the patch is loaded in the TOE. This objective ensures patch loading can only be performed during a limited moment in the TOE life cycle (before phase 6) and once the TOE has reached phase 6, this feature is not available anymore.

@ OT 2017 PUBLIC 94/228



7.3.2 Organisational Security Policies

OSP.VERIFICATION This policy is upheld by the security objective of the environment OE.VERIFICATION which guarantees that all the bytecodes shall be verified at least once, before the loading, before the installation or before the execution in order to ensure that each bytecode is valid at execution time. This policy is also upheld by the security objective of the environment OE.CODE-EVIDENCE which ensures that evidences exist that the application code has been verified and not changed after verification.

7.3.3 Assumptions

A.APPLET This assumption is upheld by the security objective for the operational environment OE.APPLET which ensures that no applet loaded post-issuance shall contain native methods.

A.VERIFICATION This assumption is upheld by the security objective on the operational environment OE.VERIFICATION which guarantees that all the bytecodes shall be verified at least once, before the loading, before the installation or before the execution in order to ensure that each bytecode is valid at execution time. This assumption is also upheld by the security objective of the environment OE.CODE-EVIDENCE which ensures that evidences exist that the application code has been verified and not changed after verification.

7.3.4 SPD and Security Objectives

Threats	Security Objectives	Rationale
T.CONFID-APPLI-DATA	OE.VERIFICATION, O.SID, O.OPERATE, O.FIREWALL, O.GLOBAL ARRAYS CONFID, O.ALARM, O.TRANSACTION, O.CIPHER, O.PIN-MNGT, O.BIO-MNGT, O.KEY-MNGT, O.REALLOCATION, O.SCP.RECOVERY, O.SCP.SUPPORT, O.CARD_MANAGEMENT	Section 6.3.1
T.CONFID-JCS-CODE	OE.VERIFICATION, O.NATIVE, O.CARD MANAGEMENT	Section 6.3.1
T.CONFID-JCS-DATA	OE.VERIFICATION, O.SID, O.OPERATE, O.FIREWALL, O.ALARM, O.SCP.RECOVERY, O.SCP.SUPPORT, O.CARD_MANAGEMENT	Section 6.3.1
T.INTEG-APPLI-CODE	OE.VERIFICATION, O.NATIVE, OE.CODE- EVIDENCE, O.CARD_MANAGEMENT	Section 6.3.1
T.INTEG-APPLI- CODE.LOAD	O.LOAD, OE.CODE-EVIDENCE, O.CARD_MANAGEMENT	Section 6.3.1

@ OT 2017 PUBLIC 95/228



Threats	Security Objectives	Rationale
T.INTEG-APPLI-DATA	OE.VERIFICATION, O.SID, O.OPERATE, O.FIREWALL, O.GLOBAL ARRAYS INTEG, O.ALARM, O.TRANSACTION, O.CIPHER, O.PIN- MNGT, O.BIO-MNGT, O.KEY-MNGT, O.REALLOCATION, O.SCP.RECOVERY, O.SCP.SUPPORT, OE.CODE-EVIDENCE, O.CARD MANAGEMENT	Section 6.3.1
T.INTEG-APPLI- DATA.LOAD	O.LOAD, OE.CODE-EVIDENCE, O.CARD MANAGEMENT	Section 6.3.1
T.INTEG-JCS-CODE	OE.VERIFICATION, O.NATIVE, OE.CODE- EVIDENCE, O.CARD MANAGEMENT	Section 6.3.1
T.INTEG-JCS-DATA	OE.VERIFICATION, O.SID, O.OPERATE, O.FIREWALL, O.ALARM, O.SCP.RECOVERY, O.SCP.SUPPORT, OE.CODE-EVIDENCE, O.CARD MANAGEMENT	Section 6.3.1
T.SID.1	O.FIREWALL, O.GLOBAL_ARRAYS_CONFID, O.GLOBAL_ARRAYS_INTEG, O.INSTALL, O.SID, O.CARD_MANAGEMENT	Section 6.3.1
T.SID.2	O.SID, O.OPERATE, O.FIREWALL, O.INSTALL, O.SCP.RECOVERY, O.SCP.SUPPORT	Section 6.3.1
T.EXE-CODE.1	OE.VERIFICATION, O.FIREWALL	Section 6.3.1
T.EXE-CODE.2	OE.VERIFICATION	Section 6.3.1
T.EXE-CODE-REMOTE	<u>O.REMOTE</u>	Section 6.3.1
T.NATIVE	OE.VERIFICATION, OE.APPLET, O.NATIVE	Section 6.3.1
T.RESOURCES	O.INSTALL, O.OPERATE, O.RESOURCES, O.SCP.RECOVERY, O.SCP.SUPPORT	Section 6.3.1
T.DELETION	O.DELETION, O.CARD_MANAGEMENT	Section 6.3.1
T.INSTALL	O.INSTALL, O.LOAD, O.CARD_MANAGEMENT	Section 6.3.1
T.OBJ-DELETION	O.OBJ-DELETION	Section 6.3.1
T.PHYSICAL	O.SCP.IC	Section 6.3.1
T.CONFIGURATION	O.RESIDENT_APPLICATION	Section 6.3.1
T.CONF_DATA_APPLET	O.SECURE_COMPARE	Section 6.3.1
T.PATCH LOADING	O.PATCH LOADING	Section 6.3.1

Table 18: Threats and Security Objectives - Coverage

@ OT 2017 PUBLIC 96/228



Security Objectives	Threats	Rationale
<u>O.SID</u>	T.CONFID-APPLI-DATA, T.CONFID-JCS-DATA, T.INTEG-APPLI-DATA, T.INTEG-JCS-DATA, T.SID.1, T.SID.2	
<u>O.FIREWALL</u>	T.CONFID-APPLI-DATA, T.CONFID-JCS-DATA, T.INTEG-APPLI-DATA, T.INTEG-JCS-DATA, T.SID.1, T.SID.2, T.EXE-CODE.1	
O.GLOBAL_ARRAYS_CONFID	T.CONFID-APPLI-DATA, T.SID.1	
O.GLOBAL_ARRAYS_INTEG	T.INTEG-APPLI-DATA, T.SID.1	
<u>O.NATIVE</u>	T.CONFID-JCS-CODE, T.INTEG-APPLI-CODE, T.INTEG-JCS-CODE, T.NATIVE	
O.OPERATE	T.CONFID-APPLI-DATA, T.CONFID-JCS-DATA, T.INTEG-APPLI-DATA, T.INTEG-JCS-DATA, T.SID.2, T.RESOURCES	
O.REALLOCATION	T.CONFID-APPLI-DATA, T.INTEG-APPLI-DATA	
O.RESOURCES	T.RESOURCES	
O.ALARM	T.CONFID-APPLI-DATA, T.CONFID-JCS-DATA, T.INTEG-APPLI-DATA, T.INTEG-JCS-DATA	
O.CIPHER	T.CONFID-APPLI-DATA, T.INTEG-APPLI-DATA	
O.KEY-MNGT	T.CONFID-APPLI-DATA, T.INTEG-APPLI-DATA	
O.PIN-MNGT	T.CONFID-APPLI-DATA, T.INTEG-APPLI-DATA	
O.BIO-MNGT	T.CONFID-APPLI-DATA, T.INTEG-APPLI-DATA	
O.REMOTE	T.EXE-CODE-REMOTE	
O.TRANSACTION	T.CONFID-APPLI-DATA, T.INTEG-APPLI-DATA	
O.OBJ-DELETION	T.OBJ-DELETION	
O.DELETION	T.DELETION	
O.LOAD	T.INTEG-APPLI-CODE.LOAD, T.INTEG-APPLI-DATA.LOAD, T.INSTALL	
O.INSTALL	T.SID.1, T.SID.2, T.RESOURCES, T.INSTALL	
O.SCP.SUPPORT	T.CONFID-APPLI-DATA, T.CONFID-JCS-DATA, T.INTEG-APPLI-DATA, T.INTEG-JCS-DATA, T.SID.2, T.RESOURCES	
O.SCP.IC	T.PHYSICAL	
O.PATCH_LOADING	T.PATCH_LOADING	

@ OT 2017 PUBLIC 97/228



Security Objectives	Threats	Rationale
O.SCP.RECOVERY	T.CONFID-APPLI-DATA, T.CONFID-JCS-DATA, T.INTEG-APPLI-DATA, T.INTEG-JCS-DATA, T.SID.2, T.RESOURCES	
O.RESIDENT_APPLICATION	T.CONFIGURATION	
O.CARD_MANAGEMENT	T.CONFID-APPLI-DATA, T.CONFID-JCS-CODE, T.CONFID-JCS-DATA, T.INTEG-APPLI-CODE, T.INTEG-APPLI-CODE.LOAD, T.INTEG-APPLI-DATA, T.INTEG-APPLI-DATA, T.INTEG-APPLI-DATA, T.INTEG-APPLI-DATA, T.SID.1, T.DELETION, T.INSTALL	
O.SECURE_COMPARE	T.CONF_DATA_APPLET	
OE.APPLET	T.NATIVE	
OE.VERIFICATION	T.CONFID-APPLI-DATA, T.CONFID-JCS-CODE, T.CONFID-JCS-DATA, T.INTEG-APPLI-CODE, T.INTEG-APPLI-DATA, T.INTEG-JCS-CODE, T.INTEG-JCS-DATA, T.EXE-CODE.1, T.EXE-CODE.2, T.NATIVE	
OE.CODE-EVIDENCE	T.INTEG-APPLI-CODE, T.INTEG-APPLI-CODE.LOAD, T.INTEG-APPLI-DATA, T.INTEG-APPLI-DATA.LOAD, T.INTEG-JCS-CODE, T.INTEG-JCS-DATA	

Table 19: Security Objectives and Threats - Coverage

Organisational Security Policies	Security Objectives	Rationale
OSP. VERIFICATION	OE.VERIFICATION, OE.CODE-EVIDENCE	Section 6.3.2

Table 20: OSPs and Security Objectives - Coverage

Security Objectives	Organisational Security Policies	Rationale
O.SID		
O.FIREWALL		
O.GLOBAL_ARRAYS_CONFID		
O.GLOBAL_ARRAYS_INTEG		
O.NATIVE		

@ OT 2017 PUBLIC 98/228



Security Objectives	Organisational Security Policies	Rationale
O.OPERATE		
O.REALLOCATION		
O.RESOURCES		
O.ALARM		
O.CIPHER		
O.KEY-MNGT		
O.PIN-MNGT		
O.BIO-MNGT		
O.REMOTE		
O.TRANSACTION		
O.OBJ-DELETION		
O.DELETION		
O.LOAD		
O.INSTALL		
O.SCP.SUPPORT		
O.SCP.IC		
O.SCP.RECOVERY		
O.RESIDENT_APPLICATION		
O.CARD_MANAGEMENT		
O.SECURE_COMPARE		
OE.APPLET		
OE.VERIFICATION	OSP.VERIFICATION	
OE.CODE-EVIDENCE	OSP.VERIFICATION	

Table 21: Security Objectives and OSPs - Coverage

Assumptions	Security Objectives for the Operational Environment	Rationale
A.APPLET	OE.APPLET	Section 6.3.3
A.VERIFICATION	OE.VERIFICATION, OE.CODE-EVIDENCE	Section 6.3.3

@ OT 2017 PUBLIC 99/228



Table 22: Assumptions and Security Objectives for the Operational Environment – Coverage

Security Objectives for the Operational Environment	Assumptions	Rationale
OE.APPLET	A.APPLET	
OE.VERIFICATION	A.VERIFICATION	
OE.CODE-EVIDENCE	A.VERIFICATION	

Table 23: Security Objectives for the Operational Environment and Assumptions – Coverage

@ OT 2017 PUBLIC 100/228



8 EXTENDED REQUIREMENTS

8.1 Extended Families

8.1.1 Extended Family FCS_RNG - FCS_RNG: Random Number Generation

8.1.1.1 Description

This family defines quality requirements for the generation of random numbers which are intended to be used for cryptographic purposes.

Extended Component FCS_RNG.1

Description

A physical random number generator (RNG) produces the random number by a noise source based on physical random processes. A non-physical true RNG uses a noise source based on non-physical random processes like human interaction (key strokes, mouse movement). A deterministic RNG uses a random seed to produce a pseudorandom output. A hybrid RNG combines the principles of physical and deterministic RNGs.

Family behaviour:

This family defines quality requirements for the generation of random numbers which are intended to be use for cryptographic purposes.

Component levelling:

Generation of random numbers requires that random numbers meet a defined quality metric.

Management: There are no management activities foreseen

Audit: There are no actions defined to be auditable

Hierarchical to: No other components

Definition

FCS_RNG.1 Random Number Generation

@ OT 2017 PUBLIC 101/228



FCS_RNG.1.1 The TSF shall provide a [selection: physical, non-physical true, deterministic hybrid] random number generator that implements: [assignment: list of security capabilities].

FCS_RNG.1.2 The TSF shall provide random numbers that meet [assignment: a defined quality metric].

Dependencies: No dependencies.

@ OT 2017 PUBLIC 102/228



9 SECURITY REQUIREMENTS

9.1 Security Functional Requirements

This section states the security functional requirements for the Java Card System - Open configuration. For readability and for compatibility with the original Java Card System Protection Profile Collection - Standard 2.2 Configuration [R44], requirements are arranged into groups. All the groups defined in the table below apply to this Security Target.

Group	Description
Core with Logical Channels (CoreG_LC)	The CoreG_LC contains the requirements concerning the runtime environment of the Java Card System implementing logical channels. This includes the firewall policy and the requirements related to the Java Card API. Logical channels are a Java Card specification version 2.2 feature. This group is the union of requirements from the Core (<i>CoreG</i>) and the Logical channels (<i>LCG</i>) groups defined in [R44] (cf. Java Card System Protection Profile Collection [R44]).
Installation (InstG)	The InstG contains the security requirements concerning the installation of post-issuance applications. It does not address card management issues in the broad sense, but only those security aspects of the installation procedure that are related to applet execution.
Applet deletion (ADELG)	The ADELG contains the security requirements for erasing installed applets from the card, a feature introduced in Java Card specification version 2.2.
Object deletion (ODELG)	The ODELG contains the security requirements for the object deletion capability. This provides a safe memory recovering mechanism. This is a Java Card specification version 2.2 feature.
Secure carrier (CarG)	The CarG group contains minimal requirements for secure downloading of applications on the card. This group contains the security requirements for preventing, in those configurations that do not support on-card static or dynamic bytecode verification, the installation of a package that has not been bytecode verified, or that has been modified after bytecode verification.

Subjects are active components of the TOE that (essentially) act on the behalf of users. The users of the TOE include people or institutions (like the applet developer, the card issuer, the verification authority), hardware (like the CAD where the card is inserted or the PCD) and software components (like the application packages installed on the card). Some of the users may just be aliases for other users. For instance, the verification authority in charge of the bytecode verification of the applications may be just an alias for the card issuer.

Objects (prefixed with an "O") are described in the following table:

@ OT 2017 PUBLIC 103/228



Object	Description
O.APPLET	Any installed applet, its code and data
O.CODE_PKG	The code of a package, including all linking information. On the Java Card platform, a package is the installation unit
O.JAVAOBJECT	Java class instance or array. It should be noticed that KEYS, PIN, arrays and applet instances are specific objects in the Java programming language
O.REMOTE_MTHD	A method of a remote interface
O.REMOTE_OBJ	A remote object is an instance of a class that implements one (or more) remote interfaces. A remote interface is one that extends, directly or indirectly, the interface java.rmi.Remote ([R6])
O.ROR	A remote object reference. It provides information concerning: (i) the identification of a remote object and (ii) the Implementation class of the object or the interfaces implemented by the class of the object. This is the object's information to which the CAD can access

Information (prefixed with an "I") is described in the following table:

Information	Description
I.APDU	Any APDU sent to or from the card through the communication channel.
I.DATA	JCVM Reference Data: objectref addresses of APDU buffer, JCRE-owned instances of APDU class and byte array for install method.
I.RORD	Remote object reference descriptors which provide information concerning: (i) the identification of the remote object and (ii) the implementation class of the object or the interfaces implemented by the class of the object. The descriptor is the only object's information to which the CAD can access.

@ OT 2017 PUBLIC 104/228



Security attributes linked to these subjects, objects and information are described in the following table with their values:

Security attribute	Description/Value
Active Applets	The set of the active applets' AIDs. An active applet is an applet that is selected on at least one of the logical channels.
Applet Selection Status	"Selected" or "Deselected".
Applet's version number	The version number of an applet (package) indicated in the export file.
Class	Identifies the implementation class of the remote object.
Context	Package AID or "Java Card RE".
COD Context attribute	Delimits the space occupied in volatile memory by the data of the CLEAR_ON_DESELECT transient arrays of a package
COR Context attribute	Delimits the space occupied in volatile memory by the data of the CLEAR_ON_RESET transient arrays of a package
Current Frame Context	The lower and upper Boundary of the local variables area on the stack frame for a method and the lower and upper Boundary of the operand stack area on the stack frame for a method
Currently Active Context	Package AID or "Java Card RE".
Dependent package AID	Allows the retrieval of the Package AID and Applet's version number ([R8], §4.5.2).
ExportedInfo	Boolean (indicates whether the remote object is exportable or not).
Identifier	The Identifier of a remote object or method is a number that uniquely identifies the remote object or method, respectively.
LC Selection Status	Multiselectable, Non-multiselectable or "None".
LifeTime	CLEAR_ON_DESELECT or PERSISTENT (*) or CLEAR_ON_RESET
Object Boundary	Delimits the space occupied by an object in the heap
Owner	The Owner of an object is either the applet instance that created the object or the package (library) where it has been defined (these latter objects can only be arrays that initialize static fields of the package). The owner of a remote object is the applet instance that created the object.
Package AID	The AID of each package indicated in the export file.
Package Boundary	Delimits the space occupied by the code and the static fields of a package

@ OT 2017 PUBLIC 105/228



Security attribute	Description/Value
Program Counter	Position of the next Bytecode to execute
Registered Applets	The set of AID of the applet instances registered on the card.
Remote	An object is Remote if it is an instance of a class that directly or indirectly implements the interface java.rmi.Remote.
Resident Packages	The set of AIDs of the packages already loaded on the card.
Returned References	The set of remote object references that have been sent to the CAD during the applet selection session. This attribute is implementation dependent.
Selected Applet Context	Package AID or "None".
Sharing	Standards, SIO, Java Card RE entry point or global array.
Stack Pointer	Position of the next free slot in the stack
Static Fields	Static fields of a package
Static References	Static fields of a package may contain references to objects. The Static References attribute records those references.

(*) Transient objects of type CLEAR_ON_DESELECT behave like persistent objects in that they can be accessed only when the Currently Active Context is the object's context.

Operations (prefixed with "OP") are described in the following table. Each operation has parameters given between brackets, among which there is the "accessed object", the first one, when applicable. Parameters may be seen as security attributes that are under the control of the subject performing the operation.

Operation	Description
OP.ARRAY_ACCESS (O.JAVAOBJECT, field)	Read/Write an array component.
OP.CREATE (Sharing, LifeTime) (*)	Creation of an object (new or makeTransient call).
OP.DELETE_APPLET (O.APPLET,)	Delete an installed applet and its objects, either logically or physically.
OP.DELETE_PCKG (O.CODE_PKG,)	Delete a package, either logically or physically.
OP.DELETE_PCKG_APPLET (O.CODE_PKG,)	Delete a package and its installed applets, either logically or physically.
OP.FLOW (O.CODE_PKG)	Any operation that modify the execution flow
OP.IMPORT_KEY	Import of the keys

@ OT 2017 PUBLIC 106/228



Operation	Description
OP.INSTANCE_FIELD (O.JAVAOBJECT, field)	Read/Write a field of an instance of a class in the Java programming language.
OP.INVK_INTERFACE (O.JAVAOBJECT, method, arg1,)	Invoke an interface method.
OP.INVK_VIRTUAL (O.JAVAOBJECT, method, arg1,)	Invoke a virtual method (either on a class instance or an array object).
OP.JAVA ()	Any access in the sense of [R7], §6.2.8. It stands for one of the operations OP.ARRAY_ACCESS, OP.INSTANCE_FIELD, OP.INVK_VIRTUAL, OP.INVK_INTERFACE, OP.THROW, OP.TYPE_ACCESS.
OP.LOCAL_STACK_ACCESS ()	Any operation that read or write the local stack
OP.OPERAND_STACK_ACCE SS ()	Any operation that push or pop items on the operand stack
OP.PUT (S1,S2,I)	Transfer a piece of information I from S1 to S2.
OP.RET_RORD (S.JCRE,S.CAD,I.RORD)	Send a remote object reference descriptor to the CAD.
OP.STATIC_FIELD (O.CODE_PKG, field)	Read/Write a static field of a class in the JAVA programming language
OP.THROW (O.JAVAOBJECT)	Throwing of an object (athrow, see [R7], §6.2.8.7).
OP.TYPE_ACCESS (O.JAVAOBJECT, class)	Invoke checkcast or instanceof on an object in order to access to classes (standard or shareable interfaces objects).
Cardholder Authentication	Authentication of the cardholder
U.Card_Issuer authentication	Authentication of U.Card_Issuer

^(*) For this operation, there is no accessed object. This rule enforces that shareable transient objects are not allowed, except some objects, such as COR. For more information refer to the Java Doc [R6]. For instance, during the creation of an object, the JavaCardClass attribute's value is chosen by the creator.

9.1.1 CoreG_LC Security Functional Requirements

This group is focused on the main security policy of the Java Card System, known as the firewall.

9.1.1.1 Firewall Policy

FDP_ACC.2/FIREWALL Complete access control

@ OT 2017 PUBLIC 107/228



FDP_ACC.2.1/FIREWALL The TSF shall enforce the **FIREWALL** access control **SFP** on **S.PACKAGE**, **S.JCVM**, **O.JAVAOBJECT** and all operations among subjects and objects covered by the SFP.

Refinement:

The operations involved in the policy are:

- o OP.CREATE,
- o OP.INVK_INTERFACE,
- o OP.INVK_VIRTUAL,
- o OP.JAVA,
- o OP.THROW.
- o OP.TYPE_ACCESS.

FDP_ACC.2.2/FIREWALL The TSF shall ensure that all operations between any subject controlled by the TSF and any object controlled by the TSF are covered by an access control SFP.

Application Note:

It should be noticed that accessing array's components of a static array, and more generally fields and methods of static objects, is an access to the corresponding O.JAVAOBJECT.

FDP_ACF.1/FIREWALL Security attribute based access control

FDP_ACF.1.1/FIREWALL The TSF shall enforce the **FIREWALL** access control **SFP** to objects based on the following:

Subject/Object	Security attributes
S.PACKAGE	LC Selection Status
S.JCVM	Active Applets, Currently Active Context
S.JCRE	Selected Applet Context
O.JAVAOBJECT	Sharing, Context, LifeTime

FDP_ACF.1.2/FIREWALL The TSF shall enforce the following rules to determine if an operation among controlled subjects and controlled objects is allowed:

- O R.JAVA.1 ([R7], §6.2.8): S.PACKAGE may freely perform OP.ARRAY_ACCESS, OP.INSTANCE_FIELD, OP.INVK_VIRTUAL, OP.INVK_INTERFACE, OP.THROW or OP.TYPE_ACCESS upon any O.JAVAOBJECT whose Sharing attribute has value "JCRE entry point" or "global array".
- O R.JAVA.2 ([R7], §6.2.8): S.PACKAGE may freely perform OP.ARRAY_ACCESS, OP.INSTANCE_FIELD, OP.INVK_VIRTUAL, OP.INVK_INTERFACE or OP.THROW upon any O.JAVAOBJECT whose

@ OT 2017 PUBLIC 108/228



Sharing attribute has value "Standard" and whose Lifetime attribute has value "PERSISTENT" only if O.JAVAOBJECT's Context attribute has the same value as the active context.

- R.JAVA.3 ([R7], §6.2.8.10): S.PACKAGE may perform OP.TYPE_ACCESS upon an O.JAVAOBJECT whose Sharing attribute has value "SIO" only if O.JAVAOBJECT is being cast into (checkcast) or is being verified as being an instance of (instanceof) an interface that extends the Shareable interface.
- o R.JAVA.4 ([R7], §6.2.8.6): S.PACKAGE may perform OP.INVK_INTERFACE upon an O.JAVAOBJECT whose Sharing attribute has the value "SIO", and whose Context attribute has the value "Package AID", only if the invoked interface method extends the Shareable interface and one of the following conditions applies:
 - a) The value of the attribute Selection Status of the package whose AID is "Package AID" is "Multiselectable",
 - b) The value of the attribute Selection Status of the package whose AID is "Package AID" is "Non-multiselectable", and either "Package AID" is the value of the currently selected applet or otherwise "Package AID" does not occur in the attribute Active Applets.
- o R.JAVA.5: S.PACKAGE may perform OP.CREATE only if the value of the Sharing parameter is "Standard".

FDP_ACF.1.3/FIREWALL The TSF shall explicitly authorise access of subjects to objects based on the following additional rules:

- 1) The subject S.JCRE can freely perform OP.JAVA(") and OP.CREATE, with the exception given in FDP_ACF.1.4/FIREWALL, provided it is the Currently Active Context.
- 2) The only means that the subject S.JCVM shall provide for an application to execute native code is the invocation of a Java Card API method (through OP.INVK_INTERFACE or OP.INVK_VIRTUAL).

FDP_ACF.1.4/FIREWALL The TSF shall explicitly deny access of subjects to objects based on the following additional rules:

- o 1) Any subject with OP.JAVA upon an O.JAVAOBJECT whose LifeTime attribute has value "CLEAR_ON_DESELECT" if O.JAVAOBJECT's Context attribute is not the same as the Selected Applet Context.
- 2) Any subject attempting to create an object by the means of OP.CREATE and a "CLEAR_ON_DESELECT" LifeTime parameter if the active context is not the same as the Selected Applet Context.

Application Note:

FDP_ACF.1.4/FIREWALL:

 The deletion of applets may render some O.JAVAOBJECT inaccessible, and the Java Card RE may be in charge of this aspect. This can be done, for instance, by ensuring that references to objects belonging to a deleted application are considered as a null reference. Such a mechanism is implementation-dependent.

In the case of an array type, fields are components of the array ([R42], §2.14, §2.7.7), as well as the length; the only methods of an array object are those inherited from the Object class.

@ OT 2017 PUBLIC 109/228



The Sharing attribute defines four categories of objects:

- Standard ones, whose both fields and methods are under the firewall policy,
- Shareable interface Objects (SIO), which provide a secure mechanism for inter-applet communication,
- JCRE entry points (Temporary or Permanent), who have freely accessible methods but protected fields,
- Global arrays, having both unprotected fields (including components; refer to JavaCardClass discussion above) and methods.

When a new object is created, it is associated with the Currently Active Context. But the object is owned by the applet instance within the Currently Active Context when the object is instantiated ([R7], §6.1.3). An object is owned by an applet instance, by the JCRE or by the package library where it has been defined (these latter objects can only be arrays that initialize static fields of packages).

([R7], Glossary) Selected Applet Context. The Java Card RE keeps track of the currently selected Java Card applet. Upon receiving a SELECT command with this applet's AID, the Java Card RE makes this applet the Selected Applet Context. The Java Card RE sends all APDU commands to the Selected Applet Context.

While the expression "Selected Applet Context" refers to a specific installed applet, the relevant aspect to the policy is the context (package AID) of the selected applet. In this policy, the "Selected Applet Context" is the AID of the selected package.

([R7], §6.1.2.1) At any point in time, there is only one active context within the Java Card VM (this is called the Currently Active Context).

It should be noticed that the invocation of static methods (or access to a static field) is not considered by this policy, as there are no firewall rules. They have no effect on the active context as well and the "acting package" is not the one to which the static method belongs to in this case.

It should be noticed that the Java Card platform, version 2.2.x and version 3 Classic Edition, introduces the possibility for an applet instance to be selected on multiple logical channels at the same time, or accepting other applets belonging to the same package being selected simultaneously. These applets are referred to as multiselectable applets. Applets that belong to a same package are either all multiselectable or not ([R8], §2.2.5). Therefore, the selection mode can be regarded as an attribute of packages. No selection mode is defined for a library package.

An applet instance will be considered an active applet instance if it is currently selected in at least one logical channel. An applet instance is the currently selected applet instance only if it is processing the current command. There can only be one currently selected applet instance at a given time. ([R7], §4).

FDP IFC.1/JCVM Subset information flow control

@ OT 2017 PUBLIC 110/228



FDP_IFC.1.1/JCVM The TSF shall enforce the JCVM information flow control SFP on S.JCVM, S.LOCAL, S.MEMBER, I.DATA and OP.PUT(S1, S2, I).

Application Note:

It should be noticed that references of temporary Java Card RE entry points, which cannot be stored in class variables, instance variables or array components, are transferred from the internal memory of the Java Card RE (TSF data) to some stack through specific APIs (Java Card RE owned exceptions) or Java Card RE invoked methods (such as the process(APDU apdu)); these are causes of OP.PUT(S1,S2,I) operations as well.

FDP_IFF.1/JCVM Simple security attributes

FDP_IFF.1.1/JCVM The TSF shall enforce the **JCVM information flow control SFP** based on the following types of subject and information security attributes:

Subjects	Security attributes
S.JCVM	Currently Active Context

FDP_IFF.1.2/JCVM The TSF shall permit an information flow between a controlled subject and controlled information via a controlled operation if the following rules hold:

- o An operation OP.PUT(S1, S.MEMBER, I.DATA) is allowed if and only if the Currently Active Context is "Java Card RE";
- o other OP.PUT operations are allowed regardless of the Currently Active Context's value.

FDP_IFF.1.3/JCVM The TSF shall enforce **the none**.

FDP_IFF.1.4/JCVM The TSF shall explicitly authorise an information flow based on the following rules: **none**.

FDP_IFF.1.5/JCVM The TSF shall explicitly deny an information flow based on the following rules: **none**.

Application Note:

The storage of temporary Java Card RE-owned objects references is runtime-enforced ([R7], §6.2.8.1-3).

It should be noticed that this policy essentially applies to the execution of bytecode. Native methods, the Java Card RE itself and possibly some API methods can be granted specific rights or limitations through the FDP_IFF.1.3/JCVM to FDP_IFF.1.5/JCVM elements. The way the Java Card virtual machine manages the transfer of values on the stack and local variables (returned values, uncaught exceptions) from and to internal registers is implementation-dependent. For instance, a returned reference, depending on the

@ OT 2017 PUBLIC 111/228



implementation of the stack frame, may transit through an internal register prior to being pushed on the stack of the invoker. The returned bytecode would cause more than one OP.PUT operation under this scheme.

FDP RIP.1/OBJECTS Subset residual information protection

FDP_RIP.1.1/OBJECTS The TSF shall ensure that any previous information content of a resource is made unavailable upon the **allocation of the resource to** the following objects: **class instances and arrays**.

Application Note:

The semantics of the Java programming language requires for any object field and array position to be initialized with default values when the resource is allocated [R42], §2.5.1.

FMT_MSA.1/JCRE Management of security attributes

FMT_MSA.1.1/JCRE The TSF shall enforce the FIREWALL access control SFP to restrict the ability to modify the security attributes Selected Applet Context to the Java Card RE.

Application Note:

The modification of the Selected Applet Context should be performed in accordance with the rules given in [R7], §4 and [R8], §3.4.

FMT_MSA.1/JCVM Management of security attributes

FMT_MSA.1.1/JCVM The TSF shall enforce the FIREWALL access control SFP and the JCVM information flow control SFP to restrict the ability to modify the security attributes Currently Active Context and Active Applets to the Java Card VM (S.JCVM).

Application Note:

The modification of the Currently Active Context should be performed in accordance with the rules given in [R7], §4 and [R8], §3.4.

@ OT 2017 PUBLIC 112/228



FMT_MSA.2/FIREWALL_JCVM Secure security attributes

FMT_MSA.2.1/FIREWALL_JCVM The TSF shall ensure that only secure values are accepted for all the security attributes of subjects and objects defined in the FIREWALL access control SFP and the JCVM information flow control SFP.

Application Note:

The following rules are given as examples only. For instance, the last two rules are motivated by the fact that the Java Card API defines only transient arrays factory methods. Future versions may allow the creation of transient objects belonging to arbitrary classes; such evolution will naturally change the range of "secure values" for this component.

- The Context attribute of an O.JAVAOBJECT must correspond to that of an installed applet or be "Java Card RE".
- An O.JAVAOBJECT whose Sharing attribute is a Java Card RE entry point or a global array necessarily has "Java Card RE" as the value for its Context security attribute.
- An O.JAVAOBJECT whose Sharing attribute value is a global array necessarily has "array of primitive type" as a JavaCardClass security attribute's value.
- Any O.JAVAOBJECT whose Sharing attribute value is not "Standard" has a PERSISTENT-LifeTime attribute's value.
- Any O.JAVAOBJECT whose LifeTime attribute value is not PERSISTENT has an array type as JavaCardClass attribute's value.

FMT_MSA.3/FIREWALL Static attribute initialisation

FMT_MSA.3.1/FIREWALL The TSF shall enforce the **FIREWALL** access control **SFP** to provide **restrictive** default values for security attributes that are used to enforce the SFP.

FMT_MSA.3.2/FIREWALL [Editorially Refined] The TSF shall not allow **any role** to specify alternative initial values to override the default values when an object or information is created.

Application Note:

FMT_MSA.3.1/FIREWALL

Objects' security attributes of the access control policy are created and initialized at the creation of the object or the subject. Afterwards, these attributes are no longer mutable (FMT_MSA.1/JCRE). At the creation of an object (OP.CREATE), the newly created object, assuming that the FIREWALL access control SFP permits the operation, gets its Lifetime and Sharing attributes from the parameters of the operation; on the contrary, its Context attribute has a default value, which is its creator's Context attribute and AID respectively ([R7], §6.1.3). There is one default value for the Selected Applet Context that is the default applet identifier's Context, and one default value for the Currently Active Context that is "Java Card RE".

@ OT 2017 PUBLIC 113/228



 The knowledge of which reference corresponds to a temporary entry point object or a global array and which does not is solely available to the Java Card RE (and the Java Card virtual machine).

FMT MSA.3.2/FIREWALL

 The intent is that none of the identified roles has privileges with regard to the default values of the security attributes. It should be noticed that creation of objects is an operation controlled by the FIREWALL access control SFP. The operation shall fail anyway if the created object would have had security attributes whose value violates FMT_MSA.2.1/FIREWALL_JCVM.

FMT MSA.3/JCVM Static attribute initialisation

FMT_MSA.3.1/JCVM The TSF shall enforce the **JCVM information flow control SFP** to provide **restrictive** default values for security attributes that are used to enforce the SFP.

FMT_MSA.3.2/JCVM [Editorially Refined] The TSF shall not allow **any role** to specify alternative initial values to override the default values when an object or information is created.

FMT_SMF.1 Specification of Management Functions

FMT SMF.1.1 The TSF shall be capable of performing the following management functions:

o modify the Currently Active Context, the Selected Applet Context and the Active Applets.

FMT SMR.1 Security roles

FMT SMR.1.1 The TSF shall maintain the roles:

- o Java Card RE (JCRE),
- o Java Card VM (JCVM).

FMT_SMR.1.2 The TSF shall be able to associate users with roles.

9.1.1.2 Application Programming Interface

The following SFRs are related to the Java Card API.

The whole set of cryptographic algorithms is generally not implemented because of limited memory resources and/or limitations due to exportation. Therefore, the following requirements only apply to the implemented subset.

@ OT 2017 PUBLIC 114/228



It should be noticed that the execution of the additional native code is not within the TSF. Nevertheless, access to API native methods from the Java Card System is controlled by TSF because there is no difference between native and interpreted methods in their interface or invocation mechanism.

FCS_CKM.1 Cryptographic key generation

FCS_CKM.1.1 The TSF shall generate cryptographic keys in accordance with a specified cryptographic key generation algorithm **see table below** and specified cryptographic key sizes **see table below** that meet the following: **see table below**:

Cryptographic key generation algorithm	Cryptographic key size	List of standards
TDES	112 bits or 168 bits	FIPS PUB 46-3 (ANSI X3.92), FIPS PUB 81
ECKeyP	from 160 to 521 bits	IEEE Std 1363a-2004 [R27]
RSA	from 1024 to 4096 bits with a step of 256-bits	ANSI X9.31
AES	from 128 to 256 bits with a step of 64 bits	FIPS PUB 197
GP Keys - TDES (ECB)	112 bits	GP 2.2.1
GP Keys – AES (ECB)	128, 192, 256 bits	GP 2.2.1
GP Keys – AES (ECB)	128 bits	Standard SCP03

Application Note:

- The keys can be generated and diversified in accordance with [R6] specification in classes KeyBuilder and KeyPair (at least Session key generation).
- This component shall be instantiated according to the version of the Java Card API applying to the security target and the implemented algorithms [R6].
- This component shall be instantiated according to the version of the Globlal Platform GP 2.2 [R12] and [R13].

FCS CKM.2 Cryptographic key distribution

FCS_CKM.2.1 The TSF shall distribute cryptographic keys in accordance with a specified cryptographic key distribution method setKey that meets the following: Java Card API

@ OT 2017 PUBLIC 115/228



[R6] specification and setEncKey/setMacKey in the class ISOSecureMessaging (Package "com.oberthurcs.javacard.utilSM").

Application Note:

- SetKey meets [R6] specification.
- This component shall be instantiated according to the version of the Java Card API applying to the security target and the implemented algorithms ([R6]).

FCS_CKM.3 Cryptographic key access

FCS_CKM.3.1 The TSF shall perform the following types of cryptographic key access in accordance with a specified cryptographic key access method see refinement below that meets the following:

- Packages "javacard.security" and "javacard.crypto"
- o Package "com.oberthurcs.javacard.utilSM"
- o Package "org.Global Platform"
- o "Java Card JCRE" specification [JCRE]
- o "Global Platform Card 2.2" specification [R12]
- o "Java Card API" specification [R6].

Refinement:

Type of cryptographic key access Cryptographic key access methods (or commands)

DES

The following commands:

PUT_KEY, EXTERNAL AUTHENTICATE, INITIALIZE UPDATE.

The following SecureChannel key access methods Unwrap, wrap, decryptData, encryptData, resetSecurity.

The following ISOSecureMessaging key access methods: reset, setEncKey, setKeyFormat, setMacKey, unwrap_LDS, wrap_LDS, wrapLong, wrapLongFinal, wrapSW_LDS, setMACFormat.

The following "APICrypto" key access methods: Key.clearKey, DES.getKey, DES.setKey, Signature.init, Signature.update, Signature.sign, Signature.verify, Cipher.init, Cipher.update, Cipher.doFinal

AES

The following commands:

PUT_KEY, EXTERNAL AUTHENTICATE, INITIALIZE UPDATE.

The following "ProviderSecurityDomain" key access methods: decryptVerifyKey, openSecureChannel, unwrap, verifyExternalAuthenticate.

The following SecureChannel key access methods Unwrap, wrap, decryptData, encryptData, resetSecurity.

The following ISOSecureMessaging key access methods reset, setEncKey, setKeyFormat, setMacKey, unwrap_LDS, wrap_LDS, wrapLong, wrapLongFinal, wrapSW_LDS, setMACFormat.

@ OT 2017 PUBLIC 116/228



The following "APICrypto" key access methods: Key.clearKey, AES.getKey, AES.setKey, Signature.init, Signature.update, Signature.sign, Signature.verify, Cipher.init, Cipher.update, Cipher.doFinal

RSA

The following commands: PUT_KEY, LOAD.

The following "ProviderSecurityDomain" key access methods: DecryptVerifyKey.

The following "APICrypto" key access methods: Key.clearKey, RSAPrivateCRTKey.setP, RSAPrivateCRTKey.setQ, RSAPrivateCRTKey.setPQ, RSAPrivateCRTKey.setDP1, RSAPrivateCRTKey.getP, RSAPrivateCRTKey.getP, RSAPrivateCRTKey.getDP1, RSAPrivateCRTKey.getDP1, RSAPrivateCRTKey.getDP1, RSAPrivateCRTKey.getDQ1, RSAPrivateKey.setModulus, RSAPrivateKey.setExponent, RSAPrivateKey.getModulus, RSAPublicKey.setModulus, RSAPublicKey.getExponent, RSAPublicKey.getExponent, RSAPublicKey.getExponent, Signature.init, Signature.update, Signature.sign, Signature.verify, Cipher.init, Cipher.update, Cipher.doFinal

ECkeyP

The following "APICrypto" key access methods: Key.clearKey, ECPrivateKey.setFieldFP, ECPrivateKey.setA, ECPrivateKey.setG, ECPrivateKey.setR, ECPrivateKey.setB, ECPrivateKey.setK, ECPrivateKey.getField, ECPrivateKey.getA, ECPrivateKey.getB, ECPrivateKey.getG, ECPrivateKey.getR, ECPrivateKey.getK, ECPrivateKey.setS, ECPrivateKey.getS, ECPublicKey.setFieldFP, ECPublicKey.setA, ECPublicKey.setB, ECPublicKey.setG, ECPublicKey.setR,ECPublicKey.setK, ECPublicKey.getField, ECPublicKey.getA, ECPublicKey.getB, ECPublicKey.getG, ECPublicKey.getR, ECPublicKey.getK, ECPublicKey.setW, ECPublicKey.getW, Signature.init, Signature.update. Signature.sign, Signature.verify KeyAgreement.init, KeyAgreement.generateSecret

Application Note:

- The keys can be accessed as specified in [R6] Key class.
- This component shall be instantiated according to the version of the Java Card API applicable to the security target and the implemented algorithms ([R6]).

FCS_CKM.4 Cryptographic key destruction

FCS_CKM.4.1 The TSF shall destroy cryptographic keys in accordance with a specified cryptographic key destruction method The keys are reset in accordance with [R6] in class Key with the method clearKey(). Any access to a cleared key attempting to use it for ciphering or signing shall throw an exception that meets the following: "Java Card API" specification [R6]. The keys used in class ISOSecureMessaging (Package "com.oberthurcs.javacard.utilSM") are classes Key that meets the following: "Java Card API" specification [R6]. The methods 'reset' and 'setKeyFormat' call the method key.clearKey() for clearing the value of each key.

Application Note:

@ OT 2017 PUBLIC 117/228



The keys are reset as specified in [R6] Key class, with the method clearKey(). Any
access to a cleared key for ciphering or signing shall throw an exception.

FCS_COP.1 Cryptographic operation

FCS_COP.1.1 The TSF shall perform see table in accordance with a specified cryptographic algorithm see table and cryptographic key sizes see table that meet the following: see below:

Cryptographic operation	Cryptographic algorithm	Key size	List of standards
signature, signature's verification, encryption and decryption	DES - TDES	56, 112 or 168 bits	FIPS PUB 46-3, ANSI X3.92, FIPS PUB 81, ISO/IEC 9797(1999), Data integrity mechanism [R17]
signature, signature's verification, encryption and decryption	AES	from 128 to 256 bits with a step of 64 bits	FIPS PUB 197 SP800-38B (CMAC)
signature, signature's verification, encryption and decryption	RSA CRT, RSA SFM	from 1024 to 4096 bits with a step of 256-bits	ANSI X9.31, ISO/IEC 9796- 1, annex A, section A.4 and A.5, and annex C, PKCS#1
signature	НМАС	64 bits up to 512 bits	
Hash functions	SHA-1, SHA-224, SHA- 256, SHA-384 and SHA- 512,SHA3-224, SHA3-256, SHA3-384, SHA3-512	NA	Secure Hash Standard, FIPS PUB 180-3
signature, signature's verification, encryption and decryption	ECDSA	160 to 521 bits	ANSI X9.62-1998
Key agreement	ECDH	160 to 521 bits	BSI TR 03111 v1.11 IEEE P1363
Checksum	CRC	16 and 32 bits	ISO3309_CRC16 ISO3309_CRC32

Refinement:

TDES (IC)/OT has developed the algorithm using HW DES module/TDES encryption and decryption/Triple Data Encryption (TDES)/56/112/168-bits/E-D-E triple- encryption implementation of the Data Encryption Standard, FIPS PUB 46-3, 25 Oct. 1999

@ OT 2017 PUBLIC 118/228



SHA /OT has developed the algorithm/Hash function/SHA-1/No cryptographic key/Secure Hash Standard, Federal Information Processing Standards Publication 180-3, 2008, october

SHA /OT has developed the algorithm/Hash function/SHA-224/No cryptographic key/Secure Hash Standard, Federal Information Processing Standards Publication 180-3, 2008, october

SHA /OT has developed the algorithm/Hash function/SHA-256/No cryptographic key/Secure Hash Standard, Federal Information Processing Standards Publication 180-3, 2008, october

SHA /OT has developed the algorithm/Hash function/SHA-384/No cryptographic key/Secure Hash Standard, Federal Information Processing Standards Publication 180-3, 2008. october

SHA /OT has developed the algorithm/Hash function/SHA-512/No cryptographic key/Secure Hash Standard, Federal Information Processing Standards Publication 180-3, 2008, october

SHA /OT has developed the algorithm/Hash function/SHA3-224/No cryptographic key/Secure Hash Standard, Permutation-Based Hash and Extendable-Output Functions – August 2015

SHA /OT has developed the algorithm/Hash function/SHA3-256/No cryptographic key/Secure Hash Standard, NIST FIPS PUB 202" - SHA-3 Standard: Permutation-Based Hash and Extendable-Output Functions – August 2015

SHA /OT has developed the algorithm/Hash function/SHA3-384/No cryptographic key/Secure Hash Standard, NIST FIPS PUB 202" - SHA-3 Standard: Permutation-Based Hash and Extendable-Output Functions – August 2015

SHA /OT has developed the algorithm/Hash function/SHA3-512/No cryptographic key/Secure Hash Standard, NIST FIPS PUB 202" - SHA-3 Standard: Permutation-Based Hash and Extendable-Output Functions – August 2015

KG /OT has developed the algorithm using HW PK accelerator/Key Generator//Between 1024 bits to 4096 bits/

RSA without CRT /OT has developed the algorithm using HW PK accelerator/Data Encryption and Decryption/RSA Without CRT Data /Between 1024 bits to 4096 bits/PKCS#1 V2.0; 1st October, 1998

RSA with CRT /OT has developed the algorithm using HW PK accelerator/Data Encryption and Decryption/RSA With CRT Data /Between 1024 bits and 4096 bits/PKCS#1 V2.0; 1st October, 1998 RNG/OT has developed the algorithm using HW RNG as seed/Random generator//No cryptographic key/FIPS SP800-90, 2007, March

AES/OT has developed the algorithm/Data encryption / decryption//128/192/256 bits/FIPS PUB 197, 2001, November

Application Note:

- The TOE shall provide a subset of cryptographic operations defined in [R6] (see javacardx.crypto.Cipher and javacardx.security packages).
- This component shall be instantiated according to the version of the Java Card API applicable to the security target and the implemented algorithms ([R6]).

@ OT 2017 PUBLIC 119/228



FDP_RIP.1/ABORT Subset residual information protection

FDP_RIP.1.1/ABORT The TSF shall ensure that any previous information content of a resource is made unavailable upon the **deallocation of the resource from** the following objects: **any reference to an object instance created during an aborted transaction**.

Application Note:

The events that provoke the de-allocation of a transient object are described in [R7], §5.1.

FDP_RIP.1/APDU Subset residual information protection

FDP_RIP.1.1/APDU The TSF shall ensure that any previous information content of a resource is made unavailable upon the **allocation of the resource to** the following objects: **the APDU buffer**.

Application Note:

The allocation of a resource to the APDU buffer is typically performed as the result of a call to the process() method of an applet.

FDP_RIP.1/bArray Subset residual information protection

FDP_RIP.1.1/bArray The TSF shall ensure that any previous information content of a resource is made unavailable upon the **deallocation of the resource from** the following objects: **the bArray object**.

Application Note:

A resource is allocated to the bArray object when a call to an applet's install() method is performed. There is no conflict with FDP_ROL.1 here because of the bounds on the rollback mechanism (FDP_ROL.1.2/FIREWALL): the scope of the rollback does not extend outside the execution of the install() method, and the de-allocation occurs precisely right after the return of it.

FDP_RIP.1/KEYS Subset residual information protection

FDP_RIP.1.1/KEYS The TSF shall ensure that any previous information content of a resource is made unavailable upon the **deallocation of the resource from** the following objects: **the cryptographic buffer (D.CRYPTO)**.

Application Note:

@ OT 2017 PUBLIC 120/228



 The javacard.security & javacardx.crypto packages do provide secure interfaces to the cryptographic buffer in a transparent way. See javacard.security.KeyBuilder and Key interface of [R6].

FDP RIP.1/TRANSIENT Subset residual information protection

FDP_RIP.1.1/TRANSIENT The TSF shall ensure that any previous information content of a resource is made unavailable upon the **deallocation of the resource from** the following objects: **any transient object**.

Application Note:

- The events that provoke the de-allocation of any transient object are described in [R7], §5.1.
- The clearing of CLEAR_ON_DESELECT objects is not necessarily performed when the owner of the objects is deselected. In the presence of multiselectable applet instances, CLEAR_ON_DESELECT memory segments may be attached to applets that are active in different logical channels. Multiselectable applet instances within a same package must share the transient memory segment if they are concurrently active ([R7], §4.2.

FDP ROL.1/FIREWALL Basic rollback

FDP_ROL.1.1/FIREWALL The TSF shall enforce the FIREWALL access control SFP and the JCVM information flow control SFP to permit the rollback of the operations OP.JAVA and OP.CREATE on the object O.JAVAOBJECT.

FDP_ROL.1.2/FIREWALL The TSF shall permit operations to be rolled back within the scope of a select(), deselect(), process(), install() or uninstall() call, notwithstanding the restrictions given in [R7], §7.7, within the bounds of the Commit Capacity ([R7], §7.8), and those described in [R6].

Application Note:

Transactions are a service offered by the APIs to applets. It is also used by some APIs to guarantee the atomicity of some operation. This mechanism is either implemented in Java Card platform or relies on the transaction mechanism offered by the underlying platform. Some operations of the API are not conditionally updated, as documented in [R6] (see for instance, PIN-blocking, PIN-checking, update of Transient objects).

9.1.1.3 Card Security Management

FAU_ARP.1 Security alarms

@ OT 2017 PUBLIC 121/228



FAU_ARP.1.1 The TSF shall take **one of the following actions**:

- o throw an exception,
- o lock the card session,
- o reinitialize the Java Card System and its data

upon detection of a potential security violation.

Refinement:

The "potential security violation" stands for one of the following events:

- CAP file inconsistency,
- typing error in the operands of a bytecode,
- applet life cycle inconsistency,
- card tearing (unexpected removal of the Card out of the CAD) and power failure,
- · abort of a transaction in an unexpected context,
- violation of the Firewall or JCVM SFPs,
- unavailability of resources,
- array overflow

FDP_SDI.2 Stored data integrity monitoring and action

FDP_SDI.2.1 The TSF shall monitor user data stored in containers controlled by the TSF for **integrity errors** on all objects, based on the following attributes: **integrityControlledData**.

FDP_SDI.2.2 Upon detection of a data integrity error, the TSF shall **increase counter of the Killcard file. If the maximum is reached the killcard is launched**.

Application Note:

The following data persistently stored by TOE have the user data attribute "integrityControlledData":

- PINs (i.e. objects instance of class OwnerPin or subclass of interface PIN)
- Keys (i.e. objects instance of classes implemented the interface Key)
- SecureStores (i.e. objects instance of class SecureStore)
- Packages Java Card
- Patches
- BIOMETRIC_DATA

FPR_UNO.1 Unobservability

@ OT 2017 PUBLIC 122/228



FPR_UNO.1.1 The TSF shall ensure that any user is unable to observe the operation Cardholder authentication on D.PIN and D.BIO by no user and no subject.

Application Note:

Although it is not required in [R7] specifications, the non-observability of operations on sensitive information such as keys appears as impossible to circumvent in the smart card world. The precise list of operations and objects is left unspecified, but should at least concern secret keys and PIN codes when they exists on the card, as well as the cryptographic operations and comparisons performed on them.

FPT_FLS.1 Failure with preservation of secure state

FPT_FLS.1.1 The TSF shall preserve a secure state when the following types of failures occur: those associated to the potential security violations described in FAU_ARP.1.

Application Note:

The Java Card RE Context is the Current context when the Java Card VM begins running after a card reset ([R7], §6.2.3) or after a proximity card (PICC) activation sequence ([R7]). Behaviour of the TOE on power loss and reset is described in [R7], §3.6 and §7.1. Behaviour of the TOE on RF signal loss is described in [R7], §3.6.1.

FPT_TDC.1 Inter-TSF basic TSF data consistency

FPT_TDC.1.1 The TSF shall provide the capability to consistently interpret **the CAP files**, **the bytecode and its data arguments** when shared between the TSF and another trusted IT product.

FPT TDC.1.2 The TSF shall use

- o the rules defined in [R8] specification,
- o the API tokens defined in the export files of reference implementation,

when interpreting the TSF data from another trusted IT product.

Application Note:

Concerning the interpretation of data between the TOE and the underlying Java Card platform, it is assumed that the TOE is developed consistently with the SCP functions, including memory management, I/O functions and cryptographic functions.

9.1.1.4 AID Management

@ OT 2017 PUBLIC 123/228



FIA ATD.1/AID User attribute definition

- **FIA_ATD.1.1/AID** The TSF shall maintain the following list of security attributes belonging to individual users:
 - o Package AID,
 - o Applet's version number,
 - o Registered applet AID,
 - o Applet Selection Status ([R8], §6.5).

Refinement:

"Individual users" stand for applets.

FIA_UID.2/AID User identification before any action

FIA_UID.2.1/AID The TSF shall require each user to be successfully identified before allowing any other TSF-mediated actions on behalf of that user.

Application Note:

- By users here it must be understood the ones associated to the packages (or applets)
 that act as subjects of policies. In the Java Card System, every action is always
 performed by an identified user interpreted here as the currently selected applet or
 the package that is the subject's owner. Means of identification are provided during
 the loading procedure of the package and the registration of applet instances.
- The role Java Card RE defined in FMT_SMR.1 is attached to an IT security function rather than to a "user" of the CC terminology. The Java Card RE does not "identify" itself to the TOE, but it is part of it.

FIA_USB.1/AID User-subject binding

- **FIA_USB.1.1/AID** The TSF shall associate the following user security attributes with subjects acting on the behalf of that user: **Package AID**.
- FIA_USB.1.2/AID The TSF shall enforce the following rules on the initial association of user security attributes with subjects acting on the behalf of users: rules are defined in FDP_ACC.2/Firewall and FDP_ACF.1/Firewall.
- **FIA_USB.1.3/AID** The TSF shall enforce the following rules governing changes to the user security attributes associated with subjects acting on the behalf of users: **none**.

Application Note:

The user is the applet and the subject is the S.PACKAGE. The subject security attribute "Context" shall hold the user security attribute "package AID".

@ OT 2017 PUBLIC 124/228



FMT_MTD.1/JCRE Management of TSF data

FMT_MTD.1.1/JCRE The TSF shall restrict the ability to **modify** the **list of registered** applets' AIDs to the JCRE.

Application Note:

- The installer and the Java Card RE manage other TSF data such as the applet life cycle or CAP files, but this management is implementation specific. Objects in the Java programming language may also try to query AIDs of installed applets through the lookupAID(...) API method.
- The installer, applet deletion manager or even the card manager may be granted the right to modify the list of registered applets' AIDs in specific implementations (possibly needed for installation and deletion; see #.DELETION and #.INSTALL).

FMT MTD.3/JCRE Secure TSF data

FMT_MTD.3.1/JCRE The TSF shall ensure that only secure values are accepted for **the** registered applets' AIDs.

9.1.2 InstG Security Functional Requirements

This group consists of the SFRs related to the installation of the applets, which addresses security aspects outside the runtime. The installation of applets is a critical phase, which lies partially out of the Boundary of the firewall, and therefore requires specific treatment. In this PP, loading a package or installing an applet modeled as importation of user data (that is, user application's data) with its security attributes (such as the parameters of the applet used in the firewall rules).

FDP_ITC.2/Installer Import of user data with security attributes

@ OT 2017 PUBLIC 125/228



- **FDP_ITC.2.1/Installer** The TSF shall enforce the **PACKAGE LOADING information flow control SFP** when importing user data, controlled under the SFP, from outside of the TOE.
- **FDP_ITC.2.2/Installer** The TSF shall use the security attributes associated with the imported user data.
- **FDP_ITC.2.3/Installer** The TSF shall ensure that the protocol used provides for the unambiguous association between the security attributes and the user data received.
- **FDP_ITC.2.4/Installer** The TSF shall ensure that interpretation of the security attributes of the imported user data is as intended by the source of the user data.
- **FDP_ITC.2.5/Installer** The TSF shall enforce the following rules when importing user data controlled under the SFP from outside the TOE:

Package loading is allowed only if, for each dependent package, its AID attribute is equal to a resident package AID attribute, the major (minor) Version attribute associated to the dependent package is lesser than or equal to the major (minor) Version attribute associated to the resident package ([R8], §4.5.2)..

Application Note:

FDP_ITC.2.1/Installer:

 The most common importation of user data is package loading and applet installation on the behalf of the installer. Security attributes consist of the shareable flag of the class component, AID and version numbers of the package, maximal operand stack size and number of local variables for each method, and export and import components (accessibility).

FDP_ITC.2.3/Installer:

• The format of the CAP file is precisely defined in [R8] specifications; it contains the user data (like applet's code and data) and the security attributes altogether. Therefore there is no association to be carried out elsewhere.

FDP_ITC.2.4/Installer:

• Each package contains a package Version attribute, which is a pair of major and minor version numbers ([R8], §4.5). With the AID, it describes the package defined in the CAP file. When an export file is used during preparation of a CAP file, the versions numbers and AIDs indicated in the export file are recorded in the CAP files ([R8], §4.5.2): the dependent packages Versions and AIDs attributes allow the retrieval of these identifications. Implementation-dependent checks may occur on a case-by-case basis to indicate that package files are binary compatible. However, package files do have "package Version Numbers" ([R8]) used to indicate binary compatibility or incompatibility between successive implementations of a package, which obviously directly concern this requirement.

@ OT 2017 PUBLIC 126/228



FDP_ITC.2.5/Installer:

- A package may depend on (import or use data from) other packages already installed. This dependency is explicitly stated in the loaded package in the form of a list of package AIDs.
- The intent of this rule is to ensure the binary compatibility of the package with those already on the card ([R8], §4.4).
- The installation (the invocation of an applet's install method by the installer) is implementation dependent ([R7], §11.2).
- Other rules governing the installation of an applet, that is, its registration to make it SELECTable by giving it a unique AID, are also implementation dependent (see, for example, [R7], §11).

FMT_SMR.1/Installer Security roles

FMT_SMR.1.1/Installer The TSF shall maintain the roles: S.INSTALLER.

FMT_SMR.1.2/Installer The TSF shall be able to associate users with roles.

FPT_FLS.1/Installer Failure with preservation of secure state

FPT_FLS.1.1/Installer The TSF shall preserve a secure state when the following types of failures occur: the installer fails to load/install a package/applet as described in [R7] §11.1.4.

Application Note:

The TOE may provide additional feedback information to the card manager in case of potential security violations (see FAU ARP.1).

FPT_RCV.3/Installer Automated recovery without undue loss

FPT_RCV.3.1/Installer When automated recovery from An applet (i.e. a package) is considered as loaded, once its reference is written in the list of the loaded packages (i.e. instantiated applets). This is the ultimate stage of the applet/package installation, done when everything has succeeded before (verification, initialization, object instantiation). If an error occurs before registration, everything must be rolled back. For package installation, the garbage collector will automatically remove the package code since we stopped installation before the package recording. For applet installation, we mainly relies on garbage collector, as it is done for package, to remove the applet instance and AID objects (since the applet is not on the root of persistence, these objects are unreachable). On applet

@ OT 2017 PUBLIC 127/228



installation, its install method is called which can lead to change the states of the VM objects. To rollback the modifications eventually made in field of other persistent objects, the installation is surrounded by a transaction (that is aborted). Finally, we have additional mechanisms to rollback modifications eventually done in the field of transient arrays since they are not covered but the transaction (volatile data is not in the scope of Java Card transaction) is not possible, the TSF shall enter a maintenance mode where the ability to return to a secure state is provided.

FPT_RCV.3.2/Installer For **installation of the applet**, the TSF shall ensure the return of the TOE to a secure state using automated procedures.

FPT_RCV.3.3/Installer The functions provided by the TSF to recover from failure or service discontinuity shall ensure that the secure initial state is restored without exceeding **the loss of the Executable Load File being installed** for loss of TSF data or objects under the control of the TSF.

FPT_RCV.3.4/Installer The TSF shall provide the capability to determine the objects that were or were not capable of being recovered.

Application Note:

FPT_RCV.3.1/Installer:

• This element is not within the scope of the Java Card specification, which only mandates the behaviour of the Java Card System in good working order. Further details on the "maintenance mode" shall be provided in specific implementations. The following is an excerpt from [CC2], p298: In this maintenance mode normal operation might be impossible or severely restricted, as otherwise insecure situations might occur. Typically, only authorised users should be allowed access to this mode but the real details of who can access this mode is a function of FMT: Security management. If FMT: Security management does not put any controls on who can access this mode, then it may be acceptable to allow any user to restore the system if the TOE enters such a state. However, in practice, this is probably not desirable as the user restoring the system has an opportunity to configure the TOE in such a way as to violate the SFRs.

FPT RCV.3.2/Installer:

- Should the installer fail during loading/installation of a package/applet, it has to revert
 to a "consistent and secure state". The Java Card RE has some clean up duties as
 well; see [R7], §11.1.5 for possible scenarios. Precise behaviour is left to
 implementers. This component shall include among the listed failures the deletion of
 a package/applet. See ([R7], 11.3.4) for possible scenarios. Precise behaviour is left
 to implementers.
- Other events such as the unexpected tearing of the card, power loss, and so on, are partially handled by the underlying hardware platform (see [R24]) and, from the TOE's side, by events "that clear transient objects" and transactional features. See FPT_FLS.1.1, FDP_RIP.1/TRANSIENT, FDP_RIP.1/ABORT and FDP_ROL.1/FIREWALL.

FPT_RCV.3.3/Installer:

@ OT 2017 PUBLIC 128/228



• The quantification is implementation dependent, but some facts can be recalled here. First, the SCP ensures the atomicity of updates for fields and objects, and a power-failure during a transaction or the normal runtime does not create the loss of otherwise-permanent data, in the sense that memory on a smart card is essentially persistent with this respect (EEPROM). Data stored on the RAM and subject to such failure is intended to have a limited lifetime anyway (runtime data on the stack, transient objects' contents). According to this, the loss of data within the TSF scope should be limited to the same restrictions of the transaction mechanism.

9.1.3 ADELG Security Functional Requirements

This group consists of the SFRs related to the deletion of applets and/or packages, enforcing the applet deletion manager (ADEL) policy on security aspects outside the runtime. Deletion is a critical operation and therefore requires specific treatment. This policy is better thought as a frame to be filled by ST implementers.

FDP_ACC.2/ADEL Complete access control

FDP_ACC.2.1/ADEL The TSF shall enforce the ADEL access control SFP on S.ADEL, S.JCRE, S.JCVM, O.JAVAOBJECT, O.APPLET and O.CODE_PKG and all operations among subjects and objects covered by the SFP.

Refinement:

The operations involved in the policy are:

- o OP.DELETE_APPLET,
- o OP.DELETE_PCKG,
- o OP.DELETE_PCKG_APPLET.

FDP_ACC.2.2/ADEL The TSF shall ensure that all operations between any subject controlled by the TSF and any object controlled by the TSF are covered by an access control SFP.

FDP ACF.1/ADEL Security attribute based access control

FDP_ACF.1.1/ADEL The TSF shall enforce the **ADEL access control SFP** to objects based on the following:

Subject/Object	Attributes
S.JCVM	Active Applets
S.JCRE	Selected Applet Context, Registered Applets, Resident Packages
O.CODE_PKG	Package AID, Dependent Package AID, Static References
O.APPLET	Applet Selection Status
O.JAVAOBJECT	Owner, Remote

@ OT 2017 PUBLIC 129/228



.

FDP_ACF.1.2/ADEL The TSF shall enforce the following rules to determine if an operation among controlled subjects and controlled objects is allowed:

In the context of this policy, an object O is reachable if and only if one of the following conditions hold:

- o (1) the owner of O is a registered applet instance A (O is reachable from A),
- o (2) a static field of a resident package P contains a reference to O (O is reachable from P),
- o (3) there exists a valid remote reference to O (O is remote reachable),
- (4) there exists an object O' that is reachable according to either (1) or (2) or
 (3) above and O' contains a reference to O (the reachability status of O is that of O').

The following access control rules determine when an operation among controlled subjects and objects is allowed by the policy:

- o R.JAVA.14 ([R7], §11.3.4.1, Applet Instance Deletion): S.ADEL may perform OP.DELETE_APPLET upon an O.APPLET only if,
 - (1) S.ADEL is currently selected,
 - (2) there is no instance in the context of O.APPLET that is active in any logical channel and
 - (3) there is no O.JAVAOBJECT owned by O.APPLET such that either O.JAVAOBJECT is reachable from an applet instance distinct from O.APPLET, or O.JAVAOBJECT is reachable from a package P, or ([R7], §8.5) O.JAVAOBJECT is remote reachable.
- o R.JAVA.15 ([R7], §11.3.4.1, Multiple Applet Instance Deletion): S.ADEL may perform OP.DELETE_APPLET upon several O.APPLET only if,
 - (1) S.ADEL is currently selected,
 - (2) there is no instance of any of the O.APPLET being deleted that is active in any logical channel and
 - (3) there is no O.JAVAOBJECT owned by any of the O.APPLET being deleted such that either O.JAVAOBJECT is reachable from an applet instance distinct from any of those O.APPLET, or O.JAVAOBJECT is reachable from a package P, or ([R7], §8.5) O.JAVAOBJECT is remote reachable.
- o R.JAVA.16 ([R7], §11.3.4.2, Applet/Library Package Deletion): S.ADEL may perform OP.DELETE_PCKG upon an O.CODE_PKG only if,
 - (1) S.ADEL is currently selected,
 - (2) no reachable O.JAVAOBJECT, from a package distinct from O.CODE_PKG that is an instance of a class that belongs to O.CODE_PKG, exists on the card and
 - (3) there is no resident package on the card that depends on O.CODE PKG.
- R.JAVA.17 ([R7], §11.3.4.3, Applet Package and Contained Instances Deletion): S.ADEL may perform OP.DELETE_PCKG_APPLET upon an O.CODE PKG only if,
 - (1) S.ADEL is currently selected,

@ OT 2017 PUBLIC 130/228



- (2) no reachable O.JAVAOBJECT, from a package distinct from O.CODE_PKG, which is an instance of a class that belongs to O.CODE_PKG exists on the card,
- (3) there is no package loaded on the card that depends on O.CODE_PKG, and
- (4) for every O.APPLET of those being deleted it holds that: (i) there is no instance in the context of O.APPLET that is active in any logical channel and (ii) there is no O.JAVAOBJECT owned by O.APPLET such that either O.JAVAOBJECT is reachable from an applet instance not being deleted, or O.JAVAOBJECT is reachable from a package not being deleted, or ([R7], §8.5) O.JAVAOBJECT is remote reachable.

FDP_ACF.1.3/ADEL The TSF shall explicitly authorise access of subjects to objects based on the following additional rules: **none**.

FDP_ACF.1.4/ADEL [Editorially Refined] The TSF shall explicitly deny access of any subject but S.ADEL to O.CODE_PKG or O.APPLET for the purpose of deleting them from the card.

Application Note:

FDP_ACF.1.2/ADEL:

- This policy introduces the notion of reachability, which provides a general means to describe objects that are referenced from a certain applet instance or package.
- S.ADEL calls the "uninstall" method of the applet instance to be deleted, if
 implemented by the applet, to inform it of the deletion request. The order in which
 these calls and the dependencies checks are performed are out of the scope of this
 Security Target.

FDP_RIP.1/ADEL Subset residual information protection

FDP_RIP.1.1/ADEL The TSF shall ensure that any previous information content of a resource is made unavailable upon the **deallocation of the resource from** the following objects: **applet instances and/or packages when one of the deletion operations in FDP_ACC.2.1/ADEL is performed on them**.

Application Note:

Deleted freed resources (both code and data) may be reused, depending on the way they were deleted (logically or physically). Requirements on de-allocation during applet/package deletion are described in [R7], §11.3.4.1, §11.3.4.2 and §11.3.4.3.

FMT MSA.1/ADEL Management of security attributes

@ OT 2017 PUBLIC 131/228



FMT_MSA.1.1/ADEL The TSF shall enforce the ADEL access control SFP to restrict the ability to modify the security attributes Registered Applets and Resident Packages to the Java Card RE.

FMT MSA.3/ADEL Static attribute initialisation

FMT_MSA.3.1/ADEL The TSF shall enforce the **ADEL** access control **SFP** to provide restrictive default values for security attributes that are used to enforce the SFP.

FMT_MSA.3.2/ADEL The TSF shall allow the **following role(s)**: **none**, to specify alternative initial values to override the default values when an object or information is created.

FMT_SMF.1/ADEL Specification of Management Functions

FMT_SMF.1.1/ADEL The TSF shall be capable of performing the following management functions: **modify the list of registered applets' AIDs and the Resident Packages**.

Application Note:

The modification of the Active Applets security attribute should be performed in accordance with the rules given in [R7], §4.

FMT_SMR.1/ADEL Security roles

FMT_SMR.1.1/ADEL The TSF shall maintain the roles: applet deletion manager.

FMT SMR.1.2/ADEL The TSF shall be able to associate users with roles.

FPT_FLS.1/ADEL Failure with preservation of secure state

FPT_FLS.1.1/ADEL The TSF shall preserve a secure state when the following types of failures occur: the applet deletion manager fails to delete a package/applet as described in [R7], §11.3.4.

Application Note:

- The TOE may provide additional feedback information to the card manager in case of a potential security violation (see FAU_ARP.1).
- The Package/applet instance deletion must be atomic. The "secure state" referred to in the requirement must comply with Java Card specification ([R7], §11.3.4.)

@ OT 2017 PUBLIC 132/228



9.1.4 ODELG Security Functional Requirements

The following requirements concern the object deletion mechanism. This mechanism is triggered by the applet that owns the deleted objects by invoking a specific API method.

FDP RIP.1/ODEL Subset residual information protection

FDP_RIP.1.1/ODEL The TSF shall ensure that any previous information content of a resource is made unavailable upon the deallocation of the resource from the following objects: the objects owned by the context of an applet instance which triggered the execution of the method javacard.framework.JCSystem.requestObjectDeletion().

Application Note:

- Freed data resources resulting from the invocation of the method javacard.framework.JCSystem.requestObjectDeletion() may be reused. Requirements on de-allocation after the invocation of the method are described in [R6].
- There is no conflict with FDP_ROL.1 here because of the bounds on the rollback mechanism: the execution of requestObjectDeletion() is not in the scope of the rollback because it must be performed in between APDU command processing, and therefore no transaction can be in progress.

FPT FLS.1/ODEL Failure with preservation of secure state

FPT_FLS.1.1/ODEL The TSF shall preserve a secure state when the following types of failures occur: **the object deletion functions fail to delete all the unreferenced objects owned by the applet that requested the execution of the method**.

Application Note:

The TOE may provide additional feedback information to the card manager in case of potential security violation (see FAU_ARP.1).

9.1.5 CarG Security Functional Requirements

This group includes requirements for preventing the installation of packages that has not been bytecode verified, or that has been modified after bytecode verification.

@ OT 2017 PUBLIC 133/228



FCO_NRO.2/CM Enforced proof of origin

- **FCO_NRO.2.1/CM** The TSF shall enforce the generation of evidence of origin for transmitted **application packages** at all times.
- **FCO_NRO.2.2/CM [Editorially Refined]** The TSF shall be able to relate the **identity** of the originator of the information, and the **application package contained in** the information to which the evidence applies.
- **FCO_NRO.2.3/CM** The TSF shall provide a capability to verify the evidence of origin of information to **recipient** given **immediate verification**.

Application Note:

FCO NRO.2.1/CM:

• Upon reception of a new application package for installation, the card manager shall first check that it actually comes from the verification authority. The verification authority is the entity responsible for bytecode verification.

FCO_NRO.2.3/CM:

The exact limitations on the evidence of origin are implementation dependent. In most
of the implementations, the card manager performs an immediate verification of the
origin of the package using an electronic signature mechanism, and no evidence is
kept on the card for future verifications.

FDP IFC.2/CM Complete information flow control

- **FDP_IFC.2.1/CM** The TSF shall enforce the **PACKAGE LOADING information flow control SFP** on **S.INSTALLER**, **S.BCV**, **S.CAD** and **I.APDU** and all operations that cause that information to flow to and from subjects covered by the SFP.
- **FDP_IFC.2.2/CM** The TSF shall ensure that all operations that cause any information in the TOE to flow to and from any subject in the TOE are covered by an information flow control SFP.

Application Note:

- The subjects covered by this policy are those involved in the loading of an application package by the card through a potentially unsafe communication channel.
- The operations that make information to flow between the subjects are those enabling to send a message through and to receive a message from the communication channel linking the card to the outside world. It is assumed that any message sent through the channel as clear text can be read by an attacker. Moreover, an attacker may capture any message sent through the communication channel and send its own messages to the other subjects.

@ OT 2017 PUBLIC 134/228



 The information controlled by the policy is the APDUs exchanged by the subjects through the communication channel linking the card and the CAD. Each of those messages contain part of an application package that is required to be loaded on the card, as well as any control information used by the subjects in the communication protocol.

FDP_IFF.1/CM Simple security attributes

- FDP_IFF.1.1/CM The TSF shall enforce the PACKAGE LOADING information flow control SFP based on the following types of subject and information security attributes: LoadFile, Dap.
- FDP_IFF.1.2/CM The TSF shall permit an information flow between a controlled subject and controlled information via a controlled operation if the following rules hold: the rules describing the communication protocol used by the CAD and the card for transmitting a new package, see chapter 9.3.9 [R9].
- FDP IFF.1.3/CM The TSF shall enforce the none.
- **FDP_IFF.1.4/CM** The TSF shall explicitly authorise an information flow based on the following rules: **none**.
- FDP_IFF.1.5/CM The TSF shall explicitly deny an information flow based on the following rules: the rules describing the communication protocol used by the CAD and the card for transmitting a new package, see chapter 9.3.9 [R9].

Application Note:

FDP_IFF.1.1/CM:

• The security attributes used to enforce the PACKAGE LOADING SFP are implementation dependent. More precisely, they depend on the communication protocol enforced between the CAD and the card. For instance, some of the attributes that can be used are: (1) the keys used by the subjects to encrypt/decrypt their messages; (2) the number of pieces the application package has been split into in order to be sent to the card; (3) the ordinal of each piece in the decomposition of the package, etc. See for example Appendix D of [R12].

FDP IFF.1.2/CM:

• The precise set of rules to be enforced by the function is implementation dependent. The whole exchange of messages shall verify at least the following two rules: (1) the subject S.INSTALLER shall accept a message only if it comes from the subject S.CAD; (2) the subject S.INSTALLER shall accept an application package only if it has received without modification and in the right order all the APDUs sent by the subject S.CAD.

FDP_UIT.1/CM Data exchange integrity

@ OT 2017 PUBLIC 135/228



- FDP_UIT.1.1/CM The TSF shall enforce the PACKAGE LOADING information flow control SFP to receive user data in a manner protected from deletion, insertion, replay and modification errors.
- **FDP_UIT.1.2/CM [Editorially Refined]** The TSF shall be able to determine on receipt of user data, whether **modification**, **deletion**, **insertion**, **replay of some of the pieces of the application sent by the CAD** has occurred.

Application Note:

Modification errors should be understood as modification, substitution, unrecoverable ordering change of data and any other integrity error that may cause the application package to be installed on the card to be different from the one sent by the CAD.

FIA_UID.1/CM Timing of identification

- **FIA_UID.1.1/CM** The TSF shall allow **Execution of Card Manager** on behalf of the user to be performed before the user is identified.
- **FIA_UID.1.2/CM** The TSF shall require each user to be successfully identified before allowing any other TSF-mediated actions on behalf of that user.

Application Note:

The list of TSF-mediated actions is implementation-dependent, but package installation requires the user to be identified. Here by user is meant the one(s) that in the Security Target shall be associated to the role(s) defined in the component FMT_SMR.1/CM.

FMT_MSA.1/CM Management of security attributes

FMT MSA.1.1/CM The TSF shall enforce the PACKAGE LOADING information flow control SFP modify security attributes to restrict the ability to the AS.KEYSET_VERSION, AS.KEYSET_VALUE, Default SELECTED Privileges, AS.CMLIFECYC to CARD MANAGER.

FMT MSA.3/CM Static attribute initialisation

@ OT 2017 PUBLIC 136/228



- **FMT_MSA.3.1/CM** The TSF shall enforce the **PACKAGE LOADING** information flow control **SFP** to provide **restrictive** default values for security attributes that are used to enforce the SFP.
- **FMT_MSA.3.2/CM** The TSF shall allow the **Card manager** to specify alternative initial values to override the default values when an object or information is created.

FMT_SMF.1/CM Specification of Management Functions

FMT_SMF.1.1/CM The TSF shall be capable of performing the following management functions: Modify the following security attributes: AS.KEYSET_VERSION, AS.KEYSET_VALUE, Default SELECTED Privileges, AS.CMLIFECYC.

FMT_SMR.1/CM Security roles

FMT_SMR.1.1/CM The TSF shall maintain the roles Card manager.

FMT_SMR.1.2/CM The TSF shall be able to associate users with roles.

FTP ITC.1/CM Inter-TSF trusted channel

- **FTP_ITC.1.1/CM** The TSF shall provide a communication channel between itself and another trusted IT product that is logically distinct from other communication channels and provides assured identification of its end points and protection of the channel data from modification or disclosure.
- FTP_ITC.1.2/CM [Editorially Refined] The TSF shall permit the CAD placed in the card issuer secured environment to initiate communication via the trusted channel.
- FTP_ITC.1.3/CM The TSF shall initiate communication via the trusted channel for loading/installing a new application package on the card.

Application Note:

New packages can be installed on the card only on demand of the card issuer.

9.1.5.1 Additional Security Functional Requirements for CM

FPT_TST.1 TSF testing

@ OT 2017 PUBLIC 137/228



- **FPT_TST.1.1** The TSF shall run a suite of self tests **during initial start-up** to demonstrate the correct operation of **the TSF**.
- **FPT_TST.1.2** The TSF shall provide authorised users with the capability to verify the integrity of **TSF data**.
- **FPT_TST.1.3** The TSF shall provide authorised users with the capability to verify the integrity of **stored TSF executable code**.

Application Note:

Namely, "stored TSF executable code" encompasses the patch. During startup, the TOE checks the integrity of the patch.

Other self tests are described in AGD_PRE, chapter 8 [R39]. Namely, According to the protocol used Known Answer Test (or POST for Power On Self Tests) checks SHA, RSA, ECDSA either in startup or during 1st use. Those latter tests are configurable.

RNG, CRC, DES and AES set of self tests can be performed in startup, regarding the configuration.

FCO NRO.2/CM DAP Enforced proof of origin

- **FCO_NRO.2.1/CM_DAP** The TSF shall enforce the generation of evidence of origin for transmitted **Loadfile** at all times.
- FCO_NRO.2.2/CM_DAP The TSF shall be able to relate the AS.KEYSET_VALUE of the originator of the information, and the CAP file components of the information to which the evidence applies.
- **FCO_NRO.2.3/CM_DAP** The TSF shall provide a capability to verify the evidence of origin of information to **recipient** given **during CAP file loading**.

Application Note:

This feature included in this st allows an Application Provider to require that their Application code to be loaded on the card shall be checked for integrity and authenticity. The DAP Verification Key is identified by the Key Version Number '73' and the Key Identifier '01'.

See description in §9.2.1 of GlobalPlatform Card Specification for more details [9].

In this implementation, DAPs are generated and verified according the one of the following schemes:

• The RSA scheme (Variant 1) specified in appendix C.6.1 of [9] is supported. For this scheme, the DAP Verification Key shall be a 1024-bits RSA public key.

@ OT 2017 PUBLIC 138/228



- The RSA scheme (Variant 2) specified in § 5.2 of GlobalPlatform specification Amendment D [46]. For this scheme, the DAP Verification Key shall be a 2048-bits RSA public key. The algorithm is RSASSA-PSS as defined in PKCS#1.
- The AES scheme specified in appendix C.6.1 of [9] is supported. For this scheme, the DAP Verification Key shall be a 128-bits AES key.

FIA_AFL.1/CM Authentication failure handling

- **FIA_AFL.1.1/CM** The TSF shall detect when 1 unsuccessful authentication attempts occur related to **U.Card Issuer authentication**.
- **FIA_AFL.1.2/CM** When the defined number of unsuccessful authentication attempts has been **met and surpassed**, the TSF shall **slow down exponentially the next authentication**.

FIA_UAU.1/CM Timing of authentication

- **FIA_UAU.1.1/CM** The TSF shall allow **Get_Data**, **Initialize_Update**, **Select** on behalf of the user to be performed before the user is authenticated.
- **FIA_UAU.1.2/CM** The TSF shall require each user to be successfully authenticated before allowing any other TSF-mediated actions on behalf of that user.

FIA_UAU.4/CardIssuer Single-use authentication mechanisms

FIA_UAU.4.1/CardIssuer The TSF shall prevent reuse of authentication data related to **the Card Issuer authentication mechanism**.

FIA UAU.7/CardIssuer Protected authentication feedback

FIA_UAU.7.1/CardIssuer The TSF shall provide only the result of the authentication (NOK), the key set version, Secure channel identifier and the card random and the card cryptogram to the user while the authentication is in progress.

FPR_UNO.1/Key_CM Unobservability

FPR_UNO.1.1/Key_CM The TSF shall ensure that **all subjects** are unable to observe the operation **OP.IMPORT_KEY** on **Key** by **D.JCS_KEYS**.

@ OT 2017 PUBLIC 139/228



FPT_TDC.1/CM Inter-TSF basic TSF data consistency

FPT_TDC.1.1/CM The TSF shall provide the capability to consistently interpret **AS.KEYSET_VALUE**, **Packages** when shared between the TSF and another trusted IT product.

FPT_TDC.1.2/CM The TSF shall use **the PUT KEY data format** when interpreting the TSF data from another trusted IT product.

FMT_SMR.2/CM Restrictions on security roles

FMT_SMR.2.1/CM The TSF shall maintain the roles: see below.

FMT_SMR.2.2/CM The TSF shall be able to associate users with roles.

FMT_SMR.2.3/CM The TSF shall ensure that the conditions see details below:

Roles	Condition for this role
R.personaliser	Successful authentication (Card Issuer) using a key set of the Card Manager or Security Domain associates with CM life cycle phase from OP_READY to SECURED
R.Card_Manager	Successful authentication (of Card Issuer) using its key set, with CM life cycle phase from OP_READY to SECURED
R.Security_Domain	Successful authentication (of application provider) using its key set, with CM life cycle phase different from locked
R.Use_API	Successful identification (of Applet), with Applet life cycle phase after SELECTABLE
R.Applet_privilege	have the privilege to modify CM life cycle, ATR, and also Global Pin
are satisfied	

FCS_COP.1/CM Cryptographic operation

FCS_COP.1.1/CM The TSF shall perform see table below in accordance with a specified cryptographic algorithm see table below and cryptographic key sizes see table below that meet the following:

Cryptographic operation	Algorithm	Key length	Standard
TOE authentication key ISK/KMC	SCP02	112 bits	GP 2.2.1
TOE authentication key ISK/KMC	SCP03	128/192/256 bits	GP 2.2.1

@ OT 2017 PUBLIC 140/228



Cryptographic operation	Algorithm	Key length	Standard
SCP02 - signature, verification of signature, encryption and decryption	TDES	112 bits	SCP02 – GP 2.2.1
SCP03 - signature, verification of signature, encryption and decryption	AES	128/192/256 bits	SCP03 – GP 2.2.1
SCPF3 - signature, verification of signature, encryption and decryption	AES	128 bits	Proprietary

9.1.5.2 Additional Security Functional Requirements for Resident application

FDP_ACC.2/PP Complete access control

FDP_ACC.2.1/PP The TSF shall enforce the **Access Control** on **See below** and all operations among subjects and objects covered by the SFP

Access Control	
Prepersonalisation Access Control	S.Resident application and for all objects
Patch & Locks Loading Access Control	S.TOE and for all objects

.FDP_ACC.2.2/PP The TSF shall ensure that all operations between any subject controlled by the TSF and any object controlled by the TSF are covered by an access control SFP.

Application note:

This SFR enforces the access control for the patch and locks loading and the ISK loading.

FDP_ACF.1/PP Security attribute based access control

FDP_ACF.1.1/PP The TSF shall enforce the Access Control on **See below** to objects based on the following:

Access Control	
Prepersonalisation Access Control	AS_AUTH_MSK_STATUS
Patch & Locks Loading Access Control	AS_AUTH_MSK_STATUS

@ OT 2017 PUBLIC 141/228



- **FDP_ACF.1.2/PP** The TSF shall enforce the following rules to determine if an operation among controlled subjects and controlled objects is allowed: **AS.AUTH_MSK_STATUS=TRUE**.
- **FDP_ACF.1.3/PP** The TSF shall explicitly authorise access of subjects to objects based on the following additional rules: **none**.
- **FDP_ACF.1.4/PP** The TSF shall explicitly deny access of subjects to objects based on the following additional rules: **none**.

FDP_UCT.1/PP Basic data exchange confidentiality

FDP_UCT.1.1/PP The TSF shall enforce the **Prepersonalisation access control and Patch and Locks loading access control** to **receive** user data in a manner protected from unauthorised disclosure.

Application note:

For the Prepersonalisation access control, the MSK is used to cipher the data transmitted (ISK). For the Patch and Locks loading access control, the LSK is used to cipher the data transmitted.

FDP_ITC.1/PP Import of user data without security attributes

- **FDP_ITC.1.1/PP** The TSF shall enforce the **Prepersonalisation access control and Patch** and Locks loading access control when importing user data, controlled under the SFP, from outside of the TOE.
- **FDP_ITC.1.2/PP** The TSF shall ignore any security attributes associated with the user data when imported from outside the TOE.
- **FDP_ITC.1.3/PP** The TSF shall enforce the following rules when importing user data controlled under the SFP from outside the TOE: **none**.

FIA AFL.1/PP Authentication failure handling

- **FIA_AFL.1.1/PP** The TSF shall detect when **3** unsuccessful authentication attempts occur related to **U.Card_manufacturer authentication**.
- **FIA_AFL.1.2/PP** When the defined number of unsuccessful authentication attempts has been **met**, the TSF shall **always return an error**.

FIA_UAU.1/PP Timing of authentication

@ OT 2017 PUBLIC 142/228



- FIA_UAU.1.1/PP The TSF shall allow INITIALIZE AUTHENTICATION PROCESS, GET DATA, MANAGE CHANNEL, SELECT APPLET on behalf of the user to be performed before the user is authenticated.
- **FIA_UAU.1.2/PP** The TSF shall require each user to be successfully authenticated before allowing any other TSF-mediated actions on behalf of that user.

FIA_UID.1/PP Timing of identification

- FIA_UID.1.1/PP The TSF shall allow INITIALIZE AUTHENTICATION PROCESS, GET DATA, MANAGE CHANNEL, SELECT APPLET on behalf of the user to be performed before the user is identified.
- **FIA_UID.1.2/PP** The TSF shall require each user to be successfully identified before allowing any other TSF-mediated actions on behalf of that user.

FMT_MSA.1/PP Management of security attributes

FMT_MSA.1.1/PP The TSF shall enforce the **Prepersonalisation access control** to restrict the ability to **modify** the security attributes **AS.AUTH_MSK_STATUS** to **R.Prepersonaliser**.

FMT_SMF.1/PP Specification of Management Functions

FMT_SMF.1.1/PP The TSF shall be capable of performing the following management functions: **modify security attributes**.

FIA ATD.1/CardManu User attribute definition

FIA_ATD.1.1/CardManu The TSF shall maintain the following list of security attributes belonging to individual users: **AS.AUTH_MSK_STATUS**.

FIA_UAU.4/CardManu Single-use authentication mechanisms

FIA_UAU.4.1/CardManu The TSF shall prevent reuse of authentication data related to the Card Manufacturer authentication mechanism.

FIA UAU.7/CardManu Protected authentication feedback

@ OT 2017 PUBLIC 143/228



FIA_UAU.7.1/CardManu The TSF shall provide only the result of the authentication (NOK) and the random to the user while the authentication is in progress.

FMT_MOF.1/PP Management of security functions behaviour

FMT_MOF.1.1/PP The TSF shall restrict the ability to see below the functions see below to:

	Functions	Role
Disable	INITIALIZE AUTHENTICATION PROCESS, EXTERNAL AUTHENTICATE, INSTALL, UPDATE SECURE, LOAD APPLET, GET DATA	R.Prepersonaliser
Modify the behaviour of	Self tests described in FPT_TST.1	R.Prepersonaliser
Modify the behaviour of	All functions	R.Developer

Application note:

The first operation ensures the irreversible locking of the patch and locks loading features once in OP_READY, after pre production state. Once in OP_READY state, those APDU cannot be used.

The second operation described the product configuration regarding self tests, as described in AGD_PRE, chapter 8 [R39].

The last operation permits the loading of patch and locks during phase 5.

FMT_SMR.2/PP Restrictions on security roles

FMT_SMR.2.1/PP The TSF shall maintain the roles: R.Prepersonaliser and R.Developer.

FMT_SMR.2.2/PP The TSF shall be able to associate users with roles.

FMT_SMR.2.3/PP The TSF shall ensure that the conditions **see refinement below** are satisfied.

Refinement:

Roles	Condition for this role
	Successful authentication (of Card Manufacturer) using MSK and card still in prepersonalisation state, in phase 4-5.

@ OT 2017 PUBLIC 144/228



R.Developer Succesful authentication (of TOE developer) using LSK in phase	4-5
--	-----

FMT MSA.3/PP Static attribute initialisation

FMT_MSA.3.1/PP The TSF shall enforce the **Prepersonalisation access control** to provide **same rights by** default values for security attributes that are used to enforce the SFP.

FMT_MSA.3.2/PP The TSF shall allow the **following role(s):none** to specify alternative initial values to override the default values when an object or information is created.

FCS_COP.1/PP Cryptographic operation

FCS_COP.1.1/PP The TSF shall perform see table below in accordance with a specified cryptographic algorithm see table below and cryptographic key sizes see table below that meet the following:

Cryptographic operation	Algorithm	Key length	Standard
Decryption (MSK) and signature verification	DES	112 bits	FIPS-PUB 46-3 (ANSI X3.92), FIPS PUB 81 or ISO/IEC 9797, Data integrity mechanism
Card Manufacturer authentication (MSK)	DES	112 bits	FIPS PUB 197
Card Manufacturer authentication (MSK)	AES	128, 192 and 256 bits	FIPS-PUB 46-3 (ANSI X3.92), FIPS PUB 81 or ISO/IEC 9797, Data integrity mechanism
Decryption (of patch and locks ciphered with LSK) and signature verification	TDES	112 bits	FIPS-PUB 46-3 (ANSI X3.92), FIPS PUB 81 or ISO/IEC 9797, Data integrity mechanism
TOE authentication key ISK/KMC	TDES	112 bits	FIPS PUB 197

FCS_CKM.4/PP Cryptographic key destruction

FCS_CKM.4.1/PP The TSF shall destroy cryptographic keys in accordance with a specified cryptographic key destruction method **Key is set to NULL** that meets the following: **no**.

Application Note:

In phase 5, reaching OP_READY state, this SFR ensures the secure erasing of the LSK and MSK keys.

@ OT 2017 PUBLIC 145/228



In phases 3-4, MSK is diversified during the first command, and then replaced by the new value generated by FCS_CKM.1/PP.

FDP_UIT.1/PP Data exchange integrity

- FDP_UIT.1.1/PP The TSF shall enforce the Patch and locks and Prepersonalisation loading access control SFP to receive user data in a manner protected from modification errors.
- FDP_UIT.1.2/PP [Editorially Refined] The TSF shall be able to determine on receipt of user data, whether modification of some of the pieces of the application sent by the TOE developer and Card Manufacturer has occurred.

Application Note:

Modification errors should be understood as modification, substitution, unrecoverable ordering change of data and any other integrity error that may cause the patch or the locks to be installed on the card to be different from the one sent by the TOE Developer. The Patch and locks loading is performed by the TOE Developer via the command UPDATE SECURE, its integrity is ensured by a MAC, described in FCS_COP.1/PP. The ISK loading is performed by the Card Manufacturer via the command PUT KEY, its integrity is ensured by a MAC, described in FCS_COP.1/PP.

FCS_CKM.1/PP Cryptographic key generation

FCS_CKM.1.1/PP The TSF shall generate cryptographic keys in accordance with a specified cryptographic key generation algorithm see table below and specified cryptographic key sizes see table below that meet the following: see table below:

Cryptographic key generation algorithm	Cryptographic key size	List of standards
TOE's MSK derived from the MSK loaded in phase 1, using SHA-256	16, 24 and 32 bytes	None

Application Note:

Key derivation algorithm is detailed in AGD_PRE, §5 [R39].

FTP ITC.1/PP Inter-TSF trusted channel

@ OT 2017 PUBLIC 146/228



- **FTP_ITC.1.1/PP** The TSF shall provide a communication channel between itself and another trusted IT product that is logically distinct from other communication channels and provides assured identification of its end points and protection of the channel data from modification or disclosure.
- FTP_ITC.1.2/PP [Editorially Refined] The TSF shall permit the TOE Developer and Card Manufacturer to initiate communication via the trusted channel.
- FTP_ITC.1.3/PP The TSF shall initiate communication via the trusted channel for loading the patch code, locks and ISK on the card.

FAU_STG.2 Guarantees of audit data availability

- **FAU_STG.2.1** The TSF shall protect the stored audit records in the audit trail from unauthorized deletion.
- **FAU_STG.2.2** The TSF shall be able to **prevent** unauthorized modifications to the stored audit records in the audit trail.
- **FAU_STG.2.3** The TSF shall ensure that **Patch code identification** stored audit records will be maintained when the following conditions occur: **audit storage exhaustion**, **failure and attack**.

Application Note:

Patch code is loaded with its information and its CRC.

Information on the Patch code is directly retrieved from itself (identication and static signature) and is provided by GET DATA command. This information is protected from modification because the interfaces that enable its modification are deactivated once in OP READY state. More information is available in [R38].

9.1.5.3 Additional Security Functional Requirements for SmartCard Platform

FPT_PHP.3/SCP Resistance to physical attack

FPT_PHP.3.1/SCP The TSF shall resist **physical manipulation and physical probing** to the **all TOE components implementing the TSF** by responding automatically such that the SFRs are always enforced.

Application Note:

The physical manipulation and physical probing include: changing operational conditions every times: the frequency of the external clock, power supply, and temperature

@ OT 2017 PUBLIC 147/228



FPT_FLS.1/SCP Failure with preservation of secure state

FPT_FLS.1.1/SCP The TSF shall preserve a secure state when the following types of failures occur: **cf FAU_ARP.1**.

FPT_RCV.3/SCP Automated recovery without undue loss

- **FPT_RCV.3.1/SCP** When automated recovery from **none** is not possible, the TSF shall enter a maintenance mode where the ability to return to a secure state is provided.
- **FPT_RCV.3.2/SCP** For **all cases**, the TSF shall ensure the return of the TOE to a secure state using automated procedures.
- **FPT_RCV.3.3/SCP** The functions provided by the TSF to recover from failure or service discontinuity shall ensure that the secure initial state is restored without exceeding **the loss of the Executable Load File being installed** for loss of TSF data or objects under the control of the TSF.
- **FPT_RCV.3.4/SCP** The TSF shall provide the capability to determine the objects that were or were not capable of being recovered.

FPT RCV.4/SCP Function recovery

FPT_RCV.4.1/SCP The TSF shall ensure that **reading from and writing to static and objects' fields interrupted by power loss** have the property that the function either completes successfully, or for the indicated failure scenarios, recovers to a consistent and secure state.

FRU_FLT.1/SCP Degraded fault tolerance

FRU_FLT.1.1/SCP The TSF shall ensure the operation of **Fault tolerance** when the following failures occur: **Lack of EEPROM**.

Application Note:

The TOE implements a mechanism to detect a problem of EEPROM. During the life of the TOE, the Transaction area reduces its size to skip damaged EEPROM bytes. During the writing or erasing operations, up to 3 maximum attempts to get successful programming are done.

Otherwise the EXCEPTION EEPROM ERROR is raised.

@ OT 2017 PUBLIC 148/228



FPR_UNO.1/USE_KEY Unobservability

FPR_UNO.1.1/USE_KEY The TSF shall ensure that **all subjects** are unable to observe the operation **use** on **key** by **D.JCS_KEYS**.

FCS_RNG.1/SCP Random Number Generation

- **FCS_RNG.1.1/SCP** The TSF shall provide a **deterministic hybrid** random number generator that implements: **none**.
- FCS_RNG.1.2/SCP The TSF shall provide random numbers that meet NIST SP 800-90 [R30].
 - 9.1.5.4 Additional Security Functional Requirements for the applets

FIA_AFL.1/PIN Authentication failure handling

- FIA_AFL.1.1/PIN The TSF shall detect when an administrator configurable positive integer within from 1 to 127 for OwnerPIN unsuccessful authentication attempts occur related to any user authentication using a PIN.
- **FIA_AFL.1.2/PIN** When the defined number of unsuccessful authentication attempts has been **met**, the TSF shall **block the PIN**.

FMT_MTD.2/GP_PIN Management of limits on TSF data

- **FMT_MTD.2.1/GP_PIN** The TSF shall restrict the specification of the limits for **D.NB_REMAINTRYGLB**, **GlobalPIN** to **R.Card_Manager**.
- **FMT_MTD.2.2/GP_PIN** The TSF shall take the following actions, if the TSF data are at, or exceed, the indicated limits: **block D.PIN**.

R.Card_Manager Entity after Successful authentication (of Card Issuer) using its key set, with CM life cycle phase from OP_READY to SECURED

FPR_UNO.1/Applet Unobservability

@ OT 2017 PUBLIC 149/228



FPR_UNO.1.1/Applet The TSF shall ensure that **anybody** is unable to observe the operation **Comparison** on **two bytes arrays** by **S.APPLET**.

FMT MTD.1/PIN Management of TSF data

FMT_MTD.1.1/PIN The TSF shall restrict the ability to change_default, query and modify the OwnerPIN to applet itself.

FIA_AFL.1/GP_PIN Authentication failure handling

- FIA_AFL.1.1/GP_PIN The TSF shall detect when an administrator configurable positive integer within 3 to 15 unsuccessful authentication attempts occur related to any user authentication using a Global PIN.
- **FIA_AFL.1.2/GP_PIN** When the defined number of unsuccessful authentication attempts has been **met**, the TSF shall **block the Global PIN**.
 - 9.1.5.5 Additional Security Functional Requirements for BIO

FIA_AFL.1/PIN_BIO Authentication failure handling

- FIA_AFL.1.1/PIN_BIO The TSF shall detect when an administrator configurable positive integer within user defined maximum from 1 to 254 for D.BIO unsuccessful authentication attempts occur related to any user authentication using MOC.
- **FIA_AFL.1.2/PIN_BIO** When the defined number of unsuccessful authentication attempts has been **met**, the TSF shall **block the MOC**.

FMT_MTD.1/PIN_BIO Management of TSF data

- FMT_MTD.1.1/PIN_BIO The TSF shall restrict the ability to change_default, query and modify the D.BIO to applet itself.
 - 9.1.5.6 Additional Security Functional Requirements for Runtime Verification

Stack Control

FDP_ACC.2/RV_Stack Complete access control

@ OT 2017 PUBLIC 150/228



FDP_ACC.2.1/RV_Stack The TSF shall enforce the **Stack Access Control SFP** on **S.STACK** and all operations among subjects and objects covered by the SFP.

Refinement:

The operations involved in the policy are:

- o OP.OPERAND_STACK_ACCESS
- o OP.LOCAL_STACK_ACCESS
- **FDP_ACC.2.2/RV_Stack** The TSF shall ensure that all operations between any subject controlled by the TSF and any object controlled by the TSF are covered by an access control SFP.

FDP_ACF.1/RV_Stack Security attribute based access control

FDP_ACF.1.1/RV_Stack The TSF shall enforce the **Stack Access Control** to objects based on the following:

Subject/Object	Security attributes
S.APPLET	Active Applets, Applet Selection Status
S.STACK	Stack Pointer
S.JCVM	Current Frame Context

- **FDP_ACF.1.2/RV_Stack** The TSF shall enforce the following rules to determine if an operation among controlled subjects and controlled objects is allowed:
 - An Active Applet selected may freely perform OP.LOCAL_STACK_ACCESS upon stack pointer only if the index of the local variable accessed matches the Current Frame Context attribute
 - o An Active Applet selected may freely perform OP.OPERAND_STACK_ACCESS upon Stack Pointer only if the attribute Stack Pointer matches the attribute Current Frame Context of S.JCVM.
- **FDP_ACF.1.3/RV_Stack** The TSF shall explicitly authorise access of subjects to objects based on the following additional rules: **none**.
- **FDP_ACF.1.4/RV_Stack** The TSF shall explicitly deny access of subjects to objects based on the following additional rules: **none**.

Application Note:

Any bytecode accessing a local variable has an index in parameter (byte or short). The first rule aims at verifying that this index is always positive and inferior to the numbers of local variables defined for this stack frame. Then the local variable slot is accessed using the index that is relative to the base of local variables for this stack frame.

@ OT 2017 PUBLIC 151/228



Any bytecode accessing the operand stack for push or pop operations is under the control of rule 2. The second rule aims at verifying that the stack pointer is always in the range defined by the base-of-stack and top-of-stack values defined for this stack frame.

The frame context attribute is made of the following elements:

- number-of-local variables and base-of-local-variable
- base-of-stack and top-of-stack

The policies defined in this SFR are enforced dynamically, each time an operation is performed. Nevertheless, those verifications may be redundant with the ones made statically by the off-card verifier, during the applet verification stage.

FMT_MSA.1/RV_Stack Management of security attributes

FMT_MSA.1.1/RV_Stack The TSF shall enforce the Stack Access Control SFP to restrict the ability to modify the security attributes Current Frame Context and Stack Pointer to the Java Card VM (S.JCVM).

FMT MSA.2/RV Stack Secure security attributes

FMT_MSA.2.1/RV_Stack The TSF shall ensure that only secure values are accepted for Current Frame Context and Stack Pointer.

FMT_MSA.3/RV_Stack Static attribute initialisation

FMT_MSA.3.1/RV_Stack The TSF shall enforce the **Stack Access Control SFP** to provide **restrictive** default values for security attributes that are used to enforce the SFP.

FMT_MSA.3.2/RV_Stack The TSF shall allow the **any role** to specify alternative initial values to override the default values when an object or information is created.

FMT_SMF.1/RV_Stack Specification of Management Functions

FMT_SMF.1.1/RV_Stack The TSF shall be capable of performing the following management functions: **Modify the Current Frame Context and modify the Stack Pointer**.

Application Note:

@ OT 2017 PUBLIC 152/228



The frame context attribute is modified on method invocation. In that case, the previous context attribute is saved on the stack. It will be restored on return of the invoked method.

Heap Access

FDP_ACC.2/RV_Heap Complete access control

FDP_ACC.2.1/RV_Heap The TSF shall enforce the **Heap Access Control SFP** on **O.CODE_PKG, O.JAVAOBJECT, S.JCVM, S.APPLET** and all operations among subjects and objects covered by the SFP.

Refinement:

The operations involved in the policy are:

- o OP.ARRAY_ACCESS
- o OP.INSTANCE FIELD
- o OP.STATIC FIELD
- o OP.FLOW

FDP_ACC.2.2/RV_Heap The TSF shall ensure that all operations between any subject controlled by the TSF and any object controlled by the TSF are covered by an access control SFP.

FDP_ACF.1/RV_Heap Security attribute based access control

FDP_ACF.1.1/RV_Heap The TSF shall enforce the **Heap Access Control SFP** to objects based on the following:

Subject/Object	Security attributes
O.CODE_PKG	Package Boundary
O.JAVAOBJECT	Object Boundary
S.JCVM	Program Counter
S.APPLET	Active Applets, Applet Selection Status

FDP_ACF.1.2/RV_Heap The TSF shall enforce the following rules to determine if an operation among controlled subjects and controlled objects is allowed:

- S.APPLET may freely perform OP.ARRAY_ACCESS and OP.INSTANCE_FIELD upon any O.JAVAOBJECT if the array cell index or the instance field index match the object boundary attribute of O.JAVAOBJECT
- S.APPLET may freely perform OP.STATIC_FIELD upon any O.CODE_PKG if the static field index matches the Package Boundary attribute of O.CODE_PKG.

@ OT 2017 PUBLIC 153/228



- S.APPLET may freely perform OP.FLOW upon O.CODE_PKG if the Program Counter attribute of S.JCVM matches the Package Boundary attribute of O.CODE_PKG.
- **FDP_ACF.1.3/RV_Heap** The TSF shall explicitly authorise access of subjects to objects based on the following additional rules: **none**.
- **FDP_ACF.1.4/RV_Heap** The TSF shall explicitly deny access of subjects to objects based on the following additional rules: **none**.

Application Note:

The upper and lower boundaries of any object allocated on the heap are registered (Object Boundary Attribute). Each time an object is accessed, the first rule verifies that the accessed NVM location is comprised between those two boundaries.

The second rule aims at verifying that when a static field is accessed, the index of this field is positive and inferior to the number of static fields of this package (part of Package Boundary attribute).

The third rule aims at verifying that when a change of execution flow occurs, the computed value for the newly computed value for the Program Counter is comprised within the boundaries defined for this package (part of Package Boundary Attribute). This rule does not concern invocation bytecode.

The policies defined in this SFR are enforced dynamically, each time an operation is performed. Nevertheless, those verifications may be redundant with the ones made statically by the off-card verifier, during the applet verification stage.

FMT_MSA.1/RV_Heap Management of security attributes

FMT_MSA.1.1/RV_Heap The TSF shall enforce the Heap Access Control SFP to restrict the ability to modify the security attributes Package Boundary, Object Boundary and Program Counter to S.JCVM.

FMT_MSA.2/RV_Heap Secure security attributes

FMT_MSA.2.1/RV_Heap The TSF shall ensure that only secure values are accepted for **Package Boundary, Object Boundary and Program Counter**.

FMT_MSA.3/RV_Heap Static attribute initialisation

@ OT 2017 PUBLIC 154/228



- **FMT_MSA.3.1/RV_Heap** The TSF shall enforce the **Heap Access Control SFP** to provide **restrictive** default values for security attributes that are used to enforce the SFP.
- **FMT_MSA.3.2/RV_Heap** The TSF shall allow the **no role** to specify alternative initial values to override the default values when an object or information is created.

FMT_SMF.1/RV_Heap Specification of Management Functions

FMT_SMF.1.1/RV_Heap The TSF shall be capable of performing the following management functions: **to modify the Program Counter attribute**.

Transient Control

FDP_ACC.2/RV_Transient Complete access control

FDP_ACC.2.1/RV_Transient The TSF shall enforce the **Transient Access Control SFP** on **S.APPLET, S.JCVM and O.JAVAOBJECT** and all operations among subjects and objects covered by the SFP.

Refinement:

The operation involved in the policy is:

o OP.ARRAY_ACCESS

FDP_ACC.2.2/RV_Transient The TSF shall ensure that all operations between any subject controlled by the TSF and any object controlled by the TSF are covered by an access control SFP.

FDP_ACF.1/RV_Transient Security attribute based access control

FDP_ACF.1.1/RV_Transient The TSF shall enforce the **Transient Access Control SFP** to objects based on the following:

Subject/Object	Security Attributes
S.APPLET	Active Applets, Applet Selection Status
S.JCVM	COR Context, COD Context
O.JAVAOBJECT	LifeTime

FDP_ACF.1.2/RV_Transient The TSF shall enforce the following rules to determine if an operation among controlled subjects and controlled objects is allowed:

 S.APPLET may freely perform OP.ARRAY_ACCESS on O.JAVAOBJECT whose LifeTime attribute has value "CLEAR_ON_RESET" only if the

@ OT 2017 PUBLIC 155/228



- targeted volatile memory space matches the COR Context attribute of S.JCVM
- S.APPLET may freely perform OP.ARRAY_ACCESS on O.JAVAOBJECT whose LifeTime attribute has value "CLEAR_ON_DESELECT" only if the targeted volatile memory space matches the COD Context attribute of S.JCVM.
- **FDP_ACF.1.3/RV_Transient** The TSF shall explicitly authorise access of subjects to objects based on the following additional rules: **none**.
- **FDP_ACF.1.4/RV_Transient** The TSF shall explicitly deny access of subjects to objects based on the following additional rules: **none**.

Application Note:

Each time an applet accesses a Clear On Reset (resp. Clear On Deselect) transient, these rules verify that the accessed RAM area is in the range of the Clear On Reset transients space (resp. Clear On Deselect) allocated for all the transients created by the applets of this package.

The COR context attribute represents the lower and upper limits for the Clear On Reset transient space of the active applet package. The COD context attribute represents the lower and upper limits for the Clear On Deselect transient space of the currently selected applet package.

The policies defined in this SFR are enforced dynamically, each time an operation is performed. Nevertheless, those verifications may be redundant with the ones made statically by the off-card verifier, during the applet verification stage.

FMT_MSA.1/RV_Transient Management of security attributes

FMT_MSA.1.1/RV_Transient The TSF shall enforce the Transient Access Control SFP to restrict the ability to modify the security attributes the security attributes COR Context and COD Context to Java Card VM (S.JCVM).

FMT_MSA.2/RV_Transient Secure security attributes

FMT_MSA.2.1/RV_Transient The TSF shall ensure that only secure values are accepted for COR Context and COD Context Security attributes of the Transient Access Control SFP.

FMT_MSA.3/RV_Transient Static attribute initialisation

@ OT 2017 PUBLIC 156/228



- **FMT_MSA.3.1/RV_Transient** The TSF shall enforce the **Transient Access Control SFP** to provide **restrictive** default values for security attributes that are used to enforce the SFP.
- **FMT_MSA.3.2/RV_Transient** The TSF shall allow the **no role** to specify alternative initial values to override the default values when an object or information is created.

FMT_SMF.1/RV_Transient Specification of Management Functions

FMT_SMF.1.1/RV_Transient The TSF shall be capable of performing the following management functions: modify the COR Context and COD Context Security Attributes.

9.2 Security Assurance Requirements

The Evaluation Assurance Level is EAL5 augmented with AVA_VAN.5 and ALC_DVS.2.

9.3 Security Requirements Rationale

9.3.1 Objectives

9.3.1.1 Security Objectives for the TOE

IDENTIFICATION

O.SID Subjects' identity is AID-based (applets, packages), and is met by the following SFRs: FDP_ITC.2/Installer, FIA_ATD.1/AID, FMT_MSA.1/JCRE, FMT_MSA.1/JCVM, FMT_MSA.1/REM_REFS,, FMT_MSA.1/ADEL, FMT_MSA.1/CM, FMT_MSA.3/ADEL, FMT_MSA.3/FIREWALL, FMT_MSA.3/JCVM, FMT_MSA.3/CM, FMT_SMF.1/CM, FMT_SMF.1/ADEL, FMT_MTD.1/JCRE and FMT_MTD.3/JCRE.

Lastly, installation procedures ensure protection against forgery (the AID of an applet is under the control of the TSFs) or re-use of identities (FIA_UID.2/AID, FIA_USB.1/AID).

EXECUTION

O.FIREWALL This objective is met by the FIREWALL access control policy FDP_ACC.2/FIREWALL and FDP_ACF.1/FIREWALL, the JCVM information flow control (FDP_IFF.1/JCVM, FDP_IFC.1/JCVM), the functional requirement FDP_ITC.2/Installer. The functional requirements of the class FMT (FMT_MTD.1/JCRE, FMT_MTD.3/JCRE. FMT SMR.1/Installer, FMT_SMR.1, FMT SMF.1, FMT_SMF.1/ADEL, FMT_SMF.1/CM, FMT_SMR.1/ADEL, FMT MSA.1/CM, FMT_SMR.1/CM, FMT_MSA.2/FIREWALL_JCVM, FMT MSA.3/CM, FMT_MSA.3/FIREWALL, FMT_MSA.3/JCVM, FMT_MSA.1/ADEL, FMT_MSA.3/ADEL, S, FMT_MSA.1/JCRE, FMT_MSA.1/JCVM,) also indirectly contribute to meet this objective.

This objective is also covered by the following additional SFRs:

- Stack control (*/RV_Stack): FDP_ACC.2/RV_Stack, FDP_ACF.1/RV_Stack,

@ OT 2017 PUBLIC 157/228



FMT_MSA.1/RV_Stack, FMT_MSA.2/RV_Stack, FMT_MSA.3/RV_Stack, FMT_SMF.1/RV_Stack

- Heap control (*/RV_Heap): FDP_ACC.2/RV_Heap, FDP_ACF.1/RV_Heap,

FMT_MSA.1/RV_Heap, FMT_MSA.2/RV_Heap, FMT_MSA.3/RV_Heap,

FMT SMF.1/RV Heap

- Transient control (*/RV_Transient): FDP_ACC.2/RV_Transient,

FDP_ACF.1/RV_Transient, FMT_MSA.1/RV_Transient, FMT_MSA.2/RV_Transient,

FMT_MSA.3/RV_Transient, FMT_SMF.1/RV_Transient

For each of those control, the SFR define the access control (FDP_ACC and FDP_ACF), the operation (FMT_MSA) and the role (FMT_SMF).

The Stack control enforces O.FIREWALL by defining additional rules, such as the control of the stack is more precise. Information is provided in the application note.

The Heap control enforces O.FIREWALL by defining additional rules, such as the heap usage is improved. Information is provided in the application note.

The Transient enforces O.FIREWALL by defining additional rules, such as the heap usage is improved. Information is provided in the application note.

O.GLOBAL_ARRAYS_CONFID Only arrays can be designated as global, and the only global arrays required in the Java Card API are the APDU buffer and the global byte array input parameter (bArray) to an applet's install method. The clearing requirement of these arrays is met by (FDP_RIP.1/APDU and FDP_RIP.1/bArray respectively). The JCVM information flow control policy (FDP_IFF.1/JCVM, FDP_IFC.1/JCVM) prevents an application from keeping a pointer to a shared buffer, which could be used to read its contents when the buffer is being used by another application.

Protection of the array parameters of remotely invoked methods, which are global as well, is covered by the general initialization of method parameters (FDP_RIP.1/ODEL, FDP_RIP.1/OBJECTS, FDP_RIP.1/ABORT, FDP_RIP.1/KEYS, FDP_RIP.1/ADEL and FDP_RIP.1/TRANSIENT).

- O.GLOBAL_ARRAYS_INTEG This objective is met by the JCVM information flow control policy (FDP_IFF.1/JCVM, FDP_IFC.1/JCVM), which prevents an application from keeping a pointer to the APDU buffer of the card or to the global byte array of the applet's install method. Such a pointer could be used to access and modify it when the buffer is being used by another application.
- **O.NATIVE** This security objective is covered by FDP_ACF.1/FIREWALL: the only means to execute native code is the invocation of a Java Card API method. This objective mainly relies on the environmental objective OE.APPLET, which uphold the assumption A.APPLET.
- O.OPERATE The TOE is protected in various ways against applets' actions (FPT_TDC.1), the FIREWALL access control policy FDP_ACC.2/FIREWALL and FDP_ACF.1/FIREWALL, and is able to detect and block various failures or security violations during usual working (FPT_FLS.1/ADEL, FPT_FLS.1, FPT_FLS.1/ODEL, FPT_FLS.1/Installer, FAU_ARP.1). Its security-critical parts and procedures are also protected: safe recovery from failure is ensured (FPT_RCV.3/Installer), applets' installation may be cleanly aborted (FDP_ROL.1/FIREWALL), communication with

@ OT 2017 PUBLIC 158/228



external users and their internal subjects is well-controlled (FDP_ITC.2/Installer, FIA_ATD.1/AID, FIA_USB.1/AID) to prevent alteration of TSF data (also protected by components of the FPT class).

Almost every objective and/or functional requirement indirectly contributes to this one too. *Application note:* Startup of the TOE (TSF-testing) can be covered by FPT_TST.1. This SFR component is not mandatory in [R7], but appears in most of security requirements documents for masked applications. Testing could also occur randomly. Self-tests may become mandatory in order to comply to FIPS certification [FIPS 140-2].

- **O.REALLOCATION** This security objective is satisfied by the following SFRs: FDP_RIP.1/APDU, FDP_RIP.1/bArray, FDP_RIP.1/ABORT, FDP_RIP.1/KEYS, FDP_RIP.1/TRANSIENT, FDP_RIP.1/ODEL, FDP_RIP.1/OBJECTS, FDP_RIP.1/ADEL, which imposes that the contents of the re-allocated block shall always be cleared before delivering the block.
- O.RESOURCES The TSFs detects stack/memory overflows during execution of applications (FAU_ARP.1, FPT_FLS.1/ADEL, FPT_FLS.1, FPT_FLS.1/ODEL, FPT_FLS.1/Installer). Failed installations are not to create memory leaks (FDP_ROL.1/FIREWALL, FPT_RCV.3/Installer) as well. Memory management is controlled by the TSF (FMT_MTD.1/JCRE, FMT_MTD.3/JCRE, FMT_SMR.1/Installer, FMT_SMR.1, FMT_SMF.1 FMT_SMR.1/ADEL, FMT_SMF.1/ADEL, FMT_SMF.1/CM and FMT_SMR.1/CM).

SERVICES

- **O.ALARM** This security objective is met by FPT_FLS.1/Installer, FPT_FLS.1, FPT_FLS.1/ADEL, FPT_FLS.1/ODEL which guarantee that a secure state is preserved by the TSF when failures occur, and FAU_ARP.1 which defines TSF reaction upon detection of a potential security violation.
- **O.CIPHER** This security objective is directly covered by FCS_CKM.1, FCS_CKM.2, FCS_CKM.3, FCS_CKM.4, FCS_COP.1 and FCS_COP.1/PP. FPR_UNO.1 and FPR_UNO.1/USE_KEY contributes in covering this security objective and controls the observation of the cryptographic operations which may be used to disclose the keys.
- **O.KEY-MNGT** This relies on the same security functional requirements as O.CIPHER, plus FDP_RIP.1 and FDP_SDI.2 as well. Precisely it is met by the following components: FCS_CKM.1, FCS_CKM.2, FCS_CKM.3, FCS_CKM.4, FCS_COP.1, FCS_COP.1/PP, FPR_UNO.1, FPR_UNO.1/USE_KEY, FDP_RIP.1/ODEL, FDP_RIP.1/OBJECTS, FDP_RIP.1/APDU, FDP_RIP.1/bArray, FDP_RIP.1/ABORT, FDP_RIP.1/KEYS, FDP_RIP.1/ADEL and FDP_RIP.1/TRANSIENT.
- **O.PIN-MNGT** This objective FDP RIP.1/ODEL, security is ensured bν FDP RIP.1/OBJECTS, FDP_RIP.1/APDU, FDP_RIP.1/bArray, FDP_RIP.1/ABORT, FDP_RIP.1/ADEL, FDP_RIP.1/TRANSIENT, FDP RIP.1/KEYS. FPR UNO.1, FDP_ROL.1/FIREWALL and FDP_SDI.2 security functional requirements. The TSFs behind these are implemented by API classes. The firewall security functions FDP_ACC.2/FIREWALL and FDP_ACF.1/FIREWALL shall protect the access to private and internal data of the objects. FIA AFL1.1/CM, FIA AFL.1/PIN, FIA AFL.1/GP PIN and

@ OT 2017 PUBLIC 159/228



FIA_AFL.1/CM ensure the objective regarding authentications failures. FMT_MTD.1/PIN ensures the objective regarding the management of the TSF data.

- **O.BIO-MNGT** This FDP RIP.1/ODEL, security objective is ensured by FDP_RIP.1/APDU, FDP_RIP.1/bArray, FDP RIP.1/OBJECTS, FDP RIP.1/ABORT, FDP RIP.1/KEYS, FDP RIP.1/ADEL, FDP RIP.1/TRANSIENT, FPR UNO.1, FDP_ROL.1/FIREWALL and FDP_SDI.2 security functional requirements. The TSFs behind these are implemented by API classes. The firewall security functions FDP ACC.2/FIREWALL and FDP_ACF.1/FIREWALL shall protect the access to private and internal data of the objects. FIA_AFL.1/CM and FIA_AFL.1/PIN_BIO ensure the objective regarding authentications failures. FMT MTD.1/PIN BIO ensures the objective regarding the management of the TSF data.
- **O.TRANSACTION** Directly met by FDP_ROL.1/FIREWALL, FDP_RIP.1/ABORT, FDP_RIP.1/ODEL, FDP_RIP.1/APDU, FDP_RIP.1/bArray, FDP_RIP.1/KEYS, FDP_RIP.1/ADEL, FDP_RIP.1/TRANSIENT and FDP_RIP.1/OBJECTS (more precisely, by the element FDP_RIP.1.1/ABORT).

OBJECT DELETION

O.OBJ-DELETION This security objective specifies that deletion of objects is secure. The security objective is met by the security functional requirements FDP_RIP.1/ODEL and FPT_FLS.1/ODEL.

APPLET MANAGEMENT

@ OT 2017 PUBLIC 160/228



- **O.DELETION** This security objective specifies that applet and package deletion must be secure. The non-introduction of security holes is ensured by the ADEL access control policy (FDP ACC.2/ADEL, FDP ACF.1/ADEL). The integrity and confidentiality of data that does not belong to the deleted applet or package is a by-product of this policy as well. Non-accessibility of deleted data is met by FDP_RIP.1/ADEL and the TSFs are protected procedures against possible failures of the deletion (FPT_FLS.1/ADEL, FPT_RCV.3/Installer). The security functional requirements of the class FMT (FMT_MSA.1/ADEL, FMT_MSA.3/ADEL, FMT_SMR.1/ADEL) included in the group ADELG also contribute to meet this objective.
- O.LOAD This security objective specifies that the loading of a package into the card must be secure. Evidence of the origin of the package is enforced (FCO_NRO.2/CM) and the integrity of the corresponding data is under the control of the PACKAGE LOADING information flow policy (FDP_IFC.2/CM, FDP_IFF.1/CM) and FDP_UIT.1/CM. Appropriate identification (FIA_UID.1/CM) and transmission mechanisms are also enforced (FTP_ITC.1/CM).
- **O.INSTALL** This security objective specifies that installation of applets must be secure. Security attributes of installed data are under the control of the FIREWALL access control policy (FDP_ITC.2/Installer), and the TSFs are protected against possible failures of the installer (FPT_FLS.1/Installer, FPT_RCV.3/Installer).

Additional security objectives for the TOE

- **O.SCP.SUPPORT** The components FPT_RCV.3/SCP and FPT_RCV.4/SCP (SCP stands for smart card platform) are used to support the objective O.SCP.SUPPORT to assist the TOE to recover in the event of a power failure. If the power fails or the card is withdrawn prematurely from the CAD the operation of the TOE may be interrupted leaving the TOE in an inconsistent state.
- **O.SCP.IC** This objective is met by the component FPT_PHP.3/SCP and FCS_RNG.1/SCP.
- O.SCP.RECOVERY The component FPT_RCV.3/SCP is used to support the objective O.SCP.RECOVERY to assist the TOE to recover in the event of a power failure. If the power fails or the card is withdrawn prematurely from the CAD the operation of the TOE may be interrupted leaving the TOE in an inconsistent state. This objective is met by the components FPT_FLS.1, FPT_FLS.1/SCP, FPT_RCV.3/SCP, FPT_RCV.4/SCP FAU_ARP.1 and FRU_FLT.1/SCP.
- **O.RESIDENT_APPLICATION** This objective is covered by the following set of SFR:
 - o Access control: FDP_ACC.2/PP, FDP_ACF.1/PP, FDP_UCT.1/PP and FDP_ITC.1/PP
 - o Rules for authentication: FIA_AFL.1/PP, FIA_UAU.1/PP, FIA_UAU.1/CM, and FIA_UID.1/PP
 - o Security Management: FMT_MSA.1/PP, FMT_SMF.1/PP, FMT_MOF.1/PP, FMT_SMR.2/PP, FMT_MSA.3/PP and FMT_SMR.2/CM
 - o Cryptographic Key Destruction: FCS CKM.4/PP

@ OT 2017 PUBLIC 161/228



O.CARD_MANAGEMENT This objective is fulfilled by the following set of SFR:

- o Access control: FDP IFF.1/CM and FDP IFC.2/CM
- o Rules for authentication: FIA_UID.1/CM, FIA_UAU.7/CardIssuer, FIA_UAU.4/CardIssuer, FIA_ATD.1/CardManu, FIA_UAU.4/CardManu, FIA_UAU.7/CardManu
- o Security Management: FMT_MSA.1/CM, FMT_MSA.3/CM, FMT_SMR.2/PP, FMT_SMF.1/PP, FMT_SMR.2/CM, FMT_SMF.1/CM and FMT_SMR.1/CM
- Non repudiation: FCO_NRO.2/CM and FCO_NRO.2/CM_DAP
- Trusted Path Channels: FTP_ITC.1/CM
 Protection of the TSF: FPT_TDC.1/CM
- o Non observability: FPR_UNO.1/Key_CM
- **O.SECURE_COMPARE** This objective is fulfilled by FPR_UNO.1/Applet. It ensures that comparison is confidential.

O.PATCH_LOADING

Authentication of the entity loading the patch by the TOE

FDP_ACC.2/PP, FDP_ACF.1/PP, FIA_UAU.1/PP and FIA_UID.1/PP provide access control for patch loading. The subject entitled to load the patch – the card manufacturer - is authenticated by the TOE thanks to FCS_COP.1/PP. Wrong authentication of the Card manufacturer agent are detected thanks to FIA_AFL.1/PP

Authentication of the TOE

To avoid impersonation of the TOE by a fake chip, the TOE authenticates itself; from phase 6 (after patch loading) with FTP_ITC.1/CM and FCS_COP.1/CM thanks to the TOE authentication key (ISK/KMC). From phase 6, the TOE authentication is required prior to any trusted channel establishment with FTP_ITC.1/CM (data sent by the TOE must be decrypted to carry on the authentication).

The TOE authentication key (ISK/KMC) is securely loaded in phase 4/5 protected in confidentiality with FDP_UCT.1/PP and integrity with FDP_UIT.1/PP through the trusted channel established by the Card Manufacturer with FDP_ITC.1/PP. The trusted channel and the TOE authentication key (ISK/KMC) encryption is supported by FCS_COP.1/PP that relies on the TOE's MSK which is the first key present in the TOE.

Diversification of keys

The TOE's MSK used to authenticate the Card manufacturer is derived from the MSK thanks to FCS_CKM.1/PP before the first use. The MSK is loaded in the TOE in phase 1 (covered by [ALC]).

Integrity, confidentiality and authenticity of the patch during loading

@ OT 2017 PUBLIC 162/228



During patch loading, FTP_ITC.1/PP provides a trusted channel between the TOE developer and the TOE, used to load the patch in a confidential manner with FDP_UCT.1/PP and protected in integrity and confidentiality with FDP_UIT.1/PP. Confidentiality, integrity and authenticity of the patch loading is supported by cryptographic mechanisms supported by FCS_COP.1/PP.

The patch is loaded together with its static signature. This static signature is protected in the same manner as the patch itself; It is used in further step enable the TOE to check that the patch is still integer.

Irreversible locking of the patch loading features

The patch can be loaded in phase 4 and 5 of the TOE's life cycle. At the end of phase 5, FMT_MOF.1/PP ensures this feature is not available anymore

Erasure of the key used

FCS_CKM.4/PP ensures the secure destruction of the keys involved in the patch loading mechanism (LSK and MSK) at the end of phase 5.

Identification of the patch after loading

Once loaded and during the rest of the TOE life cycle, the identification and authentication (static signature of the code) of the patch, being a part of the TOE is provided by FAU_STG.2. When requested, the identification and authentication data are dynamically retrieved from the patch code stored in the non volatile memory of the TOE.

Integrity check before usage of the patch

At start up, the integrity of the patch is checked by the TOE through self tests provided by FPT_TST.1. The static signature of the patch stored in the non volatile memory of the TOE is computed and compared with the one affixed to it. In case they differ, an integrity error is detected, and a killcard is raised.

@ OT 2017 PUBLIC 163/228



9.3.2 Rationale tables of Security Objectives and SFRs

Security Objectives	Security Functional Requirements	Rationale
O.SID	FIA_ATD.1/AID, FIA_UID.2/AID, FMT_MSA.1/JCRE, , FMT_MSA.1/REM_REFS, FMT_MSA.1/ADEL, FMT_MSA.3/ADEL, FMT_MSA.3/FIREWALL, FMT_MSA.1/CM, FMT_MSA.3/CM, FDP_ITC.2/Installer, FMT_SMF.1/CM, FMT_SMF.1/ADEL, , FMT_MTD.1/JCRE, FMT_MTD.3/JCRE, FIA_USB.1/AID, FMT_MSA.1/JCVM, FMT_MSA.3/JCVM	Section 4.3.1
O.FIREWALL	FDP_IFC.1/JCVM, FDP_IFF.1/JCVM, FMT_SMR.1/Installer, FMT_MSA.1/CM, FMT_MSA.3/CM, FMT_SMR.1/CM, FMT_MSA.3/FIREWALL, FMT_SMR.1, FMT_MSA.1/ADEL, FMT_MSA.3/ADEL, FMT_SMR.1/ADEL, FMT_MSA.1/REM_REFS, , , , FMT_MSA.1/JCRE, FDP_ITC.2/Installer, , , FDP_ACC.2/FIREWALL, FDP_ACF.1/FIREWALL, FMT_SMF.1/ADEL, , FMT_SMF.1/CM, FMT_SMF.1, FMT_MSA.2/FIREWALL_JCVM, FMT_MTD.1/JCRE, FMT_MTD.3/JCRE, FMT_MSA.1/JCVM, FMT_MSA.3/JCVM, FDP_ACC.2/RV_Stack, FDP_ACF.1/RV_Stack, FMT_MSA.1/RV_Stack, FMT_MSA.2/RV_Stack, FMT_MSA.3/RV_Stack, FMT_MSA.3/RV_Heap, FDP_ACF.1/RV_Heap, FMT_MSA.1/RV_Heap, FMT_MSA.1/RV_Heap, FMT_MSA.1/RV_Heap, FMT_MSA.1/RV_Heap, FMT_MSA.1/RV_Transient, FMT_MSA.1/RV_Transient, FMT_MSA.1/RV_Transient, FMT_MSA.1/RV_Transient	Section 4.3.1
O.GLOBAL ARRAYS CONFID	FDP_IFC.1/JCVM, FDP_IFF.1/JCVM, FDP_RIP.1/bArray, FDP_RIP.1/APDU, FDP_RIP.1/ODEL, FDP_RIP.1/OBJECTS, FDP_RIP.1/ABORT, FDP_RIP.1/KEYS, FDP_RIP.1/ADEL, FDP_RIP.1/TRANSIENT	Section 4.3.1
O.GLOBAL_ARRAYS_INTEG	FDP_IFC.1/JCVM, FDP_IFF.1/JCVM	Section 4.3.1
<u>O.NATIVE</u>	FDP_ACF.1/FIREWALL	Section 4.3.1

@ OT 2017 PUBLIC 164/228



Security Objectives	Security Functional Requirements	Rationale
O.OPERATE	FAU_ARP.1, FDP_ROL.1/FIREWALL, FIA_ATD.1/AID, FPT_FLS.1/ADEL, FPT_FLS.1, FPT_FLS.1/ODEL, FPT_FLS.1/Installer, FDP_ITC.2/Installer, FPT_RCV.3/Installer, FDP_ACC.2/FIREWALL, FDP_ACF.1/FIREWALL, FPT_TDC.1, FIA_USB.1/AID, FPT_TST.1	Section 4.3.1
O.REALLOCATION	FDP_RIP.1/ABORT, FDP_RIP.1/APDU, FDP_RIP.1/bArray, FDP_RIP.1/KEYS, FDP_RIP.1/TRANSIENT, FDP_RIP.1/ADEL, FDP_RIP.1/ODEL, FDP_RIP.1/OBJECTS	Section 4.3.1
O.RESOURCES	FAU ARP.1, FDP ROL.1/FIREWALL, FMT SMR.1/Installer, FMT SMR.1, FMT SMR.1/ADEL, FPT FLS.1/Installer, FPT FLS.1/ODEL, FPT FLS.1, FPT FLS.1/ADEL, FPT RCV.3/Installer, FMT SMR.1/CM, FMT SMF.1/ADEL, FMT SMF.1/CM, FMT SMF.1, FMT MTD.1/JCRE, FMT MTD.3/JCRE	Section 4.3.1
O.ALARM	FPT_FLS.1/Installer, FPT_FLS.1, FPT_FLS.1/ADEL, FPT_FLS.1/ODEL, FAU_ARP.1	Section 4.3.1
O.CIPHER	FCS_CKM.1, FCS_CKM.2, FCS_CKM.3, FCS_CKM.4, FCS_COP.1, FPR_UNO.1, FPR_UNO.1/USE_KEY, FCS_COP.1/PP	Section 4.3.1
O.KEY-MNGT	FCS_CKM.1, FCS_CKM.2, FCS_CKM.3, FCS_CKM.4, FCS_COP.1, FPR_UNO.1, FDP_RIP.1/ODEL, FDP_RIP.1/OBJECTS, FDP_RIP.1/APDU, FDP_RIP.1/bArray, FDP_RIP.1/ABORT, FDP_RIP.1/KEYS, FDP_SDI.2, FDP_RIP.1/ADEL, FDP_RIP.1/TRANSIENT, FPR_UNO.1/USE_KEY, FCS_COP.1/PP	Section 4.3.1
O.PIN-MNGT	FDP_RIP.1/ODEL, FDP_RIP.1/OBJECTS, FDP_RIP.1/APDU, FDP_RIP.1/bArray, FDP_RIP.1/ABORT, FDP_RIP.1/KEYS, FPR_UNO.1, FDP_RIP.1/ADEL, FDP_RIP.1/TRANSIENT, FDP_ROL.1/FIREWALL, FDP_SDI.2, FDP_ACC.2/FIREWALL, FDP_ACF.1/FIREWALL, FIA_AFL.1/CM, FIA_AFL.1/PIN, FMT_MTD.2/GP_PIN, FMT_MTD.1/PIN, FIA_AFL.1/GP_PIN	Section 4.3.1
O.BIO-MNGT	FDP_RIP.1/ODEL, FDP_RIP.1/OBJECTS, FDP_RIP.1/APDU, FDP_RIP.1/bArray, FDP_RIP.1/ABORT, FDP_RIP.1/KEYS, FPR_UNO.1, FDP_RIP.1/ADEL, FDP_RIP.1/TRANSIENT, FDP_ROL.1/FIREWALL, FDP_SDI.2, FDP_ACC.2/FIREWALL, FDP_ACF.1/FIREWALL, FIA_AFL.1/CM, FIA_AFL.1/PIN_BIO, FMT_MTD.1/PIN_BIO	Section 4.3.1

@ OT 2017 PUBLIC 165/228



Security Objectives	Security Functional Requirements	Rationale
O.TRANSACTION	FDP_ROL.1/FIREWALL, FDP_RIP.1/ABORT, FDP_RIP.1/ODEL, FDP_RIP.1/APDU, FDP_RIP.1/bArray, FDP_RIP.1/KEYS, FDP_RIP.1/ADEL, FDP_RIP.1/TRANSIENT, FDP_RIP.1/OBJECTS	Section 4.3.1
O.OBJ-DELETION	FDP_RIP.1/ODEL, FPT_FLS.1/ODEL	Section 4.3.1
O.DELETION	FDP_ACC.2/ADEL, FDP_ACF.1/ADEL, FDP_RIP.1/ADEL, FPT_FLS.1/ADEL, FPT_RCV.3/Installer, FMT_MSA.1/ADEL, FMT_MSA.3/ADEL, FMT_SMR.1/ADEL	Section 4.3.1
O.LOAD	FCO_NRO.2/CM, FDP_IFC.2/CM, FDP_IFF.1/CM, FDP_UIT.1/CM, FIA_UID.1/CM, FTP_ITC.1/CM	Section 4.3.1
O.INSTALL	FDP_ITC.2/Installer, FPT_RCV.3/Installer, FPT_FLS.1/Installer,	Section 4.3.1
O.SCP.SUPPORT	FPT_RCV.3/SCP, FPT_RCV.4/SCP	Section 4.3.1
O.SCP.IC	FPT_PHP.3/SCP, FCS_RNG.1/SCP	Section 4.3.1
O.SCP.RECOVERY	FPT_RCV.3/SCP, FRU_FLT.1/SCP, FAU_ARP.1, FPT_FLS.1, FPT_FLS.1/SCP FPT_RCV.4/SCP	Section 4.3.1
O.RESIDENT_APPLICATION	FDP_ACC.2/PP, FDP_ACF.1/PP, FDP_UCT.1/PP, FDP_ITC.1/PP, FIA_AFL.1/PP, FIA_UAU.1/PP, FIA_UID.1/PP, FMT_MSA.1/PP, FMT_SMF.1/PP, FMT_MOF.1/PP, FMT_SMR.2/PP, FMT_MSA.3/PP, FCS_CKM.4/PP, FMT_SMR.2/CM, FIA_UAU.1/CM	Section 4.3.1
O.CARD_MANAGEMENT	FIA_UID.1/CM, FDP_IFF.1/CM, FMT_MSA.1/CM, FMT_MSA.3/CM, FMT_SMR.2/PP, FMT_SMF.1/PP, FTP_ITC.1/CM, FCO_NRO.2/CM, FMT_SMR.2/CM, FDP_IFC.2/CM, FCO_NRO.2/CM_DAP, FIA_UAU.7/CardIssuer, FPR_UNO.1/Key_CM, FIA_UAU.4/CardIssuer, FPT_TDC.1/CM, FIA_ATD.1/CardManu, FIA_UAU.4/CardManu, FIA_UAU.7/CardManu, FMT_SMF.1/CM, FMT_SMR.1/CM	Section 4.3.1
O.SECURE_COMPARE	FPR_UNO.1/Applet	Section 4.3.1

@ OT 2017 PUBLIC 166/228



Security Objectives	Security Functional Requirements	Rationale
O.PATCH LOADING	FDP_ACC.2/PP, FDP_ACF.1/PP, FIA_UAU.1/PP, FIA_UID.1/PP, FCS_COP.1/PP, FTP_ITC.1/CM, FCS_COP.1/CM, FDP_UIT.1/PP, FDP_ITC.1/PP, FCS_CKM.1/PP, FTP_ITC.1/PP, FDP_UCT.1/PP, FMT_MOF.1/PP, FCS_CKM.4/PP, FAU_STG.2, FIA_AFL.1/PP, FPT_TST.1	Section 4.3.1

Table 24: Security Objectives and SFRs - Coverage

Security Functional Requirements	Security Objectives	Rationale
FDP_ACC.2/FIREWALL	O.FIREWALL, O.OPERATE, O.PIN-MNGT, O.BIO-MNGT	
FDP ACF.1/FIREWALL	O.FIREWALL, O.NATIVE, O.OPERATE, O.PIN-MNGT, O.BIO-MNGT	
FDP_IFC.1/JCVM	O.FIREWALL, O.GLOBAL ARRAYS CONFID, O.GLOBAL ARRAYS INTEG	
FDP_IFF.1/JCVM	O.FIREWALL, O.GLOBAL ARRAYS CONFID, O.GLOBAL ARRAYS INTEG	
FDP_RIP.1/OBJECTS	O.GLOBAL_ARRAYS_CONFID, O.REALLOCATION, O.KEY-MNGT, O.PIN-MNGT, O.TRANSACTION	
FMT_MSA.1/JCRE	O.SID, O.FIREWALL	
FMT_MSA.1/JCVM	O.SID, O.FIREWALL	
FMT_MSA.2/FIREWALL_JCVM	O.FIREWALL	
FMT_MSA.3/FIREWALL	O.SID, O.FIREWALL	
FMT_MSA.3/JCVM	O.SID, O.FIREWALL	
FMT_SMF.1	O.FIREWALL, O.RESOURCES	
FMT_SMR.1	O.FIREWALL, O.RESOURCES	

@ OT 2017 PUBLIC 167/228



Security Functional Requirements	Security Objectives	Rationale
FCS_CKM.1	O.CIPHER, O.KEY-MNGT	
FCS_CKM.2	O.CIPHER, O.KEY-MNGT	
FCS_CKM.3	O.CIPHER, O.KEY-MNGT	
FCS_CKM.4	O.CIPHER, O.KEY-MNGT	
FCS_COP.1	O.CIPHER, O.KEY-MNGT	
FDP_RIP.1/ABORT	O.GLOBAL ARRAYS CONFID, O.REALLOCATION, O.KEY-MNGT, O.PIN-MNGT, O.BIO-MNGT, O.TRANSACTION	
FDP_RIP.1/APDU	O.GLOBAL_ARRAYS_CONFID, O.REALLOCATION, O.KEY-MNGT, O.PIN-MNGT, O.BIO-MNGT, O.TRANSACTION	
FDP RIP.1/bArray	O.GLOBAL_ARRAYS_CONFID, O.REALLOCATION, O.KEY-MNGT, O.PIN-MNGT, O.BIO-MNGT, O.TRANSACTION	
FDP_RIP.1/KEYS	O.GLOBAL_ARRAYS_CONFID, O.REALLOCATION, O.KEY-MNGT, O.PIN-MNGT, O.BIO-MNGT, O.TRANSACTION	
FDP_RIP.1/TRANSIENT	O.GLOBAL_ARRAYS_CONFID, O.REALLOCATION, O.KEY-MNGT, O.PIN-MNGT, O.BIO-MNGT, O.TRANSACTION	
FDP_ROL.1/FIREWALL	O.OPERATE, O.RESOURCES, O.PIN-MNGT, O.BIO-MNGT, O.TRANSACTION	
FAU ARP.1	O.OPERATE, O.RESOURCES, O.ALARM, O.SCP.RECOVERY	
FDP_SDI.2	O.KEY-MNGT, O.PIN-MNGT, O.BIO-MNGT	
FPR UNO.1	O.CIPHER, O.KEY-MNGT, O.PIN-MNGT, O.BIO-MNGT	
FPT_FLS.1	O.OPERATE, O.RESOURCES, O.ALARM, O.SCP.RECOVERY	

@ OT 2017 PUBLIC 168/228



Security Functional Requirements	Security Objectives	Rationale
FPT_TDC.1	O.OPERATE	
FIA_ATD.1/AID	O.SID, O.OPERATE	
FIA_UID.2/AID	O.SID	
FIA_USB.1/AID	O.SID, O.OPERATE	
FMT_MTD.1/JCRE	O.SID, O.FIREWALL, O.RESOURCES	
FMT_MTD.3/JCRE	O.SID, O.FIREWALL, O.RESOURCES	
FDP_ITC.2/Installer	O.SID, O.FIREWALL, O.OPERATE, O.INSTALL	
FMT_SMR.1/Installer	O.FIREWALL, O.RESOURCES	
FPT_FLS.1/Installer	O.OPERATE, O.RESOURCES, O.ALARM, O.INSTALL	
FPT_RCV.3/Installer	O.OPERATE, O.RESOURCES, O.DELETION, O.INSTALL	
FDP_ACC.2/ADEL	O.DELETION	
FDP_ACF.1/ADEL	O.DELETION	
FDP_RIP.1/ADEL	O.GLOBAL_ARRAYS_CONFID, O.REALLOCATION, O.KEY-MNGT, O.PIN-MNGT, O.BIO-MNGT, O.TRANSACTION, O.DELETION	
FMT_MSA.1/ADEL	O.SID, O.FIREWALL, O.DELETION	
FMT_MSA.3/ADEL	O.SID, O.FIREWALL, O.DELETION	
FMT_SMF.1/ADEL	O.SID, O.FIREWALL, O.RESOURCES	
FMT_SMR.1/ADEL	O.FIREWALL, O.RESOURCES, O.DELETION	
FPT_FLS.1/ADEL	O.OPERATE, O.RESOURCES, O.ALARM, O.DELETION	

@ OT 2017 PUBLIC 169/228



Security Functional Requirements	Security Objectives	Rationale
FMT_MTD.1/PIN_BIO	O.BIO-MNGT	
FDP_RIP.1/ODEL	O.GLOBAL ARRAYS CONFID, O.REALLOCATION, O.KEY-MNGT, O.PIN-MNGT, O.BIO-MNGT, O.TRANSACTION, O.OBJ-DELETION	
FPT FLS.1/ODEL	O.OPERATE, O.RESOURCES, O.ALARM, O.OBJ-DELETION	
FCO_NRO.2/CM	O.LOAD, O.INSTALL, O.CARD_MANAGEMENT	
FDP_IFC.2/CM	O.LOAD, O.CARD MANAGEMENT	
FDP_IFF.1/CM	O.LOAD, O.CARD_MANAGEMENT	
FDP_UIT.1/CM	<u>O.LOAD</u>	
FIA_UID.1/CM	O.LOAD, O.CARD_MANAGEMENT	
FMT_MSA.1/CM	O.SID, O.FIREWALL, O.CARD_MANAGEMENT	
FMT_MSA.3/CM	O.SID, O.FIREWALL, O.CARD_MANAGEMENT	
FMT_SMF.1/CM	O.SID, O.FIREWALL, O.RESOURCES, O.CARD_MANAGEMENT	
FMT_SMR.1/CM	O.FIREWALL, O.RESOURCES, O.CARD_MANAGEMENT	
FTP_ITC.1/CM	O.LOAD, O.INSTALL, O.CARD_MANAGEMENT, O.PATCH_LOADING	
FPT_TST.1	O.OPERATE, O.PATCH_LOADING	
FCO_NRO.2/CM_DAP	O.CARD_MANAGEMENT	
FIA_AFL.1/CM	O.PIN-MNGT, O.BIO-MNGT	
FIA_UAU.1/CM	O.RESIDENT_APPLICATION	
FIA_UAU.4/CardIssuer	O.CARD_MANAGEMENT	

@ OT 2017 PUBLIC 170/228



Security Functional Requirements	Security Objectives	Rationale
FIA_UAU.7/CardIssuer	O.CARD_MANAGEMENT	
FPR_UNO.1/Key_CM	O.CARD_MANAGEMENT	
FPT_TDC.1/CM	O.CARD_MANAGEMENT	
FMT_SMR.2/CM	O.RESIDENT_APPLICATION, O.CARD_MANAGEMENT	
FDP_ACC.2/PP	O.RESIDENT_APPLICATION, O.PATCH_LOADING	
FDP_ACF.1/PP	O.RESIDENT_APPLICATION, O.PATCH_LOADING	
FDP_UCT.1/PP	O.RESIDENT_APPLICATION, O.PATCH_LOADING	
FDP_ITC.1/PP	O.RESIDENT_APPLICATION, O.PATCH_LOADING	
FIA_AFL.1/PP	O.RESIDENT_APPLICATION, O.PATCH_LOADING	
FIA_UAU.1/PP	O.RESIDENT_APPLICATION, O.PATCH_LOADING	
FIA_UID.1/PP	O.RESIDENT_APPLICATION, O.PATCH_LOADING	
FMT_MSA.1/PP	O.RESIDENT_APPLICATION	
FMT_SMF.1/PP	O.RESIDENT_APPLICATION, O.CARD_MANAGEMENT	
FIA_ATD.1/CardManu	O.CARD_MANAGEMENT	
FIA_UAU.4/CardManu	O.CARD_MANAGEMENT	
FIA_UAU.7/CardManu	O.CARD MANAGEMENT	
FMT_MOF.1/PP	O.RESIDENT_APPLICATION, O.PATCH_LOADING	
FMT_SMR.2/PP	O.RESIDENT_APPLICATION, O.CARD_MANAGEMENT	

@ OT 2017 PUBLIC 171/228



Security Functional Requirements	Security Objectives	Rationale
FMT_MSA.3/PP	O.RESIDENT_APPLICATION	
FCS_COP.1/PP	O.CIPHER, O.KEY-MNGT, O.PATCH_LOADING	
FCS_CKM.4/PP	O.RESIDENT_APPLICATION, O.PATCH_LOADING	
FPT_PHP.3/SCP	O.SCP.IC	
FPT_FLS.1/SCP	O.SCP.RECOVERY	
FPT_RCV.3/SCP	O.SCP.SUPPORT, O.SCP.RECOVERY	
FPT_RCV.4/SCP	O.SCP.SUPPORT	
FRU_FLT.1/SCP	O.SCP.RECOVERY	
FPR_UNO.1/USE_KEY	O.CIPHER, O.KEY-MNGT	
FCS_RNG.1/SCP	O.SCP.IC	
FIA_AFL.1/PIN	O.PIN-MNGT	
FMT_MTD.2/GP_PIN	O.PIN-MNGT	
FPR_UNO.1/Applet	O.SECURE_COMPARE	
FMT_MTD.1/PIN	O.PIN-MNGT	
FIA_AFL.1/GP_PIN	O.PIN-MNGT	
FIA_AFL.1/PIN_BIO	O.BIO-MNGT	
FDP_ACC.2/RV_Stack	O.FIREWALL	
FDP_ACF.1/RV_Stack	O.FIREWALL	

@ OT 2017 PUBLIC 172/228



Security Functional Requirements	Security Objectives	Rationale
FMT_MSA.1/RV_Stack	O.FIREWALL	
FMT_MSA.2/RV_Stack	O.FIREWALL	
FMT_MSA.3/RV_Stack	O.FIREWALL	
FMT_SMF.1/RV_Stack	O.FIREWALL	
FDP_ACC.2/RV_Heap	O.FIREWALL	
FDP_ACF.1/RV_Heap	O.FIREWALL	
FMT_MSA.1/RV_Heap	O.FIREWALL	
FMT_MSA.2/RV_Heap	O.FIREWALL	
FMT_MSA.3/RV_Heap	O.FIREWALL	
FMT_SMF.1/RV_Heap	O.FIREWALL	
FDP_ACC.2/RV_Transient	O.FIREWALL	
FDP_ACF.1/RV_Transient	O.FIREWALL	
FMT_MSA.1/RV_Transient	O.FIREWALL	
FMT_MSA.2/RV_Transient	O.FIREWALL	
FMT_MSA.3/RV_Transient	O.FIREWALL	
FMT_SMF.1/RV_Transient	O.FIREWALL	
FCS_COP.1/CM	O.PATCH LOADING	
FDP_UIT.1/PP	O.PATCH_LOADING	

@ OT 2017 PUBLIC 173/228



Security Functional Requirements	Security Objectives	Rationale
FCS_CKM.1/PP	O.PATCH_LOADING	
FTP_ITC.1/PP	O.PATCH_LOADING	
FAU_STG.2	O.PATCH_LOADING	

Table 25: SFRs and Security Objectives

9.3.3 Dependencies

9.3.3.1 SFRs Dependencies

Requirements	CC Dependencies	Satisfied Dependencies
FDP_ITC.2/Installer	(FDP_ACC.1 or FDP_IFC.1) and (FPT_TDC.1) and (FTP_ITC.1 or FTP_TRP.1)	FDP_IFC.2/CM, FTP_ITC.1/CM, FPT_TDC.1
FMT_SMR.1/Installer	(FIA_UID.1)	
FPT_FLS.1/Installer	No Dependencies	
FPT_RCV.3/Installer	(AGD_OPE.1)	AGD_OPE.1
FDP_ACC.2/ADEL	(FDP_ACF.1)	FDP_ACF.1/ADEL
FDP ACF.1/ADEL	(FDP_ACC.1) and (FMT_MSA.3)	FDP ACC.2/ADEL, FMT MSA.3/ADEL
FDP_RIP.1/ADEL	No Dependencies	
FMT_MSA.1/ADEL	(FDP_ACC.1 or FDP_IFC.1) and (FMT_SMF.1) and (FMT_SMR.1)	FDP_ACC.2/ADEL, FMT_SMF.1/ADEL, FMT_SMR.1/ADEL
FMT_MSA.3/ADEL	(FMT_MSA.1) and (FMT_SMR.1)	FMT_MSA.1/ADEL, FMT_SMR.1/ADEL

@ OT 2017 PUBLIC 174/228



Requirements	CC Dependencies	Satisfied Dependencies
FMT SMF.1/ADEL	No Dependencies	
FMT_SMR.1/ADEL	(FIA_UID.1)	
FPT_FLS.1/ADEL	No Dependencies	
FMT_MTD.1/PIN_BIO	(FMT_SMF.1) and (FMT_SMR.1)	FMT_SMF.1/CM, FMT_SMR.2/CM
FDP_RIP.1/ODEL	No Dependencies	
FPT FLS.1/ODEL	No Dependencies	
FCO NRO.2/CM	(FIA_UID.1)	FIA UID.1/CM
FDP_IFC.2/CM	(FDP_IFF.1)	FDP_IFF.1/CM
FDP_IFF.1/CM	(FDP_IFC.1) and (FMT_MSA.3)	FDP_IFC.2/CM, FMT_MSA.3/CM
FDP_UIT.1/CM	(FDP_ACC.1 or FDP_IFC.1) and (FTP_ITC.1 or FTP_TRP.1)	FDP_IFC.2/CM, FTP_ITC.1/CM
FIA_UID.1/CM	No Dependencies	
FMT_MSA.1/CM	(FDP_ACC.1 or FDP_IFC.1) and (FMT_SMF.1) and (FMT_SMR.1)	FDP_IFC.2/CM, FMT_SMF.1/CM, FMT_SMR.1/CM
FMT_MSA.3/CM	(FMT_MSA.1) and (FMT_SMR.1)	FMT_MSA.1/CM, FMT_SMR.1/CM
FMT_SMF.1/CM	No Dependencies	
FMT_SMR.1/CM	(FIA_UID.1)	FIA_UID.1/CM
FTP_ITC.1/CM	No Dependencies	
FDP ACC.2/FIREWALL	(FDP_ACF.1)	FDP ACF.1/FIREWALL

@ OT 2017 PUBLIC 175/228



Requirements	CC Dependencies	Satisfied Dependencies
FDP ACF.1/FIREWALL	(FDP_ACC.1) and (FMT_MSA.3)	FDP ACC.2/FIREWALL, FMT MSA.3/FIREWALL
FDP_IFC.1/JCVM	(FDP_IFF.1)	FDP IFF.1/JCVM
FDP_IFF.1/JCVM	(FDP_IFC.1) and (FMT_MSA.3)	FDP_IFC.1/JCVM, FMT_MSA.3/JCVM
FDP_RIP.1/OBJECTS	No Dependencies	
FMT_MSA.1/JCRE	(FDP_ACC.1 or FDP_IFC.1) and (FMT_SMF.1) and (FMT_SMR.1)	FDP_ACC.2/FIREWALL, FMT_SMR.1
FMT_MSA.1/JCVM	(FDP_ACC.1 or FDP_IFC.1) and (FMT_SMF.1) and (FMT_SMR.1)	FDP ACC.2/FIREWALL, FDP IFC.1/JCVM, FMT SMF.1, FMT SMR.1
FMT_MSA.2/FIREWALL_JCVM	(FDP_ACC.1 or FDP_IFC.1) and (FMT_MSA.1) and (FMT_SMR.1)	FDP_ACC.2/FIREWALL, FDP_IFC.1/JCVM, FMT_MSA.1/JCRE, FMT_MSA.1/JCVM, FMT_SMR.1
FMT MSA.3/FIREWALL	(FMT_MSA.1) and (FMT_SMR.1)	FMT_MSA.1/JCRE, FMT_MSA.1/JCVM, FMT_SMR.1
FMT_MSA.3/JCVM	(FMT_MSA.1) and (FMT_SMR.1)	FMT_MSA.1/JCVM, FMT_SMR.1
FMT_SMF.1	No Dependencies	
FMT_SMR.1	(FIA_UID.1)	FIA_UID.2/AID
FCS_CKM.1	(FCS_CKM.2 or FCS_COP.1) and (FCS_CKM.4)	FCS_CKM.2, FCS_CKM.4
FCS_CKM.2	(FCS_CKM.1 or FDP_ITC.1 or FDP_ITC.2) and (FCS_CKM.4)	FCS_CKM.1, FCS_CKM.4
FCS_CKM.3	(FCS_CKM.1 or FDP_ITC.1 or FDP_ITC.2) and (FCS_CKM.4)	FCS_CKM.1, FCS_CKM.4
FCS CKM.4	(FCS_CKM.1 or FDP_ITC.1 or FDP_ITC.2)	FCS CKM.1

@ OT 2017 PUBLIC 176/228



Requirements	CC Dependencies	Satisfied Dependencies
FCS COP.1	(FCS_CKM.1 or FDP_ITC.1 or FDP_ITC.2) and (FCS_CKM.4)	FCS CKM.1, FCS CKM.4
FDP_RIP.1/ABORT	No Dependencies	
FDP_RIP.1/APDU	No Dependencies	
FDP_RIP.1/bArray	No Dependencies	
FDP_RIP.1/KEYS	No Dependencies	
FDP_RIP.1/TRANSIENT	No Dependencies	
FDP_ROL.1/FIREWALL	(FDP_ACC.1 or FDP_IFC.1)	FDP_ACC.2/FIREWALL, FDP_IFC.1/JCVM
FAU ARP.1	(FAU_SAA.1)	
FDP SDI.2	No Dependencies	
FPR_UNO.1	No Dependencies	
FPT_FLS.1	No Dependencies	
FPT_TDC.1	No Dependencies	
FIA_ATD.1/AID	No Dependencies	
FIA_UID.2/AID	No Dependencies	
FIA_USB.1/AID	(FIA_ATD.1)	FIA_ATD.1/AID
FMT_MTD.1/JCRE	(FMT_SMF.1) and (FMT_SMR.1)	FMT_SMF.1, FMT_SMR.1
FMT_MTD.3/JCRE	(FMT_MTD.1)	FMT_MTD.1/JCRE
FPT_TST.1	No Dependencies	

@ OT 2017 PUBLIC 177/228



Requirements	CC Dependencies	Satisfied Dependencies
FCO NRO.2/CM DAP	(FIA_UID.1)	FIA UID.1/PP
FIA AFL.1/CM	(FIA_UAU.1)	FIA UAU.1/CM
FIA_UAU.1/CM	(FIA_UID.1)	FIA_UID.1/CM
FIA_UAU.4/CardIssuer	No Dependencies	
FIA_UAU.7/CardIssuer	(FIA_UAU.1)	FIA_UAU.1/CM
FPR_UNO.1/Key_CM	No Dependencies	
FPT_TDC.1/CM	No Dependencies	
FMT_SMR.2/CM	(FIA_UID.1)	FIA_UID.1/PP
FDP ACC.2/PP	(FDP_ACF.1)	FDP ACF.1/PP
FDP_ACF.1/PP	(FDP_ACC.1) and (FMT_MSA.3)	FDP_ACC.2/PP, FMT_MSA.3/PP
FDP_UCT.1/PP	(FDP_ACC.1 or FDP_IFC.1) and (FTP_ITC.1 or FTP_TRP.1)	FTP_ITC.1/PP, FDP_ACC.2/PP
FDP_ITC.1/PP	(FDP_ACC.1 or FDP_IFC.1) and (FMT_MSA.3)	FDP ACC.2/PP, FMT MSA.3/PP
FIA_AFL.1/PP	(FIA_UAU.1)	FIA_UAU.1/PP
FIA UAU.1/PP	(FIA_UID.1)	FIA UID.1/PP
FIA UID.1/PP	No Dependencies	
FMT_MSA.1/PP	(FDP_ACC.1 or FDP_IFC.1) and (FMT_SMF.1) and (FMT_SMR.1)	FDP_ACC.2/PP, FMT_SMF.1/PP, FMT_SMR.2/PP
FMT_SMF.1/PP	No Dependencies	

@ OT 2017 PUBLIC 178/228



Requirements	CC Dependencies	Satisfied Dependencies
FIA ATD.1/CardManu	No Dependencies	
FIA_UAU.4/CardManu	No Dependencies	
FIA_UAU.7/CardManu	(FIA_UAU.1)	FIA_UAU.1/PP
FMT_MOF.1/PP	(FMT_SMF.1) and (FMT_SMR.1)	FMT_SMF.1/PP, FMT_SMR.2/PP
FMT_SMR.2/PP	(FIA_UID.1)	FIA_UID.1/PP
FMT_MSA.3/PP	(FMT_MSA.1) and (FMT_SMR.1)	FMT_MSA.1/PP, FMT_SMR.2/PP
FCS_COP.1/PP	(FCS_CKM.1 or FDP_ITC.1 or FDP_ITC.2) and (FCS_CKM.4)	FDP_ITC.1/PP, FCS_CKM.4/PP
FCS_CKM.4/PP	(FCS_CKM.1 or FDP_ITC.1 or FDP_ITC.2)	FDP_ITC.1/PP
FPT_PHP.3/SCP	No Dependencies	
FPT_FLS.1/SCP	No Dependencies	
FPT_RCV.3/SCP	(AGD_OPE.1)	AGD_OPE.1
FPT_RCV.4/SCP	No Dependencies	
FRU_FLT.1/SCP	(FPT_FLS.1)	FPT_FLS.1/SCP
FPR_UNO.1/USE_KEY	No Dependencies	
FCS_RNG.1/SCP	No Dependencies	
FIA_AFL.1/PIN	(FIA_UAU.1)	FIA_UAU.1/CM
FMT MTD.2/GP PIN	(FMT_MTD.1) and (FMT_SMR.1)	FMT SMR.2/PP, FMT MTD.1/PIN
FPR_UNO.1/Applet	No Dependencies	

@ OT 2017 PUBLIC 179/228



Requirements	CC Dependencies	Satisfied Dependencies
FMT_MTD.1/PIN	(FMT_SMF.1) and (FMT_SMR.1)	FMT_SMF.1/CM, FMT_SMR.2/CM
FIA AFL.1/GP PIN	(FIA_UAU.1)	FIA UAU.1/CM
FIA_AFL.1/PIN_BIO	(FIA_UAU.1)	FIA_UAU.1/PP
FDP_ACC.2/RV_Stack	(FDP_ACF.1)	FDP_ACF.1/RV_Stack
FDP_ACF.1/RV_Stack	(FDP_ACC.1) and (FMT_MSA.3)	FDP_ACC.2/RV_Stack, FMT_MSA.3/RV_Stack
FMT_MSA.1/RV_Stack	(FDP_ACC.1 or FDP_IFC.1) and (FMT_SMF.1) and (FMT_SMR.1)	FMT_SMR.1, FDP_ACC.2/RV_Stack, FMT_SMF.1/RV_Stack
FMT_MSA.2/RV_Stack	(FDP_ACC.1 or FDP_IFC.1) and (FMT_MSA.1) and (FMT_SMR.1)	FMT_SMR.1, FDP_ACC.2/RV_Stack, FMT_MSA.1/RV_Stack
FMT_MSA.3/RV_Stack	(FMT_MSA.1) and (FMT_SMR.1)	FMT_SMR.1, FMT_MSA.1/RV_Stack
FMT_SMF.1/RV_Stack	No Dependencies	
FDP_ACC.2/RV_Heap	(FDP_ACF.1)	FDP_ACF.1/RV_Heap
FDP_ACF.1/RV_Heap	(FDP_ACC.1) and (FMT_MSA.3)	FDP_ACC.2/RV_Heap, FMT_MSA.3/RV_Heap
FMT_MSA.1/RV_Heap	(FDP_ACC.1 or FDP_IFC.1) and (FMT_SMF.1) and (FMT_SMR.1)	FMT_SMR.1, FDP_ACC.2/RV_Heap, FMT_SMF.1/RV_Heap
FMT_MSA.2/RV_Heap	(FDP_ACC.1 or FDP_IFC.1) and (FMT_MSA.1) and (FMT_SMR.1)	FMT_SMR.1, FDP_ACC.2/RV_Heap, FMT_MSA.1/RV_Heap

@ OT 2017 PUBLIC 180/228



Requirements	CC Dependencies	Satisfied Dependencies
FMT MSA.3/RV Heap	(FMT_MSA.1) and (FMT_SMR.1)	FMT_SMR.1, FMT_MSA.1/RV_Heap
FMT SMF.1/RV Heap	No Dependencies	
FDP_ACC.2/RV_Transient	(FDP_ACF.1)	FDP_ACF.1/RV_Transient
FDP ACF.1/RV Transient	(FDP_ACC.1) and (FMT_MSA.3)	FDP_ACC.2/RV_Transient, FMT_MSA.3/RV_Transient
FMT_MSA.1/RV_Transient	(FDP_ACC.1 or FDP_IFC.1) and (FMT_SMF.1) and (FMT_SMR.1)	FDP_ACC.2/RV_Transient, FMT_SMR.1, FMT_SMF.1/RV_Transient
FMT_MSA.2/RV_Transient	(FDP_ACC.1 or FDP_IFC.1) and (FMT_MSA.1) and (FMT_SMR.1)	FDP_ACC.2/RV_Transient, FMT_SMR.1, FMT_MSA.1/RV_Transient
FMT_MSA.3/RV_Transient	(FMT_MSA.1) and (FMT_SMR.1)	FMT_MSA.1/RV_Transient, FMT_SMR.1
FMT SMF.1/RV Transient	No Dependencies	
FCS_COP.1/CM	(FCS_CKM.1 or FDP_ITC.1 or FDP_ITC.2) and (FCS_CKM.4)	FCS_CKM.1, FCS_CKM.4
FDP_UIT.1/PP	(FDP_ACC.1 or FDP_IFC.1) and (FTP_ITC.1 or FTP_TRP.1)	FDP_ACC.2/PP, FTP_ITC.1/PP
FCS_CKM.1/PP	(FCS_CKM.2 or FCS_COP.1) and (FCS_CKM.4)	FCS_COP.1/PP, FCS_CKM.4/PP
FTP_ITC.1/PP	No Dependencies	

@ OT 2017 PUBLIC 181/228



Requirements	CC Dependencies	Satisfied Dependencies
FAU STG.2	(FAU_GEN.1)	

Table 26: SFRs Dependencies

@ OT 2017 PUBLIC 182/228



Rationale for the exclusion of Dependencies

- The dependency FIA_UID.1 of FMT_SMR.1/Installer is discarded. This PP does not require the identification of the "installer" since it can be considered as part of the TSF.
- The dependency FIA_UID.1 of FMT_SMR.1/ADEL is discarded. This PP does not require the identification of the "deletion manager" since it can be considered as part of the TSF.
- The dependency FMT_SMF.1 of FMT_MSA.1/JCRE is discarded. The dependency between FMT_MSA.1/JCRE and FMT_SMF.1 is not satisfied because no management functions are required for the Java Card RE.
- The dependency FAU_SAA.1 of FAU_ARP.1 is discarded. The dependency of FAU_ARP.1 on FAU_SAA.1 assumes that a "potential security violation" generates an audit event. On the contrary, the events listed in FAU_ARP.1 are self-contained (arithmetic exception, ill-formed bytecodes, access failure) and ask for a straightforward reaction of the TSFs on their occurrence at runtime. The JCVM or other components of the TOE detect these events during their usual working order. Thus, there is no mandatory audit recording in this PP.

The dependency FAU_GEN.1 of FAU_STG.2 is discarded. The TOE possesses a Kill Card area, where failures are recorded.

9.3.3.2 SARs Dependencies

Requirements	CC Dependencies	Satisfied Dependencies
ADV_ARC.1	(ADV_FSP.1) and (ADV_TDS.1)	ADV_FSP.5, ADV_TDS.4
ADV_FSP.5	(ADV_IMP.1) and (ADV_TDS.1)	ADV_IMP.1, ADV_TDS.4
ADV IMP.1	(ADV_TDS.3) and (ALC_TAT.1)	ADV TDS.4, ALC TAT.2
ADV_TDS.4	(ADV_FSP.5)	ADV_FSP.5
ADV_INT.2	(ADV_IMP.1) and (ADV_TDS.3) and (ALC_TAT.1)	ADV_IMP.1, ADV_TDS.4, ALC_TAT.2
AGD OPE.1	(ADV_FSP.1)	ADV FSP.5
AGD_PRE.1	No Dependencies	
ALC_CMC.4	(ALC_CMS.1) and (ALC_DVS.1) and (ALC_LCD.1)	ALC_CMS.5, ALC_DVS.2, ALC_LCD.1
ALC_CMS.5	No Dependencies	
ALC_DEL.1	No Dependencies	
ALC_DVS.2	No Dependencies	
ALC_LCD.1	No Dependencies	
ALC_TAT.2	(ADV_IMP.1)	ADV_IMP.1

@ OT 2017 PUBLIC 183/228



Requirements	CC Dependencies	Satisfied Dependencies
ASE_CCL.1	(ASE_ECD.1) and (ASE_INT.1) and (ASE_REQ.1)	ASE_ECD.1, ASE_INT.1, ASE_REQ.2
ASE ECD.1	No Dependencies	
ASE INT.1	No Dependencies	
ASE_OBJ.2	(ASE_SPD.1)	ASE_SPD.1
ASE_REQ.2	(ASE_ECD.1) and (ASE_OBJ.2)	ASE_ECD.1, ASE_OBJ.2
ASE_SPD.1	No Dependencies	
ASE_TSS.1	(ADV_FSP.1) and (ASE_INT.1) and (ASE_REQ.1)	ADV_FSP.5, ASE_INT.1, ASE_REQ.2
ATE_COV.2	(ADV_FSP.2) and (ATE_FUN.1)	ADV_FSP.5, ATE_FUN.1
ATE_DPT.3	(ADV_ARC.1) and (ADV_TDS.4) and (ATE_FUN.1)	ADV_ARC.1, ADV_TDS.4, ATE_FUN.1
ATE_FUN.1	(ATE_COV.1)	ATE_COV.2
ATE_IND.2	(ADV_FSP.2) and (AGD_OPE.1) and (AGD_PRE.1) and (ATE_COV.1) and (ATE_FUN.1)	ADV_FSP.5, AGD_OPE.1, AGD_PRE.1, ATE_COV.2, ATE_FUN.1
AVA VAN.5	(ADV_ARC.1) and (ADV_FSP.4) and (ADV_IMP.1) and (ADV_TDS.3) and (AGD_OPE.1) and (AGD_PRE.1) and (ATE_DPT.1)	ADV_ARC.1, ADV_FSP.5, ADV_IMP.1, ADV_TDS.4, AGD_OPE.1, AGD_PRE.1, ATE_DPT.3

Table 27: SARs Dependencies

9.3.4 Rationale for the Security Assurance Requirements

The COSMO V8.1-N product claims a conformance to the Common Criteria level EAL5, augmented with the component ALC_DVS.2 (sufficiency of security measures), AVA_VAN.5 (advanced methodical vulnerability analysis).

9.3.5 AVA_VAN.5 Advanced methodical vulnerability analysis

The TOE is intended to operate in hostile environments. AVA_VAN.5 "Advanced methodical vulnerability analysis" is considered as the expected level for Java Card technology-based products hosting sensitive applications, in particular in payment and identity areas. AVA_VAN.5 has dependencies on ADV_ARC.1, ADV_FSP.1, ADV_TDS.3, ADV_IMP.1, AGD_PRE.1 and AGD_OPE.1. All of them are satisfied by EAL5.

@ OT 2017 PUBLIC 184/228



9.3.6 ALC_DVS.2 Sufficiency of security measures

Development security is concerned with physical, procedural, personnel and other technical measures that may be used in the development environment to protect the TOE and the embedding product. The standard ALC_DVS.1 requirement mandated by EAL5 is not enough. Due to the nature of the TOE and embedding product, it is necessary to justify the sufficiency of these procedures to protect their confidentiality and integrity. ALC_DVS.2 has no dependencies.

10 TOE SUMMARY SPECIFICATION

10.1 TOE Summary Specification

SF ATOMIC TRANSACTION

This TSF provides means to execute a sequence of modifications and allocations on the persistent memory so that either all of them are completed, or the TOE behaves as if none of them had been attempted. The transaction mechanism is used for updating internal TSF data as well as for performing different functions of the TOE, like installing a new package on the card. This TSF is also available for applet instances through the javacard.framework.JCSystem, javacard.framework.Util and javacardx.framework.util.ArrayLogic classes. The first class provides the applet instances with methods for starting, aborting and committing a sequence of modifications of the persistent memory. The other classes provide methods for atomically copying arrays. This TSF ensures that the following data is never updated conditionally:

- o The validated flag of the PINs
- o The validated flag of the BIO template
- o The reason code of the CardException and CardRuntimeException
- o Transient objects
- o Global arrays, like the APDU buffer and the buffer that the applet instances use to store installation data
- o Any intermediate result state in the implementation instance of the Checksum, Signature, Cipher, and Message Digest classes of the JavaCard API.

This TSF also performs the actions necessary to roll back to a safe state upon interruption of the following procedures, for example because of a card withdrawal or an unexpected fatal error:

- o Loading and linking of a package
- o Installing a new applet instance
- o Deleting a package
- o Deleting an applet instance
- Collecting unreachable objects
- o Reading from and writing to a static field, instance field or array position
- o Populating, updating or clearing a cryptographic key
- o Modifying a PIN value

@ OT 2017 PUBLIC 185/228



Finally, this TSF ensures that no transaction is in progress when a method of an applet instance is invoked for installing, deselecting, selecting or processing an APDU sent to the applet instance. Concerning memory limitations on the transaction journal, this TSF guarantees that an exception is thrown when the maximal capacity is reached. The TSF preserves a secure state when such limit is reached. Atomic Transactions are detailed in the chapter Atomicity and Transactions of the [R7] and in the documentation associated to the JCSystem class in the [R6].

SF CARD CONTENT MANAGEMENT

This TSF ensures the following functionalities:

- Loading (Section 9.3.5 of [R12]): This function allows the addition of code to mutable persistent memory in the card. During card content loading, this TSF checks that the required packages are already installed on the card. If one of the required packages does not exist, or if the version installed on the card is not binary compatible with the version required, then the loading of the package is rejected. Loading is also rejected if the version of the CAP format of the package is newer than the one supported by the TOE. If any of those checks fails, a suitable error message is returned to the CAD.
- o Installation (Section 9.3.6 of [R12]): This function allows the Installer to create an instance of a previously loaded Applet subclass and make it selectable. In order to do this, the install() method of the Applet subclass is invoked using the context of that new instance as the currently active context. If this method returns with an exception, the exception is trapped and the smart card rolls back to the state before starting the installation procedure.
- Deletion (Section 9.5 of [R12]): This function allows the Applet Deletion Manager to remove the code of a package from the card, or to definitely deactivate an applet instance, so that it becomes no longer selectable. This TSF performs physical removal of those packages and applet data stored in NVRAM, while only logical removal is performed for packages in ROM. This TSF checks that the package or applet actually exists, and that no other package or applet depends on it for its execution. In this case, the entry of the package or applet is removed from the registry, and all the objects on which they depend are garbage collected. Otherwise, a suitable error is returned to the CAD. The deletion of the Applet Deletion Manager, the Installer or any of the packages required for implementing the Java Card platform Application Programming Interface (Java Card API) is not allowed.
- o Extradition (Section 9.4.1 of): This function allows the Installer to associate load files or applet instances to a Security Domain different than their currently associated Security Domain. It is also used to associate a Security Domain to another Security Domain or to itself thus creating Security Domains hierarchies. If this method returns with an exception, the exception is trapped and the smart card rolls back to the state before starting the extradition procedure.
- o Registry update (Section 9.4.2 of): This function allows the Installer to populate, modify or delete elements of the Registry entry of applet instances. If this method returns with an exception, the exception is trapped and the smart card rolls back to the state before starting the extradition procedure.

SF CARD MANAGEMENT ENVIRONMENT

@ OT 2017 PUBLIC 186/228



This TSF is in charge of initializing and managing the internal data structures of the Card Manager. During the initialization phase of the card, this TSF creates the Installer and the Applet Deletion Manager and initializes their internal data structures. The internal data structures of the Card Manager includes the Package and Applet Registries, which respectively contains the currently loaded packages and the currently installed applet instances, together with their associated AIDs. This TSF is also in charge of dispatching the APDU commands to the applets instances installed on the card and keeping traces of which are the currently active ones. It therefore handles sensitive TSF data of other security functions, like the Firewall or the Remote Access Control function.

SF_CARDHOLDER_VERIFICATION

This TSF enables applet instances to authenticate the sender of a request as the true cardholder. Applet instances have access to these services through the OwnerPIN class. Cardholder authentication is performed using the following security attributes:

- o A secret enabling to authenticate the cardholder
- o The maximum number of consecutive unsuccessful comparison attempts that are admitted
- o A counter of the number of consecutive unsuccessful comparison attempts that have been performed so far
- o The current life cycle state of the secret (reference value). This state is always updated, even if the modification is in the scope of an open transaction. Each time an attempt is made to compare a value to the reference value, and prior to the comparison being actually performed, if the reference is blocked, then the comparison fails and the reference value is not accessed. Otherwise, the try counter is decremented by one. This operation is always performed, even if it is in the scope of an open transaction. If the comparison is successful, then the try counter is reset to the try limit. When the try counter reaches zero, the reference enters into a blocked state, and cannot be used until it is unblocked. Cardholder Verification Method services are implemented to resist to environmental stress and glitches and include measures for preventing information leakage through covert channels. In particular, unsuccessful authentication attempts consume the same power and execution time than successful ones. The Cardmanager uses the class OwnerPin to provide the services to the Applet that want benefit of the Shared GP_PIN.

SF CLEARING OF SENSITIVE INFORMATION

This TSF clears all the data containers that hold sensitive information when that information is no longer used. This includes:

- o The contents of the memory blocks allocated for storing class instances, arrays, static field images and local variables, before allocating a fresh block
- o The objects reclaimed by the Java Card VM garbage collector
- The code of the deleted packages
- o The objects accessible from a deleted applet instance
- o All the information contained in the packages that is not necessary for executing the code of the applets, like the Descriptor Component, the Reference Location Component and the Constant Pool of the CAP files
- o The contents of the APDU buffer after processing an APDU command

@ OT 2017 PUBLIC 187/228



- The content of the bArray argument of the Applet.install method after a new applet instance is installed
- o The content of CLEAR ON DESELECT transient objects owned by an applet instance that has been deselected when no other applets from the same package are active on the card
- o The content of all transient objects after a card reset
- o The reason code contained in the instances of a CardException or CardRuntimeException classes after a card reset
- o The validated flag of the PINs after a card reset
- o The validated flag of the BIO templates after a card reset
- o The contents of the cryptographic buffer after performing cryptographic operations
- o The content of the input parameters of a remote method invocation after returning the response to the terminal

Application Note:

This function is in charge of clearing the information contained in the objects that are no longer accessible from the installed packages and applet instances. Clearing is performed on demand of an applet instance through the JCSystem.requestObjectDeletion() method.

SF DAP VERIFICATION

An Application Provider may require that its Application code to be loaded on the card is checked for integrity and authen ticity. The DAP Verification privilege of the Application Provider's Security Domain detailed in Section 9.2.1 of provides this service on behalf of an Application Provider. A Controlling Authority may require that all Application code to be loaded onto the card shall be checked for integrity and authenticity. The Mandated DAP Verification privilege of the Controlling Authority's Security Domain detailed in Section 9.2.1 of provides this service on behalf of the Controlling Authority. The keys and algorithms to be used for DAP Verification or Mandated DAP Verification are implicitly known by the corresponding Security Domain.

SF DATA COHERENCY

As coherency of data should be maintained, and as power is provided by the CAD and might be stopped at all moment (by tearing or attacks), a transaction mechanism is provided. When updating data, before writing the new ones, the old ones are saved in a specific memory area. If a failure appears, at the next start-up, if old data are valid in the transaction area, the system restores them for staying in a coherent state.

SF DATA INTEGRITY

Some of the data in non volatile memory can be protected. Keys, PIN, BIO templates package and patch code are protected with integrity value. When reading and writing operation are, the integrity value is checked and maintained valid. In case of incoherency, an exception is raise to prevent the bad use of the data. SecureStore is a mean for protecting JavaCard data in integrity.

SF_ENCRYPTION_AND_DECRYPTION

This TSF provides the applet instances with mechanisms for encrypting and decrypting the contents of a byte array.

@ OT 2017 PUBLIC 188/228



The ciphering algorithms are available to the applets through the Cipher class of the Java Card API, ISOSecureMessaging class and SecureChannel class. The length of the key to be used for the ciphering operation is defined by the applet instance when the key is generated. Before encrypting or decrypting the byte array, the TSF verifies that the specified key has been previously initialized, and that is in accordance with the specified ciphering algorithm (DES, RSA, etc). The TSF also checks that it has been provided with all the information necessary for the encryption/decryption operation. Once the ciphering operation is performed, the internal TSF data used for the operation like the ICV is cleared. Ciphering operations are implemented to resist to environmental stress and glitches and include measures for preventing information leakage through covert channels.

Mechanisms of encrypting and decrypting for Secure Messaging are available to the applets through the SecureChannel (Global Platform Card 2.2" specification) and ISOSecureMessaging (Proprietary API) classes.

SF_ENTITY_AUTHENTICATION/SECURE_CHANNEL

Off-card entity authentication is achieved by initiating a Secure Channel and provides assurance to the card that it is communicating with an authenticated off-card entity. If any step in the off-card authentication process fails, the process shall be restarted (i.e. new session keys generated). The Secure Channel initiation and off-card entity authentication implies the creation of session keys derived from card static key(s).

SF EXCEPTION

In case of abnormal event: data unavailable on an allocation, illegal access to a data, the system owns an internal mechanism that allows to stop the code execution and raise an exception.

SF FIREWALL

This TSF enforces the Firewall security policy and the information flow control policy at runtime. The former policy controls object sharing between different applet instances, and between applet instances and the Java Card RE. The latter policy controls the access to global data containers shared by all applet instances. This TSF is enforced by the Java Card platform Virtual Machine (Java Card VM). During the execution of an applet, the Java Card VM keeps track of the applet instance that is currently performing an action. This information is known as the currently active context. Two kinds of contexts are considered: applet instances contexts and the Java Card RE context, which has special privileges for accessing objects. The TSF makes no difference between instances of applets defined in the same package: all of them belong to the same active context. On the contrary, instances of applets defined in different packages belong to different contexts. Each object belongs to the context that was active when the object was allocated. Initially, when the Java Card VM is launched, the context corresponding to the applet instance selected for execution becomes the first active context. Each time an instance method is invoked on an object, a context switch is performed, and the owner of the object becomes the new active context. On the contrary, the invocation of a static method does not entail a context switch. Before executing a bytecode that accesses an object, the object's owner is checked against the currently active context in order to determine if access is allowed. Access is determined by the Firewall access control rules specified in the chapter Applet Isolation and Object Sharing of the [R7]. Those rules enable controlled sharing of objects through interface methods that the object's owner

@ OT 2017 PUBLIC 189/228



explicitly exports to other applet instances, and provided that the object's owner explicitly accepts to share it upon request of the method's invoker.

SF GP DISPATCHER

While a Security Domain is selected, this function tests for every command, according to the Security Domain life cycle state and the Card life cycle state, if security requirements are needed (if a Secure Channel is required).

SF HARDWARE OPERATING

When needed, at each start up or before first use, a self test of each hardware functional module is done, i.e.: DES, RSA, RNG implements a know calculus and checks if the result is correct. When executing, external hardware event can be trigged to prevent attacks or bad use. Temperature, frequency, voltage, light, glitch are considered as abnormal environmental conditions and put the card in frozen state. The TOE shall monitor IC detectors (e.g. out-of-range voltage, temperature, frequency, active shield, memory aging) and shall provide automatic answers to potential security violations through interruption routines that leave the device in a secure state.

The TOE with the IC has detectors of operational conditions. It shall resist to attackers with high-attack potential according to [R36] characterisation, in particular, to leakage attacks, intrusive (e.g. probing, fault injection) and non-intrusive (e.g. SPA, DPA, EMA) attacks, operational conditions manipulation (voltage, clock, temperature, etc) and physical attacks aiming at modification of the IC content or behaviour. To be compliant to related SUN Protection Profile [R5], the off-card verifier is mandatory in this ST; however, this TOE runs some additional verification at execution time. These verifications ensure that: 1. No read accesses are made to Java Card System code, data belonging to another application, data belonging to the Java Card System, 2. No write accesses are made to another application's code, Java Card System code, another application's data Java Card System or API data, 3. No execution of code is done from a method or from a method fragment belonging to another package (including execution on arbitrary data).

SF_KEY_ACCESS

This TSF enforces secure access to all cryptographic keys of the card: RSA keys, DES keys, EC keys, AES keys

SF_KEY_AGREEMENT

This TSF provides the applet instances with a mechanism for supporting key agreement algorithms such as Diffie-Hellman and EC Diffie-Hellman [IEEE P1363].

SF KEY DESTRUCTION

This TSF disables the use of a key both logically and physically. When a key is cleared, the internal life cycle of the key container is moved to a state in which no operation is allowed. Applet instances may invoke this TSF through the interfaces declared in the javacard.security package of the Java Card API.

SF_KEY_DISTRIBUTION

This TSF enforces the distribution of all the cryptographic keys of the card using the method specified in that SFR.

@ OT 2017 PUBLIC 190/228



SF KEY GENERATION

This TSF enforces the creation and/or the oncard generation of all the cryptographic keys of the card using the method specified in that SFR.

SF KEY MANAGEMENT

This function enables key sets management (PIN, BIO). It allows creating updating and deleting key sets. It is used to load keys to the card. It also implements verification of Key sets attributes: key lengths, key types... and enforces the loaded keys integrity

SF MANUFACTURER AUTHENTICATION

At prepersonalisation phase, manufacturer authentication at the beginning of a communication session is mandatory prior to any relevant data being transferred to the TOE.

SF MESSAGE DIGEST

This TSF provides the applet instances with a mechanism for generating an (almost) unique value for a byte array content. That value can be used as a short representative of the information contained in the whole byte array. The hashing algorithms are available to the applets through the MessageDigest class of the Java Card API. Before generating the hash value, the TSF verifies that it has been provided with all the information necessary for the hashing operation. For those algorithms that do not pad the messages, the TSF checks that the information is block aligned before computing its hash value. Message digest generation is implemented to resist to environmental stress and glitches and include measures for preventing information leakage through covert channels.

SF MEMORY FAILURE

When using the non volatile memory, in case of a bad writing, internal mechanisms are implemented to prevent an incoherency of the written data. In case of an impossible writing, an exception is raised.

SF PREPERSONALISATION

This function is in charge of pre-initializing the internal data structures, loading the configuration of the card and loading patch code if needed.

SF_RANDOM_NUMBER

This TSF provides to card manager, resident application, applets a mechanism for generating challenges and key values. Random number generators are available to the applets through the RandomData class of the Java Card API. Off-card entity authentication is achieved through the process of initiating a Secure Channel and provides assurance to the card that it is communicating with an authenticated off-card entity. If any step in the off-card authentication process fails, the process shall be restarted (i.e. new session keys generated). The Secure Channel initiation and off-card entity authentication implies the creation of session keys derived from card static key(s).

SF_RESIDENT_APPLICATION_DISPATCHER

@ OT 2017 PUBLIC 191/228



During prepersonalisation phase, this function tests for every command if manufacturer authentication is required.

SF RUNTIME VERIFIER

This security functionality ensures the secure processing of information by ensuring the following elements:

- o Stack Control
- o Heap Control
- o Transient Control

Information on the processing is described on the related FDP_ACF.1.

SF_SECURITY_FUNCTIONS_OF_THE_IC

The TOE uses the security functions of the IC. The list of the security function is presented in the ST lite of the IC component.

SF_SIGNATURE

This TSF provides the applet instances with a mechanism for generating an electronic signature of a byte array content and verifying an electronic signature contained in a byte array. An electronic signature is made of a hash value of the information to be signed encrypted with a secret key. The verification of the electronic signature includes decrypting the hash value and checking that it actually corresponds to the block of signed bytes.

The signature algorithms are available to the applets through the javacard. Signature class of the Java Card API, ISOSecureMesssaging class and SecureChannel class. The length of the key to be used for the signature is defined by the applet instance when the key is created. Before generating the signature, the TSF verifies that the specified key is suitable for the operation (secret keys for signature generation), that it has been previously initialized, and that is in accordance with the specified signature algorithm (DES, RSA, etc). The TSF also checks that it has been provided with all the information necessary for the signature operation. For those algorithms that do not pad the messages, the TSF checks that the information to be signed is block aligned before performing the signature operation. Once the signature operation is performed, the internal TSF data used for the operation like the ICV is cleared. Signature operations are implemented to resist to environmental stress and glitches and include measures for preventing information leakage through covert channels.

Mechanisms of signature for Secure Messaging are available to the applets through the SecureChannel (Global Platform Card 2.2" specification) and ISOSecureMessaging (Proprietary API) classes. The signature is included in Data Objects.

SF UNOBSERVABILITY

This function assures that processing based on secure elements of the TOE does not reveal any information on those elements. For example, observation of a PIN verification cannot reveal the PIN value, observation a cryptographic computation cannot give information on the key.

@ OT 2017 PUBLIC 192/228



10.2 SFRs and TSS

10.2.1 SFRs and TSS - Rationale

CoreG_LC Security Functional Requirements

Firewall Policy

@ OT 2017 PUBLIC 193/228



- **FDP_ACC.2/FIREWALL** The access control policy is ensured by SF_FIREWALL, it controls whether an instance of an applet class declared in a package (subject) may read, write or execute an instance method (operations) of an object (object).
- **FDP_ACF.1/FIREWALL** FIREWALL Security attribute based access control -which security attributes is attached to which subject/object of the policy- is specified in the SF_FIREWALL.
- **FDP_IFC.1/JCVM** This requirement is fulfilled by SF_FIREWALL, this TSF enforces the information flow control rules of Firewall security policy. It controls whether an applet instance or javacard RE (subject) may store into persistent memory a reference of a global shared data container (objects).
- **FDP_IFF.1/JCVM** This requirement is fulfilled by SF_FIREWALL. This TSF controls operations, based on current active context implemented in SF_FIREWALL.
- **FDP_RIP.1/OBJECTS** SF_CLEARING_OF_SENSITIVE_INFORMATION. The TSF clears the contents of the freshly allocated objects before releasing the object to the applet. On the TSF, memory is cleared when the object is removed during Garbage Collection. All this TSFI lead to Garbage Collection
- **FMT_MSA.1/JCRE** SF_FIREWALL When an instance method is applied to an object, this TSF is in charge of performing a context switch to the context of the object's owner. The TSF is also in charge of dispatching the APDU commands to the applets instances installed on the card and keeping trace of which are the currently active ones.
- **FMT_MSA.1/JCVM** SF_FIREWALL When an instance method is applied to an object, this TSF is in charge of performing a context switch to the context of the object's owner. The TSF is also in charge of dispatching the APDU commands to the applets instances installed on the card and keeping traces of which are the currently active ones.
- **FMT_MSA.2/FIREWALL_JCVM** SF_FIREWALL When an applet instance is selected for execution, this TSF initializes the currently active context with (the context of) that instance. Applet selection includes the verification that the instance actually exists on the card. Then, during the execution of the Java Card VM, this TSF propagates that secure value the other security attributes involved in the Firewall policy (object's owner).
- **FMT_MSA.3/FIREWALL** SF_FIREWALL The TSF initializes the security attributes of the Firewall and Java Card VM security policies when an applet instance is selected for execution, when an instance method is invoked and when an object is allocated. This TSF does not provide means for a subject to override those initial values.
- **FMT_MSA.3/JCVM** SF_FIREWALL. The TSF initializes the security attributes of the Firewall and Java Card VM security policies when an applet instance is selected for execution, when an instance method is invoked and when an object is allocated. This TSF does not provide means for a subject to override those initial values.

@ OT 2017 PUBLIC 194/228



- **FMT_SMF.1** This SFR is fulfilled by SF_CARD_CONTENT_MANAGEMENT, when an instance method is applied to an object; this TSF is in charge of performing a context switch to the context of the object's owner.
- **FMT_SMR.1** This requirement is full filled by SF_FIREWALL, this TSF uses a special value for the currently active context that identifies the Java Card RE (JCRE) and Java Card VM (JCVM).

Application Programming Interface

- **FCS_CKM.1** This requirement is fulfilled by SF_KEY_GENERATION. It enforces the creation and/or the oncard generation of all the cryptographic keys of the card.
- **FCS_CKM.2** This SFR is fulfilled by SF_KEY_DISTRIBUTION. It enforces the distribution of all the cryptographic keys of the card using the method specified in that SFR.
- **FCS_CKM.3** This SFR is implemented by SF_KEY_ACCESS. It enforces the access of all the cryptographic keys of the card using the method specified in that SFR
- **FCS_CKM.4** SF_KEY_DESTRUCTION fulfils this SFR, it enforces the destruction of all the cryptographic keys of the card using the method specified in that SFR.
- **FCS_COP.1** This SFR is verified by the following set of Security functionalities:
 - All signature and verification operation by RSA, TDES and AES are fulfilled by SF_SIGNATURE, also fulfilled by SF_KEY_AGREEMENT by providing the applet instances with a mechanism for supporting key agreement algorithms such EC Diffie-Hellman [R27].
 - o This requirement by using SF_ENCRYPTION_AND_DECRYPTION provides the applet instances with a mechanism for encrypting and decrypting the contents of a byte array.
 - o SF_SIGNATURE permits to hash functions with SHA-1, SHA-224, SHA-256, SHA-384 and SHA-512. It is also fulfilled by SF_MESSAGE_DIGEST by providing applet instances with a mechanism for generating an (almost) unique value for the contents of a byte array. Also fulfilled by SF_KEY_AGREEMENT by providing the applet instances with a mechanism for supporting key agreement algorithms such as EC Diffie-Hellman [R27].

@ OT 2017 PUBLIC 195/228



- **FDP_RIP.1/ABORT** Any reference to an object instance created during an aborted transaction- see SF_ATOMIC_TRANSACTIONS- is cleaned by using SF_CLEARING_OF_SENSITIVE_INFORMATION.
- **FDP_RIP.1/APDU** The TSF SF_CLEARING_OF_SENSITIVE_INFORMATION enforces the clearing of the previous contents of the APDU buffer before processing a new APDU.
- **FDP_RIP.1/bArray** The TSF SF_CLEARING_OF_SENSITIVE_INFORMATION enforces the clearing of the previous contents of the buffer containing the installation data of an applet instance before installing a new one.
- **FDP_RIP.1/KEYS** In order to perform a cryptographic operation, the key involved in the operation has to be copied out of its secure container into the cryptographic buffer of the IC co-processor. This function is in charge of ensuring that such buffer is cleared immediately after completing the operation, the clearing is done by SF_CLEARING_OF_SENSITIVE_INFORMATION.
- **FDP_RIP.1/TRANSIENT** This function is in charge of clearing the information contained in the transient objects when a clearing event arrives (deselection or card reset), invoked by SF_CLEARING_OF_SENSITIVE_INFORMATION.
- **FDP_ROL.1/FIREWALL** SF_ATOMIC_TRANSACTION, when the operations specified are not completed, this TSF is in charge of setting back the state of the persistent memory as it was before they were started. As required in chapter 7 of the [R7] and the [R6], this TSF does not undo those modifications performed on the RAM, like the modification of the APDU buffer, the installation buffer, the transient objects, the try counters of the PINs and the reason code of the card exceptions. If the commit capacity is reached, this TSF prevents any further modification of the persistent memory

Card Security Management

- **FAU_ARP.1** The SF_FIREWALL throws an instance of the SecurityException class when an attempt to violate a security policy rule is detected.
- **FDP_SDI.2** The TSF SF_DATA_INTEGRITY ensures integrity of PIN, Keys (CRC 16) and application code (package and patch) using CRC 32. A loss of integrity increases killcard counter.
- **FPR_UNO.1** The TSF SF_DATA_INTEGRITY ensures integrity of PIN, Keys (CRC 16) and application code (package and patch) using CRC 32. A loss of integrity increases killcard counter.
- **FPT_FLS.1** This SFR is enforced by the following TSF:
 - o SF_ATOMIC_TRANSACTIONS: card tearing and power failures and abortion of a transaction in an unexpected context
 - o SF_FIREWALL: violations of the Firewall access control rules,
 - o SF_CARD_CONTENT_MANAGEMENT: insufficient resources to install a package and CAP file inconsistency errors.

@ OT 2017 PUBLIC 196/228



FPT_TDC.1 This SFR is fulfilled by SF_CARD_CONTENT_MANAGEMENT_ENVIRONMENT. It interprets cap files: bytes code and data arguments.

AID Management

- **FIA_ATD.1/AID** This SFR is fulfilled by SF_ARD_CONTENT_MANAGEMENT: It controls the addition of new entries in the Applet Registry. Each time a new entry is added, the TSF controls that it contains the information specified in that SFR. This is done on package loading and applet installation.
- **FIA_UID.2/AID** The TSF SF_FIREWALL identifies the applet instance requesting access to objects through the currently active context. Retrieving the currently active context always precedes the execution of the bytecodes under the control of the Firewall, as this information is required for checking the premises of its access control rules.
- **FIA_USB.1/AID** The TSF SF_FIREWALL uses the security attribute introduced in the SFR to check whether an applet instance (subject) representing an Application Provider (user) may access an object through the firewall.
- **FMT_MTD.1/JCRE** SF_CARD_CONTENT_MANAGEMENT fulfils this SFR, it controls the creation of new applet instances on the card. Each time an applet instance is created, the Installer adds an entry for it in the Applet Registry
- **FMT_MTD.3/JCRE** This SFR is fulfilled by SF_CARD_CONTENT_MANAGEMENT: it controls that only secure values are assigned as attributes of an applet instance. Invalid AIDs for the applet instances, like an AID that is already in use, are also rejected

InstG Security Functional Requirements

- **FDP_ITC.2/Installer** This SFR is implemented by SF_CARD_CONTENT_MANAGEMENT: The SF ensures safe package loading and applet installation process. It modifies the CAP files to produce the TOE intern representation of the loaded package. It also performs coherency checks on the CAP files and verifies the export references.
- **FMT_SMR.1/Installer** This SFR is implemented by SF_CARD_CONTENT_MANAGEMENT: The TSF is in charge of creating the applet instance that plays the role of the Applet Installation Manager.
- FPT_FLS.1/Installer This SFR is fulfilled by the following SF:
 - o The SF_CARD_CONTENT_MANAGEMENT: is in charge of checking that all the conditions for safely installing a package or an applet instance are fulfilled during the installation procedure. If conditions cannot be verified the installation is deemed unsuccessful and either an exception is thrown or the card is frozen, depending of the failure severity. Card tearing or reset also cause an installation failure.
 - o SF_ATOMIC_TRANSACTIONS is in charge of rolling back to a secure state when the installation of a package or an applet instance is aborted

@ OT 2017 PUBLIC 197/228



FPT_RCV.3/Installer This SFR is fulfilled by the following SF:

- o SF_Card Content Management: In case of severe failure during package or applet installation, the card is frozen (KillCard). Such failures (for example the loading of a CAP file with an invalid format) are considered as security problems. The maintenance mode is represented by the frozen state of the card. The secure state is then reached on next card reset where Garbage Collector is launch to retrieve lost memory and where the transaction mechanism allows retrieving the initial state.
- o SF_Atomic Transactions: The TSF is in charge of rolling back to a secure state when the installation of a package or an applet instance is aborted

ADELG Security Functional Requirements

- **FDP_ACC.2/ADEL** The access control policy for deletion is made by SF_CARD_CONTENT_MANAGEMENT, it controls whether the Applet Deletion Manager (subject) may delete (operation) a package or an applet instance (object).
- **FDP_ACF.1/ADEL** The access control policy for deletion is made by SF_CARD_CONTENT_MANAGEMENT, it controls whether the Applet Deletion Manager (subject) may delete (operation) a package or an applet instance (object).
- **FDP_RIP.1/ADEL** The TSF SF_CLEARING_OF_SENSITIVE_INFORMATION renders inaccessible the code of a deleted package and the class instances and arrays allocated by a deleted applet instance.
- **FMT_MSA.1/ADEL** The ADEL access policy is implemented in SF_CARD_MANAGEMENT_ENVIRONMENT, this TSF keeps track of which applet instances are currently active on which logical channels. Only the Card Manager (which in [R5] is identified with the Java Card RE role) is allowed to associate or remove the association between an applet instance and a logical channel. These actions are performed as part of command dispatching
- **FMT_MSA.3/ADEL** The SF_CARD_CONTENT_MANAGEMENT enforces the assignment of restrictive values for the security attributes of the Applet Deletion policy.
- **FMT_SMF.1/ADEL** Modifying the active applet security context is done by SF_CARD_MANAGEMENT_ENVIRONMENT, it's allowed to card manager.
- **FMT_SMR.1/ADEL** This SFR is fulfilled by SF_CARD_MANAGEMENT_ENVIRONMENT: it keeps track of which applet instances are currently active on which logical channels. Only the Card Manager is allowed to associate or remove the association between an applet instance and a logical channel.
- FPT FLS.1/ADEL This SFR is ensured by the following TSF:
 - SF_CARD_CONTENT_MANAGEMENT is in charge of checking that all the conditions for safely deleting a package or an applet instance are fulfilled before starting the deletion procedure.
 - o SF_ATOMIC_TRANSACTION: This TSF is in charge of rolling back to a secure state when the deletion of a package or an applet instance is aborted.

@ OT 2017 PUBLIC 198/228



FMT_MTD.1/PIN_BIO The SFR is implemented by the following TSF:

o SF_CARDHOLDER_VERIFICATION provides a complete PIN_BIO mechanism: change_default, query and modify to applets.

ODELG Security Functional Requirements

FDP_RIP.1/ODEL This SFR is met by:

- o SF_CLEARING_OF_SENSITIVE_INFORMATION: This TSF renders inaccessible the code of a deleted package and the class instances and arrays allocated by a deleted applet instance.
- **FPT_FLS.1/ODEL** The TSF SF_CLEARING_OF_SENSITIVE_INFORMATION is in charge of checking that all the conditions for safely deleting a package or an applet instance are fulfilled before starting the deletion procedure.

CarG Security Functional Requirements

- **FCO_NRO.2/CM** During the loading phase, the SF_CARD_CONTENT_MANAGEMENT: controls card content loading, it verifies the proof of the origin of the Load File. Before to start the loading, the open checks that the user is authenticated, checks the presence of the < DAPBlock > in the < LoadFile >, requires the Security Domain Verifier to verify it.
- **FDP_IFC.2/CM** The rule of the package loading flow control policy is specified by SF_CARD_CONTENT_MANAGEMENT: it verifies that all the loading commands are issued in the Secure Channel session. It compares the Load File Data Block Hash present in the command install for load against the received. It also requires the Dap verification of all entities committed in the loading phase, ensured by SF_DAP_VERIFICATION.
- **FDP_IFF.1/CM** This SFR is implemented by SF_DAP_VERIFICATION, it controls the communication protocol used by the CAD and the card for transmitting packages.
- **FDP_UIT.1/CM** This SFR is implemented by SF_DAP_VERIFICATION, it controls imported data from modification, deletion, insertion, replay of some of the pieces of the application sent by the CAD. The verification is made by using: Encryption and decryption operations by SF_ENCRYPTION_AND_DECRYPTION function.
- **FIA_UID.1/CM** The Security Functionality SF_GP_DISPATCHER met this SFR: While the Card manager (ISD) or Supplementary Security domain is selected, these functions test for every command if the secure channel is open. When the secure channel is not open then only these commands are available: Get_data() and Initialize_Update(). The initialize Update returns to the user the key set version, Secure Channel identifier and the card random and the card cryptogram.
- FMT MSA.1/CM This implemented SFR is two security functions: SF_KEY_MANAGEMENT: The TSF controls that only the CM can modify its key set and life cycle default change the card and set the application SF_CARD_CONTENT_MANAGEMENT: This TSF controls whether the active entity has the privilege and the pre-authorization for make the Card Content Management

@ OT 2017 PUBLIC 199/228



operations, and that operation still available on the card. Its controls also that the card state allows the operations.

- **FMT_MSA.3/CM** The TSF SF_CARD_CONTENT_MANAGEMENT provides the way to lock the Security Domain with Authorized Management privilege in order to restrict its card content management ability. This TSF provides also to disable permanently the Card Content Management operations for all entities on the card.
- **FMT_SMF.1/CM** The TSF SF_CARD_CONTENT_MANAGEMENT controls whether the active entity has the privilege and the pre-authorization for making the Card Content Management operations modify security attributes. -, and that operation still available on the card. Its controls also that the card state allows the operations.
- **FMT_SMR.1/CM** The TSF SF_CARD_CONTENT_MANAGEMENT verifies that authentication is successful and the active entity has loading privilege (Authorized Management privilege) before processes any Card Content management command. The successful authentication proves the user identity and role.
- **FTP_ITC.1/CM** Installing a new package is verified by SF_CARD_CONTENT_MANAGEMENT: the SF_GP_Dispatcher tests if secure channel is required, and verification is made by SF_DAP_VERIFICATION.

Additional Security Functional Requirements

Additional Security Functional Requirements for CM

- **FCO_NRO.2/CM_DAP** During the loading phase, SF_DAP_VERIFICATION verifies the proof of the origin of the Load File. Before to start the loading, the open checks that the user is authenticated, checks the presence of the < DAPBlock > in the < LoadFile >, requires the Security Domain Verifier to verify it.
- **FIA_AFL.1/CM** This Requirement is fulfilled by SF_ENTITY_AUTHENTICATION/SECURE_CHANNEL. It tests the result of authentication. By default the authentication result is assumed unsuccessful, so the authentication failure is recorded, the associated counter and the slowdown counter are incremented. If the authentication is successful, the authentication failure counter is decremented and the slowdown counter is reset.
- **FIA_UAU.1/CM** This SFR is implemented by the following TSF:
 - o SF_GP_DISPATCHER: While the Card manager (ISD) or Supplementary Security domain is selected, these functions test for every command by SF_GP_Dispatcher if the secure channel is open.
 - o SF_ENTITY_AUTHENTICATION/SECURE_CHANNEL: When the secure channel is not open then only the command available are GET DATA Initialize Update.

@ OT 2017 PUBLIC 200/228



FIA_UAU.4/CardIssuer Present the use of CardIssuer authentication, function implemented in SF_ENTITY_AUTHENTICATION/SECURE_CHANNEL, is given by using a RNG defined in SF_RANDOM_NUMBER.

FIA UAU.7/CardIssuer This SFR is implemented by the following TSF:

- o SF_ENTITY_AUTHENTICATION/SECURE_CHANNEL: It uses the key set version, Secure channel identifier and the card random and the card cryptogram for authentication. - SF_RANDOM_NUMBER: It permits CardIssuer Protected authentication feedback, no other information is given while the authentication is in progress.
- **FPR_UNO.1/Key_CM** Import of keys are not observable by all subjects. This requirement is ensured by SF KEY MANAGEMENT.
- **FPT_TDC.1/CM** Key set and packages when imported are consistently interpreted by implementation of SF_KEY_MANAGEMENT.
- **FMT_SMR.2/CM** The TSF SF_ENTITY_AUTHENTICATION/SECURE_CHANNEL verifies that authentication is successful and the active entity has loading privilege before processes any Card Content management command. The successful authentication proves the user identity and role.
- **FCS_COP.1/CM** The TSF SF_ENTITY_AUTHENTICATION/SECURE_CHANNEL covers this SFR. It requires the cryptographic operations for the creation and management of secure channel.

Additional Security Functional Requirements for Resident application

FDP_ACC.2/PP The SFR is implemented by the following TSF:

- o SF_RESIDENT_APPLICATION_DISPATCHER: This TSF implements Access control policy for the resident application,
- o SF_MANUFACTURER_AUTHENTICATION: This TSF is in charge of the card manufacturer authentication.
- o SF_PREPERSONALISATION: This TSF is in charge of enforcing the access control policy for the personalisation stage, including the patch loading.

These TSF controls all access to all objects and all operations.

FPT_TST.1 This SFR is supported by the following TSF:

- o SF_HARDWARE_OPERATING: At each start up, security function SF_Hardware_Operating is done. Random, DES, and CRC functional modules systematically tested: a known calculus is implemented and the result is checked. SHA, RSA, AES and ECC functional modules are tested at each start up or at first use, using the same method.
- o SF DATA INTEGRITY: At each start up, the patch code integrity is checked.

@ OT 2017 PUBLIC 201/228



FDP_ACF.1/PP This SFR is met by the following TSF:

o SF_MANUFACTURER_AUTHENTICATION: The rules garanting access rights are made by SF_MANUFACTURER_AUTHENTICATION, it guarantees once the Prepersonalisation is authenticated, the card verifies for each action that the authentication is successful

FDP UCT.1/PP This SFR is met by the following TSF:

- o SF_MANUFACTURER_AUTHENTICATION: To transmit the InitKey (ISK) to Card Manager, user or subject must be successfully authenticated with the MSK. The transmitted InitKey is protected from disclosure by being ciphered by the MSK
- o SF_PREPERSONALISATION: This TSF is in charge of the prepersonalisation stage, this includes the patch loading.

FDP_ITC.1/PP The SFR is implemented by the following TSF:

- o SF_MANUFACTURER_AUTHENTICATION enables trusted channel establishment thanks to authentication with the MSK.
- o SF_PREPERSONALISATION enables to load patchs and locks in prepersonalisation.

FIA_AFL.1/PP The SFR is implemented by the following TSF:

o SF_MANUFACTURER_AUTHENTICATION: After 3 consecutive unsuccessful authentications a status error is always returned by the card.

FIA_UAU.1/PP The SFR is met by the following SF:

o SF_RESIDENT_APPLICATION_DISPATCHER: The set of command (INITIALIZE AUTHENTICATION PROCESS, GET DATA, MANAGE CHANNEL, SELECT APPLET) of the resident application can be performed without authentication.

FIA_UID.1/PP This SFR is implemented by the following TSF:

o SF_RESIDENT_APPLICATION_DISPATCHER: The set of command (INITIALIZE AUTHENTICATION PROCESS, GET DATA, MANAGE CHANNEL, SELECT APPLET) of the resident application can be performed without authentication.

FMT MSA.1/PP This SFR is implemented by the following TSF:

 SF_PREPERSONALISATION: The MSK keys of the Card Manufacturer can be modified in Prepersonalisation phase after a successful authentication with the MSK.

FMT_SMF.1/PP This SFR is implemented by the following TSF:

 SF_PREPERSONALISATION: The MSK keys of the Card Manufacturer can be modified in Prepersonalisation phase after a successful authentication with the MSK.

FIA ATD.1/CardManu This SFR is implemented by the following TSF:

o SF_MANUFACTURER_AUTHENTICATION: The TSF shall maintain the following list of security attributes belonging to individual users: AS.AUTH_MSK_STATUS

@ OT 2017 PUBLIC 202/228



FIA_UAU.4/CardManu This SFR is implemented by the following TSF:

o SF_MANUFACTURER_AUTHENTICATION: Random numbers are used to ensure that authentication data is used once.

FIA UAU.7/CardManu This SFR is implemented by the following SFR:

o SF_MANUFACTURER_AUTHENTICATION: During authentication, the command "INITIALIZE AUTHENTICATION PROCESS" is used to provide a random number.

FMT_MOF.1/PP This SFR is implemented by the following TSF:

- o SF_CARD_MANAGEMENT_ENVIRONMENT: Some commands and features of the resident application are active only during the Prepersonalisation Phase, such as the patch and lock loading. As soon as the Card Manager status is set to OP_READY this phase stops, and the commands and features are irreversibly disabled.
- o SF_PREPERSONALISATION: This function permits on Prepersonalisation phase to load patch code on the card.

FMT_SMR.2/PP This SFR is implemented by the following TSF:

- o SF_PREPERSONALISATION: This function permits on Prepersonalisation phase to load patch code on the card.
- SF_MANUFACTURER_AUTHENTICATION: After a successful authentication (of Card Manufacturer) using MSK, the TSF and card stay still in Prepersonalisation state.

FMT MSA.3/PP This SFR is implemented by the following TSF:

- o SF_MANUFACTURER_AUTHENTICATION: This TSF implements Access control policy in preperso phase.
- o SF_PREPERSONALISATION: This TSF, once authenticated, implements prepersonalisations operations.

FCS_COP.1/PP At prepersonalisation phase, authentication cryptogram (signature computation and verification) are used by SF_MANUFACTURER_AUTHENTICATION. Data decryption (of patch, locks or keys), integrity pattern verification (signature/MAC) are used by SF_PREPERSONALISATION. These functions call Cryptographic ones defined in previous FCS_COP operation SF_MANUFACTURER_AUTHENTICATION: This TSF implements Access control policy in preperso phase.

FCS_CKM.4/PP This SFR is implemented by the following TSF:

SF_KEY_DESTRUCTION: As soon as the Card Manager status is set to OP_READY, the MSK and LSK key is set to null (as the checksum is also to null) the key is not useful. The MSK after the first use is diversified, according to AGD_PRE [R39]. The new version of the key replaces the previous one.

FTP_ITC.1/PP This SFR is implemented by the following TSF:

o SF_PREPERSONALISATION: The TOE developer shall be authenticated prior to any data loading, patch or locks or ISK, in the TOE in personalisation. For the

@ OT 2017 PUBLIC 203/228



patch or locks loading, the TOE developer is authenticated thanks to the signature computed with the LSK, which is affixed to the data sent to the TOE. For the ISK loading, the TOE developer is authenticated with the MSK.

FDP UIT.1/PP The SFR is implemented by the following TSF:

o SF_PREPERSONALISATION: The data (patch or locks) sent to the TOE are protected in integrity thanks to a signature computed by the TOE developer with the LSK (PUT KEY command). The ISK is loaded ciphered with the MSK, and requires an authentication with the MSK.

FCS_CKM.1/PP The SFR is implemented by the following TSF:

o SF_PREPERSONALISATION: During first command, the individual MSK of the TOE is generated from the master MSK.

FAU_STG.2 The SFR is implemented by the following TSF:

o SF_PREPERSONALISATION: Upon request, the identification of the patch is returned.

Additional Security Functional Requirements for SmartCard Platform

- **FPT_PHP.3/SCP** When executing, SF_HARDWARE_OPERATING shall resist changing operational conditions every times, external hardware event can be trigged to prevent attacks or bad use. Temperature, frequency, voltage, light, glitch are considered as abnormal environmental conditions and put the card in frozen state.
- **FPT_FLS.1/SCP** When failures occur detected by SF_DATA_INTEGRITY, SF_DATA_COHERENCY and SF_MEMORY_FAILURE, the TOE sends a specific exception status or doesn't start SF_EXCEPTION
- **FPT_RCV.3/SCP** This requirement is fulfilled by two security functions: SF_MEMORY_FAILURE and SF_DATA_COHERENCY. In case of a bad writing, internal mechanisms are implemented to prevent an incoherency of the written data. The TSF have the capacity to determine if the objects were capable of being recovered. In case of an impossible writing, an exception is raised.
- **FPT_RCV.4/SCP** The TSF SF_DATA_COHERENCY shall ensure that reading from and writing to static and objects' fields interrupted by power loss have the property that the function either completes successfully, or for the indicated failure scenarios, recovers to a consistent and secure state.
- **FRU_FLT.1/SCP** When there is a lack of EEPROM, in case of bad in case of a bad writing, the SF_MEMORY_FAILURE implements internal mechanisms to prevent an incoherency of the written data. In case of an impossible writing, an exception is raised.

FPR_UNO.1/USE_KEY This SFR is implemented by the following TSF:

o SF_UNOBSERVABILITY: No user are able to observe keys whether the keys are in use.

@ OT 2017 PUBLIC 204/228



FCS_RNG.1/SCP This SFR is implemented by the following TSF:

- o SF_SECURITY_FUNCTIONS_OF_THE_IC: This TSF ensures that the security functionalities from the chip are provided to the software, and in particular RNG based on AlS31.
- o SF_RANDOM_NUMBER: This TSF is in charge of providing random numbers.

Additional Security Functional Requirements for the applets

FIA_AFL.1/PIN This SFR is implemented by the following TSF:

o SF_CARDHOLDER_VERIFICATION: The TSF detects that the number of PIN presentations exceeds the maximum value previously configured. It blocks the PIN in this case. The entire OwnerPin class in involved in the process since it is used to set the PIN size and the maximum of successful tries, to verify the PIN, to reset the validation flag.

FMT_MTD.2/GP_PIN This SFR is implemented by the following TSF:

o SF_CARDHOLDER_VERIFICATION: The TOE ensures that the GlobalPin is blocked when its associated PIN try counter at reach the PIN try limit value.

FPR_UNO.1/Applet This SFR is implemented by the following SFR:

o SF_UNOBSERVABILITY: Unobservability of Comparison on two byte arrays is a service provided to the applet.

FMT_MTD.1/PIN The SFR is implemented by the following TSF:

o SF_CARDHOLDER_VERIFICATION provides a complete PIN mechanism: change_default, query and modify to applets.

FIA_AFL.1/GP_PIN This SFR is implemented by the following TSF:

o SF_CARDHOLDER_VERIFICATION: The TOE checks that only the Card Manager and privileged application can change the pin try limit and Update the global Pin.

Additional Security Functional Requirements for BIO

FIA_AFL.1/PIN_BIO This SFR is implemented by the following TSF:

o SF_CARDHOLDER_VERIFICATION: The TSF detects that the number of PIN_BIO presentations using the MOC algorithm exceeds the maximum value previously configured. It blocks the PIN_BIO in this case.

Additional Security Functional Requirements for Runtime Verification

FDP ACC.2/RV Stack This SFR is implemented by the following TSF:

o SF_RUNTIME_VERIFIER: The Firewall mechanism possesses additional security rules which guarantee the protection of the Stack.

@ OT 2017 PUBLIC 205/228



FDP_ACF.1/RV_Stack This SFR is implemented by the following TSF:

o SF_RUNTIME_VERIFIER: The Firewall mechanism possesses additional security rules which guarantee the protection of the Stack.

FMT_MSA.1/RV_Stack This SFR is implemented by the following TSF:

o SF_RUNTIME_VERIFIER: This TSF implements additional operations performed by the firewall mechanism over the Stack.

FMT MSA.2/RV Stack This SFR is implemented by the following TSF:

o SF_RUNTIME_VERIFIER: This TSF implements additional operations performed by the firewall mechanism over the Stack.

FMT MSA.3/RV Stack This SFR is implemented by the following TSF:

o SF_RUNTIME_VERIFIER: This TSF implements additional operations performed by the firewall mechanism over the Stack.

FMT SMF.1/RV Stack This SFR is implemented by the following TSF:

o SF_RUNTIME_VERIFIER: The TSF directly controls the Stack and is able to change the associated parameter.

FDP_ACC.2/RV_Heap This SFR is implemented by the following TSF:

o SF_RUNTIME_VERIFIER: The Firewall mechanism possesses additional security rules which guarantee the protection of the Heap.

FDP_ACF.1/RV_Heap This SFR is implemented by the following TSF:

o SF_RUNTIME_VERIFIER: The Firewall mechanism possesses additional security rules which guarantee the protection of the Heap.

FMT_MSA.1/RV_Heap This SFR is implemented by the following TSF:

o SF_RUNTIME_VERIFIER: This TSF implements additional operations performed by the firewall mechanism over the Heap.

FMT_MSA.2/RV_Heap This SFR is implemented by the following TSF:

o SF_RUNTIME_VERIFIER: This TSF implements additional operations performed by the firewall mechanism over the Heap.

FMT_MSA.3/RV_Heap This SFR is implemented by the following TSF:

o SF_RUNTIME_VERIFIER: This TSF implements additional operations performed by the firewall mechanism over the Heap.

FMT_SMF.1/RV_Heap This SFR is implemented by the following TSF:

o SF_RUNTIME_VERIFIER: The TSF directly controls the Heap and is able to change the associated parameter.

@ OT 2017 PUBLIC 206/228



FDP_ACC.2/RV_Transient This SFR is implemented by the following TSF:

o SF_RUNTIME_VERIFIER: The Firewall mechanism possesses additional security rules which guarantee the protection of Transient objects.

FDP_ACF.1/RV_Transient This SFR is implemented by the following TSF:

o SF_RUNTIME_VERIFIER: The Firewall mechanism possesses additional security rules which guarantee the protection of Transient objects.

FMT_MSA.1/RV_Transient This SFR is implemented by the following TSF:

o SF_RUNTIME_VERIFIER: This TSF implements additional operations performed by the firewall mechanism over the Transient.

FMT MSA.2/RV Transient This SFR is implemented by the following TSF:

o SF_RUNTIME_VERIFIER: This TSF implements additional operations performed by the firewall mechanism over the Transient.

FMT MSA.3/RV Transient This SFR is implemented by the following TSF:

o SF_RUNTIME_VERIFIER: This TSF implements additional operations performed by the firewall mechanism over the Transient.

FMT SMF.1/RV Transient This SFR is implemented by the following TSF:

o SF_RUNTIME_VERIFIER: The TSF directly controls the Transient and is able to change the associated parameter.

@ OT 2017 PUBLIC 207/228



10.2.2 Association tables of SFRs and TSS

Security Functional Requirements	TOE Summary Specification
FDP_ACC.2/FIREWALL	<u>SF_FIREWALL</u>
FDP_ACF.1/FIREWALL	<u>SF_FIREWALL</u>
FDP_IFC.1/JCVM	<u>SF_FIREWALL</u>
FDP_IFF.1/JCVM	<u>SF_FIREWALL</u>
FDP_RIP.1/OBJECTS	SF_CLEARING_OF_SENSITIVE_INFORMATION
FMT MSA.1/JCRE	SF FIREWALL
FMT_MSA.1/JCVM	<u>SF_FIREWALL</u>
FMT MSA.2/FIREWALL JCVM	SF FIREWALL
FMT MSA.3/FIREWALL	SF FIREWALL
FMT_MSA.3/JCVM	<u>SF_FIREWALL</u>
FMT_SMF.1	SF_CARD_CONTENT_MANAGEMENT
FMT_SMR.1	<u>SF_FIREWALL</u>
FCS_CKM.1	SF_KEY_GENERATION
FCS_CKM.2	SF_KEY_DISTRIBUTION
FCS_CKM.3	SF_KEY_ACCESS
FCS_CKM.4	SF_KEY_DESTRUCTION

@ OT 2017 PUBLIC 208/228



Security Functional Requirements	TOE Summary Specification
FCS_COP.1	SF_KEY_AGREEMENT, SF_MESSAGE_DIGEST, SF_ENCRYPTION_AND_DECRYPTION, SF_SIGNATURE
FDP_RIP.1/ABORT	SF_CLEARING_OF_SENSITIVE_INFORMATION, SF_ATOMIC_TRANSACTION
FDP_RIP.1/APDU	SF_CLEARING_OF_SENSITIVE_INFORMATION
FDP_RIP.1/bArray	SF_CLEARING_OF_SENSITIVE_INFORMATION
FDP_RIP.1/KEYS	SF_CLEARING_OF_SENSITIVE_INFORMATION
FDP_RIP.1/TRANSIENT	SF_CLEARING_OF_SENSITIVE_INFORMATION
FDP ROL.1/FIREWALL	SF ATOMIC TRANSACTION
FAU_ARP.1	SF_FIREWALL
FDP_SDI.2	SF_DATA_INTEGRITY
FPR_UNO.1	SF_DATA_INTEGRITY
FPT_FLS.1	SF_FIREWALL, SF_ATOMIC_TRANSACTION, SF_CARD_CONTENT_MANAGEMENT
FPT_TDC.1	SF_CARD_MANAGEMENT_ENVIRONMENT
FIA_ATD.1/AID	SF_CARD_CONTENT_MANAGEMENT
FIA_UID.2/AID	SF_FIREWALL
FIA USB.1/AID	SF FIREWALL
FMT_MTD.1/JCRE	SF_CARD_CONTENT_MANAGEMENT
FMT MTD.3/JCRE	SF CARD CONTENT MANAGEMENT
FDP ITC.2/Installer	SF CARD CONTENT MANAGEMENT

@ OT 2017 PUBLIC 209/228



Security Functional Requirements	TOE Summary Specification
FMT_SMR.1/Installer	SF_CARD_CONTENT_MANAGEMENT
FPT FLS.1/Installer	SF CARD CONTENT MANAGEMENT, SF ATOMIC TRANSACTION
FPT_RCV.3/Installer	SF_CARD_CONTENT_MANAGEMENT, SF_ATOMIC_TRANSACTION
FDP ACC.2/ADEL	SF CARD CONTENT MANAGEMENT
FDP_ACF.1/ADEL	SF_CARD_CONTENT_MANAGEMENT
FDP_RIP.1/ADEL	SF_CLEARING_OF_SENSITIVE_INFORMATION
FMT_MSA.1/ADEL	SF_CARD_MANAGEMENT_ENVIRONMENT
FMT_MSA.3/ADEL	SF_CARD_CONTENT_MANAGEMENT
FMT_SMF.1/ADEL	SF_CARD_MANAGEMENT_ENVIRONMENT
FMT_SMR.1/ADEL	SF_CARD_MANAGEMENT_ENVIRONMENT
FPT_FLS.1/ADEL	SF_CLEARING_OF_SENSITIVE_INFORMATION, SF_ATOMIC_TRANSACTION
FMT MTD.1/PIN BIO	SF CARDHOLDER VERIFICATION
FDP_RIP.1/ODEL	SF_CLEARING_OF_SENSITIVE_INFORMATION
FPT_FLS.1/ODEL	SF_CLEARING_OF_SENSITIVE_INFORMATION
FCO NRO.2/CM	SF CARD CONTENT MANAGEMENT
FDP_IFC.2/CM	SF_CARD_CONTENT_MANAGEMENT, SF_DAP_VERIFICATION
FDP_IFF.1/CM	SF_DAP_VERIFICATION
FDP_UIT.1/CM	SF_DAP_VERIFICATION, SF_ENCRYPTION_AND_DECRYPTION
FIA_UID.1/CM	SF_GP_DISPATCHER

@ OT 2017 PUBLIC 210/228



Security Functional Requirements	TOE Summary Specification
FMT_MSA.1/CM	SF_CARD_CONTENT_MANAGEMENT, SF_KEY_MANAGEMENT
FMT_MSA.3/CM	SF CARD CONTENT MANAGEMENT
FMT_SMF.1/CM	SF_CARD_CONTENT_MANAGEMENT
FMT SMR.1/CM	SF CARD CONTENT MANAGEMENT
FTP_ITC.1/CM	SF CARD CONTENT MANAGEMENT, SF DAP VERIFICATION, SF GP DISPATCHER, SF_PREPERSONALISATION
FPT_TST.1	SF_HARDWARE_OPERATING, SF_DATA_INTEGRITY
FCO NRO.2/CM DAP	SF DAP VERIFICATION
FIA_AFL.1/CM	SF_ENTITY_AUTHENTICATION/SECURE_CHANNEL
FIA_UAU.1/CM	SF_ENTITY_AUTHENTICATION/SECURE_CHANNEL, SF_GP_DISPATCHER
FIA_UAU.4/CardIssuer	SF_ENTITY_AUTHENTICATION/SECURE_CHANNEL, SF_RANDOM_NUMBER
FIA_UAU.7/CardIssuer	SF_ENTITY_AUTHENTICATION/SECURE_CHANNEL, SF_RANDOM_NUMBER
FPR_UNO.1/Key_CM	SF_KEY_MANAGEMENT
FPT_TDC.1/CM	SF_KEY_MANAGEMENT
FMT_SMR.2/CM	SF_ENTITY_AUTHENTICATION/SECURE_CHANNEL
FDP ACC.2/PP	SF_RESIDENT_APPLICATION_DISPATCHER, SF_MANUFACTURER_AUTHENTICATION, SF_PREPERSONALISATION
FDP_ACF.1/PP	SF_MANUFACTURER_AUTHENTICATION
FDP_UCT.1/PP	SF_MANUFACTURER_AUTHENTICATION, SF_PREPERSONALISATION
FDP_ITC.1/PP	SF_MANUFACTURER_AUTHENTICATION, SF_PREPERSONALISATION

@ OT 2017 PUBLIC 211/228



Security Functional Requirements	TOE Summary Specification
FIA_AFL.1/PP	SF_MANUFACTURER_AUTHENTICATION
FIA UAU.1/PP	SF RESIDENT APPLICATION DISPATCHER
FIA_UID.1/PP	SF_RESIDENT_APPLICATION_DISPATCHER
FMT MSA.1/PP	SF PREPERSONALISATION
FMT_SMF.1/PP	SF_PREPERSONALISATION
FIA_ATD.1/CardManu	SF_MANUFACTURER_AUTHENTICATION
FIA_UAU.4/CardManu	SF_MANUFACTURER_AUTHENTICATION
FIA_UAU.7/CardManu	SF_MANUFACTURER_AUTHENTICATION
FMT_MOF.1/PP	SF_CARD_MANAGEMENT_ENVIRONMENT, SF_PREPERSONALISATION
FMT_SMR.2/PP	SF_MANUFACTURER_AUTHENTICATION, SF_PREPERSONALISATION
FMT_MSA.3/PP	SF_MANUFACTURER_AUTHENTICATION, SF_PREPERSONALISATION
FCS COP.1/PP	SF PREPERSONALISATION, SF MANUFACTURER AUTHENTICATION
FCS_CKM.4/PP	SF_KEY_DESTRUCTION,
FPT_PHP.3/SCP	SF_HARDWARE_OPERATING
FPT FLS.1/SCP	SF MEMORY FAILURE, SF EXCEPTION, SF DATA INTEGRITY, SF DATA COHERENCY
FPT_RCV.3/SCP	SF_DATA_COHERENCY, SF_MEMORY_FAILURE
FPT_RCV.4/SCP	SF_DATA_COHERENCY
FRU_FLT.1/SCP	SF_MEMORY_FAILURE
FPR_UNO.1/USE_KEY	<u>SF_UNOBSERVABILITY</u>

@ OT 2017 PUBLIC 212/228



Security Functional Requirements	TOE Summary Specification
FCS_RNG.1/SCP	SF_RANDOM_NUMBER, SF_SECURITY_FUNCTIONS_OF_THE_IC
FIA AFL.1/PIN	SF CARDHOLDER VERIFICATION
FMT_MTD.2/GP_PIN	SF_CARDHOLDER_VERIFICATION
FPR UNO.1/Applet	<u>SF_UNOBSERVABILITY</u>
FMT_MTD.1/PIN	SF_CARDHOLDER_VERIFICATION
FIA_AFL.1/GP_PIN	SF_CARDHOLDER_VERIFICATION
FIA_AFL.1/PIN_BIO	SF_CARDHOLDER_VERIFICATION
FDP_ACC.2/RV_Stack	SF_RUNTIME_VERIFIER
FDP_ACF.1/RV_Stack	SF_RUNTIME_VERIFIER
FMT_MSA.1/RV_Stack	SF_RUNTIME_VERIFIER
FMT_MSA.2/RV_Stack	SF_RUNTIME_VERIFIER
FMT MSA.3/RV Stack	SF RUNTIME VERIFIER
FMT_SMF.1/RV_Stack	SF_RUNTIME_VERIFIER
FDP_ACC.2/RV_Heap	SF_RUNTIME_VERIFIER
FDP ACF.1/RV Heap	SF RUNTIME VERIFIER
FMT_MSA.1/RV_Heap	SF_RUNTIME_VERIFIER
FMT_MSA.2/RV_Heap	SF_RUNTIME_VERIFIER
FMT_MSA.3/RV_Heap	SF_RUNTIME_VERIFIER
FMT_SMF.1/RV_Heap	SF_RUNTIME_VERIFIER

@ OT 2017 PUBLIC 213/228



Security Functional Requirements	TOE Summary Specification
FDP_ACC.2/RV_Transient	SF_RUNTIME_VERIFIER
FDP ACF.1/RV Transient	SF RUNTIME VERIFIER
FMT_MSA.1/RV_Transient	SF_RUNTIME_VERIFIER
FMT MSA.2/RV Transient	SF RUNTIME VERIFIER
FMT_MSA.3/RV_Transient	SF_RUNTIME_VERIFIER
FMT_SMF.1/RV_Transient	SF_RUNTIME_VERIFIER
FAU_STG.2	SF_PREPERSONALISATION
FTP_ITC.1/PP	SF_PREPERSONALISATION
FCS_CKM.1/PP	SF_PREPERSONALISATION
FDP_UIT.1/PP	SF_PREPERSONALISATION
FCS_COP.1/CM	SF_ENTITY_AUTHENTICATION/SECURE_CHANNEL

Table 28: SFRs and TSS - Coverage

TOE Summary Specification	Security Functional Requirements
SF_ATOMIC_TRANSACTION	FPT FLS.1/Installer, FPT RCV.3/Installer, FPT FLS.1/ADEL, FDP RIP.1/ABORT, FDP ROL.1/FIREWALL, FPT FLS.1

@ OT 2017 PUBLIC 214/228



TOE Summary Specification	Security Functional Requirements
SF CARD CONTENT MANAGEMENT	FDP_ITC.2/Installer, FMT_SMR.1/Installer, FPT_FLS.1/Installer, FPT_RCV.3/Installer, FDP_ACC.2/ADEL, FDP_ACF.1/ADEL, FMT_MSA.3/ADEL, FCO_NRO.2/CM, FDP_IFC.2/CM, FMT_MSA.1/CM, FMT_MSA.3/CM, FMT_SMF.1/CM, FMT_SMR.1/CM, FTP_ITC.1/CM, FMT_SMF.1, FPT_FLS.1, FIA_ATD.1/AID, FMT_MTD.1/JCRE, FMT_MTD.3/JCRE
SF_CARD_MANAGEMENT_ENVIRONMENT	FMT_MSA.1/ADEL, FMT_SMF.1/ADEL, FMT_SMR.1/ADEL, FPT_TDC.1, FMT_MOF.1/PP
SF CARDHOLDER VERIFICATION	FMT_MTD.1/PIN_BIO, FIA_AFL.1/PIN, FMT_MTD.2/GP_PIN, FMT_MTD.1/PIN, FIA_AFL.1/GP_PIN, FIA_AFL.1/PIN_BIO
SF_CLEARING_OF_SENSITIVE_INFORMATION	FDP_RIP.1/ADEL, FPT_FLS.1/ADEL, FDP_RIP.1/ODEL, FPT_FLS.1/ODEL, FDP_RIP.1/OBJECTS, FDP_RIP.1/ABORT, FDP_RIP.1/APDU, FDP_RIP.1/bArray, FDP_RIP.1/KEYS, FDP_RIP.1/TRANSIENT
SF_DAP_VERIFICATION	FDP_IFC.2/CM, FDP_IFF.1/CM, FDP_UIT.1/CM, FTP_ITC.1/CM, FCO_NRO.2/CM_DAP
SF DATA COHERENCY	FPT_FLS.1/SCP, FPT_RCV.3/SCP, FPT_RCV.4/SCP
SF_DATA_INTEGRITY	FDP_SDI.2, FPR_UNO.1, FPT_FLS.1/SCP, FPT_TST.1
SF_ENCRYPTION_AND_DECRYPTION	FDP_UIT.1/CM, FCS_COP.1
SF_ENTITY_AUTHENTICATION/SECURE_CHANNEL	FIA_AFL.1/CM, FIA_UAU.1/CM, FIA_UAU.4/CardIssuer, FIA_UAU.7/CardIssuer, FMT_SMR.2/CM, FCS_COP.1/CM
SF_EXCEPTION	FPT_FLS.1/SCP
SF_FIREWALL	FMT_MSA.1/REM_REFS, FDP_ACC.2/FIREWALL, FDP_ACF.1/FIREWALL, FDP_IFC.1/JCVM, FDP_IFF.1/JCVM, FMT_MSA.1/JCRE, FMT_MSA.1/JCVM, FMT_MSA.2/FIREWALL_JCVM, FMT_MSA.3/FIREWALL, FMT_MSA.3/JCVM, FMT_SMR.1, FAU_ARP.1, FPT_FLS.1, FIA_UID.2/AID, FIA_USB.1/AID

@ OT 2017 PUBLIC 215/228



TOE Summary Specification	Security Functional Requirements
SF GP DISPATCHER	FIA UID.1/CM, FTP ITC.1/CM, FIA UAU.1/CM
SF HARDWARE OPERATING	FPT_TST.1, FPT_PHP.3/SCP
SF_KEY_ACCESS	FCS_CKM.3
SF_KEY_AGREEMENT	FCS_COP.1
SF_KEY_DESTRUCTION	FCS_CKM.4, FCS_CKM.4/PP
SF_KEY_DISTRIBUTION	FCS_CKM.2
SF_KEY_GENERATION	FCS_CKM.1
SF_KEY_MANAGEMENT	FMT_MSA.1/CM, FPR_UNO.1/Key_CM, FPT_TDC.1/CM
SF_MANUFACTURER_AUTHENTICATION	FDP_ACC.2/PP, FDP_ACF.1/PP, FDP_UCT.1/PP, FDP_ITC.1/PP, FIA_AFL.1/PP, FIA_ATD.1/CardManu, FIA_UAU.4/CardManu, FIA_UAU.7/CardManu, FMT_SMR.2/PP, FMT_MSA.3/PP, FCS_COP.1/PP
SF_MESSAGE_DIGEST	FCS_COP.1
SF_MEMORY_FAILURE	FPT_FLS.1/SCP, FPT_RCV.3/SCP, FRU_FLT.1/SCP
SF_PREPERSONALISATION	FDP_ACC.2/PP, FMT_MSA.1/PP, FMT_SMF.1/PP, FMT_MOF.1/PP, FMT_MSA.3/PP, FCS_COP.1/PP, FTP_ITC.1/CM, FDP_UIT.1/PP, FDP_ITC.1/PP, FCS_CKM.1/PP, tok267FTP_ITC.1/PP, FDP_UCT.1/PP, FAU_STG.2, FMT_SMR.2/PP
SF RANDOM NUMBER	FIA UAU.4/CardIssuer, FIA UAU.7/CardIssuer, FCS RNG.1/SCP
SF_RESIDENT_APPLICATION_DISPATCHER	FDP_ACC.2/PP, FIA_UAU.1/PP, FIA_UID.1/PP

@ OT 2017 PUBLIC 216/228



TOE Summary Specification	Security Functional Requirements			
SF RUNTIME VERIFIER	FDP_ACC.2/RV_Stack, FDP_ACF.1/RV_Stack, FMT_MSA.1/RV_Stack, FMT_MSA.2/RV_Stack, FMT_MSA.3/RV_Stack, FMT_SMF.1/RV_Stack, FDP_ACC.2/RV_Heap, FDP_ACF.1/RV_Heap, FMT_MSA.1/RV_Heap, FMT_MSA.2/RV_Heap, FMT_MSA.3/RV_Heap, FMT_SMF.1/RV_Heap, FDP_ACC.2/RV_Transient, FDP_ACF.1/RV_Transient, FMT_MSA.1/RV_Transient, FMT_MSA.2/RV_Transient, FMT_MSA.3/RV_Transient, FMT_SMF.1/RV_Transient			
SF_SECURITY_FUNCTIONS_OF_THE_IC	FCS_RNG.1/SCP			
SF SIGNATURE	FCS COP.1			
<u>SF_UNOBSERVABILITY</u>	FPR_UNO.1/USE_KEY, FPR_UNO.1/Applet			

Table 29: TSS and SFRs - Coverage

@ OT 2017 PUBLIC 217/228



11 RATIONALE FOR THE COMPOSITION WITH THE IC

The 2 ICS claims the same PP. The additions are included in the 2 st lite.

The configurations of the IC used for the evaluation are the P6021M VB and the P6022M VB. The M is dedicated for Mifare Plus implementation. No software dedicated to Mifare is included in the scope of the present evaluation.

As the TOE doesn't provide the Mifare SFRs functionality.

The rationale with the IC doesn't consider this feature. In front each element of the SPD feature, is indicated covered by the IC or Not applicable.

11.1 Common Criteria rationale

As described in chapter 3 of this document (Common Criteria conformance claim) and chapter 1.2 (TOE reference), the following rationale is applied for the security target.

TOE Name	ID-One Cosmo v8.1-N - Standard LDS Platform	ID-One Cosmo v8.1-N Large Platform	ID-One Cosmo v8.1-N - Standard IAS Platform
IC EAL	EAL5 with augmentations: AVA_VAN.5, ALC_DVS.2, ASE_TSS.2	EAL5 with augmentations: AVA_VAN.5, ALC_DVS.2, ASE_TSS.2	EAL5 with augmentations: AVA_VAN.5, ALC_DVS.2, ASE_TSS.2
TOE EAL	EAL 5+, augmented with ALC_DVS.2 and AVA_VAN.5	EAL 5+, augmented with ALC_DVS.2 and AVA_VAN.5	EAL 5+, augmented with ALC_DVS.2 and AVA_VAN.5

Table 30: TOE EAL rationale

As described in the previous table, the rationale between IC and TOE is ensured.

11.2 Coverage of the IC Threats (IC.T vs TOE)

The 2 ICs include the same threats; so the following table is valid for the 3 TOE configurations.

1.IC Covered by Rationale	T.IC	Covered by	Rationale
---------------------------	------	------------	-----------

@ OT 2017 PUBLIC 218/228



T.IC	Covered by	Rationale
T.Leak-Inherent	AVA_VAN	This threat is considered for the TOE evaluation
T.Phys-Probing	AVA_VAN	This threat is considered for the TOE evaluation
T.Malfunction	AVA_VAN	This threat is considered for the TOE evaluation
T.Phys-Manipulation	AVA_VAN	This threat is considered for the TOE evaluation
T.Leak-Forced	AVA_VAN	This threat is considered for the TOE evaluation
T.Abuse-Func	AVA_VAN	This threat is considered for the TOE evaluation
T.RND	AVA_VAN	This threat is considered for the TOE evaluation
T.Unauthorised-Access	AVA_VAN	This threat is considered for the TOE evaluation
T.Data-Modification	IC evaluation	Covered by IC Evaluation. Not considered in the TOE evaluation
T.Impersonate	IC evaluation	Covered by IC Evaluation. Not considered in the TOE evaluation
T.Cloning	IC evaluation	Covered by IC Evaluation.Not considered in the TOE evaluation

11.3 Coverage of the IC assumptions (A.IC vs TOE)

The 2 ICs include the same Assumptions, so the coverage analysis considers the 2 ST lite. All the assumptions defined in the IC Security target are considered in the following table.

IC Assumption	Covered by	Justification
A.Process-Sec-IC	[ALC]	These assumption ensure security of the
A.F100e55-5e0-10		delivery/storage of the TOE and related data
		This assumption deals with the development
A.Resp-Appl	ADV_IMP	process and is therefore covered by the
		evaluation
		This assumption deals with TOE initialisation
A.Check-Init-Plain	Evaluation	data at Prepersonalisation phase and is covered
A.Check-init-Flain	Evaluation	by TOE SFRs:
		FIA_UID.1/PP and FIA_UAU.1/PP
A.Check-Init-Mifare		NA
A.Secure-Values		NA
A.Terminal-Support		NA

@ OT 2017 PUBLIC 219/228



11.4 Coverage of the IC Security Objectives for the Environment (OE IC vs TOE)

The environment objectives defined in the IC Security target are covered by the following TOE features:

IC OE	Covered by	Justification
OE.Resp-Appl	IC certification	This objective deals with the development environment and is therefore covered by the evaluation
OE.Proccess-Sec-IC	IC certification	This objective is ensured by the security procedures and manufacturing guidelines of Chip manufacturer site
OE.CHECK-INIT	IC certification	ICs are identified uniquely
OE.Check- OriginalityKey	IC certification	NA
OE.Secure-Values	IC certification	NA
OE.Terminal-Support	IC certification	NA

11.5 Coverage of the IC Organisational Security Policies (OSP IC vs TOE)

The Organisational Security Policies defined in the IC Security target are covered by the following TOE features:

IC OSP	Covered by	Justification		
P.Process-TOE	ALC	This OSP concerns the TOE development		
F.FIOCESS-TOL	ALC	and Production		
		The IC provides secure hardware based		
		cryptographic services for the IC Embedded		
		Software.		
	IC certification +Present evaluation	-The cryptographic support are used and is		
P.Crypto-Service		partially covered by this present evaluation :		
		AVA_VAN.5, ADV_ARC and ADV_COMP		
		-The Triple-DES encryption and decryption		
		And AES encryption and decryption are not		
		used by the TOE.		
P.Add-	IC certification	Integrity support of data stored in EEPROM		
Components-Plain		Hardware Post Delivery Configuration:		

@ OT 2017 PUBLIC 220/228



		reconfiguration of customer selectable (NA) • PUF functionality (NA)
P.Add-Components- Mifare	IC certification	NA
P.Emulation	IC certification	NA

11.6 Support of the IC SFR by TOE SFRs (SFR.IC vs SFR.TOE)

The following table aims at showing on which SFR provided by the IC the TOE relies. For each TOE SFR, this table shows if it partially or fully relies on one or several IC SFR:

IC SFR	Fully or Partially supported SFR(s) involved		
FRU_FLT.2	Partially covered by FRU_FLT.1/SCP		
FPT_FLS.1	Fully covered by FPT_FLS.1 and FAU_ARP.1		
FMT_LIM.1	Not relevant, only USER mode is allowed for the TOE		
FMT_LIM.2	Not relevant, only USER mode is allowed for the TOE		
FAU_SAS.1	Partially covered by FAU_ARP.1		
FDP_SDC.1	[XX] = [RAM] and [EEPROM] Stored data confidentiality, completely		
	covered by IC evaluation		
FDP_SDI.2[XX]	[XX] =[HW],[RAM], [ROM] and [EEPROM]		
	Stored data integrity monitoring and action/ completely covered by IC		
	evaluation		
FPT_PHP.3	Fully covered by FPT_PHP.3		
FDP_ITT.1	Partially covered by FDP_UCT.1/PP, FDP_ITC.1/PP, FDP_ACF.1/PP and		
	FDP_ACC.2/PP		
FPT_ITT.1	Partially covered by FDP_UCT.1/PP, FDP_ITC.1/PP, FDP_ACF.1/PP and		
	FDP_ACC.2/PP		
FDP_IFC.1	Partially covered by FDP_UCT.1/PP, FDP_ITC.1/PP, FDP_ACF.1/PP and		
	FDP_ACC.2/PP		
FCS_RNG.1	Fully covered by FCS_RNG.1/SCP		
FCS_COP.1	Not used		
(AES&TDES)	1101 0000		
FCS_CKM.4	Not used		
(AES &TDES)			
	Not used		
	The additional SFRs for the MIFARE Plus MF1PLUSx0 software		
SFR [MFP]	are not considered as the TOE configuration doesn't provide the SFR		
	requested functionality.		

@ OT 2017 PUBLIC 221/228



IC SFR	Fully or Partially supported SFR(s) involved		
CEDICED1	Not used		
SFR[SFR]	special function registers are not used in the present evaluation		

@ OT 2017 PUBLIC 222/228



	SFR	Oberthur Technologies or NXP	List of operations	list of algorithms	key sizes	list of standards
TDES (IC)	FCS_COP.1	OT has developed the algorithm using HW DES module	TDES encryption and decryption	Triple Data Encryption (TDES)	56/112/168-bits	[R16]
SHA	FCS_COP.1	OT has developed the algorithm	Hash function	SHA-1	No crypto Key	[R18]
SHA	FCS_COP.1	OT has developed the algorithm	Hash function	SHA-224	No crypto Key	[R18]
SHA	FCS_COP.1	OT has developed the algorithm	Hash function	SHA-256	No crypto key	[R18]
SHA	FCS_COP.1	OT has developed the algorithm	Hash function	SHA-384	No crypto key	[R18]
SHA	FCS_COP.1	OT has developed the algorithm	Hash function	SHA-512	No crypto key	[R18]
SHA3	FCS_COP.1	OT has developed the algorithm	Hash function	SHA-224	No crypto key	[R18]
SHA3	FCS_COP.1	OT has developed the algorithm	Hash function	SHA-256	No crypto key	[R18]
SHA3	FCS_COP.1	OT has developed the algorithm	Hash function	SHA-384	No crypto key	[R18]
SHA3	FCS_COP.1	OT has developed the algorithm	Hash function	SHA-512	No crypto key	[R18]
KG RSA	FCS_CKM.1	OT has developed the algorithm using HW PK accelerator	Key Generator		Between 1024 and 4096 bits (step of 256 bits)	[R15]

@ OT 2017 PUBLIC 223/228



	SFR	Oberthur Technologies or NXP	List of operations	list of algorithms	key sizes	list of standards
RSA without CRT	FCS_COP.1	OT has developed the algorithm using HW PK accelerator	Data Encryption and Decryption, Signature and verification	RSA Without CRT	Between 1024 and 4096 bits (step of 32 bits)	[R23], [R15] & [R19]
RSA with CRT	FCS_COP.1	OT has developed the algorithm using HW PK accelerator	Data Encryption and Decryption, Signature and verification	RSA With CRT	Between 1024 and 4096 bits (step of 32 bits)	[R23]
RNG	FCS_RNG.1	OT has developed the algorithm using HW RNG as seed	Random generator		No crypto Key	[R30]
AES	FCS_COP.1	OT has developed the algorithm using HW AES module	Data encryption and decryption		128/192/256 bits	[R28]
EC	FCS_COP.1	OT has developed the algorithm using HW PK accelerator	Data Signature and verification		160 to 521-bits	[R27]

Table 31: List of Cryptographic functions developed by the TOE



11.7 Support of the IC Objectives by TOE Objectives (O.IC vs O.TOE)

IC Objectives	Fully or Partially supported Objective(s) involved
O.Leak-Inherent	O.SCP.IC, O.REALLOCATION, O.GLOBAL_ARRAYS_CONFID
	and O.OPERATE
	Software is designed to be protected against leakage with the
	hardware support
O.Phys-Probing	O.GLOBAL_ARRAYS_INTEG, O.REALLOCATION, O.ALARM
	Objective require that memory and execution cannot be probed
	O.RESOURCES, O.ALARM
O.Malfunction	Correct operation of the TOE is controlled and malfunctions are
	detected
	O.GLOBAL_ARRRAYS_INTEG,
O.Phys-Manipulation	O.GLOBAL_ARRRAYS_CONFID, O.ALARM
O.I Trys-Warnpulation	Manipulation of the memory and the execution is controlled by
	the software. This is achieved with the hardware support
	O.GLOBAL_ARRRAYS_CONFID, O.ALARM
O.Leak-forced	Software is designed to be protected against leakage with the
	hardware support
O.Abuse-Func	O.GLOBAL_ARRAYS_INTEG, O.RESOURCES, O.ALARM
C./ (Buse 1 une	Improper usage of the TOE is controlled
	Identification is fully handled during whole lifecycle of the TOE
O.Identification	from IC manufacturing to use phase
	Identification of the TOE is checked by the TOE evaluation
	O.SCP.SUPPORT, O.SCP.IC
O.RND	The Cryptographic routines are designed in such a way that
O.MIND	they do not compromise random values in order to ensure
	confidentially, integrity and proof of origin
O.TDES	Not used
O.AES	Not used
O.CUST_RECONF_PLAIN	Not used
O.FM_FW	Not used
O.MEM_ACCESS	Not used
O.SFR_ACCESS	Not used
O.PUF	Not used /not activated



12 RELATED DOCUMENTS

Ref	Document details
[R1]	"Common Criteria for information Technology Security Evaluation, Part 1: Introduction and general model"
	September 2012, Version 3.1 revision 4.
[R2]	"Common Criteria for information Technology Security Evaluation, Part 2: Security Functional requirements"
	September 2012, Version 3.1 revision 4.
[R3]	"Common Criteria for information Technology Security Evaluation, Part 3: Security Assurance requirements"
	September 2012, Version 3.1 revision 4.
[R4]	"Composite product evaluation for Smart Cards and similar devices"
	August 2015, Version 1.4,
[R5]	PP SUN Java Card™ System Protection Profile Open Configuration v3.0
	May 2012, ANSSI-CC-PP-2010/03_M01
[R6]	"Java Card - API" Application Programming Interfaces, Classic Edition
[1,0]	Version 3.0.4, May, 2009, Sun Microsystems.
[R7]	"Java Card – JCRE" Runtime Environment Specification, Classic Edition
	Version 3.0.4, September, 2011, Sun Microsystems. "Java Card - Virtual Machine Specifications" Classic Edition, Version 3.0.4
[R8]	May, 2009, Sun Microsystems.
	Global Platform, Card Specification
[R9]	Version 2.2.1 – January 2011.
[R10]	Global Platform Card, Mapping Guidelines of Existing GP v2.1.1 Implementation on v2.2.1
	Version 1.0.1 – January 2011.
[R11]	Global Platform Card, ID Configuration
	Version 1.0 - December 2011.
[R12]	Global Platform Card Technology, Secure Channel Protocol 03, Card Specification v 2.2 - Amendment D
	Version 1.1 - September 2009.
[R13]	Global Platform Card Technology, Security Upgrade for Card Content Management, Card Specification v 2.2 – Amendment E
	Version 0.14 - October 2011.
[R14]	"Identification cards - Integrated Circuit(s) Cards with contacts, Part 6: Interindustry data elements for interchange"
	ISO/IEC 7816-6 (2004)

@ OT 2017 PUBLIC 226/228



[R15]	"Digital Signatures using Reversible Public Key Cryptography for the Financial Services Industry (rDSA)"
	ANSI X9.31-1998, American Bankers Association
	"FIPS PUB 46-3, Data Encryption Standard"
[R16]	October 25, 1999 (ANSI X3.92), National Institute of Standards and Technology
[R17]	"FIPS PUB 81, DES Modes of Operation"
	April 17, 1995, National Institute of Standards and Technology
[R18]	"FIPS PUB 180-3, Secure Hash Standard"
	October 2008, National Institute of Standards and Technology
	"FIPS PUB 186-3"
	June 2009, Digital Signature Standard (DSS)
[R20]	"Public Key Cryptography using RSA for the financial services industry"
	ISO/IEC 9796-1, annex A, section A.4 and A.5, and annex C (1995)
[R21]	"Information technology – Security techniques: Data integrity mechanism using a cryptographic check function employing a block cipher algorithm"
	ISO/IEC 9797-1 (1999), International Organization for Standardization
[R22]	"FIPS PUB 140-2, Security requirements for cryptographic modules"
	Mars 2002 , National Institute of Standards and Technology
[R23]	PKCS#1 The public Key Cryptography standards
	RSA Data Security Inc. 1993
[R24]	Security IC Platform Protection Profile with Augmentation Packages Version 1.0, 13 January 2014, BSI-CC-PP-0084-2014
	1-Controller P6022y VB Security Target Lite
[R26]	BSI-DSZ-CC-0973-V2
	2-Controller P6021y VB Security Target Lite
	BSI-DSZ-CC-0955-V2 PUBLIC
[R27]	IEEE Std 1363a-2004 Standard Specification of Public-Key Cryptography
[R28]	FIPS PUB 197, The Advanced Encryption Standard (AES)
	U.S. DoC/NIST, November 26, 2001.
[R29]	Certification of « open » smart card products, Version 1.1 (for trial use), 4 February 2013.
[R30]	The NIST SP 800-90 Recommendation for Random Number Generation Using Deterministic Random Bit Generators (Revise) March 2007
[R31]	Référentiel général de sécurité
	Processus de qualification d'un produit de sécurité - niveau renforcé -
	version 1.0
[R33]	ANSSI-CC-NOTE-06/2.0 du 23/01/2015



[R34]	ANSI x9.62-2005 Public Key Cryptography for the Financial Services Industry – The Elliptic Curve Digital Signature Algorithm (ECDSA)
[R35]	ANSI x9.63-2001 Public Key Cryptography for the Financial Services Industry – Key Agreement and Key Transport Using Elliptic Curve Cryptography
[R36]	JIL-Guidance-for-smartcard-evaluation-v2-0
[R37]	ID-One Cosmo V8.1-N Security Recommendations
	FQR 110 7779 Ed3
[R38]	ID-One Cosmo V8.1-N Reference Guide
	FQR 110 7744 Ed4
[R39]	ID-One Cosmo V8.1-N Pre-Perso Guide
	FQR 110 7743 Ed4
[R40]	ID-One Cosmo V8.1-N Application Loading Protection Guidance
	FQR 110 8001 Ed1
[R42]	The Java Virtual Machine Specification. Lindholm, Yellin
	ISBN 0-201-43294-3
[R43]	Java Card 3 Platform Off-card Verification Tool Specification, Classic Edition,
	Version 1.0. Published by Oracle
[R44]	Java Card System Standard 2.2 Configuration Protection Profile – PP/0305
	Version 1.0b – August 2003