Fuji Xerox DocuCentre-IV C2260 Series Controller Software

Security Target

Version 1.0.9

This document is a translation of the evaluated and certified security target written in Japanese



- Table of Contents -

1. ST INTRODUCTION	. 1
1.1. ST Reference	1
1.2. TOE Reference	.1
1.3. TOE Overview	.1
1.3.1. TOE Type and Major Security Features	. 1
1.3.1.1. TOE Type	. 1
1.3.1.2. Function Types	. 1
1.3.1.3. Usage and Major Security Features of TOE	. 2
1.3.2. Environment Assumptions	. 4
1.3.3. Required Non-TOE Hardware and Software	. 4
1.4. TOE Description	6
1.4.1. User Assumptions	. 6
1.4.2. Logical Scope and Boundary	. 7
1.4.2.1. Basic Functions	. 7
1.4.2.2. Security Functions	. 9
1.4.3. Physical Scope and Boundary	13
1.4.4. Guidance	14
2. CONFORMANCE CLAIMS	15
2.1. CC Conformance Claims	15
2.2. PP Claims, Package Claims	15
2.2.1. PP Claims	15
2.2.2. Package Claims	15
2.2.3. Conformance Rationale	15
3. SECURITY PROBLEM DEFINITION	16
3.1. Threats	16
3.1.1. Assets Protected by TOE	16
3.1.2. Threats	18
3.2. Organizational Security Policies	19
3.3. Assumptions	19
4. SECURITY OBJECTIVES	21
4.1. Security Objectives for the TOE	21
4.2. Security Objectives for the Environment	22
4.3. Security Objectives Rationale	
5. EXTENDED COMPONENTS DEFINITION	
5.1. Extended Components	
6. SECURITY REQUIREMENTS	27

6.1. Se	curity Functional Requirements	
6.1.1.	Class FAU: Security audit	
6.1.2.	Class FCS: Cryptographic support	
6.1.3.	Class FDP: User data protection	
6.1.4.	Class FIA: Identification and authentication	
6.1.5.	Class FMT: Security management	
6.1.6.	Class FPT: Protection of the TSF	
6.1.7.	Class FTP: Trusted path/channels	
6.2. Se	curity Assurance Requirements	
6.3. Se	curity Requirement Rationale	
6.3.1.	Security Functional Requirements Rationale	
6.3.2.	Dependencies of Security Functional Requirements	
6.3.3.	Security Assurance Requirements Rationale	
7. TOE \$	SUMMARY SPECIFICATION	
7.1. Se	curity Functions	
7.1.1.	Hard Disk Data Overwrite (TSF_IOW)	
7.1.2.	Hard Disk Data Encryption (TSF_CIPHER)	
7.1.3.	User Authentication (TSF_USER_AUTH)	
7.1.4.	System Administrator's Security Management (TSF_FMT)	
7.1.5.	Customer Engineer Operation Restriction (TSF_CE_LIMIT)	
7.1.6.	Security Audit Log (TSF_FAU)	
7.1.7.	Internal Network Data Protection (TSF_NET_PROT)	
7.1.8.	FAX Flow Security (TSF_FAX_FLOW)	
8. ACRO	ONYMS AND TERMINOLOGY	77
8.1. Ac	ronyms	77
8.2. Te		70
0.2. 10	rminology	

- List of Figures and Tables -

Figure 1: Intended Operational Environment	4
Figure 2: MFD Units and TOE Logical Scope	7
Figure 3: Authentication Flow for Private Print and Mailbox	10
Figure 4: MFD Units and TOE Physical Scope	13
Figure 5: Assets under and not under Protection	17
Table 1: Function Types and Capabilities	2
Table 2: User Role Assumptions	6
Table 3: TOE Basic Functions	8
Table 4: Categories of TOE Setting Data	17
Table 5: Threats Addressed by the TOE	18
Table 6: Organizational Security Policy	19
Table 7: Assumptions	19
Table 8: Security Objectives for the TOE	21
Table 9: Security Objectives for the Environment	22
Table 10: Correspondences between Security Objectives and Assumptions / Threats / Organizational Secu	ırity
Policies	23
Table 11: Security Objectives Rationale for Security Problem	23
Table 12: Auditable Events of TOE and Individually Defined Auditable Events	32
Table 13: Operations between Subjects and Objects Covered by MFD Access Control SFP	38
Table 14: Rules for Access Control	39
Table 15: Rules for Explicit Access Authorization	40
Table 16: Subjects, Information, and Operations to cause the information flow	41
Table 17: List of Security Functions	46
Table 18: Security Attributes and Authorized Roles	47
Table 19: Operation of TSF Data	49
Table 20: Security Management Functions Provided by TSF	50
Table 21: EAL3 Assurance Requirements	54
Table 22: Correspondences between Security Functional Requirements and Security Objectives	55
Table 23: Security Objectives to SFR Rationale	56
Table 24: Dependencies of Functional Security Requirements	59
Table 25: Correspondences between Security Functional Requirements and TOE Security Functions	63
Table 26: Management of security attributes	67
Table 27: Access Control	
Table 28: Details of Security Audit Log Data	72

1. ST INTRODUCTION

This chapter describes Security Target (ST) Reference, TOE Reference, TOE Overview, and TOE Description.

1.1. ST Reference

This section provides information needed to identify this ST.

ST Title:	Fuji Xerox DocuCentre-IV C2260 Series Controller Software Security Target	
ST Version:	V 1.0.9	
Publication Date:	January 29, 2010	
Author:	Fuji Xerox Co., Ltd.	

1.2. TOE Reference

This section provides information needed to identify this TOE.

The TOE of DocuCentre-IV C2260 is identical and identified as the following TOE name and ROM version:

TOE	Frii Veren De su Contre IV C2260 Series Contreller Seftman
Identification:	Fuji Xerox DocuCentre-IV C2260 Series Controller Software
Version:	Controller ROM Ver. 1.0.25
Manufacturer:	Fuji Xerox Co., Ltd.

1.3. TOE Overview

1.3.1. TOE Type and Major Security Features

1.3.1.1. **TOE Type**

This TOE, categorized as an IT product, is the controller software for MFD and has copy, print, and scan functions.

The TOE is provided as the firmware product which controls the whole MFD and protects the following against threats: the document data stored on the internal HDD, the used document data, the security audit log data, the document data exists on the internal network between TOE and the remote, and the TOE setting data. The TOE is stored on the controller ROM which is on the controller board.

1.3.1.2. Function Types

Table 1 shows the Function types and Functions provided by the TOE.

Function types	Functions provided by the TOE	
	- Control Panel	
	- CWIS	
	- Сору	
Basic Function	- Print	
Dasic Function	- Scan	
	- Network Scan	
	- FAX	
	- Direct FAX	
	- Hard Disk Data Overwrite	
	- Hard Disk Data Encryption System	
Security Function	- User Authentication	
	- Administrator's Security Management	
	- Customer Engineer Operation Restriction	
	- Security Audit Log	
	- Internal Network Data Protection	
	- FAX Flow Security	

Table 1: Function Types and Functions provided by the TOE

- The Data Security Kit, an option, must be used to obtain the security features of the TOE.
- Optional Fax board(out of TOE) is required to use a function of FAX, Direct FAX,,FAX Flow Security.
- To use print, scan, and Direct FAX functions, the following items shall be installed to the external client for general user and that for system administrator.
- : print driver, scan driver, Network Scan Utility, and FAX driver

1.3.1.3. Usage and Major Security Features of TOE

The TOE is mainly used to perform the following functions:

- Copy function and Control Panel function are to read the original data from IIT and print it out from IOT according to the general user's instruction from the control panel. When more than one copy is ordered for one original, the data read from IIT is first stored into the MFD internal HDD. Then, the stored data is read out from the HDD as needed so that the required number of copies can be made.
- Print function is to decompose and print out the print data transmitted by a general user client.
- CWIS (CentreWare Internet Service) is to retrieve the document data scanned by MFD from Mailbox.

It also enables a system administrator to refer to and rewrite TOE setting data via Web browser.

• Scan function Control Panel function are to read the original data from IIT and store it into Mailbox within the MFD internal HDD, according to the general user's instruction from the control panel.

The stored document data can be retrieved via standard Web browser by CWIS or Network

Scan Utility.

- Network Scan function and Control Panel function are to read the original data from IIT and transmit the document data to FTP server or SMB server, according to the information set in the MFD. This function is operated according to the general user's instruction from the control panel.
- FAX function and Control Panel function are to send and receive FAX data. According to the general user's instruction from the control panel to send a FAX, the original data is read from IIT and then sent to the destination via public telephone line. The document data is received from the sender's machine via public telephone line and then printed out from the recipient's IOT.
- The Direct FAX function and Control Panel function are to send data from a user client to the destination via public telephone line. The data is first sent to MFD as a print job and then to the destination without being printed out.

The TOE provides the following security features:

Hard Disk Data Overwrite

To completely delete the used document data in the internal HDD, the data is overwritten with new data after any function of copy, print, scan, etc. is completed.

Hard Disk Data Encryption

The document data and the security audit log data are encrypted before being stored into the internal HDD when operating any function of copy, print, scan, etc. or configuring various security function settings.

User Authentication

Access to the TOE functions is restricted to the authorized user and this function identifies and authenticates users. A user needs to enter his/her ID and password from the print driver, Network Scan Utility, or CWIS of the general user client, or MFD control panel.

· System Administrator's Security Management

This function allows only the system administrator identified and authorized from the control panel or system administrator client to refer to and change the TOE security function settings.

Customer Engineer Operation Restriction

A system administrator can inhibit CE from referring to / changing the TOE security function settings.

Security Audit Log

The important events of TOE such as device failure, configuration change, and user operation are traced and recorded based on when and who operated what function.

Internal Network Data Protection

This function protects the communication data on the internal network such as document data, security audit log data, and TOE setting data. (The following general encryption communication- protocols are supported: SSL/TLS, IPSec, and SNMP v3)

FAX Flow Security

This function prevents unauthorized access to the TOE or the internal network via FAX board from public telephone line.

1.3.2. Environment Assumptions

This TOE is assumed to be used as an IT product at general office and to be linked to public telephone line, user clients, and the internal network protected from threats on the external network by firewall etc.

Figure 1 shows the intended environment for TOE operation.

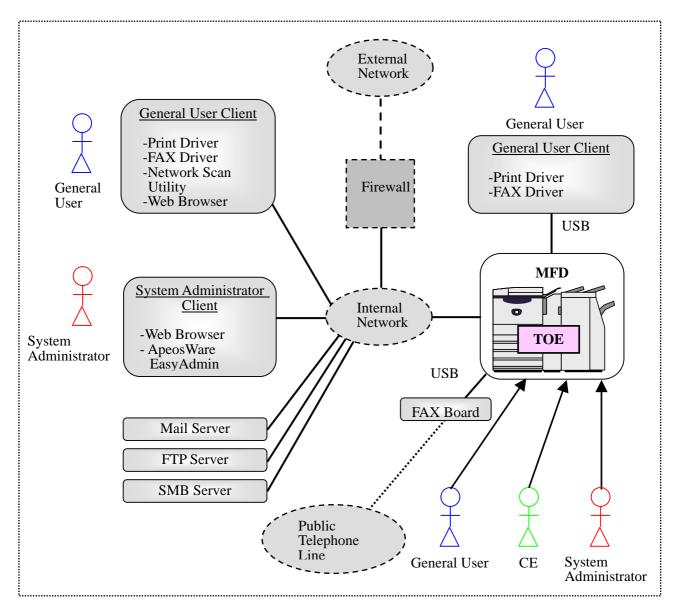


Figure 1: Intended Operational Environment

1.3.3. Required Non-TOE Hardware and Software

In the operational environment shown in Figure 1, the TOE (controller software) and the following non-TOE hardware/software exist.

(1) MFD:

The MFD is a user interface to provide MFD functions and the hardware for scan/print/copy functions. It includes the control panel, ADF, IIT, IOT, controller board, and FAX board (option).

(2) General user client:

The hardware is a general-purpose PC. When a client is linked to the MFD via the internal network and the print driver, Network Scan Utility, and FAX driver are installed to the client, the general user can request the MFD to print, FAX, and retrieve the document data. The user can also request the MFD to retrieve the scanned document data via Web browser. Additionally, the user can change the settings which he/she registered to the MFD: Mailbox name, password, access control, and automatic deletion of document. When the client is linked to the MFD directly via USB and print/FAX driver is installed to the client, the user can request the MFD to print/FAX the document data.

(3) System administrator client:

The hardware is a general-purpose PC. A system administrator can refer to and change TOE setting data via Web browser or ApeosWare EasyAdmin.

(4) FTP server:

The hardware/OS is a general-purpose PC or server. The MFD sends document data to FTP server via FTP.

(5) SMB server:

The hardware/OS is a general-purpose PC or server. The MFD sends document data to SMB server via SMB.

(6) FAX board:

The FAX board is connected to external public telephone line and supports G3 protocols. The FAX board is connected to the MFD via USB interface to enable FAX communication.

The OS's of general user client (2) and system administrator client (3) are assumed to be Windows 2000, Windows XP, and Windows Vista.

1.4. TOE Description

This section describes user assumptions and logical/physical scope of this TOE.

1.4.1. User Assumptions

Table 2 specifies the roles of TOE users assumed in this ST.

Table 2: User Role Assumptions

User	Role Description	
Administrator of the	An administrator or responsible official of the organization which	
organization	owns and uses TOE.	
General user	A user of TOE functions such as copy, print and FAX.	
System administrator (Key operator + System Administrator Privilege [SA])	A user who is authorized to manage the device using the system administrator mode. A system administrator can refer to and rewrite the TOE setting for device operation and that for security functions via TOE control panel, ApeosWare EasyAdmin, and Web browser.	
Customer engineer (CE)	A user who can configure the TOE operational settings using the interface for CE.	

1.4.2. Logical Scope and Boundary

The logical scope of this TOE consists of each function of the programs recorded on the controller ROM.

Figure 2 shows the logical architecture of the MFD.

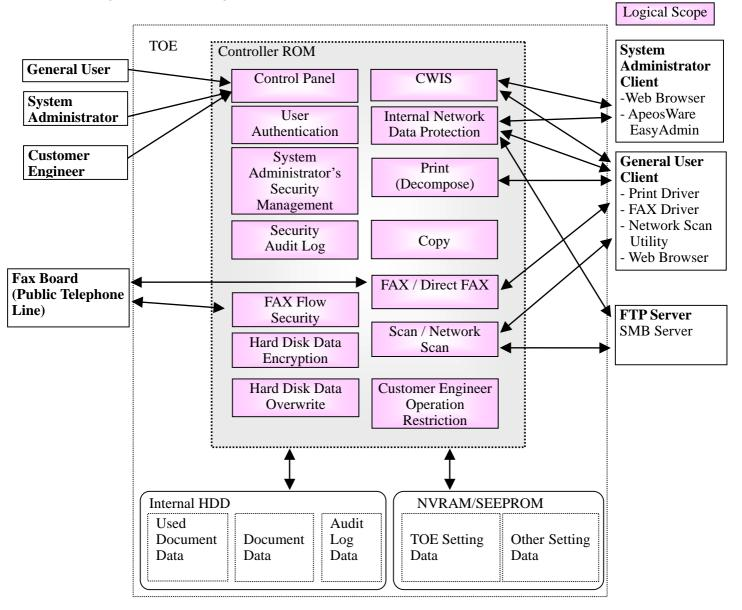


Figure 2: MFD Units and TOE Logical Scope

1.4.2.1. Basic Functions

The TOE provides the functions of control panel, copy, print, scan, network scan, FAX, Direct FAX, and CWIS to general user.

Table 3: TOE Basic Functions

Function	Description	
Control Panel	Control panel function is a user interface function for general user, CE, and	
Function	system administrator to operate MFD functions.	
Copy Function	Copy function is to read the original data from IIT and print it out from IOT	
	according to the general user's instruction from the control panel	
	When more than one copy is ordered for one original, the data read from IIT	
	is first stored into the MFD internal HDD. Then, the stored data is read out	
	from the HDD as needed so that the required number of copies can be made.	
Print Function	Print function is to print out the data according to the instruction from a	
	general user client. The print data created via print driver is sent to the MFD	
	to be analyzed, decomposed, and printed out from IOT.	
	The print function is of two types: the normal print in which the data is	
	printed out from IOT directly after decomposed and the Store Print in which	
	the bitmap data is temporarily stored in the internal HDD and then printed	
	out from IOT according to the general user's instruction from the control	
	panel.	
Scan Function,	Scan function is to read the original data from IIT and then store it into the	
Network Scan	internal HDD according to the general user's instruction from the control	
Function	panel.	
	A general user can retrieve the stored document data from a general user	
	client via CWIS or Network Scan Utility.	
	Network scan function is to read the original data from IIT and automatically	
	transmit it to a general user client, FTP server, or SMB server according to	
	the information set in the MFD. A general user can request this function from	
	the control panel.	
FAX Function	FAX function is to send and receive FAX data. According to the general	
	user's instruction from the control panel to send a FAX, the original data is	
	read from IIT and sent to the destination via public telephone line. The	
	document data is received from the sender's machine via public telephone	
	line and printed out from the recipient's IOT.	
Direct FAX Function	Direct FAX function is to directly FAX document data to the destination.	
	According to the instruction from a general user client to send a FAX, the	
	print data created via FAX driver is sent to the MFD, analyzed and	
	decomposed. Then, the data is converted to the format for FAX sending and	
	sent to the destination via public telephone line.	
CWIS Function	CWIS is to retrieve, from the internal HDD, the scanned document data and	
	the received FAX data according to the instruction from Web browser of a	
	general user client.	
	CWIS also enables System Administrator's Security Management by which a	
	system administrator can access and rewrite TOE setting data. For this, a	
	system administrator can access and rewrite roll setting data. For tills, a	

system administrator must be authenticated by his/her ID and password
entered from Web browser of a system administrator client.

1.4.2.2. Security Functions

The security functions provided by the TOE are the following.

(1) Hard Disk Data Overwrite

To completely delete the used document data in the internal HDD, the data is overwritten with new data after each job (copy, print, scan, Network Scan, FAX, or Direct FAX) is completed. Without this function, the used document data remains and only its management data is deleted.

(2) Hard Disk Data Encryption

Some data such as the security audit log data and the document data in Mail Box remain in the internal HDD even if the machine is powered off. To solve this problem, the document data and security audit log data are encrypted before being stored into the internal HDD when operating any function of copy, print, scan, network scan, FAX, and Direct FAX, or configuring various security function settings.

(3) User Authentication

Access to the MFD functions is restricted to the authorized user. A general user needs to enter his/her ID and password from MFD control panel, print driver, Network Scan Utility, or CWIS of the user client.

Only the authenticated general user can use the following functions:

a) Functions controlled by the MFD control panel:

Copy, FAX (send), scan, network scan, Mailbox, and print (This print function requires user ID and password preset from print driver. A user must be authenticated from the control panel for print job.)

b) Functions controlled by Network Scan Utility of user client:

Function to retrieve document data from Mailbox

c) Functions controlled by CWIS:

Display of device condition, display of job status and its log, function to retrieve document data from Mailbox, and print function by file designation

Among the above functions which require user authentication, some particularly act as security functions. The following are the security functions which prevent the unauthorized reading of document data in the internal HDD by an attacker who is impersonating a legitimate user:

- The print function (Private Print function) and the Mailbox function, which require user authentication from the control panel,
- The function to retrieve document data from Mailbox which requires user authentication from CWIS or Network Scan Utility (Mailbox function), and the Store Print function by file designation from CWIS (Private Print function).

Figure 3 shows the authentication flow of the above functions.

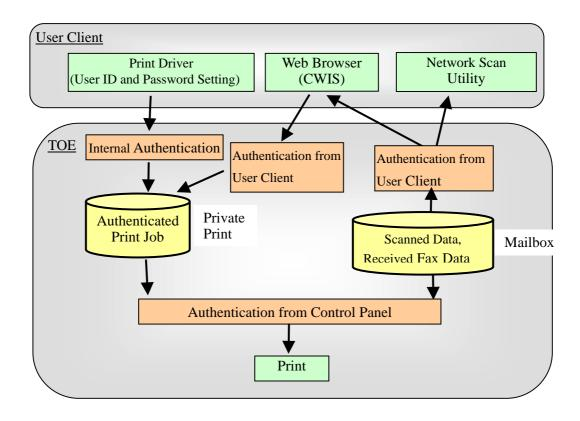


Figure 3: Authentication Flow for Private Print and Mailbox

• Store Print Function (Private Print Function)

To enable this function, the user needs to configure the MFD to "store an authenticated job to Private Print area*" and also needs to preset his/her ID and password from print driver of a user client. When a user sends a print request from print driver, the MFD compares the user ID and password against those preset in the MFD. Only when the user is authenticated, the print data is decomposed into bitmap data. Then, the data is classified according to the user ID and temporarily stored in the corresponding Private Print area within the internal HDD. (*Private Print area means the storage area of data for Private Print.)

The user can also enable this function by entering his/her ID and password from CWIS for authentication and by sending a print request with designating the files within a user client. To refer to the stored print data, a user needs to enter his/her ID and password from the control panel. Then, the data on the waiting list corresponding to the user ID is displayed. The user can request print or deletion of the data on the list

Mailbox Function

The scanned data and received FAX data can be stored into Mailbox from IIT and FAX board which are not shown in Figure 3.

To store the scanned data into Mailbox, a user needs to enter his/her ID and password from the control panel. Then, the document data can be scanned from IIT and stored into the internal HDD according to the user's instruction from the control panel.

To store the received FAX data into Mailbox, user authentication is not required. Among the received FAX data transmitted over public telephone line, the following data are automatically classified and stored into each corresponding Mailbox: the received FAX data whose corresponding Mailbox is specified by the sender, the received FAX data from a particular sender (the data is classified according to the sender's telephone number), and the received FAX data from an unknown sender.

To refer to, retrieve, print, or delete the stored data in the Personal Mailbox corresponding to the each registered user's ID, user authentication is required; the MFD compares the user ID and password preset in the device against those entered by a user from the control panel, CWIS, or Network Scan Utility.

(4) System Administrator's Security Management

To accord a privilege to a specific user, this TOE allows only the authenticated system administrator to access the System Administrator mode which enables him/her to refer to and set the following security functions from the control panel:

- Refer to and set Hard Disk Data Overwrite;
- Refer to and set Hard Disk Data Encryption;
- Set the cryptographic seed key for Hard Disk Data Encryption;
- Refer to and set use the password entered from MFD control panel in user authentication;
- Set the ID and password of key operator (only a key operator is privileged);
- Refer to and set the ID of SA / general user and set the password;
- Refer to and set the set of access denial due to system administrator's authentication failures;
- Refer to and set the limit of user password length (for general user and SA);
- Refer to and set the SSL/TLS communication;
- Refer to and set the IPSec communication;
- Refer to and set the User Authentication;
- Refer to and set the Store Print;
- Refer to and set the date and time;

Additionally, this TOE allows only the system administrator, who is authenticated from the system administrator client via Web browser using CWIS, to refer to and set the following security functions via CWIS:

- Set the ID the password of key operator (only a key operator is privileged);
- Refer to and set the ID of SA / general user and set the password;
- Refer to the setting of access denial due to system administrator's authentication failures;
- Refer to and set the limit of user password length (for general user and SA);
- Refer to and set Audit Log;
- Refer to and set the SSL/TLS communication;
- Refer to and set the IPSec communication;
- Refer to and set the SNMPv3 communication;
- Refer to and set the SNMPv3 authentication password.

- Create/upload/download an X.509 certificate;
- Refer to and set the User Authentication;

Moreover, this TOE allows only the key operator (excluding SA), who is authenticated from the system administrator client via ApeosWare EasyAdmin, to refer to and set the following security functions:

- Set the ID and password of key operator;
- Refer to and set the ID of SA / general user and set the password;
- Refer to and set the setting to use the password entered from MFD control panel in user authentication;
- Refer to and set User Authentication;
- Refer to and set date and time;
- (5) Customer Engineer Operation Restriction

This TOE allows only the authenticated system administrator to refer to or enable/disable the Customer Engineer Operation Restriction setting from the control panel and CWIS. For this, CE cannot refer to or change the setting of each function described in (4) System Administrator's Security Management.

(6) Security Audit Log

The important events of TOE such as device failure, configuration change, and user operation are traced and recorded based on when and who operated what function. Only a system administrator can supervise or analyze the log data by downloading it in the form of tab-delimited text file via Web browser using CWIS. To download the log data, SSL/TLS communication needs to be enabled.

(7) Internal Network Data Protection

The communication data on the internal network such as document data, security audit log data, and TOE setting data are protected by the following general encryption communication-protocols:

- SSL/TLS
- IPSec
- SNMP v3
- (8) FAX Flow Security

A FAX board is an option and is connected to TOE controller board via USB interface. An attacker cannot access the TOE or the internal network from public telephone line via the FAX board.

1.4.3. Physical Scope and Boundary

The physical scope of this TOE is the controller board. Figure 4 shows configuration of each unit and TOE physical scope.

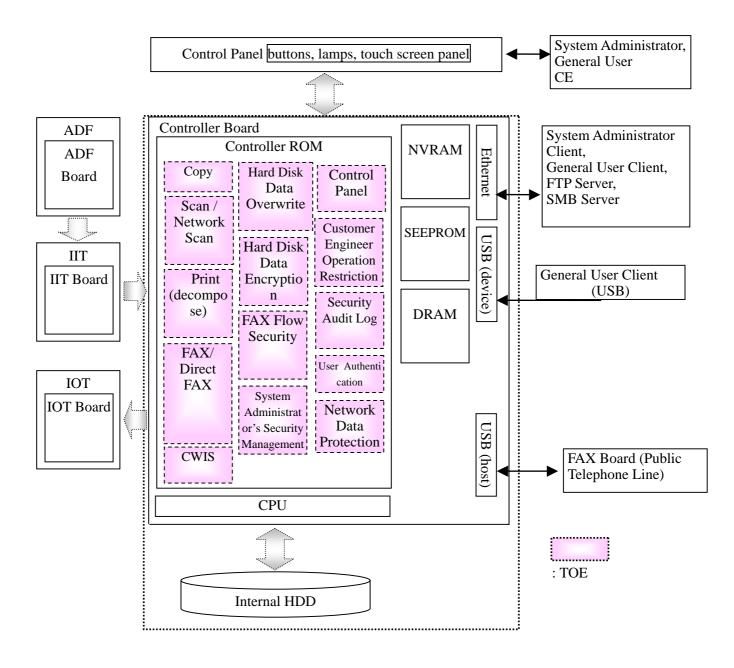


Figure 4: MFD Units and TOE Physical Scope

The MFD consists of the PWB units of controller board and control panel, IIT, and IOT,ADF. The controller board is connected to the control panel via the internal interfaces which transmit control data, to the IIT board and IOT board via the internal interfaces which transmit document data and control data, and to the FAX board via USB interface.

The controller board is a PWB which controls MFD functions of copy, print, scan, and FAX. The board has a network interface (Ethernet) and local interfaces (USB) and is connected to the IIT board

and IOT board.

The control panel is a panel on which buttons, lamps, and a touch screen panel are mounted to enable MFD functions of copy, scan, and FAX.

The IIT (Image Input Terminal) is a device to scan an original and send its data to the controller board for copy, print, scan, and FAX functions.

The IOT (Image Output Terminal) is a device to output image data which was sent from the controller board.

The ADF(Auto Document Feeder) is a device to transfer original documents to IIT.

1.4.4. Guidance

The following are the guidance documents for this TOE.

- DocuCentre-IV C2260 Administrator Guide
- DocuCentre-IV C2260 User Guide
- DocuCentre-IV C2260 Security Function Supplementary Guide

2. CONFORMANCE CLAIMS

2.1. CC Conformance Claims

This ST and TOE conform to the following evaluation standards for information security (CC):

Part 1: Introduction and general model, Version 3.1 Translation revision 1.2, dated March 2007, Part 2: Security functional requirements, Version 3.1 Translation revision 2.0, dated March 2008 Part 3: Security assurance requirements, Version 3.1 Translation revision 2.0, dated March 2008

The security functional requirements of this ST conform to CC Part 2. The security assurance requirements of this ST conform to CC Part 3.

2.2. PP Claims, Package Claims

2.2.1. PP Claims

There is no applicable Protection Profile.

2.2.2. Package Claims

This ST conforms to EAL3.

2.2.3. Conformance Rationale

There is no applicable PP rationale since this ST does not conform to PP.

3. SECURITY PROBLEM DEFINITION

This chapter describes the threats, organizational security policies, and the assumptions for the use of this TOE.

3.1. Threats

3.1.1. Assets Protected by TOE

This TOE protects the following assets (Figure 5):

(1) Right to use MFD functions

The general user's right to use each function of TOE is assumed as an asset to be protected.

(2) Document data stored for job processing

When a general user uses MFD functions of copy, print, FAX, and scan, the document data is temporarily stored in the internal HDD for image processing, transmission, and Store Print. The user can retrieve the stored document data in the MFD from a general user client by CWIS function and Network Scan Utility. The stored data includes general user's confidential information and is assumed as an asset to be protected.

(3) Used document data

When a general user uses MFD functions of copy, print, FAX, and scan, the document data is temporarily stored in the internal HDD for image processing, transmission, and Store Print. When the jobs are completed or canceled, only the management information is deleted but the data itself remains. The residual data includes general user's confidential information and is assumed as an asset to be protected.

(4) Security audit log data

In the function of Security Audit Log, the important events such as device failure, configuration change and user operation are recorded based on when and who operated what function. For preventive maintenance and response to the events and detection of unauthorized access, only a system administrator can retrieve the log data stored in MFD by CWIS function. The log data is assumed as an asset to be protected.

(5) TOE setting data

A system administrator can set TOE security functions from the MFD control panel or system administrator client by the function of System Administrator's Security Management. The setting data stored in the TOE (see Table 4) can be a threat to other assets if used without authorization and is assumed as an asset to be protected.

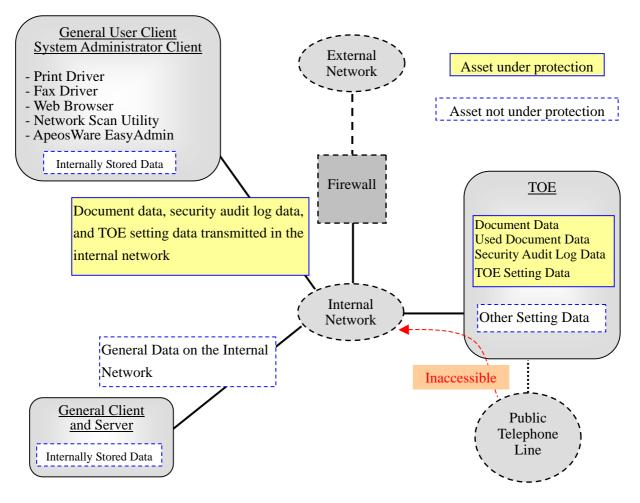


Figure 5: Assets under and not under Protection

Note) The data stored in a general client and server within the internal network and the general data on the internal network are not assumed as assets to be protected. This is because TOE functions prevent the access to the internal network from public telephone line and it cannot be a threat.

Table 4 categorizes the TOE setting data recorded on NVRAM and SEEPROM of the controller board.

Categories of TOE Setting Data (Note)
Data on Hard Disk Data Overwrite
Data on Hard Disk Data Encryption
Data on use of password entered from MFD control panel in user authentication
Data on minimum password length of user password
Data on ID and password of system administrator
Data on access denial due to authentication failures of system administrator
Data on Customer Engineer Operation Restriction

Table 4:	Categories	of TOE	Setting	Data

Categories of TOE Setting Data (Note)	
Data on Internal Network Data Protection	
Data on Security Audit Log	
Data on Mailbox	
Data on User Authentication	
Data on Store print	
Data on date and time	

Note: The setting data other than TOE setting data are also stored on NVRAM and SEEPROM. Those setting data, however, are not assumed as assets to be protected because they do not engage in TOE security functions.

3.1.2. Threats

Table 5 identifies the threats addressed by the TOE. An attacker is considered to have public knowledge of how the TOE operates and low-level attack capability.

Threat (Identifier)	Description	
TRECOVER	An attacker may remove the internal HDD and connect it to commercial	
	tools so that he/she can read out and leak the document data, used	
T.RECOVER	document data, security audit log data from the HDD without	
	authorization.	
	An attacker may access, read, or alter, from control panel or system	
T.CONFDATA	administrator client, the TOE setting data which only a system	
	administrator is allowed to access.	
T.DATA_SEC	An attacker may read document data and security audit log data from	
	control panel or Web browser without authorization.	
T.COMM_TAP	An attacker may intercept or alter document data, security audit log	
	data, and TOE setting data on the internal network.	
T.CONSUME	An attacker may access TOE and use TOE functions without	
	authorization.	

Table 5: Threats Addressed by the TOE

3.2. Organizational Security Policies

Table 6 below describes the organizational security policy the TOE must comply with.

Organizational Policy (Identifier)	Description	
P.FAX_OPT At the behest of the U.S. Department of Defense, it must be ensu that the internal network cannot be accessed via public telephone		

Table 6: Organizational Security Policy

3.3. Assumptions

Table 7 shows the assumptions for the operation and use of this TOE.

Assumption (Identifier)	Description	
Personnel Confidence		
A.ADMIN	A system administrator shall have the necessary knowledge of TOE security functions to perform the given role of managing the TOE and shall not operate the TOE with malicious intent.	
Protection Mode		
A.SECMODE	 A system administrator shall configure the TOE as follows. Use of password entered from MFD control panel in user authentication: enabled. Length of system administrator password: 9 characters or more Access denial due to authentication failure of system administrator: enabled Allowable number of system administrator's authentication failures before access denial: 5 Customer Engineer Operation Restriction: enabled User authentication setting: enabled (select Local Authentication) Length of user password (for general user and SA): 9 characters or more Private Print setting: store authenticated jobs to Private Print area Audit Log setting: enabled SNMP v3 communication: enabled Length of authentication gassword for SNMP v3 communication: 8 characters or more 	
	SSL/TLS communication: enabledIPSec communication: enabled	

Table 7: Assumptions

Assumption (Identifier)	Description			
	SMB communication: NetBEUI disabled			
	 Hard Disk Data Overwrite: enabled 			
	Hard Disk Data Encryption: enabled			
	• Size of cryptographic seed key for Hard Disk Data Encryption: 12			
	characters			

4. SECURITY OBJECTIVES

This chapter describes the security objectives for the TOE and for the environment and the rationale.

4.1. Security Objectives for the TOE

Table 8 defines the security objectives to be accomplished by the TOE.

Security Objectives (Identifier)	Description	
O.AUDITS	The TOE must provide Security Audit Log and its log data which are	
0.AUDITS	necessary to monitor unauthorized access.	
	The TOE must encrypt the document data, used document data, and	
O.CIPHER	security audit log data to be stored into the HDD so that they cannot be	
	analyzed even if retrieved.	
	The TOE must provide encryption communication function to protect the	
O COMM SEC	document data, security audit log data, and TOE setting data on the	
O.COMM_SEC	internal network between TOE and the remote from interception and	
	alteration.	
O EAN SEC	The TOE must prevent the unauthorized access to the internal network via	
O.FAX_SEC	FAX modem from public telephone line.	
	The TOE must inhibit a general user from accessing TOE setting data. The	
O.MANAGE	TOE allows only the authenticated system administrator to access the	
U.MANAGE	system administrator mode which enables him/her to configure the	
	security functions.	
O.RESIDUAL	The TOE must provide overwrite function to prevent the used document	
U.KESIDUAL	data in the internal HDD from being reproduced or recovered.	
	The TOE must provide the function to identify TOE user and allow only	
O.USER	the legitimate user to store, retrieve, and delete the document data and to	
	change the password.	
O.RESTRICT	The TOE must inhibit an unauthorized user from using the TOE.	

Table 8: Security Objectives for the TOE

4.2. Security Objectives for the Environment

Table 9 defines the security objectives for the TOE environment.

Security Objectives (Identifier)	Description	
OE.ADMIN	A system administrator who is assigned by an organization administrator as an appropriate and reliable person for this TOE management, and who receives necessary training to manage the TOE and performs the TOE management according to the guidance.	
OE.AUTH	 A system administrator shall configure the TOE security functions as follows. Use of password entered from MFD control panel in user authentication: enabled Length of system administrator password: 9 characters or more Access denial due to authentication failure of system administrator: enabled Allowable number of system administrator's authentication failures before access denial: 5 Customer Engineer Operation Restriction: enabled User authentication setting: enabled (select Local Authentication) Length of user password (for general user and SA): 9 characters or more Private Print setting: store authenticated jobs to Private Print area 	
OE.COMMS_SEC	 A system administrator needs to configure the TOE as follows so that the document data, security audit log data, and TOE setting data are protected from interception. SNMP v3 communication: enabled SNMP v1/v2c communication: disabled Length of authentication password for SNMP v3 communication: 8 characters or more SSL/TLS communication: enabled IPSec communication: enabled SMB communication: NetBEUI disabled 	
OE.FUNCTION	 A system administrator shall configure the TOE security functions as follows. Hard Disk Data Overwrite: enabled Hard Disk Data Encryption: enabled Size of cryptographic seed key for Hard Disk Data Encryption: 12 characters Audit Log: enabled 	

Table 9: Security Objectives for the Environment

4.3. Security Objectives Rationale

The security objectives are established to correspond to the assumptions specified in Security Problem Definition, to counter the threats, or to realize the organizational security policies. Table 10 shows the correspondences between the security objectives and the assumptions / threats / organizational security policies. Moreover, Table 11 shows that each defined security problem is covered by the security objectives.

Security Problems								
Security Objectives	A.ADMIN	A.SECMODE	T.RECOVER	T.CONFDATA	T.COMM_TAP	T.DATA_SEC	T.CONSUME	P.FAX_OPT
O.AUDITS				✓		✓		
O.CIPHER			✓					
O.COMM_SEC					~			
O.FAX_SEC								✓
O.MANAGE				✓		✓		
O.RESIDUAL			~					
O.USER				\checkmark		\checkmark		
O.RESTRICT							✓	
OE.ADMIN	~							
OE.AUTH		✓		✓		✓		
OE.COMM_SEC		~			\checkmark			
OE.FUNCTION		\checkmark	~	\checkmark		~		

Table 10: Correspondences between Security Objectives and Assumptions / Threats / Organizational Security Policies

Table 11: Security Objectives Rationale for Security Problem

Security Problem	Security Objectives Rationale		
	By satisfying the following objective, A.ADMIN can be realized:		
	By OE.ADMIN, a system administrator is assigned by an organization		
A.ADMIN	administrator as an appropriate and reliable person for this TOE		
	management, and receives necessary training to manage the TOE to		
	perform the TOE management according to the guidance.		
	By satisfying the following objectives, A.SECMODE can be realized:		
A.SECMODE	By OE.AUTH, a system administrator sets an appropriate ID and		
	password and enables user authentication and Customer Engineer		
	Operation Restriction.		

Security Problem	Security Objectives Rationale		
	By OE.COMMS_SEC, the internal network data (incl. document data,		
	security audit log data, and TOE setting data) are protected from		
	interception.		
	By OE.FUNCTION, Hard Disk Data Overwrite, Hard Disk Data		
	Encryption, and Security Audit Log are enabled, which disables the		
	recovery of the used document data in the internal HDD.		
	By satisfying the following objective, T.RECOVER can be countered:		
	By OE.FUNCTION, it is necessary to enable the TOE security		
	functions (i.e. Hard Disk Data Overwrite and Hard Disk Data		
	Encryption) and disable the reading-out of the document data and		
	security audit log data in the internal HDD as well as the recovery of		
	the used document data. To be specific, this threat can be countered by		
T.RECOVER	the following security objectives: O.CIPHER and O.RESIDUAL.		
	By O.CIPHER, the document data and security audit log data in the		
	internal HDD are encrypted to disable the reference and reading-out of		
	the document data, used document data, and security audit log data.		
	By O.RESIDUAL, the used document data is overwritten and deleted		
	to disable the recovery and reproduction of the used document data		
	stored in the internal HDD.		
	By satisfying the following objective, T.CONFDATA can be		
	countered:		
	By OE.AUTH and OE.FUNCTION, it is necessary to enable the		
	security functions (i.e. User Authentication with Password, System		
	Administrator Password, Access Denial due to System Administrator's		
	Authentication Failures, Customer Engineer Operation Restriction, and		
	Audit Log) and permits only the authenticated system administrator to		
	change the TOE setting data. To be specific, this threat can be		
T.CONFDATA	countered by the following security objectives, O.MANAGE, O.USER,		
	and O.AUDITS:		
	By O.MANAGE, only the authenticated system administrator is		
	allowed to enable/disable the TOE security functions and to refer to /		
	update the TOE setting data.		
	By O.USER, only the legitimate user is allowed to change the		
	password.		
	By O.AUDITS, the audit log function necessary to monitor		
	unauthorized access and the security audit log data are provided.		
T.CONSUME	By satisfying the following objective, T.CONSUME can be countered.		
	By O.RESTRICT, the access to the TOE can be controlled.		
TCOMM TAD	By satisfying the following objectives, T.COMM_TAP can be		
T.COMM_TAP	countered.		

Security Problem	Security Objectives Rationale		
	By O.COMM_SEC, the client/server authentication function of		
	encryption communication protocol allows only the legitimate user to		
	send/receive the communication data. Encrypting communication data		
	with encryption function also disables the interception and alteration of		
	the internal network data (incl. document data, security audit log data,		
	and TOE setting data).		
	By OE.COMMS_SEC, the document data, security audit log data, and		
	TOE setting data on the internal network can be protected from		
	interception.		
	By satisfying the following objectives, T.DATA_SEC can be countered.		
	By OE.AUTH and OE.FUNCTION, it is necessary to enable the		
	following passwords, user authentication function, and security audit		
	log function: User Password, System Administrator Password, Local		
	Authentication, Security Audit Log. Then, only the authenticated user		
T.DATA_SEC	is allowed to access the security audit log data and document data.		
I.DAIA_SEC	By O.USER, only the authenticated user is allowed to read out the		
	document data and security audit log data stored in the internal HDD.		
	By O.MANAGE, only the authenticated system administrator is		
	allowed to configure the TOE security functions.		
	By O.AUDITS, the audit log function necessary to monitor		
	unauthorized access and the security audit log data are provided.		
	By satisfying the following objectives, P.FAX_OPT can be observed.		
	By O.FAX_SEC, the access to the internal network via public		
P.FAX_OPT	telephone line is disabled. This realizes P.FAX_OPT.		
	Since the data received from public telephone line is not sent to the		
	internal network, the internal network cannot be accessed.		

5. EXTENDED COMPONENTS DEFINITION

5.1. Extended Components

This ST conforms to CC Part 2 and CC Part 3, and there are no extended components which shall be defined.

6. SECURITY REQUIREMENTS

This chapter describes the security functional requirements, security assurance requirements, and security requirement rational.

The terms and phrases used in this chapter are defined below.

- Subject	
-----------	--

Term/phrase	Definition		
Key Operator Process	Operation at using Mailbox and Store Print with the		
	user authentication of key operator succeeded.		
SA Process	Operation at using Mailbox and Store Print with the		
	user authentication of SA succeeded.		
General User Process	Operation at using Mailbox and Store Print with the		
	user authentication of general user succeeded.		
Receiving information from	To receive the document data from the sender's		
public telephone line	machine via public telephone line, as receiving FAX		
	data		
Sending information to public	To send the document data to the destination via public		
telephone line	telephone line according to the general user's		
	instruction from the control panel or client PC, as		
	sending FAX data.		
Sending information to the	To send the Network Scan data to the destination, a		
internal network.	client PC, within the internal network.		
Receiving information from the	To receive the print data or the Direct FAX data from		
internal network.	the sender, a client PC, within the internal network.		

- Object

Term/phrase	Definition	
Mailbox	A logical box created in the MFD internal HDD.	
	Mailbox can store the scanned document data or the	
	document data received via Fax, categorizing by users	
	and senders. Mailbox is categorized into Personal	
	Mailbox and Shared Mailbox.	
Personal Mailbox	The Mailbox privately used by a general user. Each	
	user can create his/her own Personal Mailbox.	
Shared Mailbox	The Mailbox shared by any general user. Key operator	
	can create the Shared Mailbox.	
Store Print	A print function in which bitmap data (decomposed	
	print data) is temporarily stored in the MFD internal	
	HDD and then printed out according to the	
	authenticated general user's instruction from the	

	control panel.	
Used document data stored in the	The remaining data in the MFD internal HDD even	
internal HDD	after deletion. The document data is first stored into the	
	internal HDD, used, and then only its file is deleted.	
Document data	Document data means all the image data transmitted	
	across the MFD when any of copy, print, scan or FAX	
	functions is operated by a general user.	
Security Audit Log	The chronologically recorded data of important events	
	of TOE. The events such as device failure,	
	configuration change, and user operation are recorded	
	based on when and who caused what event and its	
	result.	

- Operation

peration	1	
Term/phrase	Definition	
Delivery	MFD receives the data from public telephone line for	
	FAX function.	
Modify of behavior	To change the settings of the following information:	
	• User Authentication(Local, Remote)	
	• Store Print(Save or Deletion of login failure job))	
	 Internal Network Data Protection(Certificate and 	
	encryption type)	
	• Hard Disk Data Overwrite(number of overwrite,	
	data of overwrite)	
Modify	Changes of TSF data and security attributes.	

- Data

Term/phrase	Definition	
Data on public telephone line	The data which flows on public telephone line for FAX	
	communication.	

- Security attributes

Term/phrase	Definition	
General User Role	Indicates the authority required for general user to use	
	TOE.	
SARole	Indicates the authority required for SA to use TOE.	
Key Operator Role	Indicates the authority required for key operator to use	
	TOE.	
General User identity	User ID and password used to authenticate and identify	
	general user.	
SA identity	User ID and password used to authenticate and identify	

	SA.	
Key Operator identity	User ID and password used to authenticate and identify	
	key operator.	
Owner identity of Personal	Data on each Mailbox, incl. permitted user, box name,	
Mailbox (Personal, Shared)	password, conditions for deleting documents, etc.	
Owner identity of Store Print area	Data on Private Print, incl. user ID, password,	
	measures to be taken at authentication failure, etc.	

- Entity outside TOE

Term/phrase	Definition	
System Administrator	This term covers both key operator and SA.	
Key Operator	An authorized user who manages MFD maintenance	
	and makes TOE security function settings.	
System Administrator Privilege	The user(s) who manage MFD maintenance and	
(SA)	configure TOE security functions. SA can be	
	created/registered by key operator or the other SA who	
	is already registered.	
General User	Any person who uses copy, scan, FAX, and print	
	functions of MFD.	

- Other terminology

Term/phrase	Definition	
The Fuji Xerox's standard	The Fuji Xerox's standard algorithm to generate a	
method, FXOSENC	cryptographic key. This is used when MFD is booted.	
AES	The FIPS-standard encryption algorithm used for	
	encryption/decryption of Hard Disk data.	
Access denial due to	When the defined number of unsuccessful	
authentication failure of system	authentication attempts with system administrator ID	
administrator ID	has been met, the control panel does not accept any	
	operation except power cycle, and the web browser	
	does not accept authentication operation until the MFD	
	main unit is powered off/on.	
Data on use of password entered	The data on whether to enable/disable the use of	
from MFD control panel in user	password to be entered from MFD control panel in user	
authentication	authentication. Included in the TOE setting data.	
Data on ID of key operator	ID data for key operator authentication. Included in the	
	TOE setting data.	
Data on password of key operator	Password data for key operator authentication.	
	Included in the TOE setting data.	
Data on ID of SA	ID data for SA authentication. Included in the TOE	
	setting data.	

Data on password of SA	Password data for SA authentication. Included in the	
Data on password of SA	TOE setting data.	
Data on ID of General User		
Data on ID of General User	ID data for general user authentication. Included in the	
	TOE setting data.	
Data on password of General User	Password data for general user authentication. Included	
	in the TOE setting data.	
Data on access denial due to	The data on whether to enable/disable access denial	
authentication failures of system	due to authentication failure of system administrator	
administrator	ID. It also incorporates the data on the allowable	
	number of the failures before access denial. Included in	
	the TOE setting data.	
Data on Security Audit Log	The data on whether to enable/disable the function to	
	trace/ record the important events of TOE such as	
	device failure, configuration change, and user	
	operation, based on when and who operated what	
	function.	
Data on User Authentication	The data on whether to enable/disable the	
	authentication function using the data on user	
	authentication for using copy, scan, FAX, and print	
	functions of MFD. It also incorporates the data on the	
	authentication method.	
Data on Internal Network Data	The data on whether to enable/disable the general	
Protection	encryption communication protocols to protect the	
	communication data on the internal network such as	
	document data, security audit log data, and TOE setting	
	data. It also incorporates the data on the setting.	
Data on Customer Engineer	The data on whether to enable/disable Customer	
Operation Restriction-	Engineer Operation Restriction. Included in the TOE	
	setting data.	
Data on Hard Disk Data	The data on whether to enable/disable the functions	
Encryption	related to Hard Disk Data Encryption. It also	
, r	incorporates the data on the encryption seed key.	
	Included in the TOE setting data.	
Data on Hard Disk Data	The data on whether to enable/disable the functions	
Overwrite	related to Hard Disk Data Overwrite. It also	
	incorporates the data on the number of pass (overwrite procedure). Included in the TOE setting data.	
Data on date and time		
	The horologe information to manage log. Included in	
Dublic tolonkana lina	the TOE setting data.	
Public telephone line	The line/network on which the data flows for FAX	
	communication.	

System Administrator mode	An operation mode that enables a system administrator	
	to refer to and rewrite TOE setting for device operation	
	and that for security functions according to the	
	operational environment. This mode is distinguished	
	from the operation mode that enables a general user to	
	use the MFD functions.	
Certificate	Defined in the X.509 which is recommended by ITU-T.	
	The data for user authentication (name, identification	
	name, organization where he/she belongs to, etc.),	
	public key, expiry date, serial number, signature, etc.	
Print Driver	Software to convert the data on a general user client	
	into print data written in page description language	
	(PDL), a readable format for MFD. Used on the user	
	client.	
FAX Driver	Software for Direct FAX function, which enables a	
	general user to fax data to the destination directly from	
	a general user client through MFD. The user can send	
	the FAX data just as printing.	
Network Scan Utility	Software for a general user client to retrieve the	
	document data stored in Mailbox of MFD.	

6.1. Security Functional Requirements

Security functional requirements which the TOE offers are described below. The security functional requirements are based on the class and component which are specified by the [CC part 2].

6.1.1.	Class FAU:	Security audit
(1) FAU_GEN.1	Audit data generation
	Hierarchical to:	No other components.
	Dependencies:	FPT_STM.1 Reliable time stamps
	FAU_GEN.1.1	The TSF shall be able to generate an audit record of the following auditable events:
		a) Start-up and shutdown of the audit functions;
		b) All auditable events for the [selection, choose one of: minimum,
		basic, detailed, not specified] level of audit; and
		c) [assignment: other specifically defined auditable events].
		[selection, choose one of: minimum, basic, detailed, not specified] - not specified
		[assignment: other specifically defined auditable events]
		- the actions to be audited (defined by CC) and the corresponding
		auditable events (events to be recorded as execution log) of TOE.
		Showing Table 12

Functional	Actions to be audited (defined by CC)	Auditable events of
Requirements		TOE
FAU_GEN.1	None	-
FAU_SAR.1	a) Basic: Reading of information from the audit	Basic: Successful
	records.	download of audit log
		data.
FAU_SAR.2	a) Basic: Unsuccessful attempts to read information	Basic: Unsuccessful
	from the audit records.	download of audit log
		data.
FAU_STG.1	None	-
FAU_STG.4	a) Basic: Actions taken due to the audit storage	None
	failure.	
FCS_CKM.1	a) Minimal: Success and failure of the activity.	None
	b) Basic: The object attribute(s), and object value(s)	
	excluding any sensitive information (e.g. secret or	
	private keys).	

Table 12: Auditable Events of TOE and Individually Defined Auditable Events

FCS_COP.1	a) Minimal: Success and failure, and the type of	None
	cryptographic operation.	
	b) Basic: Any applicable cryptographic mode(s) of	
	operation, subject attributes and object attributes.	
FDP_ACC.1	None	-
FDP_ACF.1	a) Minimal: Successful requests to perform an	Basic: Creation/deletion
	operation on an object covered by the SFP.	of Mailbox.
	b) Basic: All requests to perform an operation on an	User name, job
	object covered by the SFP.	information, and
	c) Detailed: The specific security attributes used in	success/failure
	making an access check.	regarding access to
		Mailbox and execution
		of Store Print.
FDP_IFC.1	None	-
FDP_IFF.1	a) Minimal: Decisions to permit requested	None
	information flows.	
	b) Basic: All decisions on requests for information	
	flow.	
	c) Detailed: The specific security attributes used in	
	making an information flow enforcement decision.	
	d) Detailed: Some specific subsets of the	
	information that has flowed based upon policy	
	goals (e.g. auditing of downgraded material).	
FDP_RIP.1	None	-
FIA_AFL.1	a) Minimal: the reaching of the threshold for the	<minimal></minimal>
	unsuccessful authentication attempts and the actions	Continuous
	(e.g. disabling of a terminal) taken and the	authentication failures.
	subsequent, if appropriate, restoration to the normal	
	state (e.g. re-enabling of a terminal).	
FIA_ATD.1	None	-
FIA_UAU.2	a) Minimal: Unsuccessful use of the authentication	<minimal></minimal>
	mechanism;	Continuous
	b) Basic: All use of the authentication mechanism.	authentication failures.
FIA_UAU.7	None	-
FIA_UID.2	a) Minimal: Unsuccessful use of the user	<minimal></minimal>
·	identification mechanism, including the user	Continuous
	identity provided;	authentication failures.
	b) Basic: All use of the user identification	
	mechanism, including the user identity provided.	
FIA_USB.1		<minimal></minimal>
—	attributes to a subject (e.g. creation of a subject).	Continuous
FIA_USB.1	a) Minimal: Unsuccessful binding of user security attributes to a subject (e.g. creation of a subject).	

	b) Pasia: Success and failure of hinding of user	authentication failures
	b) Basic: Success and failure of binding of user	authentication failures.
	security attributes to a subject (e.g. success or	
	failure to create a subject).	
FMT_MOF.1	a) Basic: All modifications in the behavior of the	<basic></basic>
	functions in the TSF.	Changes in security
		function configuration.
FMT_MSA.1	a) Basic: All modifications of the values of security	<basic></basic>
	attributes.	Creation/deletion of
		Mailbox.
		User name, job
		information, and
		success/failure
		regarding access to
		Mailbox and execution
		of Store Print.
FMT_MSA.3	a) Basic: Modifications of the default setting of	<individually defined<="" td=""></individually>
	permissive or restrictive rules.	auditable events>
	b) Basic: All modifications of the initial values of	Successful/unsuccessful
	security attributes.	authentication of system
		administrator.
FMT_MTD.1.	a) Basic: All modifications to the values of TSF	<individually defined<="" td=""></individually>
	data.	auditable events>
		Changes in security
		function configuration.
FMT_SMF.1	a) Minimal: Use of the management functions.	<individually defined<="" td=""></individually>
		auditable events>
		Successful/unsuccessful
		authentication of system
		administrator.
FMT_SMR.1	a) Minimal: modifications to the group of users that	<individually defined<="" td=""></individually>
	are part of a role;	auditable events>
	b) Detailed: every use of the rights of a role.	Successful/unsuccessful
		authentication of system
		administrator.
FPT_STM.1	a) Minimal: changes to the time;	<minimal></minimal>
	b) Detailed: providing a timestamp.	Changes in time setting.
FTP_TRP.1	a) Minimal: Failures of the trusted path functions.	<individually defined<="" td=""></individually>
	b) Minimal: Identification of the user associated	auditable events>
	with all trusted path failures, if available.	Creation/deletion of
	c) Basic: All attempted uses of the trusted path	certificates.
	functions.	, v

	d) Basic: Identification of the user associated with	
	all trusted path invocations, if available.	
FAU_GEN.1.	FAU_GEN.1.2 The TSF shall record within each audit record at least the following	
	information:	
	a) Date and time of the event, type of event, subject identity (if	
	applicable), and the outcome (success or failure) of the event; and	
	b) For each audit event type, based on the auditable event definitions of	
	the functional components included in the PP/ST, [assignment: other	
	audit relevant information].	
	[assignment: other audit relevant information].	
	- none	
(2) FAU_SAR.1:	Audit review	
Hierarchical t	to: No other components.	
Dependencies	S: FAU_GEN.1 Audit data generation	
FAU_SAR.1.	1 The TSF shall provide [assignment: authorized users] with the capability	
	to read [assignment: list of audit information] from the audit records.	
FAU_SAR.1.	2 The TSF shall provide the audit records in a manner suitable for the user	
	to interpret the information.	
	[assignment: authorized users]	
	- system administrator	
	[assignment: list of audit information]	
	- all log information	
FAU_SAR.1.		
	to interpret the information.	
(3) FAU_SAR.2	Restricted audit review	
Hierarchical t		
Dependencies	1	
Dependencies	5. 1710_0711(.171001(10)10w	
FAU_SAR.2.	1 The TSF shall prohibit all users read access to the audit records, except	
<u>.</u>	those users that have been granted explicit read-access.	
	Lisse asers and have seen granted explicit four decess.	
(4) FAU_STG.1	Protected audit trail storage	
Hierarchical	-	

Dependencies:	FAU_GEN.1 Audit data generation
FAU_STG.1.1	The TSF shall protect the stored audit records in the audit trail from unauthorized deletion.
FAU_STG.1.2	The TSF shall be able to [selection, choose one of: prevent, detect] unauthorized modifications to the stored audit records in the audit trail.
	[selection, choose one of: prevent, detect] - <i>prevent</i>
(5) FAU_STG4	Prevention of audit data loss
Hierarchical to:	FAU_STG.3 Action in case of possible audit data loss
Dependencies:	FAU_STG.1 Protected audit trail storage
FAU_STG.4.1	The TSF shall [selection, choose one of: "ignore audited events", "prevent audited events, except those taken by the authorized user with special rights", "overwrite the oldest stored audit records"] and [assignment: other actions to be taken in case of audit storage failure] if the audit trail is full.
	[selection, choose one of: "ignore audited events", "prevent audited events, except those taken by the authorized user with special rights", "overwrite the oldest stored audit records"]
	- overwrite the oldest stored audit records
	[assignment: other actions to be taken in case of audit storage failure] - no other actions to be taken
6.1.2. Class FCS:	Cryptographic support
(1) FCS_CKM.1	Cryptographic key generation
Hierarchical to:	No other components
Dependencies:	[FCS_CKM.2 Cryptographic key distribution, or
	FCS_COP.1 Cryptographic operation]
	FCS_CKM.4 Cryptographic key destruction
FCS_CKM.1.1	TSF shall generate cryptographic keys in accordance with a specified cryptographic key generation algorithm [assignment: cryptographic key generation algorithm] and specified cryptographic key sizes [assignment: cryptographic key sizes] that meet the following: [assignment: list of standards].

	[assignment: list of standards] - none [assignment: cryptographic key generation algorithm] - the Fuji Xerox's standard method, FXOSENC [assignment: cryptographic key sizes]
	- 128bits
(2) FCS_COP.1 Hierarchical to: Dependencies:	Cryptographic operation No other components [FDP_ITC.1 Import of user data without security attributes, or FDP_ITC.2 Import of user data with security attributes, or FCS_CKM.1 Cryptographic key generation] FCS_CKM.4 Cryptographic key destruction
FCS_COP.1.1	The TSF shall perform [assignment: list of cryptographic operations] in accordance with a specified cryptographic algorithm [assignment: cryptographic algorithm] and cryptographic key sizes [assignment: cryptographic key sizes] that meet the following: [assignment: list of standards].
	[assignment: list of standards] - FIPS PUB 197
	[assignment: cryptographic algorithm] - <i>AES</i>
	[assignment: cryptographic key sizes] - 128bits
	[assignment: list of cryptographic operations]
	- encryption of the document data and security audit log data to be
	stored in the internal HDD and decryption of the document data and security audit log data retrieved from the internal HDD.
6.1.3. Class FDP:	User data protection
(1) FDP_ACC.1	Subset access control
Hierarchical to: Dependencies:	No other components. FDP_ACF.1 Security attribute based access control
Dependencies.	1 D1_1 C1.1 Security attribute based access control
FDP_ACC.1.1	The TSF shall enforce the [assignment: access control SFP] on [assignment: list of subjects, objects, and operations among subjects and objects covered by the SFP]. [assignment: access control SFP] - <i>MFD access control SFP</i>

[assignment: list of subjects, objects, and operations among subjects and objects covered by the SFP].

- subjects, objects, and operations between subjects and objects listed in Table 13

Table 13: Operations between Sub	jects and Objects Covered by	y MFD Access Control SFP

Subject	Object	Operation
Key operator process	Mailbox	Creation of Personal Mailbox
		Deletion of Personal Mailbox
		Creation of Shared Mailbox
		Deletion of Shared Mailbox
		Storage of document data
		Deletion of all document data
		Retrieval of all document data
	Store Print	Storage of document data
		Deletion of all document data
		Retrieval of all document data
SA process	Mailbox	Creation of Personal Mailbox
		Deletion of Personal Mailbox
		Storage of document data
		Deletion of all document data
		Retrieval of all document data
	Store Print	Storage of document data
		Deletion of all document data
		Retrieval of all document data
General user process	Mailbox	Creation of Personal Mailbox
		Deletion of Personal Mailbox
		Storage of document data
		Deletion of all document data
		Retrieval of all document data
	Store Print	Storage of document data
		Deletion of document data
		Retrieval of document data

(2) FDP_ACF.1	Security attribute based access control
Hierarchical to:	No other components.
Dependencies:	FDP_ACC.1 Subset access control
	FMT_MSA.3 Static attribute initialization
FDP_ACF.1.1	The TSF shall enforce the [assignment: access control SFP] to objects
	based on the following: [assignment: list of subjects and objects

controlled under the indicated SFP, and for each, the SFP-relevant security attributes, or named groups of SFP-relevant security attributes].

[assignment: access control SFP] *MFD access control SFP*[assignment: list of subjects and objects controlled under the indicated SFP, and for each, the SFP-relevant security attributes, or named groups of SFP-relevant security attributes]. *general user identity corresponding to the general user process, SA identity corresponding to the SA process, Key operator identity corresponding to the Key operator process, owner identity corresponding to each Mailbox, owner identity corresponding to each Store Print area*

FDP_ACF.1.2The TSF shall enforce the following rules to determine if an operation
among controlled subjects and controlled objects is allowed:
[assignment: rules governing access among controlled subjects and
controlled objects using controlled operations on controlled objects].

[assignment: rules governing access among controlled subjects and controlled objects using controlled operations on controlled objects]. - the rules, shown in Table 14, for controlling the access of the controlled subjects to the controlled objects for the controlled operations

Table 14: Rules for Access Control

Rules for Mailbox Operation in the General User Process and SA Process
- Creation of Personal Mailbox
In the general user process and SA process to create Personal Mailbox, the
Personal Mailbox in which general user identity and SA identity are set as its
owner is created.
- Deletion of Personal Mailbox
When the general user identity and SA identity of the general user process and SA
process match the owner identity of Personal Mailbox, deletion of the
corresponding Personal Mailbox is allowed.
- Storage, retrieval, and deletion of document data in Personal Mailbox
When the general user identity and SA identity of the general user process and SA
process match the owner identity of Mailbox, storage, retrieval, and deletion of the
document data inside are allowed.
- Storage, retrieval, and deletion of document data in Shared Mailbox

Rules for Store Print Operation in the General User Process and SA Process		
- Storage of document data		
In the general user process and SA process to store document data, the Store Print		
area in which general user identity and SA identity is set as its owner is created.		
The document data is then stored inside.		
- Deletion and retrieval of document data		
When the general user identity and SA identity of the general user process and SA		
process match the owner identity of Store Print area, retrieval and deletion of the		
document data inside are allowed. When the document data is deleted, the		
corresponding Store Print area is also deleted.		
Mailbox Operation in the Key Operator Process		
- Creation and Deletion of Shared Mailbox		
In the key operator process, creation and deletion of Shared Mailbox are allowed.		

FDP_ACF.1.3The TSF shall explicitly authorize access of subjects to objects based on
the following additional rules: [assignment: rules, based on security
attributes, that explicitly authorize access of subjects to objects].

[assignment: rules, based on security attributes, that explicitly authorise access of subjects to objects].

- the rules, shown in Table 15 for explicitly authorizing access of the subject to an object based on security attributes.

Table 15: Rules for Explicit Access Authorization

Rule for Mailbox Operation in the Key Operator Process	
- In the key operator process, deletion of Personal and Shared Mailbox, storage,	
deletion, and retrieval of the document data inside are allowed.	
Rule for Store Print Operation in the Key Operator Process and SA Process	
- In the key operator process and SA process, all operations regarding Store Print (i.e.	
storage, deletion, and retrieval of the document data inside) are allowed.	

FDP_ACF.1.4The TSF shall explicitly deny access of subjects to objects based on the
[assignment: rules, based on security attributes, that explicitly deny
access of subjects to objects].

[assignment: rules, based on security attributes, that explicitly deny access of subjects to objects].*no rules to explicitly deny the access*

(3) FDP_IFC.1 Subset information flow control Hierarchical to: No other components

FDP_IFC.1.1 The TSF shall enforce the [assignment: information flow control SFP] on [assignment: list of subjects, information, and operations that cause controlled information to flow to and from controlled subjects covered by the SFP].

> [assignment: list of subjects, information, and operations that cause controlled information to flow to and from controlled subjects covered by the SFP]

- subjects, information, and operations to cause the information flow, listed in Table 16.

Table 16: Subjects, Information, and Operations to cause the information flow

Subject	Information	Operation
Receiving information from	Data on public	Delivery
public telephone line	telephone line	
Sending information to the		
internal network		

[assignment: information flow control SFP] - FAX information flow control SFP

(4) FDP_IFF.1	Simple security attributes
Hierarchical to:	No other components
Dependencies:	FDP_IFC.1 Subset information flow control
	FMT_MSA.3 Static attribute initialization
FDP_IFF.1.1	The TSF shall enforce the [assignment: information flow control SFP]
	based on the following types of subject and information security
	attributes: [assignment: list of subjects and information controlled under
	the indicated SFP, and for each, the security attributes].
	[assignment: information flow control SFP]
	- FAX information flow control SFP
	[assignment: list of subjects and information controlled under the
	indicated SFP, and for each, the security attributes]
	- none. (Sending information to public telephone line, receiving
	information from the internal network, and the corresponding data on
	the public telephone line are not controlled under the FAX information
	flow control SFP).

FDP_IFF.1.2	The TSF shall permit an information flow between a controlled subject and controlled information via a controlled operation if the following rules hold: [assignment: for each operation, the security attribute-based relationship that must hold between subject and information security attributes].
	[assignment: for each operation, the security attribute-based relationship that must hold between subject and information security attributes] - the data received from public telephone line must not be sent to the
	internal network at any case
FDP_IFF.1.3	The TSF shall enforce the [assignment: additional information flow control SFP rules].
	[assignment: additional information flow control SFP rules] - <i>none</i> .
FDP_IFF.1.4	The TSF shall explicitly authorize an information flow based on the following rules: [assignment: rules, based on security attributes, that explicitly authorize information flows].
	[assignment: rules, based on security attributes, that explicitly authorize information flows] <i>- none</i> .
FDP_IFF.1.5	The TSF shall explicitly deny an information flow based on the following rules: [assignment: rules, based on security attributes, that explicitly deny information flows].
	[assignment: rules, based on security attributes, that explicitly deny information flows]. - <i>none</i> .
(5) FDP_RIP.1	Subset residual information protection
Hierarchical to: Dependencies:	No other components No dependencies
FDP_RIP.1.1	The TSF shall ensure that any previous information content of a resource is made unavailable upon the [selection: allocation of the resource to, deallocation of the resource from] the following objects: [assignment: list of objects].

[assignment: list of objects] *used document data stored in the internal HDD*[selection: allocation of the resource to, deallocation of the resource from] *deallocation of the resource from*

6.1.4.	Class FIA:	Identification and authentication
(1) FIA_AFL.1(1)	Authentication failure handling
	Hierarchical to:	No other components
	Dependencies:	FIA_UAU.1 Timing of authentication
	FIA_AFL.1.1	The TSF shall detect when [selection: [assignment: positive integer number], an administrator configurable positive integer within [assignment: range of acceptable values]] unsuccessful authentication attempts occur related to [assignment: list of authentication events].
		[assignment: list of authentication events]
		- system administrator authentication
		[selection: [assignment: positive integer number], an administrator
		configurable positive integer within [assignment: range of acceptable values]
		- [assignment: positive integer number]
		[assignment: positive integer number] - 5
	FIA_AFL.1.2 (1)	When the defined number of unsuccessful authentication attempts has been [selection: met, surpassed], the TSF shall [assignment: list of actions].
		[selection: met, surpassed] - met
		[assignment: list of actions]
		- never allow the control panel to accept any operation except power
		cycle. Web browser and ApeosWare EasyAdmin are also inhibited from
		accepting authentication operation until the main unit is cycled.
(2	2) FIA_AFL.1 (2)	Authentication failure handling
	Hierarchical to:	No other components
	Dependencies:	FIA_UAU.1 Timing of authentication

FIA_AFL.1.1 (2)	The TSF shall detect when [selection: [assignment: positive integer number], an administrator configurable positive integer within [assignment: range of acceptable values]] unsuccessful authentication attempts occur related to [assignment: list of authentication events].
	[assignment: list of authentication events]
	- general user authentication
	[selection: [assignment: positive integer number], an administrator configurable positive integer within [assignment: range of acceptable values]
	- [assignment: positive integer number]
	[assignment: positive integer number]
	- 1
FIA_AFL.1.2 (2)	When the defined number of unsuccessful authentication attempts has been [selection: met, surpassed], the TSF shall [assignment: list of actions].
	[selection: met, surpassed] - met
	[assignment: list of actions]
	- have the control panel to display the message of "authentication was
	failed" and to require reentry of the user information. The TSF shall also
	have Web browser, ApeosWare EasyAdmin and Network Scan Utility to
	reenter the user information
(3) FIA_ATD.1	User attribute definition
Hierarchical to:	No other components.
Dependencies:	No dependencies.
FIA_ATD.1.1	The TSF shall maintain the following list of security attributes belonging
	to individual users: [assignment: list of security attributes].
	[assignment: list of security attributes].
	- Key Operator Role
	- SA Role
	- General User Role
(4) FIA_UAU.2	User authentication before any action
Hierarchical to:	FIA_UAU.1 Timing of authentication
Dependencies:	FIA_UID.1 Timing of identification

FIA_UAU.2.1	The TSF shall require each user to be successfully authenticated before allowing any other TSF-mediated actions on behalf of that user.
(5) FIA_UAU.7 Hierarchical to: Dependencies:	Protected authentication feedback No other components FIA_UAU.1 Timing of authentication
FIA_UAU.7.1	The TSF shall provide only [assignment: list of feedback] to the user while the authentication is in progress.
	[assignment: list of feedback] - display of asterisks ("*") to hide the entered password characters
(6) FIA_UID.2 Hierarchical to: Dependencies:	User identification before any action FIA_UID.1 Timing of identification No dependencies
FIA_UID.2.1	The TSF shall require each user to be successfully identified before allowing any other TSF-mediated actions on behalf of that user.
(7) FIA_USB.1 Dependencies:	User-subject binding Hierarchical to: No other components. FIA_ATD.1 User attribute definition
FIA_USB.1.1	The TSF shall associate the following user security attributes with subjects acting on the behalf of that user: [assignment: list of user security attributes].
	[assignment: list of user security attributes]. - <i>Key Operator Role</i> - <i>SA Role</i> - <i>General User Role</i>
FIA_USB.1.2	The TSF shall enforce the following rules on the initial association of user security attributes with subjects acting on the behalf of users: [assignment: rules for the initial association of attributes].
	[assignment: rules for the initial association of attributes]. - <i>none</i>
FIA_USB.1.3	The TSF shall enforce the following rules governing changes to the user security attributes associated with subjects acting on the behalf of users: [assignment: rules for the changing of attributes].

- 45 - Copyright[©] 2009 by Fuji Xerox Co., Ltd.

[assignment: rules for the changing of attributes]. - *none*

6.1.5. Class FMT:	Security management
(1) FMT_MOF.1	Management of security functions behavior
Hierarchical to:	No other components
Dependencies:	FMT_SMR.1 Security roles
	FMT_SMF.1 Specification of Management Functions
FMT_MOF.1.1	The TSF shall restrict the ability to [selection: determine the behavior of,
	disable, enable, modify the behavior of] the functions [assignment: list of
	functions] to [assignment: the authorized identified roles].
	[selection: determine the behavior of, disable, enable, modify the
	behavior of]
	- enable, disable, or modify the behavior of
	[assignment: list of functions]
	- for security listed in Table 17
	[assignment: the authorized identified roles]
	- the roles listed in Table 17

Table	17:	List	of	Security	Functions

Security Functions	enable, disable,	Role
	or modify the	
	behavior of	
Use of password entered from MFD control	Enable, disable	Key operator, SA
panel in user authentication		
Access denial due to authentication failure	Enable, disable	Key operator, SA
of system administrator ID		
User Authentication	Enable, disable,	Key operator, SA
	modify	
Security Audit Log	Enable, disable	Key operator, SA
Store Print	Enable, disable,	Kon operator SA
	modify	Key operator, SA
Internal Network Data Protection	Enable, disable,	Key operator, SA
	modify	
Customer Engineer Operation Restriction	Enable, disable	Key operator, SA
Hard Disk Data Encryption	Enable, disable	Key operator, SA
Hard Disk Data Overwrite	Enable, disable,	Key operator, SA
	modify	

(2) FMT_MSA.1	Management of security attributes		
Hierarchical to:	No other components.		
Dependencies:	[FDP_ACC.1 Subset access control, or		
	FDP_IFC.1 Subset information flow control]		
	FMT_SMR.1 Security roles		
	FMT_SMF.1 Specification of Management Functions		
FMT_MSA.1.1	The TSF shall enforce the [assignment: access control SFP(s),		
	information flow control SFP(s)] to restrict the ability to [selection:		
	change default, query, modify, delete, [assignment: other operations]] the		
	security attributes [assignment: list of security attributes] to [assignment:		
	the authorized identified roles].		
	[assignment: access control SFP(s), information flow control SFP(s)]		
	- MFD access control SFP to		
	[selection: change default, query, modify, delete, [assignment: other		
	operations]]		
	- query, modify, delete,[assignment: other operations]		
	[assignment: other operations]		
	- create		
	[assignment: list of security attributes]		
	- user identity, Mailbox owner identity, and Store Print owner identity		
	[assignment: the authorized identified roles].		

- the operations and roles listed in Table 18

Table 18: Security Attributes and Authorized Roles

Security Attribute	query, delete, modify,	Role
	create	
Key operator identity	Modify	Key operator
SA identity	<i>Query, modify delete, create</i>	Key operator, SA
General user identity	<i>Query, modify delete, create</i>	Key operator, SA
Mailbox owner identity (Personal Mailbox)	Query, delete, create	General user , SA
All Mailbox owner identity (All of Personal Mailbox)	Query, delete, create	Key operator
Mailbox owner identity (Shared Mailbox)	Query, delete, create	Key operator

,	Store Print owner identity All Store Print owner identity		Query, delete	Key operator, SA , General user
			Query, delete	Key operator, SA
(3) FMT_N	MSA.3 chical to:	Static attribute initial		
	lencies:	No other components FMT_MSA.1 Manag FMT_SMR.1 Securit	gement of security attribu	tes
FMT_MSA.3.1		The TSF shall enforce the [assignment: access control SFP, information flow control SFP] to provide [selection, choose one of: restrictive, permissive, [assignment: other property]] default values for security attributes that are used to enforce the SFP.		
		[assignment: access of - MFD access control	control SFP, information	flow control SFP]
		property]]	e of: restrictive, permissi nissive, [assignment: othe roperty]]	-
FMT_MSA.3.2			itial values to override th	norized identified roles] to ne default values when an
		[assignment: the auth - <i>none</i>	norized identified roles]	
	MTD.1 chical to: dencies:	Management of TSF No other components FMT_SMR.1 Securit FMT_SMF.1 Specifi	S	unctions
FMT_MTD.1.1		modify, delete, clear,	t the ability to [selection: [assignment: other opera assignment: the authorize	ations]] the [assignment:
		[selection: change de other operations]] - <i>query, modify, delet</i> [assignment: other op		ete, clear, [assignment:

- create

[assignment: list of TSF data]

- TSF data listed in Table 19

[assignment: the authorized identified roles].

- the operations and roles listed in Table 19

Table 19: Operation of TSF Data

TSF Data	query, modify, delete,	Role
	create	
Data on key operator ID	modify	Key operator
Data on key operator Password	modify	Key operator
Data on SA ID	Query, modify ,	Key operator, SA
	delete,create	
Data on SA Password	modify	Key operator, SA
Data on General user ID	Query, modify,	Key operator, SA
	delete,create	
Data on General user Password	modify	Key operator,
		SA ,General user
Data on User Authentication	Query, modify	Key operator, SA
Data on use of password entered from	Query, modify	Key operator, SA
MFD control panel in user		
authentication		
Data on minimum password length of	Query, modify	Key operator, SA
user password	Query, moaijy	Key operaior, SA
Data on store print	Query, modify	Key operator, SA
Data on Access denial due to	Query, modify	Key operator, SA
authentication failure of system		
administrator		
Data on Security Audit Log	Query, modify	Key operator, SA
Data on Internal Network Data	Query, modify, delete	Key operator, SA
Protection		
Data on Customer Engineer Operation	Query, modify	Key operator, SA
Restriction		
Data on Hard Disk Data Encryption	Query, modify	Key operator, SA
Data on Hard Disk Data Overwrite	Query, modify	Key operator, SA
Data on date and time	Query, modify	Key operator, SA

(5) FMT_SMF.1

Specification of Management Functions

Hierarchical to: Dependencies:

No other components

es: No dependencies

FMT_SMF.1.1 The TSF shall be capable of performing the following management functions: [assignment: list of management functions to be provided by the TSF].

[assignment: list of management functions to be provided by the TSF] - Security Management Functions listed in Table 20

Functional requirements	Management items defined by CC	Management functions of TOE
FAU_GEN.1	There are no management activities foreseen.	Management of data on Security Audit Log
FAU_SAR.1	a) maintenance (deletion, modification, addition) of the group of users with read access right to the audit records.	Management of data on system administrator (ID and password)
FAU_SAR.2	None	-
FAU_STG.1	None	-
FAU_STG.4	a) maintenance (deletion, modification, addition) of actions to be taken in case of audit storage failure.	None Reason: The control parameter of audit log is fixed and is not managed.
FCS_CKM.1	None	-
FCS_COP.1	None	Management of data on Hard Disk Data Encryption
FDP_ACC.1	None	-
FDP_ACF.1	a) Managing the attributes used to make explicit access or denial based decisions.	None Reason: Access is managed using user authentication information (ID and password).
FDP_IFC.1	None	-
FDP_IFF.1	a) Managing the attributes used to make explicit access based decisions.	None Reason: Access is restricted and does not need to be managed.
FDP_RIP.1	a) The choice of when to perform residual information protection (i.e. upon allocation or deallocation) could be made configurable within the TOE.	Management of data on Hard Disk Data Overwrite
FIA_AFL.1	a) Management of the threshold for unsuccessful authentication attempts;b) Management of actions to be taken in the event of an authentication failure.	Management of allowable number of system administrator's authentication failures Management of Denial of machine operation
FIA_ATD.1	a) if so indicated in the assignment, the authorized administrator might be able to define additional security attributes for	None Reason: there are no additional security attributes and is not managed.

Table 20: Security Management Functions Provided by TSF

	users.	
FIA_UAU.2	a) Management of the authentication data by an administrator;b) Management of the authentication data by the user associated with this data.	Management of Data on use of password entered from MFD control panel in user authentication Management of data on key operator, SA, and general user (ID and password)
FIA_UAU.7	None	-
FIA_UID.2	a) The management of the user identities.	Management of data on key operator, SA, and general user (ID and password)
FIA_USB.1	a) an authorized administrator can definedefault subject security attributes.b) an authorized administrator can changesubject security attributes.	None Reason: action and security attributes is fixed and is not managed.
FMT_MOF.1	a) Managing the group of roles that can interact with the functions in the TSF;	Management of data on Customer Engineer Operation Restriction
FMT_MSA.1	a) managing the group of roles that can interact with the security attributes;b) management of rules by which security attributes inherit specified values.	None Reason: The role group is fixed and is not managed.
FMT_MSA.3	 a) managing the group of roles that can specify initial values; b) managing the permissive or restrictive setting of default values for a given access control SFP; c) management of rules by which security attributes inherit specified values. 	None Reason: The role group is only a system administrator and is not managed.
FMT_MTD.1.	a) Managing the group of roles that can interact with the TSF data.	Management of data on Customer Engineer Operation Restriction
FMT_SMF.1	None	-
FMT_SMR.1	a) Managing the group of users that are part of a role.	None Reason: The role group is fixed and is not managed
FPT_STM.1	a) management of the time.	Management of time and data.
FTP_TRP.1	a) Configuring the actions that require trusted path, if supported.	Management of Internal Network Data Protection.

(6) FMT_SMR.1 Security roles
Hierarchical to: No other components
Dependencies: FIA_UID.1 Timing of identification

FMT_SMR.1.1	The TSF shall maintain the roles [assignment: the authorized identified roles].
	[assignment: the authorized identified roles] - system administrator, SA, normal user
FMT_SMR.1.2	The TSF shall be able to associate users with roles.

6.1.6. Class FPT: Protection of the TSF

(1) FPT_STM.1Reliable time stampsHierarchical to:No other components.Dependencies:No dependencies.

FPT_STM.1.1 The TSF shall be able to provide reliable time stamps.

6.1.7. Class FTP:Trusted path/channels(1) FTP_TRP.1Trusted pathHierarchical to:No other components.Dependencies:No dependencies.

FTP_TRP.1.1The TSF shall provide a communication path between itself and
[selection: remote, local] users that is logically distinct from other
communication paths and provides assured identification of its end
points and protection of the communicated data from [selection:
modification, disclosure, [assignment: other types of integrity or
confidentiality violation]].

[selection: remote, local]- remote[selection: modification, disclosure, [assignment: other types of
integrity or confidentiality violation]].- modification, disclosure, [assignment: other types of integrity or
confidentiality violation].[assignment: other types of integrity or confidentiality violation]- noneFTP_TRP.1.2FTP_TRP.1.2The TSF shall permit [selection: the TSF, local users, remote users] to
initiate communication via the trusted path.

[selection: the TSF, local users, remote users] - *remote users*

FTP_TRP.1.3 The TSF shall require the use of the trusted path for [selection: initial user authentication, [assignment: other services for which trusted path is required]].

[selection: initial user authentication, [assignment: other services for which trusted path is required]].

- TOE communication service via Web, communication service for print driver, communication service for FAX driver, communication service for network utility, communication service for ApeosWare EasyAdmin and other services which require trusted path

6.2. Security Assurance Requirements

The requirements for the TOE security assurance are described in Table 21.

The evaluation assurance level of TOE is EAL3. All the requirement components for assurance have quoted directly the component of EAL3 specified by [the CC part 3].

Assurance	Assurance Component Name	
Requirements		
Class ADV: Develo	pment	
ADV_ARC.1	Security architecture description	
ADV_FSP.3	Functional specification with complete summary	
ADV_TDS.2	Architectural design	
Class AGD:	Guidance documents	
AGD_OPE.1	Operational user guidance	
AGD_PRE.1	Preparative procedures	
Class ALC: Life-cycl	e support	
ALC_CMC.3	Authorization controls	
ALC_CMS.3	Implementation representation CM coverage	
ALC_DEL.1	Delivery procedures	
ALC_DVS.1	Identification of security measures	
ALC_LCD.1	Developer defined life-cycle model	
Class ASE: Security	Target evaluation	
ASE_CCL.1	Conformance claims	
ASE_ECD.1	Extended components definition	
ASE_INT.1	ST introduction	
ASE_OBJ.2	Security objectives	
ASE_REQ.2	Derived security requirements	
ASE_SPD.1	Security problem definition	
ASE_TSS.1	TOE summary specification	
Class ATE: Tests		
ATE_COV.2	Analysis of coverage	
ATE_DPT.1	Testing: basic design	
ATE_FUN.1	Functional testing	
ATE_IND.2	Independent testing - sample	
Class AVA: Vulnerab	ility assessment	
AVA_VAN.2	Vulnerability analysis	

Table 21:	EAL3 Assurance	e Requirements

6.3. Security Requirement Rationale

6.3.1. Security Functional Requirements Rationale

Table 22 lists the correspondences between security functional requirements and security objectives. As shown in this table, each security objective supports at least one TOE security functional requirement. Table 23 shows the rationale demonstrating that each security objective is assured by TOE security functional requirements.

Table 22: Correspondences	between Security	Functional Req	uirements and Security	Objectives
A				

Security Objectives Security Functional Requirements	0.AUDITS	O.CIPHER	O.COMM_SEC	O.FAX_SEC	O.MANAGE	O.RESIDUAL	O.RESTRICT	O.USER
FAU_GEN.1	✓							
FAU_SAR.1	✓							
FAU_SAR.2	~							
FAU_STG.1	~							
FAU_STG.4	~							
FCS_CKM.1		\checkmark						
FCS_COP.1		✓						
FDP_ACC.1								✓
FDP_ACF.1								\checkmark
FDP_IFC.1				✓				
FDP_IFF.1				✓				
FDP_RIP.1						\checkmark		
FIA_AFL.1 (1)					✓		✓	✓
FIA_AFL.1 (2)							\checkmark	✓
FIA_ATD.1								✓
FIA_UAU.2					✓		✓	✓
FIA_UAU.7					\checkmark		\checkmark	✓
FIA_UID.2					\checkmark		\checkmark	\checkmark
FIA_USB.1								✓
FMT_MOF.1					✓			
FMT_MSA.1								\checkmark
FMT_MSA.3								✓
FMT_MTD.1					✓			✓
FMT_SMF.1					✓			
FMT_SMR.1					\checkmark			\checkmark

- 55 - Copyright[©] 2009 by Fuji Xerox Co., Ltd.

Security Objectives								
Security Functional Requirements	O.AUDITS	O.CIPHER	O.COMM_SEC	O.FAX_SEC	O.MANAGE	O.RESIDUAL	O.RESTRICT	O.USER
FPT_STM.1	~							
FTP_TRP.1			\checkmark					

	Table 23: Security Objectives to SFR Rationale
Security Objectives	Security Functional Requirements Rationale
Security Objectives	Security Functional Requirements Rationale O. AUDITS is an objective that provides Security Audit Log and its log data. By satisfying the following security objectives, O.AUDITS can be realized. By FAU_GEN.1, the security audit log data is generated for the auditable events: (However, audit is unnecessary for the following functional requirements for each reason.) - FAU_STG4: The total number of audit log data events is fixed. The data are stored and updated automatically. - FCS_CKM.1, FSC_COP.1: An encryption failure is monitored as job status. - FDP_IFF.1: The flow is fixed. No event is to be monitored. By FAU_SAR.1, the authorized system administrator can read the security audit log data from an audit log file. By FAU_STG.1, the security audit log data stored in an audit log file is protected from unauthorized deletion and alteration. By FAU_STG.4, when the audit trail file is full, the oldest stored audit record is overwritten and a new audit event is stored into the audit log file. By FAU_STG.4, up the authorized system administrator. By FAU_STG.4, when the audit trail file is full, the oldest stored audit record is overwritten and a new audit event is stored into the audit log file. By FPT_STM.1, the auditable events are recorded with time stamp in the audit log, using highly reliable clock of TOE.
	Thus, the functional requirements related to this objective are surely
	conducted.
	O. CIPHER is an objective that encrypts the used document data in the
O.CIPHER	internal HDD so that they cannot be analyzed even if retrieved.
	By satisfying the following security objectives, O.CIPHER can be

Table 23: Security Objectives to SFR Rationale

Security Objectives	Security Functional Requirements Rationale
	realized.
	By FCS_CKM.1, the cryptographic key is generated in accordance with
	the specified cryptographic key size (128 bits).
	By FCS_COP.1, the document data and security audit log data to be
	stored into the internal HDD is encrypted and then decrypted when the
	data is read, in accordance with the determined cryptographic algorithm
	and cryptographic key size.
	O.COMM_SEC is an objective that protects the document data, security
	audit log data, and TOE setting data on the internal network from
	interception and alteration.
	By satisfying the following security objectives, O.COMM_SEC can be
	realized:
O.COMM_SEC	By FTP_TRP.1, a highly reliable communication path is provided
	through communication data encryption protocol so that the document
	data, security audit log data, and TOE setting data on the internal
	network between TOE and the remote can be protected from threats.
	Thus, the functional requirements related to this objective are surely
	conducted.
	O.FAX_SEC is an objective that prevents the unauthorized access to the
	internal network via public telephone line.
	By satisfying the following security objectives, O.FAX_SEC can be
O.FAX_SEC	realized:
	By FDP_IFC.1 and FDP_IFF.1, the internal network to which the TOE is
	connected is prevented from being accessed via public telephone line
	from the communication path of TOE FAX modem.
	O. MANAGE is an objective that allows only an authenticated system
	administrator to access the system administrator mode for security
	function setting and inhibits a general user from accessing the TOE
	setting data. By satisfying the following security objectives,
	O.MANAGE can be realized:
	By FIA_AFL.1 (1), successive attacks are prevented because the power
	needs to be cycled when the number of system-administrator
O.MANAGE	authentication failures reaches the defined number of times.
	By FIA_UAU.2 and FIA_UID2, user authentication is performed to
	identify a proper system administrator or individual.
	By FIA_UAU.7, illicit leakage of the authentication information
	(password) is prevented because the authentication feedback is protected.
	By FMT_MOF.1, the person who enables/disables TOE security
	functions and makes functional settings is limited to system
	administrator.

Security Objectives	Security Functional Requirements Rationale
	By FMT_MTD.1, the person who can make settings of TOE security
	functions is limited to system administrator. Thus, only system
	administrators can query and modify TSF data.
	By FMT_SMF.1, TOE security management functions are provided for
	system administrator.
	By FMT_SMR.1 (1), the role related to the security is limited to system
	administrator by maintaining the role of system administrator as a user
	who has special authority.
	Thus, the functional requirements related to this objective are surely
	conducted.
	O.RESIDUAL is an objective that disables the reproduction and recovery
	of the used document data in the internal HDD.
O.RESIDUAL	By satisfying the following security objective, O.RESIDUAL can be
U.RESIDUAL	realized:
	By FDP_RIP.1, the previous information of the used document data
	stored in the internal HDD is made unavailable.
	O.RESTRICT is an objective that offers the function to inhibit an
	unauthorized person from using the TOE.
	By satisfying the following security objectives, O.RESTRICT can be
	realized:
	By FIA_AFL.1 (1), successive attacks are prevented because the power
	needs to be cycled when the number of system-administrator
	authentication failures reaches the defined number of times.
O.RESTRICT	By FIA_AFL.1 (2), when user authentication fails, "incorrect password"
	message is displayed, requesting password re-entry.
	By FIA_UIA.2 and FIA_UID.2, user authentication is performed to
	identify a proper general user and system administrator.
	By FIA_UAU.7, illicit leakage of the authentication information
	(password) is prevented because the authentication feedback is protected.
	Thus, the functional requirements related to this objective are surely
	conducted.
	O.USER is an objective that identifies the TOE user and allows only the
	authorized user to store, retrieve, and delete the document data and to
	change password.
	By satisfying the following security objectives, O.USER can be realized:
O.USER	By FDP_ACC.1 and FDP_ACF.1, user authentication is performed. Only
	authorized user is allowed to operate the objects.
	By FIA_AFL.1 (1), successive attacks are prevented because the power
	needs to be cycled when the number of system-administrator
	authentication failures reaches the defined number of times.

Security Objectives	Security Functional Requirements Rationale	
	By FIA_AFL.1 (2), when user authentication fails, "incorrect password"	
	message is displayed, requesting password re-entry.	
	By FIA_ATD.1 and FIA_USB.1, each role of key operator, SA, and	
	general user is maintained and only the authorized users are associated	
	with the subjects.	
	By FIA_UAU.2 and FIA_UID.2, user authentication is performed to	
	identify a proper general user and system administrator.	
	By FIA_UAU.7, illicit leakage of the authentication information	
	(password) is prevented because the authentication feedback is protected.	
	By FMT_MSA.1, the query, deletion, and creation of security attributes	
	are managed.	
	By FMT_MSA.3, the suitable default values are managed.	
	By FMT_MTD.1, the setting of password for key operator is limited to	
	key operator, that for SA is limited to key operator and SA, and that for	
	general user is limited to system administrator and the general user	
	(when it is his/her own).	
	By FMT_SMR.1 , the role of general user and system administrator is	
	maintained and associated with the general user and system	
	administrator.	
	Thus, the functional requirements related to this objective are surely	
	conducted.	

6.3.2. Dependencies of Security Functional Requirements

Table 24 describes the functional requirements that are depended on by security functional requirements and those that are not and the reason why it is not problematic even if dependencies are not satisfied.

Functional Requirement	Dependencies of Functional Requirements				
Dequinement and its name	Requirement that	Requirement that is not dependent on			
Requirement and its name	is dependent on	and its rationale			
FAU_GEN.1	EDT STM 1				
Audit data generation	FPT_STM.1	-			
FAU_SAR.1	FAU_GEN.1				
Audit review	FAU_GEN.I	-			
FAU_SAR.2	EALL CAD 1				
Restricted audit review	FAU_SAR.1	-			
FAU_STG.1	FAU_GEN.1	-			

Table 24: Dependencies of Functional Security Requirements

Functional Requirement	Dep	endencies of Functional Requirements
Requirement and its name	Requirement that	Requirement that is not dependent on
	is dependent on	and its rationale
Protected audit trail		
storage		
FAU_STG.4		
Prevention of audit data	FAU_STG.1	-
loss		
		FCS_CKM.4:
		A cryptographic key is generated when MFD is
FCS_CKM.1		booted, and stored on DRAM (volatile memory).
Cryptographic key	FCS_COP.1	A cryptographic key does not need to be
generation		destructed because this key is lost when the MFD
		main unit is powered off.
		Therefore, the dependency on FCS_CKM.4 does not need to be satisfied.
		FCS_CKM.4:
		A cryptographic key is generated when MFD is
FCS_COP.1		booted, and stored on DRAM (volatile memory).
Cryptographic operation	FCS_CKM.1	A cryptographic key does not need to be
cryptographic operation		destructed because this key is lost when the MFD
		main unit is powered off.
FDP_ACC.1		*
Subset access control	FDP_ACF.1	-
FDP_ACF.1		
Security attribute based	FDP_ACC.1	-
access control	FMT_MSA.3	
FDP_IFC.1		
Subset information flow	FDP_IFF.1	-
control		
		FMT_MSA.3:
FDP_IFF.1	FDP_IFC.1	A static attribute initialization is not required
Simple security attributes		because FAX information flow has no security
		attribute.
FDP_RIP.1		Norma
Subset residual		None
information protection		FIA_UAU.1:
FIA_AFL.1(1)		The dependency on FIA_UAU.1 is satisfied
Authentication failure	FIA_UAU.2	because FIA_UAU.2 is the functional security
handling		requirement that is an upper hierarchy of FIA_
		requirement that is an upper merateny of MA_

Functional Requirement	Dependencies of Functional Requirements				
	Requirement that	Requirement that is not dependent on			
Requirement and its name	is dependent on	and its rationale			
		UAU.1.			
		FIA_UAU.1:			
FIA_AFL.1(2)		The dependency on FIA_UAU.1 is satisfied			
Authentication failure	FIA_UAU.2	because FIA_UAU.2 is the functional security			
handling		requirement that is an upper hierarchy of FIA_			
		UAU.1.			
FIA_ATD.1		News			
User attribute definition		None			
		FIA_UID.1:			
FIA_UAU.2		The dependency on FIA_UID.1 is satisfied			
User authentication before	FIA_UID.2	because FIA_UID.2 is the functional security			
any action		requirement that is an upper hierarchy of			
		FIA_UID.1.			
		FIA_UAU.1:			
FIA_UAU.7		The dependency on FIA_UAU.1 is satisfied			
Protected authentication	FIA_UID.2	because FIA_UAU.2 is the functional security			
feedback		requirement that is an upper hierarchy of FIA_			
		UAU.1.			
FIA_UID.2					
User identification before	None				
any action					
FIA_USB.1	ELA ATD 1				
User-subject binding	FIA_ATD.1	-			
FMT_MOF.1	EMT SME 1				
Management of security	FMT_SMF.1 FMT_SMR.1	-			
functions behavior					
FMT_MSA.1	FDP_ACC.1				
Management of security	FMT_SMF.1	-			
attributes	FMT_SMR.1				
FMT_MSA.3	FMT_MSA.1				
Static attribute	FMT_MSA.1 FMT_SMR.1	-			
initialization					
FMT_MTD.1	FMT_SMF.1	_			
Management of TSF data	FMT_SMR.1				
FMT_SMF.1					
Specification of	None				
management functions					
FMT_SMR.1	FIA_UID.2	FIA_UID.1:			

Functional Requirement	Dependencies of Functional Requirements			
Requirement and its name	Requirement that	Requirement that is not dependent on		
Requirement and its name	is dependent on	and its rationale		
Security roles	The dependency on FIA_UID.1 is satisfied			
	because FIA_UID.2 is the functional security			
	requirement that is an upper hierarchy of			
	FIA_UID.1.			
FPT_STM.1	None			
Reliable time stamp				
FTP_TRP.1	None			
Trusted Path	none			

6.3.3. Security Assurance Requirements Rationale

This TOE is for a MFD, a commercial product. The threats are assumed to be caused by a low-level attacker and to include: attack or interception/alteration of data on internal network via a MFD external interface from control panel, Web browser or ApeosWare EasyAdmin of system administrator's client; and reading-out of information by removing the internal HDD and connecting it to a commercial tool.

To counter these threats, this TOE is required to provide the security functions which assure security.

The evaluation assurance level of TOE is EAL3 which includes the following analyses:

Analysis of the security measures of TOE at development phase

(Performing/analyzing systematic tests and evaluating the management of the development environment and the developed products.)

Analysis of whether the sufficient guidance information is included so that the security functions can be used safely. Therefore, EAL 3 is the reasonable evaluation level for this TOE.

7. TOE SUMMARY SPECIFICATION

This chapter describes the summary specifications of the security functions provided by this TOE.

7.1. Security Functions

Table 25 shows the correspondences between security functional requirements and TOE security functions.

The security functions described in this section satisfy the TOE security functional requirements that are specified in section 6.1 of this ST.

Table 25: Correspondences between Security Functional Requirements and TOE Security Functions

Security Functions Security Functional	TSF_IOW	TSF_CIPHER	TSF_USER_AUTH	TSF_FMT	TSF_CE_LIMIT	TSF_FAU	TSF_NET_PROT	TSF_FAX_FLOW
Requirements	TSI	TSI	TSI	TSI	TSI	TSI	TSI	TSI
FAU_GEN.1						✓		
FAU_SAR.1						✓		
FAU_SAR.2						~		
FAU_STG.1						~		
FAU_STG.4						~		
FCS_CKM.1		\checkmark						
FCS_COP.1		\checkmark						
FDP_ACC.1			✓					
FDP_ACF.1			✓					
FDP_IFC.1								\checkmark
FDP_IFF.1								\checkmark
FDP_RIP.1	✓							
FIA_AFL.1 (1)			\checkmark					
FIA_AFL.1 (2)			\checkmark					
FIA_ATD.1			\checkmark					
FIA_UAU.2			\checkmark					
FIA_UAU.7			✓					
FIA_UID.2			✓					
FIA_USB.1			\checkmark					
FMT_MOF.1				✓	✓			
FMT_MSA.1			✓	✓				
FMT_MSA.3				\checkmark				

- 63 - Copyright[©] 2009 by Fuji Xerox Co., Ltd.

Security Functions Security Functional Requirements	TSF_IOW	TSF_CIPHER	TSF_USER_AUTH	TSF_FMT	TSF_CE_LIMIT	TSF_FAU	TSF_NET_PROT	TSF_FAX_FLOW
FMT_MTD.1			✓	✓	✓			
FMT_SMF.1				✓	~			
FMT_SMR.1			~	~	~			
FPT_STM.1						\checkmark		
FTP_TRP.1							✓	

The summary of each TOE security function and the corresponding security functional requirements are described below.

7.1.1. Hard Disk Data Overwrite (TSF_IOW)

According to Hard Disk Data Overwrite setting which is configured by a system administrator with the system administrator mode, the used document data in the internal HDD is deleted by either oneor three-pass overwrite procedure on the document data area when each job of copy, print, scan, Network Scan, FAX, or Direct FAX is completed.

This is because whether to prioritize efficiency or security depends on the usage environment of the MFD.

When efficiency is prioritized, one pass overwrite procedure is applied. When security is prioritized, three pass overwrite procedure is applied. Three pass overwrite has lower processing speed than one pass but can provide more solid overwrite function. Therefore, three pass is an appropriate number of times to overwrite.

(1) FDP_RIP.1 Subset Residual Information Protection

To control the overwrite function conducted after each job, two options are available: one pass (zero) overwrite procedure and three pass (random number / random number / zero) overwrite procedure.

List of the used document data which is to be overwritten and deleted is on the internal HDD. When the existence of the used document data is found in this list at the time of booting the TOE, the overwrite function is performed.

7.1.2. Hard Disk Data Encryption (TSF_CIPHER)

According to Hard Disk Data Encryption setting which is configured by a system administrator with the system administrator mode, the document data and security audit log data are encrypted before stored into the internal HDD when operating any function of copy, print, scan, etc. or configuring

various security function settings.

(1) FCS_CKM.1 Cryptographic key generation

TOE uses the "hard disk data encryption seed key" configured by a system administrator and generates a 128-bit encryption key at the time of booting through FXOSENC algorithm, which is Fuji Xerox's standard method and a secure algorithm with sufficient complexity. (When the "hard disk data encryption seed key" is the same, the same cryptographic key is generated.)

(2) FCS_COP.1 Cryptographic operation

Before storing the document data and security audit log data into the internal HDD, TOE encrypts the data using the 128-bit cryptographic key generated at the time of booting (FCS_CKM.1) and the AES algorithm based on FIPS PUBS 197. When reading out the stored data, the TOE decrypts the data also using the 128-bit cryptographic key generated at the time of booting and the AES algorithm.

7.1.3. User Authentication (TSF_USER_AUTH)

Access to the MFD functions is restricted to the authorized user. A user needs to enter his/her ID and password from the print driver / Network Scan Utility / CWIS / ApeosWare EasyAdmin of the user client, or MFD control panel.

Only the authenticated user can use the following functions:

a) Functions controlled by the MFD control panel

Copy, FAX (send), scan, network scan, Mailbox operation, and print (This print function requires the user ID and password preset from print driver. A user must be authenticated from the control panel for print job.)

- b) Functions controlled by Network Scan Utility of user client Function to retrieve document data from Mailbox.
- c) Functions controlled by CWIS

Display of device condition, display of job status and its log, function to retrieve document data from Mailbox, and print function by file designation

 d) Functions controlled by ApeosWare EasyAdmin (Available for key operator only.) Creation, deletion, and setting change of Mailbox

In addition, access to and setting change of the TOE security functions are restricted to the authorized system administrator. A system administrator needs to enter his/her ID and password from MFD control panel or system administrator client.

(1) FIA_AFL.1 (1) Authentication failure handling

The function to handle the authentication failures is provided for the system administrator authentication which is performed before accessing the system administrator mode. When the number of unsuccessful authentication attempts with system administrator ID reaches 5 times, the control panel does not accept any operation except power cycle, and the web browser and ApeosWare EasyAdmin do not accept authentication operation until the MFD main unit is powered off/on.

(2) FIA_AFL.1 (2) Authentication failure handling

The function to handle the authentication failures is provided for the general user authentication which is performed before using the MFD functions. When the entered password does not match the one set by a legitimate user, the message saying "authentication was failed" is displayed, requesting re-entry of the user information.

Re-entry of user information is also required at Web browser, Network Scan Utility, and ApeosWare EasyAdmin

(3) FIA_ATD.1 User attribute definition

The function to define and retain the roles of key operator, SA, and general user.

(4) FIA_UAU.2 User authentication before any action

TOE requests a user to enter his/her password before permitting him/her to operate the CWIS function via the control panel, ApeosWare EasyAdmin, or Web browser of a user client. The entered password is verified against the data registered in the TOE setting. This authentication and the identification (FIA_UID.2) are simultaneously performed, and the operation is allowed only when both of the identification and authentication succeed.

(5) FIA_UAU.7 Protected authentication feedback

TOE offers the function to display the same number of asterisks (`*`) as the entered-password characters on the control panel, Web browser, or ApeosWare EasyAdmin in order to hide the password at the time of user authentication.

(6) FIA_UID.2 User identification before any action

TOE requests a user to enter his/her ID before permitting him/her to operate the CWIS function via the control panel, ApeosWare EasyAdmin, or Web browser of a user client. The entered user ID is verified against the data registered in the TOE setting.

This identification and the authentication (FIA_UAU.2) are simultaneously performed, and the operation is allowed only when both of the identification and authentication succeed.

- (7) FIA_USB.1 User-subject bindingWith the authenticated ID, TOE associates the roles of key operator, SA, and general user with the subjects.
- (8) FMT_MSA.1 Management of security attributes

With the user authentication function, TOE permits the authenticated user to operate the identities related to each Mailbox and Store Print as shown in Table 26.

Security Attribute	Query, modify ,delete, create	Role
Key operator identity	Modify	Key operator,
SA identity	Query, modify ,delete, create	Key operator, SA
General user identity	Query, Modify ,delete, create	Key operator, SA
Mailbox owner identity (Personal Mailbox)	Query, delete, create	General user, SA
All Mailbox owner identity (All of Personal Mailbox)	Query, delete, create	Key operator
Mailbox owner identity (Shared Mailbox)	Query, delete, create	Key operator
Store Print owner identity	Query, delete	Key operator, SA, General user
All Store Print owner identity	Query, delete	Key operator, SA

Table 26: Management of security attributes

(9) FMT_MTD.1 Management of TSF data

The TOE provides the user interface for setting password only to the authenticated legitimate user.

The setting of password for key operator is limited to key operator, that for SA is limited to key operator and SA, and that for general user is limited to system administrator and the general user (when it is his/her own).

(10) FMT_SMR.1 Security role

TOE maintains the roles of system administrator and general user and associates these roles to the legitimate users.

(11) FDP_ACC.1 Subset access control

FDP_ACF.1 Security attribute based access control

With the user authentication function, TOE permits the authenticated user to operate Mailbox and Store Print (Private Print) as shown in Table 27.

Table 27: Access Control

	Personal Mailbox	Shared Mailbox	Store Print
Creation of Mailbox	Available for general	Available for key	-

- 67 – Copyright[©] 2009 by Fuji Xerox Co., Ltd.

	user, SA and key	operator	
	operator		
Deletion of Mailbox	Available for	Available for key	-
	registered general	operator	
	user ,SA and key		
	operator		
Storage, Retrieval	Available for	Available for general	Available for general
and Deletion of	registered general	user, SA and key	user, SA and key
document data	user ,SA and key	operator	operator
	operator		
Retrieval and	Available for key	Available for key	Available for SA and
Deletion of all	operator	operator	key operator
document data			

User authentication is performed before accessing Mailbox or Store Print.

a) Private Print Function

To enable this function, the user needs to configure the MFD to "store an authenticated job to Private Print area*" and also needs to preset his/her ID and password from print driver of the user client. When a user sends a print request from print driver, the MFD compares the user ID and password against those preset in the MFD. Only when the user is authenticated, the print data is decomposed into bitmap data. Then, the data is classified according to the user ID and temporarily stored in the corresponding Private Print area within the internal HDD. To refer to the stored print data, a user needs to enter his/her ID and password from the control panel. Then, the data on the waiting list corresponding to the user ID is displayed. The user can request print or deletion of the data on the list.

b) Mailbox Function

The scanned data and received FAX data can be stored into Mailbox from IIT and FAX board which are not shown in Figure 3.

To store the scanned data into Mailbox, a user needs to enter his/her ID and password from the control panel. Then, the document data can be scanned from IIT and stored into the internal HDD according to the user's instruction from the control panel.

To store the received FAX data into Mailbox, user authentication is not required. Among the received FAX data transmitted over public telephone line, the following data are automatically classified and stored into each corresponding Mailbox: the received FAX data whose corresponding Mailbox is specified by the sender, the received FAX data from a particular sender (the data is classified according to the sender's telephone number), and the received FAX data from an unknown sender.

To refer to, retrieve, print, or delete the stored data in the Personal Mailbox corresponding to each registered user ID, user authentication is required; the MFD compares the user ID and password preset in the MFD against those entered by a general user from the control panel, CWIS, or

Network Scan Utility.

- •Mailbox Operation by a General User / SA
- Creation of Personal Mailbox

When a general user / SA operates to create Personal Mailbox, the Personal Mailbox in which general user identity / SA identity is set as its owner is created.

- Deletion of Personal Mailbox

When the general user identity / SA identity matches the owner identity of Personal Mailbox, deletion of the corresponding Personal Mailbox is allowed.

- Storage, retrieval, and deletion of document data in Personal Mailbox
 When the general user identity / SA identity matches the owner identity of Personal Mailbox, storage, retrieval, and deletion of the document data inside are allowed.
- Storage, retrieval, and deletion of document data in Shared Mailbox Storage, retrieval, and deletion of document data in Shared Mailbox are allowed.
- Store Print Operation by a General User / SA
- Storage of document data

When a general user / SA operates to store document data, the Store Print area in which general user identity / SA identity is set as its owner is created. The document data is then stored inside.

- Deletion and retrieval of document data When the general user identity / SA identity matches the owner identity of Store Print area, retrieval and deletion of the document data inside are allowed. When the document data is deleted, the corresponding Store Print area is also deleted.
- Mailbox Operation by the Key Operator
- Creation and deletion of Shared Mailbox, creation and deletion of Personal Mailbox Creation and deletion of Shared Mailbox are allowed.

Creation and deletion of Personal Mailboxes of all the registered users are permitted only if the key operator operates via ApeosWare EasyAdmin.

- Mailbox Operation by the Key Operator For all Mailboxes, the key operator's operations to delete Mailbox, and to store, retrieve, and delete the document data inside are allowed.
- Store Print Operation by the Key Operator / SA For all the Store Print areas, the key operator's / SA's operations to retrieve and delete the document data inside are allowed.

7.1.4. System Administrator's Security Management (TSF_FMT)

To accord a privilege to a specific user, this function allows only the authorized system administrator to access the system administrator mode which enables him/her to refer to and configure the settings

of the following TOE security functions from the control panel or system administrator client.

 FMT_MOF.1 Management of security functions behavior FMT_MTD.1 Management of TSF data

FMT_SMF.1 Specification of management functions

TOE provides a user interface which allows only the authenticated system administrator to refer to / change the TOE setting data related to the following TOE security functions and to make setting whether to enable/disable each function.

With these functions, the required security management functions are provided.

The settings of the following TOE security functions can be referred to and changed from the control panel.

- Refer to the setting of Hard Disk Data Overwrite, enable/disable it, and set the number of pass (overwrite procedure);
- Refer to the setting of Hard Disk Data Encryption and enable/disable it;
- Set the cryptographic seed key for Hard Disk Data Encryption;
- Refer to the setting on the use of password entered from MFD control panel in user authentication, and enable/disable it;
- Refer to the setting of access denial due to authentication failure of system administrator identification, enable/disable it, and set the allowable number of the failures before access denial;
- Change the key operator ID and password (only a key operator is privileged);
- Refer to the setting of ID of SA and general user and change the ID and password;
- Refer to the setting of access denial due to authentication failure of system administrator, enable/disable it, and set the allowable number of failures;
- Refer to and set the minimum password length (for general user and SA);
- Refer to the setting of SSL/TLS communication of Internal Network Data Protection, enable/disable it, and configure the details;
- Refer to the setting of IPSec communication of Internal Network Data Protection, enable/disable it, and configure the details;
- Refer to the setting of User Authentication and enable/disable Local Authentication;
- Refer to the setting of Store print and set the store/print;
- Refer to and set date and time;

With CWIS function, the settings of the following TOE security functions can be referred to and changed from a system administrator client via Web browser.

- Change the key operator ID and password (only a key operator is privileged);
- Refer to the setting of ID of SA and general user and change the ID and password;
- Refer to the setting of access denial due to authentication failures of system administrator, enable/disable it, and set the allowable number of the failures before access denial;
- Refer to and set the minimum password length (for general user and SA);

• Refer to the setting of Security Audit Log and enable/disable it,

(When Security Audit Log is enabled, security audit log data can be downloaded in the form of tab-delimited text to a system administrator client.);

- Refer to the setting of SSL/TLS communication of Internal Network Data Protection, enable/disable it, and configure the details;
- Refer to the setting of IPSec communication of Internal Network Data Protection, enable/disable it, and configure the details;
- Refer to the setting of SNMP v3 communication of Internal Network Data Protection, enable/disable it, and configure the details;
- Set the authentication password for SNMPv3 communication;
- Download/upload and create an X.509 certificate;
- Refer to the setting of User Authentication and enable/disable Local Authentication;

This TOE allows only the key operator (exc. SA) who is authenticated from system administrator client via ApeosWare EasyAdmin to refer to and set the following security functions.

- Change the key operator ID and password;
- Refer to the setting of ID of SA and general user and change the ID and password;
- Refer to and set the setting on the use of password entered from MFD control panel in user authentication;
- Refer to the setting of User Authentication and enable/disable Local Authentication;
- Refer to and set date and time;
- (2) FMT_MSA.1 Management of security attributes

TOE restricts the operation of the general user identifier only to a system administrator.

- (3) FMT_MSA.3 Static attribute initialization TOE provides the suitable default value.
- (4) FMT_SMR.1 Security roles

The system administrator's role is maintained and the role is associated with a system administrator.

7.1.5. Customer Engineer Operation Restriction (TSF_CE_LIMIT)

A system administrator can restrict CE's operation in the system administrator mode to inhibit CE from referring to / changing the settings related to System Administrator's Security Management (TSF_FMT). This function can prevent setting change by an attacker who is impersonating CE.

 FMT_MOF.1 Management of security functions behavior FMT_MTD.1 Management of TSF data FMT_SMF.1 Specification of management functions TOE provides a user interface which allows only the authenticated system administrator to refer to / change (enable/disable) the TOE settings related to Customer Engineer Operation Restriction from the control panel and CWIS.

With these functions, the required security management functions are provided.

(2) FMT_SMR.1 Security roles

The system administrator's role is maintained and the role is associated with a system administrator.

7.1.6. Security Audit Log (TSF_FAU)

According to Security Audit Log setting which is configured by a system administrator using the system administrator mode, the important events of TOE such as device failure, configuration change, and user operation are traced and recorded based on when and who operated what function. All of the TOE users are the targets of this audit log.

(1) FAU_GEN.1 Audit data generation

It is assured that the defined auditable event is recorded in the audit log. Table 28 shows the details of the audit log data.

Table 28: Details of Security Audit Log Data

The auditable events are recorded with the following fixed size entries:

- Log ID: consecutive numbers as an audit log identifier (1 60000)
- Date: date data (yyyy/mm/dd, mm/dd/yyyy, or dd/mm/yyyy)
- Time: time data (hh:mm:ss)
- Logged Events: event name (arbitrary characters of up to 32 digits)
- User Name: user name (arbitrary characters of up to 32 digits)
- Description: description on events
- (arbitrary characters of up to 32 digits, see below for details)
- Status: status or result of event processing
- (arbitrary characters of up to 32 digits, see below for details)
- Optionally Logged Items: additional information recorded to audit log (except common record items)

Logged Events	Description	Status
Change in Device Status		
	Started normally(cold boot)	
System Status	Started normally (warm boot)	-
	Shutdown requested	
	User operation (Local)	Start/End
User Authentication		
Login/Logout	Login	Successful, Failed(Invalid

Logged Events	Description	Status
	Logout	UserID), Failed(Invalid Password), Failed
	Locked System Administrator	-
	Authentication	(Number of authentication
	Detected continuous Authentication Fail	failures recorded)
Change in Audit Polic	y	
Audit Policy	Audit Log	Enable/Disable
Job Status	·	
	Print	
	Сору	Completed, Completed
	Scan	with Warnings, Canceled
Job Status	Fax	by User, Canceled by
	Mailbox	Shutdown, Aborted,
	Print Reports	Unknown
	Job Flow Service	
Change in Device Sett	ings	
	Adjust Time	
	Create Mailbox	Successful/Failed
Device Settings	Delete Mailbox	
	Switch Authentication Mode	Successful
	Change Security Setting	(Setting items recorded)
Access to Data Stored	in Device	
	Import Certificate	
	Delete Certificate	
Device Data	Add Address Entry	Successful/Failed
Device Data	Delete Address Entry	Successiui/Faileu
	Edit Address Entry	
	Export Audit Log	

(2) FAU_SAR.1 Audit review

It is assured that all the information recorded in the audit log can be read.

Security audit log data can be downloaded in the form of tab-delimited text by pressing the button "store as a text file." To download security audit log data, SSL/TLS communication needs to be enabled before using Web browser.

(3) FAU_SAR.2 Restricted audit review

The person who reads the audit log is limited to the authenticated system administrator. A system administrator can access the audit log only via Web browser and the access from the control panel is inhibited. Therefore, a system administrator needs to log in from Web browser to access the

audit log.

(4) FAU_STG.1 Protected audit trail storage

There is no function to delete the audit log, and the audit log data is protected from untrusted alteration and modification.

(5) FAU_STG.4 Prevention of audit data loss

When audit trail file is full, the oldest stored audit record is overwritten with the new data so that the new data is not lost but surely recorded.

Auditable events are stored with time stamps into NVRAM. When the number of stored events reaches 50, the 50 logs on NVRAM is stored into one file ("audit log file") within the internal HDD. Up to 15,000 events can be stored. When the number of recorded events exceeds 15,000, the oldest audit log file is overwritten and a new audit event is stored.

(6) FPT_STM.1 Reliable time stamps

The time stamp of TOE's clock function is issued when the defined auditable event is recorded in the audit log file.

By TSF_FMT, only a system administrator is enabled to change the clock setting.

7.1.7. Internal Network Data Protection (TSF_NET_PROT)

Internal Network Data Protection is provided with the following three protocols which are configured by a system administrator using the system administrator mode:

(1) FTP_TRP.1 Trusted Path

The document data, security audit log data, and TOE setting data are protected by the encryption communication protocol that ensures secure data communication between TOE and the remote (communication service via Web, communication service for print driver, communication service for fax driver, communication service for network utility, communication service for ApeosWare EasyAdmin, and other services which require trusted path). This trusted path is logically distinct from other communication paths and provides assured identification of its endpoints and protection of the communication data from modification or disclosure.

a) SSL/TLS

According to the SSL/TLS communication which is configured by a system administrator using the system administrator mode, SSL/TLS ensuring secure data transmission is supported. This protects the security of document data, security audit log data, and TOE setting data on the internal network.

By supporting SSL/TLS, TOE can act as SSL/TLS server or SSL/TLS client. Moreover, SSL/TLS can protect data transmission between TOE and the remote from interception and alteration. Protection from interception is realized by encrypting transmission data with the following

cryptographic keys. A cryptographic key is generated at the time of booting a session and lost at the time of ending the session or powering off the MFD main unit.

Cryptographic key generated as SSLv3/TLSv1 at every session Specifically, one of the cryptographic suites below is adopted:

Cryptographic Suites of SSL/TLS	Cryptographic Method and	Hash Method
	Size of Secret Key	
SSL_RSA_WITH_RC4_128_SHA	RC4 / 128 bits	SHA-1
SSL_RSA_WITH_3DES_EDE_CBC_SHA	3-Key Triple-DES / 168 bits	SHA-1
TLS_RSA_WITH_AES_128_CBC_SHA	AES / 128 bits	SHA-1
TLS_RSA_WITH_AES_256_CBC_SHA	AES / 256 bits	SHA-1

Protection from the alteration is realized by HMAC (Hashed Message Authentication Code - IETF RFC 2104) of SSL/TLS.

When SSL/TLS communication is enabled on the Web client, requests from the client must be received via HTTPS. The SSL/TLS communication needs to be enabled before IPSec or SNMPv3, is enabled or before security audit log data is downloaded by a system administrator.

b) IPSec

According to the IPSec communication which is configured by a system administrator using the system administrator mode, IPSec ensuring secure data transmission is supported. This protects the security of document data, security audit log data, and TOE setting data on the internal network.

IPSec establishes the security association to determine the parameters (*e.g.* private key and cryptographic algorithm) to be used in the IPSec communication between TOE and the remote. After the association is established, all transmission data among the specified IP addresses is encrypted by the transport mode of IPSec until the TOE is powered off or reset. A cryptographic key is generated at the time of booting a session and lost at the time of ending the session or powering off the MFD main unit.

Cryptographic key generated as IPSec (ESP: Encapsulating Security Payload) at every session Specifically, one of the following combinations between secret-key cryptographic method and hash method is adopted:

Cryptographic Method and Size of Secret Key	Hash Method
AES / 128 bits	SHA-1
3-Key Triple-DES /168 bits	SHA-1

c) SNMPv3

According to the SNMP v3 communication which is configured by a system administrator using the system administrator mode, SNMP v3 is supported. This is one of the security solutions for the network management protocol, SNMP. As defined in IETF RFC3414, SNMP v3 is used for not only data encryption but also authentication of each SNMP message.

To enable this function, both authentication password and privacy password need to be set up in both TOE and the remote server. Length of both passwords must be 8 characters or more. Authentication of SNMP v3 uses SHA-1 hash function; encryption of the protocol uses CBC-DES. A cryptographic key is generated at the time of booting a session and lost at the time of ending the session or powering off the MFD main unit.

Cryptographic key generated as SNMP v3 at every session:

Cryptographic Method and Size of Secret Key	Hash Method
DES / 56 bits	SHA-1

7.1.8. FAX Flow Security (TSF_FAX_FLOW)

This function inhibits unauthorized access to the TOE via the FAX board, which is connected to the controller board via USB interface, at any case. The data on public telephone line is not delivered to the internal network.

(1) FDP_IFC.1 Subset information flow control FDP_IFF.1 Simple security attributes The data on public telephone line is not delivered to the internal network.

- 76 – Copyright[©] 2009 by Fuji Xerox Co., Ltd.

8. ACRONYMS AND TERMINOLOGY

8.1. Acronyms

The following acronyms are used in this ST:

Acronym	Definition
ADF	Auto Document Feeder
CC	Common Criteria
СЕ	Customer Engineer / Customer Service Engineer
CWIS	Centre Ware Internet Service
DC	Digital Copier
DRAM	Dynamic Random Access Memory
EAL	Evaluation Assurance Level
FIPS PUB	Federal Information Processing Standard publication
IIT	Image Input Terminal
IOT	Image Output Terminal
IT	Information Technology
IP	Internet Protocol
MFD	Multi Function Device
NVRAM	Non Volatile Random Access Memory
PDL	Page Description Language
PP	Protection Profile
SAR	Security Assurance Requirement
SEEPROM	Serial Electronically Erasable and Programmable Read Only Memory
SF	Security Function
SFP	Security Function Policy
SFR	Security Functional Requirement
SOF	Strength of Function
ST	Security Target
TOE	Target of Evaluation
TSC	TSF Scope of Control
TSF	TOE Security Function
TSFI	TSF Interface

8.2. Terminology

The following terms are used in this ST:

Term	Definition
User	Any entity outside TOE who interacts with the TOE: <i>i.e.</i> general user,
	system administrator, and CE.
System Administrator	A user authorized by key operator to manage MFD maintenance and
Privilege (SA)	configure TOE security functions.
System Administrator	An authorized user who manages MFD maintenance and configures TOE
	security functions. This term covers both key operator and SA.
Customer Engineer (CE)	Customer service engineer, an engineer who maintains and repairs MFD.
Attacker	A malicious user of TOE
Control Panel	A panel of MFD on which buttons, lamps, and a touch screen panel are
Control Panel	mounted to operate the MFD
General User Client	A client for general user.
System Administrator	A client for system administrator. An administrator can refer to and rewrite
Client	TOE setting data of MFD via Web browser and ApeosWare EasyAdmin.
CentreWare Internet	A service to retrieve the document data scanned by MFD from Mailbox.
Service	It also enables a system administrator to refer to and rewrite TOE setting
(CWIS)	data via Web browser.
	Software for a key operator to conduct settings and management to
ApeosWare	multiple MFDs from the system administrator client. EasyAdmin enables
EasyAdmin	reference and editing of registration information such as user information,
LasyAdilli	access restriction, mailbox, address book, and job flow, and also the basic
	device information in a list.
	An operation mode that enables a system administrator to refer to and
System Administrator	rewrite TOE setting for device operation and that for security functions
Mode	according to the operational environment. This mode is distinguished from
	the operation mode that enables a general user to use the MFD functions.
	Software for Direct FAX function, which enables a general user to FAX
FAX Driver	data to the destination directly from a general user client through MFD.
	The user can send the FAX data just as printing
Network Scan Utility	Software for a general user client to retrieve the document data stored in
Network Scan Ounity	Mailbox of MFD.
	Software to convert the data on a general user client into print data written
Print Driver	in page description language (PDL), a readable format for MFD. Used on
	the user client.
Print Data	The data written in PDL, a readable format for MFD, which is to be
	converted into bitmap data by TOE decompose function.
Control Data	The data that is transmitted by command and response interactions. This is

Term	Definition	
	one type of data transmitted between MFD hardware units.	
	The decomposed data of the data read by copy function and the print data	
Bitmap Data	transmitted from a user client to MFD. Bitmap data is stored into the	
	internal HDD after being compressed in the unique process.	
	A function to analyze and convert the print data written in PDL into	
Decompose Function	bitmap data.	
D	To analyze and convert the data written in PDL into bitmap data by	
Decompose	decompose function.	
Drint Francis	A function to decompose and print out the print data transmitted by a user	
Print Function	client.	
Original	Texts, images and photos to be read from IIT in copy function.	
	Document data means all the image data transmitted across the MFD when	
	any of copy, print, scan or FAX functions is operated by a general user.	
	The document data includes:	
	• Bitmap data read from IIT and printed out from IOT (copy function),	
	• Print data sent by general user client and its decomposed bitmap data	
Document Data	(print function),	
	• Bitmap data read from IIT and then stored into the internal HDD (scan	
	function),	
	• Bitmap data read from IIT and sent to the FAX destination and the	
	bitmap data faxed from the sender's machine and printed out from the	
	recipient's IOT (FAX function).	
	The remaining data in the MFD internal HDD even after deletion. The	
Used Document Data	document data is first stored into the internal HDD, used, and then only its	
	file is deleted.	
Soourity Audit Log	The chronologically recorded data of important events of TOE. The events	
Security Audit Log Data	such as device failure, configuration change, and user operation are	
Data	recorded based on when and who caused what event and its result.	
Internally Stored Data	The data which is stored in a general user client or in the general client and	
Internativ Stored Data	server, but does not include data regarding TOE functions.	
General Data	The data on the internal network. The general data does not include data	
General Data	regarding TOE functions.	
	The data which is created by TOE or for TOE and may affect TOE	
	operations. Specifically, it includes the information regarding the functions	
	of Hard Disk Data Overwrite, Hard Disk Data Encryption, System	
TOF Setting Data	Administrator's Security Management, Customer Engineer Operation	
TOE Setting Data	Restriction, Use of password entered from MFD control panel in user	
	authentication, ID and password of system administrator, access denial	
	due to authentication failure of system administrator, Internal Network	
	Data Protection, Security Audit Log, Mailbox, and User Authentication.	

Term	Definition
General Client and Server	Client and server which do not directly engage in TOE operations
	Deletion from the internal HDD means deletion of the management information. When deletion of document data from the internal HDD is
Deletion from the Internal Hard Disk	requested, only the management information corresponding to the data is deleted. Therefore, user cannot access the document data which was
Drive (HDD)	logically deleted. However, the document data itself is not deleted but remains as the used document data until new data is written in the same storage area.
Overwrite	To write over the area of the document data stored in the internal HDD when deleting the data.
Cryptographic Seed Key	The 12 alphanumeric characters to be entered by a user. When data in the internal HDD can be encrypted, a cryptographic key is generated based on the cryptographic seed key.
Cryptographic Key	The 128-bit data which is automatically generated based on the cryptographic seed key. Before the data is stored into the internal HDD, it is encrypted with the cryptographic key.
Network	A general term to indicate both external and internal networks.
External Network	The network which cannot be managed by the organization that manages TOE. This does not include the internal network.
Internal Network	Channels between MFD and highly reliable remote server / client PC. The channels are located in the network of the organization, the owner of TOE, and are protected from the security risks coming from the external network.
User Authentication	A function to limit the accessible TOE functions by identifying the user before he/she uses each TOE function.
Local Authentication	A mode to manage user authentication of TOE using the user information registered in the MFD.

9. **REFERENCES**

Short Name	Document Title
	Common Criteria for Information Technology Security Evaluation - Version 3.1
	Part 1: Introduction and general model, dated September 2006, CCMB-2006-09-001
[CC Part 1]	(Translation version 1.2, dated March 2007,
	translated by Information-Technology Promotion Agency, Japan)
Common Criteria for Information Technology Security Evaluation - Version 3.1	
[CC Part 2]	Part 2: Security functional requirements, dated September 2007, CCMB-2007-09-002
[CC Fall 2]	(Translation version 2.0, dated March 2008,
	translated by Information-Technology Promotion Agency, Japan)
Common Criteria for Information Technology Security Evaluation - Version	
[CC Part 3]	Part 3: Security assurance requirements, dated September 2007, CCMB-2007-09-003
	(Translation version 2.0, dated March 2008,
	translated by Information-Technology Promotion Agency, Japan)
Common Methodology for Information Technology Security Evaluation - Ve	
[CEM]	Evaluation Methodology, dated September 2007, CCMB-2007-09-004
	(Translation version 2.0, dated March 2008,
	translated by Information-Technology Promotion Agency, Japan)

The following documentation was used to prepare this ST.