

# eTravel EAC v1 64K

# **MRTD EAC**

Common Criteria / ISO 15408 Security Target – Public version EAL4+

#### CONTENT

| 1. | ST INTRODUCTION  | 5          |
|----|--|------------|
| 1  | 1.1 ST Identification  | 5          |
|    | 1.2 ST OVERVIEW  |            |
| 1  | 1.3 CC CONFORMANCE   |            |
| 1  | 1.4 References   |            |
|    | 1.4.1 External References  |            |
|    | 1.4.2 Internal References  |            |
| 1  | 1.5 ACRONYMS AND GLOSSARY  |            |
| 2. | TOE DESCRIPTION  | 15         |
|    | 2.1 TOE BOUNDARIES   |            |
|    | 2.2 TOE BOUNDARIES   |            |
|    | 2.3 IT FEATURES OF THE TOE   |            |
|    | 2.4 SCOPE OF THE TOE   |            |
|    | 2.4.1 Physical scope of the TOE  |            |
|    | 2.4.2 Logical scope of the TOE   |            |
|    | 2.5 Toe Life-cycle   |            |
|    |  |            |
| 3. | TOE SECURITY ENVIRONMENT   | 26         |
| _  | 3.1 Assets   |            |
|    | 3.2 Subjects   |            |
|    | 3.3 ASSUMPTIONS  |            |
| -  | 3.4 Threats  |            |
| 3  | 3.5 ORGANIZATIONAL SECURITY POLICIES   | 32         |
| 4. | SECURITY OBJECTIVES  | 34         |
| _  | 4.1 SECURITY OBJECTIVES FOR THE TOE  |            |
| 4  | 4.2 SECURITY OBJECTIVES FOR THE ENVIRONMENT  |            |
|    | 4.2.1 Security Objectives for the Development and Manufacturing Environment        |            |
|    | 4.2.2 Security Objectives for the Operational Environment                          |            |
| 5. | IT SECURITY REQUIREMENTS   | 38         |
|    |  |            |
| 3  | 5.1 EXTENDED COMPONENTS DEFINITION   |            |
|    | 5.1.1 Definition of the Family FAU_SAS   |            |
|    | 5.1.2 Definition of the Family FCS_RND   |            |
|    | 5.1.3 Definition of the Family FIA_API   |            |
|    | 5.1.4 Definition of the Family FMT_LIM<br>5.1.5 Definition of the Family FPT_EMSEC |            |
| 4  | 5.2 SECURITY FUNCTIONAL REQUIREMENTS FOR THE TOE                                   |            |
| -  | 5.2.1 Class FAU Security Audit (FAU)   |            |
|    | 5.2.2 Class Cryptographic Support (FCS)  |            |
|    | 5.2.3 Class Identification and Authentication (FIA)                                |            |
|    | 5.2.4 Class User Data Protection (FDP)   |            |
|    | 5.2.5 Class Security Management (FMT)  |            |
|    | 5.2.6 Class Protection of the Security Functions (FPT)                             |            |
| 5  | 5.3 SECURITY ASSURANCE REQUIREMENTS FOR THE TOE                                    |            |
| -  | 5.4 SECURITY REQUIREMENTS FOR THE IT ENVIRONMENT                                   |            |
|    | 5.4.1 Passive Authentication   |            |
|    | 5.4.2 Extended Access Control PKI  |            |
|    | 5.4.3 Basic Terminal   |            |
|    | 5.4.4 General Inspection System  |            |
|    | 5.4.5 Extended Inspection System   |            |
|    | 5.4.6 Personalization Terminals  |            |
| 6  | TOE SUMMARY SPECIFICATION  | <i>(</i> * |
| v. | I OE BUNINANI BI EURIUA HUN  |            |

| 6.1 TOE SECURITY FUNCTIONS  | 67 |
|---|----|
| 6.1.1 TSFs provided by the eTravel EAC V1 64K Software                  |    |
| 6.1.1.1 SF.REL: Reliability   |    |
| 6.1.1.2 SF.AC: Access Control   |    |
| 6.1.1.4 SF.SM: Secure Messaging   |    |
| 6.1.1.5 SF.CA: Chip Authentication                                      |    |
| 6.1.1.6 SF.TA_CER: Validity of the Certificate Chain                    |    |
| 6.1.1.7 SF.TA_AUT: Asymmetric Authentication Mechanism                  |    |
| 6.1.2 TSFs provided by the Infineon SLE66CLX800PE chip                  |    |
| 6.1.2.1 SEF.1: Operating state checking                                 |    |
| 6.1.2.3 SEF.3: Protection against snooping                              |    |
| 6.1.2.4 SEF.4: Data encryption and data disguising                      |    |
| 6.1.2.5 SEF.5: Random number generation                                 |    |
| 6.1.2.6 SEF.6: TSF self test  |    |
| 6.1.2.7 SEF.7: Notification of physical attack                          |    |
| 6.1.2.9 SEF.9: Cryptographic support                                    |    |
| 6.2 ASSURANCE MEASURES  |    |
| 7. PP CLAIMS  | 75 |
|   |    |
| 7.1 PP Reference  |    |
| 7.2 PP TAILORING  |    |
| 8. RATIONALES   | 76 |
| 8.1 SECURITY OBJECTIVES RATIONALE                                       | 76 |
| 8.2 SECURITY REQUIREMENTS RATIONALE                                     | 79 |
| 8.2.1 Security Functional Requirements Rationale                        |    |
| 8.2.2 Dependency Rationale  |    |
| 8.2.3 Security Assurance Requirements Rationale                         |    |
| 8.2.4 Security Requirements – Mutual Support and Internal Consistency   |    |
| 8.3 TOE SUMMARY SPECIFICATION RATIONALE                                 |    |
| 8.3.2 Assurance measures rationale                                      |    |
| 8.4 PP CLAIMS RATIONALE   |    |
|   |    |
| Figure 2.1. Basis Assass Cantral Protectal                              | 17 |
| Figure 2-1. Basic Access Control Protocol.                              |    |
| Figure 2-2. Extended Access Control Protocol                            |    |
| Figure 2-3. Physical aspect of the TOE embedded in the MRTD environment |    |
| Figure 2-4. Physical structure of the TOE                               | 20 |
| Figure 2-5. Logical data structure of the eTravel EAC V1 64K product    | 21 |
| Figure 2-6. Life cycle phases.  | 23 |
| Figure 6-1. Manufacturer key  | 70 |

## **TABLES**

| Table 1-1. Card Production Life Cycle Data   | 6  |
|--|----|
| Table 2-1. Data Groups of the Issuer Application DF.   | 22 |
| Table 2-2. Identification of the actors  | 25 |
| Table 3-1. Keys.   | 26 |
| Table 3-2. Less-sensitive data.  | 27 |
| Table 3-3. Sensitive data  | 28 |
| Table 5-1. Cryptographic support   | 44 |
| Table 5-2. Cryptographic key destruction   | 45 |
| Table 5-3. Overview on authentication SFR.   | 47 |
| Table 5-4. Additional overview on authentication SFR.  | 47 |
| Table 5-5. Timing of identification  | 47 |
| Table 5-6. Timing of authentication  | 48 |
| Table 5-7. Authentication failure handling.  | 50 |
| Table 5-8. BAC authentication failure handling   | 50 |
| Table 5-9. Specification of management functions.  | 55 |
| Table 5-10. User data which shall not emit electromagnetic or current emissions.                   | 57 |
| Table 5-11. User data which shall be protected against access through smart card circuit contacts. | 57 |
| Table 5-12. TSF testing  | 58 |
| Table 5-13. Resistance to physical attack  | 59 |
| Table 6-1. Security Functions provided by the eTravel EAC V1 64K Software                          | 67 |
| Table 6-2. Correspondance between TOE ES life cycle states and life cycle phases                   | 69 |
| Table 6-3. Security Functions provided by the SLE66CLX800PE chip.                                  | 72 |
| Table 6-4. Assurance Measures.   | 74 |
| Table 8-1. Security Objective Rationale  | 76 |
| Table 8-2. Coverage of Security Objective for the TOE by SFR                                       | 80 |
| Table 8-3. Coverage of Security Objective for the IT environment by SFR                            | 84 |
| Table 8-4. Dependencies between the SFR for the TOE  | 88 |
| Table 8-5. Dependencies between the SFR for the IT environment                                     | 90 |
| Table 8-6. Rationale table of functional requirements and security functions                       | 94 |
| Table 8-7 Rationale table of assurance requirements and assurance measures                         | 97 |

# 1. ST INTRODUCTION

#### 1.1 ST IDENTIFICATION

Title: eTravel EAC V1 64K public Security Target

Version: v1.0 issued 10 December 2008

ST reference: D1111225

Origin: GEMALTO

Product identification: eTravel EAC V1 64K

Security Controller: Infineon SLE66CLX800PE

TOE identification: eTravel EAC V1 64K

TOE documentation: user guide [USR] and administration guide [ADM]

The TOE identification is provided by the Card Production Life Cycle Data (CPLCD) of the TOE, located in OTP and in EEPROM. These data are available by executing a dedicated command.

| CPLC field                                  | Length | Value   |
|---|--------|---|
| IC Fabricator                               | 2      | 'Infineon'  |
| IC Type                                     | 2      | 'SLE66CLX800PE'   |
| Operating System Identifier                 | 2      | n.a.  |
| Operating System release date               | 2      | n.a.  |
| Operating System release level              | 2      | n.a.  |
| IC Fabrication Date                         | 2      | n.a.  |
| IC Serial Number                            | 4      | Unique identification of the chip written by the ICC Manufacturer |
| IC Batch Identifier                         | 2      | n.a.  |
| IC Module Fabricator                        | 2      | n.a.  |
| IC Module Packaging Date                    | 2      | n.a.  |
| ICC Manufacturer                            | 2      | 'Gemalto'   |
| IC Embedding Date                           | 2      | n.a.  |
| IC Pre-personalizer                         | 2      | 'Gemalto'   |
| IC Pre-personalization Date                 | 2      | n.a.  |
| IC Pre-personalization Eqiopment Identifier | 4      | n.a.  |
| IC Personalizer                             | 2      | n.a.  |
| IC Personalization Date                     | 2      | n.a.  |
| IC Personalization Equipment Identifier     | 4      | n.a.  |

Table 1-1. Card Production Life Cycle Data

IT Security Evaluation scheme: TUV Informationstechnik GmbH (TüViT)

IT Security Certification scheme: Bundesamt für Sicherheit in der Informationstechnik

(BSI)

#### 1.2 ST OVERVIEW

The ST is based on Protection Profile Machine Readable Travel Document with "ICAO Application", Extended Access Control [PP-MRTD-EAC].

The Target of Evaluation (TOE) is the contactless integrated circuit chip of machine readable travel documents (MRTD's chip) based on the requirements of the International Civil Aviation Organization (ICAO). More specifically the TOE consists of operating system of MRTD's chip with ICAO application. The TOE is programmed according to Logical Data Structure [LDS] and [ASM].

This Security Target defines the security requirements for the TOE. The main security objective is to provide the secure enforcing functions and mechanisms to maintain the integrity and confidentiality of the MRTD application and data during its life cycle.

The main objectives of this ST are:

• To introduce TOE and the MRTD application,

- To define the scope of the TOE and its security features,
- To describe the security environment of the TOE, including the assets to be protected and the threats to be countered by the TOE and its environment during the product development, production and usage.
- To describe the security objectives of the TOE and its environment supporting in terms of integrity and confidentiality of application data and programs and of protection of the TOE.
- To specify the security requirements which includes the TOE security functional requirements, the TOE assurance requirements and TOE security functions.

#### 1.3 CC CONFORMANCE

This security target claims conformance to:

- Common Criteria for Information Technology Security Evaluation, Part 1: Introduction and general model, August 2005, version 2.3, CCMB-2005-08-001 [CC-1],
- Common Criteria for Information Technology Security Evaluation, Part 2: Security functional requirements, August 2005, version 2.3, CCMB-2005-08-002 [CC-2],
- Common Criteria for Information Technology Security Evaluation, Part 3: Security Assurance Requirements, August 2005, version 2.3, CCMB-2005-08-003 [CC-3],

#### as follows:

- Part 2 extended,
- Part 3 conformant,
- Package conformant to EAL4 augmented with ADV\_IMP.2, ALC\_DVS.2, AVA\_MSU.3 and AVA VLA.4.

This security target claims conformance also to the Protection Profile Machine Readable Travel Document with 'ICAO Application". Extended Access Control [PP-MRTD-EAC].

The evaluation of the TOE uses the result of the CC evaluation of the Infineon SLE66CLX800PE chip claiming conformance to the PP [PP-SC]. The hardware part of the composite evaluation is covered by the certification report [CR-INFINEON].

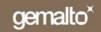
The minimum strength level for the TOE security functions is "SOF high" (Strength of functions high).



## 1.4 REFERENCES

## 1.4.1 External References

| [ASM]         | Technical Guideline – Advanced Security Mechanisms for Machine Readable Travel Documents – Extended Access Control (EAC),  Version 1.0, TR-03110                                  |
|---------------|---|
| [BIO]         | BIOMETRICS DEPLOYMENT OF MACHINE READABLE TRAVEL DOCUMENTS.   |
| [5.0]         | Technical Report, Development and Specification of Globally Interoperable Biometric Standards for Machine Assisted Identity Confirmation using Machine Readable Travel Documents, |
|               | Version 2.0, ICAO TAG MRTD/NTWG, 21 May 2004  |
| [CC-1]        | Common Criteria for Information Technology Security Evaluation  |
|               | Part 1: Introduction and general model,   |
|               | CCMB-2005-08-001, version 2.3, August 2005  |
| [CC-2]        | Common Criteria for Information Technology Security Evaluation  |
|               | Part 2: Security Functional Requirements  |
|               | CCMB-2005-08-002, version 2.3, August 2005  |
| [CC-3]        | Common Criteria for Information Technology security Evaluation  |
|               | Part 3: Security Assurance Requirements   |
|               | CCMB-2005-08-003, version 2.3, August 2005  |
| [CR-INFINEON] | Certification Report, Infineon Smart Card IC (Security Controller)  |
|               | BSI-DSZ-CC-0399-2007  |
| [FID0400 0]   |   |
| [FIPS180-2]   | Federal Information Processing Standards Publication 180-2 SECURE HASH STANDARD (+Change Notice to include SHA-224),  |
|               | U.S. DEPARTMENT OF COMMERCE/National Institute of Standards and Technology,   |
|               | 2002 August 1   |
| [FIPS46-3]    | Federal Information Processing Standards Publication FIPS PUB 46-3, DATA ENCRYPTION STANDARD (DES),   |
|               | U.S. DEPARTMENT OF COMMERCE/National Institute of Standards and Technology,   |
|               | Reaffirmed 1999 October 25  |
| [ISO15946-1]  | ISO/IEC 15946: Information technology – Security techniques – Cryptographic techniques based on elliptic curves – Part 1: General,  |
|               | 2002  |
| [ISO15946-2]  | ISO/IEC 15946: Information technology – Security techniques – Cryptographic techniques based on elliptic curves – Part 2: Digital Signatures,                                     |
|               | 2002  |
| [ISO15946-3]  | ISO/IEC 15946: Information technology – Security techniques – Cryptographic techniques based on elliptic curves – Part 3: Key establishment,  2002                                |
| 110070463     |   |
| [ISO7816]     | ISO 7816, Identification cards – Integrated circuit(s) cards with contacts, Part 4: Organization, security and commands for interchange, FDIS2004                                 |
| [ISO9796-2]   | ISO/IEC 9797: Information technology – Security techniques – Digital Signature Schemes giving message recovery – Part 2: Integer factorisation based mechanisms,                  |
|               | 2002  |




| [ISO9797-1]   | ISO/IEC 9797: Information technology – Security techniques – Message Authentication Codes (MACs) – Part 1: Mechanisms using a block cipher,  1999   |
|---------------|---|
| [LDS]         | MRTD, Technical Report, Development of a Logical Data Structure - LDS for Optional Capacity Expansion Technologies International Civil Aviation Organization LDS 1.7 -2004-05-18, Revision 1.7, May 18 2004                           |
| [PKCS#3]      | PKCS #3: Diffie-Hellman Key-Agreement Standard, An RSA Laboratories Technical Note, Version 1.4, Revised November 1, 1993   |
| [PKI]         | MRTD Technical Report, PKI for Machine Readable Travel Documents Offering ICC Read-Only Access International Civil Aviation Organization Version 1.1, October 01 2004   |
| [PP-MRTD-BAC] | Common Criteria Protection Profile - Machine Readable Travel Document with ICAO Application, Basic Access Control  Bundesamt für Sicherheit in der Informationstechnik  BSI-PP-0017, version 1.0, 18 August 2005                      |
| [PP-MRTD-EAC] | Common Criteria Protection Profile – Machine Readable Travel Document with "ICAO Application", Extended Access Control  Bundesamt für Sicherheit in der Informationstechnik  BSI-PP-0026, Version 1.1, 7 <sup>th</sup> September 2006 |
| [PP-SC]       | Smartcard IC Platform protection Profile  BSI-PP-0002, version 1.0, July 2001   |
| [SS]          | ANNEX to Section III SECURITY STANDARDS FOR MACHINE READABLE TRAVEL DOCUMENTS,  Excerpts from ICAO Doc 9303, Part 1  Machine Readable Passports, Fifth Edition – 2003   |
| [ST-INFINEON] | Security Target, SLE66CLX800PE, SLE66CLX800PEM, SLE66CLX800PES, SLE66CLX360PE, SLE66CLX360PEM, SLE66CLX360PES  Version 1.3, 2006-12-11  |
| [TR-ECC]      | Elliptic Curve Cryptography according to ISO 15946, Technical Guideline, TR-ECC, BSI, 2006  |

# 1.4.2 Internal References


| [IGS] | Installation, Generation and Start Up Procedures |
|-------|--|
| [ADM] | Administrator Guidance                           |
| [USR] | User Guidance                                    |

# 1.5 ACRONYMS AND GLOSSARY


| Acr. | Term                     | Definition  |
|------|--------------------------|---|
| AA   | Active<br>Authentication | Security mechanism defined in [PKI] option by which means the MTRD's chip proves and the inspection system verifies the identity and authenticity of the MTRD's chip as part of a genuine MRTD issued by a known State of organization. |



|       | Audit records  | Write-only-once non-volatile memory area of the MRTDs chip to store the Initialization Data and Prepersonalization Data.  |
|-------|--|---|
|       | Authenticity   | Ability to confirm the MRTD and its data elements on the MRTD's chip were created by the issuing State or Organization  |
| BAC   | Basic Access<br>Control  | Security mechanism defined in [PKI] by which means the MTRD's chip proves and the inspection system protect their communication by means of secure messaging with Basic Access Keys (see there).  |
| BIS   | Basic Inspection<br>System                                     | An inspection system which implements the terminals part of the Basic Access Control Mechanism and authenticates themselves to the MRTD's chip using the Document Basic Access Keys drawn form printed MRZ data for reading the logical MRTD.   |
|       | Biographical data<br>(biodata)                                 | The personalized details of the bearer of the document appearing as text in the visual and machine readable zones on the biographical data page of a passport book or on a travel card or visa. [SS]  |
|       | Biometric<br>Reference Data                                    | Data stored for biometric authentication of the MRTD holder in the MRTD's chip as (i) digital portrait and (ii) optional biometric reference data.  |
|       | Counterfeit  | An unauthorized copy or reproduction of a genuine security document made by whatever means. [SS]  |
| CCSCA | Country Signing<br>CA Certificate                              | Self-signed certificate of the Country Signing CA Public Key (KPuCSCA) issued by CSCA stored in the inspection system.  |
| CPLCD | Card Production<br>Life Cycle Data                             | The TOE identification is provided by the Card Production Life Cycle Data (CPLCD) of the TOE, located in OTP and in EEPROM. These data are available by executing a dedicated command   |
| CVCA  | Country Verifying<br>Certification<br>Authority                | The Country Verifying Certification Authority enforces the privacy policy of the issuing Country or Organization with respect to the protection of sensitive biometric reference data stored in the MRTD. The CVCA represents the country specific root of the PKI of Inspection Systems.   |
| DH    | Diffie-Hellman<br>Key Agreement<br>Algorithm                   | Algorithm for Chip Authentication protocol  |
| DV    | Document Verifier  | The Document Verifier enforces the privacy policy of the receiving Country with respect to the protection of sensitive biometric reference data to be handled by the Extended Inspection Systems. The DV manages the authorization of the Extended Inspection Systems for the sensitive data of the MRTD in the limits provided by the Issuing State or Organization in form of the Document Verifier Certificates. |
| EC-DH | Elliptic Curve<br>Diffie-Hellman<br>Key Agreement<br>Algorithm | Algorithm for Chip Authentication protocol  |
|       | Document Basic<br>Access Keys                                  | Pair of symmetric Triple-DES keys used for secure messaging with encryption (key $K_{\text{ENC}}$ ) and message authentication (key $K_{\text{MAC}}$ ) of data transmitted between the MRTD's chip and the inspection system [PKI]. It is drawn from the printed MRZ of the passport book to authenticate an entity able to read the printed MRZ of the passport book.  |
| SOD   | Document<br>Security Object                                    | A RFC3369 CMS Signed Data Structure, signed by the Document Signer (DS). Carries the hash values of the LDS Data Groups. It is stored in the MRTD's chip. It may carry the Document Signer Certificate (CDS). [PKI]   |
| SOD   | Access Keys  Document  | authentication (key K <sub>MAC)</sub> of data transmitted between the MRTD's chip and the inspection system [PKI]. I drawn from the printed MRZ of the passport book to authenticate an entity able to read the printed MRZ of passport book.  A RFC3369 CMS Signed Data Structure, signed by the Document Signer (DS). Carries the hash values of  |

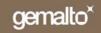


|     | Eavesdropper                     | A threat agent with moderate attack potential reading the communication between the MRTD's chip and the inspection system to gain the data on the MRTD's chip.   |
|-----|----------------------------------|--|
|     | Enrolment                        | The process of collecting biometric samples from a person and the subsequent preparation and storage of biometric reference templates representing that person's identity. [BIO]   |
| EAC | Extended Access<br>Control       | Security mechanism identified in [PKI] by which means the MTRD's chip (i) verifies the authentication of the inspection systems authorized to read the optional biometric reference data, (ii) controls the access to the optional biometric reference data and (iii) protects the confidentiality and integrity of the optional biometric reference data during their transmission to the inspection system by secure messaging. The Personalization Agent may use the same mechanism to authenticate themselves with Personalization Agent Authentication Private Key and to get write and read access to the logical MRTD and TSF data. |
| EIS | Extended<br>Inspection System    | The EIS in addition to the General Inspection System (GIS) (i) implements the Terminal Authentication Protocol and (ii) is authorized by the issuing State or Organization through the Document Verifier of the receiving State to read the sensitive biometric reference data.  |
|     | Forgery                          | Fraudulent alteration of any part of the genuine document, e.g. changes to the biographical data or the portrait. [SS]   |
| GIS | General<br>Inspection System     | The GIS is a Basic Inspection System (BIS) which implements additional the Chip Authentication Mechanism.  |
|     | Global<br>Interoperability       | The capability of inspection systems (either manual or automated) in different States throughout the world to exchange data, to process data received from systems in other States, and to utilize that data in inspection operations in their respective States. Global interoperability is a major objective of the standardized specifications for placement of both eye-readable and machine readable data in all MRTDs. [BIO]   |
|     | IC Dedicated<br>Support Software | That part of the IC Dedicated Software (refer to above) which provides functions after TOE Delivery. The usage of parts of the IC Dedicated Software might be restricted to certain phases.  |
|     | IC Dedicated Test<br>Software    | That part of the IC Dedicated Software (refer to above) which is used to test the TOE before TOE Delivery but which does not provide any functionality thereafter.   |
|     | Impostor                         | A person who applies for and obtains a document by assuming a false name and identity, or a person who alters his or her physical appearance to represent himself or herself as another person for the purpose of using that person's document. [SS]   |
|     | Improperly                       | A person who travels, or attempts to travel with: (a) an expired travel  |
|     | Documented person                | document or an invalid visa; (b) a counterfeit, forged or altered travel document or visa; (c) someone else's travel document or visa; or (d) no travel document or visa, if required. [BIO]   |
|     | Initialisation Data              | Any data defined by the TOE Manufacturer and injected into the non-volatile memory by the Integrated Circuits manufacturer (Phase 2). These data are for instance used for traceability and for IC identification as MRTD's material (IC identification data).   |
|     | Inspection                       | The act of a State examining an MRTD presented to it by a traveler (the MRTD holder) and verifying its authenticity. [BIO]   |
| IS  | Inspection system                | A technical system used by the border control officer of the receiving State (i) examining an MRTD presented by the traveller and verifying its authenticity and (ii) verifying the traveller as MRTD holder.  |
| IC  | Integrated circuit               | Electronic component(s) designed to perform processing and/or memory functions. The MRTD's chip is a integrated circuit.   |



|      | Integrity                             | Ability to confirm the MRTD and its data elements on the MRTD's chip have not been altered from that created by the issuing State or Organization   |
|------|---------------------------------------|---|
|      | Issuing<br>Organization               | Organization authorized to issue an official travel document (e.g. the United Nations Organization, issuer of the Laissez-passer). [LDS]  |
|      | Issuing State                         | The Country issuing the MRTD. [LDS]   |
| LDS  | Logical Data<br>Structure             | The collection of groupings of Data Elements stored in the optional capacity expansion technology [LDS]. The capacity expansion technology used is the MRTD's chip.   |
|      | Logical MRTD                          | Data of the MRTD holder stored according to the Logical Data Structure [LDS] as specified by ICAO on the contactless integrated circuit. It presents contactless readable data including (but not limited to) personal data of the MRTD holder (1) the digital Machine Readable Zone Data (digital MRZ data, EF.DG1), (2) the digitized portraits (EF.DG2), (3) the biometric reference data of finger(s) (EF.DG3) or iris image(s) (EF.DG4) or both and (4) the other data according to LDS (EF.DG5 to EF.DG16). |
|      | Logical travel document               | Data stored according to the Logical Data Structure as specified by ICAO in the contactless integrated circuit including (but not limited to) (1) data contained in the machine-readable zone (mandatory), (2) digitized photographic image (mandatory) and (3) fingerprint image(s) and/or iris image(s) (optional).   |
| MRTD |                                       | Official document issued by a State or Organization which is used by the holder for international travel (e.g. passport, visa, official document of identity) and which contains mandatory visual (eye readable) data and a separate mandatory data summary, intended for global use, reflecting essential data elements capable of being machine read. [LDS]   |
| MRV  | Machine readable<br>visa              | A visa or, where appropriate, an entry clearance (hereinafter collectively referred to as visas) conforming to the specifications contained herein, formulated to improve facilitation and enhance security for the visa holder. Contains mandatory visual (eye readable) data and a separate mandatory data summary capable of being machine read. The MRV is normally a label which is attached to a visa page in a passport. [LDS]   |
| MRZ  | Machine<br>Readable Zone              | Fixed dimensional area located on the front of the MRTD or MRP Data Page or, in the case of the TD1, the back of the MRTD, containing mandatory and optional data for machine reading using OCR methods. [LDS]  |
|      | Machine-verifiable biometrics feature | A unique physical personal identification feature (e.g. an iris pattern, fingerprint or facial characteristics) stored on a travel document in a form that can be read and verified by machine. [SS]  |
|      | MRTD<br>administrator                 | The Issuing State or Organization which is allowed to perform administrative commands (update data of the MRTD application, invalidation of the application) in the phase 4 Operational Use.  |
|      | MRTD application                      | Non-executable data defining the functionality of the operating system on the IC as the MRTD's chip. It includes: the file structure implementing the LDS [LDS],  - the definition of the User Data, but does not include the User Data itself (i.e. content of EF.DG1 to EF.DG14 and EF.DG16),  - the TSF Data including the definition the authentication data but except the authentication data itself.   |
|      | MRTD Basic<br>Access Control          | Mutual authentication protocol followed by secure messaging between the inspection system and the MRTD's chip based on MRZ information as key seed and access condition to data stored on MRTD's chip according to LDS.   |
|      | MRTD holder                           | The rightful holder of the MRTD for whom the issuing State or Organization personalized the MRTD.   |
|      | MRTD's Chip                           | A contactless integrated circuit chip complying with ISO/IEC 14443 and ICAOT, [10], p. 14. programmed according to the Logical Data Structure as specified by ICAOT, [10], p. 14.   |

|     | MRTD's chip<br>Embedded<br>Software                       | Software embedded in a MRTD's chip and not being developed by the IC Designer. The MRTD's chip Embedded Software is designed in Phase 1 and embedded into the MRTD's chip in Phase 2 of the TOE lifecycle.  |
|-----|---|---|
|     | Optional biometric reference data                         | Data stored for biometric authentication of the MRTD holder in the MRTD's chip as (i) encoded finger image(s) (EF.DG3) or (ii) encoded iris image(s) (EF.DG4) or (iii) both. Note that the European commission decided to use only finger print and not to use iris images as optional biometric reference data.  |
|     | Passive<br>authentication                                 | <ul> <li>verification of the digital signature of the Document Security Object</li> <li>comparison the hash values of the read LDS data fields with the hash values contained in the Document Security Object.</li> </ul>   |
|     | Personalization   | The process by which the portrait, signature and biographical data are applied to the document. [SS]  |
|     | Personalization<br>Agent                                  | The agent acting on the behalf of the issuing State or organisation to personalize the MRTD for the holder by (i) establishing the identity the holder for the biographic data in the MRTD, (ii) enrolling the biometric reference data of the MRTD holder i.e. the portrait, the encoded finger image(s) or (ii) the encoded iris image(s) and (iii) writing these data on the physical and logical MRTD for the holder. |
|     | Personalization<br>Agent<br>Authentication<br>Information | TSF data used for authentication proof and verification of the Personalization Agent.   |
|     | Personalization<br>Agent<br>Authentication<br>Key         | Symmetric cryptographic key used (i) by the Personalization Agent to prove their identity and get access to the logical MRTD according to the SFR FIA_UAU.4/BT FIA_UAU.6/BT and FIA_API.1/SYM_PT and (ii) by the MRTD's chip to verify the authentication attempt of a terminal as Personalization Agent according to the SFR FIA_UAU.4/MRTD, FIA_UAU.5/MRTD and FIA_UAU.6/MRTD.  |
|     | Physical travel document                                  | Travel document in form of paper, plastic and chip using secure printing to present data including (but not limited to):  |
|     |   | 1. biographical data,   |
|     |   | 2. data of the machine-readable zone,   |
|     |   | 3. photographic image and   |
|     |   | 4. other data.  |
|     | Pre-<br>personalization<br>Data                           | Any data that is injected into the non-volatile memory of the TOE by the MRTD Manufacturer (Phase 2) for traceability of non-personalized MRTD's and/or to secure shipment within or between life cycle phases 2 and 3. It contains (but is not limited to) the Personalization Agent Key Pair.   |
|     | Pre –personalized<br>MRTD's chip                          | MRTD's chip equipped with pre-personalization data.   |
| PIS | Primary<br>Inspection System                              | A inspection system that contains a terminal for the contactless communication with the MRTD's chip and does not implement the terminals part of the Basic Access Control Mechanism.  |
|     | Receiving State   | The Country to which the MRTD holder is applying for entry. [LDS]   |
|     | reference data  | Data enrolled for a known identity and used by the verifier to check the verification data provided by an entity to prove this identity in an authentication attempt.   |
|     | secondary image   | A repeat image of the holder's portrait reproduced elsewhere in the document by whatever means. [SS]  |
| 1   |   |   |



| 1.                                    |   |
|---------------------------------------|---|
| secure messaging<br>in encrypted mode | Secure messaging using encryption and message authentication code according to ISO/IEC 7816-4   |
| Skimming                              | Imitation of the inspection system to read the logical MRTD or parts of it via the contactless communication channel of the TOE without knowledge of the printed MRZ data.  |
| travel document                       | A passport or other official document of identity issued by a State or organization, which may be used by the rightful holder for international travel. [BIO]   |
| traveler                              | Person presenting the MRTD to the inspection system and claiming the identity of the MRTD holder.   |
| TSF data                              | Data created by and for the TOE, that might affect the operation of the TOE (CC part 1 [1 ]).   |
| Unpersonalized<br>MRTD                | MRTD material prepared to produce an personalized MRTD containing an initialised and pre-personalized MRTD's chip.  |
| User data                             | Data created by and for the user, that does not affect the operation of the TSF (CC part 1 [1 ]).   |
| Verification                          | The process of comparing a submitted biometric sample against the biometric reference template of a single enrolee whose identity is being claimed, to determine whether it matches the enrolee's template. [BIO] |
| verification data                     | Data provided by an entity in an authentication attempt to prove their identity to the verifier. The verifier checks whether the verification data match the reference data known for the claimed identity.       |

## 2. TOE DESCRIPTION

#### 2.1 TOE BOUNDARIES

Application note: The final product is a MRTD passport. A contactless integrated circuit connected to an antenna and capacitors are mounted on a plastic film. This inlay is then embedded in the coversheet or datapage of the MRTD passport and provides a contactless interface for the passport holder identification.

The Target of Evaluation (TOE) is the contactless integrated circuit chip of machine readable travel documents (MRTD's chip) programmed according to the Logical Data Structure [LDS] and [ASM] and providing:

- the Basic Access Control (BAC) according to the ICAO document [PKI]
- the Extended Access Control according to the BSI document [ASM]

Application note: Additionally to the [PP-MRTD-EAC] a set of administrative commands for the management of the product during the product life.

The TOE comprises of:

- the circuitry of the MRTD's chip (the integrated circuit, IC) with hardware for the contactless interface, e.g. antennae, capacitors,
- the IC Dedicated Software with the parts IC Dedicated Test Software and IC Dedicated Support Software,
- the IC Embedded Software (operating system),
- the MRTD application,
- the associated guidance documentation.

Application note: Components within the TOE boundary are refined in the following manner:

- the Integrated Circuit (IC) Infineon SLE66CLX800PE,
- the IC Dedicated Test Software.
- the IC Dedicated Support Software (Boot Rom Software, Mifare Operating System),
- the hardware for the contactless interface (e.g. antenna, capacitors),
- the eTravel EAC V1 64K Embedded Software (ES),
- the NVM Embedded Software.
- part of the MRTD Logical Data Structure,
- the guidance documentation of the eTravel EAC V1 64K product:
  - the administrator's guide (assurance family AGD-ADM),
  - o the user's guide (assurance family AGD-USR).

The eTravel EAC V1 64K Embedded Software (eTravel EAC V1 64K ES) is implemented in the ROM of the chip. This eTravel EAC V1 64K ES provides mechanisms to load executable code into the non-volatile-memory of the chip (EEPROM). These mechanisms are included in the TOE and are part of the evaluation.

The TOE is delivered to the Personalization Agent with data and guidance documentation in order to perform the personalization of the product. In addition the Personalization Key is delivered from the MRTD Manufacturer to the Personalization Agent or from the Personalization Agent to the MRTD Manufacturer.

#### 2.2 TOE INTENDED USAGE

State or organization issues MRTD to be used by the holder for international travel. The traveler presents a MRTD to the inspection system to prove his or her identity.

The MRTD in context of this security target contains:

- visual (eye readable) biographical data and portrait of the holder,
- a separate data summary (MRZ data) for visual and machine reading using OCR methods in the Machine readable zone (MRZ),
- data elements on the MRTD's chip according to [LDS] for contactless machine reading.

The authentication of the traveler is based on the possession of a valid MRTD personalized for a holder with the claimed identity as given on the biographical data page and biometrics using the reference data stored in the MRTD. The issuing State or Organization ensures the authenticity of the data of genuine MRTD's. The receiving State trusts a genuine MRTD of an issuing State or Organization.

For this security target the MRTD is viewed as unit of:

- the **physical MRTD** as travel document in form of paper, plastic and chip. It presents visual readable data including (but not limited to) personal data of the MRTD holder:
  - the biographical data on the biographical data page of the passport book,
  - o the printed data in the Machine-Readable Zone (MRZ),
  - o the printed portrait.
- the logical MRTD as data of the MRTD holder stored according to the Logical Data Structure [LDS]
  as specified by ICAO on the contactless integrated circuit. It presents contactless readable data
  including (but not limited to) personal data of the MRTD holder:
  - o the digital Machine Readable Zone Data (digital MRZ data, EF.DG1),
  - the digitized portraits (EF.DG2),
  - o the optional biometric reference data of finger(s) (EF.DG3) or iris image(s) (EF.DG4) or both
  - o the other data according to LDS (EF.DG5 to EF.DG16),
  - the Document Security Object (SOD).

The issuing State or Organization implements security features of the MRTD to maintain the authenticity and integrity of the MRTD and their data. The MRTD as the passport book and the MRTD's chip is uniquely identified by the document number.

The physical MRTD is protected by physical security measures (e.g. watermark on paper, security printing), logical (e.g. authentication keys of the MRTD's chip) and organizational security measures (e.g. control of materials, personalization procedures) [SS]. These security measures include the binding of the MRTD's chip to the passport book.

This ST assumes that the issuing State or Organization uses EF.DG3 and/or EF.DG4 and protects these data by means of Extended Access Control.

#### 2.3 IT FEATURES OF THE TOE

The logical MRTD is protected in authenticity and integrity by a digital signature created by the document signer acting for the issuing State or Organization and the security features of the MRTD's chip.

The ICAO defines the baseline security methods Passive Authentication and the optional advanced security methods Basic Access Control to the logical MRTD, Active Authentication of the MRTD's chip, Extended Access Control to and the Data Encryption of additional biometrics as optional security measure in the ICAO Technical report [PKI]. The Passive Authentication Mechanism and the Data Encryption are performed completely and independently of the TOE by the TOE environment.

This ST addresses the protection of the logical MRTD

- · in integrity by write-only-once access control and by physical means and
- in confidentiality by the Basic Access Control Mechanism and the Extended Access Control Mechanism.



The Basic Access Control is a security feature, which shall be supported by the TOE. The Basic Access Control mechanism checks that the inspection system has physical access to the MRTD's datapage. This is enforced by requiring the inspection system to derive the Document Basic Access keys  $K_{ENC}$  and  $K_{MAC}$  from the optically read MRZ (Machine Readable Zone). This protocol is also used to generate session keys  $KS_{ENC}$  and  $KS_{MAC}$  that are used to protect the confidentiality and integrity of the transmitted data by means of secure messaging [PKI], Annex E, and [LDS]. The BAC protocol can be seen from the following picture.

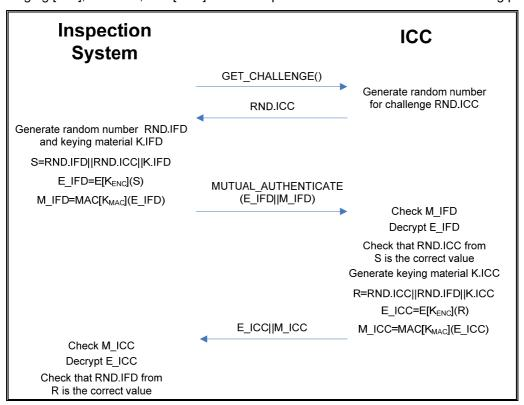


Figure 2-1. Basic Access Control Protocol

The ST requires the TOE to implement the Chip Authentication defined in [ASM]. The Chip Authentication provides evidence of the MRTD's chip authenticity and prevents data traces described in [PKI]. The Chip Authentication is provided by the following steps:

- the inspection system communicates by means of secure messaging established by Basic Access Control
- the inspection system reads and verifies by means of the Passive Authentication the authenticity of the MRTD's Chip Authentication Public Key using the Document Security Object
- the inspection system generates a ephemeral key pair
- the TOE and the inspection system agree on two session keys for secure messaging in ENC\_MAC mode according to the Diffie-Hellman Primitive
- the inspection system verifies by means of received message authentication codes whether the MRTD's chip was able or not to run this protocol properly (i.e. it could apply the Chip Authentication Private Key corresponding to the Chip Authentication Public Key for derivation of the session keys).

The Chip Aurhentication requires collaboration of the TOE environment.

The ST requires the TOE to implement the Extended Access Control as defined in [ASM]. The Extended Access Control consists of two parts:

- a Terminal Authentication Protocol to authenticate the inspection system as entity authorized by the Issuing State or Organization through the receiving state
- access control by the TOE to allow reading the sensitive biometric reference data only to successfully authenticated authorized inspection systems. It requires secure messaging established by the Chip Authentication Mechanism to protect the confidentiality and integrity of the sensitive

biometric reference data during transmission from the TOE to the inspection system. Therefore the Chip Authentication Mechanism must have been successfully executed before Terminal Authentication Protocol.

The CA and the TA protocols can be seen from the following figure and more detailed information can be found from [ASM]. When the Chip Authentication has been successfully performed secure messaging is restarted using new session keys  $KS_{CA\;ENC}$  and  $KS_{CA\;MAC}$  derived from K (see picture).

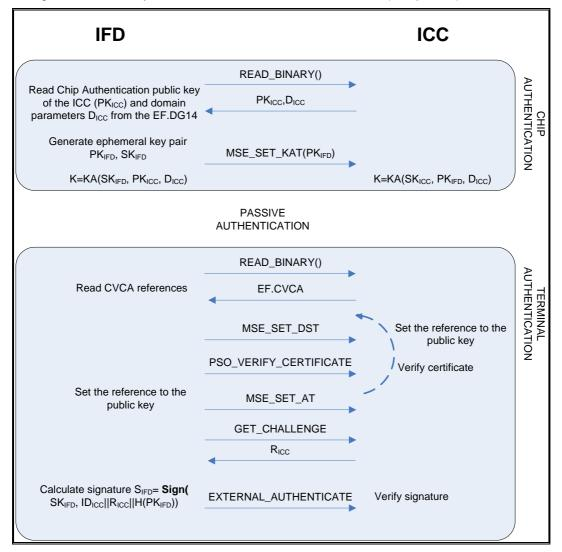


Figure 2-2. Extended Access Control Protocol

#### 2.4 SCOPE OF THE TOE

## 2.4.1 Physical scope of the TOE

Figure 2-3 displays a picture of the eTravel EAC V1 64K product embedded in the datapage of a MRTD.



Machine Readable Zone (MRZ)

Figure 2-3. Physical aspect of the TOE embedded in the MRTD environment

The physical scope of the TOE is represented by the guidance documentation and the eTravel EAC V1 64K product (see Figure 2-4 below), which comprises the plastic film with the antenna, capacitors and the chip.

The guidance documentation consists of user guide and administrator guide. The USER of the TOE is defined as the traveler and the inspection systems in the "Operational Use" phase. The administrator is defined as the passport Issuing State or Organization. So the personalization tasks and the TOE administration after personalisation are included in the administrator responsibilities. After issuance of the TOE to the passport holder, the TOE administrator could need to read traceability information of defect products.

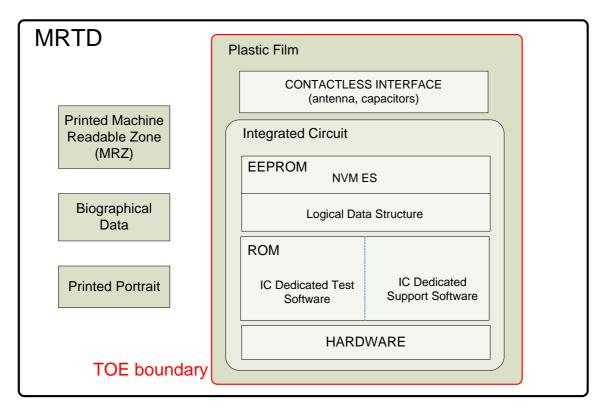


Figure 2-4. Physical structure of the TOE

## 2.4.2 Logical scope of the TOE

Figure 2-5 shows the logical file structure during operational use of the eTravel EAC V1 64K product.

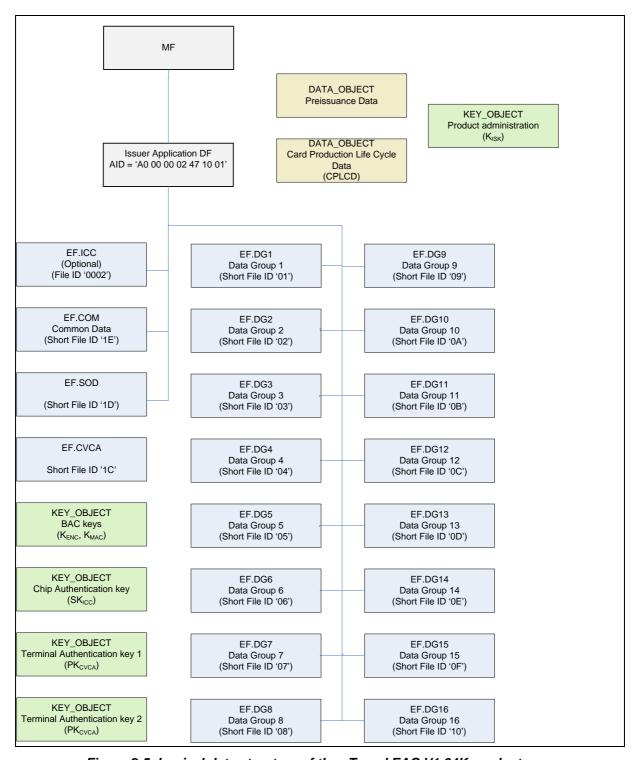


Figure 2-5. Logical data structure of the eTravel EAC V1 64K product

According to the issuing Organizations or States, some files are not mandatory (see Table 2-1 and [LDS]).

To allow confirmation of the authenticity and integrity of recorded details, an authenticity/Integrity object (Security Object Document) is recorded within a separate elementary file (EF.SOD). A *mandatory* Header and Data Group Presence Map are included within each implementation method, this information is stored in EF.COM.

| Data Group | Mandatory (M) / | Data Item |
|------------|-----------------|-----------|
|            | Optional (O)    |           |

| Detail (s) Recorded in MRZ of the MRTD    |  |  |  |  |  |
|---|--|--|--|--|--|
| 1   | М  | Machine Readable Zone (MRZ) Data                                       |  |  |  |
| Machine A                                 | Machine Assisted Identity Confirmation Detail (s) – Encoded Identification Feature (s) |  |  |  |  |
| 2   | М  | Global Interchange feature – Encoded Face                              |  |  |  |
| 3   | 0  | Additional Feature – Encoded Finger (s)                                |  |  |  |
| 4   | 0  | Additional Feature – Encoded Iris (s)                                  |  |  |  |
| Machine As                                | ssisted Identity Conf  | irmation Detail (s) - Displayed Identification Feature (s)             |  |  |  |
| 5 O Displayed Portrait                    |  |  |  |  |  |
| 6   | 0  | Reserved for future use  |  |  |  |
| 7   | 0  | Displayed Signature or Usual Mark                                      |  |  |  |
| Machin                                    | e Assisted Security  | Feature Verification – Encoded Security Feature (s)                    |  |  |  |
| 8   | 0  | Data Feature (s)   |  |  |  |
| 9   | 0  | Structure Feature (s)  |  |  |  |
| 10  | 0  | Substance Feature (s)  |  |  |  |
|   | Additional Personal Detail (s)   |  |  |  |  |
| 11 O Additional Personal Data Elements    |  |  |  |  |  |
| Additional Document Detail (s)            |  |  |  |  |  |
| 12  | 0  | Additional Document Data Elements                                      |  |  |  |
| Optional Detail (s)                       |  |  |  |  |  |
| 13  | 0  | Discretionary Data Element(s) defined by issuing State or Organization |  |  |  |
| Reserved for Future Use                   |  |  |  |  |  |
| 14  | 0  | Chip Authentication Public Key Info                                    |  |  |  |
| 15  | 0  | Active Authentication Public Key Info                                  |  |  |  |
| Person (s) to Notify                      |  |  |  |  |  |
| 16 O Person (s) to Notify Data Element(s) |  |  |  |  |  |

Table 2-1. Data Groups of the Issuer Application DF.

This ST assumes that the issuing State or Organization uses EF.DG3 and/or EF.DG4 and protects these data by means of extended access control. This implies that EF.DG14 is used.

#### 2.5 TOE LIFE-CYCLE

The TOE life cycle is described in terms of the four life cycle phases (figure 2-6).

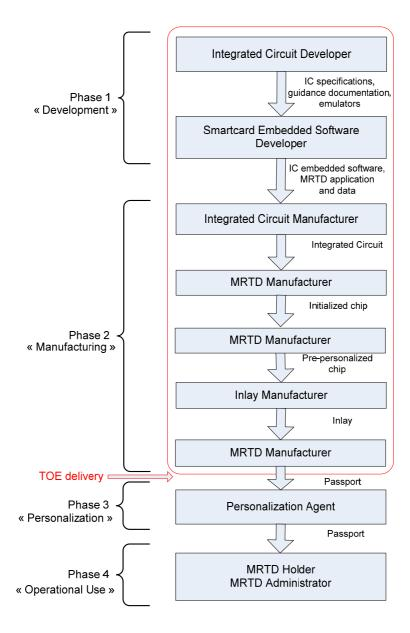


Figure 2-6. Life cycle phases

# Phase 1 "Development":

The TOE is developed in phase 1. The IC developer develops the integrated circuit, the IC Dedicated Software and the guidance documentation associated with these TOE components.

The Embedded Software developer uses the guidance documentation for the integrated circuit and the guidance documentation for relevant parts of the IC Dedicated Software and develops the IC Embedded Software (operating system), the MRTD application and the guidance documentation associated with these TOE components.

The manufacturing documentation of the IC including the IC Dedicated Software and the Embedded Software in the non-volatile non-programmable memories (ROM) is securely delivered to the IC manufacturer. The IC Embedded Software in the nonvolatile programmable memories, the MRTD application and the guidance documentation is securely delivered to the MRTD manufacturer.

#### Phase 2 "Manufacturing":

In a first step the TOE integrated circuit is produced containing the MRTD's chip Dedicated Software and the parts of the MRTD's chip Embedded Software in the nonvolatile non-programmable memories (ROM). The IC manufacturer writes the IC Identification Data onto the chip to control the IC as MRTD material during the IC manufacturing and the delivery process to the MRTD manufacturer. The IC is securely delivered from the IC manufacturer to the MRTD manufacturer.

The MRTD manufacturer has the following tasks:

- Intialization: adding the parts of the IC Embedded Software (NVM ES) to the EEPROM,
- Pre-personalization: creation of the MRTD application and equipping chip with Pre-personalization Data,
- **Inlay manufacturing:** packing the IC with hardware for the contactless interface.
- Book manufacturing: manufacturing the passport book.

The pre-personalized MRTD together with the IC Identifier is securely delivered from the MRTD manufacturer to the Personalization Agent. The MRTD manufacturer also provides the relevant parts of the guidance documentation to the Personalization Agent.

Application note: Inlay manufacturing can be done before Initialization, before Prepersonalization or before Book manufacturing. It is also possible that the Inlay manufacturer is different from the MRTD manufacturer. The chip is protected by the Manufacturer Key before Operational phase. The IC manufacturer writes Manufacturer Key to protect chip before Initialization. During the Initialization it is possible to change the Manufacturer Key for Prepersonalization. During the Pre-personalization it is possible to change the Manufacturer Key for Personalization. The Manufacturer Key is blocked after three unsuccessful authentication attempts. Moreover it is possible to check if even one unsuccessful authentication attempt has occurred.

#### Phase 3 "Personalization of the MRTD":

The personalization of the MRTD includes:

- the survey of the MRTD holder biographical data,
- the enrolment of the MRTD holder biometric reference data (i.e. the digitized portraits and the optional biometric reference data),
- the printing of the visual readable data onto the physical MRTD,
- the writing the TOE User Data and TSF Data into the logical MRTD,
- the writing the TSF Data into the logical MRTD and configuration of the TSF if necessary.

The step "writing the TOE User Data" is performed by the Personalization Agent and includes but is not limited to the creation of:

- the digital MRZ data (EF.DG1),
- the digitized portrait (EF.DG2),
- the Document security object (SOD).

The signing of the Document security object by the Document signer [PKI] finalizes the personalization of the genuine MRTD for the MRTD holder. The personalized MRTD (together with appropriate guidance for TOE use if necessary) is handed over to the MRTD holder for operational use.

#### Phase 4 "Operational Use"

The TOE is used as MRTD's chip by the traveler and the inspection systems in the "Operational Use" phase. The user data can be read according to the security policy of the Issuing State or Organization and used according to the security policy of the Issuing State but they can never be modified.

Application note: In this ST, the role of the Personalization Agents is strictly limited to the phase 3 Personalization. In the phase 4 Operational Use updating and addition of the data groups of the MRTD application is forbidden.

| Actors                               | Identification   |  |  |
|--------------------------------------|--|--|--|
| Integrated Circuit (IC) Developer    | Infineon   |  |  |
| Embedded Software Developer          | Gemalto  |  |  |
| Integrated Circuit (IC) Manufacturer | Infineon   |  |  |
| MRTD Manufacturer                    | Gemalto  |  |  |
| Inlay manufacturer                   | Gemalto or the agent who is acting on behalf of the MRTD Manufacturer  |  |  |
| Personalization Agent                | The agent who is acting on the behalf of the issuing State or Organization and personalize the MRTD for the holder by activities establishing the identity of the holder with biographic data. |  |  |
| MRTD Holder                          | The rightful holder of the MRTD for whom the issuing State or Organization personalizes the MRTD.  |  |  |

Table 2-2. Identification of the actors

# 3. TOE SECURITY ENVIRONMENT

#### 3.1 Assets

The assets to be protected by the TOE include the User Data on the MRTD's chip.

#### **D.LDS**: Logical MRTD Data

The logical MRTD data consists of the EF.COM, EF.DG1 to EF.DG16 (with different security needs) and the Document Security Object (EF.SOD) according to [LDS]. These data are user data of the TOE. The EF.COM lists the existing elementary files (EF) with the user data. The data groups EF.DG1 to EF.DG13 and EF.DG16 contain personal data of the MRTD holder. The Chip Authentication Public Key (EF.DG14) is used by the inspection system for the Chip Authentication. The Active Authentication Public Key (EF.DG15) is used by the inspection system for Passive Authentication of the logical MRTD.

Assets are exhaustively detailed in the following way:

- keys used for product administration and MRTD application,
- data refined in less-sensitive data (protected by BAC)
- sensitive data (protected by EAC when enabled) as proposed in [ASM].

#### D.LDS. KEYS: Keys

Keys are protected in integrity and confidentiality and they are TSF data.

| Key name  | Key<br>abbrev.       | Function   |  |  |  |
|---|----------------------|--|--|--|--|
| Manufacturer Key  | -                    | Product administration key   |  |  |  |
| Document Basic Access<br>Key for Encryption                   | K <sub>ENC</sub>     | Access Control to less-<br>sensitive data of the MRTD                                  |  |  |  |
| Document Basic Access<br>Key for MAC                          | K <sub>MAC</sub>     | application  |  |  |  |
| Document Basic Access<br>Session Key for<br>Encryption        | KS <sub>ENC</sub>    |  |  |  |  |
| Document Basic Access<br>Session Key for MAC                  | KS <sub>MAC</sub>    |  |  |  |  |
| Chip Authentication<br>Private Key                            | SK <sub>ICC</sub>    | Key used by TOE in Chip<br>Authentication to check<br>authenticity of the MRTD<br>chip |  |  |  |
| Chip Authentication<br>Session Key for<br>Encryption          | KS <sub>CA_ENC</sub> | Agreed keys as a result of Chip Authentication   |  |  |  |
| Chip Authentication<br>Session Key for MAC                    | KS <sub>CA_MAC</sub> |  |  |  |  |
| Country Verifying<br>Certification Authority<br>Public Key(s) | PK <sub>CVCA</sub>   | TOE starts certificate chain validation in Terminal Authentication by using this key   |  |  |  |

Table 3-1. Keys.

#### D.LDS.LESS\_SENS\_DATA: Less sensitive Data

All the less-sensitive data are protected in integrity and confidentiality.

| Data name                              | Data abbrev.          | Location                                 | Function   |  |  |
|--|-----------------------|--|--|--|--|
| eTravel EAC V1 64K administration data |                       |  |  |  |  |
| Card Production Life Cycle Data        | CPLCD                 | EEPROM Data Object and optionally EF.ICC | Unique identification of MRTD's chip (ES version, NVM ES version)                                    |  |  |
| MRTD applicative data                  | MRTD applicative data |  |  |  |  |
| Machine Readable Zone                  | MRZ                   | EF.DG1                                   | Reflects the entire content of the MRZ   |  |  |
| Encoded Face                           | -                     | EF.DG2                                   | Represents the globally interoperable biometric for machine assisted identity confirmation           |  |  |
| Security Object Document               | SOD                   | EF.SOD                                   | Contains the signatures used by the inspection system for Passive Authentication of the logical MRTD |  |  |
| Data Group Presence Map                | DGPM                  | EF.COM                                   | Contains the mandatory header and data group presence information                                    |  |  |
| Data Groups 5-16                       | DG5, DG6,<br>, DG16   | EF.DG5,<br>EF.DG6,,<br>EF.DG16           | See table 2-1  |  |  |

Table 3-2. Less-sensitive data.

Application note: As the CPLCD identifies uniquely the MRTD's chip, it is possible to trace the MRTD holder and realizing the threat T. CHIP\_ID, thus access to CPLCD is protected.

#### **D.LDS.SENS\_DATA**: Sensitive Data

All the sensitive data are protected in integrity and confidentiality.

| Data name                           | Data<br>abbrev. | Location | Function                                       |  |
|-------------------------------------|-----------------|----------|--|--|
| eTravel V1 64K management data      | , TSF data      |          |  |  |
| Life cycle status                   | LCS             | EEPROM   | Life cycle status                              |  |
| Send Sequence Counter               | SSC             | RAM      | Needed for secure messaging protocol           |  |
| Current Date                        | CD              | EEPROM   | Needed for Terminal<br>Authentication          |  |
| Trusted Point                       | TP              | EEPROM   | Needed for Terminal<br>Authentication          |  |
| BAC authentication attempts counter | BACAC           | EEPROM   | Protects BAC keys                              |  |
| ISK authentication attempts counter | ISKAC           | EEPROM   | Protects Initial Supplier Key K <sub>ISK</sub> |  |
| ISK authentication attempts status  | ISKS            | EEPROM   | Protects Initial Supplier Key K <sub>ISK</sub> |  |
| MRTD applicative data               |                 |          |  |  |
| Fingerprint                         | DG3             | EF.DG3   | Additional biometric reference data            |  |

| Data name    | Data<br>abbrev. | Location | Function                            |
|--------------|-----------------|----------|-------------------------------------|
| Encoded Iris | DG4             | EF.DG4   | Additional biometric reference data |

Table 3-3. Sensitive data

An additional asset is the following more general one:

#### D.MRTD: Authenticity of the MRTD's chip

The authenticity of the MRTD's chip personalized by the issuing State or Organization for the MRTD's holder is used by the traveler to authenticate himself as possessing a genuine MRTD.

#### 3.2 SUBJECTS

This security target considers the following subjects:

#### **MANUFACTURER:**

The generic term for the IC Manufacturer producing the integrated circuit and the MRTD Manufacturer completing the IC to the MRTD's chip. The Manufacturer is the default user of the TOE during the Phase 2 Manufacturing. The TOE does not distinguish between the users IC Manufacturer and MRTD Manufacturer using this role Manufacturer.

#### MRTD HOLDER:

The rightful holder of the MRTD for whom the issuing State or Organization personalize the MRTD.

#### TRAVELER:

Person presenting the MRTD to the inspection system and claiming the identity of the MRTD holder.

#### **PERSONALIZATION AGENT:**

The agent is acting on the behalf of the issuing State or Organization to personalize the MRTD for the holder by some or all of the following activities:

- establishing the identity of the holder for the biographic data in the MRTD
- enrolling the biometric reference data of the MRTD holder i.e. the portrait, the encoded finger image(s) and/or the encoded iris image(s)
- writing these data on the physical and logical MRTD for the holder as defined for global, international and national interoperability
- writing the initial TSF data
- signing the Document Security Object defined in [LDS].

#### INSPECTION\_SYSTEM (IS):

A technical system used by the border control officer of the receiving State (i) examining an MRTD presented by the traveler and verifying its authenticity and (ii) verifying the traveler as MRTD holder.

**The Basic Inspection System (BIS)** contains a terminal for the contactless communication with the MRTD's chip, implements the terminals part of the Basic Access Control Mechanism and gets the authorization to read the logical MRTD under the Basic Access Control by optical reading the printed data in the MRZ or other parts of the passport book providing this information.

**The General Inspection System (GIS)** is a Basic Inspection System which implements additionally the Chip Authentication Mechanism.

The Extended Inspection System (EIS) in addition to the General Inspection System

• implements the Terminal Authentication Protocol



• is authorized by the issuing State or Organization through the Document Verifier of the receiving State to read the sensitive biometric reference data.

The security attributes of the EIS are defined of the Inspection System Certificates.

#### TERMINAL:

A terminal is any technical system communicating with the TOE through the contactless interface.

#### ATTACKER:

A threat agent trying:

- to identify and to trace the movement of the MRTD's chip remotely (i.e. without knowing or optically reading the physical MRTD)
- to read or to manipulate the logical MRTD without authorization,
- to forge a genuine MRTD.

#### **COUNTRY VERIFYING CERTIFICATION AUTHORITY (CVCA):**

The Country Verifying Certification Authority (CVCA) enforces the privacy policy of the issuing Country or Organization with respect to the protection of sensitive biometric reference data stored in the MRTD. The CVCA represents the country specific root of the PKI of Inspection Systems and creates the Document Verifier Certificates within this PKI. The updates of the public key of the CVCA are distributed in form of Country Verifying CA Link-Certificates.

#### **DOCUMENT VERIFIER (DV):**

The Document Verifier (DV) enforces the privacy policy of the receiving Country with respect to the protection of sensitive biometric reference data to be handled by the Extended Inspection Systems. The Document Verifier manages the authorization of the Extended Inspection Systems for the sensitive data of the MRTD in the limits provided by the Issuing State or Organization in form of the Document Verifier Certificates.

#### 3.3 ASSUMPTIONS

The assumptions describe the security aspects of the environment in which the TOE will be used or is intended to be used.

#### A.PERS\_AGENT : Personalization of the MRTD's chip

The Personalization Agent ensures the correctness of (i) the logical MRTD with respect to the MRTD holder, (ii) the Document Basic Access Keys, (iii) the Chip Authentication Public Key (EF.DG14) if stored on the MRTD's chip, and (iv) the Document Signer Public Key Certificate (if stored on the MRTD's chip). The Personalization Agent signs the Document Security Object. The Personalization Agent bears the Personalization Agent Authentication to authenticate himself to the TOE by symmetric cryptographic mechanisms.

#### A.INSP\_SYS: Inspection Systems for global interoperability

The Inspection System is used by the border control officer of the receiving State

- i. examining an MRTD presented by the traveler and verifying its authenticity and
- ii. verifying the traveler as MRTD holder.

The Basic Inspection System for global interoperability

- i. includes the Country Signing Public Key and the Document Signer Public Key of each issuing State or Organization [PKI].
- ii. implements the terminal part of the Basic Access Control [PKI].



The Basic Inspection System reads the logical MRTD being under the Basic access Control and performs the Passive Authentication to verify the logical MRTD.

The General Inspection System in addition to the Basic Inspection System implements the Chip Authentication Mechanism. The General Inspection System verifies the authenticity of the MRTD's chip during inspection and establishes secure messaging with keys established by the Chip Authentication Mechanism.

The Extended Inspection System in addition to General Inspection System

- supports the Terminal Authentication protocol and
- ii. is authorized by the issuing State or Organization through the Document Verifier of the receiving State to read the sensitive biometric reference data.

#### A.SIGNATURE PKI: PKI for Passive Authentication

The issuing and receiving States or Organizations establish a public key infrastructure for passive authentication i.e. digital signature creation and verification for the logical MRTD. The issuing State or Organization runs a Certification Authority (CA). The CA

- i. securely generates, stores and uses the Country Signing CA Key pair
- ii. manages the MRTD's Chip Authentication Key Pairs.

The CA keeps the Country Signing CA Private Key secret and distributes the Country Signing CA Public Key to ICAO, all receiving States maintaining its integrity.

The Document Signer

- i. generates the Document Signer Key Pair
- ii. hands over the Document Signer Public Key to the CA for certification
- iii. keeps the Document Signer Private Key secret
- iv. uses securely the Document Signer Private Key for signing the Document Security Objects of the MRTDs.

The CA creates the Document Signer Certificates for the Document Signer Public Keys and distributes them to the receiving States and Organizations.

### A.AUTH\_PKI: PKI for Inspection Systems

The issuing and receiving States or Organizations establish a public key infrastructure for card verifiable certificates of the extended access control. The Country Verifying Certification Authorities, the Document Verifier and Extended Inspection Systems hold authentication key pairs and certificates for their public keys encoding the access control rights. The Country Verifying Certification Authorities of the issuing States or Organizations are signing the certificates of the Document Verifier and the Document Verifiers are signing the certificates of the Extended Inspection Systems of the receiving States or Organizations. The issuing States or Organizations distributes the public key of their Country Verifying Certification Authority to their MRTD's chip.

#### 3.4 THREATS

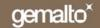
This section describes the threats to be averted by the TOE independently or in collaboration with its IT environment. These threats result from the TOE method of use in the operational environment and the assets stored in or protected by the TOE.

The TOE in collaboration with its IT environment shall avert the threats as specified below.

#### T.CHIP\_ID: Identification of MRTD's chip

An attacker trying to trace the movement of the MRTD by identifying remotely the MRTD's chip by establishing or listening a communication through the contactless communication interface. The attacker can not read optically and does not know in advance the physical MRTD data page.

#### T.SKIMMING: Skimming the logical MRTD



An attacker imitates the inspection system to read the logical MRTD or parts of it via the contactless communication channel of the TOE. The attacker can not read and does not know in advance the physical MRTD.

#### T.READ\_SENSITIVE\_DATA: Read the sensitive biometric reference data

An attacker with high attack potential knowing the Document Basic Access Keys is trying to gain the sensitive biometric reference data through the communication interface of the MRTD's chip.

The attack T.Read\_Sensitive\_Data is similar to the threat T.Skimming in respect of the attack path (communication interface) and the motivation (to get data stored on the MRTD's chip) but differs from those in the asset under the attack (sensitive biometric reference data vs. digital MRZ, digitized portrait and other data), the opportunity (i.e. knowing Document Basic Access Keys) and therefore the possible attack methods. Note, that the sensitive biometric reference data are stored only on the MRTD's chip as private sensitive personal data whereas the MRZ data and the portrait are visual readable on the physical MRTD as well.

#### T.FORGERY: Forgery of data on MRTD's chip

An attacker alters fraudulently the complete stored logical MRTD or any part of it including its security related data in order to impose on an inspection system by means of the changed MRTD holder's identity or biometric reference data.

This threat comprises several attack scenarios of MRTD forgery. The attacker may alter the biographical data on the biographical data page of the passport book, in the printed MRZ and in the digital MRZ to claim another identity of the traveler. The attacker may alter the printed portrait and the digitized portrait to overcome the visual inspection of the inspection officer and the automated biometric authentication mechanism by face recognition. The attacker may alter the biometric reference data to defeat automated biometric authentication mechanism of the inspection system. The attacker may combine data groups of different logical MRTD's to create a new forged MRTD, e.g. the attacker write the digitized portrait and optional biometric reference data of finger read from the logical MRTD of a traveler into an other MRTD's chip leaving their digital MRZ unchanged to claim the identity of the holder this MRTD. The attacker may also copy the complete unchanged logical MRTD in another contactless chip.

#### T.COUNTERFEIT: MRTD's chip

An attacker with high attack potential produces an unauthorized copy or reproduction of a genuine MRTD's chip to be used as part of a counterfeit MRTD. This violates the authenticity of the MRTD's chip used for authentication of a traveler by possession of a MRTD.

The attacker may generate a new data set or extract completely or partially the data from a genuine MRTD's chip and copy them on another appropriate chip to imitate this genuine MRTD's chip.

#### T.ABUSE\_FUNC: Abuse of Functionality

An attacker may use functions of the TOE which shall not be used in TOE operational phase in order (i) to manipulate User Data, (ii) to manipulate (explore, bypass, deactivate or change) security features or functions of the TOE or (iii) to disclose or to manipulate TSF Data.

This threat addresses the misuse of the functions for the initialization and the personalization in the operational state after delivery to MRTD holder.

#### T.INFORMATION\_LEAKAGE : Information Leakage from MRTD's chip

An attacker may exploit information which is leaked from the TOE during its usage in order to disclose confidential TSF data. The information leakage may be inherent in the normal operation or caused by the attacker.

Leakage may occur through emanations, variations in power consumption, I/O characteristics, clock frequency, or by changes in processing time requirements. This leakage may be interpreted as a covert channel transmission but is more closely related to measurement of operating parameters, which may be derived either from measurements of the contactless interface (emanation) or direct measurements (by contact to the chip still available even for a contactless chip) and can then be related to the specific operation being performed. Examples are the Differential Electromagnetic Analysis (DEMA) and the



Differential Power Analysis (DPA). Moreover the attacker may try actively to enforce information leakage by fault injection (e.g. Differential Fault Analysis).

#### T.PHYS\_TAMPER : Physical Tampering

An attacker may perform physical probing of the MRTD's chip in order (i) to disclose TSF Data, or (ii) to disclose/reconstruct the MRTD's chip Embedded Software. An attacker may physically modify the MRTD's chip in order to (i) modify security features or functions of the MRTD's chip, (ii) modify security functions of the MRTD's chip Embedded Software, (iii) to modify User Data or (iv) to modify TSF data.

The physical tampering may be focused directly on the disclosure or manipulation of TOE User Data (e.g. the biometric reference data for the inspection system) or TSF Data (e.g. authentication key of the MRTD's chip) or indirectly by preparation of the TOE to following attack methods by modification of security features (e.g. to enable information leakage through power analysis). Physical tampering requires direct interaction with the MRTD's chip internals. Techniques commonly employed in IC failure analysis and IC reverse engineering efforts may be used. Before that hardware security mechanisms and layout characteristics need to be identified. Determination of software design including treatment of User Data and TSF Data may also be a prerequisite. The modification may result in the deactivation of a security function. Changes of circuitry or data can be permanent or temporary.

#### **T.MALFUNCTION**: Malfunction due to Environmental Stress

An attacker may cause a malfunction of TSF or of the MRTD's chip Embedded Software by applying environmental stress in order to (i) deactivate or modify security features or functions of the TOE or (ii) circumvent, deactivate or modify security functions of the MRTD's chip Embedded Software.

This may be achieved e.g. by operating the MRTD's chip outside the normal operating conditions, exploiting errors in the MRTD's chip Embedded Software or misuse of administration function. To exploit this an attacker needs information about the functional operation.

#### 3.5 ORGANIZATIONAL SECURITY POLICIES

The TOE shall comply to the following organization security policies (OSP) as security rules, procedures, practices, or guidelines imposed by an organization upon its operations (see CC part 1, sec. 3.2).

#### P.MANUFACT: Manufacturing of the MRTD's chip

The IC Manufacturer and MRTD Manufacturer ensure the quality and the security of the manufacturing process and control the MRTD's material in the Phase 2 Manufacturing. The Initialization Data are written by the IC Manufacturer to identify the IC uniquely. The MRTD Manufacturer writes the Prepersonalization Data which contains at least the Personalization Agent Key.

#### P.PERSONALIZATION: Personalization of the MRTD by issuing State or Organization only

The issuing State or Organization guarantees the correctness of the biographical data, the printed portrait and the digitized portrait, the biometric reference data and other data of the logical MRTD with respect to the MRTD holder. The personalization of the MRTD for the holder is performed by an agent authorized by the issuing State or Organization only.

#### P.PERSONAL\_DATA: Personal data protection policy

The biographical data and their summary printed in the MRZ and stored on the MRTD's chip (EF.DG1), the printed portrait and the digitized portrait (EF.DG2), the biometric reference data of finger(s) (EF.DG3), the biometric reference data of iris image(s) (EF.DG4) and data according to LDS (EF.DG5 to EF.DG13, EF.DG16) stored on the MRTD's chip are personal data of the MRTD holder. These data groups are intended to be used only with agreement of the MRTD holder i.e. if the MRTD is presented to an inspection system. Additional to the Basic Access Control Authentication defined by ICAO in [PKI] the MRTD's chip shall protect the confidentiality and integrity of the personal data during transmission to the General Inspection System after Chip authentication.

#### P.SENSITIVE\_DATA: Privacy of sensitive biometric reference data

The biometric reference data of finger(s) (EF.DG3) and iris image(s) (EF.DG4) are sensitive private personal data of the MRTD holder. The sensitive biometric reference data can be used only by inspection systems which are authorized for this access at the time the MRTD is presented to the inspection system. The issuing State or Organization authorizes the Document Verifiers of the receiving States to manage the authorization of inspection systems within the limits defined by the Document Verifier Certificate.

Page : 33/99

# 4. SECURITY OBJECTIVES

This chapter describes the security objectives for the TOE and the security objectives for the TOE environment. The security objectives for the TOE environment are separated into security objectives for the development and production environment and security objectives for the operational environment.

#### 4.1 SECURITY OBJECTIVES FOR THE TOE

This section describes the security objectives for the TOE addressing the aspects of identified threats to be countered by the TOE and organizational security policies to be met by the TOE.

#### OT.AC\_PERS: Access Control for Personalization of logical MRTD

The TOE must ensure that the logical MRTD data groups EF.DG1 to EF.DG16, the Document Security Object according to [LDS] and the TSF data can be written by authorized Personalization Agents only. The logical MRTD data in EF.DG1 to EF.DG16 and the TSF data may be written only during and can not be changed after its personalization. The Document Security Object can be updated by authorized Personalization Agents if data in the data groups EF.DG 3 to EF.DG16 are added.

Application note: This ST specify that in the phase 4 Operational Use updating and addition of the data groups of the MRTD application are forbidden.

#### OT.DATA\_INT : Integrity of personal data

The TOE must ensure the integrity of the logical MRTD stored on the MRTD's chip against physical manipulation and unauthorized writing. The TOE must ensure the integrity of the logical MRTD data during their transmission to the General Inspection System after Chip Authentication.

#### OT.DATA CONF: Confidentiality of personal data

The TOE must ensure the confidentiality of the data in EF.DG1, EF.DG2 and EF.DG5 to EF.DG16 and the Document Security Object of the logical MRTD by granting read access to terminals successfully authenticated by as (i) Personalization Agent or (ii) Basic Inspection System or (iii) Extended Inspection System. The TOE implements the Basic Access Control as defined by ICAO [PKI] and enforce Basic Inspection System to authenticate itself by means of the Basic Access Control based on knowledge of the Document Basic Access Key. The TOE must ensure the confidentiality of the logical MRTD data during their transmission to the General Inspection System after Chip Authentication.

#### OT.SENS\_DATA\_CONF: Confidentiality of sensitive biometric reference data

The TOE must ensure the confidentiality of the sensitive biometric reference data (EF.DG3 and EF.DG4) by granting read access only to authorized inspection systems. The authorization of the inspection system is drawn from the Inspection System Certificate used for the successful authentication and shall be a non-strict subset of the authorization defined in the Document Verifier Certificate in the certificate chain to the Country Verifier Certification Authority of the issuing State or Organization. The TOE must ensure the confidentiality of the logical MRTD data during their transmission to the Extended Inspection System. The confidentiality of the sensitive biometric reference data shall be protected against attacks with high attack potential.

#### OT.IDENTIFICATION: Identification and Authentication of the TOE

The TOE must provide means to store IC Identification Data in its non-volatile memory. The IC Identification Data must provide a unique identification of the IC during Phase 2 "Manufacturing" and Phase 3 "Personalization of the MRTD". If the TOE is configured for use with Basic Inspection Terminals only in Phase 4 "Operational Use" the TOE shall identify themselves only to a successful authenticated Basic Inspection System or Personalization Agent.

#### OT.CHIP\_AUTH\_PROOF: Proof of MRTD's chip authenticity

The TOE must support the General Inspection Systems to verify the identity and authenticity of the MRTD's chip as issued by the identified issuing State or Organization by means of the Chip Authentication as defined in [ASM]. The authenticity proof provided by MRTD's chip shall be protected against attacks with high attack potential.

The following TOE security objectives address the protection provided by the MRTD's chip independent on the TOE environment.

#### OT.PROT\_ABUSE\_FUNC : Protection against Abuse of Functionality

The TOE must prevent that functions of the TOE which may not be used after TOE Delivery can be abused in order:

- to disclose critical User Data,
- to manipulate critical User Data of the Smartcard Embedded Software,
- to manipulate Soft-coded Smartcard Embedded Software,
- to bypass, deactivate, change or explore security features or functions of the TOE.

Details of the relevant attack scenarios depend, for instance, on the capabilities of the Test Features provided by the IC Dedicated Test Software which are not specified here.

Application note: The executable code (called NVM ES in this document for Non Volatile Memory Embedded Software) could be loaded to rectify potential problems in the eTravel EAC V1 64K ES and/or to add functionalities. After loading, a lock mechanism forbids any modification of the NVM ES.

#### OT.PROT INF LEAK: Protection against Information Leakage

The TOE must provide protection against disclosure of confidential TSF data stored and/or processed in the MRTD's chip:

- by measurement and analysis of the shape and amplitude of signals or the time between events found by measuring signals on the electromagnetic field, power consumption, clock, or I/O lines.
- by forcing a malfunction of the TOE and/or
- by a physical manipulation of the TOE.

### OT.PROT\_PHYS\_TAMPER : Protection against Physical Tampering

The TOE must provide protection of the confidentiality and integrity of the User Data, the TSF Data, and the MRTD's chip Embedded Software. This includes protection against attacks with high attack potential by means of:

- measuring through galvanic contacts which is direct physical probing on the chips surface except on pads being bonded (using standard tools for measuring voltage and current) or
- measuring not using galvanic contacts but other types of physical interaction between charges (using tools used in solid-state physics research and IC failure analysis),
- manipulation of the hardware and its security features, as well as,
- controlled manipulation of memory contents (User Data, TSF Data)
   with a prior
- reverse-engineering to understand the design and its properties and functions.

#### OT.PROT\_MALFUNCTION: Protection against Malfunctions

The TOE must ensure its correct operation. The TOE must prevent its operation outside the normal operating conditions where reliability and secure operation has not been proven or tested. This is to prevent errors. The environmental conditions may include external energy (esp. electromagnetic) fields, voltage (on any contacts), clock frequency, or temperature.



#### 4.2 SECURITY OBJECTIVES FOR THE ENVIRONMENT

### 4.2.1 Security Objectives for the Development and Manufacturing Environment

#### **OD.ASSURANCE**: Assurance Security Measures in Development and Manufacturing Environment

The developer and manufacturer ensure that the TOE is designed and fabricated so that it requires a combination of complex equipment, knowledge, skill, and time to be able to derive detailed design information or other information which could be used to compromise security through attack. This includes the use of the Initialization Data for unique identification of the TOE and the pre-personalization of the TOE including the writing of the Personalization Agent Authentication key(s). The developer provides necessary evaluation evidence that the TOE fulfils its security objectives and is resistant against obvious penetration attacks with high attack potential.

#### **OD.MATERIAL**: Control over MRTD Material

The IC Manufacturer, the MRTD Manufacturer and the Personalization Agent must control all materials, equipment and information to produce, to initialize, to pre-personalize genuine MRTD materials and to personalize authentic MRTD in order to prevent counterfeit of MRTD using MRTD materials.

## 4.2.2 Security Objectives for the Operational Environment

#### **Issuing State or Organization**

The Issuing State or Organization will implement the following security objectives of the TOE environment.

#### **OE.PERSONALIZATION: Personalization of logical MRTD**

The issuing State or Organization must ensure that the Personalization Agents acting on behalf of the issuing State or Organization (i) establish the correct identity of the holder and create biographic data for the MRTD, (ii) enrol the biometric reference data of the MRTD holder i.e. the portrait, the encoded finger image(s) and/or the encoded iris image(s) and (iii) personalize the MRTD for the holder together with the defined physical and logical security measures to protect the confidentiality and integrity of these data.

#### OE.PASS\_AUTH\_SIGN: Authentication of logical MRTD by Signature

The Issuing State or Organization must (i) generate a cryptographic secure Country Signing Key Pair, (ii) ensure the secrecy of the Country Signing Private Key and sign Document Signer Certificates in a secure operational environment, and (iii) distribute the Certificate of the Country Signing Public Key to receiving States and organizations maintaining its authenticity and integrity. The Issuing State or organization must (i) generate a cryptographic secure Document Signing Key Pair and ensure the secrecy of the Document Signer Private Keys, (ii) sign Document Security Objects of genuine MRTD in a secure operational environment only and (iii) distribute the Certificate of the Document Signing Public Key to receiving States and Organizations. The digital signature in the Document Security Object relates to all data in the data in EF.DG1 to EF.DG16 if stored in the LDS according to [LDS].

#### **OE.AUTH KEY MRTD: MRTD Authentication Key**

The issuing State or Organization has to establish the necessary public key infrastructure in order to (i) generate the MRTD's Chip Authentication Key Pair, (ii) sign and store the Chip Authentication Public Key in the Chip Authentication Public Key data in EF.DG14 and (iii) support inspection systems of receiving States or Organizations to verify the authenticity of the MRTD's chip used for genuine MRTD by certification of the Chip Authentication Public Key by means of the Document Security Object.

#### OE.AUTHORIZ\_SENS\_DATA: Authorization for Use of Sensitive Biometric Reference Data

The issuing State or Organization has to establish the necessary public key infrastructure in order to limit the access to sensitive biometric reference data of MRTD's holders to authorized receiving States or Organizations. The Country verifying Certification Authority of the issuing State or Organization generates card verifiable Document Verifier Certificates for the authorized Document Verifier only.



#### **Receiving State or organization**

The Receiving State or Organization will implement the following security objectives of the TOE environment.

#### OE.EXAM\_MRTD : Examination of the MRTD passport book

The inspection system of the receiving State must examine the MRTD presented by the traveler to verify its authenticity by means of the physical security measures and to detect any manipulation of the physical MRTD. The Basic Inspection System for global interoperability (i) includes the Country Signing Public Key and the Document Signer Public Key of each issuing State or Organization, and (ii) implements the terminal part of the Basic Access Control [PKI]. Additionally General Inspection Systems and Extended Inspection Systems perform the Chip Authentication Protocol to verify the Authenticity of the presented MRTD's chip.

#### **OE.PASSIVE AUTH VERIF: Verification by Passive Authentication**

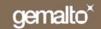
The border control officer of the Receiving State uses the inspection system to verify the traveler as MRTD holder. The inspection systems must have successfully verified the signature of Document Security Objects and the integrity data elements of the logical MRTD before they are used. The receiving States and organizations must manage the Country Signing Public Key and the Document Signing Public Key maintaining their authenticity and availability in all inspection systems.

#### OE.PROT\_LOGICAL\_MRTD : Protection of data of the logical MRTD

The inspection system of the receiving State or Organization ensures the confidentiality and integrity of the data read from the logical MRTD. The inspection system will prevent eavesdropping to their communication with the TOE before secure messaging is successfully established based on the Chip Authentication Protocol.

#### OE.EXT\_INSP\_SYSTEMS: Authorization of Extended Inspection Systems

The Document Verifier of receiving States or Organizations authorize Extended Inspection Systems by creation of Inspection System Certificates for access to sensitive biometric reference data of the logical MRTD. The Extended Inspection System authenticates themselves to the MRTD's chip for access to the sensitive biometric reference data with its private Terminal Authentication Key and its Inspection System Certificate.



# 5. IT SECURITY REQUIREMENTS

#### 5.1 EXTENDED COMPONENTS DEFINITION

This ST uses components defined as extensions to CC part 2. Some of these components are defined in protection profile [PP-SC], other components are defined in the protection profile [PP-MRTD-EAC].

## 5.1.1 Definition of the Family FAU\_SAS

To define the security functional requirements of the TOE a sensitive family (FAU\_SAS) of the Class FAU (Security Audit) is defined here. This family describes the functional requirements for the storage of audit data. It has a more general approach than FAU\_GEN, because it does not necessarily require the data to be generated by the TOE itself and because it does not give specific details of the content of the audit records.

The family "Audit data storage (FAU\_SAS)" is specified as follows.

#### FAU SAS Audit data storage

Family behaviour

This family defines functional requirements for the storage of audit data.

Component leveling



FAU\_SAS.1 Requires the TOE to provide the possibility to store audit data.

Management: FAU\_SAS.1

There are no management activities foreseen.

Audit: FAU\_SAS.1

There are no actions defined to be auditable.

FAU\_SAS.1 Audit storage

Hierarchical to: No other components.

FAU\_SAS.1.1 The TSF shall provide [assignment: authorized users] with the capability to

store [assignment: list of audit information] in the audit records.

Dependencies: No dependencies.

## 5.1.2 Definition of the Family FCS\_RND

To define the IT security functional requirements of the TOE an additional family (FCS\_RND) of the Class FCS (cryptographic support) is defined here.

This family describes the functional requirements for random number generation used for cryptographic purposes. The component FCS\_RND is not limited to generation of cryptographic keys as the component FCS\_CKM.1 is. The similar component FIA\_SOS.2 is intended for non-cryptographic use.

The family "Generation of random numbers (FCS\_RND)" is specified as follows.

#### FCS\_RND Generation of random numbers

#### Family behaviour

This family defines quality requirements for the generation of random numbers which are intended to be used for cryptographic purposes.

Component leveling:

FCS\_RND Generation of random numbers 1

FCS\_RND.1 Generation of random numbers requires that random numbers meet a

defined quality metric.

Management: FCS\_RND.1

There are no management activities foreseen.

Audit: FCS RND.1

There are no actions defined to be auditable.

FCS\_RND.1 Quality metric for random numbers

Hierarchical to: No other components.

FCS\_RND.1.1 The TSF shall provide a mechanism to generate random numbers that meet

[assignment: a defined quality metric].

Dependencies: No dependencies.

#### 5.1.3 Definition of the Family FIA\_API

To describe the IT security functional requirements of the TOE an additional family (FIA\_API) of the Class FIA (Identification and authentication) is defined here. This family describes the functional requirements for the proof of a claimed identity for the authentication verification by an external entity where the other families of the class FIA address the verification of the identity of an external entity.

Application note: This security target uses this SFR for the TOE for the Chip Authentication mechanisms.

## FIA\_API Authentication Proof of Identity

Family behaviour

This family defines functions provided by the TOE to prove their identity and to be verified by an external entity in the TOE IT environment.

Component leveling:

FIA\_API Authentication Proof of Identity 1

FIA\_API.1 Authentication Proof of Identity.

Management: FIA\_API.1

The following actions could be considered for the management functions in FMT: Management of authentication information used to prove the claimed

identity.

Audit: There are no actions defined to be auditable.

FIA\_API.1 Authentication Proof of Identity

Hierarchical to: No other components.

FIA\_API.1.1 The TSF shall provide a [assignment: authentication mechanism] to prove

the identity of the [assignment: authorized user or rule].

Dependencies: No dependencies.

## 5.1.4 Definition of the Family FMT\_LIM

The family FMT\_LIM describes the functional requirements for the Test Features of the TOE. The new functional requirements were defined in the class FMT because this class addresses the management of functions of the TSF. The examples of the technical mechanism used in the TOE show that no other class is appropriate to address the specific issues of preventing the abuse of functions by limiting the capabilities of the functions and by limiting their availability.

The family "Limited capabilities and availability (FMT\_LIM)" is specified as follows.

#### FMT\_LIM Limited capabilities and availability

Family behaviour

This family defines requirements that limit the capabilities and availability of functions in a combined manner. Note that FDP\_ACF restricts the access to functions whereas the Limited capability of this family requires the functions themselves to be designed in a specific manner.

### Component leveling:



FMT\_LIM.1 Limited capabilities requires that the TSF is built to provide only the

capabilities (perform action, gather information) necessary for its genuine

purpose.

FMT\_LIM.2 Limited availability requires that the TSF restrict the use of functions (refer

to Limited capabilities (FMT\_LIM.1)). This can be achieved, for instance, by removing or by disabling functions in a specific phase of the TOE's life-

cycle.

Management: FMT\_LIM.1, FMT\_LIM.2

There are no management activities foreseen.

Audit: FMT\_LIM.1, FMT\_LIM.2

There are no actions defined to be auditable.

To define the IT security functional requirements of the TOE an additional family (FMT\_LIM) of the Class FMT (Security Management) is defined here. This family describes the functional requirements for the Test Features of the TOE. The new functional requirements were defined in the class FMT because this class addresses the management of functions of the TSF. The examples of the technical mechanism used in the TOE show that no other class is appropriate to address the specific issues of preventing the abuse of functions by limiting the capabilities of the functions and by limiting their availability.

The TOE Functional Requirement "Limited capabilities (FMT\_LIM.1)" is specified as follows.

FMT\_LIM.1 Limited capabilities

Hierarchical to: No other components.

FMT\_LIM.1.1 The TSF shall be designed in a manner that limits their capabilities so that

in conjunction with "Limited availability (FMT\_LIM.2)" the following policy is

enforced [assignment: Limited capability and availability policy].

Dependencies: FMT\_LIM.2 Limited availability.

The TOE Functional Requirement "Limited availability (FMT\_LIM.2)" is specified as follows.

FMT\_LIM.2 Limited availability

Hierarchical to: No other components.

FMT\_LIM.2.1 The TSF shall be designed in a manner that limits their availability so that in

conjunction with "Limited capabilities (FMT\_LIM.1)" the following policy is

enforced [assignment: Limited capability and availability policy].

Dependencies: FMT\_LIM.1 Limited capabilities.

## 5.1.5 Definition of the Family FPT\_EMSEC

The sensitive family FPT\_EMSEC (TOE Emanation) of the Class FPT (Protection of the TSF) is defined here to describe the IT security functional requirements of the TOE.

The TOE shall prevent attacks against the TOE and other secret data where the attack is based on external observable physical phenomena of the TOE. Examples of such attacks are evaluation of TOE's electromagnetic radiation, simple power analysis (SPA), differential power analysis (DPA), timing attacks, etc. This family describes the functional requirements for the limitation of intelligible emanations which are not directly addressed by any other component of CC part 2 [CC-2].

The family "TOE Emanation (FPT\_EMSEC)" is specified as follows.

Family behaviour

This family defines requirements to mitigate intelligible emanations.

Component levelling:

FPT\_EMSEC TOE emanation 1

FPT\_EMSEC.1 TOE emanation has two constituents:

FPT\_EMSEC.1.1 Limit of Emissions requires to not emit intelligible emissions enabling access to TSF data or user data.

FPT\_EMSEC.1.2 Interface Emanation requires to not emit interface emanation enabling access to TSF data or user data.

Management: FPT\_EMSEC.1

There are no management activities foreseen.

Audit: FPT\_EMSEC.1

There are no actions defined to be auditable.

**FPT EMSEC.1 TOE Emanation** 

Hierarchical to: No other components.

FPT\_EMSEC.1.1 The TOE shall not emit [assignment: types of emissions] in excess of

[assignment: specified limits] enabling access to [assignment: list of types of

TSF data] and [assignment: list of types of user data].

FPT\_EMSEC.1.2 The TSF shall ensure [assignment: type of users] are unable to use the

following interface [assignment: type of connection] to gain access to [assignment: list of types of TSF data] and [assignment: list of types of user

data].

Dependencies: No other components.

### 5.2 SECURITY FUNCTIONAL REQUIREMENTS FOR THE TOE

This section on security functional requirements for the TOE is divided into sub-section following the main security functionality.

# 5.2.1 Class FAU Security Audit (FAU)

The TOE shall meet the requirement "Audit storage (FAU\_SAS.1)" as specified below (Common Criteria Part 2).

# FAU\_SAS.1 Audit storage

**FAU\_SAS.1.1** The TSF shall provide the Manufacturer with the capability to store the IC Identification Data (CPLCD) in the audit records.

# 5.2.2 Class Cryptographic Support (FCS)

The Table below provides an overview on the cryptographic mechanisms used.

| Name  | SFR for the TOE  |                    | Algorithms and key sizes according to [PKI], Annex E, and [ASM]                                      |
|---|--|--------------------|--|
| Symmetric Authentication<br>Mechanism for Initialization,<br>Pre-personalization and<br>Personalization | FCS_CKM.1.1/KDF_MRTD FCS_CKM.4.1/MRTD FCS_COP.1.1/SHA_MRTD-1 FCS_COP.1.1/TDES_MRTD FCS_COP.1.1/MAC_MRTD FCS_RND.1.1/MRTD | FCS_COP.1.1/SHA_BT | Triple-DES, 112 bits keys,<br>Retail-MAC, 112 bits keys<br>SHA-1,<br>BAC Key Derivation<br>Mechanism |
| Basic Access Control<br>Authentication Mechanism  | FCS_CKM.1.1/KDF_MRTD FCS_CKM.4.1/MRTD FCS_COP.1.1/SHA_MRTD-1 FCS_COP.1.1/TDES_MRTD FCS_COP.1.1/MAC_MRTD FCS_RND.1.1/MRTD |                    | Triple-DES, 112 bits keys,<br>Retail-MAC, 112 bits keys<br>SHA-1,<br>BAC Key Derivation<br>Mechanism |

| Name                     | SFR for the TOE        | SFR for the TOE<br>environment (terminal) | Algorithms and key sizes according to [PKI], Annex E, and [ASM] |
|--------------------------|------------------------|---|---|
|                          |                        | FCS_CKM.1.1/PKI                           |   |
|                          | FCS_CKM.1.1/KDF_MRTD   | FCS_CKM.1.1/KDF_BT                        | Triple-DES, 112 bits keys,                                      |
|                          | FCS_CKM.1.1/DH_MRTD-1  | FCS_CKM.4.1/BT                            | Retail-MAC, 112 bits keys                                       |
|                          | FCS_CKM.1.1/DH_MRTD-2  | FCS_COP.1.1/CERT_SIGN                     | SHA-1,  |
|                          | FCS_CKM.4.1/MRTD       | FCS_COP.1.1/SHA_BT                        | SHA-224,  |
|                          | FCS_COP.1.1/SHA_MRTD-1 | FCS_COP.1.1/ENC_BT                        | SHA-256,  |
|                          | FCS_COP.1.1/SHA_MRTD-2 | FCS_COP.1.1/MAC_BT                        | SHA-384   |
| Extented Access Control  | FCS_COP.1.1/SHA_MRTD-3 | FCS_RND.1.1/BT                            | BAC Key Derivation Mechanism,                                   |
| Authentication Mechanism | FCS_COP.1.1/SHA_MRTD-4 | FCS_CKM.1.1/DH_GIS-1                      | RSA, 1536 and 2048 bits   |
|                          | FCS_COP.1.1/TDES_MRTD  | FCS_CKM.1.1/DH_GIS-2                      | keys  |
|                          | FCS_COP.1.1/MAC_MRTD   | FCS_COP.1.1/SHA_GIS-1                     | ECDSA, 192, 224, 256, 320 and 384 bits keys                     |
|                          | FCS_COP.1.1/SIG_VER-1  | FCS_COP.1.1/SHA_GIS-2                     | DH, 1536 and 2048 bits  |
|                          | FCS_COP.1.1/SIG_VER-2  | FCS_COP.1.1/SHA_GIS-3                     | keys  |
|                          | FCS_RND.1.1/MRTD       | FCS_COP.1.1/SHA_GIS-4                     | ECDH, 192 , 224, 256,   |
|                          |                        | FCS_COP.1.1/SIG_SIGN_<br>EIS              | 320 and 384 bits keys   |

Table 5-1. Cryptographic support

The TOE shall meet the requirement "Cryptographic key generation (FCS\_CKM.1)" as specified below [CC-2]. The iterations are caused by different cryptographic key generation algorithms to be implemented and key to be generated by the TOE.

#### FCS CKM.1/KDF MRTD Cryptographic key generation – Key Derivation Function by the MRTD

FCS\_CKM.1.1/KDF\_MRTD The TSF shall generate cryptographic keys in accordance with a specified cryptographic key generation algorithm <a href="Document Basic Access Control Key Derivation Algorithm">Document Basic Access Control Key Derivation Algorithm</a> and specified cryptographic key sizes 112 bit that meet the following: [PKI].

#### FCS\_CKM.1/DH\_MRTD-1 Cryptographic key generation – Diffie-Hellman Keys by the MRTD

FCS\_CKM.1.1/DH\_MRTD-1 The TSF shall generate cryptographic keys in accordance with a specified cryptographic key generation algorithm *DH Key Agreement Algorithm* and specified cryptographic key sizes 1536 and 2048 bits that meet the following: [ASM], Annex A.1.

FCS\_CKM.1/DH\_MRTD-2 Cryptographic key generation — Elliptic Curve Diffie-Hellman Keys by the MRTD

FCS\_CKM.1.1/DH\_MRTD-2 The TSF shall generate cryptographic keys in accordance with a specified cryptographic key generation algorithm *ECDH Key Agreement Algorithm* and specified cryptographic key sizes 192, 224, 256, 320 and 384 bits that meet the following: [ASM], Annex A.1.

The TOE shall meet the requirement "Cryptographic key destruction (FCS\_CKM.4)" as specified below [CC-2].

#### FCS\_CKM.4/MRTD Cryptographic key destruction - MRTD

**FCS\_CKM.4.1/MRTD** The TSF shall destroy cryptographic keys in accordance with a specified cryptographic key destruction method [assignment: cryptographic key destruction method] that meets the following: [assignment: list of standards].

#### Refinement:

| Key              | Assignment: Cryptographic key destruction method | Assignment: List of standards |
|------------------|--|-------------------------------|
| All session keys | Secure erasing of the value                      | None                          |

Table 5-2. Cryptographic key destruction

The TOE shall meet the requirement "Cryptographic operation (FCS\_COP.1)" as specified below [CC-2]. The iterations are caused by different cryptographic algorithms to be implemented by the TOE.

## FCS\_COP.1/SHA\_MRTD-1 Cryptographic operation - Hash for Key Derivation by MRTD

FCS\_COP.1.1/SHA\_MRTD-1 The TSF shall perform <u>hashing</u> in accordance with a specified cryptographic algorithm *SHA-1* and cryptographic key sizes <u>none</u> that meet the following: [FIPS180-2].

### FCS\_COP.1/SHA\_MRTD-2 Cryptographic operation - Hash for Key Derivation by MRTD

FCS\_COP.1.1/SHA\_MRTD-2 The TSF shall perform <u>hashing</u> in accordance with a specified cryptographic algorithm *SHA-224* and cryptographic key sizes none that meet the following: [FIPS180-2].

### FCS\_COP.1/SHA\_MRTD-3 Cryptographic operation - Hash for Key Derivation by MRTD

**FCS\_COP.1.1/SHA\_MRTD-3** The TSF shall perform <u>hashing</u> in accordance with a specified cryptographic algorithm **SHA-256** and cryptographic key sizes <u>none</u> that meet the following: [FIPS180-2].

### FCS\_COP.1/SHA\_MRTD-4 Cryptographic operation - Hash for Key Derivation by MRTD

FCS\_COP.1.1/SHA\_MRTD-4 The TSF shall perform <u>hashing</u> in accordance with a specified cryptographic algorithm *SHA-384* and cryptographic key sizes <u>none</u> that meet the following: [FIPS180-2].

Application note: The TOE implements additional hash functions SHA-224, SHA-256 and SHA-384 for the Terminal Authentication Protocol.

# FCS\_COP.1/TDES\_MRTD Cryptographic operation – Encryption / Decryption Triple DES

**FCS\_COP.1.1/TDES\_MRTD** The TSF shall perform secure messaging – encryption and decryption in accordance with a specified cryptographic algorithm <u>Triple-DES in CBC mode</u> and cryptographic key sizes 112 bits that meet the following: [FIPS46-3] and [PKI], Annex E.4.

### FCS\_COP.1/MAC\_MRTD Cryptographic operation – Retail MAC

FCS\_COP.1.1/MAC\_MRTD The TSF shall perform secure messaging — message authentication code in accordance with a specified cryptographic algorithm Retail MAC and cryptographic key sizes 112 bits that meet the following: [ISO9797] (MAC algorithm 3, block cipher DES, Sequence Message Counter, padding mode 2).

### FCS\_COP.1/SIG\_VER-1 Cryptographic operation – Signature verification by MRTD

FCS\_COP.1.1/SIG\_VER-1 The TSF shall perform <u>digital signature verification</u> in accordance with a specified cryptographic algorithm *RSA* and cryptographic key sizes *1536 and 2048 bits* that meet the following: *[ISO9796-2]*.

### FCS\_COP.1/SIG\_VER-2 Cryptographic operation - Signature verification by MRTD

FCS\_COP.1.1/SIG\_VER-2 The TSF shall perform <u>digital signature verification</u> in accordance with a specified cryptographic algorithm *ECDSA* and cryptographic key sizes *192*, *224*, *256*, *320* and *384* bits that meet the following: [ISO15946-2].

The TOE shall meet the requirement "Quality metric for random numbers (FCS\_RND.1)" as specified below (Common Criteria Part 2 extended).

#### FCS\_RND.1/MRTD Quality metric for random numbers

FCS\_RND.1.1/MRTD The TSF shall provide a mechanism to generate random numbers that meet K3-DRNG ([AIS20]) with seed entropy at least 112 bits and with strength of mechanism set to high.

### 5.2.3 Class Identification and Authentication (FIA)

The Table below provides an overview on the authentication mechanisms used.

| Name  | SFR for the TOE                                    | SFR for the TOE environment (terminal)          | Algorithms and key sizes according to [PKI], Annex E, and [ASM] |
|---|--|---|---|
| Symmetric Authentication<br>Mechanism for Personalization | FIA_UAU.4/MRTD                                     | FIA_API.1/PT                                    | Triple-DES with 112 bit keys                                    |
| Basic Access Control<br>Authentication Mechanism          | FIA_AFL.1<br>FIA_UAU.4/MRTD<br>FIA_UAU.6/MRTD      | FIA_UAU.4/BT<br>FIA_UAU.6/BT                    | Triple-DES, 112 bit keys,<br>Retail-MAC, 112 bit keys           |
| Chip Authentication Protocol                              | FIA_API.1/MRTD<br>FIA_UAU.5/MRTD<br>FIA_UAU.6/MRTD | FIA_UAU.4/GIS<br>FIA_UAU.5/GIS<br>FIA_UAU.6/GIS | DH or ECDH and Retail-MAC,<br>112 bit keys                      |
| Terminal Authentication<br>Protocol                       | FIA_UAU.5/MRTD                                     | FIA_API.1/EIS                                   | RSASSA-PKCS1-v1_5 or EC-<br>DSA with SHA                        |

#### Table 5-3. Overview on authentication SFR.

Note the Chip Authentication Protocol include the asymmetric key agreement and the check whether the TOE is able to generate the correct message authentication code with the expected key for any message received by the terminal.

Application note: The Table below lists additional authentication mechanisms supported by the TOE in comparison with the list of PP.

| Name  | SFR for the TOE | SFR for the TOE environment (terminal) | Algorithms and key sizes according to [PKI], Annex E, and [ASM]                              |
|---|-----------------|--|--|
| Symmetric Authentication<br>Mechanism for Personalization | FIA_UAU.4/MRTD  | FIA_API.1/PT                           | Retail-MAC with112 bit keys  |
| Terminal Authentication<br>Protocol                       | FIA_UAU.5/MRTD  | FIA_API.1/EIS                          | RSASSA-PSS with SHA-1<br>and SHA-256,<br>EC-DSA with SHA-1, SHA-<br>224, SHA-256 and SHA-384 |

Table 5-4. Additional overview on authentication SFR.

The TOE shall meet the requirement "Timing of identification (FIA\_UID.1)" as specified below [CC-2].

#### FIA\_UID.1 Timing of identification

## FIA\_UID.1.1 The TSF shall allow

- 1. to establish the communication channel,
- 2. to read the Initialization Data if it not disabled by TSF according to FMT\_MTD.1/INI\_DIS

on behalf of the user to be performed before the user is identified.

**FIA\_UID.1.2** The TSF shall require each user to be successfully identified before allowing any other TSF-mediated actions on behalf of that user.

### Refinement:

| Assignment: list of TSF-mediated actions                       | Refinement: Command    |
|--|------------------------|
| to read the Initialization Data in Phase 2 "Manufacturing"     | READ_INFO and GET_DATA |
| to read the CPLC Data in Phase 3 "Personalization of the MRTD" | GET_DATA               |
| to read the CPLC Data in Phase 4 "Operational Use"             | GET_DATA               |

Table 5-5. Timing of identification

The TOE shall meet the requirement "Timing of authentication (FIA\_UAU.1)" as specified below [CC-2].

### FIA\_UAU.1 Timing of authentication

#### FIA UAU.1.1 The TSF shall allow

- 1. to establish the communication channel,
- 2. to read the Initialization Data if it is not disabled by TSF according to FMT\_MTD.1/INI\_DIS,
- 3. to identify themselves by selection of the authentication key

on behalf of the user to be performed before the user is authenticated.

**FIA\_UAU.1.2** The TSF shall require each user to be successfully authenticated before allowing any other TSF-mediated actions on behalf of that user.

#### Refinement:

| Assignment: list of TSF-mediated actions                       | Refinement: Command    |
|--|------------------------|
| to read the Initialization Data in Phase 2 "Manufacturing"     | READ_INFO and GET_DATA |
| to read the CPLC Data in Phase 3 "Personalization of the MRTD" | GET_DATA               |
| to read the CPLC Data in Phase 4 "Operational Use"             | GET_DATA               |

Table 5-6. Timing of authentication

The TOE shall meet the requirements of "Single-use authentication mechanisms (FIA\_UAU.4)" as specified below [CC-2].

FIA\_UAU.4/MRTD Single-use authentication mechanisms - Single-use authentication of the Terminal by the TOE

## FIA\_UAU.4.1/MRTD The TSF shall prevent reuse of authentication data related to

- 1. Basic Access Control Authentication Mechanism,
- 2. Terminal Authentication Protocol,
- 3. Authentication Mechanism based on Triple-DES.

The TOE shall meet the requirement "Multiple authentication mechanisms (FIA\_UAU.5)" as specified below [CC-2].

### FIA\_UAU.5/MRTD Multiple authentication mechanisms

### FIA\_UAU.5.1/MRTD The TSF shall provide

- 1. <u>Basic Access Control Authentication Mechanism</u>
- 2. Terminal Authentication Protocol

- 3. Secure Messaging in MAC-ENC mode
- 4. Symmetric Authentication Mechanism based on Triple-DES

to support user authentication.

FIA\_UAU.5.2/MRTD The TSF shall authenticate any user's claimed identity according to the following rules:

- 1. the TOE accepts the authentication attempt as Personalization Agent by one of the following mechanisms:
  - a) the Basic Access Control Authentication Mechanism with Personalization Agent Keys,
  - b) the Symmetric Authentication Mechanism with the Personalization Agent Key,
  - c) the Terminal Authentication Protocol with Personalization Agent Keys.
- 2. The TOE accepts the authentication attempt as Basic Inspection System only by means of the Basic Access Control Authentication Mechanism with the Document Basic Access Keys.
- 3. After successful authentication as Basic Inspection System and until the completion of the Chip Authentication Mechanism the TOE accepts only received command with correct message authentication code sent by means of secure messaging with the key agreed upon with the authenticated terminal by means of the Basic Access Control Authentication Mechanism.
- 4. After run of the Chip Authentication Mechanism the TOE accepts only received commands with correct message authentication code sent by means of secure messaging with key agreed with the terminal by means of the Chip Authentication Mechanism.
- 5. The TOE accepts the authentication attempt by means of the Terminal Authentication Protocol only if the terminal uses secure messaging established by the Chip Authentication Mechanism.

Application note: The TOE does not support authentication attempt as Personalization Agent by Terminal Authentication Protocol. The TOE is still compliant to the PP since the PP requires that the TOE accepts one mechanism from the list.

The TOE shall meet the requirement "Re-authenticating (FIA\_UAU.6)" as specified below [CC-2].

### FIA\_UAU.6/MRTD Re-authenticating – Re-authenticating of Terminal by the TOE

FIA\_UAU.6.1/MRTD The TSF shall re-authenticate the user under the conditions

- Each command sent to the TOE after successful authentication of the terminal with Basic Access Control Authentication Mechanism and until the completion of the Chip Authentication Mechanism shall be verified as being sent by the authenticated BIS.
- 2. Each command sent to the TOE after successful run of the Chip Authentication Protocol shall be verified as being sent by the GIS.

The TOE shall meet the requirement "Authentication failure handling (FIA\_AFL.1)" as specified below [CC-2].

#### FIA AFL.1 Authentication failure handling

**FIA\_AFL.1.1** The TSF shall detect when **a certain number of times (see table below)** unsuccessful authentication attempts occur related to **a certain authentication event (see table below)**.

Refinement:



| Assignment: Number of unsuccessful authentication attempts | Assignment: Specified Authentication events  | Assignment: Actions  |
|--|--|--|
| 3  | Unsuccessful Mutual Authentication<br>Command with Initial Supplier Key K <sub>ISK</sub> | Initial Supplier Key blocked   |
| 1  | Unsuccessful MAC verification after Basic Access Control Authentication                  | Basic Access Control session keys destroyed, authentication status reset |
| 1  | Unsuccessful MAC verification after Chip<br>Authentication                               | Chip Authentication session keys destroyed, authentication status reset  |

Table 5-7. Authentication failure handling.

**FIA\_AFL.1.2** When the defined number of unsuccessful authentication attempts has been met or surpassed, the TSF shall perform *actions specified in a following table.* 

#### Refinement:

| Assignment: Number of consecutive unsuccessful authentication attempts | Assignment: Specified Authentication events              | Assignment: Actions   |
|--|--|---|
| i  | Unsuccessful Basic Access Control authentication attempt | Exponentially increasing time delay before new authentication attempt is possible |

Table 5-8. BAC authentication failure handling.

The TOE shall meet the requirement "Authentication Proof of Identity (FIA\_API.1)" as specified below ([CC-2] extended).

#### FIA\_API.1/CAP Authentication Proof of Identity - MRTD

**FIA\_API.1.1/CAP** The TSF shall provide <u>a Chip Authentication Protocol according to [ASM]</u> to prove the identity of the <u>TOE</u>.

### 5.2.4 Class User Data Protection (FDP)

The TOE shall meet the requirement "Subset access control (FDP \_ACC.1)" as specified below (Common Criteria Part 2). The instantiations of FDP\_ACC.1 are caused by the TSF management according to FMT\_MOF.1.

#### FDP\_ACC.1 Subset access control

**FDP\_ACC.1.1** The TSF shall enforce the <u>Access Control SFP</u> on <u>terminals gaining write, read and modification access to data in the EF.COM, EF.SOD and EF.DG1 to EF.DG16 of the logical MRTD.</u>

Application note: The data of the EF.ICC are user data. The EF.ICC data are readable under the control of the Basic Access Control SFP.

The TOE shall meet the requirement "Security attribute based access control (FDP\_ACF.1)" as specified below [CC-2].

### FDP\_ACF.1 Security attribute based access control

FDP ACF.1.1 The TSF shall enforce the Access Control SFP to objects based on the following:

#### 1. Subjects:

- a) Personalization Agent,
- b) Basic Inspection System,
- c) Extended Inspection System,
- d) Terminal,

#### 2. Objects:

- a) data in EF.DG1 to EF.DG16 of the logical MRTD,
- b) data in EF.COM,
- c) data in EF.SOD,

#### 3. Security attributes

- a) Authentication status of terminals,
- b) Terminal Authorization.

**FDP\_ACF.1.2** The TSF shall enforce the following rules to determine if an operation among controlled subjects and controlled objects is allowed:

- 1. the successfully authenticated Personalization Agent is allowed to write and to read the data of the EF.COM, EF.SOD, EF.DG1 to EF.DG16 of the logical MRTD,
- 2. the successfully authenticated Basic Inspection System is allowed to read the data in EF.COM, EF.SOD, EF.DG1, EF.DG2 and EF.DG5 to EF.DG16 of the logical MRTD,
- 3. the successfully authenticated Extended Inspection System is allowed to read the data in EF.COM, EF.SOD, EF.DG1, EF.DG2 and EF.DG5 to EF.DG16 of the logical MRTD,
- 4. the successfully authenticated Extended Inspection System is allowed to read data in the EF.DG3 according to the Terminal Authorization,

- 5. the successfully authenticated Extended Inspection System is allowed to read data in the EF.DG4 according to the Terminal Authorization.
- **FDP\_ACF.1.3** The TSF shall explicitly authorize access of subjects to objects based on the following additional rules: none.

FDP\_ACF.1.4 The TSF shall explicitly deny access of subjects to objects based on the rules:

- 1. A terminal authenticated as CVCA is not allowed to read data in the EF.DG3,
- 2. A terminal authenticated as CVCA is not allowed to read data in the EF.DG4,
- 3. A terminal authenticated as DV is not allowed to read data in the EF.DG3,
- 4. A terminal authenticated as DV is not allowed to read data in the EF.DG4,
- 5. The terminals are not allowed to modify any of the EF.DG1 to EF.DG16 of the logical MRTD.

The TOE shall meet the requirement "Basic data exchange confidentiality (FDP\_UCT.1)" as specified below [CC-2].

#### FDP\_UCT.1/MRTD Basic data exchange confidentiality – MRTD

**FDP\_UCT.1.1/MRTD** The TSF shall enforce the <u>Access Control SFP</u> to be able to <u>transmit and receive</u> objects in a manner protected from unauthorized disclosure <u>after Chip Authentication</u>.

The TOE shall meet the requirement "Data exchange integrity (FDP\_UIT.1)" as specified below [CC-2].

#### FDP\_UIT.1/MRTD Data exchange integrity - MRTD

- **FDP\_UIT.1.1/MRTD** The TSF shall enforce the <u>Access Control SFP</u> to be able to <u>transmit and receive</u> user data in a manner protected from <u>modification</u>, <u>deletion</u>, <u>insertion and replay</u> errors <u>after Chip</u> Authentication.
- **FDP\_UIT.1.2/MRTD** The TSF shall be able to determine on receipt of user data, whether <u>modification</u>, <u>deletion</u>, <u>insertion and replay</u> has occurred <u>after Chip Authentication</u>.

#### 5.2.5 Class Security Management (FMT)

The TOE shall meet the requirement "Specification of Management Functions (FMT\_SMF.1)" as specified below [CC-2].

#### FMT\_SMF.1 Specification of Management Functions

FMT\_SMF.1.1 The TSF shall be capable of performing the following security management functions:

1. Initialization



- 2. Personalization
- 3. Configuration

The TOE shall meet the requirement "Security roles (FMT\_SMR.1)" as specified below [CC-2].

#### FMT\_SMR.1 Security roles

FMT\_SMR.1.1 The TSF shall maintain the roles

- 1. Manufacturer,
- 2. Personalization Agent,
- 3. Country Verifier Certification Authority,
- 4. Document Verifier,
- 5. Basic Inspection System,
- 6. <u>Domestic Extended Inspection System,</u>
- 7. Foreign Extended Inspection System.

FMT\_SMR.1.2 The TSF shall be able to associate users with roles.

The TOE shall meet the requirement "Limited capabilities (FMT\_LIM.1)" as specified below [CC-2] extended.

# FMT\_LIM.1 Limited capabilities

**FMT\_LIM.1.1** The TSF shall be designed in a manner that limits their capabilities so that in conjunction with "Limited availability (FMT\_LIM.2)" the following policy is enforced: <u>Deploying Test Features after TOE</u> Delivery does not allow

- User Data to be disclosed or manipulated,
- TSF data to be disclosed or manipulated,
- software to be reconstructed and
- <u>substantial information about construction of TSF to be gathered which may enable other attacks.</u>

The TOE shall meet the requirement "Limited availability (FMT\_LIM.2)" as specified below [CC-2] extended.



#### FMT\_LIM.2 Limited availability

**FMT\_LIM.2.1** The TSF shall be designed in a manner that limits their availability so that in conjunction with "Limited capabilities (FMT\_LIM.1)" the following policy is enforced: <u>Deploying Test Features after TOE</u> Delivery does not allow

- User Data to be disclosed or manipulated,
- TSF data to be disclosed or manipulated,
- software to be reconstructed and
- substantial information about construction of TSF to be gathered which may enable other attacks.

The TOE shall meet the requirement "Management of TSF data (FMT\_MTD.1)" as specified below [CC-2]. The iterations address different management functions and different TSF data.

FMT\_MTD.1/INI\_ENA Management of TSF data – Writing of Initialization Data and Pre-personalization Data

**FMT\_MTD.1.1/INI\_ENA** The TSF shall restrict the ability to <u>write the Initialization Data and Prepersonalization Data to the Manufacturer.</u>

FMT\_MTD.1/INI\_DIS Management of TSF data – Disabling of Read Access to Initialization Data and Pre-personalization Data

**FMT\_MTD.1.1/INI\_DIS** The TSF shall restrict the ability to <u>disable read access for users to the Initialization Data</u> to <u>the Personalization Agent</u>.

FMT\_MTD.1/CVCA\_INI Management of TSF data – Initialization of CVCA Certificate and Current Date

FMT\_MTD.1.1/CVCA\_INI The TSF shall restrict the ability to write

- 1. initial Country Verifying Certification Authority Public Key,
- 2. initial County Verifier Certification Authority Certificate.
- 3. initial Current Date

to the Manufacturer and the Personalization Agent.



### FMT\_MTD.1/CVCA\_UPD Management of TSF data - Country Verifier Certification Authority

FMT\_MTD.1.1/CVCA\_UPD The TSF shall restrict the ability to update

- 1. Country Verifying Certification Authority Public Key,
- 2. County Verifier Certification Authority Certificate

to the Country Verifier Certification Authority.

### FMT\_MTD.1/DATE Management of TSF data – Current Date

FMT\_MTD.1.1/DATE The TSF shall restrict the ability to modify the Current Date to

- 1. County Verifier Certification Authority,
- 2. Document Verifier,
- 3. <u>domestic Extended Inspection System.</u>

#### FMT\_MTD.1 /KEY\_WRITE Management of TSF data – Key Write

**FMT\_MTD.1.1/KEY\_WRITE** The TSF shall restrict the ability to <u>write</u> the <u>Document Basic Access Keys</u> to the <u>Personalization Agent</u>.

### FMT\_MTD.1 /CAPK Management of TSF data – Chip Authentication Private Key

**FMT\_MTD.1.1/CAPK** The TSF shall restrict the ability to [selection: create, load] the Chip Authentication Private Key to [assignment: the authorized identified roles].

#### Refinement:

| Chip Authentication<br>Private Key | Authorized roles      |
|------------------------------------|-----------------------|
| Key loading                        | Personalization Agent |
| Key creation                       | Personalization Agent |

Table 5-9. Specification of management functions.

### FMT\_MTD.1 /KEY\_READ Management of TSF data – Key Read

FMT\_MTD.1.1/KEY\_READ The TSF shall restrict the ability to read



- 1. Document Basic Access Keys,
- 2. Chip Authentication Private Key,
- 3. Personalization Agent Keys

to none.

#### FMT\_MTD.3 Secure TSF data

**FMT\_MTD.3.1** The TSF shall ensure that only secure values of the certificate chain are accepted for TSF data of the Terminal Authentication Protocol and the Access Control.

Refinement:

The certificate chain is valid if and only if

- 1) The digital signature of the Inspection System Certificate can be verified as correct with the public key of the Document Verifier Certificate and the expiration date of the Inspection System Certificate is not before the Current Date of the TOE,
- 2) The digital signature of the Document Verifier Certificate can be verified as correct with the public key in the Certificate of the Country Verifying Certification Authority and the expiration date of the Document Verifier Certificate is not before the Current Date of the TOE,
- 3) The digital signature of the Certificate of the Country Verifying Certification Authority can be verified as correct with the public key of the Country Verifying Certification Authority known to the TOE and the expiration date of the Certificate of the Country Verifying Certification Authority is not before the Current Date of the TOE.

The Inspection System Public Key contained in the Inspection System Certificate in a valid certificate chain is a secure value for the authentication reference data of the Extended Inspection System.

The intersection of the Certificate Holder Authorization contained in the certificates of a valid certificate chain as a secure value for Terminal Authorization of a successful authenticated Extended Inspection System.

# 5.2.6 Class Protection of the Security Functions (FPT)

The TOE shall prevent inherent and forced illicit information leakage for User Data and TSF Data. The security functional requirement FPT\_EMSEC.1 addresses the inherent leakage. With respect to the forced leakage they have to be considered in combination with the security functional requirements "Failure with preservation of secure state (FPT\_FLS.1)" and "TSF testing (FPT\_TST.1)" on the one hand and "Resistance to physical attack (FPT\_PHP.3)" on the other. The SFR "Non-bypassability of the TSP (FPT\_RVM.1)" and "TSF domain separation (FPT\_SEP.1)" together with "Limited capabilities (FMT\_LIM.1)", "Limited availability (FMT\_LIM.2)" and "Resistance to physical attack (FPT\_PHP.3)" prevent bypassing, deactivation and manipulation of the security features or misuse of TOE functions.

The TOE shall meet the requirement "TOE Emanation (FPT\_EMSEC.1)" as specified below [CC-2], extended:



#### **FPT EMSEC.1 TOE Emanation**

**FPT\_EMSEC.1.1** The TOE shall not emit *electromagnetic and current emissions* in excess of *intelligible threshold* enabling access to <u>Personalization Agent Authentication Key and Chip Authentication Private Key</u> and *[assignment: list of types of user data]*.

Refinement:

| Assignment: List of types of user data |  |
|--|--|
| Data contents of EF.DG3                |  |
| Data contents of EF.DG4                |  |

Table 5-10. User data which shall not emit electromagnetic or current emissions.

**FPT\_EMSEC.1.2** The TSF shall ensure <u>any users</u> are unable to use the following interface <u>smart card circuit</u> <u>contacts</u> to gain access to <u>Personalization Agent Authentication Key and Chip Authentication Private Key and [assignment: list of types of user data].</u>

Refinement:

| Assignment: List of types of user data |
|--|
| Data contents of EF.DG3                |
| Data contents of EF.DG4                |

Table 5-11. User data which shall be protected against access through smart card circuit contacts.

The following security functional requirements address the protection against forced illicit information leakage including physical manipulation.

The TOE shall meet the requirement "Failure with preservation of secure state (FPT\_FLS.1)" as specified below [CC-2].

### FPT\_FLS.1 Failure with preservation of secure state

FPT\_FLS.1.1 The TSF shall preserve a secure state when the following types of failures occur:

- 1. <u>exposure to operating conditions where therefore a malfunction could occur,</u>
- 2. failure detected by TSF according to FPT\_TST.1.

The TOE shall meet the requirement "TSF testing (FPT \_TST.1)" as specified below [CC-2].

#### FPT\_TST.1 TSF testing

**FPT\_TST.1.1** The TSF shall run a suite of self tests [selection: during initial start-up, periodically during normal operation, at the request of the authorized user, at the conditions [assignment: conditions under which self test should occur]] to demonstrate the correct operation of the TSF.

Refinement:

| Selection and Assignment: Conditions under which self test should occur | Refinement: Description of the self test |
|---|--|
|---|--|

| Selection and Assignment: Conditions under which self test should occur | Refinement: Description of the self test                            |
|---|---|
| During initial start-up   | RNG live test, sensor test, FA detection, Integrity Check of NVM ES |
| Periodically  | RNG monitoring, sensor test, FA detection                           |
| After cryptographic computation   | FA detection  |
| Before any use or update of TSF data                                    | FA detection, Integrity Check of related TSF data                   |

Table 5-12. TSF testing

FPT\_TST.1.2 The TSF shall provide authorized users with the capability to verify the integrity of TSF data.

**FPT\_TST.1.3** The TSF shall provide authorized users with the capability to verify the integrity of stored TSF executable code.

The TOE shall meet the requirement "Resistance to physical attack (FPT\_PHP.3)" as specified below [CC-2].

## FPT\_PHP.3 Resistance to physical attack

**FPT\_PHP.3.1** The TSF shall resist <u>physical manipulation and physical probing</u> to the <u>TSF</u> by responding automatically such that the TSP is not violated.

### Refinement:

Application note: Related component FPT\_PHP.3 information is provided in document [ST-INFINEON]. All the potential security violations managed by the component are included in the table below. Implemented software mechanisms provide protection against other security violations.

| Assignment: Physical tampering scenarios                                      | Assignment: List of TSF devices / elements |
|---|--|
| Physical manipulation and physical probing                                    | Sensors                                    |
| The external voltage supply is put out of range                               | Supply voltage sensors                     |
| The external clock signal is put out of range                                 | Frequency sensors                          |
| The temperature is put out of range   | Temperature sensors                        |
| Chip is exposed to light  | Light sensors                              |
| Attempt to corrupt integrity of pointers                                      | Redundant logic of PC, SP/SPE, PSWH        |
| Attempts to corrupt the TDES computation                                      | Triple-DES fault check                     |
| Attempts to run illegal instructions  | Exception handling                         |
| Attempts to execute unauthorized system calls                                 | Exception handling                         |
| Attempts to gain access to sensitive memory area                              | Exception handling                         |
| Attack which generates access collisions                                      | Exception handling                         |
| Attempts to overflow the stack  | Exception handling                         |
| Attempts to corrupt sensitive data writing                                    | EEPROM writing check                       |
| Attempts to corrupt integrity of user data                                    | Integrity check of user data               |
| Attempts to corrupt integrity of TSF data (file headers, security attributes) | Integrity check of TSF data                |

| Assignment: Physical tampering scenarios        | Assignment: List of TSF devices / elements |
|---|--|
| Attempts to corrupt the random number generator | Random number generator test               |
| Attempts to corrupt the TDES computation        | TDES verification                          |
| Attempts to corrupt the RSA computation         | RSA verification                           |
| Attempts to disrupt the code execution          | Software execution tracers                 |

Table 5-13. Resistance to physical attack

The following security functional requirements protect the TSF against bypassing and support the separation of TOE parts.

The TOE shall meet the requirement "Non-bypassability of the TSP (FPT\_RVM.1)" as specified below [CC-2].

### FPT\_RVM.1 Non-bypassability of the TSP

**FPT\_RVM.1.1** The TSF shall ensure that TSP enforcement functions are invoked and succeed before each function within the TSC is allowed to proceed.

The TOE shall meet the requirement "TSF domain separation (FPT\_SEP.1)" as specified below [CC-2].

#### FPT\_SEP.1 TSF domain separation

**FPT\_SEP.1.1** The TSF shall maintain a security domain for its own execution that protects it from interference and tampering by un-trusted subjects.

FPT\_SEP.1.2 The TSF shall enforce separation between the security domains of subjects in the TSC.

#### 5.3 SECURITY ASSURANCE REQUIREMENTS FOR THE TOE

The security assurance requirements for the evaluation of the TOE and its development and operating environment are those taken from the Evaluation Assurance Level 4 (EAL4) and augmented by taking the following components: ADV\_IMP.2, ALC\_DVS.2, AVA\_MSU.3 and AVA\_VLA.4.

The minimum strength of function is SOF-high.

#### 5.4 SECURITY REQUIREMENTS FOR THE IT ENVIRONMENT

This section describes the security functional requirements for the IT environment using components in [CC-2].

Due to CCIMB Final Interpretation #58 these components are editorial changed to express the security requirements for the components in the IT environment where the original components are directed for TOE security functions. The editorial changes are indicated in *italic/bold*.

## 5.4.1 Passive Authentication

The ICAO, the Issuing States or Organizations and the Receiving States or Organization run a public key infrastructure for the Passive Authentication. This public key infrastructure distributes and protects the Country Signing CA Keys and the Document Signing Keys to support the signing of the User Data (EF.DG1 to EF.DG16) by means of the Document Security Object. The Technical Report [PKI] describes the requirements to the public key infrastructure for the Passive Authentication.

The Document Signer of the Issuing State or Organization shall meet the requirement "Basic data authentication (FDP\_DAU.1)" as specified below [CC-2].

#### FDP DAU.1 /DS Basic data authentication – Passive Authentication

**FDP\_DAU.1.1/DS** The *Document Signer* shall provide a capability to generate evidence that can be used as a guarantee of the validity of <u>logical data structure of the MRTD (EF.DG1 to EF.DG16) and the Document Security Object.</u>

**FDP\_DAU.1.2/DS** The <u>Document Signer</u> shall provide <u>Inspection Systems of Receiving States or Organization</u> with the ability to verify evidence of the validity of the indicated information.

#### 5.4.2 Extended Access Control PKI

The CVCA and the DV shall establish a Document Verification PKI by generating asymmetric key pairs and certificates for the CVCA, DV and IS which may be verified by the TOE.

#### FCS\_CKM.1 /PKI-1 Cryptographic key generation - Document Verification PKI Keys -- RSA

FCS\_CKM.1.1/PKI-1 The PKI shall generate cryptographic keys in accordance with a specified cryptographic key generation algorithm *key generation algorithm for RSA keys* and specified cryptographic key sizes 1536 and 2048 bits that meet the following: [ASM], Annex A.

## FCS\_CKM.1 /PKI-2 Cryptographic key generation - Document Verification PKI Keys -- ECDSA

FCS\_CKM.1.1/PKI-2 The PKI shall generate cryptographic keys in accordance with a specified cryptographic key generation algorithm *key generation algorithm for ECDSA* and specified cryptographic key sizes 192, 224, 256, 320 and 384 bits that meet the following: [ASM], Annex A.

#### FCS\_COP.1 /CERT\_SIGN-1 Cryptographic operation - Certificate Signing -- RSA

FCS\_COP.1.1/CERT\_SIGN The TSF shall perform digital signature creation in accordance with a specified cryptographic algorithm RSA and cryptographic key sizes 1536 and 2048 bits that meet the following: [ASM], Annex A.

#### FCS\_COP.1 /CERT\_SIGN-2 Cryptographic operation – Certificate Signing -- ECDSA

FCS\_COP.1.1/CERT\_SIGN The PKI shall perform digital signature creation in accordance with a specified cryptographic algorithm *ECDSA* and cryptographic key sizes 192, 224, 256, 320 and 384 bits that meet the following: [ASM], Annex A.

#### 5.4.3 Basic Terminal

This section describes common security functional requirements to the Basic Inspection Systems and the Personalization Agent if it uses the Basic Access Control Mechanism with the Personalization Agent Authentication Keys. Both are called "Basic Terminals" (BT) in this section.

The Basic Terminal shall meet the requirement "Cryptographic key generation (FCS\_CKM.1)" as specified below [CC-2].



FCS\_CKM.1/KDF\_BT Cryptographic key generation – Generation of Document Basic Access Keys by the Basic Terminal

FCS\_CKM.1.1/KDF\_BT The Basic Terminal shall generate cryptographic keys in accordance with a specified cryptographic key generation algorithm Document Basic Access Key Derivation Algorithm and specified cryptographic key sizes 112 bit that meet the following: [PKI].

The Basic Terminal shall meet the requirement "Cryptographic key destruction (FCS\_CKM.4)" as specified below [CC-2].

#### FCS\_CKM.4/BT Cryptographic key destruction - BT

FCS\_CKM.4.1/BT The Basic Terminal shall destroy cryptographic keys in accordance with a specified cryptographic key destruction method secure erase of the key value that meets the following: none.

The Basic Terminal shall meet the requirement "Cryptographic operation (FCS\_COP.1)" as specified below [CC-1]. The iterations are caused by different cryptographic algorithms to be implemented by the Basic Terminal.

#### FCS\_COP.1/SHA\_BT Cryptographic operation – Hash Function by the Basic Terminal

FCS\_COP.1.1/SHA\_BT The Basic Terminal shall perform hashing in accordance with a specified cryptographic algorithm SHA-1 and cryptographic key sizes none that meet the following: FIPS180-2.

FCS\_COP.1/ENC\_BT Cryptographic operation – Secure Messaging Encryption / Decryption by the Basic Terminal

FCS\_COP.1.1/ENC\_BT The Basic Terminal shall perform secure messaging – encryption and decryption in accordance with a specified cryptographic algorithm Triple-DES in CBC mode and cryptographic key sizes 112 bits that meet the following: FIPS 46-3, ISO 11568-2, ISO 9797-1 (padding mode 2).

FCS\_COP.1/MAC\_BT Cryptographic operation – Secure messaging Message Authentication Code by the Basic Terminal

FCS\_COP.1.1/MAC\_BT The Basic Terminal shall perform secure messaging – message authentication code in accordance with a specified cryptographic algorithm Retail MAC and cryptographic key sizes 112 bits that meet the following: FIPS 46-3, ISO 9797 (MAC algorithm 3, block cipher DES, zero IV 8 bytes, padding mode 2).

The Basic Terminal shall meet the requirement "Quality metric for random numbers (FCS\_RND.1)" as specified below [CC-2], extended).

### FCS\_RND.1/BT Quality metric for random numbers by Basic Terminal

FCS\_RND.1.1/BT The Basic Terminal shall provide a mechanism to generate random numbers that meets

K3-DRNG ([AIS20]) with seed entropy at least 112 bits and with strength of mechanism set to high.

The Basic Terminal shall meet the requirements of "Single-use authentication mechanisms (FIA\_UAU.4)" as specified below [CC-2].



### FIA\_UAU.4/BT Single-use authentication mechanisms –Basic Terminal

**FIA\_UAU.4.1/BT** The Basic Terminal shall prevent reuse of authentication data related to Basic Access Control Authentication Mechanism.

The Basic Terminal shall meet the requirement "Re-authentication (FIA UAU.6)" as specified below [CC-2].

#### FIA UAU.6/BT Re-authentication - Basic Terminal

**FIA\_UAU.6.1/BT** The Basic Terminal shall re-authenticate the user under the conditions <u>each command</u> sent to TOE after successful authentication of the terminal with Basic Access Control Authentication Mechanism.

### 5.4.4 General Inspection System

The General Inspection System (GIS) is a Basic Inspection System which implements additional the Chip Authentication Mechanism. Therefore it has to fulfill all security requirements of the Basic Inspection System as described above.

The General Inspection System verifies the authenticity of the MRTD's by the Chip Authentication Mechanism during inspection and establishes new secure messaging with keys. The reference data for the Chip Authentication Mechanism is the Chip Authentication Public Key read form the logical MRTD data group EF.DG14 and verified by Passive Authentication (cf. to FDP\_DAU.1/DS). Note, that the Chip Authentication Mechanism requires the General Inspection System to verify at least one message authentication code of a response sent by the MRTD to check the authenticity of the chip.

The General Inspection System shall meet the requirement "Cryptographic key generation (FCS\_CKM.1)" as specified below [CC-2].

### FCS\_CKM.1/DH\_GIS-1 Cryptographic key generation - Diffie-Hellman Keys by the GIS

FCS\_CKM.1.1/DH\_GIS-1 The General Inspection System shall generate cryptographic keys in accordance with a specified cryptographic key generation algorithm DH Key Agreement Algorithm and specified cryptographic key sizes 1536 and 2048 bits that meet the following: [ASM], Annex A.1.

#### FCS\_CKM.1/DH\_GIS-2 Cryptographic key generation – Elliptic Curve Diffie-Hellman Keys by the GIS

FCS\_CKM.1.1/DH\_GIS-2 The General Inspection System shall generate cryptographic keys in accordance with a specified cryptographic key generation algorithm *ECDH Key Agreement Algorithm* and specified cryptographic key sizes 192, 224, 256, 320 and 384 bits that meet the following: [ASM], Annex A.1.

#### FCS\_COP.1/SHA\_GIS-1 Cryptographic operation – Hash for Key Derivation by GIS

**FCS\_COP.1.1/SHA\_GIS-1** The General Inspection System shall perform hashing in accordance with a specified cryptographic algorithm **SHA-1** and cryptographic key sizes none that meet the following: [FIPS 180-2].



### FCS\_COP.1/SHA\_GIS-2 Cryptographic operation – Hash for Key Derivation by GIS

FCS\_COP.1.1/SHA\_GIS-2 The General Inspection System shall perform hashing in accordance with a specified cryptographic algorithm SHA-224 and cryptographic key sizes none that meet the following: [FIPS 180-2].

#### FCS\_COP.1/SHA\_GIS-3 Cryptographic operation – Hash for Key Derivation by GIS

**FCS\_COP.1.1/SHA\_GIS-3** The General Inspection System shall perform hashing in accordance with a specified cryptographic algorithm **SHA-256** and cryptographic key sizes none that meet the following: [FIPS 180-2].

### FCS\_COP.1/SHA\_GIS-4 Cryptographic operation – Hash for Key Derivation by GIS

**FCS\_COP.1.1/SHA\_GIS-4** The General Inspection System shall perform hashing in accordance with a specified cryptographic algorithm **SHA-384** and cryptographic key sizes none that meet the following: [FIPS 180-2].

The General Inspection System shall meet the requirement "Single-use authentication mechanisms (FIA\_UAU.4)" as specified below [CC-2].

FIA\_UAU.4/GIS Single-use authentication mechanisms - Single-use authentication of the Terminal by the GIS

FIA\_UAU.4.1/GIS The General Inspection System shall prevent reuse of authentication data related to

- 1. Basic Access Control Authentication Mechanism,
- 2. Chip Authentication Protocol.

The General Inspection System shall meet the requirement "Multiple authentication mechanisms (FIA\_UAU.5)" as specified below [CC-2].

## FIA\_UAU.5/GIS Multiple authentication mechanisms – General Inspection System

FIA\_UAU.5.1/GIS The General Inspection System shall provide

- 1. Basic Access Control Authentication Mechanism,
- 2. Chip Authentication

to support user authentication.

**FIA\_UAU.5.2/GIS** The General Inspection System shall authenticate any user's claimed identity according to the following rules:



- 1. The General Inspection System accepts the authentication attempt as MRTD only by means of the Basic Access Control Authentication Mechanism with the Document Basic Access Keys.
- 2. After successful authentication as MRTD and until the completion of the Chip Authentication Mechanism the General Inspection System accepts only response codes with correct message authentication code sent by means of secure messaging with key agreed with the authenticated MRTD by means of the Basic Access Control Authentication Mechanism.
- 3. After run of the Chip Authentication Mechanism the General Inspection System accepts only response codes with correct message authentication code sent by means of secure messaging with key agreed with the terminal by means of the Chip Authentication Mechanism.

The General Inspection System shall meet the requirement "Re-authenticating (FIA\_UAU.6)" as specified below [CC-2].

### FIA\_UAU.6/GIS Re-authenticating - Re-authenticating of Terminal by the General Inspection System

FIA\_UAU.6.1/GIS The General Inspection System shall re-authenticate the user under the conditions

- 1. Each response sent to the General Inspection System after successful authentication of the MRTD with Basic Access Control Authentication Mechanism and until the completion of the Chip Authentication Mechanism shall have a correct MAC created by means of secure messaging keys agreed upon by the Basic Access Control Authentication Mechanism.
- 2. <u>Each response sent to the General Inspection System after successful run of the Chip Authentication Protocol shall have a correct MAC created by means of secure messaging keys generated by Chip Authentication Protocol.</u>

The General Inspection System shall meet the requirement "Basic data exchange confidentiality (FDP\_UCT.1)" as specified below [CC-2].

### FDP\_UCT.1/GIS Basic data exchange confidentiality - General Inspection System

**FDP\_UCT.1.1/GIS** The General Inspection System shall enforce the Access Control SFP to be able to transmit and receive objects in a manner protected from unauthorized disclosure after Chip Authentication.

The General Inspection System shall meet the requirement "Basic data exchange confidentiality (FDP\_UCT.1)" as specified below [CC-2].

## FDP\_UIT.1/GIS Data exchange integrity - General Inspection System

- **FDP\_UIT.1.1/GIS** The General Inspection System shall enforce the Basic Access Control SFP to be able to transmit and receive user data in a manner protected from modification, deletion, insertion and replay errors after Chip Authentication.
- **FDP\_UIT.1.2/GIS** The General Inspection System shall be able to determine on receipt of user data, whether modification, deletion, insertion and replay has occurred after Chip Authentication.



## 5.4.5 Extended Inspection System

The **Extended Inspection System** (EIS) in addition to the General Inspection System (i) implements the Terminal Authentication Protocol and (ii) is authorized by the issuing State or Organization through the Document Verifier of the receiving State to read the sensitive biometric reference data.

## FCS\_COP.1/SIG\_SIGN\_EIS-1 Cryptographic operation - Signature creation by EIS -- RSA

FCS\_COP.1.1/SIG\_SIGN\_EIS-1 The Extended Inspection System shall perform signature creation in accordance with a specified cryptographic algorithm RSA and cryptographic key sizes 1536 and 2048 bits that meet the following: [ASM], Annex A.1.

## FCS\_COP.1/SIG\_SIGN\_EIS-2 Cryptographic operation - Signature creation by EIS -- ECDSA

FCS\_COP.1.1/SIG\_SIGN\_EIS-2 The Extended Inspection System shall perform signature creation in accordance with a specified cryptographic algorithm *ECDSA* and cryptographic key sizes 192, 224, 256, 320 and 384 bits that meet the following: [ASM], Annex A.1.

### FCS\_COP.1/SHA\_EIS-1 Cryptographic operation – Hash for Key Derivation by EIS

**FCS\_COP.1.1/SHA\_EIS-1** The Extended Inspection System shall perform hashing in accordance with a specified cryptographic algorithm **SHA-1** and cryptographic key sizes none that meet the following: FIPS 180-2.

### FCS\_COP.1/SHA\_EIS-2 Cryptographic operation - Hash for Key Derivation by EIS

FCS\_COP.1.1/SHA\_EIS-2 The Extended Inspection System shall perform hashing in accordance with a specified cryptographic algorithm SHA-224 and cryptographic key sizes none that meet the following: FIPS 180-2.

### FCS\_COP.1/SHA\_EIS-3 Cryptographic operation – Hash for Key Derivation by EIS

FCS\_COP.1.1/SHA\_EIS-3 The Extended Inspection System shall perform hashing in accordance with a specified cryptographic algorithm SHA-256 and cryptographic key sizes none that meet the following: FIPS 180-2.

### FCS\_COP.1/SHA\_EIS-4 Cryptographic operation – Hash for Key Derivation by EIS

FCS\_COP.1.1/SHA\_EIS-4 The Extended Inspection System shall perform hashing in accordance with a specified cryptographic algorithm SHA-384 and cryptographic key sizes none that meet the following: FIPS 180-2.

The TOE shall meet the requirement "Authentication Proof of Identity (FIA\_API.1)" as specified below [CC-2], extended.



#### FIA\_API.1/EIS Authentication Proof of Identity – Extended Inspection System

**FIA\_API.1.1/EIS** The Extended Inspection System shall provide a Terminal Authentication Protocol according to [ASM] to prove the identity of the Extended Inspection system.

#### 5.4.6 Personalization Terminals

The TOE supports different authentication and access control mechanisms which may be used for the Personalization Agent depending on the personalization scheme of the Issuing State or Organization:

- 1. The Basic Access Control Mechanism which may be used by the Personalization Terminal with a Personalization Agent Secret Key Pair. The Basic Access Control Mechanism establishes strong cryptographic keys for the secure messaging to ensure the confidentiality by Triple-DES and integrity by Retail-MAC of the transmitted data. This approach may be used in a personalization environment where the communication between the MRTD's chip and the Personalization Terminal may be listened or manipulated.
- 2. The Personalization Terminal may use the Terminal Authentication Protocol like a Extended Inspection System but using the Personalization Agent Keys to authenticate themselves to the TOE. This approach may be used in a personalization environment where (i) the Personalization Agent want to authenticate the MRTD's chip and (ii) the communication between the MRTD's chip and the Personalization Terminal may be listened or manipulated.
- 3. In a centralized personalization scheme the major issue is high productivity of personalization in a high secure environment. In this case the personalization agent may wish to reduce the protocol to symmetric authentication of the terminal without secure messaging. Therefore the TOE and the Personalization Terminal support a simple the Symmetric Authentication Mechanism with Personalization Agent Key as requested by the SFR FIA\_UAU.4/MRTD and FIA\_API.1/SYM\_PT.

The Personalization Terminal shall meet the requirement "Authentication Prove of Identity (FIA\_API)" as specified below ([CC-2], extended) if it uses the Symmetric Authentication Mechanism with Personalization Agent Key.

FIA\_API.1/SYM\_PT Authentication Proof of Identity - Personalization Terminal Authentication with Symmetric Key

FIA\_API.1.1/SYM\_PT <u>The Personalization Terminal</u> shall provide <u>an Authentication Mechanism based on Triple-DES</u> to prove the identity of <u>the Personalization Agent</u>.



# 6. TOE SUMMARY SPECIFICATION

## **6.1 TOE SECURITY FUNCTIONS**

TOE Security Functions are provided by the eTravel EAC V1 64K embedded software (including the optional NVM ES) and by the chip.

# 6.1.1 TSFs provided by the eTravel EAC V1 64K Software

| SF         | Description                                   | SSF                         | SOF<br>claim |
|------------|---|-----------------------------|--------------|
| SF.REL     | Reliability                                   | SF.REL.RNG_TEST             | -            |
|            |   | SF.REL.SENSOR_TEST          |              |
|            |   | SF.REL.INTEGRITY            |              |
|            |   | SF.REL.CORR_EXEC            |              |
|            |   | SF.REL.PROT_SENS_DATA       |              |
|            |   | SF.REL.FAULT_REACTION       |              |
| SF.AC      | Access Control                                | SF.AC.LIFE_CYCLE            | -            |
|            |   | SF.AC.STATE                 |              |
|            |   | SF.AC.FILE_AC               |              |
| SF.SYM_AUT |   | SF.SYM_AUT.RNG              | High         |
|            | Mechanisms                                    | SF.SYM_AUT.MANUF            |              |
|            |   | SF.SYM_AUT.MANUF_PROT       |              |
|            |   | SF.SYM_AUT.MANUF_KEY_CHANGE |              |
|            |   | SF.SYM_AUT.BAC              |              |
|            |   | SF.SYM_AUT.BAC_RESTR        |              |
| SF.SM      | Secure Messaging                              |                             | -            |
| SF.CA      | Chip Authentication                           |                             | -            |
| SF.TA_CER  | Validity of the Certificate Chain             | SF.TA_CER.VERIFY            | -            |
|            |   | SF.TA_CER.TRUST_UPDATE      |              |
|            |   | SF.TA_CER.TRUST_ATOMIC      |              |
|            |   | SF.TA_CER.CURRENT_DATE      |              |
| SF.TA_AUT  | SF.TA_AUT Asymmetric Authentication Mechanism | SF.TA_AUT.RNG               | High         |
|            |   | SF.TA_AUT.EXT_AUT           |              |

Table 6-1. Security Functions provided by the eTravel EAC V1 64K Software.

### 6.1.1.1 SF.REL: Reliability

The SF.REL security function is divided to the following SSFs:

- 1. SF.REL.RNG\_TEST
- 2. SF.REL.SENSOR TEST
- 3. SF.REL.INTEGRITY
- 4. SF.REL.CORR\_EXEC
- 5. SF.REL.PROT SENS DATA
- 6. SF.REL.FAULT\_REACTION.

SSFs SF.REL.RNG\_TEST and SF.REL.SENSOR\_TEST executes tests to insure that the TOE is in secure state. The SF.REL.RNG\_TEST SSF tests random number generator and the SF.REL.SENSOR\_TEST SSF tests environment sensors.

The SF.REL.INTEGRITY SSF checks the integrity of following assets:

- o Keys
- o application files (EF.DG1 to EF.DG16, EF.SOD, EF.COM)
- o access rights flags
- o NVM ES
- o anti-tearing area
- o life cycle status.

The SF.REL.CORR EXEC consists of measures to detect Fault Attacks (FA), involving:

- performing twice and checking the consistency of the certain security critical operations,
- security tests near branching to protect a sensitive conditional branch against perturbation,
- step control to ensure that critical functional steps of a command are really executed and not skipped.

The SF.REL.PROT\_SENS\_DATA SSF provides several mechanisms ensuring the confidentiality of sensitive data during their manipulation. These mechanisms counter the exploitation of electrical or electromagnetic emissions which are generated during the treatment of data. They are mainly based on clock desynchronisation and/or random order treatments. This security function involve: random order processing mechanism, secured DES operation, secured ECC operation and software desynchronisation mechanism.

The SF.REL.FAULT\_REACTION consists of detecting faults either by hardware reaction or by software detection based on the SF.REL.SENSOR\_TEST, SF.REL.INTEGRITY and SF.REL.CORR\_EXEC. When a fault is detected, the card goes to mute state, either immediately or after a delay.

This function has no strength.

### 6.1.1.2 SF.AC: Access Control

The SF.AC security function is divided to the following SSFs:

- 1. SF.AC.LIFE CYCLE
- 2. SF.AC.STATE
- 3. SF.AC.FILE AC

The TOE has four life cycle phases: development, manufacturing, personalization and operational. The TOE ES has the following life cycle states:

VIRGIN: the state in which chip is received from chip manufacturer

RE\_INITIALIZATION: the state in which initialization can be repeated and conditionally erased all previously initialized or pre-personalized information

PRE\_PERSONALIZATION: the state after (re-)initialization in which personalization commands are available, but where file access conditions do not apply



PERSONALIZATION: the state after (re-)initialization or pre-personalization in which personalization commands are available

OPERATIONAL: the state of normal usage after personalization in which the usage phase commands are available

TERMINATED: the state in which no commands are available.

The following table shows correspondence between life cycle states of the ES and lice cycle phases.

| Life cycle state    | Life cycle phase |
|---------------------|------------------|
| VIRGIN              | MANUFACTURING    |
| RE_INITIALIZATION   | MANUFACTURING    |
| PRE_PERSONALIZATION | MANUFACTURING    |
| PERSONALIZATION     | PERSONALIZATION  |
| OPERATIONAL         | OPERATIONAL      |
| TERMINATED          | -                |

Table 6-2. Correspondance between TOE ES life cycle states and life cycle phases.

During initial startup life cycle status is read. Each life cycle state has own set of available commands and particular command may have different behaviour depending on life cycle. The SF.AC.LIFE\_CYCLE function manages the lifecycle status and ensures that the status is set in an irreversible way from the phase 2 "Manufacturing" to the phase 3 "Personalization of the MRTD" and from the phase 3 to the phase 4 "Operational Use". The phases 2, 3 and 4 have dedicated commands. Life cycle status can be changed through END PERSO command. This command is used to finalize the pre-personalization or the personalization process. If the current life cycle status is PRE\_PERSONALIZATION, the next state will be PERSONALIZATION or OPERATIONAL after execution of this command. If the current state is PERSONALIZATION, the next state will be OPERATIONAL after execution of this command. The chip becomes mute after END PERSO command and initial startup is needed.

The SF.AC.LIFE\_CYCLE function manages the high-level life cycle steps of the chip. The SF.AC.STATE function manages the run-time volatile states. The SF.AC.STATE controls the set of available commands through a state machine and the related state transitions. For each life cycle state there exist a specific and finite set of volatile states. A volatile state is characterized by the set of available commands and the available state transitions to other volatile states. The state transitions are implemented by the relevant commands.

The SF.AC.FILE\_AC function ensures that the assets (keys, Data Groups, TSF data) can only be accessed under the control of the operating system and as defined by the access rights written during the personalization process. This SF controls the reading and writing access in personalization (Mutual Authenticate Access Control) and user phases (Basic Access Control and Extended Access Control).

This function has no strength.

### 6.1.1.3 SF.SYM\_AUT: Symmetric Authentication Mechanisms

The SF.SYM AUT security function is divided to the following SSFs:

- 1. SF.SYM AUT.RNG
- 2. SF.SYM\_AUT.MANUF
- 3. SF.SYM AUT.MANUF PROT
- 4. SF.SYM\_AUT.MANUF\_KEY\_CHANGE
- 5. SF.SYM\_AUT.BAC
- 6. SF.SYM AUT.BAC RESTR

The SF.SYM\_AUT.RNG SSF provides pseudo-random numbers.

The SF.SYM\_AUT.MANUF SSF enforces mutual authentication with Manufacturer Key during manufacturing phase. The SF.SYM\_AUT.MANUF\_KEY\_CHANGE manages the Manufacturer Key



changes between the terminal and the TOE. The key can be changed in previous phase for next phase as is shown in the following picture.

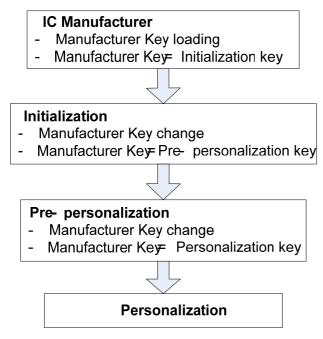


Figure 6-1. Manufacturer key

The SF.SYM\_AUT.MANUF detects each unsuccessful authentication attempt. In such a case it warns the connected terminal.

The SF.SYM\_AUT.MANUF\_PROT protects Manufacturer Key. After three consecutive false authentication attempts the key is locked.

SF.SYM\_AUT.BAC enforces mutual authentication during Basic Access Control mechanism and manages the key exchanges between the terminal and the TOE. The SSF detects each unsuccessful authentication attempt. In such a case it warns the connected terminal. In case of successful termination of the protocol it stores appropriate keys for the secure messaging.

SF.SYM\_AUT.BAC\_RESTR restricts false Basic Access Control authentication attempts. After unsuccessful BAC authentication there is delay before next authentication attempt is possible. Every consecutive false attempt increases the delay until maximum value is reached.

The strength of function is high because the random number generation is based on probabilistic and/or permutational mechanisms.

### 6.1.1.4 SF.SM: Secure Messaging

The SF.SM function provides the management of the secure channel for the sensitive data exchange with the terminal. The integrity and authenticity of the communication is handled by using encryption and Message Authentication Codes. The authentication procedures differ between life cycles states, but once the session keys are generated, the SM processing is equal in all of them. If a SM error occurs, the session keys are cleared and the SM is aborted. Defined authentication status information is also cleared upon such event. A SM error may be due to not using SM, having too few or wrong SM fields, incorrect order of SM fields or having MAC or padding errors in SM fields.

This function has no strength.

### 6.1.1.5 SF.CA: Chip Authentication

SF.CA enforces Chip Authentication protocol. It is a Diffie-Hellman key agreement procedure. This function provides new session keys for secure messaging.

This function has no strength.

### 6.1.1.6 SF.TA CER: Validity of the Certificate Chain

The SF.TA\_CER security function is divided to the following SSFs:

- 1. SF.TA\_CER.VERIFY
- 2. SF.TA\_CER.TRUST\_UPDATE
- 3. SF.TA\_CER.TRUST\_ATOMIC
- 4. SF.TA\_CER.CURRENT\_DATE

The SF.TA\_CER.VERIFY enforces the Verify Certificate function during Terminal Authentication process through PSO: VERIFY CERTIFICATE command. The public key of the certification authority ( $PK_{CVCA}$ ) to be used in the first verification process shall be present in the card (in EF.CVCA and in a key object) and is referenced with a prior MSE: SET DST command. This public key is called a *trustpoint*. At least two chained certificates are expected to be provided:  $C_{DV}$  and  $C_{IS}$ .

Additionally, if there exists a newer trustpoint(s) and the corresponding link certificate(s)  $C_{CVCA}$  are stored in the terminal, there may be an indefinite number of trustpoint updates before the presentation of the certificate chain. The function SF.TA\_CER.TRUST\_UPDATE enforces management of the trust point. When receiving a new  $PK_{CVCA}$ , PSO VERIFY CERTIFICATE must perform the following operations:

- Search for an unused CVCA public key object (detected by checking if the object contains a key and if the key is listed in EF.CVCA).
- Write the new key into that key object (no backup management required as long as an interruption cannot corrupt the object).
- Update EF.CVCA to list the new key in the beginning of the file, and the younger one of the possible previous keys, unless it has expired (backup management required). This process practically disables the oldest key and any expired key.

The SF.TA\_CER.TRUST\_ATOMIC ensures that the operations for enabling or disabling a  $PK_{CVCA}$  public key (including key object manipulation and EF.CVCA modification) constitute one atomic operation. SF.TA\_CER.CURRENT\_DATE manages Current Date. This information is updated in the case that the effective date of the received certificate ( $C_{CVCA}$ ,  $C_{DV}$  or  $C_{IS}$ ) is later than the Current Date, and the certificate has been signed by the CVCA or a domestic DV.

This function has no strength.

#### 6.1.1.7 SF.TA AUT: Asymmetric Authentication Mechanism

The SF.TA\_CER security function is divided to the following SSFs:

- 1. SF.TA AUT.RNG
- 2. SF.TA\_AUT.EXT\_AUT

The SF.TA\_AUT.RNG provides pseudo-random numbers.

The SF.TA\_AUT.EXT\_AUT allows the authentication of a terminal by the mean of an external authentication using asymmetric keys. This SF completes the Terminal Authentication procedure. It detects each unsuccessful authentication attempt. In such a case it warns the connected terminal.

The strength of function is high because the random number generation is based on probabilistic and/or permutational mechanisms.

## 6.1.2 TSFs provided by the Infineon SLE66CLX800PE chip

The evaluation is a composite evaluation and uses the results of the CC evaluation provided by [CR-INFINEON]. The IC and its primary embedded software have been evaluated at level EAL 5 with a minimum strength level for its security functions of SOF-high.

| SF    | Description                              |
|-------|--|
| SEF.1 | Operating state checking                 |
| SEF.2 | Phase management with test mode lock-out |
| SEF.3 | Protection against snooping              |
| SEF.4 | Data encryption and data disguising      |
| SEF.5 | Random number generation                 |
| SEF.6 | TSF self test                            |
| SEF.7 | Notification of physical attack          |
| SEF.8 | Memory Management Unit (MMU)             |
| SEF.9 | Cryptographic support                    |

Table 6-3. Security Functions provided by the SLE66CLX800PE chip.

#### 6.1.2.1 SEF.1: Operating state checking

Correct function of the TOE is only given in the specified range of the environmental operating parameters. To prevent an attack exploiting those circumstances it is necessary to detect if the specified range is left.

All operating signals are filtered to prevent malfunction.

In addition the operating state is monitored with sensors for the operating voltage, clock signal frequency, and temperature and electro magnetic radiation. The TOE falls into the defined secure state in case of a specified range violation. The defined secure state causes the chip internal reset process.

The parameters for the filters and sensors are set during production and not accessible by the Embedded Software after TOE finishing.

The data in the EEPROM are automatically monitored. In order to prevent accidental bit faults during production in the ROM, over the data stored in ROM a CRC-Checksum is calculated.

#### 6.1.2.2 SEF.2: Phase management with test mode lock-out

The life cycle of the TOE is split-up in several phases. Chip development and production (phase 2,

3, 4) and final use (phase 4-7) is a rough split-up from TOE point of view. These phases are implemented in the TOE as test mode (phase 2, 3, 4) and user mode (phase 1, 4-7). In addition a chip identification mode exists which is active in all phases.

During start-up of the TOE the decision for the user mode or the test mode is taken dependent on several phase identifiers (phase management). If test mode is the active phase the TOE requests authentication before any action (test mode lock-out).

If the chip identification mode is requested the chip identification data (O.Identification) stored in a non modifiable EEPROM area is reported.

# 6.1.2.3 SEF.3: Protection against snooping

Several mechanisms protect the TOE against snooping the design or the user data during operation and even it is out of operation (power down).

There are topological design measures for disguise, such as the use of the top metal layer with active signals for protecting critical data. The entire design is kept in a non standard way to prevent attacks using standard analysis methods. A Smartcard dedicated CPU with a non public bus protocol is used which makes analysis complicated.

# 6.1.2.4 SEF.4: Data encryption and data disguising

The readout of data can be controlled with the use of encryption. An attacker can not use the data obtained by espionage due to their encryption.

The memory contents of the TOE are encrypted on chip to protect against data analysis on stored data as well as on internally transmitted data. In addition the data transferred over the bus to and from (bi-directional encryption) the special SFRs (CRC, RNG, ACE, DDES) is encrypted automatically with a dynamic key change. The encryption is performed by a simple XOR but with the key change in short intervals the security level of a strong one-time pad is given.

To prevent interpretation of leaked processed or transferred information randomness is inserted in the information. In addition important parts of the CPU and the complete DES component are especially designed to counter leakage attacks like DPA or EMA. The current consumption is independent of the processed data.

The information leakage is kept low with special design measures. An interpretation of leaked data is not possible as all the data is encrypted.

#### 6.1.2.5 SEF.5: Random number generation

Random data is essential for cryptography as well as for physical security mechanisms. The TOE is equipped with a true random generator based on physical probabilistic controlled effects. The random data can be used from the Smartcard Embedded Software as well as from the security enforcing functions. It should fulfill the requirements from the functionality class P2 of [AIS31].

The generated numbers are true random due to the construction principle.

The SEF5 uses a special metric as defined in [AIS31].

#### 6.1.2.6 <u>SEF.6: TSF self test</u>

The TSF of the TOE has either a hardware controlled self test which can be started from the Smartcard Embedded Software by a RMS function call or can be tested directly from the Smartcard Embedded Software for the active shield. The tested security enforcing functions are SEF1, SEF5 and SEF7.

#### 6.1.2.7 SEF.7: Notification of physical attack

The entire surface of the TOE is protected with the active shield. Attacks over the surface are detected when the shield lines are cut or get contact.

## 6.1.2.8 SEF.8: Memory Management Unit (MMU)

The MMU in the TOE gives the Smartcard Embedded Software the possibility to define different access rights for memory areas and components. In case of an access violation the MMU will generate a non maskable interrupt (NMI). Then an interrupt service routine (ISR) can react on the access violation.

#### 6.1.2.9 SEF.9: Cryptographic support

The TOE is equipped with several hardware accelerators to support the standard cryptographic operations. This security enforcing function is introduced to include the cryptographic operation in the scope of the evaluation as the cryptographic function itself is not used from the TOE security policy. On the other hand these functions are of special interest for the use of the hardware as platform for the software. The component is a hardware DES encryption unit. The key for the cryptographic 3DES operations are provided from the Smartcard Embedded Software (environment).



#### **6.2 ASSURANCE MEASURES**

| Assurance Measure | Document title                              |
|-------------------|---|
| AM_ASE            | eTravel EAC V1 Security Target              |
| AM_ADV_FSP        | Functional Specifications eTravel EAC V1    |
| AM_ALC            | Class ALC eTravel EAC V1                    |
| AM_ACM            | Class ACM eTravel EAC V1                    |
| AM_ADO            | Class ADO eTravel EAC V1                    |
| AM_ADV_HLD        | High Level Design eTravel EAC V1            |
| AM_ADV_LLD        | Low Level Design eTravel EAC V1             |
| AM_AGD_ADM        | Administrator Guidance eTravel EAC V1       |
| AM_AGD_USR        | User Guidance eTravel EAC V1                |
| AM_ATE            | Class ATE eTravel EAC V1                    |
| AM_AVA_MSU        | Misuse eTravel EAC V1                       |
| AM_AVA_VLA_SOF    | Vulnerability analysis – SOF eTravel EAC V1 |
| AM_CODE           | Source Code for eTravel EAC V1              |

Table 6-4. Assurance Measures.

The development team uses a configuration management system that supports the generation of the TOE. The configuration management system is well documented and identifies all different configuration items. The configuration management tracks the implementation representation, design documentation, test documentation, user documentation, administrator documentation. The security of the configuration management is described in detail in a separate document.

The delivery process of the TOE is well defined and follows strict procedures. Several measures prevent the modification of the TOE based on the developer's master copy and the user's version. The Administrator and the User are provided with necessary documentation for initialization and start-up of the TOE.

The implementation is based on an informal high-level and low-level design of the components of the TOE. The description is sufficient to generate the TOE without other design requirements.

The correspondence of the Security Functional Requirements (SFR) with less abstract representations will be demonstrated in a separate document. This addresses ADV\_FSP, ADV\_HLD, ADV\_LLD. ADV\_IMP and ADV\_RCR.

The tools used in the development environment are appropriate to protect the confidentiality and integrity of the TOE design and implementation. The development is controlled by a life cycle model of the TOE. The development tools are well defined and documented.

The Gemalto R&E organization is equipped with organizational and personnel means that are necessary to develop the TOE.

As the evaluation is identified as a composite evaluation based on the CC evaluation of the hardware, the assurance measures related to the hardware (IC) will be provided by documents of the IC manufacturer.

# 7. PP CLAIMS

#### 7.1 PP REFERENCE

The eTravel EAC V1 64K security target is conformant with the Protection Profile "Machine Readable Travel Document with ICAO Application, Extended Access Control" BSI-PP-0026 version 1.1.

# 7.2 PP TAILORING

The main refinement and tailoring operated on the PP is inlay manufacturing as described in chapter 2.5.

The refinements to the security functional requirements of the TOE:

- 1. FCS\_CKM.4/MRTD: Cryptographic key destruction
- 2. FIA\_UID.1.2: Timing of identification
- 3. FIA\_UAU.1.2: Timing of authentication
- 4. FIA\_AFL.1.1: Authentication failure handling
- 5. FIA\_AFL.1.2: BAC authentication failure handling
- 6. FMT\_MTD.1.1/CAPK: Specification of management functions
- 7. FPT\_EMSEC.1.1: User data which shall not emit electromagnetic or current emissions
- 8. FPT\_EMSEC.1.2: User data which shall be protected against access through smart card circuit contacts
- 9. FPT\_TST.1.1: TSF testing
- 10. FPT\_PHP.3: Resistance to physical attack

# 8. RATIONALES

# 8.1 SECURITY OBJECTIVES RATIONALE

The following table provides an overview for security objectives coverage.

|                       | OT.AC_PERS | OT.DATA_INT | OT.DATA_CONF | OT.SENS_DATA_CONF | OT.IDENTIFICATION | OT.CHIP_AUTH_PROOF | OT.PROT_ABUSE_FUNC | OT.PROT_INF_LEAK | OT.PROT_PHYS_TAMPER | OT.PROT_MALFUNCTION | OD.ASSURANCE | OD.MATERIAL | OE.PERSONALIZATION | OE.PASS_AUTH_SIGN | OE.AUTH_KEY_MRTD | OE.AUTHORIZ_SENS_DATA | OE.EXAM_MRTD | OE.PASSIVE_AUTH_VERIF | OE.PROT_LOGICAL_MRTD | OE.EXT_INSP_SYSTEM |
|-----------------------|------------|-------------|--------------|-------------------|-------------------|--------------------|--------------------|------------------|---------------------|---------------------|--------------|-------------|--------------------|-------------------|------------------|-----------------------|--------------|-----------------------|----------------------|--------------------|
| T.CHIP_ID             |            |             | Х            |                   | Х                 |                    |                    |                  |                     |                     |              |             |                    |                   |                  |                       |              |                       | Х                    |                    |
| T.SKIMMING            |            |             | Χ            |                   |                   |                    |                    |                  |                     |                     |              |             |                    |                   |                  |                       |              |                       |                      |                    |
| T.READ_SENSITIVE_DATA |            |             |              | Χ                 |                   |                    |                    |                  |                     |                     |              |             |                    |                   |                  | Χ                     |              |                       |                      | Х                  |
| T.FORGERY             | Х          | Х           |              |                   |                   |                    |                    |                  | Χ                   |                     |              |             |                    | Х                 |                  |                       | Х            | Χ                     |                      |                    |
| T.COUNTERFEIT         |            |             |              |                   |                   | Χ                  |                    |                  |                     |                     |              | Χ           |                    |                   | Χ                |                       | Χ            |                       |                      |                    |
| T.ABUSE_FUNC          |            |             |              |                   |                   |                    | Х                  |                  |                     |                     |              |             |                    |                   |                  |                       |              |                       |                      |                    |
| T.INFORMATION_LEAKAGE |            |             |              |                   |                   |                    |                    | Х                |                     |                     |              |             |                    |                   |                  |                       |              |                       |                      |                    |
| T.PHYS_TAMPER         |            |             |              |                   |                   |                    |                    |                  | Χ                   |                     |              |             |                    |                   |                  |                       |              |                       |                      |                    |
| T.MALFUNCTION         |            |             |              |                   |                   |                    |                    |                  |                     | Χ                   |              |             |                    |                   |                  |                       |              |                       |                      |                    |
| P.MANUFACT            |            |             |              |                   |                   |                    |                    |                  |                     |                     | Χ            | Х           |                    |                   |                  |                       |              |                       |                      |                    |
| P.PERSONALIZATION     | Χ          |             |              |                   |                   |                    |                    |                  |                     |                     | Χ            |             | Χ                  |                   |                  |                       |              |                       |                      |                    |
| P.PERSONAL_DATA       |            | Х           | Χ            |                   |                   |                    |                    |                  |                     |                     |              |             |                    |                   |                  |                       |              |                       | Χ                    |                    |
| P.SENSITIVE_DATA      |            |             |              | Χ                 |                   |                    |                    |                  |                     |                     |              |             |                    |                   |                  | Χ                     |              |                       |                      | Х                  |
| A.PERS_AGENT          |            |             |              |                   |                   |                    |                    |                  |                     |                     |              |             | Χ                  |                   |                  |                       |              |                       |                      |                    |
| A.INSP_SYS            |            |             |              |                   |                   |                    |                    |                  |                     |                     |              |             |                    |                   |                  |                       | Х            |                       | Х                    |                    |
| A.SIGNATURE_PKI       |            |             |              |                   |                   |                    |                    |                  |                     |                     |              |             |                    | Х                 |                  |                       | Х            |                       |                      |                    |
| A.AUTH_PKI            |            |             |              |                   |                   |                    |                    |                  |                     |                     |              |             |                    |                   |                  | Χ                     |              |                       |                      | Х                  |

Table 8-1. Security Objective Rationale

The OSP **P.Manufact** "Manufacturing of the MRTD's chip" requires the quality and integrity of the manufacturing process and control the MRTD's material in the Phase 2 Manufacturing including unique identification of the IC by means of the Initialization Data and the writing of the Pre-personalization Data. The security objective for the TOE environment **OD.Assurance** "Assurance Security Measures in Development and Manufacturing Environment" address these obligations of the IC Manufacturer and MRTD Manufacturer.

**OD.Material** "Control over MRTD material" ensures that materials, equipment and tools used to produce genuine and authentic MRTDs must be controlled in order to prevent their usage for production of counterfeit MRTDs.

The OSP **P.Personalization** "Personalization of the MRTD by issuing State or Organization only" addresses (i) the enrolment of the logical MRTD by the Personalization Agent as described in the security objective for the TOE environment **OE.Personalization** "Personalization of logical MRTD", and (ii) the access control for the user data and TSF data as described by the security objective **OT.AC\_Pers** "Access Control for Personalization of logical MRTD". Note, the manufacturer equips the TOE with the Personalization Agent Authentication key(s) according to **OD.Assurance** "Assurance Security Measures in Development and Manufacturing Environment". The security objective **OT.AC\_Pers** limits the management of TSF data and the management of TSF to the Personalization Agent.

The OSP **P.Personal\_Data** "Personal data protection policy" requires that the logical MRTD can be used only with agreement of the MRTD holder i.e. if the MRTD is presented to an inspection system. This OSP is covered by security objectives for the TOE and the TOE environment depending on the use of the Chip Authentication Protocol and the secure messaging based on session keys agreed in this protocol. The security objective **OT.Data\_Conf** requires the TOE to implement the Basic Access Control as defined by ICAO [PKI] and enforce Basic Inspection System to authenticate itself by means of the Basic Access Control based on knowledge of the Document Basic Access Key. The security objective **OE.Prot\_Logical\_MRTD** "Protection of data of the logical MRTD" requires the inspection system to protect their communication with the TOE before secure messaging is successfully established based on the Chip Authentication Protocol. After successful Chip Authentication the security objective **OT.Data\_Int** "Integrity of personal data" ensure the integrity of the logical MRTD data during their transmission to the General Inspection System.

The OSP P.Sensitive\_Data "Privacy of sensitive biometric reference data" is fulfilled and the threat T.Read\_Sensitive\_Data "Read the sensitive biometric reference data" is countered by the TOE-objective OT.Sens\_Data\_Conf "Confidentiality of sensitive biometric reference data" requiring that read access to EF.DG3 and EF.DG4 (containing the sensitive biometric reference data) is only granted to authorised inspection systems. Furthermore it is required that the transmission of these data ensures the data's confidentiality. The authorisation bases on Document Verifier certificates issued by the issuing state or organisation as required by OE.Authoriz\_Sens\_Data "Authorisation for use of sensitive biometric reference data". The Document Verifier of the receiving state has to authorize Extended Inspection Systems by creating appropriate Inspection System certificates for access to the sensitive biometric reference data as demanded by OE.Ext\_Insp\_Systems "Authorisation of Extended Inspection Systems".

The threat **T.Chip\_ID** "Identification of MRTD's chip" addresses the trace of the MRTD movement by identifying remotely the MRTD's chip through the contactless communication interface. This threat is countered by security objectives for the TOE and the TOE environment depending on the use of the Chip Authentication Protocol and the secure messaging based on session keys agreed in this protocol. The security objective **OT.Identification** "Identification and Authentication of the TOE" by limiting the TOE chip identification to the Basic Inspection System. The security objective **OE.Prot\_Logical\_MRTD** "Protection of data of the logical MRTD" requires the inspection system to protect to their communication (as Basic Inspection System) with the TOE before secure messaging based on the Chip Authentication Protocol is successfully established. After successful Chip Authentication the security objective **OT.Data\_Conf** "Confidentiality of personal data" ensures the confidentiality of the logical MRTD data during their transmission to the General Inspection System.

The threat **T.Skimming** "Skimming digital MRZ data or the digital portrait" addresses the reading of the logical MRTD trough the contactless interface outside the communication between the MRTD's chip and Inspection System. This threat is countered by the security objective **OT.Data\_Conf** "Confidentiality of personal data" through Basic Access Control allowing read data access only after successful authentication of the Basic Inspection System.

The threat **T.Forgery** "Forgery of data on MRTD's chip" address the fraudulent alteration of the complete stored logical MRTD or any part of it. The security objective **OT.AC\_Pers** "Access Control for Personalization of logical MRTD" requires the TOE to limit the write access for the logical MRTD to the trustworthy Personalization Agent (cf. OE.Personalization). The TOE will protect the integrity of the stored logical MRTD according the security objective **OT.Data\_Int** "Integrity of personal data" and **OT.Prot\_Phys-Tamper** "Protection against Physical Tampering". The examination of the presented MRTD passport book according to **OE.Exam\_MRTD** "Examination of the MRTD passport book" shall ensure that passport book does not contain a sensitive contactless chip which may present the complete unchanged logical MRTD. The TOE environment will detect partly forged logical MRTD data by means of digital signature which will be

created according to **OE.Pass\_Auth\_Sign** "Authentication of logical MRTD by Signature" and verified by the inspection system according to **OE.Passive\_Auth\_Verif** "Verification by Passive Authentication".

The threat **T.Counterfeit** "MRTD's chip" addresses the attack of unauthorised copy or reproduction of the genuine MRTD chip. This attack is thwarted by chip an identification and authenticity proof required by **OT.Chip\_Auth\_Proof** "Proof of MRTD's chip authentication" using a authentication key pair to be generated by the issuing state or organisation. The Public Chip Authentication Key has to be written into EF.DG14 and signed by means of Documents Security Objects as demanded by **OE.Auth\_Key\_MRTD** "MRTD Authentication Key". According to **OE.Exam\_MRTD** "Examination of the MRTD passport book" the General Inspection system has to perform the Chip Authentication Protocol to verify the authenticity of the MRTD's chip. MRTDs must be controlled in order to prevent their usage for production of counterfeit MRTDs targeted on by **OD.Material**.

The threat **T.Abuse-Func** "Abuse of Functionality" addresses attacks of misusing MRTD's functionality to disable or bypass the TSFs. The security objectives for the TOE **OT.Prot\_Abuse\_Func** "Protection against buse of functionality" ensure that the usage of functions which may not be used in the operational phase is effectively prevented. Therefore attacks intending to abuse functionality in order to disclose or manipulate critical (User) Data or to affect the TOE in such a way that security features or TOE's functions may be bypassed, deactivated, changed or explored shall be effectively countered.

The threats **T.Information\_Leakage** "Information Leakage from MRTD's chip", **T.Phys-Tamper** "Physical Tampering" and **T.Malfunction** "Malfunction due to Environmental Stress" are typical for integrated circuits like smart cards under direct attack with high attack potential. The protection of the TOE against these threats are addressed by the directly related security objectives **OT.Prot\_Inf\_Leak** "Protection against Information Leakage", **OT.Prot\_Phys-Tamper** "Protection against Physical Tampering" and **OT.Prot\_Malfunction** "Protection against Malfunctions".

The assumption **A.Pers\_Agent** "Personalization of the MRTD's chip" is covered by the security objective for the TOE environment **OE.Personalization** "Personalization of logical MRTD" including the enrolment, the protection with digital signature and the storage of the MRTD holder personal data and the enabling of security features of the TOE according to the decision of the Issuing State or Organization concerning the Basic Access Control.

The examination of the MRTD passport book addressed by the assumption A.Insp\_Sys "Inspection Systems for global interoperability" is covered by the security objectives for the TOE environment OE.Exam\_MRTD "Examination of the MRTD passport book" which requires the inspection system to examine physically the MRTD, the Basic Inspection System to implement the Basic Access Control, and the General Inspection Systems and Extended Inspection Systems to implement and to perform the Chip Authentication Protocol to verify the Authenticity of the presented MRTD's chip. The security objectives for the TOE environment OE.Prot\_Logical\_MRTD "Protection of data of the logical MRTD" require the Inspection System to protect the logical MRTD data during the transmission and the internal handling.

The assumption **A.Signature\_PKI** "PKI for Passive Authentication" is directly covered by the security objective for the TOE environment **OE.Pass\_Auth\_Sign** "Authentication of logical MRTD by Signature" covering the necessary procedures for the Country Signing CA Key Pair and the Document Signer Key Pairs. The implementation of the signature verification procedures is covered by **OE.Exam\_MRTD** "Examination of the MRTD passport book".

The assumption **A.Auth\_PKI** "PKI for Inspection Systems" is covered by the security objective for the TOE environment **OE.Authoriz\_Sens\_Data** "Authorisation for use of sensitive biometric reference data" requires the CVCA to limit the read access to sensitive biometric by issuing Document Verifier certificates for authorised receiving States or Organisations only. The Document Verifier of the receiving state is required by **OE.Ext\_Insp\_Systems** "Authorisation of Extended Inspection Systems" to authorise Extended Inspection Systems by creating Inspection System Certificates. Therefore, the receiving issuing State or Organisation has to establish the necessary public key infrastructure.

# 8.2 SECURITY REQUIREMENTS RATIONALE

# 8.2.1 Security Functional Requirements Rationale

The following table provides an overview for security functional requirements coverage.

| ving table provides an overview for security functional requirements coverage. |            |             |              |                   |                   |                    |                    |                  |                     |                     |
|--|------------|-------------|--------------|-------------------|-------------------|--------------------|--------------------|------------------|---------------------|---------------------|
|  | OT.AC_PERS | OT.DATA_INT | OT.DATA_CONF | OT.SENS_DATA_CONF | OT.IDENTIFICATION | OT.CHIP_AUTH_PROOF | OT.PROT_ABUSE_FUNC | OT.PROT_INF_LEAK | OT.PROT_PHYS_TAMPER | OT.PROT_MALFUNCTION |
| FAU_SAS.1  |            |             |              |                   | Х                 |                    |                    |                  |                     |                     |
| FCS_CKM.1/KDF_MRTD   | Х          | Х           | Х            | Х                 |                   | Х                  |                    |                  |                     |                     |
| FCS_CKM.1/DH_MRTD-1  | Х          | Х           |              | Х                 |                   | Х                  |                    |                  |                     |                     |
| FCS_CKM.1/DH_MRTD-2  | Х          | Х           |              | Х                 |                   | Х                  |                    |                  |                     |                     |
| FCS_CKM.4/MRTD   | Х          | Х           | Х            | Х                 |                   |                    |                    |                  |                     |                     |
| FCS_COP.1/SHA_MRTD-1   | Х          | Х           | Х            | Х                 |                   | Х                  |                    |                  |                     |                     |
| FCS_COP.1/SHA_MRTD-2   | Х          | Х           | Х            | Х                 |                   | Х                  |                    |                  |                     |                     |
| FCS_COP.1/SHA_MRTD-3   | Х          | Х           | Х            | Х                 |                   | Х                  |                    |                  |                     |                     |
| FCS_COP.1/SHA_MRTD-4   | Х          | Х           | Х            | Х                 |                   | Х                  |                    |                  |                     |                     |
| FCS_COP.1/TDES_MRTD  | Х          | Х           | Х            |                   |                   | Х                  |                    |                  |                     |                     |
| FCS_COP.1/MAC_MRTD   | Х          | Х           | Х            | Х                 |                   | Χ                  |                    |                  |                     |                     |
| FCS_COP.1/SIG_VER-1  | Х          |             |              | Х                 |                   |                    |                    |                  |                     |                     |
| FCS_COP.1/SIG_VER-2  | Х          |             |              | X                 |                   |                    |                    |                  |                     |                     |
| FCS_RND.1/MRTD   | Х          |             |              | X                 |                   |                    |                    |                  |                     |                     |
| FIA_UID.1  | Х          | Х           | Х            | X                 | Х                 |                    |                    |                  |                     |                     |
| FIA_UAU.1  | Х          | Х           | Х            | Х                 | Х                 |                    |                    |                  |                     |                     |
| FIA_UAU.4/MRTD   | Х          | Х           | Х            | Х                 |                   |                    |                    |                  |                     |                     |
| FIA_UAU.5/MRTD   | Х          | Х           | Х            | Х                 |                   |                    |                    |                  |                     |                     |
| FIA_UAU.6/MRTD   | Х          | Х           | Х            | Х                 |                   |                    |                    |                  |                     |                     |
| FIA_AFL.1  |            |             | Х            |                   |                   |                    |                    |                  |                     |                     |
| FIA_API.1/CAP  |            |             |              |                   |                   | Х                  |                    |                  |                     |                     |
| FDP_ACC.1  | Х          | Х           | Х            | Х                 |                   |                    |                    |                  |                     |                     |
| FDP_ACF.1  | Х          | Х           | Х            | Х                 |                   |                    |                    |                  |                     |                     |

|                     | OT.AC_PERS | OT.DATA_INT | OT.DATA_CONF | OT.SENS_DATA_CONF | OT.IDENTIFICATION | OT.CHIP_AUTH_PROOF | OT.PROT_ABUSE_FUNC | OT.PROT_INF_LEAK | OT.PROT_PHYS_TAMPER | OT.PROT_MALFUNCTION |
|---------------------|------------|-------------|--------------|-------------------|-------------------|--------------------|--------------------|------------------|---------------------|---------------------|
| FDP_UCT.1/MRTD      |            |             | Х            | Х                 |                   |                    |                    |                  |                     |                     |
| FDP_UIT.1/MRTD      |            | Х           |              | Х                 |                   |                    |                    |                  |                     |                     |
| FMT_SMF.1           | Х          | Х           | Х            |                   |                   |                    |                    |                  |                     |                     |
| FMT_SMR.1           | Х          | Х           | Х            |                   |                   |                    |                    |                  |                     |                     |
| FMT_LIM.1           |            |             |              |                   |                   |                    | Х                  |                  |                     |                     |
| FMT_LIM.2           |            |             |              |                   |                   |                    | Х                  |                  |                     |                     |
| FMT_MTD.1/INI_ENA   |            |             |              |                   | Х                 |                    |                    |                  |                     |                     |
| FMT_MTD.1/INI_DIS   |            |             |              |                   | Х                 |                    |                    |                  |                     |                     |
| FMT_MTD.1/CVCA_INI  |            |             |              | Х                 |                   |                    |                    |                  |                     |                     |
| FMT_MTD.1/CVCA_UPD  |            |             |              | X                 |                   |                    |                    |                  |                     |                     |
| FMT_MTD.1/DATE      |            |             |              | Х                 |                   |                    |                    |                  |                     |                     |
| FMT_MTD.1/KEY_WRITE | Х          |             | Х            |                   |                   |                    |                    |                  |                     |                     |
| FMT_MTD.1/CAPK      |            | Х           | Х            | Х                 |                   | Х                  |                    |                  |                     |                     |
| FMT_MTD.1/KEY_READ  | Х          | Х           | Х            | Х                 |                   | Х                  |                    |                  |                     |                     |
| FMT_MTD.3           |            |             |              | Х                 |                   |                    |                    |                  |                     |                     |
| FPT_EMSEC.1         | Х          |             |              |                   |                   |                    |                    | Х                |                     |                     |
| FPT_TST.1           |            |             |              |                   |                   |                    |                    | Х                |                     | X                   |
| FPT_RVM.1           |            |             |              |                   |                   |                    | Х                  |                  |                     |                     |
| FPT_FLS.1           |            |             |              |                   |                   |                    |                    | Х                |                     | X                   |
| FPT_PHP.3           |            |             |              |                   |                   |                    |                    | Х                | Х                   |                     |
| FPT_SEP.1           |            |             |              |                   |                   |                    | Х                  |                  |                     | Х                   |

Table 8-2. Coverage of Security Objective for the TOE by SFR

The security objective **OT.AC\_Pers** "Access Control for Personalization of logical MRTD" addresses the access control of the writing the logical MRTD and the management of the TSF for Basic Access Control. The write access to the logical MRTD data are defined by the SFR FIA\_UID.1, FIA\_UAU.1, FDP\_ACC.1 and FDP\_ACF.1 in the same way: only the successfully authenticated Personalization Agent is allowed to write the data of the groups EF.DG1 to EF.DG16 of the logical MRTD only once. The SFR FMT\_SMR.1 lists the roles (including Personalization Agent) and the SFR FMT\_SMF.1 lists the TSF management functions

(including Personalization). The Personalization Agent handles the Document Basic Access Keys according to the SFR FMT\_MTD.1/KEY\_WRITE as authentication reference data for Basic Access Control.

The authentication of the terminal as Personalization Agent shall be performed by TSF according to SRF FIA\_UAU.4/MRTD and FIA\_UAU.5/MRTD. If the Basic Access Control Authentication Mechanism with the Personalization Agent Authentication Key is used the TOE will use the FCS\_RND.1/MRTD (for the generation of the challenge), FCS\_CKM.1/KDF\_MRTD, FCS\_COP.1/SHA\_MRTD-1 (for the derivation of the session keys), and FCS\_COP.1/TDES\_MRTD and FCS\_COP.1/MAC\_MRTD (for the ENC\_MAC\_Mode secure messaging). and FIA\_UAU.6/MRTD (for the re-authentication). If the Personalization Terminal want to authenticate themselves to the TOE by means of the Terminal Authentication Protocol (after Chip Authentication) with the Personalization Agent Keys the TOE will use TSF according to the FCS RND.1/MRTD (for the generation of the challenge), FCS CKM.1/DH MRTD-1, FCS\_CKM.1/DH\_MRTD-2, FCS\_CKM.1/KDF\_MRTD, FCS\_COP.1/SHA\_MRTD-1, FCS COP.1/SHA MRTD-2, FCS COP.1/SHA MRTD-3, FCS COP.1/SHA MRTD-4 (for the derivation of session keys after Chip Authentication), and FCS COP.1/TDES MRTD FCS\_COP.1/MAC\_MRTD (for the ENC\_MAC\_Mode secure messaging), FCS\_COP.1/SIG\_VER-1, FCS COP.1/SIG VER-2 (as part of the Terminal Authentication Protocol) and FIA UAU.6/MRTD (for the reauthentication). If the Personalization Terminal want to authenticate themselves to the TOE by means of the Symmetric Authentication Mechanism with Personalization Agent Key the TOE will use TSF according to the FCS RND.1/MRTD (for the generation of the challenge) and FCS COP.1/TDES MRTD (to verify the authentication attempt). The session keys are destroyed according to FCS CKM.4 after use.

The SFR FMT\_MTD.1/KEY\_READ prevents read access to the secret key of the Personalization Agent Keys and ensures together with the SFR FPT\_EMSEC.1 the confidentially of these keys.

The security objective **OT.Data\_Int** "Integrity of personal data" requires the TOE to protect the integrity of the logical MRTD stored on the MRTD's chip against physical manipulation and unauthorized writing. The write access to the logical MRTD data is defined by the SFR FDP\_ACC.1 and FDP\_ACF.1 in the same way: only the Personalization Agent is allowed to write the data in EF.DG1 to EF.DG16 of the logical MRTD (FDP\_ACF.1.2, rule 1) and terminals are not allowed to modify any of the data in EF.DG1 to EF.DG16 of the logical MRTD (cf. FDP\_ACF.1.4). The Personalization Agent must identify and authenticate themselves aaccording to FIA\_UID.1 and FIA\_UAU.1 before accessing these data. The SFR FMT\_SMR.1 lists the roles and the SFR FMT\_SMF.1 lists the TSF management functions.

The TOE supports the inspection system detect any modification of the transmitted logical MRTD data after Chip Authentication. The authentication of the terminal as Personalization Agent shall be performed by TSF SRF FIA\_UAU.4/MRTD, FIA\_UAU.5/MRTD and FIA\_UAU.6/MRTD. FIA\_UAU.6/MRTD and FDP\_UIT.1/MRTD requires the integrity protection of the transmitted data after chip authentication by means of secure messaging implemented by the cryptographic functions according to FCS\_CKM.1/DH\_MRTD-2 FCS\_CKM.1/DH\_MRTD-1, (for the generation of shared FCS\_CKM.1/KDF\_MRTD, FCS\_COP.1/SHA\_MRTD-1, FCS COP.1/SHA\_MRTD-2, FCS\_COP.1/SHA\_MRTD-3, FCS\_COP.1/SHA\_MRTD-4 (for the derivation of the new session keys), and FCS COP.1/TDES MRTD and FCS COP.1/MAC MRTD for the ENC MAC Mode secure messaging. The session keys are destroyed according to FCS CKM.4 after use.

The SFR FMT\_MTD.1/CAPK and FMT\_MTD.1/KEY\_READ requires that the Chip Authentication Key cannot be written unauthorized or read afterwards.

The security objective **OT.Data\_Conf** "Confidentiality of personal data" requires the TOE to ensure the confidentiality of the logical MRTD data in EF.DG1 to EF.DG16. The SFR FIA\_UID.1 and FIA\_UAU.1 allow only those actions before identification respective authentication which do not violate OT.Data\_Conf. The read access to the logical MRTD data is defined by the FDP\_ACC.1 and FDP\_ACF.1.2: only the successful authenticated Personalization Agent, Basic Inspection Systems117 and Extended Inspection Systems are allowed to read the data of the logical MRTD. The SFR FMT\_SMR.1 lists the roles (including Personalization Agent and Basic Inspection System) and the SFR FMT\_SMF.1 lists the TSF management functions (including Personalization for the key management for the Document Basic Access Keys). The SFR FMT\_MTD.1/KEY\_WRITE addresses the key management and FMT\_MTD.1/KEY\_READ prevents reading of the Document Basic Access Keys.

The SFR FIA\_AFL.1 strengthens the authentication function as terminal part of the Basic Access Control Authentication Protocol or other authentication functions if necessary. The SFR FIA\_UAU.4/MRTD prevents reuse of authentication data to strengthen the authentication of the user. The SFR FIA\_UAU.5/MRTD enforces the TOE (i) to accept the authentication attempt as Basic Inspection System only by means of the Basic Access Control Authentication Mechanism with the Document Basic Access Keys and (ii) to accept

chip authentication only after successful authentication as Basic Inspection System. Moreover, the SFR FIA\_UAU.6/MRTD requests secure messaging after successful authentication of the terminal with Basic Access Control Authentication Mechanism.

After Chip authentication the TOE and the General Inspection System establish protection of the communication by secure messaging (cf. the SFR FDP\_UCT.1/MRTD and FDP\_UIT.1/MRTD) in ENC\_MAC\_Mode by means of the cryptographic functions according to FCS\_CKM.1/DH\_MRTD-1 and FCS\_CKM.1/DH\_MRTD-2 (for the generation of shared secret), FCS\_CKM.1/KDF\_MRTD, FCS\_COP.1/SHA\_MRTD-1, FCS\_COP.1/SHA\_MRTD-2, FCS\_COP.1/SHA\_MRTD-3, FCS\_COP.1/SHA\_MRTD-4 (for the derivation of the new session keys), and FCS\_COP.1/TDES\_MRTD and FCS\_COP.1/MAC\_MRTD for the ENC\_MAC\_Mode secure messaging. The session keys are destroyed according to FCS\_CKM.4 after use. The SFR FMT\_MTD.1/CAPK and FMT\_MTD.1/KEY\_READ requires that the Chip Authentication Key cannot be written unauthorized or read afterwards.

Note, neither the security objective OT.Data\_Conf nor the SFR FIA\_UAU.5/MRTD requires the Personalization Agent to use the Basic Access Control Authentication Mechanism or secure messaging.

The security objective **OT.Sense\_Data\_Conf** "Confidentiality of sensitive biometric reference data" is enforced by the Access Control SFP defined in FDP\_ACC.1 and FDP\_ACF.1 allowing the data of EF.DG3 and EF.DG4 only to be read by successfully authenticated Extended Inspection System being authorised by a validly verifiable certificate according FCS\_COP.1/SIG\_VER-1 or FCS\_COP.1/SIG\_VER-2.

The SFR FIA\_UID.1 and FIA\_UAU.1 requires authentication of the inspection systems. The SFR FIA\_UAU.5/MRTD requires the successful Chip Authentication before any authentication attempt as Extended Inspection System. The SFR FIA UAU.6/MRTD and FDP UCT.1/MRTD requires the confidentiality protection of the transmitted data after chip authentication by means of secure messaging implemented by the cryptographic functions according to FCS RND.1/MRTD (for the generation of the terminal authentication challenge), FCS CKM.1/DH MRTD-1 and FCS CKM.1/DH MRTD-2 (for the FCS\_CKM.1/KDF\_MRTD, generation shared secret), FCS COP.1/SHA MRTD-1, FCS COP.1/SHA MRTD-2, FCS COP.1/SHA MRTD-3, FCS COP.1/SHA MRTD-4 (for the derivation of the new session keys), and FCS\_COP.1/TDES\_MRTD and FCS\_COP.1/MAC\_MRTD for the ENC\_MAC\_Mode secure messaging. The session keys are destroyed according to FCS\_CKM.4 after use. The SFR FMT\_MTD.1/CAPK and FMT\_MTD.1/KEY\_READ requires that the Chip Authentication Key cannot be written unauthorized or read afterwards.

To allow a verification of the certificate chain as in FMT\_MTD.3 the CVCA's public key and certificate as well as the current date are written or update by authorised identified role as of FMT\_MTD.1/CVCA\_INI, FMT\_MTD.1/CVCA\_UPD and FMT\_MTD.1/DATE.

The security objective **OT.Identification** "Identification and Authentication of the TOE" address the storage of the IC Identification Data uniquely identifying the MRTD's chip in its non-volatile memory. This will be ensured by TSF according to SFR FAU\_SAS.1.

The TOE shall identify itself only to a successful authenticated Basic Inspection System in Phase 4 "Operational Use". The SFR FMT\_MTD.1/INI\_ENA allows only the Manufacturer to write Initialization Data and Pre-personalization Data. The SFR FMT\_MTD.1/INI\_DIS allows the Personalization Agent to disable Initialization Data if their use in the phase 4 "Operational Use" violates the security objective OT.Identification. The SFR FIA\_UID.1 and FIA\_UAU.1 do not allow reading of any data uniquely identifying the MRTD's chip before successful authentication of the Basic Inspection Terminal and will stop communication after unsuccessful authentication attempt.

The security objective **OT.Chip\_Auth\_Proof** "Proof of MRTD's chip authenticity" is ensured by the Chip Authentication Protocol provided by FIA\_API.1/CAP proving the identity of the TOE. The Chip Authentication Protocols defined by FCS\_CKM.1/DH\_MRTD-1 and FCS\_CKM.1/DH\_MRTD-2 are performed using a TOE internally stored confidential private key as required by FMT\_MTD.1/CAPK and FMT\_MTD.1/KEY\_READ. The Chip Authentication Protocol [25] requires additional TSF according to FCS\_CKM.1/KDF\_MRTD, FCS\_COP.1/SHA\_MRTD-1, FCS\_COP.1/SHA\_MRTD-2, FCS\_COP.1/SHA\_MRTD-3, FCS\_COP.1/SHA\_MRTD-4 (for the derivation of the session keys), FCS\_COP.1/TDES\_MRTD and FCS\_COP.1/MAC\_MRTD (for the ENC\_MAC\_Mode secure messaging).

The security objective **OT.Prot\_Abuse-Func** "Protection against Abuse of Functionality" is ensured by (i) the SFR FMT\_LIM.1 and FMT\_LIM.2 which prevent misuse of test functionality of the TOE or other which may not be used after TOE Delivery, (ii) the SFR FPT\_RVM.1 which prevents by monitoring the bypass and deactivation of security features or functions of the TOE, and (iii) the SFR FPT\_SEP.1 which prevents change or explore security features or functions of the TOE by means of separation the other TOE functions.

The security objective **OT.Prot\_Inf\_Leak** "Protection against Information Leakage" requires the TOE to protect confidential TSF data stored and/or processed in the MRTD's chip against disclosure

- by measurement and analysis of the shape and amplitude of signals or the time between events found by measuring signals on the electromagnetic field, power consumption, clock, or I/O lines which is addressed by the SFR FPT\_EMSEC.1,
- by forcing a malfunction of the TOE which is addressed by the SFR FPT\_FLS.1 and FPT\_TST.1, and/or
- by a physical manipulation of the TOE which is addressed by the SFR FPT PHP.3.

The security objective **OT.Prot\_Phys-Tamper** "Protection against Physical Tampering" is covered by the SFR FPT\_PHP.3.

The security objective **OT.Prot\_Malfunction** "Protection against Malfunctions" is covered by (i) the SFR FPT\_TST.1 which requires self tests to demonstrate the correct operation and tests of authorized users to verify the integrity of TSF data and TSF code, (ii) the SFR FPT\_FLS.1 which requires a secure state in case of detected failure or operating conditions possibly causing a malfunction, and (iii) the SFR FPT\_SEP.1 limiting the effects of malfunctions due to TSF domain separation.

The security objectives **OD.Assurance** and **OD.Material** for the IT environment will be supported by non-IT security measures only.

The security objective **OE.Authoriz\_Sens\_Data** is directed to establish the Document Verifier PKI and will be supported by non-IT security measures only.

The following table provides an overview how security functional requirements for the IT environment cover security objectives for the TOE environment. The protection profile describes only those SFR of the IT environment directly related to the SFR for the TOE.

|                           | OE.PERSONALIZATION | OE.PASS_AUTH_SIGN | OE.AUTH_KEY_MRTD | OE.AUTHORIZ_SENS_DATA | OE.EXAM_MRTD | OE.PASS_AUTH_VERIF | OE.PROT_LOGICAL_MRTD | OE.EXT_INSP_SYSTEM |
|---------------------------|--------------------|-------------------|------------------|-----------------------|--------------|--------------------|----------------------|--------------------|
| Document Signer           |                    |                   |                  |                       |              |                    |                      |                    |
| FDP_DAU.1/DS              |                    | Х                 | Х                |                       | Χ            | Х                  |                      |                    |
| Document Verification PKI |                    |                   |                  |                       |              |                    |                      |                    |
| FCS_CKM.1/PKI             |                    |                   |                  | Х                     |              |                    |                      |                    |
| FCS_COP.1/CERT_SIGN       |                    |                   |                  | Х                     |              |                    |                      |                    |
| Basic Inspection System   |                    |                   |                  |                       |              |                    |                      |                    |
| FCS_CKM.1/KDF_BT          | Х                  |                   |                  |                       | Х            |                    | X                    |                    |
| FCS_CKM.4/BT              |                    |                   |                  |                       | Х            |                    | Х                    |                    |
| FCS_COP.1/SHA_BT          | Х                  |                   |                  |                       | Х            |                    | Х                    |                    |
| FCS_COP.1/ENC_BT          | Х                  |                   |                  |                       | Х            |                    | X                    |                    |
| FCS_COP.1/MAC_BT          | Х                  |                   |                  |                       | Х            |                    | Х                    |                    |

|                            | OE.PERSONALIZATION | OE.PASS_AUTH_SIGN | OE.AUTH_KEY_MRTD | OE.AUTHORIZ_SENS_DATA | OE.EXAM_MRTD | OE.PASS_AUTH_VERIF | OE.PROT_LOGICAL_MRTD | OE.EXT_INSP_SYSTEM |
|----------------------------|--------------------|-------------------|------------------|-----------------------|--------------|--------------------|----------------------|--------------------|
| FCS_RND.1/BT               | Х                  |                   |                  |                       | Х            |                    | Х                    |                    |
| FIA_UAU.4/BT               | X                  |                   |                  |                       | Х            |                    | Х                    |                    |
| FIA_UAU.6/BT               | X                  |                   |                  |                       | Х            |                    | Х                    |                    |
| General Inspection System  |                    |                   |                  |                       |              |                    |                      |                    |
| FCS_CKM.1/DH_GIS           | X                  |                   |                  |                       | Х            |                    |                      |                    |
| FCS_COP.1/SHA_GIS          | Х                  |                   |                  |                       | Х            |                    |                      |                    |
| FIA_UAU.4/GIS              |                    |                   |                  |                       | Х            |                    |                      |                    |
| FIA.UAU.5/GIS              |                    |                   |                  |                       | Х            |                    | Х                    |                    |
| FIA_UAU.6/GIS              |                    |                   |                  |                       | Х            |                    | Х                    |                    |
| FDP_UCT.1/GIS              | Х                  |                   |                  |                       | Х            |                    | Х                    |                    |
| FDP_UIT.1/GIS              | Х                  |                   |                  |                       | Х            |                    | Х                    |                    |
| Extended Inspection System |                    |                   |                  |                       |              |                    |                      |                    |
| FCS_COP.1/SIG_SIGN_EIS     | Х                  |                   |                  |                       |              |                    |                      | X                  |
| FCS_COP.1/SHA_EIS          | Х                  |                   |                  |                       |              |                    |                      | X                  |
| FIA_API.1/EIS              | Х                  |                   |                  |                       |              |                    |                      | X                  |
| Personalization Agent      |                    |                   |                  |                       |              |                    |                      |                    |
| FIA_AP I.1 /SYM_PT         | Х                  |                   |                  |                       |              |                    |                      |                    |

Table 8-3. Coverage of Security Objective for the IT environment by SFR

The **OE.Personalization** "Personalization of logical MRTD" requires the Personalization Terminal to authenticate themselves to the MRTD's chip to get the write authorization.

If the Basic Access Control Authentication Mechanism with the Personalization Agent Authentication Key is used the Personalization Terminal will use the FCS\_RND.1/BT (for the generation of the challenge), FCS\_CKM.1/KDF\_BT, FCS\_COP.1/SHA\_BT (for the derivation of the session keys), and FCS\_COP.1/TDES\_BT and FCS\_COP.1/MAC\_BT (for the ENC\_MAC\_Mode secure messaging) to authenticate themselves and to protect the personalization data during transfer.

If the Personalization Terminal want to authenticate themselves to the TOE by means of the Terminal Authentication Protocol (after Chip Authentication) with the Personalization Agent Keys the Personalization Terminal will use TSF according to the FCS\_RND.1/BT (for the generation of the challenge), FCS\_CKM.1/DH\_GIS, FCS\_CKM.1/KDF\_BT, FCS\_COP.1/SHA\_GIS (for the derivation of the new session keys after Chip Authentication), and FCS\_COP.1/TDES\_MRTD and FCS\_COP.1/MAC\_MRTD (for the ENC\_MAC\_Mode secure messaging), FCS\_COP.1/SIG\_SIGN\_EIS, FCS\_COP.1/SHA\_EIS and FIA\_API.1/EIS (as part of the Terminal Authentication Protocol). If the Personalization Terminal want to authenticate themselves to the TOE by means of the Symmetric Authentication Mechanism with

Personalization Agent Key the TOE will use TSF according to the FCS\_RND.1/MRTD (for the generation of the challenge) and FCS\_COP.1/TDES\_MRTD (to verify the authentication attempt). Using the keys derived by means of the Chip Authentication Mechanism the Personalisation Agent will transfer MRTD holder's personalisation data (identity, biographic data, correctly enrolled biometric reference data) in a confidential and integrity protected manner as required by FDP\_UCT.1/GIS and FDP\_UIT.1/GIS.

If the Personalization Terminal uses the Symmetric Authentication Protocol to authenticate themselves to the TOE it shall implement the TSF according to the SFR FIA\_API.1/SYM\_PT.

The **OE.Pass\_Auth\_Sign** "Authentication of logical MRTD Signature" is covered FDP\_DAU.1/DS by requires the Document Signer to provide a capability to generate evidence for the validity of EF.DG1 to EF.DG16 and the Document Security Objects and therefore, to support the inspection system to verify the logical MRTD.

The **OE.Auth\_Key\_MRTD** "MRTD Authentication Key" is covered FDP\_DAU.1/DS by requires the Document Signer to provide a capability to generate evidence for the validity of chip authentication public key in EF.DG14.

The **OE.Authoriz\_Sens\_Data** "Authorization for Use of Sensitive Biometric Reference Data" address the establishment of the Document Verification PKI which include cryptographic key generation for the Document Verification PKI Keys and the signing of the certificates. The SFR FCS\_CKM.1/PKI and FCS\_COP.1/CERT\_SIGN enforce that these cryptographic functions fit the signature verification function for the certificates and the terminal authentication addressed by FCS\_COP.1/SIG\_VER-1 and FCS\_COP.1/SIG\_VER-2.

The **OE.Exam\_MRTD** "Examination of the MRTD passport book" requires the Basic Inspection System for global interoperability to implement the terminal part of the Basic Access Control [6] as required by FCS\_CKM.1/KDF\_BT, FCS\_CKM.4/BT, FCS\_COP.1/SHA\_BT, FCS\_COP.1/ENC\_BT, FCS\_COP.1/ENC\_BT, FCS\_COP.1/BT, FIA\_UAU.4/BT and FIA\_UAU.6/BT. The verification of the authenticity of the MRTD's chip by General Inspection Systems and Extended Inspection Systems (including the functionality of the GIS) is covered by the FCS\_CKM.1/DH\_GIS, FCS\_COP.1/SHA\_GIS, FIA\_UAU.4/GIS, FIA\_UAU.5/GIS and FIA\_UAU.6/GIS providing the Chip Authentication Protocol and checking continuously the messages received from the MRTD's chip. The authenticity of the Chip Authentication Public Key (EF.DG14) is ensured by FDP\_DAU.1/DS.

The **OE.Pass Auth Verif** "Verification by Passive Authentication" is covered by the SFR FDP DAU.1/DS.

The security objective **OE.Prot\_Logical\_MRTD** "Protection of data of the logical MRTD" addresses the protection of the logical MRTD during the transmission and internal handling. The SFR FIA\_UAU.4/BT, FIA\_UAU.5/GIS and FIA\_UAU.6/BT address the terminal part of the Basic Access Control Authentication Mechanism and FDP\_UCT.1/GIS and FDP\_UIT.1/BT the secure messaging established by the Chip Authentication mechanism. The SFR FCS\_CKM.1/KDF\_BT, FCS\_COP.1/SHA\_BT, FCS\_COP.1/ENC\_BT, FCS\_COP.1/MAC\_BT and FCS\_RND.1/BT as well as FCS\_CKM.4/BT are necessary to implement this mechanism. The BIS shall destroy the Document Access Control Key and the secure messaging keys after inspection of the MRTD according to FCS\_CKM.4 because they are not needed any more.

The **OE.Ext\_Insp\_System** "Authorisation of Extended Inspection Systems" is covered by the Terminal Authentication Protocol proving the identity of the EIS as required by FIA\_API.1/EIS basing on signature creation as required by FCS\_COP.1/SIG\_SIGN\_EIS and including a hash calculation according FCS\_COP.1/SHA\_EIS.


# 8.2.2 Dependency Rationale

The dependency analysis for the security functional requirements shows that the basis for mutual support and internal consistency between all defined functional requirements is satisfied. All dependencies between the chosen functional components are analyzed, and non-dissolved dependencies are appropriately explained.


The table below shows the dependencies between the SFR and of the SFR to the SAR of the TOE.

| SFR | Dependencies | Support of the Dependencies |
|-----|--------------|-----------------------------|
|-----|--------------|-----------------------------|

| SFR                  | Dependencies   | Support of the Dependencies                 |
|----------------------|--|---|
| FAU_SAS.1            | No dependencies  | -   |
| FCS_CKM.1/KDF_MRTD   | [FCS_CKM.2 Cryptographic key distribution or FCS_COP.1 Cryptographic operation], FCS_CKM.4 Cryptographic key destruction, FMT_MSA.2 Secure security attributes   | FCS_COP.1/MAC_MRTD justification 1 for non- |
| FCS_CKM.1/DH_MRTD-1  | [FCS_CKM.2 Cryptographic key distribution or FCS_COP.1 Cryptographic operation], FCS_CKM.4 Cryptographic key destruction, FMT_MSA.2 Secure security attributes   | FCS_COP.1/MAC_MRTD justification 2 for non- |
| FCS_CKM.1/DH_MRTD-2  | [FCS_CKM.2 Cryptographic key distribution or FCS_COP.1 Cryptographic operation], FCS_CKM.4 Cryptographic key destruction, FMT_MSA.2 Secure security attributes   | FCS_COP.1/MAC_MRTD justification 2 for non- |
| FCS_CKM.4/MRTD       | [FDP_ITC.1 Import of user data without security attributes or FDP_ITC.2 Import of user data with security attributes or FCS_CKM.1 Cryptographic key generation], FMT_MSA.2 Secure security attributes  | dependencies                                |
| FCS_COP.1/SHA_MRTD-1 | [FDP_ITC.1 Import of user data without security attributes or FDP_ITC.2 Import of user data with security attributes or FCS_CKM.1 Cryptographic key generation], FCS_CKM.4 Cryptographic key destruction, FMT_MSA.2 Secure security attributes | satisfied dependencies                      |
| FCS_COP.1/SHA_MRTD-2 | [FDP_ITC.1 Import of user data without security attributes or FDP_ITC.2 Import of user data with security attributes or FCS_CKM.1 Cryptographic key generation], FCS_CKM.4 Cryptographic key destruction, FMT_MSA.2 Secure security attributes | satisfied dependencies                      |
| FCS_COP.1/SHA_MRTD-3 | [FDP_ITC.1 Import of user data without security attributes or FDP_ITC.2 Import of user data with security attributes or FCS_CKM.1 Cryptographic key generation], FCS_CKM.4 Cryptographic key destruction, FMT_MSA.2 Secure security attributes | satisfied dependencies                      |
| FCS_COP.1/SHA_MRTD-4 | [FDP_ITC.1 Import of user data without security attributes or FDP_ITC.2 Import of user data with security attributes or FCS_CKM.1 Cryptographic key generation], FCS_CKM.4 Cryptographic key destruction, FMT_MSA.2 Secure security attributes | satisfied dependencies                      |
| FCS_COP.1/TDES_MRTD  | [FDP_ITC.1 Import of user data without security attributes or FDP_ITC.2 Import of user data with security attributes or FCS_CKM.1 Cryptographic key generation], FCS_CKM.4 Cryptographic key destruction, FMT_MSA.2 Secure security attributes | satisfied dependencies                      |
| FCS_COP.1/MAC_MRTD   | [FDP_ITC.1 Import of user data without security attributes or FDP_ITC.2 Import of user data with security attributes or FCS_CKM.1 Cryptographic key generation], FCS_CKM.4 Cryptographic key destruction, FMT_MSA.2 Secure security attributes | satisfied dependencies                      |
| FCS_COP.1/SIG_VER-1  | [FDP_ITC.1 Import of user data without security attributes or FDP_ITC.2 Import of user data with security attributes or FCS_CKM.1 Cryptographic key generation], FCS_CKM.4 Cryptographic key destruction, FMT_MSA.2 Secure security attributes | satisfied dependencies                      |



| SFR                 | Dependencies   | Support of the Dependencies                               |
|---------------------|--|---|
| FCS_COP.1/SIG_VER-2 | [FDP_ITC.1 Import of user data without security attributes or FDP_ITC.2 Import of user data with security attributes or FCS_CKM.1 Cryptographic key generation], FCS_CKM.4 Cryptographic key destruction, FMT_MSA.2 Secure security attributes | satisfied dependencies                                    |
| FCS_RND.1/MRTD      | No dependencies  | -   |
| FIA_UID.1           | No dependencies  |   |
| FIA_UAU.1           | FIA_UAU.1 Timing of authentication   | Fulfilled   |
| FIA_UAU.4/MRTD      | No dependencies  |   |
| FIA_UAU.5/MRTD      | No dependencies  |   |
| FIA_UAU.6/MRTD      | No dependencies  |   |
| FIA_AFL.1           | FIA_UAU.1 Timing of authentication   | Fulfilled   |
| FIA_API.1/CAP       | No dependencies  | -   |
| FDP_ACC.1           | FDP_ACF.1 Security attribute based access control  | fulfilled by FDP_ACF.1                                    |
| FDP_ACF.1           | FDP_ACC.1 Subset access control, FMT_MSA.3 Static attribute initialization   | FDP_ACC.1, justification 6 for non-satisfied dependencies |
| FDP_UCT.1/MRTD      | [FTP_ITC.1 Inter-TSF trusted channel, or FTP _TRP.1 Trusted path], [FDP_ACC.1 Subset access control, or FDP_IFC.1 Subset information flow controll   | FDP_ACC.1 justification 7 for non-satisfied dependencies  |
| FDP_UIT.1/MRTD      | [FTP_ITC.1 Inter-TSF trusted channel, or FTP _TRP.1 Trusted path], [FDP_ACC.1 Subset access control, or FDP_IFC.1 Subset information flow control  | dependencies  |
| FMT_SMF.1           | No dependencies  |   |
| FMT_SMR.1           | FIA_UID.1 Timing of identification   | Fulfilled   |
| FMT_LIM.1           | FMT_LIM.2  | Fulfilled   |
| FMT_LIM.2           | FMT_LIM.1  | Fulfilled   |
| FMT_MTD.1/INI_ENA   | FMT_SMF.1 Specification of management functions, FMT_SMR.1 Security roles  | Fulfilled   |
| FMT_MTD.1/INI_DIS   | FMT_SMF.1 Specification of management functions, FMT_SMR.1 Security roles  | Fulfilled   |
| FMT_MTD.1/CVCA_INI  | FMT_SMF.1 Specification of management functions, FMT_SMR.1 Security roles  | Fulfilled   |



| SFR                 | Dependencies  | Support of the Dependencies                        |
|---------------------|---|--|
| FMT_MTD.1/CVCA_UPD  | FMT_SMF.1 Specification of management functions, FMT_SMR.1 Security roles | Fulfilled  |
| FMT_MTD.1/DATE      | FMT_SMF.1 Specification of management functions, FMT_SMR.1 Security roles | Fulfilled  |
| FMT_MTD.1/KEY_READ  | FMT_SMF.1 Specification of management functions, FMT_SMR.1 Security roles | Fulfilled  |
| FMT_MTD.1/KEY_WRITE | FMT_SMF.1 Specification of management functions, FMT_SMR.1 Security roles | Fulfilled  |
| FMT_MTD.1/CAPK      | FMT_SMF.1 Specification of management functions, FMT_SMR.1 Security roles | Fulfilled  |
| FMT_MTD.3           | ADV_SPM.1, FMT_MTD.1  | Fulfilled  |
| FPT_EMSEC.1         | No dependencies   | -  |
| FPT_FLS.1           | ADV_SPM.1   | fulfilled by EAL4                                  |
| FPT_PHP.3           | No dependencies   |  |
| FPT_RVM.1           | No dependencies   | -  |
| FPT_SEP.1           | No dependencies   |  |
| FPT_TST.1           | FPT_AMT.1 Abstract machine testing  | See justification 8 for non-satisfied dependencies |

Table 8-4. Dependencies between the SFR for the TOE

### Justification for non-satisfied dependencies between the SFR for TOE:

- No. 1: The SFR FCS\_CKM.1/KDF\_MRTD uses only the Document Basic Access Keys or other shared secrets to generate the secure messaging keys used for FCS\_COP.1/TDES and FCS\_COP.1/MAC. The SFR FCS\_CKM.4/MRTD destroys these keys automatically. These simple processes do not need any special security attributes for the secure messaging keys.
- No. 2: The SFRs FCS\_CKM.1/DH\_MRTD-1 and FCS\_CKM.1/DH\_MRTD-2 calculate shared secrets to generate the secure messaging keys used for FCS\_COP.1/TDES and FCS\_COP.1/MAC. The SFR FCS\_CKM.4/MRTD destroys these keys automatically. These simple processes do not need any special security attributes for the secure messaging keys.
- No. 3: The cryptographic algorithm SHA-1 does not use any cryptographic key. Therefore none of the listed SFRs are needed to be defined for this specific instantiation of FCS\_COP.1.
- No. 4: The SFR FCS\_COP.1/TDES\_MRTD and FCS\_COP.1/MAC\_MRTD use the automatically generated secure messaging keys assigned to the session with the successfully authenticated BIS only. There is no need for any special security attributes for the secure messaging keys.
- No. 5: The SFRs FCS\_COP.1/SIG\_VER-1 and FCS\_COP.1/SIG\_VER-2 use the initial public key Country Verifying Certification Authority and the public keys in certificates provided by the terminals as TSF data for the Terminal Authentication Protocol and Access Control. Their validity verified according to FMT\_MDT.3 and their security attributes are managed by FMT\_MTD.1/CVCA\_INI, FMT\_MTD.1/CVCA\_UPD and FMT\_MTD.1/DATE. There is no need to import user data or manage their security attributes.

No. 6: The access control TSF according to FDP\_ACF.1 uses security attributes which are defined during the personalization and are fixed over the whole life time of the TOE. No management of these security attribute (i.e. SFR FMT\_MSA.1 and FMT\_MSA.2) is necessary here.

No. 7: The SFR FDP\_UCT.1/MRTD and FDP\_UIT.1/MRTD require the use secure messaging between the MRTD and the BIS. There is no need for sensitive SFR FTP\_ITC.1, e.g. to require this communication channel to be logically distinct from other communication channels it is the only one.

No. 8: The TOE consists of the software and its underlying hardware on which it is running. Thus there is no abstract machine to be tested.

The table below shows the dependencies between the SFR for the IT environment and of the SFR to the SAR of the TOE.

| SFR                 | Dependencies  | Support of the<br>Dependencies                     |
|---------------------|---|--|
| FDP_DAU.1           | No dependencies   |  |
| 151_5/(6.1          | To deposite the second |  |
| FCS_CKM.1/PKI       | [FCS_CKM.2 Cryptographic key distribution or FCS_COP.1 Cryptographic operation], FCS_CKM.4 Cryptographic key destruction, FMT_MSA.2 Secure security attributes  | justification 9 for non- satisfied<br>dependencies |
| FCS_COP.1/CERT_SIGN | [FDP_ITC.1 Import of user data without security attributes or FDP_ITC.2 Import of user data with security attributes or FCS_CKM.1 Cryptographic key generation], FCS_CKM.4 Cryptographic key destruction, FMT_MSA.2 Secure security attributes  | dependencies                                       |
| FCS_CKM.1/KDF_BT    | [FCS_CKM.2 Cryptographic key distribution or FCS_COP.1 Cryptographic operation], FCS_CKM.4 Cryptographic key destruction, FMT_MSA.2 Secure security attributes  |  |
| FCS_CKM.4/BT        | [FDP_ITC.1 Import of user data without security attributes, FDP_ITC.2 Import of user data with security attributes, or FCS_CKM.1 Cryptographic key generation], FMT_MSA.2 Secure security attributes  |  |
| FCS_COP.1/SHA_BT    | [FDP_ITC.1 Import of user data without security attributes or FDP_ITC.2 Import of user data with security attributes or FCS_CKM.1 Cryptographic key generation], FCS_CKM.4 Cryptographic key destruction, FMT_MSA.2 Secure security attributes  | 11 for non- satisfied dependencies                 |
| FCS_COP.1/ENC_BT    | [FDP_ITC.1 Import of user data without security attributes or FDP_ITC.2 Import of user data with security attributes or FCS_CKM.1 Cryptographic key generation], FCS_CKM.4 Cryptographic key destruction, FMT_MSA.2 Secure security attributes  | 12 for non- satisfied dependencies                 |
| FCS_COP.1/MAC_BT    | [FDP_ITC.1 Import of user data without security attributes or FDP_ITC.2 Import of user data with security attributes or FCS_CKM.1 Cryptographic key generation], FCS_CKM.4 Cryptographic key destruction, FMT_MSA.2 Secure security attributes  | 12 for non- satisfied dependencies                 |
| FCS_RND.1/BT        | No dependencies   |  |
| FIA_UAU.4/BT        | No dependencies   | -  |

| SFR                        | Dependencies   | Support of the Dependencies                                   |
|----------------------------|--|---|
|                            |  | Dependencies  |
| FIA_UAU.6/BT               | No dependencies  | -   |
| FCS_CKM.1/DH_GIS           | [FCS_CKM.2 Cryptographic key distribution or FCS_COP.1 Cryptographic operation], FCS_CKM.4 Cryptographic key destruction, FMT_MSA.2 Secure security attributes   |   |
| FCS_COP.1/SHA_GIS          | [FDP_ITC.1 Import of user data without security attributes, FDP_ITC.2 Import of user data with security attributes, or FCS_CKM.1 Cryptographic key generation], FCS_CKM.4 Cryptographic key destruction, FMMT_MSA.2 Secure security attributes | FCS_CKM.4/BT, justification 13 for non-satisfied dependencies |
| FIA_UAU.4/GIS              | No dependencies  |   |
| FIA_UAU.5/GIS              | No dependencies  | -   |
| FIA_UAU.6/GIS              | No dependencies  |   |
| FDP_UCT.1/GIS              | [FTP_ITC.1 Inter-TSF trusted channel, or FTP _TRP.1 Trusted path], [FDP_ACC.1 Subset access control, or FDP_IFC.1 Subset information flow control]   | justification 14 for non- satisfied dependencies              |
| FDP_UIT.1/GIS              | [FTP_ITC.1 Inter-TSF trusted channel, or FTP _TRP.1 Trusted path], [FDP_ACC.1 Subset access control, or FDP_IFC.1 Subset information flow control]   |   |
| FCS_COP.1/SIG_SIGN_EI<br>S | [FDP_ITC.1 Import of user data without security attributes, FDP_ITC.2 Import of user data with security attributes, or FCS_CKM.1 Cryptographic key generation], FCS_CKM.4 Cryptographic key destruction, FMT_MSA.2 Secure security attributes  | dependencies  |
| FCS_COP.1/SHA_EIS          | [FDP_ITC.1 Import of user data without security attributes, FDP_ITC.2 Import of user data with security attributes, or FCS_CKM.1 Cryptographic key generation], FCS_CKM.4 Cryptographic key destruction, FMT_MSA.2 Secure security attributes  | dependencies  |
| FIA_API.1/EIS              | No Dependencies  |   |
| FIA_API.1/SYM_PT           | No dependencies  | -   |

Table 8-5. Dependencies between the SFR for the IT environment

Justification for non-satisfied dependencies between the SFR for the IT environment:

No. 9: The TOE does not have specific functional security requirements to the IT environment establishing Document Verification PKI which have to be described by the listed dependency here.

No. 10: The SFR FCS\_CKM.1/BT derives the Document Basic Access Keys and uses this key to generate the secure messaging keys used for FCS\_COP.1/TDES and FCS\_COP.1/MAC. The SFR FCS\_CKM.4/BT destroys these keys. These processes do not need any special security attributes for the secure messaging keys.

No. 11: The cryptographic algorithm SHA-1 does not use any cryptographic key. Therefore none of the listed SFR is needed to be defined for this specific instantiation of FCS\_COP.1.

No. 12: The SFR FCS\_COP.1/**ENC**\_BT and FCS\_COP.1/MAC\_BT use the automatically generated secure messaging keys assigned to the session with the successfully authenticated MRTD only. There is no need for any special security attributes for the secure messaging keys.

No. 13: The SFR FCS\_CKM.1/DH\_GIS and FCS\_COP.1/SHA\_GIS are used for generation of secure messaging session keys (cf. FCS\_COP.1/SHA\_GIS) by means of the Chip Authentication Protocol. These session keys are destroyed by the same function as for the Basic Terminal (cf. FCS\_CKM.4/BT). There is no need for import or management of security attributes of these session keys.

No. 14: The SFR FDP\_UCT.1/MRTD and FDP\_UIT.1/MRTD require the use secure messaging between the MRTD and the GIS as described by the FDP\_UCT.1/GIS and FDP\_UIT.1/GIS. There is no need to provide further description of this communication.

No. 15: The SFR FCS\_COP.1/SIGN\_EIS and FCS\_COP.1/SHA\_EIS are used by the Extended Inspection System for the proof of identity to the TOE by means of the Terminal Authentication Key Pair. The TOE does not have any specific requirements for the method of importing (cf. FDP\_ITC.1 or FDP\_ITC.2) or generation (cf. FCS\_CKM.1) of the Terminal Authentication Key Pair, which is completely up to the IT environment.

# 8.2.3 Security Assurance Requirements Rationale

The EAL4 was chosen to permit a developer to gain maximum assurance from positive security engineering based on good commercial development practices which, though rigorous, do not require substantial specialist knowledge, skills, and other resources. EAL4 is the highest level at which it is likely to be economically feasible to retrofit to an existing product line. EAL4 is applicable in those circumstances where developers or users require a moderate to high level of independently assured security in conventional commodity TOEs and are prepared to incur sensitive security specific engineering costs.

The selection of component ADV\_IMP.2 provides a higher assurance for the implementation of the MRTD's chip especially for the absence of unintended functionality.

The selection of the component ALC\_DVS.2 provides a higher assurance of the security of the MRTD's development and manufacturing especially for the secure handling of the MRTD's material.

The selection of the component AVA\_MSU.3 provides a higher assurance of the security of the MRTD's usage especially in phase 3 "Personalization of the MRTD" and Phase 4 "Operational Use". It is imperative that misleading, unreasonable and conflicting guidance is absent from the guidance documentation, and that secure procedures for all modes of operation have been addressed. Insecure states should be easy to detect.

The minimal strength of function "high" was selected to ensure resistance against direct attacks on functions based on probabilistic or permutational mechanisms. The SOF requirement applies to the identification and authentication functionality within the TOE to fulfil the OT.Sens\_Data\_Conf and OT.Chip\_Auth\_Proof. This is consistent with the security objective OD.Assurance.

The selection of the component AVA\_VLA.4 provides a higher assurance of the security by vulnerability analysis to assess the resistance to penetration attacks performed by an attacker possessing a high attack potential. This vulnerability analysis is necessary to fulfil the security objectives OT.Sens\_Data\_Conf, OT.Chip\_Auth\_Proof and OD.Assurance.

The component ADV\_IMP.2 has the following dependencies:

- ADV\_LLD.1 Descriptive low-level design
- ADV RCR.1 Informal correspondence demonstration
- ALC\_TAT.1 Well-defined development tools

All of these are met or exceeded in the EAL4 assurance package.

The component ALC\_DVS.2 has no dependencies.



The component AVA MSU.3 has the following dependencies:

- ADO IGS.1 Installation, generation, and start-up procedures
- ADV\_FSP.1 Informal functional specification
- AGD ADM.1 Administrator guidance
- AGD\_USR.1 User guidance

All of these are met or exceeded in the EAL4 assurance package.

The component AVA\_VLA.4 has the following dependencies:

- ADV FSP.1 Informal functional specification
- ADV\_HLD.2 Security enforcing high-level design
- ADV\_IMP.1 Subset of the implementation of the TSF
- ADV\_LLD.1 Descriptive low-level design
- AGD ADM.1 Administrator guidance
- AGD USR.1 User guidance

All of these are met or exceeded in the EAL4 assurance package.

# 8.2.4 Security Requirements – Mutual Support and Internal Consistency

The following part of the security requirements rationale shows that the set of security requirements for the TOE consisting of the security functional requirements (SFRs) and the security assurance requirements (SARs) together forms a mutually supportive and internally consistent whole.

The analysis of the TOE's security requirements with regard to their mutual support and internal consistency demonstrates:

The dependency analysis in section Dependency Rationale for the security functional requirements shows that the basis for mutual support and internal consistency between all defined functional requirements is satisfied. All dependencies between the chosen functional components are analyzed, and non-satisfied dependencies are appropriately explained.

The assurance class EAL4 is an established set of mutually supportive and internally consistent assurance requirements. The dependency analysis for the additional assurance components in section Security Assurance Requirements Rationale shows that the assurance requirements are mutually supportive and internally consistent as all (sensitive) dependencies are satisfied and no inconsistency appears.

Inconsistency between functional and assurance requirements could only arise if there are functional-assurance dependencies which are not met, a possibility which has been shown not to arise in sections Dependency Rationale and Security Assurance Requirements Rationale. Furthermore, as also discussed in section Security Assurance Requirements Rationale, the chosen assurance components are adequate for the functionality of the TOE. So the assurance requirements and security functional requirements support each other and there are no inconsistencies between the goals of these two groups of security requirements.



# 8.3 TOE SUMMARY SPECIFICATION RATIONALE

# 8.3.1 TOE security functions rationale

|                      | SF.REL | SF.AC | SF.SYM_AUT | SF.SM | SF.CA | SF.TA_CER | SF.TA_AUT | SEF.1 | SEF.2 | SEF.3 | SEF.4 | SEF.5 | SEF.6 | SEF.7 | SEF.8 | SEF.9 |
|----------------------|--------|-------|------------|-------|-------|-----------|-----------|-------|-------|-------|-------|-------|-------|-------|-------|-------|
| FAU_SAS.1            |        | Х     |            |       |       |           |           |       | Х     |       |       |       |       |       | Х     |       |
| FCS_CKM.1/KDF_MRTD   |        |       | Х          |       |       |           |           |       |       |       |       |       |       |       |       |       |
| FCS_CKM.1/DH_MRTD-1  |        |       |            |       | Х     |           |           |       |       |       |       |       |       |       |       |       |
| FCS_CKM.1/DH_MRTD-2  |        |       |            |       | Х     |           |           |       |       |       |       |       |       |       |       |       |
| FCS_CKM.4/MRTD       |        |       |            | Х     |       |           |           |       |       |       |       |       |       |       |       |       |
| FCS_COP.1/SHA_MRTD-1 |        |       | Х          |       | Х     | Х         | Х         |       |       |       |       |       |       |       |       |       |
| FCS_COP.1/SHA_MRTD-2 |        |       |            |       |       | Х         | Х         |       |       |       |       |       |       |       |       |       |
| FCS_COP.1/SHA_MRTD-3 |        |       |            |       |       | Х         | Х         |       |       |       |       |       |       |       |       |       |
| FCS_COP.1/SHA_MRTD-4 |        |       |            |       |       | Х         | Х         |       |       |       |       |       |       |       |       |       |
| FCS_COP.1/TDES_MRTD  |        |       | X          | X     |       |           |           |       |       |       |       |       |       |       |       | X     |
| FCS_COP.1/MAC_MRTD   |        |       |            | X     |       |           |           |       |       |       |       |       |       |       |       | Х     |
| FCS_COP.1/SIG_VER-1  |        |       |            |       |       | Х         | Х         |       |       |       |       |       |       |       |       |       |
| FCS_COP.1/SIG_VER-2  |        |       |            |       |       | Х         | Х         |       |       |       |       |       |       |       |       |       |
| FCS_RND.1/MRTD       |        |       | Х          |       |       |           | Х         |       |       |       |       | Х     |       |       |       |       |
| FIA_UID.1            |        | Х     |            |       |       |           |           |       |       |       |       |       |       |       |       |       |
| FIA_UAU.1            |        | Х     |            |       |       |           |           |       |       |       |       |       |       |       |       |       |
| FIA_UAU.4/MRTD       |        |       | Х          |       |       |           | Х         |       |       |       |       | Х     |       |       |       |       |
| FIA_UAU.5/MRTD       |        | Х     | Х          | Х     |       | Х         | Х         |       |       |       |       |       |       |       |       |       |
| FIA_UAU.6/MRTD       |        | Х     |            | Х     |       |           |           |       |       |       |       |       |       |       |       |       |
| FIA_AFL.1            |        |       | Х          | Х     |       |           |           |       |       |       |       |       |       |       |       |       |
| FIA_API.1/CAP        |        |       |            |       | Х     |           |           |       |       |       |       |       |       |       |       |       |
| FDP_ACC.1            |        | Х     |            |       |       |           |           |       |       |       |       |       |       |       |       |       |
| FDP_ACF.1            |        | Х     |            |       |       |           |           |       |       |       |       |       |       |       |       |       |
| FDP_UCT.1/MRTD       |        |       |            | Х     |       |           |           |       |       |       |       |       |       |       |       |       |
| FDP_UIT.1/MRTD       |        |       |            | Х     |       |           |           |       |       |       |       |       |       |       |       |       |

|                     | SF.REL | SF.AC | SF.SYM_AUT | SF.SM | SF.CA | SF.TA_CER | SF.TA_AUT | SEF.1 | SEF.2 | SEF.3 | SEF.4 | SEF.5 | SEF.6 | SEF.7 | SEF.8 | SEF.9 |
|---------------------|--------|-------|------------|-------|-------|-----------|-----------|-------|-------|-------|-------|-------|-------|-------|-------|-------|
| FMT_SMF.1           |        | Х     |            |       |       |           |           |       |       |       |       |       |       |       |       |       |
| FMT_SMR.1           |        | Х     |            |       |       |           |           |       |       |       |       |       |       |       |       |       |
| FMT_LIM.1           |        | X     |            |       |       |           |           |       |       |       |       |       |       |       |       |       |
| FMT_LIM.2           |        | X     |            |       |       |           |           |       |       |       |       |       |       |       |       |       |
| FMT_MTD.1/INI_ENA   |        | Х     |            |       |       |           |           |       |       |       |       |       |       |       |       |       |
| FMT_MTD.1/INI_DIS   |        | Х     |            |       |       |           |           |       |       |       |       |       |       |       |       |       |
| FMT_MTD.1/CVCA_INI  |        | Х     | П          |       |       |           |           |       |       |       |       |       |       |       |       |       |
| FMT_MTD.1/CVCA_UPD  |        | Х     | П          |       |       | Х         |           |       |       |       |       |       |       |       |       |       |
| FMT_MTD.1/DATE      |        | Х     | П          |       |       | Х         |           |       |       |       |       |       |       |       |       |       |
| FMT_MTD.1/KEY_WRITE |        | Х     |            |       |       |           |           |       |       |       |       |       |       |       |       |       |
| FMT_MTD.1/CAPK      |        | Х     |            |       |       |           |           |       |       |       |       |       |       |       |       |       |
| FMT_MTD.1/KEY_READ  |        | Х     |            |       |       |           |           |       |       |       |       |       |       |       |       |       |
| FMT_MTD.3           |        |       |            |       |       | Х         |           |       |       |       |       |       |       |       |       |       |
| FPT_EMSEC.1         | Х      |       |            |       |       |           |           | Х     |       |       | Х     |       |       |       |       |       |
| FPT_TST.1           | Х      |       |            |       |       |           |           |       |       |       |       |       | Х     |       |       |       |
| FPT_RVM.1           |        | Х     |            |       |       |           |           |       |       |       |       |       |       |       | Х     |       |
| FPT_FLS.1           | Х      |       |            |       |       |           |           | Х     |       |       |       |       |       |       |       |       |
| FPT_PHP.3           | Х      |       |            |       |       |           |           |       |       | Х     |       |       |       | Х     |       |       |
| FPT_SEP.1           |        | Х     |            |       |       |           |           | Х     |       |       |       |       |       |       |       |       |

Table 8-6. Rationale table of functional requirements and security functions

The security functional requirement **FAU\_SAS.1** is fulfilled by the TOE security functions SF.AC "Access Control" and IC security functions SEF.2 "Phase management with test mode lock-out" and SEF.8 "Memory Management Unit" which provide initialization data accessible for reading and writing action to the prepersonalizer and the personalizer.

The security functional requirement **FCS\_CKM.1/KDF\_MRTD** is fulfilled by TOE security function SF.SYM\_AUT "Symmetric Authentication Mechanisms" which enforces Basic Access Control mechanism.

The security functional requirements FCS\_CKM.1/DH\_MRTD-1 and FCS\_CKM.1/DH\_MRTD-2 are fulfilled by the TOE security function SF.CA "Chip Authentication" which enforces Chip Authentication protocol.

The security functional requirement **FCS\_CKM.4/MRTD** is fulfilled by the TOE security function SF.SM "Secure Messaging" which manages session key destruction.

The security functional requirements FCS\_COP.1/SHA\_MRTD-1, FCS\_COP.1/SHA\_MRTD-2, FCS\_COP.1/SHA\_MRTD-3 and FCS\_COP.1/SHA\_MRTD-4 are fulfilled by the TOE security functions SF.TA\_CER "Validity of the Certificate Chain" and SF.TA\_AUT "Asymmetric Authentication Mechanism" which implement SHA-1, SHA-224, SHA-256 and SHA-384 hash algorithms. FCS\_COP.1/SHA\_MRTD-1 is also fulfilled by SF\_SYM\_AUT "Symmetric Authentication Mechanisms" and SF\_CA "Chip Authentication" which also implement SHA-1 hash algorithm.

The security functional requirement **FCS\_COP.1/TDES\_MRTD** is fulfilled by the TOE security functions SF.SYM\_AUT "Symmetric Authentication Mechanisms" and SF.SM "Secure Messaging" and IC security function SEF.9 "Cryptographic support" which provides TDES cryptographic algorithm.

The security functional requirement **FCS\_COP.1/MAC\_MRTD** is fulfilled by the TOE security function SF.SM "Secure Messaging" and IC security function SEF.9 "Cryptographic support" which provides TDES cryptographic mechanism for MAC computation.

The security functional requirement FCS\_COP.1/SIG\_VER-1 and FCS\_COP.1/SIG\_VER-2 are fulfilled by the TOE security functions SF.TA\_CER "Validity of the Certificate Chain" and SF.TA\_AUT "Asymmetric Authentication Mechanism" which implement digital signature verification with RSA and ECDSA algorithms and required key sizes.

The security functional requirement **FCS\_RND.1/MRTD** is fulfilled by the TOE security functions SF.SYM\_AUT "Symmetric Authentication Mechanisms" and SF.TA\_AUT "Asymmetric Authentication Mechanism" and IC security function SEF.5 "Random number generation" which generates true random numbers based on physical probabilistic controlled effects.

The security functional requirements **FIA\_UID.1** and **FIA\_UAU.1** are fulfilled by the TOE security function SF.AC "Access Control" which manages access to user and TSF data.

The security functional requirement **FIA\_UAU.4/MRTD** is fulfilled by the TOE security functions SF.SYM\_AUT "Symmetric Authentication Mechanisms" and SF.TA\_AUT "Asymmetric Authentication Mechanism" and the IC security function SEF.5 "Random number generation" which prevent reuse of authentication data by using new random number for each authentication event.

The security functional requirement **FIA\_UAU.5/MRTD** is fulfilled by the TOE security functions SF.SYM\_AUT "Symmetric Authentication Mechanisms", SF.SM "Secure Messaging", SF.TA\_CER "Validity of the Certificate Chain", SF.TA\_AUT "Asymmetric Authentication Mechanism" and SF.AC "Access Control" which together provide authentication mechanisms with required rules.

The security functional requirement **FIA\_UAU.6/MRTD** is fulfilled by the TOE security functions SF.AC "Access Control" and SF.SM "Secure Messaging". The SF.AC requires re-authentication and the SF.SM enforces it as required by the FIA\_UAU.6/MRTD.

The security functional requirement **FIA\_AFL.1** is fulfilled by the TOE security functions SF.SYM\_AUT "Symmetric Authentication Mechanisms" and SF.SM "Secure Messaging" which detect unsuccessful authentication attempts with required consequences.

The security functional requirement **FIA\_API.1/CAP** is fulfilled by TOE security function SF.CA "Chip Authentication".

The security functional requirements **FDP\_ACC.1** and **FDP\_ACF.1** are fulfilled by TOE security function SF.AC "Access Control".

The security functional requirements **FDP\_UCT.1/MRTD** and **FDP\_UIT.1/MRTD** are fulfilled by TOE security function SF.SM "Secure Messaging".

The security functional requirements **FMT\_SMF.1** and **FMT\_SMR.1** are fulfilled by the TOE security function SF.AC "Access Control" which maintain the different roles according to the life cycle status.

The security functional requirements **FMT\_LIM.1** and **FMT\_LIM.2** are fulfilled by TOE security function SF.AC "Access Control" which limits the capabilities and availability of the TSF after TOE delivery.

The security functional requirements **FMT\_MTD.1/INI\_ENA**, **FMT\_MTD.1/INI\_DIS** are fulfilled by the TOE security function SF.AC "Access Control" which restricts the ability to write the initialization data and Prepersonalization data to the manufacturer and the ability to disable read access for users to the Initialization Data to the Personalization Agent.



The security functional requirement **FMT\_MTD.1/CVCA\_INI** is fulfilled by the TOE security function SF.AC "Access Control" which restricts the ability to write initial CVCA Public Key, initial CVCA Certificate and initial Current Date to the Manufacturer and the Personalization agent.

The security functional requirement **FMT\_MTD.1/CVCA\_UPD** is fulfilled by the TOE security functions SF.AC "Access Control" and SF.TA\_CER "Validity of the Certificate Chain" which restrict the ability to update CVCA Public Key and CVCA Certificate to the CVCA.

The security functional requirement **FMT\_MTD.1/DATE** is fulfilled by the TOE security functions SF.AC "Access Control" and SF.TA\_CER "Validity of the Certificate Chain" which restrict the ability to modify the Current Date to the CVCA, DV and domestic EIS.

The security functional requirements **FMT\_MTD.1/KEY\_WRITE**, **FMT\_MTD.1/CAPK** and **FMT\_MTD.1/KEY\_READ** are fulfilled by the TOE security function SF.AC "Access Control".

The security functional requirement **FMT\_MTD.3** is fulfilled by the TOE security function SF.TA\_CER "Validity of the Certificate Chain".

The security functional requirement **FPT\_EMSEC.1** is fulfilled by the TOE security function SF.REL "Reliability" and IC security functions SEF.1 "Operating State Checking" and SEF.4 "Data encryption and data disguising" which implement measures to limit information contained in electromagnetic and current emissions.

The security functional requirement **FPT\_TST.1** is fulfilled by the TOE security function SF.REL "Reliability" and IC security function SEF.6 "TSF self test" which implement measures to limit information contained in electromagnetic and current emissions.

The security functional requirement **FPT\_RVM.1** is fulfilled by the TOE security function SF.AC "Access Control" which ensures that enforcement functions are succeeded before execution of functions and by the IC security function SEF.8 "Mamory Management Unit" which manages the privileges associated to the system and user modes.

The security functional requirements **FPT\_FLS.1** are fulfilled by the TOE security function SF.REL "Reliability" and by IC security function SEF.1 "Operating state checking" which preserves secure state and correct operation of the TOE by running tests and by detecting failures and potential security violations.

The security functional requirement **FPT\_PHP.3** is fulfilled by the TOE security function SF.REL "Reliability" and the IC security functions SEF.3 "Protection against snooping" and SEF.7 "Notification of physical attack" which protect the TOE from physical attacks against the IC, dedicated software, ES, user data and TSF data

The security functional requirement **FPT\_SEP.1** is fulfilled by the TOE security function SF.AC "Access Control" and by the IC security function SEF.1 "Operating state checking".



# 8.3.2 Assurance measures rationale

|           | AM_ASE | AM_ADV_FSP | AM_ALC | AM_ACM | AM_ADO | AM_ADV_HLD | AM_ADV_LLD | AM_AGD_ADM | AM_AGD_USR | AM_ATE | AM_AVA_MSU | AM_AVA_VLA_SOF | AM_CODE |
|-----------|--------|------------|--------|--------|--------|------------|------------|------------|------------|--------|------------|----------------|---------|
| ACM_AUT.1 |        |            |        | X      |        |            |            |            |            |        |            |                |         |
| ACM_CAP.4 |        |            |        | X      |        |            |            |            |            |        |            |                |         |
| ACM_SCP.2 |        |            |        | X      |        |            |            |            |            |        |            |                |         |
| ADO_DEL.2 |        |            |        |        | X      |            |            |            |            |        |            |                |         |
| ADO_IGS.1 |        |            |        |        | Х      |            |            |            |            |        |            |                |         |
| ADV_FSP.2 |        | X          |        |        |        |            |            |            |            |        |            |                |         |
| ADV_HLD.2 |        |            |        |        |        | X          |            |            |            |        |            |                |         |
| ADV_LLD.1 |        |            |        |        |        |            | Х          |            |            |        |            |                |         |
| ADV_RCR.1 | X      | X          |        |        |        | X          | Х          |            |            |        |            |                | Χ       |
| ADV_SPM.1 | X      |            |        |        |        |            |            |            |            |        |            |                |         |
| ADV_IMP.2 |        |            |        |        |        |            |            |            |            |        |            |                | X       |
| AGD_ADM.1 |        |            |        |        |        |            |            | X          |            |        |            |                |         |
| AGD_USR.1 |        |            |        |        |        |            |            |            | Х          |        |            |                |         |
| ALC_LCD.1 |        |            | Х      |        |        |            |            |            |            |        |            |                |         |
| ALC_TAT.1 |        |            | Х      |        |        |            |            |            |            |        |            |                |         |
| ALC_DVS.2 |        |            | Х      |        |        |            |            |            |            |        |            |                |         |
| ATE_COV.2 |        |            |        |        |        |            |            |            |            | Х      |            |                |         |
| ATE_DPT.1 |        |            |        |        |        |            |            |            |            | Х      |            |                |         |
| ATE_FUN.1 |        |            |        |        |        |            |            |            |            | Х      |            |                | X       |
| ATE_IND.2 |        |            |        |        |        |            |            |            |            | Х      |            |                | Х       |
| AVA_MSU.3 |        |            |        |        |        |            |            |            |            |        | Х          |                |         |
| AVA_SOF.1 |        |            |        |        |        |            |            |            |            |        |            | Х              |         |
| AVA_VLA.4 |        |            |        |        |        |            |            |            |            |        |            | X              |         |

Table 8-7. Rationale table of assurance requirements and assurance measures

- **ACM\_AUT.1**, **ACM\_SCP.2** and **ACM\_CAP.4** are fulfilled by AM\_ACM which involves a dedicated document and also corporate documents related to configuration management, product life-cycle and project tracking.
- **ADO\_DEL.2 and ADO\_IGS.1** are fulfilled by AM\_ADO which involves dedicated documents, corporate documents and chip manufacturer documents related to chip specification and chip deliveries.
- ADV\_FSP.2 is fulfilled by AM\_ADV\_FSP. It describes the external interfaces of the TOE.
- **ADV\_HLD.2** is fulfilled by AM\_ADV\_HLD.: High level design document which provides an architecture description in terms of subsystems and the interfaces specifications between subsystems.
- **ADV\_LLD.1** is fulfilled by AM\_ADV\_LLD: Low level design document which provides a description in terms of modules and the interfaces specifications between modules.
- **ADV\_IMP.2** is fulfilled by AM\_CODE: source code of the product implementation.
- **ADV\_RCR.1** is fulfilled by AM\_ASE, AM\_ADV\_FSP, AM\_ADV\_HLD, AM\_ADV\_LLD and AM\_CODE: through these documents Security Functional Requirements defined in the ST are tracked to the implementation level.
- **ADV\_SPM.1** is fulfilled by AM\_ASE: this Security Target details the security policy model of the TOE in an informal way.
- AGD ADM.1 is fulfilled by AM AGD ADM which is related to the Administrator guidance.
- **AGD\_USR.1** is fulfilled by AM\_AGD\_USR, a User guide provide recommendations to the MRTD holder about the MRTD passport manipulation.
- **ALC\_DVS.2, ALC\_LCD.1 and ALC\_TAT.1.** are fulfilled by AM\_ALC which involves a dedicated document and also corporate documents related to personnel, organizational and physical security measures.
- ATE\_COV.2, ATE\_DPT.1, ATE\_FUN.1 and ATE\_IND.2. are fulfilled by AM\_ATE and which involves all tests scripts and documents related to the functional and security tests of the TOE. In addition ATE\_FUN.1 and ATE\_IND.2 are fulfilled by AM\_CODE which provides the possibility for alternative testing approach "source code review".
- **AVA\_MSU.2** is fulfilled by AM\_AVA\_MSU, a dedicated document provides a full analysis of user and administrator guidance.
- **AVA\_SOF.1** and **AVA\_VLA.2** is fulfilled by AM\_AVA\_VLA\_SOF: a dedicated document which analyses the vulnerabilities of the TOE according to attacker state of the art level and evaluate the strength of functions.



# 8.4 PP CLAIMS RATIONALE

This Security Target is conformant with the Protection Profile "Machine Readable Travel Document with ICAO Application, Extended Access Control", BSI-PP-0026, version 1.1.

