# INTELLIC

# Security Target EFAS-4.5

name of project:	EFAS-4
file name:	1030-100-SEC-EN31_APPR_SecurityTargetEFAS-4.doc
version:	31
number of document:	1030-100-SEC-EN31
rendered by/at:	Dr. Horst Kießling / 25.08.2010
last edited by/at:	Dr. Horst Kießling / 13.01.2017
status:	APPR
location:	project folder

	Name (in block letters):	date:	signature:
prepared by:	Dr. Horst Kießling	13.01.2017	
reviewed by:	Bernd Hoeppener	13.01.2017	
approved by:	Simon Veselsky	13.01.2017	

Important notice: This document is the property of intellic Germany GmbH and should not be copied or distributed without permission.

#### Release notes:

version	date	page	chapter	changes, notes	modified by	numbe of page
00	2010-08-25	all	all	Initial version	Dr. Horst Kießling	43
	2010-08-25	all	all	Adapted suggestions from Bernd Hoeppener and Dr. Bernd Rose	Dr. Horst Kießling	42
	2010-08-26	all	9.3.1	added reasoning for SFR-TSF mapping	Dr. Horst Kießling	49
	2010-08-27	all	-	formal corrections	Dr. B. Rose	49
01	2010-08-31	all	all	integrated all pp SFSs with ST, enhanced rationale by SW- Update TSFs, amended reasoning	Dr. Horst Kießling	71
02	2010-09-01	all	all	Made corrections with respect to review comments	Dr. Horst Kießling	72
03	2010-10-28	all	all	Editorial changes, added tables and sections from the PP, added additional assets for SW-update	Dr. Horst Kießling	101
04	2010-11-04	all	all	Some formal corrections after review	Dr. Bernd Rose	101
05	2010-11-09	all	all	Editorial changes and formal amendments	Dr. Horst Kießling	102
06	2010-11-23	all	all	Added reference to SW-Update, editorial changes	Dr. Horst Kießling	102
10	2010-12-02	all	all	SFR operations, Added Statement of Compatibility	Dr. Horst Kießling	110
11	2011-02-24	all	all	Changes on requests of certification body and evaluation facility	Dr. Horst Kießling	127
12	2011-03-01	all	all	Software Update mechanism (AES)	Dr. Horst Kießling	117
13	2011-05-24	88	9.1.8	Integrity Mechanism MAC- storage-location	Dr. Horst Kießling	118
14	2011-10-06	all	all	Changes due to BSI comments	Dr. Horst Kießling	117
15	2011-10-24	all	all	SC-Processor more precisely specified	Dr. Horst Kießling	117
16	2011-11-07	all	all	Minor corrections on SFR operations Minor corrections on SF.UPDATE	Dr. Horst Kießling	117
17	2011-11-07	49, 52	8.1.5.1	SFRs FDP_ACC.1/SW-Upgrade, FDP_ACF.1/SW-Upgrade corrected	Dr. Horst Kießling	117
18	2011-11-10	14	3.2	Bluetooth interface does not exist	Dr. Horst Kießling	118
19	2014-11-21	all 105ff	all 10	Changed TOE name Adapted Compatibility Statement	Dr. Horst Kießling	117
20	2015-02-10	all	all	Changed TOE name to 4.5 Added SC configuration details	Dr. Horst Kießling	117
21	2015-04-27 2015-05-06	all all	all all	Extended Life Cycle Drawing Extended Parameter Update Description	Dr. Horst Kießling	117
22	2015-05-13	all	all	Updated CC revision number	Dr. Horst	118
cument nu	Imber	Ve	ersion	last change author	status	page

INTELLIC

#### Security Target EFAS-4.5

				Corrected date format in footer Added rationale for extension of life cycle as compared to PP Explained abbreviations in life cycle drawing Added reference to SC certificate section 2.2 Corrected description in table 2: no "other SW components" other than MC-SW-parameters Editorial changes	Kießling	
23	2015-06-26	11	2.3.3 Figure 2 4.4	Removed refurbishment from Life Cycle Drawing Removed rationale for depersonalisation	Dr. Horst Kießling	119
24	2016-06-14	86 19	9.1.3	Removed confidentiality requirement for communication with remote company Amended CEM Revision in 4.1	Dr. Horst Kießling	119
25	2016-07-11	13 16 14	2.3.4 3.2 Figure 4	Removed acceleration sensor	Dr. Horst Kießling	119
26	2016-07-12	14	Figure 4	Removed header in image	Dr. Horst Kießling	119
27	2016-07-13	8	2.2	Amended chip ID version after Infineon reassessment	Dr. Horst Kießling	119
	2016-08-05	96	9.1.13	Modified integrity check functions	Dr. Horst Kießling	119
28	2016-10-31	22 40ff 54 56 64 79 88 95ff	5.1 8.1.1 8.1.5.2 8.1.5.4 8.1.8.4 8.3.1 9.1.4 9.1.13	Unified Software Update Process	Dr. Horst Kießling	
29	2016-11-15	95ff all 99 49	9.1.13 all 9.3.1 8.1.4.1	K-Parameter removed, external device at SF.EX_CONF removed SFR FCS_COP.1/SHA-256 dependencies and hierarchy added, mapping of FCS_COP.1/SHA-256 to SF.DATA_INT removed SFR FCS_CKM.4 key destruction methods updated Additional key for loading outside operational phase described	Dr. Horst Kießling	120
30	2016-12-01	all	all	Removed colours and cancellations for marking changes	Dr. Horst Kießling	120
31	2017-01-13	all	all	Adaption of "Statement of Compatibility" to G12 processor variant, update of SC-ST- reference and SC-identification	Dr. Horst Kießling	121

document number	version	last change	author	status	page
1030-100-SEC-EN31	31	2017-01-13	Dr. Horst Kießling	APPR	3 of 121

# INTELLIC

document number	version	last change	author	status	page
1030-100-SEC-EN31	31	2017-01-13	Dr. Horst Kießling	APPR	4 of 121



# **Table of Contents**

2       ST INTRODUCTION (ASE_INT).         2.1       ST REFERENCE.         2.2       TOE NETREENCE.         2.3.1       TOE OVERVIEW.         2.3.2       TOE Major Scenitry Features for Operational Usage.         2.3.3       TOE Major Scenitry Features for Operational Usa.         2.3.4       TOE Major Scenitry Features for Operational Usa.         3.3       TOE TOE Major Scenitry Features for Operational Usa.         3.4       Non-TOE hardware/software/firmware.         3       TOE DESCRIPTION	1	SCOPE				•••••	9
2.1       ST REFERENCE.         2.3       TOE OVERVIEW         2.3.1       TOE DEfinition and Operational Usage.         2.3.2       TOE Major Security Features for Operational Usage.         2.3.3       TOE Tops.         2.3.4       Non-TOE hardware/software/firmware         3       TOE DESCRIPTION         3.1       ARCHITECTURE OVERVIEW         3.2       TOE DESCRIPTION         3.1       ARCHITECTURE OVERVIEW         3.2       TOE FARDWARE         3.3       TOE SOFTWARE         3.4       DETAILS OF SECURITY MECHANISMS         3.5       TOE ROUCCT SCOPE         3.6.1       Development Environment         3.6.2       Manufacturing Environment         3.6.3       Fitters and Workshop Environment         3.6.4       End User Environment         3.6.5       SECURITY PROBLEM DEFINITION         5.2 <t< th=""><th>2</th><th>ST INTRODUCTION (</th><th>ASE INT</th><th></th><th></th><th></th><th>9</th></t<>	2	ST INTRODUCTION (	ASE INT				9
3.1       ARCHITECTURE OVERVIEW       1         3.2       TOE HARDWARE       1         3.3       TOE SOFTWARE       1         3.4       DETAILS OF SECURITY MECHANISMS       1         3.5       TOE PRODUCT SCOPE       1         3.6       TOE PRODUCT SCOPE       1         3.6.1       Dervionment Environment       1         3.6.2       Manufacturing Environment       1         3.6.3       Fitters and Workshop Environment       1         3.6.4       End User Environment       1         3.6.5       Fitters and Workshop Environment       1         4       CONFORMANCE CLAIMS       2         4.1       CC CONFORMANCE CLAIMS       2         4.2       PP CLAIM       2         4.3       PACKAGE CLAIM       2         5.4       SECURITY PROBLEM DEFINITION       2         5.1       INTRODUCTION       2         5.2       THREATS       2         5.3       ORGANISATIONAL SECURITY POLICIES       2         5.4       ASSUMPTIONS       2         6       SECURITY OBJECTIVES FOR THE TOE       3         6.3       SECURITY OBJECTIVES FOR THE OPERATIONAL ENVIRONMENT       3	_	<ul> <li>2.1 ST REFERENCE</li> <li>2.2 TOE REFERENCE</li> <li>2.3 TOE OVERVIEW</li> <li>2.3.1 TOE Definition of 2.3.2 TOE Major Section 2.3.3 TOE Type</li> </ul>	and Operc urity Featt	ntional Usage ures for Operationa	1 Use		9 9 9 9 9 10 12
32       TOE HARDWARE       1         33       TOE SOFTWARE       1         34       DETAILS OF SECURITY MECHANISMS       1         35.       TOE PRODUCT SCOPE       1         36.       Development Environment       1         36.1       Development Environment       1         36.2       Manufacturing Environment       1         36.3       Fitters and Workshop Environment       1         36.4       End User Environment       1         36.4       End Workshop Environment       1         36.4       End Workshop Environment       1         4       CONFORMANCE CLAIMS       2         4.1       CC ONTORMANCE CLAIMS       2         4.2       PO CLAIM       2         4.3       PACKAGE CLAIMS       2         5       SECURITY PROBLEM DEFINITION       2         5.1       INTROUCTION       2         5.2       THREATS       2         5.3       ORGANISATIONAL SECURITY POLICIES       2         5.4       ASSUMPTIONS       2         5.3       SECURITY OBJECTIVES FOR THE TOE       3         6.1       SECURITY OBJECTIVES FOR THE OPERATIONAL ENVIRONMENT       3	3	TOE DESCRIPTION					15
4.1       CC CONFORMANCE CLAIMS       2         4.2       PP CLAIM       2         4.3       PACKAGE CLAIM       2         4.4       CONFORMANCE RATIONALE       2         5       SECURITY PROBLEM DEFINITION       2         5       SECURITY PROBLEM DEFINITION       2         5.1       INTRODUCTION       2         5.2       THREATS       2         5.3       ORGANISATIONAL SECURITY POLICIES       2         5.4       ASSUMPTIONS       2         6       SECURITY OBJECTIVES FOR THE TOE       3         6.1       SECURITY OBJECTIVES FOR THE TOE       3         6.2       SECURITY OBJECTIVES FOR THE OPERATIONAL ENVIRONMENT       3         6.3       SECURITY OBJECTIVES FOR THE OPERATIONAL ENVIRONMENT       3         6.3       SECURITY OBJECTIVES FOR THE OPERATIONAL ENVIRONMENT       3         7       EXTENDED COMPONENTS DEFINITION       3         8       SECURITY REQUIREMENTS       3         8.1.1       Overview       4         8.1.2       Class FAU Security audit data generation       4         8.1.2.1       FAU SIG Security audit data generation       4         8.1.2.2       FAU SIG Security audit review <t< td=""><td></td><td><ul> <li>3.2 TOE HARDWARE</li> <li>3.3 TOE SOFTWARE</li> <li>3.4 DETAILS OF SECURITY</li> <li>3.5 TOE PRODUCT SCOPE</li> <li>3.6 TOE ENVIRONMENT</li> <li>3.6.1 Development En</li> <li>3.6.2 Manufacturing E</li> <li>3.6.3 Fitters and Work</li> </ul></td><td>MECHAN wironmen Environme kshop Env</td><td>ISMS t mt ironment</td><td></td><td></td><td>15 17 17 18 18 18 18 18 18 18 18 18 18</td></t<>		<ul> <li>3.2 TOE HARDWARE</li> <li>3.3 TOE SOFTWARE</li> <li>3.4 DETAILS OF SECURITY</li> <li>3.5 TOE PRODUCT SCOPE</li> <li>3.6 TOE ENVIRONMENT</li> <li>3.6.1 Development En</li> <li>3.6.2 Manufacturing E</li> <li>3.6.3 Fitters and Work</li> </ul>	MECHAN wironmen Environme kshop Env	ISMS t mt ironment			15 17 17 18 18 18 18 18 18 18 18 18 18
4.2       PP CLAIM       2         4.3       PACKAGE CLAIM       2         4.4       CONFORMANCE RATIONALE       2         5       SECURITY PROBLEM DEFINITION       2         5.1       INTRODUCTION       2         5.2       THREATS       2         5.3       ORGANISATIONAL SECURITY POLICIES       2         5.4       ASSUMPTIONS       2         6       SECURITY OBJECTIVES FOR THE TOE       3         6.1       SECURITY OBJECTIVES FOR THE OPERATIONAL ENVIRONMENT       3         6.3       SECURITY OBJECTIVES FOR THE OPERATIONAL ENVIRONMENT       3         6.3       SECURITY OBJECTIVE FATIONALE       3         7       EXTENDED COMPONENTS DEFINITION       3         8       SECURITY REQUIREMENTS       3         8.1       SECURITY FUNCTIONAL REQUIREMENTS       3         8.1.1       Overview       4         8.1.2       FAU Security Audit       4         8.1.2.1       FAU SECURITY AUGHT evel storage       4         8.1.2.1       FAU SECURITY audit draig generation       4         8.1.2.2       FAU SAR Security audit event storage       4         8.1.3.1       FCO NORON non-repudiation of origin       4	4	CONFORMANCE CLA	AIMS				
5.1       INTRODUCTION       2         5.2       THREATS       2         5.3       ORGANISATIONAL SECURITY POLICIES       2         5.4       ASSUMPTIONS       2         6       SECURITY OBJECTIVES       2         6.1       SECURITY OBJECTIVES FOR THE TOE       3         6.2       SECURITY OBJECTIVE FOR THE OPERATIONAL ENVIRONMENT       3         6.3       SECURITY OBJECTIVE RATIONALE       3         7       EXTENDED COMPONENTS DEFINITION       3         8       SECURITY REQUIREMENTS       3         8.1       SECURITY REQUIREMENTS       3         8.1.1       Overview       4         8.1.2       Class FAU Security Audit       4         8.1.2.1       FAU SAG Security audit data generation       4         8.1.2.1       FAU SAG Security audit review       4         8.1.2.2       FAU SAG Security audit event storage       4         8.1.3.1       FCO Communication       4         8.1.4       Class FCO Communication       4         8.1.3.1       FCO CONFORT Support       4         8.1.4       FCS CVPtographic Support       4         8.1.4       FCS COP Cryptographic operation       4		<ul><li>4.2 PP CLAIM</li><li>4.3 PACKAGE CLAIM</li></ul>					
5.2       THREATS       2         5.3       ORGANISATIONAL SECURITY POLICIES       2         5.4       ASSUMPTIONS       2         6       SECURITY OBJECTIVES       3         6.1       SECURITY OBJECTIVES FOR THE TOE       3         6.2       SECURITY OBJECTIVES FOR THE OPERATIONAL ENVIRONMENT       3         6.3       SECURITY OBJECTIVE SFOR THE OPERATIONAL ENVIRONMENT       3         6.3       SECURITY OBJECTIVE RATIONALE       3         7       EXTENDED COMPONENTS DEFINITION       3         8       SECURITY REQUIREMENTS       3         8.1       SECURITY FUNCTIONAL REQUIREMENTS       3         8.1.1       Overview       4         8.1.2       Class FAU Security audit data generation       4         8.1.2.1       FAU SECURITY audit data generation       4         8.1.2.2       FAU SAR Security audit review       4         8.1.3.1       FCO Communication       4         8.1.3       Class FCO Communication       4         8.1.3.1       FCO Scourity audit event storage       4         8.1.3.1       FCO SCM Cryptographic Support       4         8.1.4.2       FCS CCP Cryptographic Support       4         8.1.5.2	5	SECURITY PROBLEM	1 DEFINI	TION			
6.1       SECURITY OBJECTIVES FOR THE TOE		<ul><li>5.2 THREATS</li><li>5.3 ORGANISATIONAL SEC</li></ul>	CURITY PO	LICIES			
6.2       SECURITY OBJECTIVES FOR THE OPERATIONAL ENVIRONMENT       3         6.3       SECURITY OBJECTIVE RATIONALE       3         7       EXTENDED COMPONENTS DEFINITION       3         8       SECURITY REQUIREMENTS       3         8.1       SECURITY FUNCTIONAL REQUIREMENTS       3         8.1.1       Overview       4         8.1.2       Class FAU Security Audit       4         8.1.2.1       FAU GEN Security audit data generation       4         8.1.2.2       FAU Security audit review       4         8.1.2.3       FAU_STG Security audit event storage       4         8.1.3.1       FCO Communication       4         8.1.4       Class FCS Cryptographic Support       4         8.1.4.1       FCS CCP Cryptographic Support       4         8.1.4.2       FCS COP Cryptographic key management       4         8.1.4.1       FCS CCOP Cryptographic key management       4         8.1.4.2       FCS COP Cryptographic operation       5         8.1.5.1       FDP User Data Protection       5         8.1.5.2       FDP_ACF Access control policy       5         8.1.5.2       FDP_ACF Access control functions       5         8       Intom       Intom       5<	6	SECURITY OBJECTIV	VES			•••••	
8       SECURITY REQUIREMENTS		6.2 SECURITY OBJECTIVES	FOR THE	OPERATIONAL ENVI	RONMENT		
8.1       SECURITY FUNCTIONAL REQUIREMENTS.       3         8.1.1       Overview       4         8.1.2       Class FAU Security Audit       4         8.1.2       FAU_GEN Security audit data generation       4         8.1.2.1       FAU_GEN Security audit review       4         8.1.2.2       FAU_SAR Security audit review       4         8.1.2.3       FAU_STG Security audit event storage       4         8.1.3       Class FCO Communication       4         8.1.3.1       FCO_NRO Non-repudiation of origin       4         8.1.4       Class FCS Cryptographic Support       4         8.1.4.1       FCS_CKM Cryptographic key management       4         8.1.5       Class FDP User Data Protection       5         8.1.5.1       FDP_ACC Access control policy       5         8.1.5.2       FDP_ACF Access control functions       5         document number       version       last change       author       status       page	7						
8.1.1       Overview       4         8.1.2       Class FAU Security Audit       4         8.1.2.1       FAU_GEN Security audit data generation       4         8.1.2.2       FAU_SAR Security audit review       4         8.1.2.3       FAU_STG Security audit event storage       4         8.1.2.3       FAU_STG Security audit event storage       4         8.1.3.1       FCO Communication       4         8.1.3.1       FCO_NRO Non-repudiation of origin       4         8.1.4       Class FCS Cryptographic Support       4         8.1.4.1       FCS_CKM Cryptographic key management       4         8.1.4.2       FCS_COP Cryptographic operation       4         8.1.5.1       FDP_User Data Protection       5         8.1.5.1       FDP_ACC Access control policy       5         8.1.5.2       FDP_ACF Access control functions       5         document number       version       last change       author       status       page	8						
document number version last change author status page		<ul> <li>8.1.1 Overview</li> <li>8.1.2 Class FAU Secu</li> <li>8.1.2.1 FAU_GEN Sec</li> <li>8.1.2.2 FAU_SAR Sec</li> <li>8.1.2.3 FAU_STG Sec</li> <li>8.1.3 Class FCO Com</li> <li>8.1.3.1 FCO_NRO No</li> <li>8.1.4 Class FCS Cryp</li> <li>8.1.4.1 FCS_CKM Cr</li> <li>8.1.4.2 FCS_COP Cry</li> <li>8.1.4.2 FCS_COP Cry</li> <li>8.1.5 Class FDP User</li> <li>8.1.5.1 FDP_ACC Acc</li> </ul>	rity Audit curity audit curity curity audit curity	data generation review event storage on of origin Support e key management operation tection l policy			$\begin{array}{c} 40 \\ 44 \\ 44 \\ 44 \\ 45 \\ 45 \\ 45 \\ 45 \\$
	_	ocument number		last change	author		

IN	T	El	IC

8.1.6.4 FIA UID User					
8.1.8.3 FPT STM Time	e stamps				
8.1.9.1 FRU_PRS Prior	rity of serv	vice			66
8.1.10 Class FMT Se	curity M	anagement			
			es		
			F		
			nctions		
8.2 SECURITY ASSURANCE					
8.3 SECURITY REQUIREMEN					
1	1				
8.3.4.2 SARs					
9 TOE SUMMARY SPEC	IFICAT	ION		••••••	
9.1 TOE SECURITY FUNCT	ONS				84
			rol		
			01		
			ge Exchange		
			Exchange		
			tures optionally with		
			tures optionally with		
			ing and Action		
			tion		
			ection		
			otection		
	v	10			
9.2 Assurance Measures					
9.3 TOE SUMMARY SPECIF					
	is Ration	ale			
9.3.2 Assurance Measu	ires Ratio	onale			
10 STATEMENT OF COM	PATIBI	LITY			
10.1 RELEVANCE OF SECU	IRITY CO	NTROLLER TSF			107
•		-			
		•			
10.4.1 Assumptions					
document number	version	last change	author	status	page
1030-100-SEC-EN31	31	2017-01-13	Dr. Horst Kießling	APPR	6 of 121

10.4	4.2 Threats	
10.4	4.3 Organisational Security Policies	
	CONCLUSION	
11 AN	NEX	
11.1	GLOSSARY AND LIST OF ACRONYMS	
11.2	Bibliography	

document number	version	last change	author	status	page
1030-100-SEC-EN31	31	2017-01-13	Dr. Horst Kießling	APPR	7 of 121

# **Table of Figures**

FIGURE 1: SIMPLIFIED DRAWING OF THE VU	
FIGURE 2: EFAS-4.5 LIFE-CYCLE	
FIGURE 3: VU OPERATIONAL ENVIRONMENT	
FIGURE 4: EFAS-4.5 V03.00 WITH INTERFACES	

# Table of Tables

TABLE 1: PRIMARY ASSETS	
TABLE 2: SECONDARY ASSETS	23
TABLE 3: SUBJECTS AND EXTERNAL ENTITIES	25
TABLE 4: SECURITY OBJECTIVES FOR THE TOE	
TABLE 5: SECURITY OBJECTIVE RATIONALE	
TABLE 6: SECURITY FUNCTIONAL GROUPS VS. SECURITY FUNCTIONAL REQUIREMENTS	
TABLE 7: COVERAGE OF SECURITY OBJECTIVES FOR THE TOE BY SFR	72
TABLE 8: SUITABILITY OF THE SFRS	80
TABLE 9: SAR DEPENDENCIES	
TABLE 10: OVERVIEW OF DEVELOPERS' TOE RELATED DOCUMENTS	
TABLE 11: COVERAGE OF SECURITY FUNCTIONAL REQUIREMENTS BY TOE SECURITY FUNCTIONALITY	
TABLE 12: RELEVANCE OF SECURITY CONTROLLER TSF FOR COMPOSITE ST	
TABLE 13: MAPPING OF SECURITY CONTROLLER OBJECTIVES TO TOE OBJECTIVES	
TABLE 14: MAPPING OF SECURITY CONTROLLER ASSUMPTIONS TO TOE OBJECTIVES	
TABLE 15: MAPPING OF SECURITY CONTROLLER THREATS TO TOE THREATS	114
TABLE 16: MAPPING OF SECURITY CONTROLLER OSPS TO TOE OSPS	

document number	version	last change	author	status	page
1030-100-SEC-EN31	31	2017-01-13	Dr. Horst Kießling	APPR	8 of 121

INTELLIC

### 1 Scope

This document specifies the Security Target (ST) for the intellic EFAS-4.5 digital tachograph.

# 2 ST Introduction (ASE\_INT)

#### 2.1 ST Reference

This document is the Security Target (ST) of the EFAS-4.5 (the TOE) provided by intellic Germany GmbH for a Common Criteria evaluation.

Document Title: Document Date:	Security Target - EFAS-4.5 13.01.2017
Document Version:	31
Editor:	Dr. Horst Kießling
Publisher:	intellic Germany GmbH
CC-Version:	3.1 (Revision 4)
Assurance Level:	The minimum assurance level for this ST is EAL4 augmented.
General Status:	Released
TOE:	EFAS-4.5
TOE Developer:	intellic Germany GmbH
TOE Sponsor:	intellic GmbH (Austria)
Certification ID:	BSI-DSZ-CC-0980
IT Evaluation Scheme	e:German CC Evaluation Scheme
Evaluation Body:	SRC Security Research & Consulting GmbH (SRC)

#### 2.2 TOE Reference

The target of evaluation (TOE) is the EFAS-4.5 digital tachograph with SW version 03.00 as developed by intellic Germany GmbH, based on INFINEON M7892 G12 (see [SCST]).

The INFINEON SC is used with the following configuration (Sales name SLE78CFX3000P ):

- M7892 Design Step G12 with FW-Identifier 78.015.18.2
- and following optional alternative SW libraries: RSA2048 v2.03.008 and belonging User Guidance documentation.
- and further optional software: SHA-2 v1.01 and belonging User Guidance documentation.

#### 2.3 TOE Overview

#### 2.3.1 TOE Definition and Operational Usage

The Target of Evaluation (TOE) addressed by the current security target is a vehicle unit (VU) in the sense of Annex I B [EU1B] intended to be installed in road transport vehicles. Its purpose is to record, store, display, print and output data related to driver activities. The VU records and stores user activities data in its internal data memory, it also

document number	version	last change	author	status	page
1030-100-SEC-EN31	31	2017-01-13	Dr. Horst Kießling	APPR	9 of 121

records user activities data in tachograph cards. The VU outputs data to display, printer and external devices. It is connected to a motion sensor with which it exchanges vehicle's motion data. Users identify themselves to the VU using tachograph cards.

The physical scope of the TOE is a device to be installed in a vehicle. The TOE consists of a hardware box (includes processing units, data memory, a real time clock, two smart card interface devices (driver and co-driver), a printer, a display, a visual warning, a calibration/ downloading connector, facilities for entry of user's inputs, embedded software and of related user manuals. It must be connected to a motion sensor (MS) and to a power supply unit; it can temporarily be connected with other devices used for calibration, data export, software upgrade and diagnostics.

The TOE receives motion data from the motion sensor and activity data via the facilities for entry of user's. It stores all these user data internally and can export them to the tachograph cards inserted, to the display, to the printer, and to electrical interfaces for download purpose inclusive remote download after corresponding identification and authentication of the company (by means of the company card).

Furthermore, the TOE contains the functionality for secure update of the defined parts of the TOE software.

A simplified drawing of the VU is depicted in the following figure (it shall be noted that although the printer mechanism is part of the TOE, the paper document once produced is not):

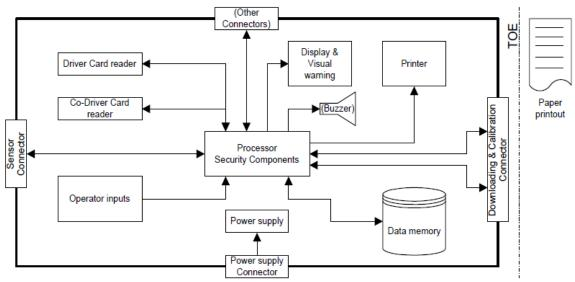


Figure 1: Simplified Drawing of the VU

#### 2.3.2 TOE Major Security Features for Operational Use

The main security feature of the TOE is as specified in [EU1B] (O.VU\_Main): The data to be measured (the physical data measurement is performed by the motion sensor which is not part of this TOE) and recorded and then to be checked by control authorities must be available and reflect fully and accurately the activities of controlled drivers and vehicles in terms of driving, work, availability and rest periods and in terms of vehicle speed.

document number	version	last change	author	status	page
1030-100-SEC-EN31	31	2017-01-13	Dr. Horst Kießling	APPR	10 of 121

It concretely means that security of the VU aims to protect

a) the data recorded and stored in such a way as to prevent unauthorized access to and manipulation of the data and detecting any such attempts,

INTELLIC

- b) the integrity and authenticity of data exchanged between the motion sensor and the vehicle unit,
- c) the integrity and authenticity of data exchanged between the recording equipment and the tachograph cards, and
- d) the integrity and authenticity of data downloaded (locally and remotely).

The main security feature stated above is provided by the following major security services

(please refer to [GST], chapter 4):

- a) Identification and authentication of motion sensor und tachograph cards,
- b) Access control to functions and stored data,
- c) Accountability of users,
- d) Audit of events and faults,
- e) Object reuse for secret data,
- f) Accuracy of recorded and stored data,
- g) Reliability of services,
- h) Data exchange with motion sensor, tachograph cards and external media (download function).

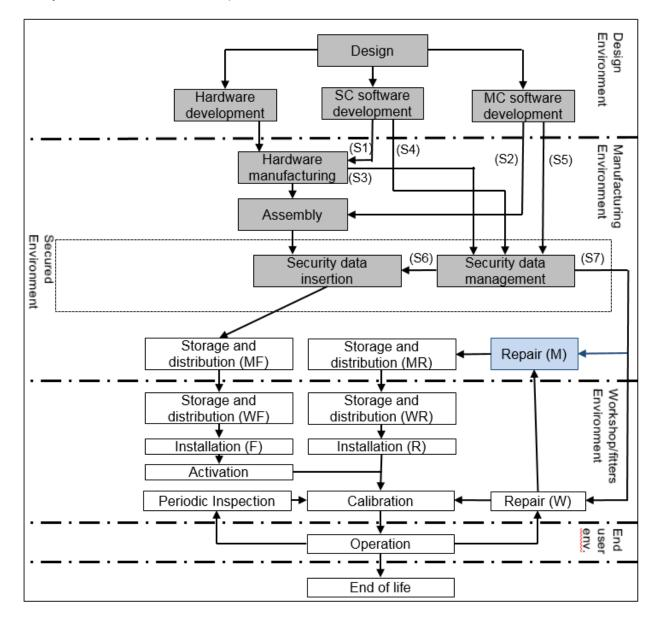
'Identification and Authentication' as well as 'data exchange' directly require cryptographic support according to [GST], sec. 4.9.

document number	version	last change	author	status	page
1030-100-SEC-EN31	31	2017-01-13	Dr. Horst Kießling	APPR	11 of 121

#### 2.3.3 TOE Type

The TOE type is the Vehicle Unit EFAS-4.5, a vehicle unit in the sense of Annex I B [EU1B].

The life cycle of the EFAS-4.5 is based on the principles described in [EU], appendix 10, chapter 3.2, as shown in Picture 3. Grayed blocks indicate the developing and manufacturing steps before delivery. Blue blocks and lines depict enhancements of the life cycle of EFAS-4.5 as compared to EFAS-4.0,1,2.



#### Figure 2: EFAS-4.5 Life-Cycle

(M=Manufacturer, W=Workshop, R=Repaired, F=Fabricated) The security requirements in section 4 of [GST] limit the scope of the security examination of the TOE to the operational phase in the end user environment. Therefore, the security policy defined by this ST also focuses on the operational phase of the VU in the end user environment. Some single properties of the calibration phase

document number	version	last change	author	status	page
1030-100-SEC-EN31	31	2017-01-13	Dr. Horst Kießling	APPR	12 of 121

being significant for the security of the TOE in its operational phase are also considered by the current ST as required by [GST].

The TOE distinguishes between its calibration and operational phases by modes of operation as defined in [EU1B], REQ007 and REQ010: operational, control and company modes presume the operational phase, whereby the calibration mode presumes the calibration phase of the VU (calibration phase comprises all operations within the fitters and workshops environment).

This security target takes all life phases into consideration to the extent as required by the assurance package chosen here for the TOE (see section 4.3 'Package Claim' below) and the requirements from the BSI-CC-PP-0057 protection profile (see [PPT]). The TOE delivery from its manufacturer to the first customer (approved workshops) exactly happens at the transition from the manufacturing to the calibration phase, see also [PPT], sec. 8.2 for delivery interfaces.

A software or MC-SW-parameter update can be executed by a workshop on the basis of encrypted update data prepared by the Security Server in the manufacturing environment (S7).

The VU enables a software update of defined parts of the software or a MC-SWparameter update, if the corresponding authentication was successful.

#### 2.3.4 Non-TOE hardware/software/firmware

The vehicle unit's operational environment while installed in a vehicle is depicted in the following figure:

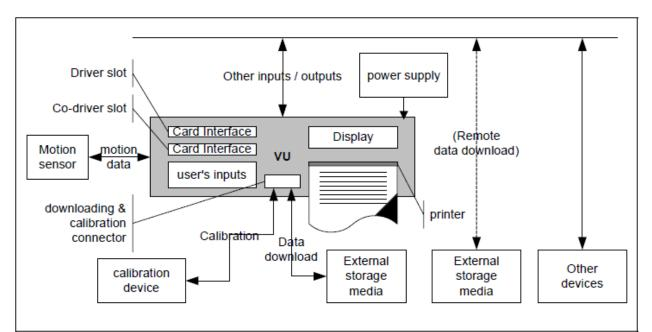


Figure 3: VU Operational Environment

The following TOE-external components are

- a) mandatory for a proper TOE operation:
  - power supply e.g. from the vehicle, where the TOE is installed
  - motion sensor;

document number	version	last change	author	status	page
1030-100-SEC-EN31	31	2017-01-13	Dr. Horst Kießling	APPR	13 of 121

- b) functionally necessary for an Annex I B compliant operation:
  - calibration device (fitters and workshops environment only)

INTELLIC

- tachograph cards (four different types of them)
- printer paper
- external storage media for data download;
- c) helpful for a convenient TOE operation:
  - connection to the vehicle network e.g. CAN-connection.
  - connection to a remote download device

While operating, the TOE will verify, whether the connected motion sensor and tachograph cards possess appropriate credentials showing their belonging to the digital tachograph system. A security certification according to [GST] is a prerequisite for the type approval of a motion sensor and tachograph cards.

The VU "Digital Tachograph EFAS-4.5" contains a separate Extension Controller – XC (see next chapter). The Extension Controller controls external interfaces as an agent for the MC. The TOE does not include the Extension Controller (hardware and software).

In order to avoid redundancy and to minimize the evaluation efforts, the evaluation of the TOE will be conducted as a composite evaluation and will make use of the evaluation results of the CC evaluation of the security controller "M7892 G12 (sales name SLE78CFX3000P)" provided by INFINEON. The IC is evaluated according to Common Criteria EAL 6 augmented by ALC\_FLR.1 and is listed under the Certification ID BSI-DSZ-CC-0891-V2. The evaluation of the IC is based on the Protection Profile BSI-CC-PP-0084-2014, Version 1.0 as of 2014-01-13.

document number	version	last change	author	status	page
1030-100-SEC-EN31	31	2017-01-13	Dr. Horst Kießling	APPR	14 of 121

# **3 TOE Description**

#### 3.1 Architecture Overview

The Target of Evaluation (TOE) is the Digital Tachograph EFAS-4.5 (EFAS-4.5 or vehicle unit (VU) for short in the following). It is designed in accordance with the Tachograph Specification [EU]. The security relevant parts are specified in appendix 10 (Vehicle Unit Generic Security Target) and appendix 11 of [EU] and summarized in the PP [PPT].

The following figure 4 shows security relevant physical interfaces and internal components of the EFAS-4.5 digital tachograph.

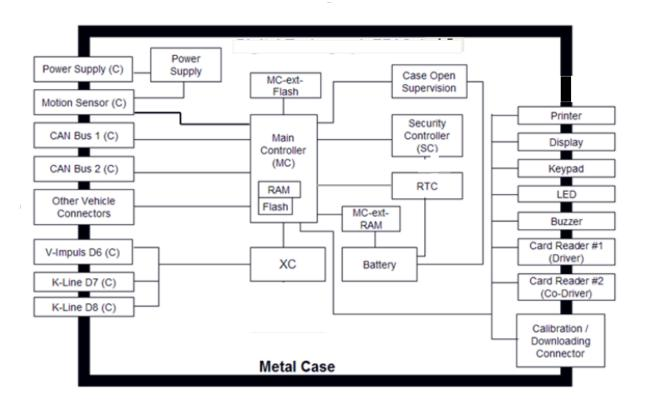


Figure 4: EFAS-4.5 V03.00 with Interfaces

#### 3.2 TOE Hardware

The hardware components are:

#### Security Controller (SC)

The security controller is a micro controller that consists of a central processing unit, a cryptographic coprocessor and embedded RAM, EEPROM and optionally ROM memory.

The SC implements most of the security functions of the TOE:

- Storage of sensitive data (certificates, identities, audit records, ...)
- Cryptographic operations.

document number	version	last change	author	status	page
1030-100-SEC-EN31	31	2017-01-13	Dr. Horst Kießling	APPR	15 of 121

- Supervision of time/date and motion data.
- Supervision of user data stored in the MC flash.

#### Main Controller (MC)

The main controller controls all external interfaces - either directly or via XC extension controller - it has exclusive access to the VU onboard flash and RAM.

#### **MC-ext Flash**

The MC-ext-flash contains the software for the MC which does not fit into the MCinternal flash as well as configuration and user data.

#### MC-ext RAM

The MC-ext-RAM stores temporary data.

#### Real Time Clock (RTC)

The RTC provides the EFAS-4.5 with a reliable time.

#### **Case Open Supervision**

The case open supervision circuit detects any case opening while the external supply voltage is connected or not. The circuit is triggered when either the housing is opened or the VU battery is empty.

#### Battery

The internal battery ensures the proper operation of the RTC, the case open supervision circuit and the MC RAM while the VU is disconnected from the vehicle power supply.

#### Card Reader #1 and #2

The card readers provide the interface to the Tachograph Cards.

#### Printer

The printer is able to output the data in printed form.

#### Keypad

With help of the keypad it is possible to input control information.

#### Display, LED and Buzzer

The VU informs the user via the build-in display, buzzer and LED about the relevant values (road speed, driving times) and events (e.g. errors or speed limit violations).

#### **Power Supply**

The Power Supply hardware provides all components with necessary voltage.

#### **Metal Case**

The rigid metal case is secured by a sealed screw and the case opening switch, which triggers the case open supervision circuit when released.

document number	version	last change	author	status	page
1030-100-SEC-EN31	31	2017-01-13	Dr. Horst Kießling	APPR	16 of 121

# <u>The following hardware is part of the EFAS-4.5 digital tachograph, but not of the TOE:</u>

#### Extension Controller (XC)

The extension controller controls external interfaces as an agent for the MC.

#### 3.3 TOE Software

The TOE software consists of three parts:

#### SC Software

The SC software provides data access functions, tachograph card access functions and motion sensor communication functions for use by the MC application software. Furthermore, the SC software provides functions for secure communication between the VU and the Security Server as well as between the VU and a remote company server (with connection to a Company Card). In addition, the SC software supervises the other parts of the VU, especially the time/date handling as well as the code and user data storage in the MC flash.

#### **MC Application Software**

The MC application software implements all functions necessary for the operation of a digital tachograph, as the control of external and internal interfaces, the memory access, and the supply voltage supervision. For security operations, the MC application software makes use of the services of the SC.

#### **MC Boot Software**

The MC boot software starts the MC application software and executes parts of the software or MC-SW-parameter update.

# <u>The following software is part of the EFAS-4.5 digital tachograph, but not of the TOE:</u>

#### **XC Software**

The XC software implements functions necessary for the control of dedicated external interfaces.

#### 3.4 Details of Security Mechanisms

EFAS-4.5 provides all security mechanisms required in the BSI-CC-PP-0057 protection profile (see [PPT]), in particular the following:

EFAS-4.5 monitors the case opening, the values of the power supply, the RTC, the flash memory contents and the communication with the motion sensor. The TOE runs self-tests during initial start-up, and during normal operation to verify its correct operation. For events impairing the security, EFAS-4.5 generates audit records with associated data. The EFAS-4.5 preserves a secure state independently from the values

document number	version	last change	author	status	page
1030-100-SEC-EN31	31	2017-01-13	Dr. Horst Kießling	APPR	17 of 121

of the power supply, including cut-off, and prevents a misuse of security relevant data involved in its operations.

#### 3.5 TOE Product Scope

This Security Target applies to the following components of the TOE respectively:

- The vehicle unit EFAS-4.5, Hardware/Software
- Operating Manual EFAS-4.5 document in paper / electronic pdf-form (for all kinds of users)
- Service and Installation Manual EFAS-4.5, document in paper / electronic pdfform (for workshop personnel)

The TOE is able to operate in the environment of vehicles with 24 V and 12 V power supply from different vehicle manufacturers. The TOE is able to be adapted via parameter settings to cover the vehicle variety (e.g. optional interfaces: the first and second CAN bus, the K-Line and the info interface).

#### 3.6 TOE Environment

#### 3.6.1 Development Environment

The EFAS-4.5 developers ensure that the assignment of responsibilities during development is done in a manner which maintains IT security. The TOE is developed in a well-structured environment with well-defined responsibilities. The specification, implementation and tests in the development departments are organised based on formal methods. Suitable measures enforce the usage of guidelines. The complete development of the TOE is well documented. The confidentiality and integrity of development results is protected (usage of file servers with dedicated access rights, version controls, backup strategies, usage of e-mail encryption for communication and firewall protection). The used measures are always documented.

#### 3.6.2 Manufacturing Environment

In the manufacturing environment, responsibilities are assigned in a manner which maintains IT security and the EFAS-4.5 is protected from physical attacks which might compromise IT security. The manufacturing environment is well documented, supported by procedures based on ISO 9001:2000 (see [ISO9001]). Measures are defined to protect security data like cryptographic keys against disclosure and manipulation. Systems which implement security data generation algorithms are accessible to authorised and trusted persons only. Security data are generated, transported, and inserted into the EFAS-4.5, in such a way as to preserve its appropriate confidentiality and integrity.

When leaving the manufacturing environment, the TOE is complete and ready to be delivered to the customer.

#### 3.6.3 Fitters and Workshop Environment

The EFAS-4.5 fitters and workshop environment is as described in the BSI-CC-PP-0057 protection profile (see [PPT]).

document number	version	last change	author	status	page
1030-100-SEC-EN31	31	2017-01-13	Dr. Horst Kießling	APPR	18 of 121

#### 3.6.4 End User Environment

The EFAS-4.5 end user environment is as described in the BSI-CC-PP-0057 protection profile (see [PPT]).

document number	version	last change	author	status	page
1030-100-SEC-EN31	31	2017-01-13	Dr. Horst Kießling	APPR	19 of 121

# 4 Conformance Claims

#### 4.1 CC Conformance Claims

This security target claims conformance to

- Common Criteria for Information Technology Security Evaluation, Part 1: Introduction and general model; CCMB-2009-07-001, Version 3.1, Revision 4, July 2009 [CC1]
- Common Criteria for Information Technology Security Evaluation, Part 2: Security functional components; CCMB-2009-07-002, Version 3.1, Revision 4, July 2009 [CC2]
- Common Criteria for Information Technology Security Evaluation, Part 3: Security assurance components; CCMB-2009-07-003, Version 3.1, Revision 4, July 2009 [CC3]

as follows

- Part 2 conformant,
- Part 3 conformant.

The

 Common Methodology for Information Technology Security Evaluation, Evaluation methodology; CCMB-2009-07-004, Version 3.1, Revision 4, July 2009, [CM] has to be taken into account.

#### 4.2 PP Claim

This security target claims conformance to the protection profile (PP) BSI-CC-PP-0057 "Protection Profile 'Digital Tachograph – Vehicle Unit (VU PP)'" as sponsored by "Bundesamt für Sicherheit in der Informationstechnik", author Dr. Igor Furgel T-Systems GEI GmbH, SC Security Analysis & Testing, version 1.0 as of 13<sup>th</sup> July 2010.

#### 4.3 Package Claim

This ST claims conformance to the following security requirements package:

• Assurance package E3hCC31\_AP as defined in section 9.2 below.

This assurance package is commensurate with JIL [JIL] defining an assurance package called E3hAP. This assurance package declares assurance equivalence between the assurance level E3 of an ITSEC certification and the assurance level of the package E3hAP within a Common Criteria (ver. 3.1) certification (in conjunction with the Digital Tachograph System) as demonstrated in [PPT].

The assurance package E3hCC31\_AP represents the standard assurance package EAL4 augmented by the assurance components ATE\_DPT.2 and AVA\_VAN.5 (see section 9.2 below).

#### 4.4 Conformance Rationale

Since this security target (ST) claims strict conformance with the protection profile (PP) BSI-CC-PP-0057 referenced in 4.2 "PP Claim", no rationale is necessary here.

document number	version	last change	author	status	page
1030-100-SEC-EN31	31	2017-01-13	Dr. Horst Kießling	APPR	20 of 121

# 5 Security Problem Definition

#### 5.1 Introduction

The primary and secondary assets to be secured are as introduced in BSI-CC-PP-0057 (see [PPT] section 3.1), but enhanced as described in the following tables (marked yellow).

1 The **primary assets** to be protected by the TOE as long as they are in scope of the TOE are (please refer to the glossary in chap. 11.1 for the term definitions)

Object No.	Asset	Definition	Generic security property to be maintained by the current security policy
1	user data (recorded or stored in the TOE)	Any data, other than security data (sec. III.12.2 of [EU]) and authentication data, recorded or stored by the VU, required by Chapter III.12 of the Commission Regulation [EU].	Integrity Authenticity
2	user data transferred between the TOE and an external device connected	All user data being transferred from or to the TOE. A TOE communication partner can be: - a motion sensor, - a tachograph card, or - an external medium for data download. Motion data are part of this asset. User data can be received and sent (exchange ⇔ {receive, send}).	Confidentiality <sup>1</sup> Integrity Authenticity <sup>2</sup>

 Table 1: Primary Assets

- 2 All these primary assets represent User Data in the sense of the CC.
- 3 The **secondary assets** also having to be protected by the TOE in order to achieve a sufficient protection of the primary assets are:

<sup>&</sup>lt;sup>2</sup> Not each data element being transferred shall be protected for its integrity and authenticity. Whose data integrity and authenticity shall be protected while transferring them (i) between the TOE and a MS, is specified in [ISO16844], sec. 7.5 (instruction #80); (ii) between the TOE and a tachograph card – in Appendix 2 of Annex I B of Commission Regulation (EEC) No. 1360/2002, chap. 4 (access condition = AUT). Integrity and authenticity of data to be downloaded to en external medium shall always be protected.

document number	version	last change	author	status	page
1030-100-SEC-EN31	31	2017-01-13	Dr. Horst Kießling	APPR	21 of 121

<sup>1</sup> Not each data element being transferred represents a secret. Whose data confidentiality shall be protected while transferring them (i) between the TOE and a MS, is specified in [ISO16844], sec. 7.6 (instruction #11); (ii) between the TOE and a tachograph card – in Appendix 2 of Annex I B of Commission Regulation (EEC) No. 1360/2002 – Tachograph Cards Specification, chap. 4 (access condition = PRO SM). Confidentiality of data to be downloaded to an external medium is not required to be protected.

Object No.	Asset	Definition	Property to be maintained by the current security policy
3	Accessibility to the TOE functions and data only for authorised subjects	Property of the TOE to restrict access to TSF and TSF-data stored in the TOE to authorised subjects only.	Availability
4	Genuineness of the TOE	Property of the TOE to be authentic in order to provide the claimed security functionality in a proper way.	Availability
5	TOE immanent secret security data	<ul> <li>Secret security elements used by the TOE in order to enforce its security functionality.</li> <li>There are the following security elements of this category: <ul> <li>equipment private key (EQT.SK), see [EU1B], sec. III.12.2,</li> <li>vehicle unit part of the symmetric master key for communication with MS (Kmvu), see [CSM], sec. 3.1.3,</li> <li>session key between motion sensor and vehicle unit K<sub>Sm</sub> (see [ISO16844], sec. 7.4.5 (instruction 42)),</li> <li>session key between tachograph cards and vehicle unit K<sub>St</sub> (see [CSM], sec. 3.2)</li> </ul> </li> </ul>	Confidentiality Integrity
6	TOE immanent non-secret security data	Non-secret security elements used by the TOE in order to enforce its security functionality. There are the following security elements of this category: - European public key (EUR.PK),	Integrity Authenticity
		<ul> <li>Member State certificate (MS.C),</li> <li>equipment certificate (EQT.C).</li> <li>Serial Number and Production date see [EU1B], sec. III.12.2.</li> </ul>	
7	TOE security relevant software	Updateable security relevant software components of the TOE (inclusive update credentials), in particular SC	Confidentiality Authenticity Integrity

document number	version	last change	author	status	page
1030-100-SEC-EN31	31	2017-01-13	Dr. Horst Kießling	APPR	22 of 121

Object No.	Asset	Definition	Property to be maintained by the current security policy
	components (security patch)	software (except the update mechanism).	
8	TOE non- security relevant software components (patch)	Updateable non-security relevant software components of the TOE (inclusive update credentials), such as MC software	Confidentiality Authenticity Integrity
9	TOE non- security relevant SW Parameters	Updateable non-security relevant MC- SW-Parameters (inclusive update credentials)	Confidentiality Authenticity Integrity

 Table 2: Secondary assets

The workshop tachograph card requires an additional human user authentication by presenting a correct PIN value to the card. The vehicle unit (i) transmits the PIN verification value input by the user to the card and (ii) receives the card response to this verification attempt. A workshop tachograph card can only be used within the fitters and workshops environment (see A.Card\_Availability below), which is presumed to be trustworthy (see A.Approved\_Workshops below). Hence, no threat agent is presumed while using a workshop tachograph card.

In this context, the VU is not required to secure a PIN verification value and any card response to a verification attempt, cf. [CSM], chap. 4.

#### Subjects and external entities

4 This security target considers the following subjects:

External Entity No.	Subject No.	Role		Definiti	on	
1	1	User	TOE. The lega controllers, wo authentication tachograph can there can also malicious user User identity is concatenation	e understood as I users of the VI rkshops and cor is performed by rd. be Unknown U of the TOE – ar kept by the VU of User group a senting security	J comprise drive mpanies. User possession of a ser of the TOE a n attacker. in form of a nd User ID, cf. [	ers, a valid and [GST],
document num	nber	version	last change	author	status	page
1030-100-SEC	C-EN31	31	2017-01-13	Dr. Horst Kießling	APPR	23 of 121

Entity No.	Subject No.	Role	Definition
			An attacker is a threat agent (a person or a process acting on his behalf) trying to undermine the security policy defined by the current PP/ST, especially to change properties of the assets having to be maintained. The attacker is assumed to possess an at most <i>high</i> attack potential. Please note that the attacker might 'capture' any subject role recognised by the TOE. Due to constraints and definitions in [GST], an attacker is an <u>attribute</u> of the role 'User' in the context of the current PP/ST. Being a legal user is also an <u>attribute</u> of the role User.
2	2	Unknown User	not authenticated user.
3	3	Motion Sensor	Part of the recording equipment, providing a signal representative of vehicle speed and/or distance travelled. A MS possesses valid credentials for its authentication and their validity is verifiable. Valid credentials are MS serial number encrypted with the identification key (Enc(KID NS)) together with pairing key encrypted with the master key (Enc(KM KP))
4		Tachogra ph Card	Smart cards intended for use with the recording equipment. Tachograph cards allow for identification by the recording equipment of the identity (or identity group) of the cardholder and allow for data transfer and storage. A tachograph card may be of the following types: driver card, control card, workshop card, company card. A tachograph card possesses valid credentials for its authentication and their validity is verifiable. Valid credentials are a certified key pair for authentication being verifiable up to EUR.PK.
5	4	Unknown equipmen t	A technical device not possessing valid credentials for its authentication or validity of its credentials is not verifiable. Valid credentials can be either a certified key pair for authentication of a device or MS serial number encrypted with the identification key (Enc(KID NS)) together with pairing key encrypted with the master key
document num 1030-100-SEC		version 31	last changeauthorstatuspage2017-01-13Dr. Horst KießlingAPPR24 of 121

External Entity No.	Subject No.	Role	Definition
			(Enc(KM KP)).
6	-	Attacker	see item User above.

Table 3: Subjects and external entities

This table defines the subjects in the sense of [CC1] which can be recognised by the TOE independent of their nature (human or technical user). As result of an appropriate identification and authentication process, the TOE creates – for each of the respective external entity – an 'image' inside and 'works' then with this TOE internal image (also called subject in [CC1]). From this point of view, the TOE itself does not differ between 'subjects' and 'external entities'. There is no dedicated subject with the role 'attacker' within the current security policy, whereby an attacker might 'capture' any subject role recognised by the TOE.

#### 5.2 Threats

The threats to the security target (ST) are as described in the protection profile BSI-CC-PP-0057 (see [PPT] section 3.2) they are fully cited here for convenience.

Threats averted solely by the TOE:

T.Card_Data_Exchan ge	Users could try to modify user data while exchanged between VU and tachograph cards (addition, modification, deletion, replay of signal).
T.Faults	Faults in hardware, software, communication procedures could place the VU in unforeseen conditions compromising its security <sup>3</sup> .
T.Output_Data	Users could try to modify data output (print, display or download) <sup>3</sup> .

Threats averted by the TOE and its operational environment:

T.Access	Users could try to access functions <sup>3</sup> not allowed to them (e.g. drivers gaining access to calibration function).			
T.Calibration_Param eters	Users could try to use miscalibrated equipment <sup>3</sup> (through calibration data modification, or through organisational weaknesses).			
T.Clock	Users could try to modify internal clock <sup>3</sup> .			
T.Design	Users could try to gain illicit knowledge of design <sup>3</sup> either from manufacturer's material (through theft, bribery) or from reverse			

<sup>&</sup>lt;sup>3</sup> The terms 'miscalibrated equipment', 'VU security', 'VU security objectives', 'data output', 'not allowed functions', 'VU in a well defined state', 'VU design', 'correctness of the internal clock', 'integrity of VU hardware', 'integrity of the VU software', 'full activated security functionality of the VU' correspond with [GST] and are covered by the assets 'Accessibility to the TOE functions and data only for authorised subjects' and 'Genuineness of the TOE'

document number	version	last change	author	status	page
1030-100-SEC-EN31	31	2017-01-13	Dr. Horst Kießling	APPR	25 of 121

	engineering.
T.Environment	Users could compromise the VU security <sup>3</sup> through environmental attacks (thermal, electromagnetic, optical, chemical, mechanical,).
T.Fake_Devices	Users could try to connect fake devices (motion sensor, smart cards) to the $\rm VU^4$ .
T.Hardware	Users could try to modify VU hardware <sup>3</sup> .
T.Identification	Users could try to use several identifications or no identification <sup>5</sup> .
T.Motion_Data	Users could try to modify the vehicle's motion data (addition, modification, deletion, replay of signal) <sup><math>6</math></sup> .
T.Power_Supply	Users could try to defeat the VU security objectives <sup>3</sup> by modifying (cutting, reducing, increasing) its power supply.
T.Security_Data	Users could try to gain illicit knowledge of security data <sup>7</sup> during security data generation or transport or storage in the equipment.
T.Software	Users could try to modify VU software <sup>3</sup> on the VU or during the updates (modification of patches for updates). Users could try to modify MC-SW-parameters during the updates.
T.Stored_Data	Users could try to modify stored data (security <sup>8</sup> or user data).
T.Tests	The use of non invalidated test modes or of existing back doors could compromise the VU security <sup>3</sup> .

Threat T.Faults represents a 'natural' flaw not induced by an attacker; hence, no threat agent can be stated here.

The threat agent for T.Tests is User. It can be deduced from the semantic content of T.Tests.

Threats averted solely by the TOE's operational environment:

T.Non\_Activated Users could use non activated equipment<sup>3</sup>.

<sup>&</sup>lt;sup>8</sup> it means 'TOE immanent secret security data' and 'TOE immanent non-secret security data'

document number	version	last change	author	status	page
1030-100-SEC-EN31	31	2017-01-13	Dr. Horst Kießling	APPR	26 of 121

<sup>&</sup>lt;sup>4</sup> Communication with genuine/known equipment is a prerequisite for a secure data exchange and, hence, represents a partial aspect of the asset 'user data transferred between the TOE and an external device connected'.

<sup>&</sup>lt;sup>5</sup> Identification data are part of the asset 'User data', see Glossary.

<sup>&</sup>lt;sup>6</sup> Motion data transmitted are part of the asset 'user data transferred between the TOE and an external device connected'.

<sup>&</sup>lt;sup>7</sup> 'security data' are covered by the assets 'TOE immanent secret security data' and 'TOE immanent non-secret security data'

#### 5.3 Organisational Security Policies

The organisational security policies are as described in BSI-CC-PP-0057 (see [PPT] section 3.3) enhanced as described in the following tables (marked yellow).

The TOE and/or its environment shall comply with the following Organisational Security Policies (OSP) as security rules, procedures, practices, or guidelines imposed by an organisation upon its operations.

They are defined here to reflect those security objectives from [GST] for which there is no threat directly and fully associated.

OSPs related to the TOE:

OSP.Accountability	The VU must collect accurate accountability data.				
OSP.Audit	The VU must audit attempts to undermine system security and should trace them to associated users.				
OSP.Processing	The VU must ensure that processing of inputs to derive user data is accurate.				
OSP.Test_Points	All commands, actions or test points, specific to the testing needs of the manufacturing phase of the VU must be disabled or removed before the VU activation during the manufacturing process.				

OSPs related to the TOE and its operational environment:

OSP.Type_Approved_M	The VU shall only be operated together with a motion sensor			
S <sup>9</sup>	being type approved according to Annex I B.			
OSP.SW_Upgrade	The software updates have to be performed in the way that the update process itself and the transport of software parts for update to the VU will be secured to ensure the compliance to the software requirements RLB_204, RLB_205 of [GST].			

OSPs related to the TOE's operational environment:

OSP.PKI 1) The European Authority shall establish a PKI according to [CSM], sec. 3.1.1 (starting with ERCA). This PKI is

 $<sup>^9</sup>$  The identity data of the motion sensor (serial number  $N_S$ ) will be sent to the VU on request by the MS itself (see instruction #40 in [ISO16844]). The 'certificate'  $Enc(K_{\rm ID}|N_S)$  stored in the motion sensor is merely used by it for VU authentication, but not for verifying  $N_S$  by the VU (see instruction #41 in [ISO16844]). Therefore, the VU accepts this data (serial number  $N_S$ ) as it is. Hence, the structure of the motion sensor Identification Data is the matter of the IT environment (here: MS), but not of the VU itself. A correct structure of the MS identity is guaranteed by the fact that the MS is type approved.

document number	version	last change	author	status	page
1030-100-SEC-EN31	31	2017-01-13	Dr. Horst Kießling	APPR	27 of 121

used for device authentication (TOE <-> Tachograph Cards) and for digital signing the user data to be downloaded. The European Authority shall properly operate the ERCA steering other levels (the Member State and the equipment levels) of the PKI.

- 2) The ERCA shall securely generate its own key pair (EUR.PK and EUR.SK) and Member State certificates (MSi.C) over the public keys of the MSCAs.
- 3) The ERCA shall ensure that it issues MSi.C certificates only for the rightful MSCAs.
- The ERCA shall issue the ERCA policy steering its own acting and requiring MSCAs to enforce at least the same rules.
- 5) MSCAs shall securely generate their own key pairs (MSi.PK and MSi.SK) and equipment certificates (EQTj.C) over the public keys of the equipment.
- 6) MSCAs shall ensure that they issue EQTj.C certificates only for the rightful equipment.
- The European Authority shall establish a special key infrastructure for management of the motion sensor keys according to [ISO16844] (starting with ERCA). This key infrastructure is used for device authentication (TOE <-> MS). The European Authority shall properly operate the ERCA steering other levels (the Member State and the equipment levels) of this key infrastructure.
- 2) The ERCA shall securely generate both parts ( $K_{mVU}$  and  $K_{mWC}$ ) of the master key ( $K_m$ ).
- 3) The ERCA shall ensure that it securely convey this key material only to the rightful MSCAs.
- The ERCA shall issue the ERCA policy steering its own acting and requiring MSCAs to enforce at least the same rules.
- 5) MSCAs shall securely calculate the motion sensor identification key ( $K_{ID}$ ) and the motion sensor's credentials: MS individual serial number encrypted with the identification key (Enc( $K_{ID}|N_S$ )) and MS individual pairing key encrypted with the master key (Enc( $K_M|K_P$ )).
- 6) MSCAs shall ensure that they issue these MS credentials<sup>10</sup>,  $K_{mVU}$ <sup>11</sup> and  $K_{mWC}$ <sup>12</sup> only to the rightful equipment.

<sup>&</sup>lt;sup>12</sup> to the workshop cards

document number	version	last change	author	status	page
1030-100-SEC-EN31	31	2017-01-13	Dr. Horst Kießling	APPR	28 of 121

OSP.MS\_Keys

<sup>&</sup>lt;sup>10</sup> to the motion sensors

<sup>&</sup>lt;sup>11</sup> to the vehicle units

#### 5.4 Assumptions

The assumptions are as described in BSI-CC-PP-0057 (see [PPT] section 3.4).

The assumptions describe the security aspects of the environment in which the TOE will be used or is intended to be used.

The GST in [GST] does not define any dedicated assumption, but measures; these measures will be reflected in the current PP in form of the security objectives for the TOE environment below. Hence, it is to define some assumptions in the current PP being sensible and necessary from the formal point of view (to reflect those environmental measures from [GST]).

A.Activation	Vehicle manufacturers and fitters or workshops activate the TOE after its installation before the vehicle leaves the premises where installation took place.
A.Approved_Worksho ps	The Member States approve, regularly control and certify trusted fitters and workshops to carry out installations, calibrations, checks, inspections, repairs.
A.Card_Availability	Tachograph cards are available to the TOE users and delivered by Member State authorities to authorised persons only.
A.Card_Traceability	Card delivery is traceable (white lists, black lists), and black lists are used during security audits.
A.Controls	Law enforcement controls will be performed regularly and ran- domly, and must include security audits (as well as visual inspection of the equipment).
A.Driver_Card_Unique ness	Drivers possess, at one time, one valid driver card only.
A.Faithful_Calibration	Approved fitters and workshops enter proper vehicle parameters in recording equipment during calibration.
A.Faithful_Drivers	Drivers play by the rules and act responsibly (e.g. use their driver cards; properly select their activity for those that are manually selected $\dots$ ) <sup>13</sup> .
A.Regular_Inspections	Recording equipment will be periodically inspected and calibrated.

<sup>&</sup>lt;sup>13</sup> The assumption A.Faithful\_Drivers taken from the Generic Security Target [GST] seems not to be realistic and enforceable (from *security* point of view), because the driver is the person, who has to be controlled and surveyed (see the Comission Regulation [EU]). This assumption is made in the current PP/ST only for the sake of compatibility with the GST [GST] and is necessary from *functional* point of view.

document number	version	last change	author	status	page
1030-100-SEC-EN31	31	2017-01-13	Dr. Horst Kießling	APPR	29 of 121

# 6 Security Objectives

This chapter describes the security objectives for the TOE and the security objectives for the TOE environment.

#### 6.1 Security Objectives for the TOE

The security objectives for the TOE are as described in the protection profile BSI-CC-PP-0057 (see [PPT] section 4.1) enhanced as described in the following table (marked yellow).

The following TOE security objectives address the protection provided by the TOE independent of the TOE environment.

They are derived from the security objectives as defined in [GST], sec. 3.5.

	O.Access	The TOE must control user access to functions and data.
	O.Accountability	The TOE must collect accurate accountability data.
	O.Audit	The TOE must audit attempts to undermine system security and should trace them to associated users.
	O.Authentication	The TOE should authenticate users and connected entities (when a trusted path needs to be established between entities).
	O.Integrity	The TOE must maintain stored data integrity.
	O.Output	The TOE must ensure that data output reflects accurately data measured or stored.
	O.Processing	The TOE must ensure that processing of inputs to derive user data is accurate.
	O.Reliability	The TOE must provide a reliable service.
	O.Secured_Data_Excha nge	The TOE must secure data exchanges with the motion sensor and with tachograph cards.
	O.Software_Analysis <sup>14</sup>	There shall be no way to analyse or debug software <sup>15</sup> in the field after the TOE activation.
	O.Software_Upgrade	The TOE must ensure confidentiality, authenticity and integrity of software to be installed during a software upgrade. The TOE must ensure confidentiality, authenticity and integrity of parameters during a MC-SW-parameter update.
c	ocurity Objectives for th	

Table 4: Security Objectives for the TOE

<sup>&</sup>lt;sup>15</sup> It is a matter of the decision by the certification body and the evaluation facility involved in a concrete certification process on a classification of the TOE (hard- and software) into security relevant and irrelevant parts.

document number	version	last change	author	status	page
1030-100-SEC-EN31	31	2017-01-13	Dr. Horst Kießling	APPR	30 of 121

<sup>&</sup>lt;sup>14</sup> This objective is added for the sake of a more clear description of the security policy: In the GST [GST], this aspect is part of O.Reliability, what might be not self-evident. The special concern here is RLB\_204 in [GST].

#### 6.2 Security Objectives for the Operational Environment

The security objectives for the operational environment are as described in BSI-CC-PP-0057 (see [PPT] section 4.2) enhanced as described in the following tables (marked yellow).:

The following security objectives for the TOE's operational environment address the protection provided by the TOE environment *independent* of the TOE itself.

They are derived from the security objectives as defined in GST [GST], sec. 3.6, where they are represented as security measures.

a) design environment (cf. the life cycle diagram in Figure 2: EFAS-4.5 Life-Cycle above):

OE.Development	VU developers shall ensure that the assignment of responsibili-
	ties during development is done in a manner which maintains
	IT security.

b) Manufacturing environment

OE.Manufacturing	VU manufacturers shall ensure that the assignment of responsi- bilities during manufacturing is done in a manner which main- tains IT security and that during the manufacturing process the VU is protected from physical attacks which might compromise IT security.
OE.Sec_Data_Generati on	Security data generation algorithms shall be accessible to authorised and trusted persons only.
OE.Sec_Data_Transpor t	Security data shall be generated, transported, and inserted into the TOE, in such a way to preserve its appropriate confidentiality and integrity.
OE.Delivery	VU manufacturers, vehicle manufacturers and fitters or work- shops shall ensure that handling of the TOE is done in a manner which maintains IT security.
OE.Software_Upgrade	Software revisions shall be granted security certification before they can be implemented in the TOE. The software parts for updates have to be secured during the generation and transport to the VU. MC-SW-Parameter updates have to be secured during the generation and transport to the VU.
OE.Sec_Data_Strong <sup>16</sup>	Security data inserted into the TOE shall be as cryptographically strong as required by [CSM].
OE.Test_Points <sup>17</sup>	All commands, actions or test points, specific to the testing needs of the manufacturing phase of the VU shall be disabled or removed before the VU activation by the VU manufacturer during the manufacturing process.

<sup>&</sup>lt;sup>16</sup> The security objective OE.Sec\_Data\_Strong is defined in addition to [GST] in order to reflect an aim of establishing the PKI and the symmetric key infrastructure (OSP.PKI and OSP.MS\_Keys)

<sup>&</sup>lt;sup>17</sup> This objective is added for the sake of a more clear description of the security policy: In the GST [GST], this aspect is part of O.Reliability, what might be not self-evident: A TOE cannot achieve an objective depending on action of its manufacturer. The special concern here is RLB\_201 in [GST].

document number	version	last change	author	status	page
1030-100-SEC-EN31	31	2017-01-13	Dr. Horst Kießling	APPR	31 of 121

Please note that the design and the manufacturing environments are not the intended usage environments for the TOE. The security objectives for these environments being due to the current security policy (OE.Development, OE.Manufacturing, OE.Test\_Points, OE.Delivery) are the subject to the assurance class ALC. Hence, the related security objectives for the design and the manufacturing environments do not address any potential *TOE user* and, therefore, cannot be reflected in the documents of the assurance class AGD.

The remaining security objectives for the manufacturing environment (OE.Sec\_Data\_Generation, OE.Sec\_Data\_Transport, OE.Sec\_Data\_Strong and OE.Software\_Upgrade) are subject to the ERCA and MSA Policies and, therefore, are not specific for the TOE.

#### c) Workshops environment

OE.Activation	Vehicle manufacturers and fitters or workshops shall activate the TOE after its installation before the vehicle leaves the premises where installation took place.
OE.Approved_Worksh ops	Installation, calibration and repair of recording equipment shall be carried by trusted and approved fitters or workshops.
OE.Faithful_Calibratio n	Approved fitters and workshops shall enter proper vehicle parameters in recording equipment during calibration.

#### d) End-user environment

OE.Card_Availability	Tachograph cards shall be available to TOE users and delivered by Member State Authorities to authorised persons only.
OE.Card_Traceability	Card delivery shall be traceable (white lists, black lists), and black lists must be used during security audits.
OE.Controls	Law enforcement controls shall be performed regularly and randomly, and must include security audits.
OE.Driver_Card_Uniqu eness	Drivers shall possess, at one time, one valid driver card only.
OE.Faithful_Drivers <sup>18</sup>	Drivers shall play by the rules and act responsibly (e.g. use their driver cards; properly select their activity for those that are manually selected).
OE.Regular_Inspection s	Recording equipment shall be periodically inspected and calibrated.
OE.Type_Approved_M	The Motion Sensor of the recording equipment connected to

<sup>&</sup>lt;sup>18</sup> The objective OE.Faithful\_Drivers taken from the Generic Security Target [GST] seems not to be realistic and enforceable (from *security* point of view), because the driver is the person, who has to be controlled and surveyed (see the Commission Regulation [EU]). This objective is claimed in the current PP only for the sake of compatibility with the GST [GST] and is necessary from *functional* point of view, see also A.Faithful\_Drivers.

document number	version	last change	author	status	page
1030-100-SEC-EN31	31	2017-01-13	Dr. Horst Kießling	APPR	32 of 121

the TOE shall be type approved according to Annex I B.

<sup>&</sup>lt;sup>19</sup> The identity data of the motion sensor (serial number N<sub>S</sub>) will be sent to the VU on request by the MS itself (see instruction #40 in [ISO16844]). The 'certificate'  $Enc(K_{ID}|N_S)$  stored in the motion sensor is merely used by it for VU authentication, but not for verifying N<sub>S</sub> by the VU (see instruction #41 in [ISO16844]). Therefore, the VU accepts this data (serial number N<sub>S</sub>) as it is. Hence, the structure of the motion sensor Identification Data is the matter of the IT environment (here: MS), but not of the VU itself. A correct structure of the MS identity is guaranteed by the fact that the MS is type approved (-> UIA\_202).

document number	version	last change	author	status	page
1030-100-SEC-EN31	31	2017-01-13	Dr. Horst Kießling	APPR	33 of 121

#### 6.3 Security Objective Rationale

The following table provides an overview for security objectives coverage (TOE and its environment) also giving an evidence for sufficiency and necessity of the security objectives defined. It shows that all threats (see 5.2) and OSPs (see 5.3) are addressed by the security objectives. It also shows that all assumptions (see 5.4) are addressed by the security objectives for the TOE environment.

This rationale covers the rationale part in [GST], chap. 8 and in its corrigendum 2004 (see [EU]) as described in [PPT]; however, enhanced by the additional rationale for T.Software (partly), OSP.SW\_Upgrade, O.Software\_Upgrade, OE.Software\_Upgrade (partly).

	T.Access	T.Identification	T.Faults	T.Tests	T.Design	T.Calibration_Parameters	T.Card Data Exchange		T.Environment		T.Hardware	T.Motion_Data	T.Non_Activated	T.Output Data	T.Power Supply		T.Software		OSP.Accountability	OSP.Audit	OSP.Processing	OSP.Test_Points	OSP.Type Approved MS	OSP.PKI	OSP.MS Kevs	OSP.SW Upgrade	A.Activation	A.Approved Workshops	A.Card Availability	A.Card_Traceability	A.Controls	A.Driver Card Uniqueness	A.Faithful Calibration	A.Faithful Drivers	A.Regular Inspections
O.Access	X					X		X		X						X		X																	
O.Accountability		X																	X																
O.Audit	X	X				×	X	×		X	X	X		X	X		X	X		x			×											_	
O.Authenticatio	x	x				x		X		x		x											x												
O.Integrity						x	_								_	_		x											-	_	-	_	-	-+	—
O.Output					x	^	_				x			x	_	_	х	x											-	_	-	_	-	-+	—
O.Processing						x	x	x	x	x	x					x	x	^			x													+	-
O.Reliability			x	x	x	~	X	~	x	x	x	x			х	X	x	х			_	x												-	
O.Secured_Dat			~	~	~		X		~	X	~	X			~	x	~	~				~												-	
a_Echange							~					~				~																			
O.Software_A					х																														
nalysis																																			
O.Software_Up grade																	X									x									
OE.Developme nt					x												x																		
OE.Software_																х	х	х								x									
Upgrade																																			
OE.Delivery													X																						
OE.Manufacturi				X	Х																														
ng																																			
OE.Sec_Data_ Strong																x								x	x										
OE.Sec_Data_																X								х	х										
Generation OE.Sec_Data_																74								74											
Transport																x								x	x										
OE.Test.Points																						х													
OE.Activation	x												x									^				_	x								
OE.Approved_	~					х		х					x														~	x					х		
Workshops						~		^					^															^					~		
OE.Card_Ava		х																											x						
ilability																																			
OE.Card_Trac eability		x																												x					
OE.Controls						х		x	x	x	x		x		х	x	x	x													х				
OE.Driver_Card _Uniqueness		X																														x			
document nun								rsio	n			st cl								hor			_			stat				_		pag			4
1030-100-SE0	)-El	N31						31			20	)17-	01-	13			Dr	г. <b>Н</b>	orst	t Kie	eßlir	ng				APF	۶R				34	l of	12	<u> </u>	1

# INTELLIC

#### Security Target EFAS-4.5

	T.Access	T.Identification	T.Faults	T.Tests	T.Design	T.Calibration_Parameters	T.Card Data Exchange	T.Clock	T.Environment	T.Fake_Devices	T.Hardware	T.Motion_Data	T.Non_Activated	T.Output Data	T.Power Supply	T.Security Data	T.Software	T.Stored Data	OSP.Accountability	OSP.Audit	OSP.Processing	OSP.Test_Points	OSP.Type Approved MS	OSP.PKI	OSP.MS Kevs	OSP.SW Upgrade	A.Activation	A.Approved Workshops	A.Card_Availability	A.Card_Traceability	A.Controls	A.Driver Card Uniqueness	A.Faithful Calibration	A.Faithful Drivers	A.Regular Inspections
OE.Faithful_C alibration						x		x																									x		
OE.Faithful_ Drivers																																		x	
OE.Regular_ Inspections						x		x		x	x	x	x		x		x																		x
OE.Type_Appro ved_MS										x		x											x												

 Table 5: Security Objective Rationale

A detailed justification required for *suitability* of the security objectives to coup with the security problem definition is given below (as taken from the protection profile [PPT], no amendmends necessary).

**T.Access** is addressed by O.Authentication to ensure the identification of the user, O.Access to control access of the user to functions and O.Audit to trace attempts of unauthorised accesses. OE.Activation: The activation of the TOE after its installation ensures access of the user to functions.

**T.Identification** is addressed by O.Authentication to ensure the identification of the user, O.Audit to trace attempts of unauthorised accesses. O.Accountability contributes to address this threat by storing all activity carried (even without an identification) with the VU. The OE.Driver\_Card\_Uniqueness, OE.Card\_Availability and OE.Card\_Traceability objectives, also required from Member States by law, help addressing the threat.

**T.Faults** is addressed by O.Reliability for fault tolerance. Indeed, if the TOE provides a reliable service as required by O.Reliability, the TOE cannot experience uncontrollable internal states. Hence, also each possible fault of the TOE will be controllable, i.e. the TOE will be in a well-known state at any time. Therefore, threats grounding in faults of the TOE will be eliminated.

**T.Tests** is addressed by O.Reliability and OE.Manufacturing. Indeed, if the TOE provides a reliable service as required by O.Reliability and its security cannot be compromised during the manufacturing process (OE.Manufacturing), the TOE can neither enter any invalidated test mode nor have any back door. Hence, the related threat will be eliminated.

**T.Design** is addressed by OE.Development and OE.Manufacturing before activation, and after activation by O.Software\_Analysis to prevent reverse engineering and by O.Output (RLB\_206) to ensure that data output reflects accurately data measured or store and O.Reliability (RLB\_201, 204, 206).

**T.Calibration\_Parameters** is addressed by O.Access to ensure that the calibration function is accessible to workshops only and by O.Authentication to ensure the identification of the workshop and by O.Processing to ensure that processing of inputs made by the workshop to derive calibration data is accurate, by O.Integrity to maintain the integrity of calibration parameters stored. Workshops are approved by Member States authorities and are therefore trusted to calibrate properly the equipment (OE.Approved\_Workshops, OE.Faithful\_Calibration). Periodic inspections and calibration of the equipment, as required by law (OE.Regular\_Inspections), contribute to address the threat.

document number	version	last change	author	status	page
1030-100-SEC-EN31	31	2017-01-13	Dr. Horst Kießling	APPR	35 of 121

Finally, OE.Controls includes controls by law enforcement officers of calibration data records held in the VU, which helps addressing the threat.

**T.Card\_Data\_Exchange** is addressed by O.Secured\_Data\_Exchange. O.Audit contributes to address the threat by recording events related to card data exchange integrity or authenticity errors. O.Reliability (ACR\_201, 201a), O.Processing (ACR\_201a).

**T.Clock** is addressed by O.Access to ensure that the full time adjustment function is accessible to workshops only and by O.Authentication to ensure the identification of the workshop and by O.Processing to ensure that processing of inputs made by the workshop to derive time adjustment data is accurate. Workshops are approved by Member States authorities and are therefore trusted to properly set the clock (OE.Approved\_Workshops). Periodic inspections and calibration of the equipment, as required by law (OE.Regular\_Inspections, OE.Faithful\_Calibration), contribute to address the threat. Finally, OE.Controls includes controls by law enforcement officers of time adjustment data records held in the VU, which helps addressing the threat.

**T.Environment**: is addressed by O.Processing to ensure that processing of inputs to derive user data is accurate.and by O.Reliability to ensure that physical attacks are countered. OE.Controls includes controls by law enforcement officers of time adjustment data records held in the VU, which helps addressing the threat.

**T.Fake\_Devices** is addressed by O.Access (ACC\_205) O.Authentication (UIA\_201 – 205, 207 – 211, 213, UIA\_221 – 223), O.Audit (UIA\_206, 214, 220), O.Processing (ACR\_201a), O.Reliability (ACR\_201, 201a), O.Secured\_Data\_Exchange (CSP\_201 - 205). OE.Type\_Approved\_MS ensures that only motion sensors with correct identification data have the credentials that are required to successfully authenticate themselves. OE.Controls and OE.Regular\_Inspections help addressing the threat through visual inspection of the whole installation.

**T.Hardware** is mostly addressed in the user environment by O.Reliability, O.Output., O.Processing and by O.Audit contributes to address the threat by recording events related to hardware manipulation. The OE.Controls and OE.Regular\_Inspections help addressing the threat through visual inspection of the installation.

**T.Motion\_Data** is addressed by O.Authentication, O.Reliability (UIA\_206, ACR\_201, 201a), O.Secured\_Data\_Exchange and OE.Regular\_Inspections , OE.Type\_Approved\_MS. O.Audit contributes to address the threat by recording events related to motion data exchange integrity or authenticity errors.

**T.Non\_Activated** is addressed by the OE.Activation and OE.Delivery. Workshops are approved by Member States authorities and are therefore trusted to activate properly the equipment (OE.Approved\_Workshops). Periodic inspections and calibration of the equipment, as required by law (OE.Regular\_Inspections, OE.Controls), also contribute to address the threat.

**T.Output\_Data** is addressed by O.Output. O.Audit contributes to address the threat by recording events related to data display, print and download.

**T.Power\_Supply** is mainly addressed by O.Reliability to ensure appropriate behaviour of the VU against the attack. O.Audit contributes to address the threat by keeping records of attempts to tamper with power supply. OE.Controls includes controls by law enforcement officers of power supply interruption records held in the VU, which helps addressing the threat. OE.Regular\_Inspections helps addressing the threat through installations, calibrations, checks, inspections , repairs carried out by trusted fitters and workshops.

document number	version	last change	author	status	page
1030-100-SEC-EN31	31	2017-01-13	Dr. Horst Kießling	APPR	36 of 121

**T.Security\_Data** is addressed by OE.Sec\_Data\_Generation, OE.Sec\_Data\_Strong, OE.Sec\_Data\_Transport, OE.Software\_Upgrade, OE.Controls. It is addressed by the O.Access, O.Processing, O.Secured\_Data\_Exchange to ensure appropriate protection while stored in the VU. O.Reliability (REU\_201, RLB\_206).

**T.Software** is addressed in the user environment by the O.Output, O.Processing, O.Reliability and O.Software\_Upgrade as well as OE.Software\_Upgrade to ensure the confidentiality, authenticity and integrity of the code. O.Audit contributes to address the threat by recording events related to integrity errors. During design and manufacture, the threat is addressed by the OE.Development objectives. OE.Controls, OE.Regular\_Inspections (checking for the audit records related).

**T.Stored\_Data** is addressed mainly by O.Integrity, O.Access, O.Output and O.Reliability to ensure that no illicit access to data is possible. The O.Audit contributes to address the threat by recording data integrity errors. OE.Sofware\_Upgrade included that software revisions shall be security certified before they can be implemented in the TOE to prevent to alter or delete any stored driver activity data. OE.Controls includes controls by law enforcement officers of integrity error records held in the VU helping in addressing the threat.

**OSP.Accountability** is fulfilled by O.Accountability.

**OSP.Audit** is fulfilled by O.Audit.

**OSP.SW\_Upgrade** is fulfilled by O.Software\_Upgrade and OE.Software\_Upgrade,

**OSP.Processing** is fulfilled by O.Processing.

**OSP.Test\_Points** is fulfilled by O.Reliability and OE.Test\_Points.

**OSP.Type\_Approved\_MS** is fulfilled by O.Authentication and OE.Type\_Approved\_MS.

**OSP.PKI** is fulfilled by OE.Sec\_Data\_Generation, OE.Sec\_Data\_Strong, OE.Sec\_Data\_Transport.

**OSP.MS\_Keys** is fulfilled by OE.Sec\_Data\_Generation, OE.Sec\_Data\_Strong, OE.Sec\_Data\_Transport.

A.Activation is upheld by OE.Activation.

**A.Approved\_Workshops** is upheld by OE.Approved\_Workshops.

A.Card\_Availability is upheld by OE.Card\_Availability.

A.Card\_Traceability is upheld by OE.Card\_Traceability.

A.Controls is upheld by OE.Controls.

A.Driver\_Card\_Uniqueness is upheld by OE.Driver\_Card\_Uniqueness.

**A.Faithful\_Calibration** is upheld by OE.Faithful\_Calibration and OE.Approved\_Workshops.

**A.Faithful\_Drivers** is upheld by OE.Faithful\_Drivers.

**A.Regular\_Inspections** is upheld by OE.Regular\_Inspections.

document number	version	last change	author	status	page
1030-100-SEC-EN31	31	2017-01-13	Dr. Horst Kießling	APPR	37 of 121

# 7 Extended Components Definition

This security target does not use any components defined as extensions to CC part 2.

INTELLIC

document number	version	last change	author	status	page
1030-100-SEC-EN31	31	2017-01-13	Dr. Horst Kießling	APPR	38 of 121

# 8 Security Requirements

This security target (ST) clarifies and adapts the security requirements as given in the protection profile BSI-CC-PP-0057([PPT] chapter 6).

This part of the ST defines the detailed security requirements that shall be satisfied by the TOE. The statement of TOE security requirements shall define the functional and assurance security requirements that the TOE needs to satisfy in order to meet the security objectives for the TOE.

The CC allows several operations to be performed on security requirements (on the component level); refinement, selection, assignment, and iteration are defined in paragraph 8.1 of Part 1 [CC1] of the CC. These operations are used in the protection profile BSI-CC-PP-0057 [PPT] and in this ST, respectively.

The **refinement** operation is used to add detail to a requirement, and, thus, further restricts a requirement. Refinements of security requirements are denoted in such a way that added words are in **bold text** and changed words are <del>crossed out</del>.

The **selection** operation is used to select one or more options provided by [PPT] or CC in stating a requirement. Selections having been made are denoted as <u>underlined text</u>.

The **assignment** operation is used to assign a specific value to an unspecified parameter, such as the length of a password. Assignments having been made are denoted by showing as <u>underlined text</u>.

The **iteration** operation is used when a component is repeated with varying operations. Iteration is denoted by showing a slash "/", and the iteration indicator after the component identifier. In order to trace elements belonging to a component, the same slash "/" with iteration indicator is used behind the elements of a component.

For the sake of a better readability, an additional notation is used in order to indicate belonging of some SFRs to same functional cluster, namely a double slash "//" with the related functional group indicator after the component identifier. In order to trace elements belonging to a component, the same double slash "//" with functional cluster indicator is used behind the elements of a component.

Whenever an element in [PPT] contains an operation that the PP author left uncompleted, the ST author has to complete that operation and the operation within the ST is shown with yellow-background.

#### 8.1 Security Functional Requirements

The security functional requirements are as derived in the protection profile BSI-CC-PP-0057 ([PPT] chapter 6.1) which covers the SEFs from the generic security target (see [GST] chapter 4) as demonstrated in ([PPT] chapter 6.1) and documented in ([PPT] Annex A chapter 9).

document number	version	last change	author	status	page
1030-100-SEC-EN31	31	2017-01-13	Dr. Horst Kießling	APPR	39 of 121

In the following the necessary assignments as foreseen by [PPT] for the SFRs in the protection profile and the necessary enhancements for software-update functionality and remote download access are processed. For the remote download functionality, the corresponding application notes are considered as recommended in the [PPT]. For the software-update functionality, some new SFRs are included. Hereby, the security functionality defined in the PP is not constricted.

SFRs below include – if adequate - in curly braces {...} a list of SEFs related. This not only explains why the given SFR has been chosen, but moreover is used to state further detail of the SFR without verbose repetition of the original text of the corresponding SEF(s) from [GST]. The main advantage of this approach is avoiding redundancy, and, more important, any unambiguity.

The complete coverage of the SEF(s) from [GST] is documented in the protection profile [PPT] Annex A, chap. 9.

#### 8.1.1 Overview

In order to give an overview of the security functional requirements in the context of the security services offered by the TOE, the author of the ST defined the security functional groups as given in the [PPT] and allocated the functional requirements described in the following sections to them. For better comparison, the security functional groups are copied from [PPT] and the additional functional requirements are shown with yellow-background.

Security Functional Groups	Security Functional Requirements concerned
Identification and authentication of motion	<ul> <li>– FIA_UID.2/MS: Identification of the motion sensor</li> <li>– FIA_UID.2/TC: Identification of the tachograph</li> </ul>
sensor, tachograph cards	cards
(according to [GST], sec. 4.1)	– (FIA_UAU.2//MS, FIA_UAU.3/MS,
	FIA_UAU.6/MS): Authentication of the motion
	- (FIA_UAU.1/TC, FIA_UAU.3/TC, FIA_UAU.5//TC, FIA_UAU.6/TC): Authentication of the tachograph
	cards
	– FIA UAU.1/PIN: additional PIN authentication for
	the workshop card
	– FIA_AFL.1/MS: Authentication failure: motion
	sensor
	<ul> <li>– FIA_AFL.1/TC: Authentication failure: tachograph cards</li> </ul>
	– (FIA_ATD.1//TC, FMT_SMR.1//TC): User groups
	to be maintained by the TOE
	Supported by:
	– FCS_COP.1/TDES: for the motion sensor
	– FCS_COP.1/RSA: for the tachograph cards

document number	version	last change	author	status	page
1030-100-SEC-EN31	31	2017-01-13	Dr. Horst Kießling	APPR	40 of 121

Security Functional Stolps <ul> <li>FCS_CKM.1, FCS_CKM.2, FCS_CKM.3, FCS_CKM.4): cryptographic key management</li> <li>FAU_GEN.1: Audit records: Generation</li> <li>(FMT_MSA.1, FMT_SMF.1/PP)</li> <li>FIA_AFL.1/Remote, remote TC authentication failure handing</li> </ul> Access control to functions and stored data (according to [GST], sec. 4.2) <ul> <li>(FDP_ACC.1/FUN, FDP_ACF.1/FIL): file structures</li> <li>(FDP_ACC.1/DAT, FDP_ACF.1/DAT): stored data</li> <li>(FDP_ACC.1/IDE, FDP_ACF.1/DDE): user data</li> <li>(FDP_ACC.1/SW-Upgrade: authenticate the software upgrades as destined for a particular TOE; authenticate MC_SW-parameter updates as destined for certain TOE versions and particular TOE;</li> <li>FDP_ACF.1/SW-Upgrade: capability to control access to the TSF software upgrade function</li> </ul> Supported by:	Security Functional Groups	Security Functional Requirements concerned
FCS_CKM.4): cryptographic key management         - FAU_GEN.1: Audit records: Generation         - (FMT_MSA.1, FMT_SMF.1/PP)         - FIA_AFL_1/Remote: remote TC authentication failure handling         Access control to functions and stored data (according to [GP_ACC.1/FIL, FDP_ACF.1/FIL): file structures         - (FDP_ACC.1/DAT, FDP_ACF.1/FIL): stored data (according to [GP_ACC.1/DAT, FDP_ACF.1/IDN): stored data (according to [GP_ACC.1/IDE, FDP_ACF.1/IDE): user data export         - (FDP_ACC.1/IS, FDP_ACF.1/IDE): user data export         - (FDP_ACC.1/SW-Upgrade: authenticate the software upgrades as destined for a particular TOE; authenticate MC-SW-parameter updates as destined for certain TOE versions and particular TOEs.         - FDP_ACF.1/SW-Upgrade: capability to control access to the TSF software upgrade function         Supported by:         - (FIA_UAU.3/MS, FIA_UAU.3/MS, FIA_UAU.5//TC, FIA_UAU.5//TC, FIA_UAU.3/TC, FIA_UAU.5//TC, FIA_UAU.3/TC, FIA_UAU.5/TC, FIA_UAU.3/TC, FIA_UAU.5/TC, FIA_UAU.1/PIN: additional PIN authentication for the workshop card         - FMT_MSA.3/IS         - (FMT_MSA.3/IS         - (FMT_MSA.3/IS         - (FMT_MSA.3/IS         - (FMT_MSA.3/IS         - (FMT_MSA.1, FMT_SMF.1/PP, FMT_SMR.1//TC)         Accountability of users         - (FOP_AC		
- FAU_GEN.1: Audit records: Generation         - (FMT_MSA.1, FMT_SMF.1/PP)         - FIA_AFL_1/Remote: remote TC authentication failure handling         Access control to functions and stored data (according to [GST], sec. 4.2)         - (FDP_ACC.1/FUN, FDP_ACF.1/FUN): file structures         - (FDP_ACC.1/DAT, FDP_ACF.1/UDE): user data         - (FDP_ACC.1/SW-Upgrade: authenticate the software upgrades as destined for a particular TOE; authenticate MC-SW-parameter updates as destined for a particular TOE; authenticate MC-SW-parameter updates as destined for certain TOE versions and particular TOEs:         - FDP_ACF.1/SW-Upgrade: capability to control access to the TSF software upgrade function         Supported by:         - (FIA_UAU.2/IMS, FIA_UAU.3/MS, FIA_UAU.3/MS, FIA_UAU.3/IC, FIA_UAU.3/TC, FIA_UAU		
-     - <td></td> <td></td>		
-FIA_AFL.1/Remote: remote TC authentication failure handling         Access control to functions and stored data (according to [GST], sec. 4.2)       - (FDP_ACC.1/FUN, FDP_ACF.1/FUN): functions - (FDP_ACC.1/JDAT, FDP_ACF.1/JDAT): stored data - (FDP_ACC.1/JDAT, FDP_ACF.1/JDE): user data export - (FDP_ACC.1/SW-Upgrade: authenticate the software upgrades as destined for a particular TOE; authenticate MC-SW-parameter updates as destined for a particular TOE; authenticate MC-SW-parameter updates as destined for certain TOE versions and particular TOE; authenticate MC-SW-parameter updates as destined for certain TOE versions and particular to certain TOE versions and particular to certain TOE versions and particular to certain TOEs: - FDP_ACF.1/SW-Upgrade: capability to control access to the TSF software upgrade function         Supported by: - (FIA_UAU.2/IMS, FIA_UAU.3/MS, FIA_UAU.6/MS): Authentication of the motion sensor - (FIA_UAU.1/TC, FIA_UAU.3/TC, FIA_UAU.5//TC, FIA_UAU.6/TC): Authentication of the tachograph cards - FIA_UAU.1/PIN: additional PIN authentication for the workshop card         - FMT_MSA.3/FUN       - FMT_MSA.3/FUN         - FMT_MSA.3/FUN       - FMT_MSA.3/ISUN         - FMT_MSA.3/ISUN       - FMT_SMS.1/TC)         - FAU_GEN.1: Audit records: Protection against modification       - FAU_STG.4: Audit records: Prevention of loss - FDP_ETC.2: Export of user data with		– FAU_GEN.1: Audit records: Generation
-FIA_AFL.1/Remote: remote TC authentication failure handling         Access control to functions and stored data (according to [GST], sec. 4.2)       - (FDP_ACC.1/FUN, FDP_ACF.1/FUN): functions - (FDP_ACC.1/JDAT, FDP_ACF.1/JDAT): stored data - (FDP_ACC.1/JDAT, FDP_ACF.1/JDE): user data export - (FDP_ACC.1/SW-Upgrade: authenticate the software upgrades as destined for a particular TOE; authenticate MC-SW-parameter updates as destined for a particular TOE; authenticate MC-SW-parameter updates as destined for certain TOE versions and particular TOE; authenticate MC-SW-parameter updates as destined for certain TOE versions and particular to certain TOE versions and particular to certain TOE versions and particular to certain TOEs: - FDP_ACF.1/SW-Upgrade: capability to control access to the TSF software upgrade function         Supported by: - (FIA_UAU.2/IMS, FIA_UAU.3/MS, FIA_UAU.6/MS): Authentication of the motion sensor - (FIA_UAU.1/TC, FIA_UAU.3/TC, FIA_UAU.5//TC, FIA_UAU.6/TC): Authentication of the tachograph cards - FIA_UAU.1/PIN: additional PIN authentication for the workshop card         - FMT_MSA.3/FUN       - FMT_MSA.3/FUN         - FMT_MSA.3/FUN       - FMT_MSA.3/ISUN         - FMT_MSA.3/ISUN       - FMT_SMS.1/TC)         - FAU_GEN.1: Audit records: Protection against modification       - FAU_STG.4: Audit records: Prevention of loss - FDP_ETC.2: Export of user data with		– (FMT_MSA_1_FMT_SMF_1/PP)
failure handling           Access control to functions and stored data (according to [GST], sec. 4.2)         - (FDP_ACC.1/FIL, FDP_ACF.1/FIL): file structures - (FDP_ACC.1/DAT, FDP_ACF.1/DAT): stored data - (FDP_ACC.1/JDE, FDP_ACF.1/JDE): user data export           - (FDP_ACC.1/JDE, FDP_ACF.1/JDE): user data export         - (FDP_ACC.1/JDE, FDP_ACF.1/JDE): user data export           - (FDP_ACC.1/SW-Upgrade: authenticate the software upgrades as destined for a particular TOE; authenticate MC_SW-parameter updates as destined for certain TOE versions and particular TOEs.           - FDP_ACF.1/SW-Upgrade: capability to control access to the TSF software upgrade function           Supported by: - (FIA_UAU.2/IMS, FIA_UAU.3/MS, FIA_UAU.6/MS): Authentication of the motion sensor           - (FIA_UAU.1/TC, FIA_UAU.3/ITC, FIA_UAU.5//TC, FIA_UAU.1/PIN: additional PIN authentication for the workshop card           - FMT_MSA.3/IFIL - FMT_MSA.3/IDE           - FMT_MSA.3/IDE           - FMT_MSA.3/IDE           - FMT_MSA.3/IDE           - FMT_MSA.3/IDE           - FAU_GEN.1: Audit records: Protection against modification           - FAU_STG.4: Audit records: Prevention of loss - FDP_ETC.2: Export of user data with security attributes           Supported by: - (FDP_ACC.1/DAT, FDP_ACF.1/DAT): VU identification data		
Access control to functions and stored data (according to [GST], sec. 4.2)       - (FDP_ACC.1/FIL, FDP_ACF.1/FIL): file structures - (FDP_ACC.1/DAT, FDP_ACF.1/DAT): stored data - (FDP_ACC.1/DAT, FDP_ACF.1/DAT): stored data - (FDP_ACC.1/JDT, FDP_ACF.1/DAT): stored data - (FDP_ACC.1/SW-Upgrade: authenticate the software upgrades as destined for a particular TOE; authenticate MC-SW-parameter updates as destined for certain TOE versions and particular TOEs. - FDP_ACF.1/SW-Upgrade: capability to control access to the TSF software upgrade function         Supported by: - (FIA_UAU.2//MS, FIA_UAU.3/MS, FIA_UAU.6/MS): Authentication of the motion sensor - (FIA_UAU.1/TC, FIA_UAU.3/TC, FIA_UAU.5//TC, FIA_UAU.6/TC): Authentication of the tachograph cards - FIMT_MSA.3/IDE - FMT_MSA.3/IDE - FMT_MSA.3/IDE - FMT_MSA.3/IDE - FMT_MSA.3/IDE - FMT_MSA.3/IS - (FMT_MSA.3/IS - (FMT_MSA.3/IS - (FMT_MSA.3/IS - (FMT_MSA.3/IS - FAU_STG.1: Audit records: Generation - FAU_STG.1: Audit records: Prevention of loss - FDP_ETC.2: Export of user data with security attributes         document number       version       sature author       author       satus page		
and stored data (according to [GST], sec. 4.2)       - (FDP_ACC.1/FUN, FDP_ACF.1/FUN): functions - (FDP_ACC.1/DAT, FDP_ACF.1/DAT): stored data - (FDP_ACC.1/UDE, FDP_ACF.1/IDDE): user data export         - (FDP_ACC.1/S, FDP_ACF.1/IDE): input sources         - FDP_ACC.1/SW-Upgrade: authenticate the software upgrades as destined for a particular TOE; authenticate MC-SW-parameter updates as destined for certain TOE versions and particular TOEs.         - FDP_ACF.1/SW-Upgrade: capability to control access to the TSF software upgrade function         Supported by: - (FIA_UAU.2//MS, FIA_UAU.3/MS, FIA_UAU.6/MS): Authentication of the motion sensor         - (FIA_UAU.1/TC, FIA_UAU.3/TC, FIA_UAU.5//TC, FIA_UAU.6/TC): Authentication of the tachograph cards         - FIA_UAU.1/IPIN: additional PIN authentication for the workshop card         - FMT_MSA.3/FIL - FMT_MSA.3/IDE         - FAU_GEN.1: Audit records: Generation         - FAU_STG.4: Audit records: Protection against modification         - FAU_STG.4: Audit records: Prevention of loss         - FDP_ETC.2: Export of user data with security attributes         Supported by: - (FDP_ACC.1/DAT, FDP_ACF.1/DAT): VU identification data	Access control to functions	<b>.</b>
[GST], sec. 4.2)       - (FDP_ACC.1/DAT, FDP_ACF.1/DAT): stored data         - (FDP_ACC.1/DAT, FDP_ACF.1/UDE): user data export       - (FDP_ACC.1/IS, FDP_ACF.1/IS): input sources         - (FDP_ACC.1/SW-Upgrade: authenticate the software upgrades as destined for a particular TOE; authenticate MC-SW-parameter updates as destined for certain TOE versions and particular TOEs.         - FDP_ACF.1/SW-Upgrade: capability to control access to the TSF software upgrade function         Supported by:         - (FIA_UAU.6/MS); Authentication of the motion sensor         - (FIA_UAU.6/MS); Authentication of the tachograph cards         - FMT_MSA.3/FIL         - FMT_MSA.3/FIL         - FMT_MSA.3/FIL         - FMT_MSA.3/IDE         - FMT_MSA.3/IDE         - FMT_MSA.3/IDE         - FAU_GEN.1: Audit records: Protection against modification         - FAU_STG.4: Audit records: Prevention of loss         - FDP_ETC.2: Export of user data with security attributes         Supported by:         - (FD_MCD.1/DAT, FDP_ACF.1/DAT): VU identification data		
- (FDP_ACC.1/UDE, FDP_ACF.1/UDE): user data export         - (FDP_ACC.1/S, FDP_ACF.1/IS): input sources         - FDP_ACC.1/SW-Upgrade: authenticate the software upgrades as destined for a particular TOE; authenticate MC-SW-parameter updates as destined for certain TOE versions and particular TOEs.         - FDP_ACF.1/SW-Upgrade: capability to control access to the TSF software upgrade function         Supported by:         - (FIA_UAU.2/MS, FIA_UAU.3/MS, FIA_UAU.3/MS, FIA_UAU.6/MS): Authentication of the motion sensor         - (FIA_UAU.1/TC, FIA_UAU.3/TC, FIA_UAU.5/TC, FIA_UAU.6/TC): Authentication of the tachograph cards         - FIA_UAU.0.1/TC, FIA_UAU.3/TC, FIA_UAU.5/TC, FIA_UAU.6/TC): Authentication of the tachograph cards         - FIA_UAU.1/PIN: additional PIN authentication for the workshop card         - FMT_MSA.3/FIL         - FMT_MSA.3/IS         - FMT_MSA.3/IS         - (FMT_MSA.3/IS         - (FMT_MSA.3/IS         - FMT_MSA.3/IS         - FMT_MSA.3/IS         - FMT_MSA.3/IS         - FAU_GEN.1: Audit records: Ceneration         - FAU_GEN.1: Audit records: Protection against modification         - FAU_STG.4: Audit records: Prevention of loss         - FDP_ACC.1/DAT, FDP_ACF.1/DAT): VU identification data         document number       Iast change       author       status       page	· · ·	
export       - (FDP_ACC.1//S, FDP_ACF.1//S): input sources         - FDP_ACC.1/SW-Upgrade: authenticate the software upgrades as destined for a particular TOE; authenticate MC-SW-parameter updates as destined for certain TOE versions and particular TOEs.         - FDP_ACF.1/SW-Upgrade: capability to control access to the TSF software upgrade function         Supported by: - (FIA_UAU.2//MS, FIA_UAU.3/MS, FIA_UAU.6/MS): Authentication of the motion sensor         - (FIA_UAU.1/TC, FIA_UAU.3/TC, FIA_UAU.5//TC, FIA_UAU.6/TC): Authentication of the tachograph cards         - FIA_UAU.1/FIN: additional PIN authentication for the workshop card         - FMT_MSA.3/FLN         - FMT_MSA.3/FLN         - FMT_MSA.3/FLN         - FMT_MSA.3/JDE         - FMT_MSA.3/JDE         - FMT_MSA.3/JDE         - FMT_MSA.3/JDE         - FAU_SEG.1: Audit records: Protection against modification         - FAU_STG.4: Audit records: Prevention of loss         - FDP_ETC.2: Export of user data with security attributes         Supported by: - (FDP_ACC.1/DAT, FDP_ACF.1/DAT): VU identification data	[031], sec. 4.2)	
- (FDP_ACC.1/IS, FDP_ACF.1/IS): input sources         - (FDP_ACC.1/SW-Upgrade: authenticate the software upgrades as destined for a particular TOE; authenticate MC-SW-parameter updates as destined for certain TOE versions and particular TOEs.         - FDP_ACF.1/SW-Upgrade: capability to control access to the TSF software upgrade function         Supported by:         - (FIA_UAU.2//MS, FIA_UAU.3/MS, FIA_UAU.5//S); Authentication of the motion sensor         - (FIA_UAU.6/MS): Authentication of the tachograph cards         - FIA_UAU.6/TC): Authentication of the tachograph cards         - FIA_UAU.1/PIN: additional PIN authentication for the workshop card         - FMT_MSA.3/FIL         - FMT_MSA.3/JOE         - FMT_MSA.3/JOE         - FMT_MSA.3/JOE         - FMT_MSA.3/IS         - FAU_GEN.1: Audit records: Generation         - FAU_STG.1: Audit records: Protection against modification         - FAU_STG.2: Export of user data with security attributes         Supported by:         - (FDP_ACC.1/DAT, FDP_ACF.1/DAT): VU identification data		• /
- FDP_ACC.1/SW-Upgrade: authenticate the software upgrades as destined for a particular TOE; authenticate MC-SW-parameter updates as destined for certain TOE versions and particular TOEs.         - FDP_ACF.1/SW-Upgrade: capability to control access to the TSF software upgrade function         Supported by:         - (FIA_UAU.2//MS, FIA_UAU.3/MS, FIA_UAU.3/MS, FIA_UAU.6/MS): Authentication of the motion sensor         - (FIA_UAU.6/MS): Authentication of the motion sensor         - (FIA_UAU.6/TC): Authentication of the tachograph cards         - FMT_MSA.3/FIL         - FMT_MSA.3/FIL         - FMT_MSA.3/FIL         - FMT_MSA.3/IDE         - FMT_MSA.3/IDE         - FMT_MSA.3/IDE         - FMT_MSA.3/IDE         - FMT_MSA.3/IDE         - FMT_MSA.3/IS         - Certain Section         - FAU_GEN.1: Audit records: Generation         - FAU_STG.4: Audit records: Protection against modification         - FAU_STG.4: Audit records: Prevention of loss         - FDP_ACC.1/DAT, FDP_ACF.1/DAT): VU identification data		
software upgrades as destined for a particular TOE; authenticate MC-SW-parameter updates as destined for certain TOE versions and particular TOEs. - FDP_ACF.1/SW-Upgrade: capability to control access to the TSF software upgrade function           Supported by: - (FIA_UAU.2//MS, FIA_UAU.3/MS, FIA_UAU.6/MS): Authentication of the motion sensor - (FIA_UAU.6/MS): Authentication of the motion sensor - (FIA_UAU.6/TC): Authentication of the tachograph cards - FIA_UAU.6/TC): Authentication of the tachograph cards - FIA_UAU.1/PIN: additional PIN authentication for the workshop card           - FMT_MSA.3/FIL - FMT_MSA.3/ISN - FMT_MSA.3/IDE - FMT_MSA.3/IDE - FMT_MSA.3/ISS - (FMT_MSA.3/ISS - (FMT_MSA.3/ISS - (FMT_MSA.1; FMT_SMF.1/PP, FMT_SMR.1//TC))           Accountability of users (according to [GST], sec. 4.3)         - FAU_GEN.1: Audit records: Generation - FAU_STG.1: Audit records: Protection against modification - FAU_STG.4: Audit records: Prevention of loss - FDP_ETC.2: Export of user data with security attributes           Supported by: - (FDP_ACC.1/DAT, FDP_ACF.1/DAT): VU identification data         page		
authenticate MC-SW-parameter updates as destined for certain TOE versions and particular TOEs. – FDP_ACF.1/SW-Upgrade: capability to control access to the TSF software upgrade function         Supported by: – (FIA_UAU.2//MS, FIA_UAU.3/MS, FIA_UAU.6/MS): Authentication of the motion sensor – (FIA_UAU.6/MS): Authentication of the tachograph cards – FIA_UAU.6/TC): Authentication of the tachograph cards – FIT_MSA.3/FIL – FMT_MSA.3/FUN – FMT_MSA.3/JAT – FMT_MSA.3/JDT – FMT_MSA.3/JDT – FMT_MSA.3/JDT – FAU_GEN.1: Audit records: Generation – FAU_STG.1: Audit records: Protection against modification – FAU_STG.4: Audit records: Prevention of loss – FDP_ETC.2: Export of user data with security attributes         Supported by: – (FDP_ACC.1/DAT, FDP_ACF.1/DAT): VU identification data       version		
destined for certain TOE versions and particular TOEs.         - FDP_ACF.1/SW-Upgrade: capability to control access to the TSF software upgrade function         Supported by: - (FIA_UAU.2//MS, FIA_UAU.3/MS, FIA_UAU.6/MS): Authentication of the motion sensor         - (FIA_UAU.1/TC, FIA_UAU.3/TC, FIA_UAU.5/TC, FIA_UAU.6/TC): Authentication of the tachograph cards         - FIA_UAU.1/PIN: additional PIN authentication for the workshop card         - FMT_MSA.3/FIL         - FMT_MSA.3/JDAT         - FMT_MSA.3/JDE         - FMT_MSA.3/IS         - (FMT_MSA.1, FMT_SMF.1/PP, FMT_SMR.1//TC)         Accountability of users (according to [GST], sec. 4.3)         - FAU_STG.1: Audit records: Prevention of loss - FDP_ETC.2: Export of user data with security attributes         Supported by: - (FDP_ACC.1/DAT, FDP_ACF.1/DAT): VU identification data		
TOEs. FDP_ACF.1/SW-Upgrade: capability to control access to the TSF software upgrade function         Supported by: - (FIA_UAU.2//MS, FIA_UAU.3/MS, FIA_UAU.5//TC, FIA_UAU.6/MS): Authentication of the motion sensor - (FIA_UAU.6/MS): Authentication of the tachograph cards         -FIA_UAU.6/TC): Authentication of the tachograph cards         -FIA_UAU.1/TC, FIA_UAU.3/TC, FIA_UAU.5//TC, FIA_UAU.6/TC): Authentication of the tachograph cards         -FIA_UAU.1/PIN: additional PIN authentication for the workshop card         -FMT_MSA.3/FIL         -FMT_MSA.3/DAT         -FMT_MSA.3/JODE         -FMT_MSA.3/IS         - (FMT_MSA.1, FMT_SMF.1/PP, FMT_SMR.1//TC)         Accountability of users         (according to [GST], sec. 4.3)         -FAU_STG.4: Audit records: Protection against modification         -FAU_STG.4: Audit records: Prevention of loss         -FDP_ETC.2: Export of user data with security attributes         Supported by:         - (FDP_ACC.1/DAT, FDP_ACF.1/DAT): VU identification data		
- FDP_ACF.1/SW-Upgrade: capability to control access to the TSF software upgrade function         Supported by:         - (FIA_UAU.2//MS, FIA_UAU.3/MS, FIA_UAU.6/MS): Authentication of the motion sensor         - (FIA_UAU.0/MS): Authentication of the motion sensor         - (FIA_UAU.0/TC, FIA_UAU.3/TC, FIA_UAU.5//TC, FIA_UAU.6/TC): Authentication of the tachograph cards         - FIA_UAU.1/TC, FIA_UAU.3/TC, FIA_UAU.5//TC, FIA_UAU.6/TC): Authentication of the tachograph cards         - FIA_UAU.1/PIN: additional PIN authentication for the workshop card         - FMT_MSA.3/FIL         - FMT_MSA.3/JOAT         - FMT_MSA.3/JUDE         - FMT_MSA.3/IS         - (FMT_MSA.1, FMT_SMF.1/PP, FMT_SMR.1//TC)         Accountability of users         (according to [GST], sec. 4.3)         - FAU_STG.4: Audit records: Protection against modification         - FAU_STG.4: Audit records: Prevention of loss         - FDP_ETC.2: Export of user data with security attributes         Supported by:         - (FDP_ACC.1/DAT, FDP_ACF.1/DAT): VU identification data		· · · · · ·
access to the TSF software upgrade function         Supported by:         - (FIA_UAU.2//MS, FIA_UAU.3/MS,         FIA_UAU.6/MS): Authentication of the motion sensor         - (FIA_UAU.6/TC): FIA_UAU.3/TC, FIA_UAU.5//TC,         FIA_UAU.6/TC): Authentication of the tachograph cards         - FIA_UAU.1/PIN: additional PIN authentication for the workshop card         - FMT_MSA.3/FIL         - FMT_MSA.3/FIL         - FMT_MSA.3/JDAT         - FMT_MSA.3/JDE         - FMT_MSA.3/IS         - (FMT_MSA.1, FMT_SMF.1/PP, FMT_SMR.1//TC)         Accountability of users         (according to [GST], sec. 4.3)         - FAU_STG.4: Audit records: Protection against modification         - FAU_STG.4: Audit records: Prevention of loss         - FDP_ETC.2: Export of user data with security attributes         Supported by:         - (FDP_ACC.1/DAT, FDP_ACF.1/DAT): VU identification data		TOEs.
Supported by:       - (FIA_UAU.2//MS, FIA_UAU.3/MS, FIA_UAU.6/MS): Authentication of the motion sensor         - (FIA_UAU.6/MS): Authentication of the motion sensor         - (FIA_UAU.6/TC): Authentication of the tachograph cards         - FIA_UAU.6/TC): Authentication of the tachograph cards         - FIA_UAU.1/PIN: additional PIN authentication for the workshop card         - FMT_MSA.3/FIL         - FMT_MSA.3/FIL         - FMT_MSA.3/FIL         - FMT_MSA.3/JDAT         - FMT_MSA.3/IDE         - FMT_MSA.3/IDE         - FMT_MSA.3/IS         - (FMT_MSA.1, FMT_SMF.1/PP, FMT_SMR.1//TC)         Accountability of users         (according to [GST], sec. 4.3)         - FAU_STG.1: Audit records: Protection against modification         - FAU_STG.4: Audit records: Prevention of loss         - FDP_ETC.2: Export of user data with security attributes         Supported by:         - (FDP_ACC.1/DAT, FDP_ACF.1/DAT): VU identification data		– FDP_ACF.1/SW-Upgrade: capability to control
<ul> <li>- (FIA_UAU.2//MS, FIA_UAU.3/MS, FIA_UAU.6/MS): Authentication of the motion sensor</li> <li>- (FIA_UAU.1/TC, FIA_UAU.3/TC, FIA_UAU.5//TC, FIA_UAU.6/TC): Authentication of the tachograph cards</li> <li>- FIA_UAU.1/PIN: additional PIN authentication for the workshop card</li> <li>- FMT_MSA.3/FIL</li> <li>- FMT_MSA.3/FUN</li> <li>- FMT_MSA.3/JDE</li> <li>- FMT_MSA.3/JDE</li> <li>- FMT_MSA.3/IS</li> <li>- (FMT_MSA.3/IS</li> <li>- (FMT_MSA.1, FMT_SMF.1/PP, FMT_SMR.1//TC)</li> <li>Accountability of users         <ul> <li>(according to [GST], sec. 4.3)</li> <li>- FAU_GEN.1: Audit records: Protection against modification</li> <li>- FAU_STG.4: Audit records: Prevention of loss</li> <li>- FDP_ETC.2: Export of user data with security attributes</li> </ul> </li> <li>Supported by: <ul> <li>- (FDP_ACC.1/DAT, FDP_ACF.1/DAT): VU identification data</li> </ul> </li> </ul>		access to the TSF software upgrade function
<ul> <li>- (FIA_UAU.2//MS, FIA_UAU.3/MS, FIA_UAU.6/MS): Authentication of the motion sensor</li> <li>- (FIA_UAU.1/TC, FIA_UAU.3/TC, FIA_UAU.5//TC, FIA_UAU.6/TC): Authentication of the tachograph cards</li> <li>- FIA_UAU.1/PIN: additional PIN authentication for the workshop card</li> <li>- FMT_MSA.3/FIL</li> <li>- FMT_MSA.3/FUN</li> <li>- FMT_MSA.3/JDE</li> <li>- FMT_MSA.3/IS</li> <li>- (FMT_MSA.3/IS</li> <li>- (FMT_MSA.1, FMT_SMF.1/PP, FMT_SMR.1//TC)</li> <li>Accountability of users (according to [GST], sec. 4.3)</li> <li>- FAU_GEN.1: Audit records: Protection against modification</li> <li>- FAU_STG.4: Audit records: Prevention of loss</li> <li>- FDP_ETC.2: Export of user data with security attributes</li> <li>Supported by: - (FDP_ACC.1/DAT, FDP_ACF.1/DAT): VU identification data</li> </ul>		
FIA_UAU.6/MS): Authentication of the motion sensor       - (FIA_UAU.1/TC, FIA_UAU.3/TC, FIA_UAU.5//TC, FIA_UAU.6/TC): Authentication of the tachograph cards         - FIA_UAU.1/PIN: additional PIN authentication for the workshop card       - FMT_MSA.3/FIL         - FMT_MSA.3/FUN       - FMT_MSA.3/FUN         - FMT_MSA.3/JDE       - FMT_MSA.3/UDE         - FMT_MSA.3/IS       - (FMT_MSA.3/IS         - (FMT_MSA.1, FMT_SMF.1/PP, FMT_SMR.1//TC)         Accountability of users (according to [GST], sec. 4.3)       - FAU_GEN.1: Audit records: Generation         - FAU_STG.1: Audit records: Provention of loss       - FDP_ETC.2: Export of user data with security attributes         Supported by: - (FDP_ACC.1/DAT, FDP_ACF.1/DAT): VU identification data       Supported suthor		Supported by:
sensor       - (FIA_UAU.1/TC, FIA_UAU.3/TC, FIA_UAU.5//TC, FIA_UAU.6/TC): Authentication of the tachograph cards         - FIA_UAU.1/PIN: additional PIN authentication for the workshop card         - FMT_MSA.3/FIL         - FMT_MSA.3/FUN         - FMT_MSA.3/FUN         - FMT_MSA.3/JOE         - FMT_MSA.3/JDE         - FMT_MSA.3/IS         - (FMT_MSA.1, FMT_SMF.1/PP, FMT_SMR.1//TC)         Accountability of users         (according to [GST], sec. 4.3)         - FAU_STG.1: Audit records: Protection against modification         - FAU_STG.4: Audit records: Prevention of loss         - FDP_ETC.2: Export of user data with security attributes         Supported by:         - (FDP_ACC.1/DAT, FDP_ACF.1/DAT): VU identification data		– (FIA_UAU.2//MS, FIA_UAU.3/MS,
sensor       - (FIA_UAU.1/TC, FIA_UAU.3/TC, FIA_UAU.5//TC, FIA_UAU.6/TC): Authentication of the tachograph cards         - FIA_UAU.1/PIN: additional PIN authentication for the workshop card         - FMT_MSA.3/FIL         - FMT_MSA.3/FUN         - FMT_MSA.3/FUN         - FMT_MSA.3/JOE         - FMT_MSA.3/JDE         - FMT_MSA.3/IS         - (FMT_MSA.1, FMT_SMF.1/PP, FMT_SMR.1//TC)         Accountability of users         (according to [GST], sec. 4.3)         - FAU_STG.1: Audit records: Protection against modification         - FAU_STG.4: Audit records: Prevention of loss         - FDP_ETC.2: Export of user data with security attributes         Supported by:         - (FDP_ACC.1/DAT, FDP_ACF.1/DAT): VU identification data		FIA UAU.6/MS): Authentication of the motion
- (FIA_UAU.1/TC, FIA_UAU.3/TC, FIA_UAU.5//TC, FIA_UAU.6/TC): Authentication of the tachograph cards         - FIA_UAU.1/PIN: additional PIN authentication for the workshop card         - FMT_MSA.3/FIL         - FMT_MSA.3/FIL         - FMT_MSA.3/FUN         - FMT_MSA.3/JODE         - FMT_MSA.3/IS         - (FMT_MSA.1, FMT_SMF.1/PP, FMT_SMR.1//TC)         Accountability of users         (according to [GST], sec. 4.3)         - FAU_STG.1: Audit records: Generation         - FAU_STG.4: Audit records: Provention of loss         - FDP_ETC.2: Export of user data with security attributes         Supported by:         - (FDP_ACC.1/DAT, FDP_ACF.1/DAT): VU identification data		- /
FIA_UAU.6/TC): Authentication of the tachograph cards         - FIA_UAU.1/PIN: additional PIN authentication for the workshop card         - FMT_MSA.3/FIL         - FMT_MSA.3/FIL         - FMT_MSA.3/FUN         - FMT_MSA.3/FUN         - FMT_MSA.3/JDAT         - FMT_MSA.3/IS         - (FMT_MSA.3/IS)         - (FMT_MSA.1, FMT_SMF.1/PP, FMT_SMR.1//TC)         Accountability of users         (according to [GST], sec. 4.3)         - FAU_GEN.1: Audit records: Generation         - FAU_STG.1: Audit records: Protection against modification         - FAU_STG.4: Audit records: Prevention of loss         - FDP_ETC.2: Export of user data with security attributes         Supported by:         - (FDP_ACC.1/DAT, FDP_ACF.1/DAT): VU identification data		- (FIA UAU.1/TC. FIA UAU.3/TC. FIA UAU.5//TC.
cards       - FIA_UAU.1/PIN: additional PIN authentication for the workshop card         - FMT_MSA.3/FIL       - FMT_MSA.3/FUN         - FMT_MSA.3/JOAT       - FMT_MSA.3/JOE         - FMT_MSA.3/IS       - (FMT_MSA.3/IS)         - (FMT_MSA.1, FMT_SMF.1/PP, FMT_SMR.1//TC)         Accountability of users       - FAU_GEN.1: Audit records: Generation         (according to [GST], sec. 4.3)       - FAU_STG.1: Audit records: Protection against modification         - FAU_STG.4: Audit records: Prevention of loss       - FDP_ETC.2: Export of user data with security attributes         Supported by:       - (FDP_ACC.1/DAT, FDP_ACF.1/DAT): VU identification data		
- FIA_UAU.1/PIN: additional PIN authentication for the workshop card         - FMT_MSA.3/FIL         - FMT_MSA.3/FUN         - FMT_MSA.3/JOAT         - FMT_MSA.3/UDE         - FMT_MSA.3/IS         - (FMT_MSA.3/IS)         - (FMT_MSA.1, FMT_SMF.1/PP, FMT_SMR.1//TC)         Accountability of users (according to [GST], sec. 4.3)         - FAU_GEN.1: Audit records: Generation         - FAU_STG.1: Audit records: Protection against modification         - FAU_STG.4: Audit records: Prevention of loss         - FDP_ETC.2: Export of user data with security attributes         Supported by:         - (FDP_ACC.1/DAT, FDP_ACF.1/DAT): VU identification data		- ,
the workshop card         - FMT_MSA.3/FIL         - FMT_MSA.3/FUN         - FMT_MSA.3/DAT         - FMT_MSA.3/DAT         - FMT_MSA.3/IDE         - FMT_MSA.3/IS         - (FMT_MSA.1, FMT_SMF.1/PP, FMT_SMR.1//TC)         Accountability of users         (according to [GST], sec. 4.3)         - FAU_GEN.1: Audit records: Generation         - FAU_STG.1: Audit records: Protection against modification         - FAU_STG.4: Audit records: Prevention of loss         - FDP_ETC.2: Export of user data with security attributes         Supported by:         - (FDP_ACC.1/DAT, FDP_ACF.1/DAT): VU identification data		
- FMT_MSA.3/FIL         - FMT_MSA.3/FUN         - FMT_MSA.3/DAT         - FMT_MSA.3/IDE         - FMT_MSA.3/IS         - (FMT_MSA.1, FMT_SMF.1/PP, FMT_SMR.1//TC)         Accountability of users         (according to [GST], sec. 4.3)         - FAU_GEN.1: Audit records: Generation         - FAU_STG.1: Audit records: Protection against modification         - FAU_STG.4: Audit records: Prevention of loss         - FDP_ETC.2: Export of user data with security attributes         Supported by:         - (FDP_ACC.1/DAT, FDP_ACF.1/DAT): VU identification data         document number       version		—
- FMT_MSA.3/FUN         - FMT_MSA.3/DAT         - FMT_MSA.3/UDE         - FMT_MSA.3/IS         - (FMT_MSA.1, FMT_SMF.1/PP, FMT_SMR.1//TC)         Accountability of users         (according to [GST], sec. 4.3)         - FAU_GEN.1: Audit records: Generation         - FAU_STG.1: Audit records: Protection against modification         - FAU_STG.4: Audit records: Prevention of loss         - FDP_ETC.2: Export of user data with security attributes         Supported by:         - (FDP_ACC.1/DAT, FDP_ACF.1/DAT): VU identification data		
- FMT_MSA.3/FUN         - FMT_MSA.3/DAT         - FMT_MSA.3/UDE         - FMT_MSA.3/IS         - (FMT_MSA.1, FMT_SMF.1/PP, FMT_SMR.1//TC)         Accountability of users         (according to [GST], sec. 4.3)         - FAU_GEN.1: Audit records: Generation         - FAU_STG.1: Audit records: Protection against modification         - FAU_STG.4: Audit records: Prevention of loss         - FDP_ETC.2: Export of user data with security attributes         Supported by:         - (FDP_ACC.1/DAT, FDP_ACF.1/DAT): VU identification data		- EMT MSA 3/EU
- FMT_MSA.3/DAT         - FMT_MSA.3/UDE         - FMT_MSA.3/IS         - (FMT_MSA.1, FMT_SMF.1/PP, FMT_SMR.1//TC)         Accountability of users         (according to [GST], sec. 4.3)         - FAU_GEN.1: Audit records: Generation         - FAU_STG.1: Audit records: Protection against         modification         - FAU_STG.4: Audit records: Prevention of loss         - FDP_ETC.2: Export of user data with security         attributes         Supported by:         - (FDP_ACC.1/DAT, FDP_ACF.1/DAT): VU         identification data		—
- FMT_MSA.3/UDE         - FMT_MSA.3/IS         - (FMT_MSA.1, FMT_SMF.1/PP, FMT_SMR.1//TC)         Accountability of users         (according to [GST], sec. 4.3)         - FAU_GEN.1: Audit records: Generation         - FAU_STG.1: Audit records: Protection against modification         - FAU_STG.4: Audit records: Prevention of loss         - FDP_ETC.2: Export of user data with security attributes         Supported by:         - (FDP_ACC.1/DAT, FDP_ACF.1/DAT): VU identification data		—
- FMT_MSA.3/IS         - (FMT_MSA.1, FMT_SMF.1/PP, FMT_SMR.1//TC)         Accountability of users         (according to [GST], sec. 4.3)         - FAU_STG.1: Audit records: Protection against modification         - FAU_STG.4: Audit records: Prevention of loss         - FDP_ETC.2: Export of user data with security attributes         Supported by:         - (FDP_ACC.1/DAT, FDP_ACF.1/DAT): VU identification data		—
- (FMT_MSA.1, FMT_SMF.1/PP, FMT_SMR.1//TC)         Accountability of users       - FAU_GEN.1: Audit records: Generation         (according to [GST], sec. 4.3)       - FAU_STG.1: Audit records: Protection against modification         - FAU_STG.4: Audit records: Prevention of loss       - FDP_ETC.2: Export of user data with security attributes         Supported by:       - (FDP_ACC.1/DAT, FDP_ACF.1/DAT): VU identification data		—
Accountability of users       - FAU_GEN.1: Audit records: Generation         (according to [GST], sec. 4.3)       - FAU_STG.1: Audit records: Protection against modification         - FAU_STG.4: Audit records: Prevention of loss         - FDP_ETC.2: Export of user data with security attributes         Supported by:         - (FDP_ACC.1/DAT, FDP_ACF.1/DAT): VU identification data         document number       version		_
(according to [GST], sec. 4.3)       - FAU_STG.1: Audit records: Protection against modification         - FAU_STG.4: Audit records: Prevention of loss         - FDP_ETC.2: Export of user data with security attributes         Supported by:         - (FDP_ACC.1/DAT, FDP_ACF.1/DAT): VU identification data         document number       version	A appropriate billion of success	
modification         - FAU_STG.4: Audit records: Prevention of loss         - FDP_ETC.2: Export of user data with security attributes         Supported by:         - (FDP_ACC.1/DAT, FDP_ACF.1/DAT): VU identification data         document number       version		—
<ul> <li>FAU_STG.4: Audit records: Prevention of loss</li> <li>FDP_ETC.2: Export of user data with security attributes</li> <li>Supported by:         <ul> <li>(FDP_ACC.1/DAT, FDP_ACF.1/DAT): VU identification data</li> </ul> </li> <li>document number</li> <li>version</li> <li>last change</li> <li>author</li> <li>status</li> <li>page</li> </ul>	(according to [GS1], sec. 4.3)	_
- FDP_ETC.2: Export of user data with security attributes         Supported by:         - (FDP_ACC.1/DAT, FDP_ACF.1/DAT): VU identification data         document number       version         last change       author       status       page		
attributes         Supported by:         - (FDP_ACC.1/DAT, FDP_ACF.1/DAT): VU         identification data         document number       version         last change       author       status       page		—
Supported by:         - (FDP_ACC.1/DAT, FDP_ACF.1/DAT): VU         identification data         document number       version         last change       author       status       page		
- (FDP_ACC.1/DAT, FDP_ACF.1/DAT): VU         identification data         document number       version         last change       author       status       page		attributes
- (FDP_ACC.1/DAT, FDP_ACF.1/DAT): VU         identification data         document number       version         last change       author       status       page		
identification data       document number     version       last change     author       status     page		Supported by:
document number version last change author status page		– (FDP_ACC.1/DAT, FDP_ACF.1/DAT): VU
		identification data
	document number version	last change author status page

Coourity Eurotional Oraura	Couvrity Europtional Dagwingments concerned
Security Functional Groups	Security Functional Requirements concerned
	- (FDP_ACC.1/UDE, FDP_ACF.1/UDE): Data
	update on the TC
	– FPT_STM.1: time stamps
	– FCS_COP.1/TDES: for the motion sensor and the
	tachograph cards
Audit of events and faults	– FAU_GEN.1: Audit records: Generation
(according to [GST], sec. 4.4)	– FAU_SAR.1: Audit records: Capability of reviewing
	Supported by:
	– (FDP_ACC.1/DAT, FDP_ACF.1/DAT): Storing
	motion sensor's audit records
	– FDP ETC.2 Export of user data with security
	attributes: Related audit records to the TC.
Object reuse for secret data	– FDP RIP.1 Subset residual information protection
(according to [GST], sec. 4.5)	
	Supported by:
	– FCS_CKM.4: Cryptographic key destruction
Acouropy of recorded and	
Accuracy of recorded and	- FDP_ITC.1: right input sources without sec.
stored data (according to	attributes (keyboard, calibration data, RTC)
[GST], sec. 4.6) and of SW-	– FDP_ITC.2/IS: right input sources with sec.
upgrade data and of MC-SW-	attributes (MS and TC)
parameter update data	– FPT_TDC.1/IS: Inter-TSF basic TSF data
	consistency (MS and TC)
	– FDP_SDI.2: Stored data integrity
	Supported by:
	Supported by: – (FDP_ACC.1/IS, FDP_ACF.1/IS): right input
	sources
	– (FDP_ACC.1/FUN, FDP_ACF.1/FUN): limited
	manual entry
	- FAU_GEN.1: Audit records: Generation
	- FPT_STM.1: Reliable time stamps
	– FPT_TDC.1/SW-Upgrade: capability to ensure the periodeterm of data for the update
	consistency of data for the update
	– FCS_COP.1/AES: for decryption and CMAC
	verification of the software update data and
	decryption of MC-SW-parameter update data
	-FCS_COP.1/SHA-256: for verification of the
	software update data and of MC-SW-parameter
	update data
	– (FIA UAU.2//MS, FIA UAU.3/MS,
	FIA UAU.6/MS): Authentication of the motion
	sensor
	– (FIA UAU.1/TC, FIA UAU.3/TC, FIA UAU.5//TC,
	FIA UAU.6/TC): Authentication of the tachograph
	cards
L	
document numberversion1030-100-SEC-EN3131	last changeauthorstatuspage2017-01-13Dr. Horst KießlingAPPR42 of 121
1000-100-0E0-EN01 31	

Security Functional Gr	OUDS	Security E	unctional Requi	rements concor	ned
Reliability of services	oups		IS: no executab		
(according to [GST], sec	2. 4.7)	sources			Corrian
	,				
			SW-Upgrade: d	efinition of cond	litions
		for update acc	ceptance		
		<ul> <li>– FPT_FLS.1: state</li> <li>– FPT_PHP.2</li> <li>physical attac</li> <li>– FPT_PHP.3</li> <li>data</li> <li>– FPT_TST.1</li> </ul>	: Resistance to	eservation of se ion: Notification physical attack:	cure of
sensor, tachograph card external media (downloa function)	Data exchange with motion sensor, tachograph cards and external media (download function) (according to [GST], sec. 4.8)		Supported by: - FAU_GEN.1: Audit records: Generation - (FDP_ACC.1/IS, FDP_ACF.1/IS): no executable code from external sources - (FDP_ACC.1/FUN, FDP_ACF.1/FUN): Tachograph Card withdrawal - FMT_MOF.1: No test entry points - FCO_NRO.1: Selective proof of origin for data to be downloaded to external media - FDP_ETC.2 Export of user data with security attributes: to the TC and to external media - FDP_ITC.2/IS Import of user data with security attributes: from the MS and the TC		
		tachograph ca – FCS_COP. <sup>-</sup> external medi – (FCS_CKM	1/TDES: for the ards (secure me 1/RSA: for data	ssaging) downloading to , FCS_CKM.3,	
		export to the - (FDP_ACC.	1/UDE, FDP_A TC and to exterr 1/IS, FDP_ACF le MS and the T	nal media .1/IS): User data	
		– FAU_GEN.	1: Audit records:	Generation	
Management of and access to – The entire class FMT.					
TSF and TSF-data					
document number 1030-100-SEC-EN31	version 31	last change 2017-01-13	author Dr. Horst Kießling	status APPR	page 43 of 121
			Difference	7.0.7.13	10 01 121

Security Functional Groups	Security Functional Requirements concerned
	Supported by:
	<ul> <li>the entire class FIA: user</li> </ul>
	identification/authentication

 Table 6: Security Functional Groups vs. Security Functional Requirements

Note that in the following all additional SFRs and all completed operations compared to [PPT] are shown with yellow background..

#### 8.1.2 Class FAU Security Audit

#### 8.1.2.1 FAU\_GEN Security audit data generation

FAU\_GEN.1 Audit data generation {UIA\_206, UIA\_214, ACT\_201, ACT\_203, ACT\_204, ACT\_205, AUD\_201, AUD\_202, AUD\_203, ACR\_205, RLB\_203, RLB\_206, RLB\_210, RLB\_214, DEX\_202, DEX\_204}

Hierarchical to:	-
Dependencies:	FPT_STM.1 Reliable time stamps: is fulfilled by FPT_STM.1
FAU_GEN.1.1	The TSF shall be able to generate an audit record of the following auditable events:
	a) Start-up and shutdown of the audit functions;
	b) All auditable events for the not specified level of audit;

- All auditable events for the <u>not specified</u> level of audit; and
- c) the activities and auditable events specified in REQ 081, 084, 087, 090, 093, 094, 096, 098, 101, 102, 103, and 105a<sup>20</sup> and {UIA 206, UIA 214, AUD 202, ACR 205, RLB 203, RLB 206, RLB 210, RLB 214<sup>21</sup>, DEX 202, DEX 204}; RLB 208, UIA 220.
- FAU\_GEN.1.2 The TSF shall record within each audit record at least the following information:
  - a) Date and time of the event, type of event, subject identity, and the outcome (success or failure) of the event; and
  - b) For each audit event type, based on the auditable event definitions of the functional components included in the PP/ST, <u>the information specified in {REQ 081, 084, 087, 090, 093, 094, 096, 098, 101, 102, 103, 105a<sup>22</sup>};</u>

<sup>&</sup>lt;sup>22</sup> all these REQ are referred to in {ACT\_201, ACT\_203, ACT\_204, ACT\_205, AUD\_203}

document number	version	last change	author	status	page
1030-100-SEC-EN31	31	2017-01-13	Dr. Horst Kießling	APPR	44 of 121

<sup>&</sup>lt;sup>20</sup> all these REQ are referred to in {ACT\_201, ACT\_203, ACT\_204, ACT\_205, AUD\_201, AUD\_203}

<sup>&</sup>lt;sup>21</sup> Last card session not correctly closed

## 8.1.2.2 FAU\_SAR Security audit review

FAU\_SAR.1 Audit review {AUD\_205}

Hierarchical to:	-
Dependencies:	FAU_GEN.1 Audit data generation: is fulfilled by FAU_GEN.1
FAU_SAR.1.1	The TSF shall provide <u>everybody</u> with the capability to read <u>the recorded information according to REQ011</u> from the audit records.
FAU_SAR.1.2	The TSF shall provide the audit records in a manner suitable for the user to interpret the information.

#### 8.1.2.3 FAU\_STG Security audit event storage

FAU\_STG.1 Protected audit trail storage {ACT\_206}<sup>23</sup>

Hierarchical to:	-
Dependencies:	FAU_GEN.1 Audit data generation: is fulfilled by FAU_GEN.1
FAU_STG.1.1	The TSF shall protect the stored audit records in the audit trail from unauthorised deletion.
FAU_STG.1.2	The TSF shall be able to <u>detect</u> unauthorised modifications to the stored audit records in the audit trail.

FAU\_STG.4 Prevention of audit data loss {ACT\_206}<sup>24</sup>

Hierarchical to:	FAU_STG.3
Dependencies:	FAU_STG.1 Protected audit trail storage: is fulfilled by FAU_STG.1
FAU_STG.4.1	The TSF shall <u>overwrite the oldest stored audit records</u> and <u>behave according to REQ 083, 086, 089, 092 and 105b</u> , if the audit trail is full.

#### 8.1.3 Class FCO Communication

#### 8.1.3.1 FCO\_NRO Non-repudiation of origin

FCO\_NRO.1 Selective proof of origin {DEX\_206, DEX\_207}

 Hierarchical to:

 Dependencies:
 FIA\_UID.1 Timing of identification: not fulfilled, but justified

<sup>&</sup>lt;sup>24</sup> REQ 083, 086, 089, 092, 105b; REQ105b is completely covered by ACT\_206.

document number	version	last change	author	status	page
1030-100-SEC-EN31	31	2017-01-13	Dr. Horst Kießling	APPR	45 of 121

<sup>&</sup>lt;sup>23</sup> REQ081 to 093 and REQ102 to 105a

the components FIA\_UID.2/MS, FIA\_UID.2/TC being present in the PP do not fulfil this dependency, because they are not affine to DEX\_206, DEX\_207 (data download).

The sense of the current dependency would be to attach the VU identity (ACT\_202) to the data to be downloaded; the VU identification data are permanently stored in the VU, so that the VU always 'knows' its own identity.

- FCO\_NRO.1.1 The TSF shall be able to generate evidence of origin for transmitted <u>data to be downloaded to external media</u> at the request of the <u>originator</u>.
- FCO\_NRO.1.2 The TSF shall be able to relate the <u>VU identity</u> of the originator of the information, and the <u>data to be downloaded</u> to external media of the information to which the evidence applies.
- FCO\_NRO.1.3 The TSF shall provide a capability to verify the evidence of origin of information to <u>the recipient</u> given according to specification [CSM], sec. 6.1, <u>limited to the scope as required in {DEX\_207} and {DEX\_208}</u>.

# 8.1.4 Class FCS Cryptographic Support

#### 8.1.4.1 FCS\_CKM Cryptographic key management

FCS\_CKM.1 Cryptographic key generation {CSP\_202}

Hierarchical to:

- Dependencies: [FCS\_CKM.2 Cryptographic key distribution or FCS\_COP.1 Cryptographic operation]: is fulfilled by FCS\_CKM.2; FCS\_CKM.4 Cryptographic key destruction: is fulfilled by FCS\_CKM.4 FCS\_CKM.4
- FCS\_CKM.1.1 The TSF shall generate cryptographic keys in accordance with a specified cryptographic key generation algorithm cryptographic key derivation algorithms (for the session keys K<sub>SM</sub> and K<sub>ST</sub> as well as for the temporarily stored keys K<sub>m</sub>, K<sub>P</sub> and K<sub>ID</sub>) and specified cryptographic key sizes <u>112 bits</u> that meet the following: <u>list of standards:</u>
  - a) <u>Km, KP, KID and KSM: two-keys TDES as specified in</u> [ISO16844];
  - b) KST: two-keys TDES as specified in [CSM].

FCS\_CKM.2 Cryptographic key distribution {CSP\_203}

Hierarchical to:

Dependencies: [FDP\_ITC.1 or FDP\_ITC.2 or FCS\_CKM.1]: is fulfilled by FCS\_CKM.1

document number	version	last change	author	status	page
1030-100-SEC-EN31	31	2017-01-13	Dr. Horst Kießling	APPR	46 of 121
			ŭ		

INTELLIC

FCS_CKM.2.1	The T with a <u>specif</u> <u>standa</u> a) <u>K<sub>SN</sub></u>	CKM.4: is fulfilled by FCS_CKM.4 "SF shall distribute cryptographic keys in accordance a specified cryptographic key distribution method <u>as</u> <u>ied in the list below</u> that meets the following <u>list of</u> <u>ards</u> : <u>A: as specified in [ISO16844], sec. 7.4.5;</u> <u>c: as specified in [CSM], CSM_020</u> .
FCS_CKM.3 Crypto	graphic	key access {CSP_204}
Hierarchical to:	-	
Dependencies:	a) b) c)	ITC.1 or FDP_ITC.2 or FCS_CKM.1]: fulfilled by FCS_CKM.1 for the session keys K <sub>SM</sub> and K <sub>ST</sub> as well as for the temporarily stored keys K <sub>m</sub> , K <sub>P</sub> and K <sub>ID</sub> ; fulfilled by FDP_ITC.2/IS for the temporarily stored key Km <sub>wc</sub> (entry DEX_203); fulfilled by FDP_ITC.2/SW-Upgrade for the temporarily stored keys K <sub>Firmware</sub> -SC and K <sub>Firmware</sub> -MC; not fulfilled, but <b>justified</b> for EUR.PK, EQT.SK, Km <sub>vu</sub> , KENCupdateVu and KAUTHupdateVu, KAUTHcode KCOMP: The persistently stored keys (EUR.PK, EQTj.SK, Km <sub>vu</sub> , KENCUpdateVu and KAUTHupdateVu, KAUTHcode and KCOMP) will be loaded into the TOE outside of its operational phase, cf. also OE.Sec_Data_xx. CKM.4: is fulfilled by FCS_CKM.4
FCS_CKM.3.1	The T in acc	SF shall perform <u>cryptographic key access and storage</u> cordance with a specified cryptographic key access od <u>as specified below</u> that meets the following <u>list of</u>
	a)	<u>Kmwc: part of the Master key read out from the</u> workshop card and temporarily stored in the TOE (calibration phase);
	b)	<u>Km</u> : temporarily reconstructed from part of the Master key Kmvu and part of the Master key Kmvc as specified in [ISO16844], sec. 7.2 and in [CSM], sec. 3.1.3, CSM_036, CSM_037 (calibration phase);
	c)	KID: temporarily reconstructed from the Master key Km as specified in [ISO16844], sec. 7.2, 7.4.3 (calibration phase);
	d)	<u>K<sub>P</sub>: temporarily reconstructed from Enc(K<sub>m</sub> K<sub>P</sub>) as specified in [ISO16844], sec. 7.2, 7.4.3 (calibration phase);</u>
	e)	K <sub>SM</sub> : internally generated and temporarily stored during a session between the TOE and the motion sensor connected (calibration and operational
document number	version	last change author status page
1030-100-SEC-EN31	31	2017-01-13 Dr. Horst Kießling APPR 47 of 121

<u>phases);</u>

- f) K<sub>ST</sub>: internally generated and temporarily stored during a session between the TOE and the tachograph card connected (calibration and operational phases);
- g) <u>EUR.PK: stored during manufacturing of the TOE</u> (calibration and operational phases);
- h) <u>EQT<sub>i</sub>.SK: stored during manufacturing of the TOE</u> (calibration and operational phases);
- i) part of the Master key Km<sub>yu</sub>: stored during manufacturing of the TOE (calibration and operational phases);
- j) <u>SW-Update Keys KENC<sub>UpdateVu</sub> and KAUTH<sub>UpdateVu</sub></u>, <u>KAUTH<sub>Code</sub> and KCOMP</u> stored during manufacturing of the TOE; <u>KFirmware-SC</u> and <u>KFirmware-MC</u>: stored during the software update process.

FCS\_CKM.4 Cryptographic key destruction {CSP\_205}

Hierarchical to:

Dependencies: [FDP\_ITC.1 or FDP\_ITC.2 or FCS\_CKM.1]: see explanation for FCS\_CKM.3 above

FCS\_CKM.4.1 The TSF shall destroy cryptographic keys in accordance with a specified cryptographic key destruction method <u>as</u> <u>specified below</u> that meets the following <u>list of standards:</u>

- a) <u>Km<sub>wc</sub>: delete after use (at most by the end of the calibration phase);</u>
- b) <u>Km: delete after use (at most by the end of the calibration phase);</u>
- c) <u>K<sub>ID</sub>: delete after use (at most by the end of the calibration phase);</u>
- d) <u>K<sub>P</sub>: delete after use (at most by the end of the calibration phase);</u>
- e) <u>K<sub>SM</sub>: delete by replacement (by closing a motion</u> <u>sensor communication session during the next pairing</u> <u>process);</u>
- f) <u>K<sub>ST</sub>: delete by replacement (by closing a card communication session);</u>
- g) <u>EUR.PK: this public key does not represent any secret</u> and, hence, needn't to be deleted;
- h) <u>EQTi.SK: will be loaded into the TOE outside of its</u> operational phase, cf. also OE.Sec Data\_xx and must not be destroyed as long as the TOE is operational;

document number	version	last change	author	status	page
1030-100-SEC-EN31	31	2017-01-13	Dr. Horst Kießling	APPR	48 of 121

- i) part of the Master key Km<sub>vu</sub>: will be loaded into the TOE outside of its operational phase, cf. also OE.Sec Data xx and must not be destroyed as long as the TOE is operational;
- j) <u>SW-Update Keys KENCUpdateVu</u> and <u>KAUTHUpdateVu</u>, KAUTH<sub>Code</sub> and <u>KCOMP will be loaded into the TOE</u> outside of its operational phase, cf. also OE.Sec Data xx, and must not be destroyed as long as the TOE is operational; <u>KFirmware</u>-SC and <u>KFirmware</u>-MC: delete after use (at the end of the software update process);
- k) <u>Normally deletion denoted above means value</u> <u>overwriting with pseudo random data with the</u> <u>following exceptions:</u>

a.) <u>at depersonalisation or severe security violation all</u> personalisation data is overwritten with 'FF'

b.) at the end of SW update the credentials which contain K<sub>Firmware</sub>-SC and K<sub>Firmware</sub>-MC and the nonces are overwritten with 'FF'

The component FCS\_CKM.4 relates to any instantiation of cryptographic keys independent of whether it is of *temporary* or *permanent* nature. In contrast, the component FDP\_RIP.1 concerns in this PP only the temporarily stored instantiations of objects in question.

The permanently stored instantiations of EQT<sub>j</sub>.SK and of the part of the Master key  $Km_{vu}$  must not be destroyed as long as the TOE is operational. Making the permanently stored instantiations of EQT<sub>j</sub>.SK and of the part of the Master key  $Km_{vu}$  unavailable at decommissioning the TOE is a matter of the related organisational policy.

#### 8.1.4.2 FCS\_COP Cryptographic operation

FCS\_COP.1/TDES Cryptographic operation {CSP\_201}

Hierarchical to:	-
Dependencies:	[FDP_ITC.1 or FDP_ITC.2 or FCS_CKM.1]: is fulfilled by FCS_CKM.1
	FCS_CKM.4: is fulfilled by FCS_CKM.4
FCS_COP.1.1/TDES	The TSF shall perform the cryptographic operations
	(encryption, decryption, Retail-MAC) in accordance with
	a specified cryptographic algorithm Triple DES in CBC
	and ECB modes and cryptographic key size <u>112 bits</u> that
	meet the following:[ISO16844] for the Motion Sensor
	and [CSM] for the Tachograph Cards.

document number	version	last change	author	status	page
1030-100-SEC-EN31	31	2017-01-13	Dr. Horst Kießling	APPR	49 of 121

# FCS\_COP.1/AES Cryptographic operation

Hierarchical to:	•
Dependencies:	[FDP_ITC.1 or FDP_ITC.2 or FCS_CKM.1]:
	a) fulfilled by FDP_ITC.2/SW-Upgrade for the
	temporarily stored keys, K <sub>Firmware</sub> -SC and K <sub>Firmware</sub> - MC;
	b) not fulfilled, but <b>justified</b> for KENCupdateVu and
	KAUTHupdatevu: The persistently stored keys
	KENC∪pdateVu and KAUTH∪pdateVu, KAUTH <sub>Code</sub>
	KCOMP will be loaded into the TOE or generated
	within the TOE from loaded keys outside of its
	operational phase, cf. also OE.Sec_Data_xx.
	FCS_CKM.4: is fulfilled by FCS_CKM.4
FCS_COP.1.1/AES	The TSF shall perform <u>the cryptographic operations</u>
	<u>(decryption and data integrity protection)</u> in accordance
	with a specified cryptographic algorithm <u>AES in CBC</u>
	and COUNTER mode and CMAC and cryptographic key
	size <u>128 bits</u> that meet the following: [FIPS 197] (AES),
	[NIST SP800-38A] (AES CBC mode) and [NIST SP800-
	<u>38B] (AES CMAC), [NIST SP800-38D] (COUNTER).</u>

FCS\_COP.1/RSA Cryptographic operation {CSP\_201}

Hierarchical to:	-
Dependencies:	[FDP_ITC.1 or FDP_ITC.2 or FCS_CKM.1]: not fulfilled, but <b>justified</b> It is a matter of RSA decrypting and verifying in the context of CSM_020 (VU<->TC authentication) and of RSA signing according to CSM_034 using static keys imported outside of the VU's operational phase (OE.Sec Data xx).
FCS_COP.1.1/RSA	FCS_CKM.4: is fulfilled by FCS_CKM.4 The TSF shall perform the cryptographic operations (decryption, verifying for the Tachograph Cards authentication and signing for downloading to external media) in accordance with a specified cryptographic algorithm <u>RSA</u> and cryptographic key size <u>1024 bits</u> that meet the following: [CSM], CSM 020 for the Tachograph
	Cards authentication and [CSM], CSM 034 for downloading to external media, respectively.

FCS\_COP.1/SHA-256 Cryptographic operation

-

Hierarchical to: Dependencies:

[[FDP\_ITC.1 Import of user data without security

document number	version	last change	author	status	page
1030-100-SEC-EN31	31	2017-01-13	Dr. Horst Kießling	APPR	50 of 121

	attributes, or
	FDP_ITC.2 Import of user data with security attributes,
	<mark>or</mark>
	FCS_CKM.1 Cryptographic key generation]: not fulfilled,
	but justified:
	A hash function does not use any cryptographic key;
	hence, neither a respective key import nor key
	generation can be expected here.
	FCS_CKM.4 Cryptographic key destruction: not fulfilled,
	but justified:
	A hash function does not use any cryptographic key;
	hence, a respective key destruction cannot be expected
	here.
FCS COP.1.1/ SHA-	The TSF shall perform the cryptographic operations data
256	integrity protection in accordance with a specified
	cryptographic algorithm truncated SHA-256 and
	cryptographic key size none that meet the following:
	[NIST SHA], [NIST SHA-USAGE] section 5.1 and
	appendix A.

#### 8.1.5 Class FDP User Data Protection

# 8.1.5.1 **FDP\_ACC Access control policy**

FDP\_ACC.1/FIL Subset access control {ACC\_211}

Hierarchical to:	-
Dependencies:	FDP_ACF.1: is fulfilled by FDP_ACF.1/FIL
FDP_ACC.1.1/FIL	The TSF shall enforce the File Structure SFP on
	tachograph application and data files structure as required
	by ACC 211

FDP\_ACC.1/FUN Subset access control {ACC\_201}

Hierarchical to:	-				
Dependencies:	FDF	FDP_ACF.1: is fulfilled by FDP_ACF.1/FUN			
FDP_ACC.1.1/FUN	<u>obje</u> - op rest <u>- ca</u> { <u>AC</u> - lim	ects, and operati erational modes rictions on acce libration functior C_208}, nited manual ent	ons as referred ACC 202} and ss rights {ACC ns {ACC 206} a ry {ACR 201a},	<u>to in</u> d the related 203}, nd time adjustm and	
		chograph Card		3 <u>213}</u>	
	<mark>as r</mark>	equired by ACC	<u>201</u> .		
cument number	version	last change	author	status	page

document number	version	last change	author	status	page
1030-100-SEC-EN31	31	2017-01-13	Dr. Horst Kießling	APPR	51 of 121

FDP\_ACC.1/DAT Subset access control {ACC\_201}

Hierarchical to:	-
Dependencies:	FDP_ACF.1: is fulfilled by FDP_ACF.1/DAT
FDP_ACC.1.1/DAT	The TSF shall enforce the SFP DATA on subjects,
	objects, and operations as referred to in:
	- VU identification data: REQ075 (structure) {ACT 202}
	and REQ076 (once recorded) {ACC 204},
	- MS identification data: REQ079 (Manufacturing-ID) and
	REQ155 (pairing) {ACC 205},
	- Calibration Mode Data: REQ097 {ACC 207} and
	REQ100 {ACC 209},
	- Security Data: REQ080 (ACC 210),
	- MS Audit Records: {AUD 204} as required by ACC 201.

FDP\_ACC.1/SW-Upgrade Subset access control {ACC\_201}

Hierarchical to:	
<mark>Dependencies:</mark>	FDP_ACF.1: is fulfilled by FDP_ACF.1/SW-Upgrade
FDP_ACC.1.1/	The TSF shall enforce the <u>SFP SW_Upgrade</u> on
SW-Upgrade	updateable software components and User with identity
	WORKSHOP for updates of MC software components and
	MC-SW-parameters and SC software components.

FDP\_ACC.1/UDE Subset access control {ACT\_201, ACT\_203, ACT\_204}: REQ 109 and 109a

Hierarchical to:	-
Dependencies:	FDP_ACF.1: is fulfilled by FDP_ACF.1/UDE
FDP_ACC.1.1/U	The TSF shall enforce the SFP User Data Export on
DE	subjects, objects, and operations as required by REQ 109
	and 109a.

FDP\_ACC.1/IS Subset access control {ACR\_201, RLB\_205}

Hierarchical to:	-
Dependencies:	FDP_ACF.1: is fulfilled by FDP_ACF.1/IS
FDP_ACC.1.1/IS	The TSF shall enforce the SFP Input Sources on subjects,
	objects, and operations as required by ACR 201 (right input
	sources) and RLB 205 (no external executable code).

document number	version	last change	author	status	page
1030-100-SEC-EN31	31	2017-01-13	Dr. Horst Kießling	APPR	52 of 121

# 8.1.5.2 FDP\_ACF Access control functions

FDP\_ACF.1/FIL Security attribute based access control {ACR\_211}

Hierarchical to:	-
Dependencies:	FDP_ACC.1: is fulfilled by FDP_ACC.1/FIL
FDP_ACF.1.1/FIL	FMT_MSA.3: is fulfilled by FMT_MSA.3/FIL The TSF shall enforce the <u>File_Structure SFP</u> to objects based on the following: <u>the entire files structure of the TOE-</u> <u>application as required by {ACC_211}.</u>
FDP_ACF.1.2/FIL	The TSF shall enforce the following rules to determine if an operation among controlled subjects and controlled objects is allowed: <u>none</u> .
FDP_ACF.1.3/FIL	The TSF shall explicitly authorise access of subjects to objects based on the following additional rules: <u>none</u> .
FDP_ACF.1.4/FIL	The TSF shall explicitly deny access of subjects to objects based on the following additional rules as required by <u>{ACC 211}</u> .

FDP\_ACF.1/FUN Security attribute based access control {ACC\_202, ACC\_203, ACC\_206, ACC\_208, ACR\_201a, RLB\_213}

Hierarchical to:

\_

Dependencies:	FDP_ACC.1: is fulfilled by FDP_ACC.1/FUN
	FMT_MSA.3: is fulfilled by FMT_MSA.3/FUN
FDP_ACF.1.1/FUN	The TSF shall enforce the <u>SFP FUNCTION</u> to objects
	based on the following: subjects, objects, and their
	attributes as referred to in:
	- operational modes {ACC 202} and the related
	restrictions on access rights {ACC_203},
	<ul> <li>calibration functions {ACC 206} and time adjustment</li> </ul>
	<u>{ACC_208},</u>
	- limited manual entry {ACR_201a}, and
	<u>- Tachograph Card withdrawal {RLB_213}.</u>
FDP_ACF.1.2/FUN	The TSF shall enforce the following rules to determine if an operation among controlled subjects and controlled

- an operation among controlled subjects and controlled objects is allowed: <u>rules in {ACC\_202, ACC\_203, ACC\_203, ACC\_206, ACC\_208, ACR\_201a, RLB\_213}</u>.
- FDP\_ACF.1.3/FUN The TSF shall explicitly authorise access of subjects to objects based on the following additional rules: <u>none</u>.
- FDP\_ACF.1.4/FUN The TSF shall explicitly deny access of subjects to objects based on the following additional rules: <u>none</u>.

FDP\_ACF.1/DAT Security attribute based access control {ACC\_204, ACC\_205, ACC\_207, ACC\_209, ACC\_210, ACT\_202, AUD\_204}

document number	version	last change	author	status	page
1030-100-SEC-EN31	31	2017-01-13	Dr. Horst Kießling	APPR	53 of 121

Hierarchical to:	-
Dependencies:	FDP ACC.1: is fulfilled by FDP ACC.1/DAT
•	FMT_MSA.3: is fulfilled by FMT_MSA.3/DAT
FDP_ACF.1.1/DAT	The TSF shall enforce the <u>SFP DATA</u> to objects based on
	the following: <u>subjects, objects, and their attributes as</u>
	referred to in:
	- VU identification data: REQ075 (structure) {ACT_202}
	and REQ076 (once recorded) {ACC_204},
	- MS identification data: REQ079 (Manufacturing-ID) and
	REQ155 (pairing) {ACC_205},
	- Calibration Mode Data: REQ097 {ACC 207} and
	<u>REQ100 {ACC_209},</u>
	- Security Data: REQ080 {ACC_210},
	- MS Audit Records: {AUD_204}.
FDP_ACF.1.2/DAT	The TSF shall enforce the following rules to determine if
	an operation among controlled subjects and controlled
	objects is allowed: the access rules as required by
	<u>{ACC_204, ACC_205, ACC_207, ACC_209, ACC_210,</u>
	<u>ACT_202, AUD_204}</u> .
FDP_ACF.1.3/DAT	The TSF shall explicitly authorise access of subjects to objects based on the following additional rules: <u>none</u> .

FDP\_ACF.1.4/DAT The TSF shall explicitly deny access of subjects to objects based on the following additional rules: <u>none</u>.

FDP\_ACF.1/UDE Security attribute based access control {ACT\_201, ACT\_203, ACT\_204} (REQ109 and 109a)

Hierarchical to:	-
Dependencies:	FDP_ACC.1: is fulfilled by FDP_ACC.1/UDE
	FMT_MSA.3: is fulfilled by FMT_MSA.3/UDE
FDP_ACF.1.1/UDE	The TSF shall enforce the <u>SFP User Data Export</u> to
	objects based on the following: <u>subjects, objects, and</u>
	their attributes as required by REQ 109 and 109a.
FDP_ACF.1.2/UDE	The TSF shall enforce the following rules to determine if an operation among controlled subjects and controlled objects is allowed: <u>rules in REQ109 and 109a</u> .
FDP_ACF.1.3/UDE	The TSF shall explicitly authorise access of subjects to objects based on the following additional rules: <u>none</u> .
FDP_ACF.1.4/UDE	The TSF shall explicitly deny access of subjects to objects based on the following additional rules: <u>none</u> .

FDP\_ACF.1/IS Security attribute based access control {ACR\_201, RLB\_205}

Hierarchical to: -

document number	version	last change	author	status	page
1030-100-SEC-EN31	31	2017-01-13	Dr. Horst Kießling	APPR	54 of 121

INTELLIC

## Security Target EFAS-4.5

Dependencies:	FDP_ACC.1: is fulfilled by FDP_ACC.1/IS
	FMT_MSA.3: is fulfilled by FMT_MSA.3/IS
FDP_ACF.1.1/IS	The TSF shall enforce SFP Input Sources to objects based
	on the following: <u>subjects, objects, and their attributes as</u>
	required by ACR_201 (right input sources) and RLB_205 (no
	<u>external executable code).</u>
FDP_ACF.1.2/IS	The TSF shall enforce the following rules to determine if an
	operation among controlled subjects and controlled objects is allowed: <u>rules in {ACR_20125}</u> .
FDP_ACF.1.3/IS	The TSF shall explicitly authorise access of subjects to objects based on the following additional rules: <u>none</u> .
FDP_ACF.1.4/IS	The TSF shall explicitly deny access of subjects to objects based on the following additional rules <u>as required by</u> <u>{RLB 205}</u> .

# FDP\_ACF.1/SW-Upgrade Security attribute based access control

Hierarchical to:	-
Dependencies:	FDP_ACC.1: is fulfilled by FDP_ACC.1/SW-Upgrade FMT_MSA.3: not fulfilled but <b>justified</b> : For a SW update and a SW parameter update, the patch data are accepted only together with the corresponding credentials, which contain all information needed for verification. So, it is not necessary to initialise any static attributes.
FDP_ACF.1.1/SW-	The TSF shall enforce <u>SFP SW_Upgrade</u> to objects
Upgrade FDP_ACF.1.2/SW- Upgrade	based on the following: <u>updateable software components</u> and SW parameters may be exchanged if the integrity and the authenticity of the patch data is confirmed with <u>help of the update credentials</u> . The TSF shall enforce the following rules to determine if an operation among controlled subjects and controlled objects is allowed:
	- update of software components and SW parameters is only possible after workshop card authentication,
	<ul> <li><u>update of software components and SW parameters is</u> only possible if the integrity and the authenticity of the patch data were confirmed with help of the update credentials.</li> </ul>
FDP_ACF.1.3/SW- Upgrade	The TSF shall explicitly authorise access of subjects to objects based on the following additional rules: <u>none</u> .
FDP_ACF.1.4/SW- Upgrade	The TSF shall explicitly deny access of subjects to objects based on the following additional rules: <u>none</u> .

<sup>25</sup> Especially for MS and TC

document number	version	last change	author	status	page
1030-100-SEC-EN31	31	2017-01-13	Dr. Horst Kießling	APPR	55 of 121

### 8.1.5.3 FDP\_ETC Export from the TOE

FDP\_ETC.2 Export of user data with security attributes {ACT\_201, ACT\_203, ACT\_204, ACT\_207, AUD\_201, DEX\_205, DEX\_208} (REQ109 and 109a)

Hierarchical to: -

Dependencies: FDP_ETC.2.1	[FDP_ACC.1 or FDP_IFC.1]: is fulfilled by FDP_ACC.1/UDE The TSF shall enforce the <u>SFP_User_Data_Export</u> when exporting user data, controlled under the SFP(s), outside of the TOE.
FDP_ETC.2.2	The TSF shall export the user data with the user data's associated security attributes.
FDP_ETC.2.3	The TSF shall ensure that the security attributes, when exported outside the TOE, are unambiguously associated with the exported user data.
FDP_ETC.2.4	The TSF shall enforce the following rules when user data is exported from the TOE: <u>REQ110</u> , DEX 205, DEX 208.

#### 8.1.5.4 FDP\_ITC Import from outside of the TOE

FDP\_ITC.1 Import of user data without security attributes {ACR\_201}

Hierarchical to:	-
Dependencies:	[FDP_ACC.1 or FDP_IFC.1]: is fulfilled by FDP_ACC.1/IS
FDP_ITC.1.1	FMT_MSA.3: is fulfilled by FMT_MSA.3/IS The TSF shall enforce the <u>SFP Input Sources</u> when importing user data, controlled under the SFP, from outside of the TOE.
FDP_ITC.1.2	The TSF shall ignore any security attributes associated with the user data when imported from outside the TOE.
FDP_ITC.1.3	The TSF shall enforce the following rules when importing user data controlled under the SFP from outside the TOE: <u>as</u> required by {ACR 201} for recording equipment calibration parameters and user's inputs.

FDP\_ITC.2/IS Import of user data with security attributes {ACR\_201, RLB\_205, DEX\_201, DEX\_202, DEX\_203, DEX\_204}

Hierarchical to:	-			
Dependencies:	[FDP_ACC.1 or FDP_ [FTP_ITC.1 or FTP_T Indeed, trusted chann established. Since the a higher abstraction le	RP.1]: not fulfille els VU<->MS and component FT	ed, but <b>justified</b> nd VU<->TC wil P_ITC.1 represe	: I be ents just
umant number	version last change	outhor	ototuo	2000

document number	version	last change	author	status	page
1030-100-SEC-EN31	31	2017-01-13	Dr. Horst Kießling	APPR	56 of 121

property and does not define any additional properties comparing to {FDP\_ITC.2/IS + FDP\_ETC.2 + FIA\_UAU.1/TC (and /MS)}, it can be dispensed with this dependency in the current context of the PP.

INTELLIC

FPT TDC.1: is fulfilled by FPT TDC.1/IS

- FDP\_ITC.2.1/IS The TSF shall enforce the <u>SFP Input Sources</u> when importing user data, controlled under the SFP, from outside of the TOE.
- FDP\_ITC.2.2/IS The TSF shall use the security attributes associated with the imported user data.
- FDP\_ITC.2.3/IS The TSF shall ensure that the protocol used provides for the unambiguous association between the security attributes and the user data received.
- FDP\_ITC.2.4/IS The TSF shall ensure that interpretation of the security attributes of the imported user data is as intended by the source of the user data.
- FDP\_ITC.2.5/IS The TSF shall enforce the following rules when importing user data controlled under the SFP from outside the TOE <u>as</u> required by:

- [ISO16844] for the Motion Sensor {ACR\_201, DEX\_201},

- DEX\_202 (audit record and continue to use imported data),

- [CSM] for the Tachograph Cards {ACR 201, DEX 203},
- DEX\_204 (audit record and not using of the data),
- RLB 205 (no executable code from external sources).
- FDP\_ITC.2/SW-Upgrade Import of user data<sup>26</sup> with security attributes

Hierarchical to:	-
Dependencies:	[FDP_ACC.1 or FDP_IFC.1]: is fulfilled by FDP_ACC.1/SW-
	<mark>Upgrade</mark>
	[FTP_ITC.1 or FTP_TRP.1]: not fulfilled, but <b>justified</b> :
	For a SW update and SW parameter update, the patch data
	are accepted only together with the corresponding
	credentials, which contain all information needed for
	verification. So, it is not necessary to establish trusted
	channel or trusted path.
	FPT_TDC.1: is fulfilled by FPT_TDC.1/SW-Upgrade
	FFT_TDC.T. IS fullilled by FFT_TDC. 1/3W-Opgrade
FDP_ITC.2.1/S W-Upgrade	The TSF shall enforce the <u>SFP SW_Upgrade</u> when importing user data, controlled under the SFP, from outside of the TOE.
FDP_ITC.2.2/S W-Upgrade	The TSF shall use the security attributes associated with the imported user data.

<sup>&</sup>lt;sup>26</sup> User data means here patch data as well as credentials material needed for software updates

document number	version	last change	author	status	page
1030-100-SEC-EN31	31	2017-01-13	Dr. Horst Kießling	APPR	57 of 121

INTELLIC

FDP_ITC.2.3/S W-Upgrade	The TSF shall ensure that the protocol used provides for the unambiguous association between the security attributes and the user data received.
FDP_ITC.2.4/S W-Upgrade	The TSF shall ensure that interpretation of the security attributes of the imported user data is as intended by the source of the user data.
FDP_ITC.2.5/S W-Upgrade	The TSF shall enforce the following rules when importing user data controlled under the SFP from outside the TOE: update of the indicated software components and SW parameters only if the integrity and the authenticity of the patch data is confirmed with help of the update credentials.

# 8.1.5.5 FDP\_RIP Residual information protection

FDP\_RIP.1 Subset residual information protection {REU\_201}

Hierarchical to: Dependencies: FDP_RIP.1.1	of a <b>t</b> e	SF shall ensure that any previous information content <b>emporarily stored</b> resource is made unavailable upon ocation of the resource to the following objects:
	a)	Km <sub>wc</sub> : workshop card part of the motion sensor master key (at most by the end of the calibration phase);
	b)	Km: motion sensor master key (at most by the end of the calibration phase);
	c)	KID: motion sensor identification key (at most by the end of the calibration phase);
	d)	K <sub>P</sub> : motion sensor pairing key (at most by the end of the calibration phase);
	e)	K <sub>SM</sub> : session key between motion sensor and vehicle unit (when its temporarily stored value shall not be used any more);
	f)	K <sub>ST</sub> : session key between tachograph cards and vehicle unit (by closing a card communication session);
	g)	EQT <sub>i</sub> .SK: equipment private key (when its temporarily stored value shall not be used any more);
	h)	Kmvu: VU part of the motion sensor master key (when its temporarily stored value shall not be used any more);
	i)	PIN: the verification value of the workshop card PIN temporarily stored in the TOE during its calibration (at most by the end of the calibration phase);

document number	version	last change	author	status	page
1030-100-SEC-EN31	31	2017-01-13	Dr. Horst Kießling	APPR	58 of 121

 j) <u>SW-Update Keys - K<sub>Firmware</sub>-SC and K<sub>Firmware</sub>-MC</u> (when the temporarily stored values shall not be used any more, at most by the end of the software update).

The component FDP\_RIP.1 concerns in this ST only the temporarily stored (e.g. in RAM) instantiations of objects in question. In contrast, the component FCS\_CKM.4 relates to any instantiation of cryptographic keys independent of whether it is of *temporary* or *permanent* nature. Making the permanently stored instantiations of EQT<sub>j</sub>.SK and of the part of the Master key Km<sub>vu</sub> unavailable at decommissioning the TOE is a matter of the related organisational policy.

The functional family FDP\_RIP possesses such a general character, so that it is applicable not only to user data (as assumed by the class FDP), but also to TSF-data; in this respect it is similar to the functional family FPT\_EMS. Applied to cryptographic keys, FDP\_RIP.1 requires a certain quality metric ('any previous information content of a resource is made unavailable') for key's destruction in addition to FCS\_CKM.4 that merely requires a fact of key destruction according to a method/standard.

#### 8.1.5.6 FDP\_SDI Stored data integrity

FDP\_SDI.2 Stored data integrity monitoring and action {ACR\_204, ACR\_205}

Hierarchical to:	-
Dependencies:	-
FDP_SDI.2.1	The TSF shall monitor user data stored in <b>the TOE's data</b> <b>memory</b> containers controlled by the TSF for integrity errors on all objects, based on the following attributes: [assignment: user data attributes].
FDP_SDI.2.2	Upon detection of a data integrity error, the TSF shall generate an audit record.

The context for the current SFR is built by the related requirements ACR\_204, ACR\_205 (sec. 4.6.3 of [GST] 'Stored data integrity'). This context gives a clue for interpretation that it is not a matter of temporarily, but of permanently stored user data<sup>27</sup>.

#### 8.1.6 Class FIA Identification and Authentication

#### 8.1.6.1 FIA\_AFL Authentication failures

FIA\_AFL.1/MS Authentication failure handling {UIA\_206}

Hierarchical to:	-
Dependencies:	FIA_UAU.1: is fulfilled by FIA_UAU.2//MS
FIA_AFL.1.1/MS	The TSF shall detect when 20 unsuccessful authentication
	attempts occur related to motion sensor authentication.

<sup>&</sup>lt;sup>27</sup> see definition in glossary

document number	version	last change	author	status	page
1030-100-SEC-EN31	31	2017-01-13	Dr. Horst Kießling	APPR	59 of 121

-INTELLIC

#### Security Target EFAS-4.5

FIA_AFL.1.2/MS	When the defined number of unsuccessful authentication
	attempts has been <u>surpassed</u> , the TSF shall

- generate an audit record of the event,
- warn the user,
- <u>continue to accept and use non secured motion data</u> <u>sent by the motion sensor.</u>

FIA\_AFL.1/TC Authentication failure handling {UIA\_214}

Hierarchical to:	-
Dependencies:	FIA_UAU.1: is fulfilled by FIA_UAU.1/TC
FIA_AFL.1.1/TC	The TSF shall detect when <u>5</u> unsuccessful authentication attempts occur related to <u>tachograph card authentication</u> .
FIA_AFL.1.2/TC	<ul> <li>When the defined number of unsuccessful authentication attempts has been <u>surpassed</u>, the TSF shall</li> <li><u>generate an audit record of the event</u>,</li> <li><u>warn the user</u>,</li> <li><u>assume the user as Unknown User and the card as non</u></li> </ul>

valid<sup>28</sup> (definition (z) and REQ007).

FIA AFL.1/Remote Authentication failure handling {UIA 214, UIA 220}

Hierarchical to:	•
Dependencies:	FIA_UAU.1: is fulfilled by FIA_UAU.1/TC
FIA_AFL.1.1/Re mote	The TSF shall detect when <u>5</u> unsuccessful authentication attempts occur related to <u>tachograph card authentication</u> .
FIA_AFL.1.2/Re	When the defined number of unsuccessful authentication
mote	attempts has been <u>surpassed</u> , the TSF shall
	- <u>generate an audit record of the event.</u>
	- <u>warn the user,</u>
	<u>assume the user as Unknown User and the card as non</u>
	valid <sup>29</sup> (definition (z) and REQ007).
	warn the remote station about having 5 unsuccessful
	authentication attempts.

#### 8.1.6.2 FIA\_ATD User attribute definition

FIA\_ATD.1//TC User attribute definition {UIA\_208}

Hierarchical to: Dependencies: FIA\_ATD.1.1//T The TSF shall maintain the following list of security attributes belonging to individual users: as defined in {UIA 208,

<sup>&</sup>lt;sup>29</sup> is commensurate with 'Unknown equipment' in the current PP

document number	version	last change	author	status	page
1030-100-SEC-EN31	31	2017-01-13	Dr. Horst Kießling	APPR	60 of 121

<sup>&</sup>lt;sup>28</sup> is commensurate with 'Unknown equipment' in the current PP

C <u>UIA 216</u>}.

#### 8.1.6.3 FIA\_UAU User authentication

FIA\_UAU.1/TC Timing of authentication {UIA\_209} and {UIA\_217}

actions on behalf of that user.

Hierarchical to:	-
Dependencies:	FIA_UID.1: is fulfilled by FIA_UID.2/TC
FIA_UAU.1.1/TC	The TSF shall allow (i) TC identification as required by FIA UID.2.1/TC and (ii) reading out audit records as required
	by FAU SAR.1 on behalf of the user to be performed before the user is authenticated <sup><math>30</math></sup> .
FIA_UAU.1.2/TC	The TSF shall require each user to be successfully authenticated before allowing any other TSF-mediated

FIA\_UAU.1/PIN Timing of authentication {UIA\_212}

Hierarchical to:	-
Dependencies:	FIA_UID.1: is fulfilled by FIA_UID.2/TC <sup>31</sup>
FIA_UAU.1.1/PI	The TSF shall allow (i) TC (Workshop Card) identification as
Ν	required by FIA UID.2.1/TC and (ii) reading out audit records
	as required by FAU_SAR.1 on behalf of the user to be per- formed before the user is authenticated <sup>32</sup> .
FIA_UAU.1.2/PI N	The TSF shall require each user to be successfully authenticated before allowing any other TSF-mediated actions on behalf of that user.

FIA\_UAU.2//MS User authentication before any action {UIA\_203}<sup>33</sup>.

Hierarchical to:	FIA_UAU.1
Dependencies:	FIA_UID.1: is fulfilled by FIA_UID.2/MS
FIA_UAU.2.1//M	The TSF shall require each user to be successfully
S	authenticated before allowing any other TSF-mediated

<sup>&</sup>lt;sup>30</sup> According to CSM\_20 in [CSM] the TC identification (certificate exchange) is to perform strictly before the mutual authentication between the VU and the TC.

<sup>&</sup>lt;sup>33</sup> Though MS identification happens <u>before</u> the MS authentication, they will be done within same command (80 or 11); hence, it is also plausible to choose here the functional component FIA\_UAU.2.

document number	version	last change	author	status	page
1030-100-SEC-EN31	31	2017-01-13	Dr. Horst Kießling	APPR	61 of 121

<sup>&</sup>lt;sup>31</sup> the PIN-based authentication is applicable for the workshop cards, whose identification is ruled by FIA\_UID.2/TC

<sup>&</sup>lt;sup>32</sup> According to CSM\_20 in [CSM] the TC identification (certificate exchange) is to perform strictly before the PIN authentication of the Workshop Card.

actions on behalf of that user.

FIA\_UAU.3/MS Unforgeable authentication {UIA\_205}.

Hierarchical to:	-
Dependencies:	-
FIA_UAU.3.1/M S	The TSF shall <u>detect and prevent</u> use of authentication data that has been forged by any user of the TSF.
FIA_UAU.3.2/M S	The TSF shall <u>detect and prevent</u> use of authentication data that has been copied from any other user of the TSF.

FIA\_UAU.3/TC Unforgeable authentication {UIA\_213} and {UIA\_219}.

Hierarchical to:	-
Dependencies:	-
FIA_UAU.3.1/TC	The TSF shall <u>detect and prevent</u> use of authentication data that has been forged by any user of the TSF.
FIA_UAU.3.2/TC	The TSF shall <u>detect and prevent</u> use of authentication data that has been copied from any other user of the TSF.

FIA\_UAU.5//TC Multiple authentication mechanisms {UIA\_211} and {UIA\_218}.

Hierarchical to:	-
Dependencies:	-
FIA_UAU.5.1//T C	The TSF shall provide <u>multiple authentication mechanisms</u> <u>according to CSM_20 in [CSM]</u> to support user authentication.
FIA_UAU.5.2//T C	The TSF shall authenticate any user's claimed identity according to the <u>CSM_20 in [CSM]</u> .

FIA\_UAU.6/MS Re-authenticating {UIA\_204}.

Hierarchical to:-Dependencies:-FIA\_UAU.6.1/MThe TSF shall re-authenticate the user under the conditions:<br/>more frequently than once per hour, cf. UIA 204 in [GST].

FIA\_UAU.6/TC Re-authenticating {UIA\_210}.

document number	version	last change	author	status	page
1030-100-SEC-EN31	31	2017-01-13	Dr. Horst Kießling	APPR	62 of 121

Hierarchical to: Dependencies: FIA\_UAU.6.1/TC The TSF shall re-authenticate the user under the conditions: more frequently than once per day, cf. UIA 210 in [GST].

#### 8.1.6.4 FIA\_UID User identification

FIA\_UID.2/MS User identification before any action {UIA\_201}

Hierarchical to:	FIA_UID.1
Dependencies:	-
FIA_UID.2.1/MS	The TSF shall require each user to be successfully identified before allowing any other TSF-mediated actions on behalf of that user.

FIA\_UID.2/TC User identification before any action {UIA\_207} and {UIA\_215}

Hierarchical to:	FIA_UID.1
Dependencies:	-
FIA_UID.2.1/TC	The TSF shall require each user to be successfully identified before allowing any other TSF-mediated actions on behalf of that user.

#### 8.1.7 Class FPR Privacy

#### 8.1.7.1 FPR\_UNO Unobservability

FPR\_UNO.1 Unobservability {RLB\_204 for leaked data}

Hierarchical to: -

Dependencies:

FPR\_UNO.1.1 The TSF shall ensure that <u>all users</u> are unable to observe the cryptographic operations <u>as required by FCS\_COP.1/AES</u>, FCS\_COP.1/TDES and FCS\_COP.1/RSA on <u>cryptographic</u> keys being to keep secret (as listed in FCS\_CKM.3 excepting <u>EUR.PK</u>) by the TSF [assignment: *list\_of\_protected\_users* and/or subjects].

'To observe the cryptographic operations' means here 'using any TOE external interface in order to gain the values of cryptographic keys which shall be kept secret'.

#### 8.1.8 Class FPT Protection of the TSF

#### 8.1.8.1 FPT\_FLS Fail secure

FPT\_FLS.1 Failure with preservation of secure state

document number	version	last change	author	status	page
1030-100-SEC-EN31	31	2017-01-13	Dr. Horst Kießling	APPR	63 of 121

Hierarchical to:	-
Dependencies:	-
FPT_FLS.1.1	The TSF shall preserve a secure state when the following types of failures occur: as specified in {RLB 203, RLB 210,
	<u>RLB_211}</u> .

#### 8.1.8.2 FPT\_PHP TSF physical protection

FPT\_PHP.2//Power\_Deviation Notification of physical attack {RLB\_209}

Hierarchical to:	FPT_PHP.1
Dependencies:	FMT_MOF.1: not fulfilled, but <b>justified:</b> It is a matter of RLB_209: this function (detection of deviation) must not be deactivated by anybody. But FMT_MOF.1 is formulated in a not applicable way for RLB_209
FPT_PHP.2.1//P ower_Deviation	The TSF shall provide unambiguous detection of physical tampering that might compromise the TSF.
FPT_PHP.2.2//P ower_Deviation	The TSF shall provide the capability to determine whether physical tampering with the TSF's devices or TSF's elements has occurred.
FPT_PHP.2.3//P ower_Deviation	For <u>the devices/elements for which active detection is</u> <u>required in {RLB_209}</u> , the TSF shall monitor the devices and elements and notify <u>the user and audit record generation</u> when physical tampering with the TSF's devices or TSF's elements has occurred.

FPT\_PHP.3 Resistance to physical attack {RLB\_204 for stored data}

Hierarchical to: -Dependencies: -

FPT\_PHP.3.1 The TSF shall resist <u>physical tampering attacks</u> to the <u>TOE</u> <u>security enforcing part of the software in the field after the</u> <u>TOE activation</u> by responding automatically such that the SFRs are always enforced.

#### 8.1.8.3 FPT\_STM Time stamps

FPT\_STM.1 Reliable time stamps {ACR\_201}

Hierarchical to:-Dependencies:-FPT\_STM.1.1The TSF shall be able to provide reliable time stamps.

document number	version	last change	author	status	page
1030-100-SEC-EN31	31	2017-01-13	Dr. Horst Kießling	APPR	64 of 121

This requirement is the matter of the VU's real time clock.

#### 8.1.8.4 FPT\_TDC Inter-TSF TSF Data Consistency

FPT\_TDC.1/IS Inter-TSF basic TSF data consistency {ACR\_201}

Hierarchical to:

Dependencies: -

- FPT\_TDC.1.1/IS The TSF shall provide the capability to consistently interpret secure messaging attributes as defined by [ISO16844] for the Motion Sensor and by [CSM] for the Tachograph Cards when shared between the TSF and another trusted IT product.
- FPT\_TDC.1.2/IS The TSF shall use <u>the interpretation rules (communication</u> protocols) as defined by [ISO16844] for the Motion Sensor and by [CSM] for the Tachograph Cards when interpreting the TSF data from another trusted IT product.

FPT\_TDC.1/SW-Upgrade Inter-TSF basic TSF data consistency

Hierarchical to:	•
Dependencies:	•
FPT_TDC.1.1/S	The TSF shall provide the capability to consistently interprete
W-Upgrade	SW upgrade patch data and update credentials and MC-SW-
	parameter update data and update credentials when shared
	between the TSF and another trusted IT product.
FPT_TDC.1.2/S	The TSF shall use the credentials which belong to software
W-Upgrade	component or MC-SW- parameter update data and particular
	VU when interpreting the TSF data from another trusted IT
	product.

#### 8.1.8.5 FPT\_TST TSF self test

FPT\_TST.1 TSF testing {RLB\_202}

Hierarchical to:	-
Dependencies:	-
FPT_TST.1.1	The TSF shall run a suite of self tests <u>during initial start-up</u> , <u>periodically during normal operation</u> to demonstrate the <b>integrity of security data and the integrity of stored executable code (if not in ROM)</b> the correct operation of [selection: [assignment: parts of TSF], the TSF].
	The TCC shall provide outborized upper with the conshility to

- FPT\_TST.1.2 The TSF shall provide authorised users with the capability to verify the integrity of <u>security data</u>.
- FPT\_TST.1.3 The TSF shall provide authorised users with the capability to

document number	version	last change	author	status	page
1030-100-SEC-EN31	31	2017-01-13	Dr. Horst Kießling	APPR	65 of 121

verify the integrity of stored TSF executable code.

#### 8.1.9 Class FRU Resource Utilisation

#### 8.1.9.1 FRU\_PRS Priority of service

FRU\_PRS.1 Limited priority of service {RLB\_212}

Hierarchical to:	-
Dependencies:	-
FRU_PRS.1.1	The TSF shall assign a priority to each subject in the TSF.
FRU_PRS.1.2	The TSF shall ensure that each access to <u>functions and data</u>
	covered by the current set of SFRs shall be mediated on the
	basis of the subjects' assigned priority.

#### 8.1.10 Class FMT Security Management

\_

#### 8.1.10.1 FMT\_MSA Management of security attributes

FMT\_MSA.1 Management of security attributes {UIA\_208}

Hierarchical to:

by FDP_ACC.1/FUN
1//TC
<mark>/PP</mark>
CTION to restrict the
attributes <u>User Group,</u>

FMT\_MSA.3/FUN Static attribute initialisation

Hierarchical to:	-
Dependencies:	FMT_MSA.1: is fulfilled by FMT_MSA.1
FMT_MSA.3.1/F UN	FMT_SMR.1: is fulfilled by FMT_SMR.1//TC The TSF shall enforce the <u>SFP FUNCTION</u> to provide <u>restrictive</u> default values for security attributes that are used to enforce the SFP.
FMT_MSA.3.2/F UN	The TSF shall allow <u>nobody</u> to specify alternative initial values to override the default values when an object or information is created.

FMT\_MSA.3/FIL Static attribute initialisation

<sup>&</sup>lt;sup>34</sup> see definition of the role 'User' in Table 3 above.

document number	version	last change	author	status	page
1030-100-SEC-EN31	31	2017-01-13	Dr. Horst Kießling	APPR	66 of 121



Hierarchical to:	-
Dependencies:	FMT_MSA.1: is fulfilled by FMT_MSA.1
	FMT_SMR.1: is fulfilled by FMT_SMR.1//TC
FMT_MSA.3.1/FI	The TSF shall enforce the File Structure SFP to provide
L	restrictive default values for security attributes that are used
	to enforce the SFP.
FMT_MSA.3.2/FI L	The TSF shall allow <u>nobody</u> to specify alternative initial values to override the default values when an object or information is created.

FMT\_MSA.3/DAT Static attribute initialisation

Hierarchical to:	-
Dependencies:	FMT_MSA.1: is fulfilled by FMT_MSA.1 FMT_SMR.1: is fulfilled by FMT_SMR.1//TC
FMT_MSA.3.1/D AT	The TSF shall enforce the <u>SFP DATA</u> to provide <u>restrictive</u> default values for security attributes that are used to enforce the SFP.
FMT_MSA.3.2/D AT	The TSF shall allow <u>nobody</u> to specify alternative initial values to override the default values when an object or information is created.

FMT\_MSA.3/UDE Static attribute initialisation

Hierarchical to:	-
Dependencies:	FMT_MSA.1: is fulfilled by FMT_MSA.1 FMT_SMR.1: is fulfilled by FMT_SMR.1//TC
FMT_MSA.3.1/U DE	The TSF shall enforce the <u>SFP User Data Export</u> to provide <u>restrictive</u> default values for security attributes that are used to enforce the SFP.
FMT_MSA.3.2/U DE	The TSF shall allow <u>nobody</u> to specify alternative initial values to override the default values when an object or information is created.

FMT\_MSA.3/IS Static attribute initialisation

Hierarchical to:	-						
Dependencies:	FMT_MSA.1: is fulfilled by FMT_MSA.1						
	FMT_SMR.1: is fulfilled by FMT_SMR.1//TC						
	The TSF shall enforce the <u>SFP Input_Sources</u> to provide						
S	restrictive default values for security attributes that are used						
	to enfo	orce the SFP.					
FMT_MSA.3.2/I	The T	SF shall allow	/ <u>nobody</u> to sp	pecify alternativ	e initial		
document number	version	last change	author	status	page		
1030-100-SEC-EN31	31	2017-01-13	Dr. Horst Kießling	APPR	67 of 121		

S values to override the default values when an object or information is created.

#### 8.1.10.2 FMT\_MOF Management of functions in TSF

FMT\_MOF.1 Management of security functions behaviour {RLB\_201}

Hierarchical to:	-
Dependencies:	FMT_SMR.1: is fulfilled by FMT_SMR.1//TC
	FMT_SMF.1: is fulfilled by FMT_SMF.1/PP
FMT_MOF.1.1	The TSF shall restrict the ability to enable the functions
	<u>specified in {RLB_201}</u> to <u>nobody</u> .

#### 8.1.10.3 FMT\_SMF Specification of Management Functions

FMT\_SMF.1/PP Specification of Management Functions {UIA\_208}

Hierarchical to:	-								
Dependencies:	-								
FMT_SMF.1.1 <mark>/P</mark>	The	TSF	shall	be	capable	of	performing	the	following
P	mana	ageme	ent fun	oction	ns: <u>all op</u>	erat	ions being a	allowe	ed only in
	the calibration mode as specified in REQ010.								

#### FMT\_SMF.1/SW-Upgrade Specification of Management Functions

Hierarchical to:	-
Dependencies:	•
FMT_SMF.1.1/S	The TSF shall be capable of performing the following
W-Upgrade	management functions: update of updateable software
	components and MC-SW-parameters if the rights and
	conditions are fulfilled as specified in FDP ACC.1/SW-
	Upgrade and FDP_ACF.1/SW-Upgrade.

#### 8.1.10.4 FMT\_SMR Security management roles

FMT\_SMR.1//TC Security roles {UIA\_208}

Hierarchical to:	-
Dependencies:	FIA_UID.1: is fulfilled by FIA_UID.2/TC
FMT_SMR.1.1// TC	The TSF shall maintain the roles as defined in {UIA_208} as User Groups:

DRIVER (driver card),

CONTROLLER (control card),

document number	version	last change	author	status	page
1030-100-SEC-EN31	31	2017-01-13	Dr. Horst Kießling	APPR	68 of 121

- INTELLIC
- WORKSHOP (workshop card),
- COMPANY (company card),
- UNKNOWN (no card inserted),
- Motion Sensor,
  - Unknown equipment.

FMT\_SMR.1.2// The TSF shall be able to associate users with roles. TC

## 8.2 Security Assurance Requirements

The security assurance requirements are as derived in BSI-CC-PP-0057 (see [PPT] section 6.2).

The European Regulation [EU] requires for a vehicle unit the assurance level ITSEC E3, high as specified in [GST], chap. 6 and 7.

JIL [JIL] defines an assurance package called E3hAP declaring assurance equivalence between the assurance level E3 of an ITSEC certification and the assurance level of the package E3hAP within a Common Criteria (ver. 2.1) certification (in conjunction with the Digital Tachograph System).

The current official CCMB version of Common Criteria is Version 3.1, Revision 3. This version defines in its part 3 assurance requirements components partially differing from the respective requirements of CC v2.x.

The CC community acts on the presumption that the assurance components of CCv3.1 and CCv2.x are equivalent to each other.

Due to this fact, the ST includes the appropriate assurance package **E3hCC31\_AP** compiled and defined in the PP [PPT] as shown below (validity of this proposal is confined to the Digital Tachograph System):

Assurance Classes	Assurance Family	E3hCC31_AP (based on EAL4)
Development	ADV_ARC	1
	ADV_FSP	4
	ADV_IMP	1
	ADV_INT	-
	ADV_TDS	3
	ADV_SPM	-
Guidance Documents	AGD_OPE	1
	AGD_PRE	1
Life Cycle Support	ALC_CMC	4
	ALC_CMS	4
	ALC_DVS	1
	ALC_TAT	1

document number	version	last change	author	status	page
1030-100-SEC-EN31	31	2017-01-13	Dr. Horst Kießling	APPR	69 of 121

Assurance Classes	Assurance Family	E3hCC31_AP (based on EAL4)
	ALC_DEL	1
	ALC_FLR	-
	ALC_LCD	1
Security Target evaluation	ASE	standard approach for EAL4
Tests	ATE_COV	2
	ATE_DPT	2
	ATE_FUN	1
	ATE_IND	2
AVA Vulnerability Assessment	AVA_VAN	5

The assurance package E3hCC31 AP represents the standard assurance package EAL4 augmented by the assurance components ATE DPT.2 and AVA VAN.5.

The requirement {RLB 215} is covered by ADV ARC (security domain separation); the requirement {RLB 204} is partially covered by ADV ARC (self-protection).

#### 8.3 **Security Requirements Rationale**

#### 8.3.1 Security Functional Requirements Rationale

The SFR rationale is taken from BSI-CC-PP-0057 ([PPT] sections 6.3.1, 6.3.2 and 6.3.4) and enhanced by necessary rationale for SW upgrade and remote download.

	Audit data generation				O.Accountability	O.Audit	O.Authentication	O.Integrity	O.Output	O.Processing	O.Reliability	O.Secured_Data_Excha	O.Software_Analysis	O.Software_Upgrade	
FAU_GEN.1	Audit data generation				X	X									
FAU_SAR.1	Audit review				X	X									
FAU_STG.1	Protected audit trail storage				x	x		x							
FAU_STG.4	Preventi	on of auc	lit data loss		X	X									
FCO_NRO.1	Selective	e proof of	forigin						Х			Х			
FCS_CKM.1	Cryptogr	aphic ke	y generation									Х			
FCS_CKM.2	Cryptogr	aphic ke	y distribution									Х			
FCS_CKM.3	Cryptogr	aphic ke	y access									Х			
FCS_CKM.4	Cryptogr	aphic ke	y destruction									х			
FCS_COP.1/TDES	Cryptogr	aphic op	eration									X			
FCS_COP.1/AES	Cryptographic operation													х	
FCS_COP.1/RSA	Cryptographic operation										х				
													I		
document number		version	last change	author					status				page		
1030-100-SEC-EN31		31	2017-01-13	Dr. Horst Kießling APPI			APPR 70 of 121								

# INTELLIC

		O.Access	O.Accountability	O.Audit	O.Authentication	O.Integrity	O.Output	O.Processing	O.Reliability	O.Secured_Data_Excha	O.Software_Analysis	O.Software_Upgrade
FCS_COP.1/SHA- 256	Cryptographic operation											x
FDP_ACC.1/FIL	Subset access control	x										
FDP_ACC.1/FUN	Subset access control	X						х	х	х	х	
FDP_ACC.1/DAT	Subset access control	x										
FDP_ACC.1/UDE	Subset access control	x										
FDP_ACC.1/IS	Subset access control	x						х	Х			
FDP_ACC.1/SW- Upgrade	Subset access control	x							X			X
FDP_ACF.1/FIL	Security attribute based access control	x										
FDP_ACF.1/FUN	Security attribute based access control	x				L	L	x	X	x	x	
FDP_ACF.1/DAT	Security attribute based access control	x								<u> </u>		
FDP_ACF.1/UDE	Security attribute based access control	x										
FDP_ACF.1/IS	Security attribute based access control	x						X	X			
FDP_ACF.1/SW- Upgrade	Security attribute based access control	x							X			x
FDP_ETC.2	Export of user data with		х			х	х			Х		
FDP_ITC.1	security attributes Import of user data without							x	x			
FDP_ITC.2/IS	security attributes Import of user data with security							x	x	x		
FDP_ITC.2/SW-	attributes Import of user data with security								X			x
Upgrade FDP_RIP.1	attributes Subset residual information	x						X	X			
FDP_SDI.2	protection Stored data integrity monitoring			X		x	x		X			
FIA_AFL.1/MS	and action Authentication failure handling											
FIA_AFL.1/MS	Authentication failure handling			X	X				X			
FIA_AFL.1/TC FIA_AFL.1/Remote	Authentication failure handling			X	X				X			
FIA_ATD.1//TC	User attribute definition			X	X				X	v		
FIA_UAU.1/TC	Timing of authentication			X	v					X		
FIA_UAU.1/PIN	Timing of authentication				X X					X		
FIA_UAU.2//MS	User authentication before any action				X					x		
FIA_UAU.3/MS	Unforgeable authentication	-			x							
FIA_UAU.3/TC	Unforgeable authentication				X							
 FIA_UAU.5//TC	Multiple authentication mechanisms	x			X					х		
 FIA_UAU.6/MS	Re-authenticating	<u> </u>			x					X		
FIA_UAU.6/TC	Re-authenticating				x					X		
FIA_UID.2/MS	User identification before any action	x	x	x	X	L	L	L		X	L	
FIA_UID.2/TC	User identification before any	х	x	x	x					x		
document number 1030-100-SEC-EN31	version         last change           31         2017-01-13	Dr	au . Hors	thor t Kief	Sling			tatus PPR			pag 71 of	

# INTELLIC

# Security Target EFAS-4.5

		O.Access	O.Accountability	O.Audit	O.Authentication	O.Integrity	O.Output	O.Processing	O.Reliability	O.Secured_Data_Excha	O.Software_Analysis	O.Software_Upgrade
	action											
FMT_MSA.1	Management of security attributes	X								X		
FMT_MSA.3/FUN	Static attribute initialisation	X						X	X	X	X	
FMT_MSA.3/FIL	Static attribute initialisation	X										
FMT_MSA.3/DAT	Static attribute initialisation	x										
FMT_MSA.3/IS	Static attribute initialisation <b>x</b>							Х	X			
FMT_MSA.3/UDE	Static attribute initialisation											
FMT_MOF.1	Management of security functions	X							X			
FMT_SMF.1/PP	Specification of Management Functions	x								X		
FMT_SMF.1/SW- Upgrade	Specification of Management Functions											x
FMT_SMR.1//TC	Security roles	X								X		
FPR_UNO.1	Unobservability	X					Х	Х	Х		Х	
FPT_FLS.1	Failure with preservation of secure state.			X					X			
FPT_PHP.2//Power _Deviation	Notification of physical attack								X			
FPT_PHP.3	Resistance to physical attack						Х	Х	X		Х	
FPT_STM.1	Reliable time stamps		Х	Х				Х	Х			
FPT_TDC.1/IS	Inter-TSF basic TSF data consistency							X	X			
FPT_TDC.1/SW- Upgrade	Inter-TSF basic TSF data consistency								X			x
FPT_TST.1	TSF testing			Х					Х			
FRU_PRS.1	Limited priority of service								х			

Table 7: Coverage of Security Objectives for the TOE by SFR

document number	version	last change	author	status	page
1030-100-SEC-EN31	31	2017-01-13	Dr. Horst Kießling	APPR	72 of 121

A detailed justification required for *suitability* of most of the aforementioned security functional requirements to achieve the security objectives is given in [PPT] section 6.3.1 in the table "Suitability of the SFRs". The following table argues for the suitability of all SFRs and particularly marks those which are not already covered by the table "Suitability of the SFRs" in [PPT] section 6.3.1.

security objectives	Se	curity functional requirement
O.Access	FDP_ACC.1/FIL	File structure SFP on application and data files structure
	FDP_ACC.1/FUN	SFP FUNCTION on the functions of the TOE
	FDP_ACC.1/DAT	SFP DATA on user data of the TOE
	FDP_ACC.1/UDE	SFP User_Data_Export for the export of user data
	FDP_ACC.1/IS	SFP Input Sources to ensure the right input sources
	FDP_ACC.1/SW- Upgrade	Ensure the rights for software updates
	FDP_ACF.1/FIL	Entire files structure of the TOE-application
	FDP_ACF.1/FUN	Defines security attributes for SFP FUNCTION according to the modes of operation
	FDP_ACF.1/DAT	Defines security attributes for SFP DATA on user
	FDP_ACF.1/UDE	Defines security attributes for SFP User_Data_Export
	FDP_ACF.1/IS	Defines security attributes for SFP Input Sources.
	FDP_ACF.1/SW- Upgrade	Ensure the conditions for software updates
	FDP_RIP.1	Any previous information content of a resource is made unavailable upon allocation or deallocation of resource
	FIA_UAU.5//TC	Multiple authentication mechanisms according to CSM_20 in [CSM] to support user authentication.
	FIA_UID.2/MS	A motion sensor is successfully identified before allowing any other action
	FIA_UID.2/TC	A tachograph card is successfully identified before allowing any other action
	FMT_MSA.1	Provides the SFP FUNCTION to restrict the ability to change_default the security attributes User Group, User ID to nobody.
	FMT_MSA.3/FUN	Provides the SFP FUNCTION to provide restrictive default values for security attributes that are used to enforce the SFP and allows nobody to specify alternative

document number	version	last change	author	status	page
1030-100-SEC-EN31	31	2017-01-13	Dr. Horst Kießling	APPR	73 of 121

INTELLIC

# Security Target EFAS-4.5

security objectives	Secur	ity functional requirement
		initial values to override the default values when an object or information is created.
	FMT_MSA.3/FIL	Provides the File_Structure SFP to provide restrictive default values for security attributes that are used to enforce the SFP and allows nobody to specify alternative initial values to override the default values when an object or information is created.
	FMT_MSA.3/DAT	Provides the SFP DATA to provide restrictive default values for security attributes that are used to enforce the SFP and allows nobody to specify alternative initial values to override the default values when an object or information is created.
	FMT_MSA.3/IS	Provides the SFP Input_Sources to provide restrictive default values for security attributes that are used to enforce the SFP and allows nobody to specify alternative initial values to override the default values when an object or information is created.
	FMT_MSA.3/UDE	Provides the SFP User Data Export to provide restrictive default values for security attributes that are used to enforce the SFP and allows nobody to specify alternative initial values to override the default values when an object or information is created.
	FMT_MOF.1	Restricts the ability to enable the test functions as specified in {RLB_201} to no- body and, thus, prevents an unintended access to data in the operational phase.
	FMT_SMF.1 <mark>/PP</mark>	Performing all operations being allowed only in the calibration mode.
	FMT_SMR.1//TC	Maintain the roles as defined in {UIA_208} as User Groups.
O.Accountability	FAU_GEN.1	Generates correct audit records
	FAU_SAR.1	Allows users to read accountability audit records
	FAU_STG.1	Protect the stored audit records from unauthorised deletion
	FAU_STG.4	Prevent loss of audit data loss (overwrite the oldest stored audit records and behave according to REQ 105b if the audit trail is full.)
	FDP_ETC.2	Provides export of user data with security attributes using the SFP User_Data_Export
	FIA_UID.2/MS	A motion sensor is successfully identified before allowing any other action
	FIA_UID.2/TC	A tachograph card is successfully identified

document number	version	last change	author	status	page
1030-100-SEC-EN31	31	2017-01-13	Dr. Horst Kießling	APPR	74 of 121

security objectives	Se	curity functional requirement
		before allowing any other action
	FPT_STM.1	Provides accurate time
O.Audit	FAU_GEN.1	Generates correct audit records
	FAU_SAR.1	Allows users to read accountability aud records
	FAU_STG.1	Protect the stored audit records fror unauthorised deletion.
	FAU_STG.4	Prevent loss of audit data loss (overwrite the oldest stored audit records and behave according to REQ 105b if the audit trail i full.)
	FDP_SDI.2	monitors user data stored for integrity error
	FIA_AFL.1/MS	Detects and records authentication failure events for the motion sensor
	FIA_AFL.1/TC	Detects and records authentication failure events for the tachograph cards
	FIA_AFL.1/Remote	Authentication failure handling, additionall to normal failure handling the remote station is warned about having 5 unsuccessfu authentication attempts
	FIA_ATD.1//TC	Defines user attributes for tachograph cards
	FIA_UID.2/MS	A motion sensor is successfully identified before allowing any other action
	FIA_UID.2/TC	A tachograph card is successfully identified before allowing any other action
	FPT_FLS.1	Preserves a secure state when the following types of failures occur: as specified in {RLB_203, RLB_210, RLB_211}
	FPT_STM.1	Provides accurate time
	FPT_TST.1	Detects integrity failure events for securit data and stored executable code
O.Authentication	FIA_AFL.1/MS	Detects and records authentication failure events for the motion sensor
	FIA_AFL.1/TC	Detects and records authentication failur events for the tachograph cards
	FIA_AFL.1/Remote	Authentication failure handling, additionally to normal failure handling the remote station is warned about having 5 unsuccessful authentication attempts
	FIA_UAU.1/TC	Allows TC identification before authentication
	FIA_UAU.1/PIN	Allows TC (Workshop Card) identificatio before authentication
	FIA_UAU.2//MS	Motion sensor has to be successfull authenticated before allowing any action
ent number	version last change	author status page

security objectives	Secur	ity functional requirement
	FIA_UAU.3/MS	Provides unforgeable authentication for the motion sensor
	FIA_UAU.3/TC	Provides unforgeable authentication for the tachograph cards
	FIA_UAU.5//TC	Multiple authentication mechanisms according to CSM_20 in [CSM] to support user authentication.
	FIA_UAU.6/MS	Periodically re-authenticate the motion sensor
	FIA_UAU.6/TC	Periodically re-authenticate the tachograph cards
	FIA_UID.2/MS	A motion sensor is successfully identified before allowing any other action
	FIA_UID.2/TC	A tachograph card is successfully identified before allowing any other action
O.Integrity	FAU_STG.1	Protect the stored audit records from unauthorised deletion
	FDP_ETC.2	Provides export of user data with security attributes using the SFP User_Data_Export
	FDP_SDI.2	monitors user data stored for integrity error
O.Output	FCO_NRO.1	Generates an evidence of origin for the data to be downloaded to external media.
	FDP_ETC.2	Provides export of user data with security attributes using the SFP User_Data_Export
	FDP_SDI.2	monitors user data stored for integrity error
	FPR_UNO.1	Ensures unobservability of secrets
	FPT_PHP.3	Ensures resistance to physical attack to the TOE software in the field after the TOE activation
O.Processing	FDP_ACC.1/FUN	Defines security attributes for SFP FUNCTION according to the modes of operation
	FDP_ACC.1/IS	SFP Input Sources to ensure the right input sources
	FDP_ACF.1/FUN	Defines security attributes for SFP FUNCTION according to the modes of operation
	FDP_ACF.1/IS	Defines security attributes for SFP User_Data_Export
	FDP_ITC.1	Provides import of user data from outside of the TOE using the SFP Input Sources
	FDP_ITC.2/IS	Provides import of user data from outside of the TOE, using the security attributes associated with the imported user data for the Motion Sensor and for the Tachograph Cards
ent number	version last change	author status page

document numberversionlast changeauthorstatuspage1030-100-SEC-EN31312017-01-13Dr. Horst KießlingAPPR76 of 121

security objectives	Sec	urity functional requirement
	FDP_RIP.1	Any previous information content of a resource is made unavailable upon allocation or deallocation of resource
	FMT_MSA.3/FUN	Provides the SFP FUNCTION to provide restrictive default values for security attributes that are used to enforce the SFP and allows nobody to specify alternative initial values to override the default values when an object or information is created.
	FMT_MSA.3/IS	Provides the SFP Input_Sources to provide restrictive default values for security attributes that are used to enforce the SFP and allows nobody to specify alternative initial values to override the default values when an object or information is created.
	FPR_UNO.1	Ensures unobservability of secrets
	FPT_PHP.3	Ensures Resistance to physical attack to the TOE software in the field after the TOE activation
	FPT_STM.1	Provides accurate time
	FPT_TDC.1/IS	Provides the capability to consistently interpret secure messaging attributes as defined by [ISO16844] for the Motion Sensor and by [CSM] for the Tachograph Cards.
O.Reliability	FDP_ACC.1/FUN	Defines security attributes for SFP FUNCTION according to the modes of operation
	FDP_ACC.1/IS	SFP Input Sources to ensure the right input sources
	FDP_ACC.1/SW- Upgrade	Ensure the rights for software and parameter updates
	FDP_ACF.1/FUN	Defines security attributes for SFP FUNCTION according to the modes of operation
	FDP_ACF.1/IS	Defines security attributes for SFP User_Data_Export
	FDP_ACF.1/SW- Upgrade	Ensure the conditions for software and parameter updates
	FDP_ITC.1	Provides import of user data from outside of the TOE using the SFP Input Sources
	FDP_ITC.2/IS	Provides import of user data from outside of the TOE, using the security attributes associated with the imported user data for the Motion Sensor and for the Tachograph Cards
	FDP_ITC.2/SW-Upgrade	Provides import of SW upgrade data from outside of the TOE, using the defined
ment number	version last change	author status page

document number	version	last change	author	status	page
1030-100-SEC-EN31	31	2017-01-13	Dr. Horst Kießling	APPR	77 of 121

security objectives	Securi	ity functional requirement
		conditions for the update acceptance
	FDP_RIP.1	Any previous information content of a resource is made unavailable upon allocation or deallocation of resource
	FDP_SDI.2	monitors user data stored for integrity error
	FIA_AFL.1/MS	Detects and records authentication failure events for the motion sensor
	FIA_AFL.1/TC	Detects and records authentication failure events for the tachograph cards
	FIA_AFL.1/Remote	Authentication failure handling, additionally to normal failure handling the remote station is warned about having 5 unsuccessful authentication attempts.
	FMT_MOF.1	Restricts the ability to enable the test functions as specified in {RLB_201} to nobody and, thus, increases TOE reliability in the operational phase.
	FMT_MSA.3/FUN	Provides the SFP FUNCTION to provide restrictive default values for security attributes that are used to enforce the SFP and allows nobody to specify alternative initial values to override the default values when an object or information is created.
	FMT_MSA.3/IS	Provides the SFP Input_Sources to provide restrictive default values for security attributes that are used to enforce the SFP and allows nobody to specify alternative initial values to override the default values when an object or information is created.
	FPR_UNO.1	Ensures unobservability of secrets
	FPT_FLS.1	Preserves a secure state when the following types of failures occur: as specified in {RLB_203, RLB_210, RLB_211}
	FPT_PHP.2//Power_Devi ation	Detection of physical tampering (Power_Deviation) and generation of an audit record
	FPT_PHP.3	Ensures Resistance to physical attack to the TOE software in the field after the TOE activation
	FPT_STM.1	Provides accurate time
	FPT_TDC.1/IS	Provides the capability to consistently interpret secure messaging attributes as defined by [ISO16844] for the Motion Sensor and by [CSM] for the Tachograph Cards.
	FPT_TDC.1/SW-Upgrade	Provides the capability to consistently interpret the patch data and the corresponding credentials for SW-Update

document number	version	last change	author	status	page
1030-100-SEC-EN31	31	2017-01-13	Dr. Horst Kießling	APPR	78 of 121

security objectives	Se	curity functional requirement
		and MC-SW-parameter update data.
	FPT_TST.1	Detects integrity failure events for secur data and stored executable code
	FRU_PRS.1	Ensures that resources will be availat when needed
O.Secured_Data_E xchange	FCO_NRO.1	Generates an evidence of origin for the date to be downloaded to external media.
	FCS_CKM.1	Generates of session keys for the motion sensor and the tachograph cards
	FCS_CKM.2	Controls distribution of cryptographic keys in accordance with a specified cryptographic key distribution method as specified in the table below that meets the following list of standards.
	FCS_CKM.3	Controls cryptographic key access and storage in the TOE
	FCS_CKM.4	Destroys cryptographic keys in the TOE
	FCS_COP.1/TDES	Provides the cryptographic operation TDE
	FCS_COP.1/RSA	Provides the cryptographic operation RSA
	FDP_ACC.1/FUN	Defines security attributes for SFP FUNCTION according to the modes of
	FDP_ACF.1/FUN	operation Defines security attributes for SFP FUNCTION according to the modes of operation
	FDP_ETC.2	Provides export of user data with security attributes using the SFP User_Data_Expo
	FDP_ITC.2/IS	Provides import of user data from outside the TOE, using the security attributes associated with the imported user data for the Motion Sensor and for the Tachograph Cards
	FIA_ATD.1//TC	Defines user attributes for tachograph car
	FIA_UAU.1/TC	Allows TC identification before authentication
	FIA_UAU.2//MS	Motion sensor has to be successfully authenticated before allowing any action
	FIA_UAU.5//TC	Multiple authentication mechanisms according to CSM_20 in [CSM] to support user authentication.
	FIA_UAU.6/MS	Periodically re-authenticate the motion sensor
	FIA_UAU.6/TC	Periodically re-authenticate the tachogra cards
	FIA_UID.2/MS	A motion sensor is successfully identifi before allowing any other action
	FIA_UID.2/TC	A tachograph card is successfully identifi before allowing any other action
	FMT_MSA.1	Provides the SFP FUNCTION to restrict the ability to change_default the security
nt number	version last change	author status pag

FMT_MSA.3/FUNattributes User Group, User ID to nobody Provides the SFP FUNCTION to provide restrictive default values for security attributes that are used to enforce the SFF and allows nobody to specify alternative initial values to override the default values when an object or information is created.FMT_SMF.1/PPPerforming all operations being allowed only in the calibration modeFMT_SMR.1//TCMaintain the roles as defined in {UIA_208} as User Groups
FMT_SMF.1/PP       Performing all operations being allowed only in the calibration mode         FMT_SMR.1//TC       Maintain the roles as defined in {UIA_208}
O.Software_Analysi FPT_PHP.3 Ensures resistance to physical attack to th
s TOE software_Analysi TTT_TTTTTTTTTTTTTTTTTTTTTTTTTTTTTTTTT
FDP_ACC.1/FUN         Defines         security         attributes         for         SF           FUNCTION         according         to         the         modes         operation
FDP_ACF.1/FUN         Defines         security         attributes         for         SF           FUNCTION         according         to         the         modes         operation
FMT_MSA.3/FUN       Provides the SFP FUNCTION to provide restrictive default values for security attributes that are used to enforce the SFP and allows nobody to specify alternative initial values to override the default values when an object or information is created.
O.Software_Upgrad FDP_ACC.1/SW- Ensure the rights for software an e Upgrade parameter updates
FDP_ACF.1/SW- Upgrade FDP_ITC.2/SW-Upgrade FDP_ITC.2/SW-Upgrade SW-Update and and MC-SW-parameter update data from outside of the TOE.
FPT_TDC.1/SW-Upgrade Provides the capability to consisten interpret the patch data and th corresponding credentials.
FCS_COP.1/AES Provides the cryptographic operation AE encryption/decryption and CMAC.
FCS_COP.1/SHA-256 Provides the cryptographic operation SH integrity protection
FMT_SMF.1/SW- Upgrade conditions allow it.

Table 8: Suitability of the SFRs

# 8.3.2 Rationale for SFR's Dependencies

The dependency analysis for the security functional requirements shows that the basis for mutual support and internal consistency between all defined functional requirements

document number	version	last change	author	status	page
1030-100-SEC-EN31	31	2017-01-13	Dr. Horst Kießling	APPR	80 of 121

is satisfied. All dependencies between the chosen functional components are analysed, and non-dissolved dependencies are appropriately explained.

The dependency analysis has directly been made within the description of each SFR in sec. 8.1 above. All dependencies being expected by [CC2] are either fulfilled or their non-fulfilment is justified.

#### 8.3.3 Security Assurance Requirements Rationale

The security assurance requirements rationale is as derived in the protection profile BSI-CC-PP-0057 ([PPT] sections 6.3.3 and 6.3.4)

The current protection profile/ST is claimed to be conformant with the assurance package E3hCC31\_AP (cf. sec. 4.3 above). As already noticed there in sec.8.2, the assurance package E3hCC31\_AP represents the standard assurance package EAL4 augmented by the assurance components ATE\_DPT.2 and AVA\_VAN.5.

The main reason for choosing made is the legislative framework [JIL], where the assurance level required is defined in form of the assurance package E3hAP (for CCv2.1). The PP author translated this assurance package E3hAP into the assurance package E3hCC31\_AP. These packages are commensurate with each other.

The current assurance package was chosen based on the pre-defined assurance package EAL4. This package permits a developer to gain maximum assurance from positive security engineering based on good commercial development practices which, though rigorous, do not require substantial specialist knowledge, skills, and other resources. EAL4 is the highest level, at which it is likely to retrofit to an existing product line in an economically feasible way. EAL4 is applicable in those circumstances where developers or users require a moderate to high level of independently assured security in conventional commodity TOEs and are prepared to incur additional security specific engineering costs.

The selection of the component ATE\_DPT.2 provides a higher assurance than the pre-defined EAL4 package due to requiring the functional testing of SFR-enforcing modules.

The selection of the component AVA\_VAN.5 provides a higher assurance than the pre-defined EAL4 package, namely requiring a vulnerability analysis to assess the resistance to penetration attacks performed by an attacker possessing a high attack potential. This decision represents a part of the conscious security policy for the recording equipment required by the legislative [EU] and reflected by the current PP and ST.

The set of assurance requirements being part of EAL4 fulfils all dependencies a priori.

The augmentation of EAL4 chosen comprises the following assurance components:

- ATE\_DPT.2 and

– AVA\_VAN.5.

For these additional assurance component, all dependencies are met or exceeded in the EAL4 assurance package:

Component	Dependencies required by CC Part 3 or ASE_ECD	Dependency fulfilled by				
TOE security assurance requirements (only additional to EAL4)						

document number	version	last change	author	status	page
1030-100-SEC-EN31	31	2017-01-13	Dr. Horst Kießling	APPR	81 of 121

Component	Dependencies required by CC Part 3 or ASE_ECD	Dependency fulfilled by
ATE_DPT.2	ADV_ARC.1	ADV_ARC.1
	ADV_TDS.3	ADV_TDS.3
	ATE_FUN.1	ATE_FUN.1
AVA_VAN.5	ADV_ARC.1	ADV_ARC.1
	ADV_FSP.4	ADV_FSP.4
	ADV_TDS.3	ADV_TDS.3
	ADV_IMP.1	ADV_IMP.1
	AGD_OPE.1	AGD_OPE.1
	AGD_PRE.1	AGD_PRE.1
	ATE_DPT.1	ATE_DPT.2

 Table 9: SAR Dependencies

#### 8.3.4 Security Requirements – Internal Consistency

The argumentation in [PPT] section 6.3.4 applies, in particular:

The following part of the security requirements rationale shows that the set of security requirements for the TOE consisting of the security functional requirements (SFRs) and the security assurance requirements (SARs) together form an internally consistent whole.

#### 8.3.4.1 SFRs

The dependency analysis in section 8.3.1 Rationale for SFR's Dependencies for the security functional requirements shows that the basis for internal consistency between all defined functional requirements is satisfied. All dependencies between the chosen functional components are analysed and non-satisfied dependencies are appropriately explained.

All subjects and objects addressed by more than one SFR in section 8.1 are also treated in a consistent way: the SFRs impacting them do not require any contradictory property and behaviour of these 'shared' items. The current ST accurately and completely reflects the Generic Security Target [GST] and Protection Profile [PPT]. Since the GST [GST] is part of the related legislation, it is assumed to be internally consistent.

Therefore, due to conformity between the current PP and [GST] (see [PPT] section 6.3.4) and the conformity between [PPT] and this ST, also subjects and objects being used in the current ST are used in a consistent way.

#### 8.3.4.2 SARs

The assurance package EAL4 is a pre-defined set of internally consistent assurance requirements. The dependency analysis for the sensitive assurance components in section 8.3.3 "Security Assurance Requirements Rationale" shows that the assurance requirements are internally consistent, because all (additional) dependencies are satisfied and no inconsistency appears.

document number	version	last change	author	status	page
1030-100-SEC-EN31	31	2017-01-13	Dr. Horst Kießling	APPR	82 of 121

Inconsistency between functional and assurance requirements could only arise, if there are functional-assurance dependencies being not met – an opportunity having been shown not to arise in sections 8.3.2 "Rationale for SFR's Dependencies" and 8.3.3 "Security Assurance Requirements Rationale". Furthermore, as also discussed in section 8.3.3 "Security Assurance Requirements Rationale", the chosen assurance components are adequate for the functionality of the TOE. So, there are no inconsistencies between the goals of these two groups of security requirements.

document number	version	last change	author	status	page
1030-100-SEC-EN31	31	2017-01-13	Dr. Horst Kießling	APPR	83 of 121

# **9** TOE Summary Specification

In addition to the requirements of CC [CC1], the current ST defines not only the TOE Security Functionality (TSF) but also Security Functions (SF.xxx) whose combination constitutes the TOE Security Functionality.

# 9.1 TOE Security Functions

For the definition of the Security Functions (SF\_xxx) related to the SC, it is referred to the Security Target [SCST], chapter 7. Security Functions of the SC are relevant for the EFAS-4.5. The following sections provide a survey of the Security Functions of the TOE under consideration of the requirements in the protection profile [PPT] including all extensions and operations made in chapter 8.1.

# 9.1.1 SF.ACS Security Attribute Based Access Control

SF.ACS controls the access to the data and functions and enforces the File\_Structure SFP, SFP FUNCTION, SFP DATA, SFP User\_Data\_Export, SFP Input\_Sources, SFP SW-Upgrade (see 8.1.5.1) as required by FDP\_ACC.1/\*, FDP\_ACF.1/\* and FDP\_ITC.1, FDP\_ITC.2/IS and FMT\_MSA.3/FUN, FMT\_MSA.3/FIL, FMT\_MSA.3/DAT, FMT\_MSA.3/IS, FMT\_MSA.3/UDE.

SF.ACS implements the File\_Structure SFP for tachograph application and data files structure as required by ACC\_211\_(FDP\_ACC.1/FIL, FDP\_ACF.1/FIL) and enforces the SFP FUNCTION, SFP DATA, SFP User\_Data\_Export on subjects, objects, and operations as required in 4 of [GST] and described in 8.1.5 (FDP\_ACC.1/DAT, FDP\_ACF.1/UDE, FDP\_ACF.1/UDE).

In particular, SF.ACS ensures that access to resources is obtained when required and that resources are neither requested nor retained unnecessarily as required by FRU\_PRS.1, furthermore, it preserves the audit trail as required by FAU\_STG.1 and protects keys as required by FPR\_UNO.1. SF.ACS ensures that cards cannot be released before relevant data have been stored to them:

- The recording equipment is designed such that the tachograph cards are locked in position on their proper insertion into the card interface devices.
- The release of tachograph cards may function only when the vehicle is stopped and after the relevant data have been stored on the cards. The release of the card shall require positive action by the user.

SF.ACS ensures that user data related to requirements 081, 084, 087, 090, 093, 102, 104, 105, 105a and 109 ([EU], Annex 1B) may only be processed from the right input sources:

- vehicle motion data, as required by FPT\_TDC.1/IS
- VU's real time clock, as required in FPT\_STM.1
- recording equipment calibration parameters, as required in FDP\_ITC.1
- tachograph cards, as required by FPT\_TDC.1/IS, supported by
- users' inputs

document number	version	last change	author	status	page
1030-100-SEC-EN31	31	2017-01-13	Dr. Horst Kießling	APPR	84 of 121

in accordance with the requirements FDP\_ACC.1/IS, FDP\_ACF.1/IS, FPT\_STM.1, FDP\_ITC.1, FDP\_ITC.2/IS, FPT\_TDC.1/IS.

SF.ACS ensures that user data (entered manually) related to requirement 109a ([EU], Annex 1B) may only be entered for the period last card withdrawal — current insertion (requirement 050a) in accordance with the requirements FDP\_ACC.1/UDE, FDP\_ACF.1/UDE.

SF.ACS controls the access to the data and functions of the TOE and prevents the possibility to analyse or debug TOE's software (inclusive the cryptographic keys) in the field after the EFAS-4.5 activation (ADV\_ARC, FPR\_UNO.1). This includes that SF.ACS allows the calibration functions only in calibration mode (as specified in REQ 010) in accordance with FMT\_SMF.1/PP.

Inputs from external sources are not accepted as executable code (as required in FDP\_ITC.2/IS, FDP\_ACC.1/IS, FDP\_ACF.1/IS). Update of the security and non-security relevant software components is only possible after the corresponding authentication and verification with help of credentials as required in FDP\_ACC.1/SW-Upgrade and FDP\_ACF.1/SW-Upgrade,.

SF.ACS contributes audit data through logging of events which deviate from the admissible FDP\_ACC.1 in accordance with FAU\_GEN.1.

Nobody may change the public/private keys and the KM<sub>VU</sub> after their insertion during the production process. Nobody may read the private keys and the KM<sub>VU</sub> after their insertion during the production process in full compliance with FMT\_MSA.1, FMT\_MSA.3/FUN, FMT\_MSA.3/FIL, FMT\_MSA.3/DAT, FMT\_MSA.3/IS, FMT\_MSA.3/UDE (see 8.1.10.1).

In doing so, SF.ACS directly supports FCS\_CKM.3 and FCS\_COP.1/RSA.

The SF is effective only with support of the Security Functions of the SC, see 10.

#### 9.1.2 SF.SECAUDIT Audit

SF.SECAUDIT generates an audit record inter alia of the following auditable events: start-up and shutdown of the audit functions and all other events described below. The audit function will be started up as soon as the TOE has external power supply after activation and shut down, when the external power supply is interrupted. In this case SF.SECAUDIT records within each audit record at least the information date and time of begin and end of the event and the type of event.

SF.SECAUDIT, for events impairing the security of the EFAS-4.5, records those events with associated data ([EU], Annex 1B (requirements 094, 096 and 109) as required in FAU\_GEN.1.

In particular, for the activities and auditable events specified in REQ 081, 084, 087, 090, 093, 094, 096, 098, 101, 102, 103, and 105a<sup>35</sup> and UIA\_206, UIA\_214, AUD\_202,

<sup>&</sup>lt;sup>35</sup> all these REQ are referred to in {ACT\_201, ACT\_203, ACT\_204, ACT\_205, AUD\_201, AUD\_203}

document number	version	last change	author	status	page
1030-100-SEC-EN31	31	2017-01-13	Dr. Horst Kießling	APPR	85 of 121

ACR\_205, RLB\_203, RLB\_206, RLB\_210, RLB\_214<sup>36</sup>, DEX\_202, DEX\_204, RLB\_208, UIA\_220 the following information will be stored: date, time and type of the event, subject identity, and the outcome (success or failure) of the event and the information specified in REQ 081, 084, 087, 090, 093, 094, 096, 098, 101, 102, 103, 105a.

Upon detection of a data integrity error, SF.SECAUDIT generates an audit record about it (FDP\_SDI.2).

SF.SECAUDIT enforces audit records storage rules [EU], Annex 1B (requirement 094) and (requirement 096) in a way as required in FDP\_ETC.2. In particular, SF.SECAUDIT supports the enforcing the <u>SFP User Data Export and provides the capability to read</u> recorded information possibly secured with help of associated security attributes.

SF.SECAUDIT stores audit records generated by the motion sensor in its data memory as required by FAU\_GEN.1.

SF.SECAUDIT makes it possible to print, display and download audit records except for the events listed in REQ 011 as required by FAU\_SAR.1.

SF.SECAUDIT shall enforce the following rules for monitoring audited events known to indicate a potential security violation:

Accumulation or combination of

- security breach attempts like
  - motion sensor authentication failure,
  - tachograph card authentication failure,
  - unauthorized change of motion sensor,
  - card data input integrity error,
  - stored user data integrity error,
  - internal data transfer error,
  - unauthorised case opening,
  - hardware manipulation,
- last card session not correctly closed,
- motion data error event,
- power supply interruption event,
- EFAS-4.5 internal fault.

in a way which covers FAU\_GEN.1.

Audit capabilities are required only for events that may indicate a manipulation or a security breach attempt. It is not required for the normal exercising of rights even if relevant for security.

<sup>&</sup>lt;sup>36</sup> Last card session not correctly closed

document number	version	last change	author	status	page
1030-100-SEC-EN31	31	2017-01-13	Dr. Horst Kießling	APPR	86 of 121

SF.SECAUDIT is also able to provide reliable **time stamps** based on the RTC time information (as required in FPT\_STM.1) for its own use.

SF.SECAUDIT overwrites the oldest stored audit records and behaves according to [EU] requirements 083, 086, 089, 092 and 105b, if the audit trail is full as required in FAU\_STG.4.

The SF is effective only with support of the Security Functions of the SC, see 10.

## 9.1.3 SF.EX\_CONF Confidentiality of Data Exchange

SF.EX\_CONF protects the confidentiality of secret data being exchanged between the TOE and the external subjects

- tachograph card
- motion sensor
- Security Server

For this purpose, encryption based on symmetric Triple DES cryptography is used. The data transfer between the EFAS-4.5 and

- tachograph cards is secured according to ISO/IEC 7816-4 (see [ISO7816]) to the extent as defined in [GST] CSM\_021 - TDES in CBC mode with key length 112 bits as required in FCS\_COP.1/TDES
- the motion sensor is secured according to ISO/DIS 16844-3 (see [ISO16844]) -TDES in ECB mode with key length 112 bits as required in FCS\_COP.1/TDES

The software update patch contains two files. The firmware image file is encrypted by the Security Server with AES keys K<sub>Firmware</sub>-SC and K<sub>Firmware</sub>-MC. The credentials file is encrypted with the unique keys of the associated VUs (<u>KENC<sub>UpdateVu</sub></u>).

The SW upgrade credentials are secured with AES-cryptographic mechanisms based on VU-specific keys according to the BSI recommendations in [TR-02102] - AES in CBC mode with key length 128 bits as required in FCS\_COP.1/AES and FDP\_ITC.2/SW-Upgrade.

The SW-upgrade and parameter update image files are secured with AEScryptographic mechanisms based on keys read from the decrypted credentials according to BSI recommendations in [TR-02102] - AES in COUNTER mode with key length 128 bits as required in FCS\_COP.1/AES and FDP\_ITC.2/SW-Upgrade.

The cryptographic keys used for securing the data transfer as session keys are generated during the preceding mutual authentication process between the EFAS-4.5 and the external subject (see SF.IA\_KEY and SF.GEN\_SKEYS).

The SF is effective only with support of the Security Functions of the SC, see 10.

document number	version	last change	author	status	page
1030-100-SEC-EN31	31	2017-01-13	Dr. Horst Kießling	APPR	87 of 121

# 9.1.4 SF.EX\_INT Integrity and Authenticity of Data Exchange

SF.EX\_INT protects the authenticity and integrity of data being exchanged between the TOE and the external subjects

- tachograph card,
- motion sensor,
- Security Server,
- external device and
- downloading equipment

The data transfer between the EFAS-4.5 and

- tachograph cards is secured according to ISO/IEC 7816-4 (see [ISO7816]) to the extent as defined in [GST] CSM\_021 – Retail-MAC as required in FCS\_COP.1/TDES. SF.EX\_INT verifies the integrity and authenticity of data imported from tachograph cards. Upon detection of card data integrity or authenticity error, SF.EX\_INT generates an audit record compliant with FAU\_GEN.1 and does not use the data as required in FDP\_ITC.2/IS. SF.EX\_INT exports data to tachograph smart cards with associated security attributes such that the card will be able to verify its integrity and authenticity as required in FDP\_ETC.2.
- the motion sensor is secured according to ISO/DIS 16844-3 (see [ISO16844]) and as required in FCS\_COP.1/TDES and after proper authentication as required in FIA\_UAU.2//MS, FIA\_UAU.6/MS, FIA\_UID.2/MS. SF.EX\_INT verifies the integrity and authenticity of motion data imported from the motion sensor. Upon detection of a motion data integrity or authenticity error, SF.EX\_INT generates an audit record and continues to use imported data as required in FDP\_ITC.2/IS.
- the external device is secured according to ISO/IEC 7816-4 (see [ISO7816]) to the extent as defined in [GST] CSM\_021 – Retail-MAC as required in FCS\_COP.1/TDES after mutual authentication between the VU and the external device.
- downloading equipment are secured according to PKCS#1 V2.0 and with hash algorithm SHA-1 as required in FCS\_COP.1/RSA. (Note: The source equipment (EFAS-4.5) identification and its security certification (Member state and equipment) are also downloaded. The verifier of the data must possess a trusted European public key to verify the certificate chain.)

SF.EX\_INT is able to generate evidence of origin for transmitted data, to relate the VU identity and to provide a capability to verify the evidence of origin of information as required in FCO\_NRO.1.

SF.EX\_INT verifies the authenticity and integrity of received software upgrade data as required by FDP\_ITC.2/SW-Upgrade.

The software update patch contains two files, one image file and one credential file.

document number	version	last change	author	status	page
1030-100-SEC-EN31	31	2017-01-13	Dr. Horst Kießling	APPR	88 of 121

The integrity of SW-upgrade credentials are secured with AES-cryptographic mechanisms based on VU-specific keys according to the BSI recommendations in [TR-02102], - AES in CBC mode with key length 128 bits (CMAC) as required in FCS\_COP.1/AES and FDP\_ITC.2/SWUpgrade.

The MC-firmware part of the image file or the MC-SW-parameter part of the image file is encrypted by the Security Server (see SF.EX\_CONF above) and secured additionally with SHA-256 as required in FCS\_COP.1/SHA-256..

The SC-firmware part of the image file is encrypted by the Security Server (see SF.EX\_CONF above) and secured additionally (AES CMAC) with an AES key with the unique key of the associated VU KAUTH<sub>Code</sub>. The credential file is encrypted (see SF.EX\_CONF above) and secured additionally (AES CMAC) with the unique key of the associated VUs (KAUTH<sub>UpdateVu</sub>).

The cryptographic keys used for securing the data transfer for tachograph cards are session keys which are generated during the preceding mutual authentication process between the EFAS-4.5 and the tachograph card (see SF.IA\_KEY, FCS\_COP.1/RSA and SF.GEN\_SKEYS).

The SF is effective only with support of the Security Functions of the SC, see 10.

## 9.1.5 SF.GEN\_SKEYS Generation of Session Keys

SF.GEN\_SKEYS generates session keys for symmetric cryptography used for protecting the confidentiality, integrity and authenticity of data exchanged between the TOE and the external world

- tachograph card,
- motion sensor,
- external device.

SF.GEN\_SKEYS enforces that the key material meets the following requirements:

- random numbers generated by the EFAS-4.5 and used in the key generation process have a high quality and
- symmetric keys generated by the TOE are checked by the TSF with regard to their cryptographic strength, and only cryptographically strong keys (with the required key length) will be accepted by the TSF.
- Calculation of a session key based on secrets stored in the TSF and in the external device and based on dynamic data portions provided by both components at connection time.

SF.GEN\_SKEYS generates and managed session keys (TDES keys) in accordance with the cryptographic key derivation algorithms as specified in [ISO16844] and [CSM]. as required in FCS\_CKM.1, FCS\_CKM.2 and FCS\_CKM.4. The deletion of keys takes place due value overwriting with "FF".

Random numbers are generated by the random number generator of the SC. SF.GEN\_SKEYS is directly connected with SF.IA\_KEY which realises the internal and external authentication process.

document number	version	last change	author	status	page
1030-100-SEC-EN31	31	2017-01-13	Dr. Horst Kießling	APPR	89 of 121

SF.GEN\_SKEYS destroys cryptographic keys in accordance with a specified cryptographic key destruction method as implemented in the SC (overwriting with "FF") as required by FDP\_RIP.1.

The SF is effective only with support of the Security Functions of the SC, see 10.

## 9.1.6 SF.GEN\_DIGSIG Generation of Digital Signatures optionally with Encryption

SF.GEN\_DIGSIG provides a digital signature generation functionality based on asymmetric cryptography, particularly the RSA algorithm with a key length of 1024 bit as required in FCS\_COP.1/RSA.

The digital signature function will be used for several purposes with different signature keys and different formats for the digital signature input:

- Explicit generation of digital signatures of data using the signature scheme with appendix (signature generation operation) according to the standard PKCS#1 V2.0 and with hash algorithm SHA-1.
- Within authentication processes between the EFAS-4.5 and the tachograph card for the creation of authentication tokens using the signature scheme with message recovery (signature generation operation) according to the standard ISO 9796-2 (see [ISO9796]) and with hash algorithm SHA-1.

SF.GEN\_DIGSIG is able to generate evidence of origin for transmitted data\_to relate the VU identity and to\_provide a capability to verify the evidence of origin of information as required in FCO\_NRO.1.

Random numbers necessary for the generation of digital signatures are generated by the SC.

SF.GEN\_DIGSIG provides the functionality to encrypt and decrypt data based on asymmetric cryptography, particularly the RSA algorithm with a key length of 1024. The decryption function will be used for the following purpose:

• Within the authentication process between the EFAS-4.5 and the tachograph card for the generation of authentication tokens using the decryption primitive according to the standard PKCS#1 V2.0.

Signatures are generated and verified in compliance with FCS\_COP.1/RSA, key access and its storage are compliant with FCS\_CKM.3.

The SF is effective only with support of the Security Functions of the SC, see 10.

# 9.1.7 SF.VER\_DIGSIG Verification of Digital Signatures optionally with Decryption

SF.VER\_DIGSIG provides a functionality to verify digital signatures based on asymmetric cryptography, particularly the RSA algorithm with a key length of 1024 bit. The SF to verify a digital signature will be used for several purposes with different keys and different formats for the digital signature input:

• Explicit verification of digital signatures of data using the signature scheme with appendix (signature verification operation) according to the standard PKCS#1 V2.0 and with hash algorithm SHA-1.

	•				
document number	version	last change	author	status	page
1030-100-SEC-EN31	31	2017-01-13	Dr. Horst Kießling	APPR	90 of 121

- Within authentication processes between EFAS-4.5 and tachograph card for the verification of authentication tokens using the signature scheme with message recovery (signature verification operation) according to the standard ISO 9796-2 (see [ISO9796]) and with hash algorithm SHA-1.
- Within the verification and unwrapping of imported certificates using the signature scheme with message recovery (signature verification operation) according to the standard ISO 9796-2 (see [ISO9796]) and with hash algorithm SHA-1.

SF.VER\_DIGSIG provides the functionality to encrypt data based on asymmetric cryptography, particularly the RSA algorithm with a key of 1024 bit. The encryption function will be used for the following purpose:

• Within the authentication processes between EFAS-4.5 and tachograph card for the verification of authentication tokens using the decryption primitive according to the standard PKCS#1 V2.0.

Signatures are verified in compliance with FCS\_COP.1/RSA, key access to EU.PK and its storage are compliant with FCS\_CKM.3.

The SF is effective only with support of the Security Functions of the SC, see 10.

# 9.1.8 SF.DATA\_INT Stored Data Integrity Monitoring and Action

SF.DATA\_INT protects the integrity of user data (defined in [EU], Annex 1B, III.12). User data include cryptographic keys. User data is stored

- in the data memory of the SC,
- in the data memory of the main processor.

# Monitoring

SF.DATA\_INT includes hardware mechanisms of the SC which protect user data against manipulation. Such hardware mechanisms are features within the design and construction which make reverse-engineering and tamper attacks more difficult. These features comprise dedicated shielding techniques and different scrambling features for the memory blocks.

SF.DATA\_INT protects the user data stored in the data memory of the MC by AES CMAC values which are calculated about the data and stored in the MC together with the data. The CMAC-key is stored in the SC, also CMAC-verification of stored data is done in the SC (FCS\_COP.1/AES).

SF.DATA\_INT protects the user data stored in the SC by checksums and/or double storage.

The integrity of the user data is checked regularly and before data download. SF.DATA\_INT is implemented with ensuring the fulfilment of the SFRs FDP\_SDI.2 and FAU\_STG.1. Upon detection of a stored user data integrity error, SF.DATA\_INT generates an audit record in accordance with FAU\_GEN.1 and FAU\_STG.1. SF.DATA\_INT overwrites the oldest stored audit records, if the audit trail is full.

If a cryptographic key (public or private) is corrupted, then the cryptographic key is not used.

The SF is effective only with support of the Security Functions of the SC, see 10.

document number	version	last change	author	status	page
1030-100-SEC-EN31	31	2017-01-13	Dr. Horst Kießling	APPR	91 of 121

# 9.1.9 SF.IA\_KEY Key Based User / TOE Authentication

The following subjects can be identified and authenticated with regard to the TOE by means of a challenge response procedure using random numbers (external authentication).

- a) Initial motion sensor identification and authentication (pairing, calibration): The EFAS-4.5 authenticates the motion sensor it is connected to:
  - at motion sensor connection,
  - at each calibration of the recording equipment,
  - at power supply recovery.

Authentication is mutual and triggered by the EFAS-4.5 before allowing any other TSF-mediated actions in accordance with FIA\_UAU.2//MS (the identification as required in FIA\_UID.2/MS takes place too). I.e. the TOE itself is also authenticated towards the motion sensor by means of a challenge-response procedure. Hereby, SF.IA\_KEY detects and prevents\_use of authentication data that has been forged by or copied from any other user of the TSF (FIA\_UAU.3/MS) and supports enforcing the <u>SFP FUNCTION</u> and <u>SFP Input\_Sources</u> to avoid value changes of security attributes (FMT\_MSA.1, FMT\_MSA.3/FUN and FMT\_MSA.3/IS).

b) User identification and authentication via tachograph card:

The EFAS-4.5 identifies and authenticates its users at card insertion before allowing any other TSF-mediated actions in accordance with FIA\_UID.2/TC, FIA\_UAU.1/TC and FIA\_UAU.5//TC as well as FIA\_UAU.1/PIN. The authentication is mutual and triggered by the EFAS-4.5. I.e. the TOE itself is also authenticated towards the tachograph card by means of a challenge-response procedure. Hereby, SF.IA\_KEY detects and prevents use of authentication data that has been forged by or copied from any other user of the TSF (FIA\_UAU.3/TC), maintains the list of security attributes belonging to individual users as required by FIA\_ATD.1//TC and supports enforcing the SFP FUNCTION to avoid value changes of security attributes (FMT\_MSA.1). Authentication is performed by means of proving that the card inserted is a valid tachograph card, possessing security data that only the system could distribute. After this the EFAS-4.5 maintains the following roles DRIVER (driver card), CONTROLLER (control card), WORKSHOP (workshop card), COMPANY (company card) and UNKNOWN (no card inserted)\_as required by FMT\_SMR.1//TC.

Note: The external authentication of the EFAS-4.5 corresponds to the internal authentication of the tachograph card and vice versa.

c) **External device identification and authentication:** 

Before allowing any further interaction, the EFAS-4.5 shall successfully authenticate the external device. Authentication shall be mutual. I.e. the TOE itself is also authenticated towards the external device by means of a challenge-response procedure.

# Cryptography:

In the cases

a) SF.IA\_KEY uses symmetric cryptography according to ISO/DIS 16844-3 (see [ISO16844]), using TDES in a way as required in FCS\_COP.1/TDES.

document number	version	last change	author	status	page
1030-100-SEC-EN31	31	2017-01-13	Dr. Horst Kießling	APPR	92 of 121

c) SF.IA\_KEY makes use of symmetric cryptography for mutual authentication between the VU and the external device as well as for data integrity during data exchange between the EFAS-4.5 and the external device.

INTELLIC

# Cryptographic Protocol:

In the case a):

SF.IA\_KEY applies the **initial identification and authentication** as described in chapter 7.4 of ISO/DIS 16844-3 (see [ISO16844]).

The extended serial-number N<sub>S</sub> of the motion sensor is sent to the EFAS-4.5. The EFAS-4.5 encrypts the extended serial number N<sub>S</sub> of the motion sensor, using the "identification key" K<sub>ID</sub>. The motion sensor transmits a pairing key K<sub>P</sub> which is encrypted with the "master key" K<sub>M</sub> to the EFAS-4.5.

The "session key"  $K_S$  is transmitted from the EFAS-4.5 to the motion sensor encrypted with the "pairing key"  $K_P$ . Pairing information is transmitted from the EFAS-4.5 to the motion sensor encrypted with the "pairing key" in a way as required in FCS\_CKM.2 and FDP\_ETC.2.

The initial identification and authentication leads to the generation of a "session key"  $K_S$  which secures a challenge response mechanism for the following communication between the EFAS-4.5 and the motion sensor.

In the case b):

SF.IA\_KEY operates as described in [EU], Appendix 11 ("Get Challenge Operation", "Generation of a digital signature" and "Encryption" for the internal authentication, "Random generation of the EFAS-4.5", "Decryption" and "Verification of a digital signature" for the external authentication.

The private key necessary on the EFAS-4.5's side for authentication purposes is stored on the EFAS-4.5 and is implicitly connected with the corresponding commands. The access to the keys is controlled by the SFP FUNCTION, which is realised by SF.ACS.

The combination of a successful internal authentication process followed by a successful external authentication process leads to the generation of a new session key (with sequence counter sent) which will be used to secure the following data transfer. The generation of session keys is task of SF.GEN\_SKEYS.

For the tachograph card type "Workshop Card" the mutual authentication process described above is only possible after a successful preceding PIN based user authentication between user and Workshop Card. Since EFAS-4.5 only transfers the PIN from the keypad to the Workshop Card this belongs not to the TSF of EFAS-4.5. Case c):

SF.IA\_KEY uses a challenge response protocol with TDES-cryptographic mechanisms for calculation of a session key based on secrets stored in the SC and in the external device and based on dynamic data portions provided by both components at connection time (mutual authentication mechanism). Correct calculation and usage of the session key – shown in further communication - serves as proof of authenticity. Without proper authentication, communications will be aborted.

document number	version	last change	author	status	page
1030-100-SEC-EN31	31	2017-01-13	Dr. Horst Kießling	APPR	93 of 121

# Unsuccessful authentication:

#### Case a):

After consecutive unsuccessful authentication attempts (specified in the assurance class development by manufacturer and not more than 20) have been detected, and/or after detecting that the identity of the motion sensor has changed while not authorised (i.e. while not during a calibration of the recording equipment), SF.IA KEY

- generates an audit record of the event as required by FAU GEN.1,
- warns the user,
- continues to accept and use non secured motion data sent by the motion sensor as required by FIA\_AFL.1/MS.

#### Case b):

After 5 consecutive unsuccessful authentication attempts have been detected, SF.IA\_KEY:

- generates an audit record of the event as required by FAU\_GEN.1,
- warns the user,
- assumes the user as UNKNOWN, and the card as non valid

as required by FIA\_AFL.1/TC.

#### Case c)

In case of unsuccessful authentication the user will be informed as required by FIA\_AFL.1/Remote.

## Re-authentication and re-identification:

#### Case a):

SF.IA\_KEY periodically (period specified in the assurance class development by manufacturer and more frequently than once per hour) re-identifies and re-authenticates the connected motion sensor as required by FIA\_UAU.6/MS, and ensures that the motion sensor identified during the last calibration of the recording equipment has not been changed. Thereby the session key generated during the initial identification and authentication is used.

SF.IA\_KEY is able to establish, for every interaction, the identity of the motion sensor to which it is connected as required by FIA\_UID.2/MS. The identity of the motion sensor consists of the sensor approval number and the sensor serial number.

## Case b):

SF.IA\_KEY re-authenticates the user using the cryptography described above at "cryptographic protocol" at power supply recovery, periodically or after occurrence of specific events (specified in the assurance class development by the manufacturers and more frequently than once per day) as required by FIA\_UAU.6/TC.

SF.IA\_KEY permanently and selectively tracks the identity of two users, by monitoring the tachograph cards inserted in the driver slot and the co-driver slot of the equipment respectively.

#### Case c):

For every interaction with an external device, SF.IA\_KEY is able to establish the device identity.

document number	version	last change	author	status	page
1030-100-SEC-EN31	31	2017-01-13	Dr. Horst Kießling	APPR	94 of 121

The Identity of the TOE and the corresponding public/private key material is brought-in during production; nobody may change these attributes of the TSF after leaving the production environment. The same applies to other not VU-specific static security attributes. SF.IA\_KEY detects and prevents use of authentication data that has been forged by any user or copied from any other user.

The SF is effective only with support of the Security Functions of the SC, see 10.

## 9.1.10 SF.INF\_PROT Residual Information Protection

SF.INF\_PROT ensures that any previous information content of a resource used for operations in which security relevant material is involved in volatile memory in the SC of the EFAS-4.5, is explicitly erased (overwriting with "FF") upon the allocation of a new resource as required in FDP\_RIP.1. Furthermore temporarily active keys are distributed in accordance with FCS\_CKM.3 and destroyed in accordance with FCS\_CKM.4 as implemented by SF.GEN\_SKEYS. The deletion of keys takes place due value overwriting with "FF".

Other temporary storage objects can be re-used without implying inadmissible information flow.

The SF is effective only with support of the Security Functions of the SC, see 10.

# 9.1.11 SF.FAIL\_PROT Failure and Tampering Protection

SF.FAIL\_PROT preserves a secure state when the following types of failures occur:

Detection of specified values of the power supply, including cut-off.

In the case described above, SF.FAIL\_PROT

- generates an audit record (except when in calibration mode) compliant with FAU\_GEN.1,
- preserve the secure state of the EFAS-4.5,
- maintain the security functions, related to components or processes still operational,
- preserve the stored data integrity

in compliance with FPT\_FLS.1.

In case of a power supply interruption, or if a transaction is stopped before completion, or on any other reset condition, SF.FAIL\_PROT resets the EFAS-4.5 clearly as required by FPT\_PHP.2//Power\_Deviation.

SF.FAIL\_PROT provides the capability to determine whether **physical tampering** has occurred in compliance with FPT\_PHP.3. The EFAS-4.5 is designed such that the case open supervision circuit detects any "regular" case opening while the external supply voltage is connected or not and a corresponding audit record is generated (the audit record is generated and stored after power supply reconnection as required by FAU\_GEN.1). All other physical tampering attempts can be easily detected by visual inspection.

document number	version	last change	author	status	page
1030-100-SEC-EN31	31	2017-01-13	Dr. Horst Kießling	APPR	95 of 121

After its activation, the EFAS-4.5 detects specified hardware manipulation (specified in the assurance class development, e.g. manipulation of the real time clock generating time stamps). In the case of sabotage of the real time clock, SF.FAIL\_PROT generates an audit record as required by FAU\_GEN.1 and the EFAS-4.5 will be blocked (other cases are specified in the assurance class development).

The SF is effective only with support of the Security Functions of the SC, see 10.

# 9.1.12 SF.SELFTEST Self Test

SF.SELFTEST provides the capability of running self tests during initial start-up, and during normal operation to verify its correct operation (FPT\_TST.1).

The EFAS-4.5 self tests include the verification of the integrity of security data and the verification of stored executable code.

Security data are stored

• in the data memory of the SC

Executable code is stored

- in the program memory of the SC
- in the program memory of the main processor.

The SC verifies the integrity of security data and executable code stored in the memory of the SC and of respective memory of the main processor. The SC additionally verifies the integrity of the executable code of the main processor as required by FPT\_TST.1.

SF.SELFTEST ensures that only allowed tests are available (FMT\_MOF.1) and preserves a secure state in the case that failures specified in RLB\_203, RLB\_210, RLB\_211 take place (FPT\_FLS.1).

Upon detection of an internal fault during self test, SF.SELFTEST analyses and classifies the faults.

## **Classification:**

- Class 0: Fatal error, main processor, SC, ROM, Flash defect. EFAS-4.5 operation and data logging not possible.
- Class 1: Serious faults in non-essential components of the EFAS-4.5. Restricted EFAS-4.5 operation possible (data logging not possible or only possible in an unsecured way).
- Class 2: Warning. Single components of the EFAS-4.5 are (temporarily) not available. EFAS-4.5 operation is possible (with data logging).
- Class 3: No error.

An audit record is generated, if necessary in accordance with FAU\_GEN.1.

On failures - as required by FPT\_FLS.1 - the TOE preserves a secure state.

All commands, actions or test points, specific to the testing needs of the manufacturing phase of the EFAS-4.5 are disabled or removed before the EFAS-4.5 is activated in accordance with FMT\_MOF.1. It is not possible to restore them for later use. The SF is supported by SF.DATA\_INT.

document number	version	last change	author	status	page
1030-100-SEC-EN31	31	2017-01-13	Dr. Horst Kießling	APPR	96 of 121

The SF is effective only with support of the Security Functions of the SC, see 10.

## 9.1.13 SF.UPDATE VU Software Upgrade

SF.UPDATE performs updates of software components in a secure way. If software components or parameters have to be updated, an authentication with the workshop card is required to allow the update. If the needed authentication was not successful (FDP\_ACC.1/SW-Upgrade) no further checks take place.

The software update and SW parameter update mechanisms which are implemented in accordance with the SFR FMT\_SMF.1/SW-Upgrade ensure that the update is performed only if the integrity and the authenticity of the patch data is confirmed by means of update credentials (FDP\_ACF.1/SW-Upgrade, FPT\_TDC.1/SW-Upgrade and FDP\_ITC.2/SW-Upgrade). SF.UPDATE decrypts the loaded software and parameter components (FCS\_COP.1/AES) and exchanges the corresponding parts of the software.

In particular, the VU Software Upgrade takes place in the following manner: The software update or parameter patches contains two files.

-The firmware image or parameter image file contains an unencrypted compatibility header and an encrypted main part. The latter is encrypted (AES in COUNTER mode) with AES keys KFirmware where the different parts of MC and SC software within the file are encrypted with different keys.

The so called compatibility header's integrity is secured with AES-CMAC (KCOMP) which is verified and which contains a list of compatible SW versions which is verified before further decryptions and verifications take place. If the check fails, the update data is rejected. This is primarily done for user convenience to stop unintended actions before more time consuming crypto operations are done.

-The credentials file is encrypted with the unique key of the associated VUs (KENC<sub>UpdateVu</sub>) using AES in CBC mode. Only one unique VU which contains this key is able to decrypt and to verify the credentials which contain among others the keys for further steps <u>K<sub>Firmware</sub></u>-SC and <u>K<sub>Firmware</sub></u>-MC and SHA-256 integrity hash values and the CMAC verification value for the SC-software.

In the first step, after decryption of the credentials file (KENC<sub>UpdateVu</sub>) the integrity and authenticity of the credentials (KAUTH<sub>UpdateVu</sub>) are verified. If all checks are positive the firmware images are decrypted (for SC and MC separately with K<sub>Firmware</sub>-SC and <u>K<sub>Firmware</sub>-MC</u> (last one also for parameters) and the integrity (and the authenticity indirectly) of the firmware image parts (SC and (MC-SW or parameter)) with CMAC (KAUTH<sub>Code</sub>) and SHA-256 respectively is verified. Only if all checks are positive, the update will take place.

The SF is effective only with support of the Security Functions of the SC, see 10.

document number	version	last change	author	status	page
1030-100-SEC-EN31	31	2017-01-13	Dr. Horst Kießling	APPR	97 of 121

# 9.2 Assurance Measures

To satisfy the security assurance requirements defined in section 8.2, suitable assurance measures are employed by the developer of the TOE. For the evaluation of the TOE, the developer provides suitable documents. The documents describe the measures and include further information supporting the verification of the conformance of these measures against the claimed assurance requirements.

The following table includes a mapping between the assurance requirements and the documents including the relevant information for the correspondent requirement. The developer of the TOE provides these documents.

Assurance Class	Family	Document(s) o	containing the re	elevant informati	on
ADV Development	ADV_ARC.1	Security archite (Sicherheitsarc	ecture description hitektur)	: 1030-120-SEC-	DExx
	ADV_FSP.4	Complete funct (Funktionale Sp	ional specificatior pezifikation)	n: 1030-121-SEC	-DExx
	ADV_IMP.1		representation orstellung der Impl		123-
	ADV_TDS.3	Basic modular Design)	design: 1030-122	-SEC-DExx (TOE	Ē
AGD Guidance Documents	AGD_OPE.1	Part of the Ope	rating manual EF	AS-4.5	
	AGD_PRE.1	Operating man Service and ins	ual EFAS-4.5 stallation manual I	EFAS-4.5	
ALC Life Cycle Support	ALC_CMC.4		port, acceptance 30-110-SEC-DEx nanagements)		keit des
	ALC_CMS.4		ng CM coverage: ch des Konfigurat		
	ALC_DEL.1	Delivery proced	lures: 1030-112-8	SEC-DExx (Auslie	eferung)
	ALC_DVS.1		security measure er Entwicklungsu		C-DExx
	ALC_LCD.1	-	ned life-cycle moc penszyklus-Besch )		
	ALC_TAT.1	Well-defined development tools: Part of 1030-114-SEC- DExx (Lebenszyklus-Beschreibung und Werkzeuge und Techniken)			
Security Target evaluation	ASE_CCL.1	Conformance claims			
	ASE_ECD.1	Extended comp	onents definition		
	ASE_INT.1	ST introduction			
document number 1030-100-SEC-EN31	version 31	last change 2017-01-13	author Dr. Horst Kießling	status APPR	page 98 of 121

Assurance Class	Family	Document(s) containing the relevant information
	ASE_OBJ.2	Security objectives
	ASE_REQ.2	Derived security requirements
	ASE_SPD.1	Security problem definition
	ASE_TSS.1	TOE summary specification
ATE Tests	ATE_COV.2	Analysis of coverage: Part of 1030-140-SEC-DExx (Testdokumentation)
	ATE_DPT.2	Testing: basic design: Part of 1030-140-SEC-DExx (Testdokumentation)
	ATE_FUN.1	Functional testing: Test specification and test records
	ATE_IND.2	Independent testing - sample: Samples of the TOE Source Code and Hardware
AVA Vulnerability Assessment	AVA_VAN.5	Advanced methodical vulnerability analysis: Document Vulnerability Analysis

Table 10:Overview of Developers' TOE related Documents

## 9.3 TOE Summary Specification Rationale

#### 9.3.1 Security Functions Rationale

The SF is effective only with support of the Security Functions of the SC see 10. The following section demonstrates that the set and combination of the defined TOE Security Functions is suitable to satisfy the identified TOE security functional requirements (SFRs). Furthermore, this section shows that each of the Security Functions is related to at least one security functional requirement.

The SFRs for the TOE of section 8.1 are related to the Security Functions of the TOE defined in chapter 9.1. The mapping of the SFRs for the TOE to the relevant Security Functions is done in the following.

The table below gives an overview of which Security Functions of the TOE contribute to the satisfaction of the SFRs for the TOE and the protection profile [PPT].

document number	version	last change	author	status	page
1030-100-SEC-EN31	31	2017-01-13	Dr. Horst Kießling	APPR	99 of 121

PP and ST Security Functional	TOE Security Functionality (TSF)				
Requirements (SFR)					
FAU_GEN.1	SF.ACS, SF.IA_KEY, SF.SECAUDIT,				
	SF.DATA_INT, SF.SELFTEST, SF.FAIL_PROT,				
	SF.EX_INT				
FAU_SAR.1	SF.SECAUDIT				
FAU_STG.1	SF.ACS, SF.DATA_INT				
FAU_STG.4	SF.SECAUDIT				
FCO_NRO.1	SF.GEN_DIGSIG, SF.EX_INT				
FCS CKM.1	SF.GEN SKEYS				
FCS CKM.2	SF.IA KEY, SF.GEN SKEYS				
FCS CKM.3	SF.ACS, SF.INF_PROT, SF.GEN_DIGSIG ,				
_	SF.VER DIGSIG				
FCS CKM.4	SF.INF_PROT, SF.GEN_SKEYS				
FCS COP.1/TDES	SF.EX INT, SF.EX CONF, SF.IA KEY				
FCS COP.1/AES	SF.DATA INT, SF.EX INT, SF.EX CONF,				
_	SF.UPDATE				
FCS COP.1/RSA	SF.ACS, SF.EX INT, SF.GEN DIGSIG,				
_	SF.VER DIGSIG, SF.IA KEY				
FCS COP.1/SHA-256	SF.EX INT, SF.UPDATE				
FDP ACC.1/FIL	SF.ACS				
FDP_ACC.1/FUN	SF.ACS				
FDP ACC.1/DAT	SF.ACS				
FDP ACC.1/UDE	SF.ACS				
FDP ACC.1/IS	SF.ACS				
FDP ACC.1/SW-Upgrade	SF.ACS, SF.UPDATE				
FDP ACF.1/FIL	SF.ACS				
FDP_ACF.1/FUN	SF.ACS				
FDP_ACF.1/DAT	SF.ACS				
FDP_ACF.1/UDE	SF.ACS				
FDP_ACF.1/IS	SF.ACS				
FDP ACF.1/SW-Upgrade	SF.ACS, SF.UPDATE				
FDP ETC.2	SF.IA KEY, SF.EX INT, SF.SECAUDIT				
FDP_ITC.1	SF.ACS				
FDP_ITC.2/IS	SF.ACS, SF.EX_INT				
FDP_ITC.2/SW-Upgrade					
FDP RIP.1	SF.EX_INT, SF.EX_CONF, SF.UPDATE SF.INF PROT, SF.GEN SKEYS				
FDP SDI.2	SF.SECAUDIT, SF.DATA INT				
FIA AFL.1/MS					
FIA_AFL.1/MS	SF.IA_KEY				
FIA_AFL.1/Remote	SF.IA_KEY				
FIA_AFL.I/Remote	SF.IA_KEY SF.IA_KEY				
	SF.IA_KEY				
	SF.IA_KEY				
FIA_UAU.2//MS	SF.IA_KEY, SF.EX_INT				
FIA_UAU.3/MS	SF.IA_KEY				
FIA_UAU.3/TC	SF.IA_KEY				
document numberversion1030-100-SEC-EN3131	last change         author         status         page           2017-01-13         Dr. Horst Kießling         APPR         100 of 121				

# INTELLIC

PP and ST Security Functional Requirements (SFR)	TOE Security Functionality (TSF)
FIA_UAU.5//TC	SF.IA_KEY
FIA_UAU.6/MS	SF.IA_KEY, SF.EX_INT
FIA_UAU.6/TC	SF.IA_KEY
FIA_UID.2/MS	SF.IA_KEY, SF.EX_INT
FIA_UID.2/TC	SF.IA_KEY
FMT_MSA.1	SF.ACS, SF.IA_KEY
FMT_MSA.3/FUN	SF.IA_KEY, SF.ACS
FMT_MSA.3/FIL	SF.ACS
FMT_MSA.3/DAT	SF.ACS
FMT_MSA.3/IS	SF.IA_KEY, SF.ACS
FMT_MSA.3/UDE	SF.ACS
FMT_MOF.1	SF.SELFTEST
FMT_SMF.1/PP	SF.ACS
FMT_SMF.1/SW-Upgrade	SF.UPDATE
FMT_SMR.1//TC	SF.IA_KEY
FPR_UNO.1	SF.ACS
FPT_FLS.1	SF.SELFTEST, SF.FAIL_PROT
FPT_PHP.2//Power_Deviation	SF.FAIL_PROT
FPT_PHP.3	SF.FAIL_PROT
FPT_STM.1	SF.ACS, SF.SECAUDIT
FPT_TDC.1/IS	SF.ACS
FPT_TDC.1/SW-Upgrade	SF.UPDATE
FPT_TST.1	SF.SELFTEST
FRU_PRS.1	SF.ACS

Table 11: Coverage of Security Functional Requirements by TOE Security Functionality

In the following, for each SFR of the TOE it will be explained why and how the Security Functions listed in the preceding tables meet the respective SFR.

#### FAU\_GEN.1

SF.ACS contributes audit data through logging of events which deviate from the admissible FDP\_ACC.1, SF.EX\_INT contributes audit data through logging of data integrity faults, SF.IA\_KEY contributes audit data through logging of authentication events, SF.FAIL\_PROT contributes audit data through logging of assumed tampering events, SF.SELFTEST contributes audit data through logging of self-test failures.

The SF.SECAUDIT meets FAU\_GEN.1 as it implements the SFR. In particular SF.SECAUDIT generates audit records as specified by the SFR. SF.DATA\_INT supports the SFR, it cares for the preservation of integrity of stored audit data.

#### FAU\_SAR.1

SF.SECAUDIT meets FAU\_SAR.1 as it implements the SFR. In particular SF.SECAUDIT allows for printing, displaying and downloading audit records.

## FAU\_STG.1

document number	version	last change	author	status	page
1030-100-SEC-EN31	31	2017-01-13	Dr. Horst Kießling	APPR	101 of 121

SF.ACS supports FAU\_STG.1 as it denies unauthorised writing/deletion access to stored audit data records, in combination with SF.DATA\_INT which contributes to the detection of modified or deleted audit records it implements the SFR.

INTELLIC

# FAU\_STG.4

SF.SECAUDIT meets FAU\_STG.4 as it implements the SFR.

## FCO\_NRO.1

SF.EX\_INT implements the SFR FCO\_NRO.1. SF.GEN\_DIGSIG allows for the generation of digital signatures as proof of origin.

## FCS\_CKM.1

SF.GEN\_SKEYS directly implements FCS\_CKM.1.

## FCS\_CKM.2

SF.IA\_KEY and SF.GEN\_SKEYS directly implement FCS\_CKM.2.

# FCS\_CKM.3

SF.ACS as it denies unauthorised access to stored data. Authorised access takes place by the functions SF.GEN\_DIGSIG, SF.VER\_DIGSIG. SF.INF PROT as it explicitly erases security relevant material.

#### FCS\_CKM.4

SF.GEN\_SKEYS as it allows for implicit key destruction as soon as adequate. SF.INF\_PROT erases the temporarily needed and used keys.

#### FCS\_COP.1/TDES

TDES algorithm is implemented and used by the functions SF.EX\_INT, SF.EX\_CONF and SF.IA\_KEY in accordance with specified protocols and referenced standards.

#### FCS\_COP.1/AES

AES algorithm is implemented and used by the function SF.DATA\_INT, SF.EX\_INT, SF.EX\_CONF, SF.UPDATE in accordance with specified protocols and referenced standards.

## FCS\_COP.1/RSA

SF.EX\_INT and SF.IA\_KEY implement FCS\_COP.1/RSA for tachograph card communication (see [GST] CSM\_020), relying on SF.GEN\_DIGSIG, SF.VER\_DIGSIG, while SF.EX\_INT and SF.GEN\_DIGSIG fulfil [GST] CSM\_032.

#### FCS\_COP.1/SHA-256

SHA-256 algorithm is implemented and used by the function SF.EX\_INT, SF.UPDATE in accordance with specified protocols and referenced standards.

#### FDP\_ACC.1/FIL

SF.ACS directly implements FDP\_ACC.1/FIL

## FDP\_ACC.1/FUN

SF.ACS directly implements FDP\_ACC.1/FUN.

document number	version	last change	author	status	page
1030-100-SEC-EN31	31	2017-01-13	Dr. Horst Kießling	APPR	102 of 121

INTELLIC

## FDP\_ACC.1/DAT

SF.ACS directly implements FDP\_ACC.1/DAT.

# FDP\_ACC.1/UDE

SF.ACS directly implements FDP\_ACC.1/UDE.

# FDP\_ACC.1/IS

SF.ACS directly implements FDP\_ACC.1/IS.

## FDP\_ACC.1/SW-Upgrade

SF.ACS and SF.UPDATE directly implement FDP\_ACC.1/SW-Upgrade.

## FDP\_ACF.1/FIL

SF.ACS directly implements FDP\_ACF.1/FIL.

# FDP\_ACF.1/FUN

SF.ACS directly implements FDP\_ACF.1/FUN.

# FDP\_ACF.1/DAT

SF.ACS directly implements FDP\_ACF.1/DAT.

## FDP\_ACF.1/UDE

SF.ACS directly implements FDP\_ACF.1/UDE.

## FDP\_ACF.1/IS

SF.ACS directly implements FDP\_ACF.1/IS.

## FDP\_ACF.1/SW-Upgrade

SF.ACS and SF.UPDATE directly implement FDP\_ACF.1/SW-Upgrade.

## FDP\_ETC.2

SF.IA\_KEY is used for preserving the validity of the authenticity proof, SF.EX\_INT is used for securing the exported data against unauthorised change, SF.SECAUDIT provides everybody with the capability to read recorded information possibly secured as required in FDP\_ETC.2.

## FDP\_ITC.1

SF.ACS directly implements FDP\_ITC.1.

## FDP\_ITC.2/IS

SF.ACS directly implements the access control aspect of FDP\_ITC.2/IS. SF.EX\_INT ensures that imported user data is authenticated towards the TOE.

## FDP\_ITC.2/SW-Upgrade

SF.EX\_INT and SF.EX\_CONF directly implement the FDP\_ITC.2/SW-Upgrade.

## FDP\_RIP.1

SF.INF\_PROT and SF.GEN\_SKEYS directly implement FDP\_RIP.1.

document number	version	last change	author	status	page
1030-100-SEC-EN31	31	2017-01-13	Dr. Horst Kießling	APPR	103 of 121

# FDP\_SDI.2

SF.SECAUDIT implements the audit record generation while SF.DATA\_INT detects possible integrity violations.

## FIA\_AFL.1/MS

SF.IA\_KEY directly implements FIA\_AFL.1/MS.

## FIA\_AFL.1/TC

SF.IA\_KEY directly implements FIA\_AFL.1/TC.

#### FIA\_AFL.1/Remote

SF.IA\_KEY directly implements FIA\_AFL.1/Remote

## FIA\_ATD.1//TC

SF.IA\_KEY directly implements FIA\_ ATD.1//TC.

## FIA\_UAU.1/TC

SF.IA\_KEY directly implements FIA\_UAU.1/TC.

#### FIA\_UAU.1/PIN

SF.IA\_KEY directly implements FIA\_ UAU.1/PIN.

#### FIA\_UAU.2//MS

SF.IA\_KEY directly implements FIA\_UAU.2//MS. SF.EX INT checks the integrity-association between data and originator.

#### FIA\_UAU.3/MS

SF.IA\_KEY directly implements FIA\_UAU.3/MS.

#### FIA\_UAU.3/TC

SF.IA\_KEY directly implements FIA\_UAU.3/TC.

#### FIA\_UAU.5//TC

SF.IA\_KEY directly implements FIA\_UAU.5//TC.

#### FIA\_UAU.6/MS

SF.IA\_KEY directly implements FIA\_UAU.6/MS SF.EX INT checks the integrity-association between data and originator.

## FIA\_UAU.6/TC

SF.IA\_KEY directly implements FIA\_UAU.6/TC

#### FIA\_UID.2/MS

SF.IA\_KEY directly implements FIA\_UID.2/MS SF.EX\_INT checks the integrity-association between data and originator.

#### FIA\_UID.2/TC

SF.IA\_KEY directly implements FIA\_UID.2/TC

document number	version	last change	author	status	page
1030-100-SEC-EN31	31	2017-01-13	Dr. Horst Kießling	APPR	104 of 121

## FMT\_MSA.1

SF.IA\_KEY directly implements FMT\_MSA.1 SF.ACS denies access to the stored data to everybody.

# FMT\_MSA.3/FUN

SF.IA\_KEY directly implements FMT\_MSA.3/FUN. SF.ACS denies access to the stored data to everybody.

#### FMT\_MSA.3/FIL

SF.ACS directly implements FMT\_MSA.3/FIL

#### FMT\_MSA.3/DAT

SF.ACS directly implements FMT\_MSA.3/DAT

## FMT\_MSA.3/IS

SF.IA\_KEY and SF.ACS directly implement FMT\_MSA.3/IS

## FMT\_MSA.3/UDE

SF.ACS directly implements FMT\_MSA.3/UDE

#### FMT\_MOF.1

SF.SELFTEST directly implements FMT\_MOF.1

## FMT\_SMF.1/PP

SF.ACS directly implements FMT\_SMF.1/PP.

## FMT\_SMF.1/SW-Upgrade

SF.UPDATE directly implements FMT\_SMF.1/SW-Upgrade.

#### FMT\_SMR.1//TC

SF.IA\_KEY relates authentication data to IDs and associated roles and thus fulfils FMT\_SMR.1//TC.

#### FPR\_UNO.1

SF.ACS directly implements FPR\_UNO.1.

#### FPT\_FLS.1

SF.SELFTEST preserves the secure state on internal faults ([GST] RLB\_203). SF.FAIL\_PROT preserves the secure state on deviations of specific values for power supply or even interruptions ([GST] RLB\_210, RLB\_210).

#### FPT\_PHP.2//Power\_Deviation

SF.FAIL\_PROT directly implements FPT\_PHP.2//Power\_Deviation

## FPT\_PHP.3

SF.FAIL\_PROT directly implements FPT\_PHP.3

#### FPT\_STM.1

document number	version	last change	author	status	page
1030-100-SEC-EN31	31	2017-01-13	Dr. Horst Kießling	APPR	105 of 121

SF.ACS ensures that user data (here time information) may only be processed from the right input sources – VU's real time clock. SF.SECAUDIT is able to provide reliable time stamps.

## FPT\_TDC.1/IS

SF.ACS directly implements FPT\_TDC.1/IS.

## FPT\_TDC.1/SW-Upgrade

SF.UPDATE directly implements FPT\_TDC.1/SW-Upgrade.

#### FPT\_TST.1

SF.SELFTEST directly implements FPT\_TST.1.

#### FRU\_PRS.1

SF.ACS directly implements FRU\_PRS.1.

## 9.3.2 Assurance Measures Rationale

The assurance measures of the developer as referred in sections 8.2 and 9.2 are suitable and sufficient to meet the CC assurance level EAL4 augmented by AVA\_VAN.5 and ATE\_DPT.2 as claimed in section 8.2. In particular, the deliverables listed in chapter 9.2 are suitable and sufficient to document that the assurance requirements are met.

document number	version	last change	author	status	page
1030-100-SEC-EN31	31	2017-01-13	Dr. Horst Kießling	APPR	106 of 121

# **10 Statement of Compatibility**

This is a statement of compatibility between this Composite Security Target and the Security Target of the INFINEON Security Controller M7892 G12 [SCST]. It is made in strict accordance with [AIS36].

# 10.1 Relevance of Security Controller TSF

The following table shows the relevance of the Security Controller security functions for the composite Security Target:

Security Controller TSF	Relevant	Not Relevant
SF_DPM: Device Phase Management	X	
SF_PS: Protection against Snooping	X	
SF_PMA: Protection against Modifying Attacks	X	
SF_PLA: Protection against Logical Attacks	X	
SF_CS: Cryptographic Support	X	

 Table 12: Relevance of Security Controller TSF for Composite ST

Cryptographic support includes Triple-DES (relevant), AES (relevant), RSA (relevant), EC (not relevant), SHA-2 (SHA-256 relevant, SHA-512 not relevant), TRNG (relevant) and PRNG (not relevant).

# **10.2 Security Requirements**

## **10.2.1 Security Functional Requirements**

Security Functional Requirements of the TOE

The following SFRs are definitely tachograph specific and have no conflicts with the SFRs of the Security Controller but could not be traced or mapped to the SFRs of the Security Controller:

FAU GEN.1 FAU SAR.1 FAU STG.4 FCS CKM.2 FCS\_CKM.3 FDP\_ETC.2 FDP\_ITC.1 FDP\_ITC.2/IS FDP ITC.2/SW-Upgrade FIA AFL.1/MS FIA AFL.1/TC FIA AFL.1/Remote FIA ATD.1//TC FIA UAU.1/TC FIA\_UAU.1/PIN FIA\_UAU.2//MS FIA\_UAU.3/MS

document number	version	last change	author	status	page
1030-100-SEC-EN31	31	2017-01-13	Dr. Horst Kießling	APPR	107 of 121

FIA\_UAU.3/TC FIA\_UAU.5/TC FIA\_UAU.6/MS FIA\_UAU.6/TC FIA\_UID.2/MS FIA\_UID.2/TC FMT\_MOF.1 FMT\_SMF.1/PP FMT\_SMF.1/SW-Upgrade FMT\_SMR.1//TC FPT\_STM.1 FPT\_TDC.1/IS FPT\_TDC.1/SW-Upgrade FRU\_PRS.1

Security Functional Requirements of the Security Controller

FAU SAS.1 not relevant, because not applicable, no conflict FCS RNG.1 covered by FCS CKM.1 FCS\_COP.1/TDES covered by FCS COP.1/DES covered by FCS CKM.4 FCS CKM.4/TDES covered by FCS\_COP.1/AES FCS\_COP.1/AES FCS CKM.4/AES covered by FCS CKM.4 not relevant, because not used, no conflict FCS\_COP.1/TDES\_SCL FCS\_CKM.4/TDES\_SCL not relevant, because not used, no conflict FCS COP.1/AES SCL not relevant, because not used, no conflict FCS\_CKM.4/AES\_SCL not relevant, because not used, no conflict covered by FCS\_COP.1/RSA FCS\_COP.1/RSA-v2.03.008 FCS COP.1/ECDSA-v2.03.008 not relevant, because not used, no conflict FCS COP.1/ECDH-v2.03.008 not relevant, because not used, no conflict FCS\_COP.1/SHA covered by FCS COP.1/SHA-256 FCS\_CKM.1/RSA-v2.03.008 not relevant, because not used, no conflict FCS\_CKM.1/EC-v2.03.008 not relevant, because not used, no conflict covered by FDP\_ACC.1/\* (see table below) FDP\_ACC.1 covered by FDP\_ACF.1/\* (see table below) FDP ACF.1 FDP IFC.1 covered by FDP RIP.1, FPR UNO.1 FDP ITT.1 covered by FDP\_RIP.1, FPR\_UNO.1 FDP SDC.1 not relevant, because not used, no conflict FDP SDI.1 covered by FDP SDI.2, FAU STG.1 FDP SDI.2 covered by FDP\_SDI.2, FAU\_STG.1 FMT LIM.1 covered by FDP RIP.1, FPR UNO.1 covered by FDP\_RIP.1, FPR\_UNO.1 FMT LIM.2 FMT\_LIM.1/Loader not relevant, because the Flash Loader will be deactivated during personalisation of the TOE, no conflict FMT\_LIM.2/Loader not relevant, because the Flash Loader will be deactivated during personalisation of the TOE, no conflict FMT\_MSA.1 covered by FMT\_MSA.1 covered by FMT\_MSA.3/\* (see table below) FMT\_MSA.3 covered by FDP\_ACC.1/\*, FDP\_ACF.1/\* (see table below) FMT\_SMF.1 FPT\_FLS.1 covered by FPT\_FLS.1 FPT\_ITT.1 covered by FDP\_RIP.1, FPR\_UNO.1 FPT\_PHP.3 covered by FPT\_PHP.2//Power\_Deviation, FPT\_PHP.3 covered by FPT\_TST.1 FPT\_TST.2 FRU\_FLT.2 covered by FPT\_FLS.1

Tracing of Security Controller SFRs to TOE SFRs

document number	version	last change	author	status	page
1030-100-SEC-EN31	31	2017-01-13	Dr. Horst Kießling	APPR	108 of 121

Security Controller SFRs						/2.03.008																	
TOE SÈRS	FCS_RNG.1	FCS_COP.1/TDES	FCS CKM.4/TDES	FCS COP.1/AES	FCS CKM.4/AES	FCS COP.1/RSA-v2.03.008	FCS COP.1/SHA	FDP_ACC.1	FDP_ACF.1	FDP_IFC.1	FDP_ITT.1	FDP_SDI.1	FDP_SDI.2	FMT_LIM.1	FMT_LIM.2	FMT_MSA.1	FMT_MSA.3	FMT_SMF.1	FPT_FLS.1	FPT_ITT.1	FPT_PHP.3	FPT_TST.2	FRU_FLT.2
FAU_STG.1												Х	Х										
FCS_CKM.1	Х																						
FCS_COP.1/TDES		Х																					
FCS_COP.1/AES				Х																			
FCS_COP.1/RSA						Х																	
FCS_COP.1/SHA- 256							Х																
FCS_CKM.4			Х		Х																		
FDP_ACC.1/FIL								Х										Х					
FDP_ACC.1/FUN								Х										Х					
FDP_ACC.1/DAT								Х										Х					
FDP_ACC.1/UDE								Х										Х					
FDP_ACC.1/IS								Х										Х					
FDP_ACC.1/SW- Upgrade								Х										Х					
FDP_ACF.1/FIL									Х									Х					
FDP_ACF.1/FUN									Х									Х					
FDP_ACF.1/DAT									Х									Х					
FDP_ACF.1/UDE									Х									Х					
FDP_ACF.1/IS									Х									Х					
FDP_ACF.1/SW- Upgrade									Х									Х					
FDP_RIP.1										Х	Х			Х	Х					Х			
FDP_SDI.2												Х	Х										
FMT_MSA.1																Х							
FMT_MSA.3/FUN																	Х						
FMT_MSA.3/FIL																	Х						
FMT_MSA.3/DAT																	Х						
FMT_MSA.3/IS																	Х						
FMT_MSA.3/UDE																	Х						
FMT_MSA.3/SW-																	Х						
document numb 1030-100-SEC-				V	ersio 31	n		t cha 17-01			Dr.		hor t Kieß	ling		stat APF			10	page 9 of		]	

# INTELLIC

Security Controller SFRs TOE SFRs	FCS_RNG.1	FCS_COP.1/TDES	FCS CKM.4/TDES	FCS COP.1/AES	FCS CKM.4/AES	FCS COP.1/RSA-v2.03.008	FCS COP.1/SHA	FDP_ACC.1	FDP_ACF.1	FDP_IFC.1	FDP_ITT.1	FDP_SDI.1	FDP_SDI.2	FMT_LIM.1	FMT_LIM.2	FMT_MSA.1	FMT_MSA.3	FMT_SMF.1	FPT_FLS.1	FPT_ITT.1	FPT_PHP.3	FPT_TST.2	FRU_FLT.2
Upgrade																							
FPR_UNO.1										Х	Х			Х	Х					Х			
FPT_FLS.1																			Х				Х
FPT_PHP.2//Powe r_Deviation																					Х		
FPT_PHP.3																					Х		
FPT_TST.1																						Х	

# **10.2.2 Security Assurance Requirements**

The level of assurance of the TOE given in chapter 4 is EAL4 augmented with the components ATE\_DPT.2 and AVA VAN.5.

The level of assurance of the Security Controller is EAL 6 augmented with the component ALC\_FLR.1 according to [SCST].

This shows that the Security Assurance Requirements of the TOE matches the Security Assurance Requirements of the hardware.

# **10.3 Security Objectives**

Security Objectives for the Security Controller

O.Phys-Manipulation	Protection against Physical Manipulation:	No conflict.
O.Phys-Probing	Protection against Physical Probing:	No conflict.
O.Malfunction	Protection against Malfunction due to Environmental Stress:	No conflict.
O.Leak-Inherent	Protection against Inherent Information Leakage:	No conflict.
O.Leak-Forced	Protection against Forced Information Leakage:	No conflict.
O.Abuse-Func	Protection against Abuse of Functionality:	No conflict.
O.Identification	TOE Identification:	No conflict.
O.RND	Random Numbers:	No conflict.
O.Cap_Avail_Loader	Capability and availability of the Loader, valid only for the TOE	derivatives
	delivered with activated Flash Loader	No conflict.
O.TDES	Cryptographic service Triple-DES	No conflict.
O.AES	Cryptographic service AES	No conflict.
O.SHA	Cryptographic service Hash function	No conflict.
O.Add-Functions	Additional specific security functionality:	No conflict.
O.Mem-Access	Area based Memory Access Control:	No conflict.

Security Objectives for the Security Controller Environment

document number	version	last change	author	status	page
1030-100-SEC-EN31	31	2017-01-13	Dr. Horst Kießling	APPR	110 of 121



OE.Process-Sec-IC	Protection during composite product manufacturing:
OE.Resp-Appl	Treatment of User Data:
OE.Lim_Block_Loader	Limitation of capability and blocking the Loader

No conflict. No conflict. No conflict.

# Security Objectives of the TOE

No conflict.
No conflict.

Security Objectives of the TOE Environment (only objectives of the design and manufacturing environment are relevant) No conflict. **OE**.Development OE.Manufacturing No conflict. OE.Sec\_Data\_Generation No conflict. OE.Sec\_Data\_Transport No conflict. OE.Delivery No conflict. OE.Software Upgrade No conflict. No conflict. OE.Sec\_Data\_Strong OE.Test\_Points No conflict.

Tracing of Security Controller objectives to TOE objectives

document number	version	last change	author	status	page
1030-100-SEC-EN31	31	2017-01-13	Dr. Horst Kießling	APPR	111 of 121

Objectives for the TOE Objectives for the Security Controller hardware	O.Access	O.Accountability	O.Audit	O.Authentication	O.Integrity	O.Output	O.Processing	O.Reliability	O.Secured_Data_Exchange	O.Software_Analysis	O.Software_Upgrade
O.Phys-Manipulation			Х			Х	Х	Х		Х	
O.Phys-Probing						Х	Х	Х		Х	
O.Malfunction		Х	Х		Х	Х		Х			
O.Leak-Inherent	Х					Х	Х	Х		Х	
O.Leak-Forced	Х		Х			Х	Х	Х		Х	
O.Abuse-Func	Х	Х	Х		Х	Х	Х	Х		Х	
O.RND	Х	Х	Х		Х	Х	Х	Х	Х	Х	
O.TDES									Х		
O.AES											Х
O.SHA											Х
O.Add-Functions									Х		Х
O.Mem-Access	Х						Х	Х	Х	Х	Х

Table 13: Mapping of Security Controller objectives to TOE objectives

The security objectives of the design and manufacturing environment of the TOE include in general meaning parts of the security objectives of the Security Controller. Other parts are covered by the security objectives of the TOE (O.Access, O.Authenticate, O.Integrity, O.Processing, O.Secured\_Data\_Exchange, O.Software\_Analysis, O.Software\_Upgrade), see assumption section 10.4.1. The security objective of the Security Controller O.Identification cannot be mapped because it is related to the production life cycle phase only. The security objective of the Security Controller O.Cap\_Avail\_Loader cannot be mapped because the Flash Loader is deactivated during personalisation of the TOE in the production life cycle phase (before operational use).

# 10.4 Compatibility: TOE security environment

# 10.4.1 Assumptions

The following list shows that neither assumptions of the TOE nor of the Security Controller have any conflicts between each other. They are covered by appropriate Security Objectives.

Assumptions of the Security Controller hardware

A.Process-Sec-IC F	Protection du	ring Packaging, Fi	nishing and Persor	alisation: N	o conflict
document number	version	last change	author	status	page
1030-100-SEC-EN31	31	2017-01-13	Dr. Horst Kießling	APPR	112 of 121

A.Resp-Appl A.Key-Function	No conflict No conflict		
Assumptions of the	TOE		
A.Activation	Activation of the TOE:	No conflict	
A.Approved_Workshop	Approved workshops:	No conflict	
A.Card_Availability	Availability of Tachograph Cards:	No conflict	
A.Card_Tracebility	Tracebility of delivered Tachograph Cards:	No conflict	
A.Controls	Law conformance controls:	No conflict	

A.ControlsLaw conformance controls:A.Driver\_Card\_UniquenessUniqueness of the driver card:A.Faithful\_CalibrationFaithful calibration:A.Faithful\_DriversFaithful drivers:A.Regular InspectionsRegular inspection and calibration:

The assumptions do not have conflicts because it is obvious that the assumptions are made for different levels - controller level without respect to an application and Tachograph application level.

Assumptions for the<br/>Security ControllerSecurity Objectives of the TOE and environment covering themA.Process-Sec-ICOE.Development, OE.Manufacturing, OE.Sec\_Data\_TransportA.Resp-ApplOE.Development, OE.Manufacturing, OE.Test\_Points, O.Access,<br/>O.Authenticate, O.Integrity, O.Processing, O.Secured\_Data\_Exchange,<br/>O.Software\_Analysis, O.Software\_UpgradeA.Key-FunctionOE.Development, OE.Manufacturing, OE.Sec\_Data\_Transport,<br/>OE.Test\_Points, O.Access, O.Authenticate, O.Integrity,<br/>O.Secured\_Data\_Exchange, O.Software\_Upgrade

Tracing of Security Controller assumptions to Security Objectives

Table 14: Mapping of Security Controller assumptions to TOE objectives

### 10.4.2 Threats

The threats of the TOE and the Security Controller have no conflicts between each other. They are shown in the following.

Threats of the Security Controller

T.Phys-Manipulation	Physical Manipulation:	No conflict
T.Phys-Probing	Physical Probing:	No conflict
T.Malfunction	Malfunction due to Environmental Stress:	No conflict
T.Leak-Inherent	Inherent Information Leakage:	No conflict
T.Leak-Forced	Forced Information Leakage:	No conflict
T.Abuse-Func	Abuse of Functionality:	No conflict
T.RND	Deficiency of Random Numbers:	No conflict
T.Mem-Access	Memory Access Violation:	No conflict

Threats of the TOE

T.Card_Data_Exchange:	No conflict
T.Faults:	No conflict

1						
	document number	version	last change	author	status	page
	1030-100-SEC-EN31	31	2017-01-13	Dr. Horst Kießling	APPR	113 of 121

No conflict

No conflict

No conflict

No conflict

T.Output_Data: T.Access:	No conflict No conflict
T.Calibration_Parameters:	No conflict
T.Clock:	No conflict
T.Design:	No conflict
T.Environment:	No conflict
T.Fake_Device:	No conflict
T.Hardware:	No conflict
T.Identification:	No conflict
T.Motion_Data:	No conflict
T.Power_Supply:	No conflict
T.Security_Data:	No conflict
T.Software:	No conflict
T.Stored_Data:	No conflict
T.Tests:	No conflict
T.Non_Activated:	No conflict

# Tracing of Security Controller threats to TOE threats

Threats for the TOE Threats for the Security Controller hardware	.Card_Data_Exchange	T.Faults	F.Output_Data	T.Access	.Calibration_Parameters	T.Clock	Design	T.Environment	T.Fake_Device	<b>C.Hardware</b>	T.Identification	T.Motion_Data	T.Power_Supply	Security_Data	<b>F.Software</b>	Stored_Data	Tests	T.Non_Activated
	H				H	•	H	•						Η.		F.		Η.
T.Phys-Manipulation	Х	Х	Х	Х	Х	Х	Х	Х	Х	Х	Х	Х	Х	Х	Х	Х	Х	
T.Phys-Probing	Х	Х	Х		Х	Х	Х	Х	Х	Х		Х	Х	Х	Х	Х	Х	
T.Malfunction	Х	Х	Х	Х	Х		Х	Х	Х	Х	Х	Х	Х	Х	Х	Х	Х	
T.Leak-Inherent	Х	Х	Х	Х	Х	Х	Х	Х	Х	Х		Х	Х	Х	Х	Х	Х	
T.Leak-Forced	Х	Х	Х		Х	Х	Х	Х	Х	Х		Х	Х	Х	Х	Х	Х	
T.Abuse-Func	Х	Х	Х		Х	Х	Х	Х	Х	Х		Х	Х	Х	Х	Х	Х	
T.RND	Х	Х	Х		Х	Х	Х	Х	Х	Х		Х	Х	Х	Х	Х	Х	
T.Mem-Access	Х	Х		Х	Х	Х	Х	Х	Х	Х		Х	Х	Х	Х	Х	Х	

 Table 15: Mapping of Security Controller threats to TOE threats

The results are not unexpected, because all security features of the Security Controller are important for and used by the TOE. The whole security of the TOE is based on the security of the Controller. If the Security Controller would not be able to counter one of its threats nearly all threats could not be countered by the TOE.

# **10.4.3 Organisational Security Policies**

The Organisational Security Policies of the TOE and the Security Controller have no conflicts between each other. They are shown in the following list.

Organisational Security Policies of the Security Controller

document number	version	last change	author	status	page
1030-100-SEC-EN31	31	2017-01-13	Dr. Horst Kießling	APPR	114 of 121

P.Process-TOE	Protection during TOE Development and Production:	No conflict.
P.Add-Functions	Additional Specific Security Functionality:	No conflict.
P.CryptoService	Cryptographic services of the TOE	No conflict.
P.Lim_Block_Loader	Limiting and Blocking the Loader Functionality	No conflict.

Organisational Security Policies of the TOE

OSP.Accountability:	No conflict.
OSP.Audit:	No conflict.
OSP.Processing:	No conflict.
OSP.Test_Points:	No conflict.
OSP.Type_Approved_MS:	No conflict.
OSP.SW_Upgrade:	No conflict.
OSP.PKI:	No conflict.
OSP.MS_Keys:	No conflict.

Tracing of Security Controller objectives to TOE objectives

OSPs for the TOE OSPs for the Security Controller	<b>OSP.Accountability</b>	OSP.Audit	OSP.Processing	OSP.Test_Points	OSP.Type_Approved_MS	OSP.SW_Upgrade	OSP.PKI	OSP.MS_Keys	Not applicable
P.Process-TOE (Identification during TOE Development and Production)									Х
P.Add-Functions (Additional Specific Security Functionality)						Х			
P.CryptoService (Cryptographic services of the TOE)						Х			
P.Lim_Block_Loader (Limiting and Blocking the Loader Functionality)									х
Not applicable	Х	Х	Х	Х	Х		Х	Х	

Table 16: Mapping of Security Controller OSPs to TOE OSPs

# **10.5 Conclusion**

Overall no contradictions between the Security Targets of the TOE and the Security Controller hardware are found.

document number	version	last change	author	status	page
1030-100-SEC-EN31	31	2017-01-13	Dr. Horst Kießling	APPR	115 of 121

# INTELLIC

document number	version	last change	author	status	page
1030-100-SEC-EN31	31	2017-01-13	Dr. Horst Kießling	APPR	116 of 121

INTELLIC

# 11 Annex

11.1 (	Glossary and list of acronyms
A.x	Assumption
CA	Certification Authority
AES	Advanced Encryption Standard
CBC	Cipher Block Chaining
CC	Common Criteria
CCMB	Common Criteria Management Board
DES EAL	Data Encryption Standard Evaluation Assurance Level (a pre-defined package in CC)
ECB	Electronic Code Book (an operation mode of a block cipher; here of TDES)
	/ Multiple programmable ROM
EQTj.C	
-	Equipment Public Key
EQTj.SK	Equipment Private Key
ERCA	European Root Certification Authority (see Administrative Agreement
	17398-00-12 (DG-TREN))
EUR.PK	
SF.x	Security Function
Flash GST	Multiple programmable ROM memory with sector erase. Generic Security Target for VU as defined in [GST]
ITSEC	Information Technology Security Evaluation Criteria
ISO	International Standardisation Organisation
JIL	Joint Interpretation Library
KID	Identification key, will manage the pairing between a motion sensor and the
	vehicle unit
Km	Master key, will manage the pairing between a motion sensor and the
	vehicle unit
KmVU	Part of the Master key stored in the VU, will manage the pairing between a
KmWC	motion sensor and the vehicle unit Part of the Master key stored in the workshop card, will manage the pairing
RIIWC	between a motion sensor and the vehicle unit
KP	Pairing key, will manage the pairing between a motion sensor and the
	vehicle unit
KSM	Session key between motion sensor and vehicle unit
KST	Session key between tachograph cards and vehicle unit
LED	Light Emitting Diode
MAC	Message Authentication Code
MC	Main Controller
MD	Management Device as defined in [GST] Motion Sensor
MS MSA	Member State Authority
MSCA	Member State Certification Authority (see Administrative Agreement
moort	17398-00-12 (DG-TREN))
MSi.C	Member State certificate
NCA	National Certification Authority
0.x	Security Objective of the TOE
document n 1030-100-S	
	· · · · · · · · · · · · · · · · · · ·

- OE.x Security Objective of the Environment
- OS Operating System
- OSP Organisational security policy
- PIN Personal Identification Number
- PKI Public Key Infrastructure
- PP Protection Profile
- RAD Reference Authentication Data
- RAM Random Access Memory (loses data if detached from a power supply)
- REQxxx A requirement from [EU], where 'xxx' represents the requirement number.
- ROM Read Only Memory (stores data independent of a power supply)
- RSA Rivest-Shamir-Adleman Algorithm
- SAR Security Assurance Requirement
- RTC Real time clock
- SC Security Controller
- SEF Security Enforcing Function
- SF Security Function
- SFP Security Function Policy (see CC part 2)
- SFR Security Functional Requirement
- ST Security Target
- TC Tachograph Card
- TDES Triple-DES (see FIPS PUB 46-3)
- TOE Target of Evaluation
- ToSS TOE Security Service
- TSF TOE Security Functionality
- T.x Threat
- UDI.PK public key of the update issuer
- UDI.SK private key of the update issuer
- VAD Verification Authentication Data
- VU Vehicle Unit

document number	version	last change	author	status	page
1030-100-SEC-EN31	31	2017-01-13	Dr. Horst Kießling	APPR	118 of 121

# 11.2 Bibliography

- [CC1] Common Criteria, Part 1: Common Criteria for Information Technology Security Evaluation, Part 1: Introduction and general model, Version 3.1, Revision 4, September 2012 [CC2] Common Criteria, Part 2: Common Criteria for Information Technology Security Evaluation, Part 2: Security functional components, Version 3.1, Revision 4, September 2012 [CC3] Common Criteria, Part 3: Common Criteria for Information Technology Security Evaluation, Part 3: Security assurance components, Version 3.1, Revision 4, September 2012 [CM] Common Methodology for Information Technology Security Evaluation, Evaluation methodology, Version 3.1, Revision 4, September 2012 Anwendungshinweise und Interpretationen zum Schema, AIS36, Version 3, [AIS36] 19.10.2010, Bundesamt für Sicherheit in der Informationstechnik
- [CSM] Appendix 11 of Annex I B of Commission Regulation (EEC) No. 1360/2002 – Common Security Mechanisms
- [EU] Annex 1B of Commission Regulation (EC) No.1360/2002 on recording equipment in road transport: Requirements for Construction, Testing, Installation and Inspection (in: Official Journal of the European Communities, L 207 / 1 ff.), Commission of the European Communities, 05.08.2002.

### corrected by

Corrigendum in Official Journal of the European Communities L 77, 13.3.2004, p.71–86 (EN):

Corrigendum to Commission Regulation (EC) No. 1360/2002 of 13 June 2002 adapting for the seventh time to technical progress Council Regulation (EEC) No. 3821/85 on recording equipment in road transport (Official Journal of the European Communities L 207 of 5 August 2002).

### corrected by

Commission Regulation (EC) No 432/2004 of 5 March 2004 adapting for the eighth time to technical progress Council Regulation (EEC) No 3821/85 of 20 December 1985 on recording equipment in road transport

### corrected by

COMMISSION REGULATION (EC) No 68/2009 of 23 January 2009 adapting for the ninth time to technical progress Council Regulation (EEC) No 3821/85 on recording equipment in road transport.

# corrected by

COMMISSION REGULATION (EU) No 1266/2009 of 16 December 2009 adapting for the tenth time to technical progress Council Regulation (EEC)

document number	version	last change	author	status	page
1030-100-SEC-EN31	31	2017-01-13	Dr. Horst Kießling	APPR	119 of 121

No 3821/85 on recording equipment in road transport (Text with EEA relevance)

- [EU1B] Annex I B of Commission Regulation (EC) No. 1360/2002 'Requirements for construction, testing, installation and inspection', 05.08.2002 and last amended by CR (EC) No. 432/2004 and corrigendum dated as of 13.03.2004 (OJ L 77)
- [GST] Appendix 10 of Annex I B of Commission Regulation (EEC) No. 1360/2002 – Generic Security Targets
- [SCST] Public Security Target, Common Criteria EAL6 augmented / EAL6+, M7892 Design Steps D11 and G12, Author: Oleg Rudakov, Revision 1.7 as of 2016-11-16
- [ISO9001] ISO 9001:2008, First edition: 2000 http://www.iso.org/iso/rss.xml?csnumber=46486&rss=detail
- [ISO7816] ISO/IEC 7816-2 Information technology . Identification cards . Integrated circuit(s) cards with contacts . Part 2:Dimensions and location of the contacts. First edition: 1999.

ISO/IEC 7816-3 Information technology . Identification cards . Integrated circuit(s) cards with contacts . Part 3: Electronic signals and transmission protocol. Edition 2: 1997.

ISO/IEC 7816-4 Information technology . Identification cards . Integrated circuit(s) cards with contacts . Part 4: Interindustry commands for interexchange. First edition: 1995 + Amendment 1: 1997.

ISO/IEC 7816-6 Information technology . Identification cards . Integrated circuit(s) cards with contacts . Part 6: Interindustry data elements. First Edition: 1996 + Cor 1: 1998.

ISO/IEC 7816-8 Information technology . Identification cards . Integrated circuit(s) cards with contacts . Part 8: Security related interindustry commands. First Edition: 1999.

- [ISO9796] ISO/IEC 9796-2 Information Technology . Security techniques . Digital signature schemes giving message recovery . Part 2: Mechanisms using a hash function. First edition: 1997
- [ISO16844] ISO 16844-3 Road vehicles . Tachograph systems . Motion Sensor Interface. WD 3-20/05/99.
- [JIL] JIL Security Evaluation and Certification of Digital Tachographs, Version 1.12, JIL Working Group (BSI, CESG, DCSSI, NLNCSA), June 2003.
- [PPT] Protection Profile 'Digital Tachograph Vehicle Unit (VU PP)', BSI-CC-PP-0057, version 1.0 as of 13th July 2010
- [TR-02102] Kryptographische Verfahren: Empfehlungen und Schlüssellängen, BSI-Technische Richtlinie, Version 1.0, 20.06.2008

[FIPS 197] Federal Information Processing Standards Publication 197 (FIPS PUB 197). Advances Encryption Standard (AES), 2001

document number	version	last change	author	status	page
1030-100-SEC-EN31	31	2017-01-13	Dr. Horst Kießling	APPR	120 of 121

- [NIST SP800-38A] NIST. Recommendation for Block Cipher Modes of Operation: Methods and Techniques, Special Publication SP800-38A, National Institute of Standards and Technology, Technology Administration, U.S. Department of Commerce, 2001
- [NIST SP800-38B] NIST. Recommendation for Block Cipher Modes of Operation: The CMAC Mode for Authentication, Special Publication SP800-38B, National Institute of Standards and Technology, Technology Administration, U.S. Department of Commerce, 2001
- [NIST SP800-38D] NIST Special Publication 800-38D. November, 2007, Recommendation for Block Cipher Modes of Operation: Galois/Counter Mode (GCM) and GMAC
- [NIST SHA] FIPS PUB 180-4, FEDERAL INFORMATION PROCESSING STANDARDS PUBLICATION, Secure Hash Standard (SHS), August 2015
- [NIST SHA-USAGE] NIST Special Publication 800-107, Revision 1, Recommendation for Applications Using Approved Hash Algorithms, August 2012

document number	version	last change	author	status	page
1030-100-SEC-EN31	31	2017-01-13	Dr. Horst Kießling	APPR	121 of 121