# Huawei UNC V100R001C20SPC200 with Patch V100R001C20SPH230 Security Target

Version: V2.3

Date of issue: 2023-03-03



Huawei Technologies Co., Ltd.

# **Table of Contents**

1 INTRODUCTION
1.1 ST reference
1.2 TOE reference
1.3 TOE overview
1.3.1 TOE type
1.3.2 TOE usage and major security features
1.3.3 Non-TOE Hardware and Software10
1.3.4 Non evaluated security features
1.4 TOE description11
1.4.1 Physical scope of the TOE11
1.4.2 Logical scope of the TOE12
1.4.3 Evaluated configuration
2 CONFORMANCE CLAIMS14
2.1 CC Conformance Claim14
3 SECURITY PROBLEM DEFINITION 14
3.1 Threats14
3.1.1 Assets
3.1.2 Threat Agents15
3.1.3 Threat
3.2 OSP
3.2.1 OSP.AUDIT
3.3 Assumptions16
3.3.1 A.PHYSICAL_PROTECTION16
3.3.2 A.LIMITED_FUNCTIONALITY16
3.3.3 A.TRUSTED_ADMINISTRATOR16
3.3.4 A.ADMIN_CREDENTIALS_SECURE17
3.3.5 A.COMPONENTS RUNNING

3.3.6 A.RESIDUAL_INFORMATION	
3.3.7 A.NETWORK_SEGREGATION	17
3.3.8 A.TIME	
3.3.9 A.ENVIRONMENT_ACL	
4 SECURITY OBJECTIVES	17
4.1 Security Objectives for the TOE	17
4.2 Security Objectives for the Operational Environment	
4.3 Security Objectives rationale	
<b>5 SECURITY REQUIREMENTS FOR THE TOE</b>	21
5.1 Conventions	21
5.2 Security Functional Requirements	
5.2.1 Security Audit (FAU)	
5.2.2 User Data Protection (FDP)	
5.2.3 Identification and Authentication (FIA)	
5.2.4 Security Management (FMT)	
5.2.5 TOE Access (FTA)	
5.2.6 Trusted Path/Channels (FTP)	
5.3 Security Requirements Dependency Rationale	
5.4 Security Functional Requirements Rationale	
5.5 Security Assurance Requirements	
5.6 Security Assurance Requirements Rationale	
6 TOE SUMMARY SPECIFICATION	
6.1 Auditing	
6.2 Communication Security	
6.2.1 HTTPS	
6.2.2 SSH	
6.3 Authentication	
6.4 Access Control	

7 ACRONYMS AND ABBREVIATIONS
6.5 Security management
6.4.1 ACL

# List of figures

Figure 1	TOE and its environment	9
Figure 2	Hardware and Software	0

# List of tables

Table 1	IT Environment Components	10
Table 2	Physical Scope	11
Table 3	Security objectives for the TOE	17
Table 4	Security objectives for the operational environment	18
Table 5	Security objectives for the rationale	18
Table 6	Security Functional Requirements	22
Table 7	Dependencies between TOE Security Functional Requirements	28
Table 8	Coverage for the Security Objectives	30
Table 9	Rationale for the Security Requirements	30
Table 1(	) Security Assurance Requirements	31
Table 11	Matrix table for user group and user role	34
Table 12	2 User level and authorized functions	34

# **Revision History**

Date	Revision Version	Change Description	Author
2018-09-30	V1.0	Initial draf	Huawei
2019-01-25	V1.3	Update	Huawei
2022-07-20	V2.0	Initial version for evaluation 2022	Huawei
2022-10-19	V2.1	Update physical scope	Huawei
2022-12-16	V2.2	Updated Version	Huawei
2023-03-03	V3.3	Updated Version	Huawei

# **1** INTRODUCTION

This section contains the ST reference, TOE reference, TOE overview and TOE description of Huawei UNC.

## **1.1** ST REFERENCE

This ST is uniquely identified as below,

Title: Huawei UNC V100R001C20SPC200 with Patch V100R001C20SPH230 Security Target

Version: V2.3

Author: Huawei Technologies Co., Ltd.

Publication date: 2023-03-03

### **1.2 TOE REFERENCE**

The TOE is identified as below,

**TOE name:** Huawei UNC

**TOE version:** V100R001C20SPC200 with Patch V100R001C20SPH230

Developer: Huawei Technologies Co., Ltd.

## **1.3** TOE OVERVIEW

#### **1.3.1** TOE type

The TOE is server service software that is deployed on CloudOS, which serves as a united network controller.

UNC authenticates mobile subscribers onto the network system and tracks active and idle subscribers on the network system. UNC pages mobile subscribers when it is triggered by new data arriving for an idle subscriber at the assigned Serving GW (gateway). When a subscriber attaches to an eNodeB, the eNodeB select a UNC. UNC in turn selects the Serving GW and the PDN GW that will handle bearer packets of the subscriber. There are procedures to relocate a subscriber to a new UNC (and potentially a new Serving GW), when an active or idle subscriber moves to a new area outside of the current UNC control.

#### **1.3.2** TOE usage and major security features

#### **1.3.2.1***TOE Usage*

In this section, the usage and its major security features are summarised, TOE type and major non-TOE hardware/software/firmware required by the TOE are summarised.

The UNC is a unified service node used in General Packet Radio Service (GPRS), Universal Mobile Telecommunications System (UMTS), Long-Term Evolution (LTE) and 5G NSA networks. The UNC provides the functions of the serving GPRS support node (SGSN) and mobility management entity (MME) and can be used as a separate SGSN, separate MME, or combined SGSN/MME. The UNC can also be used as a single network element (NE) to manage other UNCs.

The TOE is connected to WebLMT through TLS and to U2020 server through SSH. The TOE and its environment are shown in Figure 1 TOE and its environment.

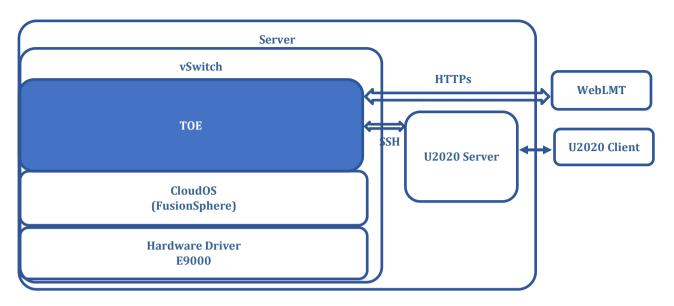


Figure 1 TOE and its environment

#### **1.3.2.2***TOE major security features*

The major security features implemented by the UNC and subject to evaluation are:

#### Auditing

The TOE generates and stores audit records for security-relevant management actions. The audit data can be queried by the authorized user. The TOE classifies the audit record into 2 categories according to the management scope and action: Operation logs, Security logs.

#### **Communications security**

The TOE provides communication security by using communication channels based on Secure Shell (SSH) and Transport Layer Security (TLS) protocols.

The TOE offers TLS encryption for communication between the WebLMT and the TOE, SSH encryption between the U2020 server and the TOE.

#### Authentication

The TOE authenticates its administrative users (referred as "users" hereafter) via individual usernames and passwords and grant different privileges to the user. The TOE is able to enforce password policies as well as "lockout" policies to defence password brute force attacks. Further, it is possible to limit login of specific users to specific time frames and define expiry dates for accounts and passwords. The user with different privileges can access different command groups and perform different functions. The TOE can detect unsuccessful authentication attempts, and lockout the account if the attempts is met to the maximum number of failure attempts.

#### Access control

The TOE can limit the session establishment via SSH/TLS using the blacklist/whitelist feature by matching the resource of the session establishment request against the blacklist/whitelist specified. The TOE can limit the user access to the TOE device or application using the ACL (Access Control List) feature by matching IP address and blacklist against ACL rules specified.

#### Security management

The following means are provided by the TOE for management of security functionality:

- User management
- Configuration of TLS/SSH for communications security
- ACL management

#### **1.3.3** Non-TOE Hardware and Software

The TOE is UNC software package which supports GPRS, UMTS, LTE or 5G NSA. It is deployed on CloudOS, while the platform is running on hardware boards. These hardware boards are TOE environment. The Cloud OS software are provided by Huawei and are part of the environment.

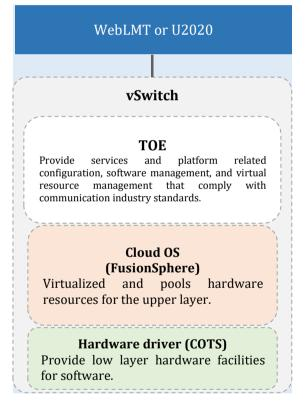


Figure 2 Hardware and Software

Table 1 IT Environment Components

Component	Required	Usage/Purpose Description for TOE performance	
Hardware layer	Required	The TOE runs over E9000 or RH2288H hardware platforms.	
Cloud OS	Required	The cloud OS provides virtual resources. It can be a Huawei FusionSphere	
vSwitch	Required	Virtual switch (vSwitch) provides connectivity between Cloud OS and WebLMT.	

Component	Required	Usage/Purpose Description for TOE performance
WebLMT	Required	The WebLMT is used to perform TOE management through TLS.
U2020 server	Required	Huawei U2020 server supports TOE management via SSH. U2020 server can be accessed only by "ems-ug".

Note: The TOE environment components are not evaluated given that they are not part of the TOE and therefore there is no assurance regarding these components.

#### **1.3.4** Non evaluated security features

Beside evaluated TOE is also capable to manage mobile subscribers, restrict mobile subscribers to access network by data usage or mobile subscribers' data plan, manage IP protocol processing, routing management, and packet forwarding, and data storage, data backup, and data pushing required by telecommunication services.

In addition, it provides service functions of serving GPRS support node (SGSN) and mobility management entity (MME), meeting various networking requirements of different carriers in different phases and operating scenarios, which includes using IPSec and TCP/IP protocols to provide data transmission protocol.

But these functions are out of the scope, out of the TSF defined in section 6 TOE Summary Specification. The TSF only includes auditing, communication security, authentication, access control and security management functionalities.

### **1.4 TOE description**

#### **1.4.1** Physical scope of the TOE

The release package for UNC is composed of software and documents. The UNC software package is in the form of binary compressed file.

The TOE base version, the signature file and its guidance documents can be downloaded from the Huawei's support website:

https://support.huawei.com/carrier/navi?coltype=software#col=software&detailId=PBI1-24027605&path=PBI1-21262245/PBI1-7899527/PBI1-22892303/PBI1-23710417/PBI1-22609865

The TOE patch version, the signature file and its guidance document can be downloaded from:

https://support.huawei.com/carrier/navi?coltype=software#col=software&detailId=PBI1-256197233&path=PBI1-21262245/PBI1-7899527/PBI1-22892303/PBI1-23710417/PBI1-22609865

To download the software, the user(s) need to have a Huawei account of the support website first, and please register an account role with download permission. To obtain a register account, the user(s) have to contact Huawei Customer Service via email (e.support@huawei.com)

The files and documents that compose the TOE are listed as following, in Table 2.

Software and DocumentsDescriptionFile typeSHA256UNC-<br/>Option3\_V100R001C20SP<br/>C200\_Install.zipBase software package<br/>(In the form of binary<br/>compressed files).Software<br/>827dc6ce0f32fd04d51147<br/>4331c320a6870b289c2

#### Table 2 Physical Scope

Software and Documents	Description	File type	SHA256
UNC- Option3_V100R001C20SP C200_Install.zip.asc	Signature file of base software package	Signature file	769f3b177c22a85cb48ac3 44ec815ad5c8a09dbda61a 77b321faa664da8f34cf
UNC- Option3_V100R001C20SP H230.zip	Patch software package	Software	5bffdc88c3490ef62d9ced0 87d9ae2317b5dcff8e4ab88 73b626679a9938f246
UNC- Option3_V100R001C20SP H230.zip.asc	Signature file of patch software package	Signature file	4f662935bd589ae3e76a96 20c292aac0eb05099e15e9 217e8e9656cd15fb5538
Huawei UNC V100R001C20SPC200 with Patch V100R001C20SPH230 Security Management Guide V2.0.pdf	The guidance documents of TOE	Document	2c406c21141736a91f056f 1a8424ac15f9f332cb6a387 feb5fa58699d4cdd249
Huawei UNC V100R001C20SPC200 with Patch V100R001C20SPH230 Installation Guide V2.1.pdf		Document	44a3000c97b450cf6944aa c1524993d10fc842c2325a b04a42c9db8daea8b4b7
Huawei UNC V100R001C20SPC200 with Patch V100R001C20SPH230 MML Commands Guide, part 1.pdf		Document	ed2e21d13549c895c35155 827a76a3b16e1291903776 4fdc210a1cb68c5fad7b
UNC V100R001C20SPC200 Upgrade Guide 01 (FusionSphere+E9000 Based on WebLMT, Applicable to V100R001C10SPC300 and Later).doc	TOE base version full installation guide (for Huawei engineer only)	Document	4d96af50b72b5d91d62143 13af9a50615fd89acd8bd05 13a8d1337e057833b37
UNC V100R001C20SPH230 Upgrade Guide (Upgrade by Using the WebLMT) 01.doc	TOE patch version full installation guide (for Huawei engineer only)	Document	04c9450e10d6c62cfb5d00 c6b6333224c6ede6a899dc 52baae2f57478b9f16f3

#### **1.4.2** Logical scope of the TOE

The TOE is composed of several security features. Each of the security features identified above consists of several security functionalities, as identified below.

(1) Auditing

- The TOE records operations on and events that occur to the device. The recorded operations and events are log messages. Log messages provide evidence for diagnosing and maintaining the TOE.
- The log records user operations, user management, security policy configuration, system management, etc. associating the identity of the user with the event.
- Only authorized users can view logs and users can select the log based on the time range and security level.
- The oldest log files are deleted if the audit trail exceeds the size of store device.

(2) Communication security

- The TOE supports trusted communications using TLS for the communication channel between the TOE and the WebLMT.
- The TOE supports trusted communications using SSH for the communication channel between the TOE and the U2020 server.

(3) Authentication

- The TOE supports password-based user authentication
- The TOE can grant different privileges to the user according to user roles.
- The TOE can enforce user password policy.
- In order to protect the TOE, the TSF can restrict the maximum number of concurrent sessions and can lock an interactive session after a time interval. The user should re-authentication prior to unlocking the session.
- The TOE can lock the user account for 5 minutes, if this user has 3 unsuccessful authentication attempts within 5 minutes.

(4) Access control

- The TOE supports IP-based Access Control List (ACL) to filter traffic destined to TOE to prevent internal traffic overload and service interruption.
- The TOE can limit the session establishment via SSH/TLS by blacklist/whitelist filtering, which compares the client of session establishment request with specified blacklist/whitelist. The TOE can reject the session establishment from the IP address in the blacklist, while accept the session establishment request from the IP address or in the whitelist.

(5) Secure Management

• The security management function of the TOE supports user management, , TLS and SSH configuration and ACL management.

#### **1.4.3** Evaluated configuration

The TOE (Huawei UNC version V100R001C20SPC200 with Patch V100R001C20SPH230) runs on a CloudOS, which is running on hardware platform, while the hardware platform is E9000, and the CloudOS is Huawei FusionSphere.

The following table defines all items involved in the TOE evaluated configuration:

Item	Item type	Requirement			
TOE	TOE	Huawei	UNC		version
		V100R001C205	SPC200	with	Patch

		V100R001C20SPH230
Browser	Microsoft Internet	Microsoft Internet Explorer 11
	Explorer	Firefox 64.X
	Firefox	Google Chrome 55.X
	Google Chrome	
Cloud OS	Fusion Sphere	Version HUAWEI Cloud Stack NFVI
		6.5.1
vSwitch	Virtual switch	N/A
Server	E9000	Version:
		E9000 Chassis V100R001C10SPC522
		RAM: 1113GB
		Hard disk: 6482GB
U2020 Server	Server application run on	Version U2020 V300R019C10SPC540
	E9000	

## **2** CONFORMANCE CLAIMS

## **2.1** CC CONFORMANCE CLAIM

This ST and the TOE conform to the version of CC as below:

Part 1: Introduction and general model Version 3.1 Revision 5

Part 2: Security functional components Version 3.1 Revision 5

Part 3: Security assurance components Version 3.1 Revision 5

This ST conforms to CC Part 2 conformant.

This ST conforms to CC Part 3 conformant.

This ST is EAL4 conformant as defined in [CC] Part 3, with the assurance level of EAL4 Augmented with ALC\_FLR.1.

## **3** SECURITY PROBLEM DEFINITION

The security problems addressed by the TOE and the operational environment of the TOE are defined in this section. Security problem definition shows the threats that are countered by the TOE, its operational environment, or a combination of both.

## **3.1** THREATS

#### **3.1.1** Assets

The classification of the different data types is given in the following:

- User Data: The TOE provides the secure communication service for the TOE users. The user data includes:
  - 0 user identifier

- user password
- user security attribute
- Audit Logs: The TOE stores audit logs for security events.
- SSH configuration parameters: The TOE stores SSH configuration parameters for SSH secure channel establishment:
  - o ACL rule name for SSH protocol
  - SSH server encryption algorithm
  - SSH server HMAC algorithm
  - 0 SSH server key exchange algorithm
  - **o** Session management configuration parameters
- **TLS configuration parameters**: The TOE stores TLS configuration parameters for HTTPS secure channel establishment:
  - o TLS cipher suites
  - ACL rule name for HTTPS protocol
  - o TLS version
- Access control list: The TOE stores ACL rule group and rule to restrict session establishment.
  - ACL rule name and rule group name
  - o IP address
  - 0 blacklist

#### 3.1.2 Threat Agents

The assets are threatened by the following threat agents:

#### TA.NETWORK\_M:

An attacker who can access the management network where the TOE is connected to.

#### **3.1.3** Threat

The combination of assets and threat agents gives rise to the following threats:

## **3.1.3.1**Communication Between Network Devices

I.UNAUTHORIZED_ADMINISTRATOR_ACCESS			
Attack	Attack Attackers disguise as device administrator to read and modify TOE assets		
Asset	sset User data, audit logs, SSH configuration parameters, TLS configuration parameters, access control list		
Agent	TA.NETWORK_M		

#### T.WEAK\_CRYPTOGRAPHY

	-
Attack	Attackers can obtain keys cracking weak cryptographic algorithms and read and modify network traffic without authorization.
Asset	User data, audit logs, SSH configuration parameters, TLS configuration parameters, access control list
Agent	TA.NETWORK_M

#### T.UNTRUSTED\_COMMUNICATION\_CHANNELS

Attack	Attackers gain access to the connection between TOE and WebLMT or connection between
	TOE and U2020 server, threatening the integrity and confidentiality of transmitted assets of
	the TOE.
Asset	User data, audit logs, SSH configuration parameters, TLS configuration parameters, access
	control list
Agent	TA.NETWORK_M

#### T.WEAK\_AUTHENTICATION\_ENDPOINTS

Attack	Attackers disguise as a device connected to the TOE, which poses a security threat to network traffic.
Asset	Confidentiality of all these data in transit: user data, audit logs, SSH configuration parameters, TLS configuration parameters, access control list
Agent	TA.NETWORK_M

## **3.2** OSP

#### **3.2.1** OSP.AUDIT

The TOE shall generate audit record of security events and operational events.

### **3.3** Assumptions

This section describes the assumptions made in identification of the threats and security requirements for network devices. The network device is not expected to provide assurance in any of these areas, and as a result, requirements are not included to mitigate the threats associated.

#### **3.3.1** A.PHYSICAL\_PROTECTION

The TOE, CloudOS, U2020 server and the hardware driver are assumed to be located in a physically protected environment which is protected against unauthorized physical access. Only trusted users are allowed to access it. Communication between the TOE and the U2020 server is physically isolated by using an ethernet cable connecting the two endpoints.

#### **3.3.2** A.LIMITED\_FUNCTIONALITY

The hardware, CloudOS and U2020 server, where the TOE is installed, is assumed to provide networking functionality as its core function and not provide functionality/services that could be deemed as general-purpose computing.

#### **3.3.3** A.TRUSTED\_ADMINISTRATOR

The security administrator(s) for the network device are assumed to be trusted and to act in the best interest of security for the organization. This includes being appropriately trained, following policy, and adhering to guidance documentation. Administrators are assumed to ensure passwords/credentials are set with sufficient strength and without lack malicious intent when administering the device.

#### **3.3.4** A.ADMIN\_CREDENTIALS\_SECURE

Administrator's credentials (private key) used to access the network device are assumed to be protected by the platform on which they reside.

#### **3.3.5** A.COMPONENTS\_RUNNING

Administrator is assumed to ensure that all of TOE components, which is including the hardware driver layer, and hardware, run correctly.

#### **3.3.6** A.RESIDUAL\_INFORMATION

It is assumed that there is no unauthorized access possible for sensitive residual information (e.g., cryptographic keys, keying material, PINs, passwords etc.) on networking equipment when the equipment is discarded or removed from its operational environment.

#### **3.3.7** A.NETWORK\_SEGREGATION

It is assumed that the TOE is isolated based on proper configurations.

#### **3.3.8** A.TIME

It is assumed that the TOE environment (CloudOS) can provide reliable timestamps to TOE.

#### **3.3.9** A.ENVIRONMENT\_ACL

It is assumed that the TOE environment (virtual vSwitch) can provide external access only to the TOE interfaces.

## **4 SECURITY OBJECTIVES**

The security objectives are divided into two solutions. These solutions are called the security objectives for the TOE and the security objectives for the operational environment. It reflects that these solutions are provided by two different entities: the TOE, and the operational environment.

## **4.1** SECURITY OBJECTIVES FOR THE TOE

Table 3	Security	objectives	for	the	TOE
---------	----------	------------	-----	-----	-----

Security Objective	Description		
O.AUDIT	The TOE shall be able to generate audit records for security-relevant events:		
	user activity		
	user management		
	The authorized use is able to query and filter security logs of TOE.		
<b>O.COMMUNICA</b>	The TOE must implement logical protection measures, based on TLS/SSH protocols,		
TION	for network communication between the TOE and WebLMT or U2020 server, and		
	use secure cryptographic algorithms to support confidentiality and integrity for		
	transmitting data.		
O.IDAUTH	The TOE must uniquely identify and authenticate the claimed identity of all users,		
	before granting a user access to TOE functions or, for certain specified services, to a		
	connected network.		
	TOE can authenticate users via physical interfaces, logical communication		
	interfaces, and protocols, which can prevent unauthorized access.		
	The TOE shall support user authentication, allowing the TOE to accept or reject the		
	users based on the response of the AAA (Authentication, Authorization and		
	Accounting) service of TOE.		

Security Objective	Description		
	The TOE shall provide security management functions on user management and		
	configuration management depending on different user roles.		

## **4.2** Security Objectives for the Operational Environment

The following security objectives, in addition to those assumptions, are to be satisfied without imposing technical requirements on the TOE. That is, they will not require the implementation of functions in the TOE hardware or software. Thus, they will be satisfied largely through application of procedural or administrative measures.

Security Objective	Description
<b>OE.PHYSICAL</b>	The TOE, CloudOS, U2020 server and hardware driver are located in a physically protected environment which is protected against unauthorized physical access. Only
	trusted users are allowed to access it. Communication between the TOE and the
	U2020 server shall be physically isolated by using an ethernet cable connecting the
	two endpoints.
OE.LIMITED_FU	The hardware, CloudOS and U2020 server, where the TOE is installed, only provides
NCTIONALITY	services that support TOE's running, operation, and management, while it only
	provides networking functionality as its function and does not provide functionality
	or services that could be deemed as general-purpose computing.
OE.TRUSTED_A	TOE users are trusted to follow and apply all guidance documentation in a trusted
DMIN	manner. TOE users are appropriately trained. TOE users shall ensure
	passwords/credentials are set with sufficient strength and without malicious intent
	when administering the device.
OE.ADMIN_CRE	The TOE user's credentials (private key) used to access the TOE are protected by
DENTIALS_SEC	any other platform which they reside and are encrypted by AES CBC 128bits
URE	algorithm.
<b>OE.COMPONEN</b>	The TOE environments (U2020 server, CloudOS and hardware driver) shall work
TS_RUNNING	properly.
OE.RESIDUAL_I	The TOE has no unauthorized access possible for sensitive residual information (e.g.,
NFORMATION	cryptographic keys, keying material, PINs, passwords etc.) on networking equipment
	when the equipment is not in its operational environment.
OE.NETWORK_	The TOE is isolated based on proper configurations, to prevent data outside of TOE
SEGREGATION	to affect TOE.
OE.TIME	The CloudOS provides the reliable timestamps to the TOE.
<b>OE.ENVIRONM</b>	The TOE environment (virtual vSwitch) provides external access only to the TOE
ENT_ACL	interfaces through ACL rules.

#### Table 4 Security objectives for the operational environment

## **4.3** SECURITY OBJECTIVES RATIONALE

The tracing shows how the security objectives trace back to the threats, OSPs and assumptions as described in the security problem definition. The security objectives rationale also demonstrates that all the given threats, OSPs and assumption are addressed.

Table 5 Security objectives for the r	rationale
---------------------------------------	-----------

Objective	Threat/OSPs/Assumption	<b>Rationale for security objectives</b>

Objective	Threat/OSPs/Assumption	Rationale for security objectives
O.AUDIT OE.TIME	OSP.AUDIT	The security policy OSP.AUDIT is answered by the security objective for the TOE O.AUDIT which requires the TOE to generate audit records and properly handle audit records. OE.TIME ensures that the
O.IDAUTH	T.UNTRUSTED_COMMUNICATI	time provided by logs its reliable.Thethreat
<b>O.COMMUNICATION</b>	ON_CHANNELS	T.UNTRUSTED_COMMUNICATI ON_CHANNELS is answered by the security objective for the TOE O.IDAUTH which requires all logical communication interfaces and protocols, which manage the TOE, are authenticated to prevent unauthorized access. O.COMMUNICATION requires that TOE manages secure connections to WebLMT or U2020 server to protect confidentiality and integrity for transmitting data.
O.IDAUTH	T.UNAUTHORIZED_ADMINISTR	The threat T.UNAUTHORIZED_
OE.TRUSTED_ADMIN OE.PHYSICAL OE.RESIDUAL_INFOR MATION OE.ADMIN_CREDENTI ALS_SECURE	ATOR_ACCESS	ADMINISTRATOR_ACCESS is answered by the following items: The security objective for the TOE O.IDAUTH which requires the TOE to implement an authentication mechanism for the users, and requires the TOE to implement an access control mechanism for the users in the management network. OE.TRUSTED_ADMIN requires that TOE users follow and apply all guidance documentation in a trusted manner. OE.PHYSICAL requires that TOE and TOE environment (U2020 server, CloudOS and hardware driver) are protected against unauthorized physical access. OE.RESIDUAL_INFORMATION requires that system user of TOE ensures that the sensitive residual data are controlled by access permission. OE.ADMIN_CREDENTIALS_SEC URE requires that user's credential is stored on any other platform and encrypted by AES CBC 128bits

Objective	Threat/OSPs/Assumption	Rationale for security objectives
O.IDAUTH O.COMMUNICATION OF NETWOR SECREC	T.WEAK_AUTHENTICATION_E NDPOINTS	algorithm.   The threat   T.WEAK_AUTHENTICATION_E   NDPOINTSisanswardbythat
OE.NETWOR_SEGREG ATION OE.RESIDUAL_INFOR MATION		NDPOINTS is answered by the security objective for the TOE O.IDAUTH which requires the TOE to implement an authentication mechanism for the local users, and requires the TOE to implement an access control mechanism for the users in the management network. It is also answered by requiring communications security via TLS/SSH for network communication between entities in the management network and the TOE (O.COMMUNICATION), and requiring that TOE is isolated based on proper configurations, to prevent data outside of TOE affecting TOE
		(OE.NETWOR_SEGREGATION). It is also answered by requiring that the sensitive residual data on the device is forcibly deleted, or the access permission is controlled. (OE.RESIDUAL_INFORMATION)
<b>O.COMMUNICATION</b>	T.WEAK_CRYPTOGRAPHY	The threat T.WEAK_CRYPTOGRAPHY is answered by the security objective for the TOE O.COMMUNICATION which requires the TOE to encrypt authorized user identities and data and manages keys and protect confidentiality and integrity for transmitting data.
OE.PHYSICAL	A.PHYSICAL_PROTECTION	OE.PHYSICAL ensures that TOE and its environment are located in an authorized accessible place which is protected against unauthorized physical access.
OE.LIMITED_FUNCTIO NALITY	A.LIMITED_FUNCTIONALITY	OE.LIMITED_FUNCTIONALITY ensures that TOE can only perform limited functionalities defined in Section 5, but not perform general- purpose computing.
OE.TRUSTED_ADMIN	A.TRUSTED_ADMINISTRATOR	OE.TRUSTED_ADMIN ensures that TOE users operate TOE as following guidance documentations in a trusted manner and are

Objective	Threat/OSPs/Assumption	Rationale for security objectives
		appropriately trained. And TOE
		users ensure passwords/credentials
		are set with sufficient strength and
		without malicious intent when
		administering the device.
OE.COMPONENTS_RU	A.COMPONENTS_RUNNING	OE.COMPONENTS_RUNNING
NNING		ensures that TOE environments
		(U2020 server, CloudOS and
		hardware driver) work properly.
OE.ADMIN_CREDENTI	A.ADMIN_CREDENTIALS_SECU	OE.ADMIN_CREDENTIALS_SEC
ALS_SECURE	RE	URE ensures that user's credentials,
		which are used to access TOE, are
		protected confidentiality by AES
		algorithm, on the platform which
	A DECIDITAL DECORMATION	they reside.
OE.RESIDUAL_INFOR MATION	A.RESIDUAL_INFORMATION	OE.RESIDUAL_INFORMATION ensures that all sensitive residual
MATION		data on the device is forcibly
		deleted, or not accessible, once the
		device is discarded or removed from
		the TOE operation environment.
OE.NETWORK_SEGRE	A.NETWORK SEGREGATION	OE.NETWORK SEGREGATION
GATION		ensures that TOE is isolated based
Gillion		on proper configuration, to prevent
		data outside of TOE to affect TOE.
<b>OE.TIME</b>	A.TIME	OE.TIME ensures that the CloudOS
		provides the reliable timestamps.
<b>OE.ENVIRONMENT AC</b>	A.ENVIRONMENT ACL	OE.ENVIRONMENT_ACL ensures
	_	that the virtual vSwitch provides
		external access only to the TOE
		interfaces through ACL rules.

# **5** SECURITY REQUIREMENTS FOR THE TOE

This section provides functional and assurance requirements that satisfied by the TOE. These requirements consist of functional components from Part 2 of the CC and an Evaluation Assurance Level (EAL) containing assurance components from Part 3 of the CC.

## **5.1** CONVENTIONS

The following conventions are used for the completion of operations:

Strikethrough indicates text removed as a refinement

(Underlined text in parentheses) indicates additional text provided as a refinement.

[Bold text] indicates the completion of an assignment.

[*Italicized and bold text*] indicates the completion of a selection.

Iteration/N indicates an element of the iteration, where N is the iteration number/character.

## **5.2** Security Functional Requirements

The functional security requirements for the TOE consist of the following components from Part 2 of the CC, summarized in the following table.

	Functional Requirements
FAU_GEN.1	Audit data generation
FAU_GEN.2	User identity association
FAU_SAR.1	Audit review
FAU_SAR.3	Selectable audit review
FAU_STG.1	Protected audit trail storage
FAU_STG.3	Action in case of possible audit data loss
FDP_ACC.1	Subset access control
FDP_ACF.1	Security attribute based access control
FIA_UID.2	User identification before any action
FIA_UAU.2	User authentication before any action
FIA_UAU.4	Single-use authentication mechanisms
FIA_AFL.1	Authentication failure handling
FIA_ATD.1	User attribute definition
FIA_SOS.1	Verification of secrets
FMT_SMF.1	Specification of Management Functions
FMT_SMR.1	Security roles
FMT_MOF.1	Management of security functions behaviour
FMT_MSA.1	Management of security attributes
FMT_MSA.3	Static attribute initialization
FMT_SAE.1	Time-limited authorization
FTA_MCS.1/WebLMT	Basic limitation on multiple concurrent sessions
FTA_MCS.1/U2020	Basic limitation on multiple concurrent sessions
FTA_SSL.3	TSF-initiated termination
FTP_TRP.1	Trusted path
FTP_ITC.1	Inter-TSF trusted channel

Table 6 Security Functional Requirements

#### 5.2.1 Security Audit (FAU)

#### **5.2.1.1***FAU\_GEN.1* Audit data generation

FAU\_GEN.1.1 The TSF shall be able to generate an audit record of the following auditable

- a) Start-up and shutdown of the audit functions;
- b) All auditable events for the [not specified] level of audit; and
- **c)** [The following auditable events:
  - i. authentication management
    - **1.** login, logout

- **2.** any failure of authentication
- **ii.** user management
  - **1.** add, delete, modify
  - **2.** password change
- **iii.** session management
  - **1.** failure of session establishment
  - **2.** session time-out management].

FAU GEN.1.2 The TSF shall record within each audit record at least the following information:

- a) Date and time of the event, type of event, subject identity (if applicable), and the outcome (success or failure) of the event; and
- b) For each audit event type, based on the auditable event definitions of the functional components included in the PP/ST, [interface (if applicable), workstation IP (if applicable), User name (if applicable), and MML command name (if applicable), security severity level of the event].

#### Application note:

event 'session time-out management' is only applicable for HTTPs session.

event 'any failure of authentication' is recorded only through SSH interface.

event 'failure of session establishment' is only applicable for SSH session.

event 'Start-up and shutdown of the audit functions' is occurred at the same time of TOE start-up, the audit log is recorded during TOE start-up.

#### **5.2.1.2***FAU\_GEN.2* User identity association

FAU\_GEN.2.1 For audit events resulting from actions of identified users, the TSF shall be able to associate each auditable event with the identity of the user that caused the event.

#### **5.2.1.3***FAU\_SAR.1* Audit review

FAU\_SAR.1.1 The TSF shall provide [users authorized per FDP\_ACF.1] with the capability to read [all information] from the audit records.

FAU\_SAR.1.2 The TSF shall provide the audit records in a manner suitable for the user to interpret the information.

#### **5.2.1.4***FAU\_SAR.3* Selectable audit review

FAU\_SAR.3.1 The TSF shall provide the ability to apply [filtering] of audit data based on [date and time of the event, security severity level of the event].

#### **5.2.1.5***FAU\_STG.1 Protected audit trail storage*

FAU\_STG.1.1 The TSF shall protect the stored audit records in the audit trail from unauthorized deletion.

FAU\_STG.1.2 The TSF shall be able to [*prevent*] unauthorised modifications to the stored audit records in the audit trail.

#### 5.2.1.6FAU\_STG.3 Action in case of possible audit data loss

FAU\_STG.3.1 The TSF shall [delete the oldest files] if the audit trail exceeds [8MB].

#### **5.2.2** User Data Protection (FDP)

#### 5.2.2.1FDP\_ACC.1 Subset access control

FDP\_ACC.1.1 The TSF shall enforce the [access control policy] on [

Subject: user;

Objects: user data, audit logs, SSH configuration parameters, TLS configuration parameters, access control list;

#### **Operation: add, modify, query, delete**

]

<u>Application note:</u> user of manage-ug, system-ug, monitor-ug or visit-ug is only applicable to log in TOE through WebLMT, while user of ems-ug is only applicable to log in TOE through U2020. And it is only allowed username 'emscomm' to log in TOE through U2020.

#### **5.2.2.** *FDP\_ACF.1 Security attribute based access control*

FDP ACF.1.1 The TSF shall enforce the [access control policy] to objects based on the following: [

Subject:

user Subjects attributes: user role;

Objects: user data, audit logs, SSH configuration parameters, TLS configuration parameters, access control list]

FDP\_ACF.1.2 The TSF shall enforce the following rules to determine if an operation among controlled subjects and controlled objects is allowed: [

- **a)** A user with the security attribute "manage-ug" or "ems-ug" is allowed to perform commands (operations) that query user data, audit logs, SSH configuration parameters, TLS configuration parameters, access control list, add, modify and remove user data, SSH configuration parameters, TLS configuration parameters, access control list.
- **b)** A user with the security attribute "system-ug" is allowed to perform commands (operations) that

query user data for the user's own only, TLS configuration parameters, access control list,

add, modify and remove access control list.

**c)** A user with the security attribute "monitor-ug" is allowed to perform commands (operations) that query user data for the user's own only, TLS configuration parameters, access control list,

# **d)** A user with the security attribute "visit-ug" is allowed to perform commands (operations) that query user data for the user's own only.

1

FDP\_ACF.1.3 The TSF shall explicitly authorise access of subjects to objects based on the following additional rules: [None].

FDP\_ACF.1.4 The TSF shall explicitly deny access of subjects to objects based on the following additional rules: [None]

<u>Application note:</u> Manage-ug, system-ug, monitor-ug or visit-ug can log in the TOE through WebLMT, while "ems-ug" is the only one that can log in the TOE through U2020.

#### **5.2.3** Identification and Authentication (FIA)

#### **5.2.3.1***FIA\_UID.2* User identification before any action

FIA\_UID.2.1 The TSF shall require each user to be successfully identified before allowing any other TSFmediated actions on behalf of that user.

#### **5.2.3.2***FIA\_UAU.2* User authentication before any action

FIA\_UAU.2.1 The TSF shall require each user to be successfully authenticated before allowing any other TSF-mediated actions on behalf of that user.

#### **5.2.3.3***FIA\_UAU.4* Single-use authentication mechanisms

FIA\_UAU.4.1 The TSF shall prevent reuse of authentication data related to [authentication mechanism for identifying management network access personnel].

#### **5.2.3.4***FIA\_AFL.1* Authentication failure handling

FIA\_AFL.1.1 The TSF shall detect when [3] unsuccessful authentication attempts occur related to [user login within 5 minutes].

<u>Application note:</u> The TSFI weblmt has a verification method that consists of a captcha composed by four digits, that is triggered when the user enters 3 wrong passwords.

FIA\_AFL.1.2 When the defined number of unsuccessful authentication attempts has been [*met*], the TSF shall [lockout the account for 5 minutes].

#### **5.2.3.5***FIA\_ATD.1* User attribute definition

FIA\_ATD.1.1 The TSF shall maintain the following list of security attributes belonging to individual users: [

- a) user ID
- **b)** user group
- **c)** password
- **d)** password expiration date for WebLMT user
- e) user account life]

#### **5.2.3.6***FIA\_SOS.1* Verification of secrets

FIA\_SOS.1.1 The TSF shall provide a mechanism to verify that secrets meet: [A password is an 8-to-32-character string that contains letters, numerals and special characters. The letters are case sensitive. The password must adhere to the password policy, refer to Section 6.3].

<u>Application note:</u> During the password change procedure and during the login procedure, if the password inserted has more than 32 characters, it is truncated and only the first 32 characters are considered for the password.

#### **5.2.4** Security Management (FMT)

#### **5.2.4.1***FMT\_SMF.1* Specification of Management Functions

FMT\_SMF.1.1 The TSF shall be capable of performing the following management functions: [

- a) user management (addition, deletion, modification, querying)
- **b)** Modify TLS configuration of TLS version, cipher suite
- c) Modify SSH configuration of SSH algorithms, session management parameters
- d) Query configurations of TLS and SSH
- e) Query and modify access control list

]

#### 5.2.4.2FMT\_SMR.1 Security roles

FMT\_SMR.1.1 The TSF shall maintain the roles: [

- a) system-ug
- **b)** monitor-ug
- **c)** manage-ug, ems-ug
- **d)** visit-ug

#### ]

FMT\_SMR.1.2 The TSF shall be able to associate users with roles.

#### 5.2.4.3FMT\_MOF.1 Management of security functions behaviour

FMT\_MOF.1.1 The TSF shall restrict the ability to [determine the behaviour of] the functions

[all functions defined in FMT\_SMF.1.1] to [manage-ug, ems-ug]

[Query user data for user's own only, TLS configuration parameters, access control list, and modify access control list] to [system-ug]

[Query user data for user's own only, TLS configuration parameters, access control list] to [monitor-ug]

#### [Query user data for user's own only] to [visit-ug]

<u>Application note:</u> user of manage-ug, system-ug, monitor-ug or visit-ug is only applicable to log in TOE through WebLMT, while user of ems-ug is only applicable to log in TOE through U2020. And it is only allowed username 'emscomm' to log in TOE through U2020.

#### **5.2.4.4***FMT\_MSA.1* Management of security attributes

FMT\_MSA.1.1 The TSF shall enforce the [access control policy] to restrict the ability to [query, modify] the security attributes [listed in FDP\_ACF.1] to [manage-ug, ems-ug].

<u>Application note:</u> the attributes User ID and Unsuccessful authentication attempt since last successful authentication attempt count cannot be modified.

#### **5.2.4.5***FMT\_MSA.3* Static attribute initialisation

FMT\_MSA.3.1 The TSF shall enforce the [access control policy] to provide [*permissive*] default values for security attributes that are used to enforce the SFP.

FMT\_MSA.3.2 The TSF shall allow the **[manage-ug, ems-ug]** to specify alternative initial values to override the default values when an object or information is created.

<u>Application note:</u> user of manage-ug, system-ug, monitor-ug or visit-ug is only applicable to log in TOE through WebLMT, while user of ems-ug is only applicable to log in TOE through U2020. And it is only allowed username 'emscomm' to log in TOE through U2020.

#### 5.2.4.6FMT\_SAE.1 Time-limited authorisation

FMT\_SAE.1.1 The TSF shall restrict the capability to specify an expiration time for [user account life and passwords] to [manage-ug, ems-ug].

FMT\_SAE.1.2 For each of these security attributes, the TSF shall be able to **[deny authentication]** after the expiration time for the indicated security attribute has passed.

<u>Application note:</u> user of manage-ug, system-ug, monitor-ug or visit-ug is only applicable to log in TOE through WebLMT, while user of ems-ug is only applicable to log in TOE through U2020. And it is only allowed username 'emscomm' to log in TOE through U2020.

#### **5.2.5** TOE Access (FTA)

#### **5.2.5.1***FTA\_MCS.1/WebLMT Basic limitation on multiple concurrent sessions*

FTA\_MCS.1.1 The TSF shall restrict the maximum number of concurrent sessions that belong to the same user.

FTA\_MCS.1.2 The TSF shall enforce, by default, a limit of [3] sessions per user.

Application note: for each user session, WebLMT will establish 2 HTTPs sessions to connect to TOE.

#### 5.2.5.2FTA\_MCS.1/U2020 Basic limitation on multiple concurrent sessions

FTA\_MCS.1.1 The TSF shall restrict the maximum number of concurrent sessions that belong to the same user.

FTA\_MCS.1.2 The TSF shall enforce, by default, a limit of [1] sessions per user.

Application note: for each user session, U2020 will establish 2 SSH sessions to connect to TOE.

#### **5.2.5.3***FTA\_SSL.3 TSF-initiated termination*

FTA\_SSL.3.1 The TSF shall terminate an interactive session after a [10 minutes of user inactivity].

Application note: this SFR is only applicable for HTTPs session.

#### **5.2.6** Trusted Path/Channels (FTP)

#### **5.2.6.1***FTP\_TRP.1 Trusted path*

FTP\_TRP.1.1 The TSF shall provide a communication path between itself and [*remote*] users that is logically distinct from other communication paths and provides assured identification of its end points and protection of the communicated data from [*modification, disclosure*].

FTP\_TRP.1.2 The TSF shall permit [remote users] to initiate communication via the trusted path.

FTP\_TRP.1.3 The TSF shall require the use of the trusted path for [connecting with the WebLMT through a TLS channel to manage the TOE].

#### **5.2.6.2***FTP\_ITC Inter-TSF trusted channel*

FTP\_ITC.1.1 The TSF shall provide a communication channel between itself and another trusted IT product that is logically distinct from other communication channels and provides assured identification of its end points and protection of the channel data from modification or disclosure.

FTP\_ITC.1.2 The TSF shall permit [U2020 server] to initiate communication via the trusted channel.

FTP\_ITC.1.3 The TSF shall initiate communication via the trusted channel for [connecting with U2020 server through SSH channel to manage the TOE].

#### **5.3** SECURITY REQUIREMENTS DEPENDENCY RATIONALE

The security functional requirements in this Security Target do not introduce dependencies on any security assurance requirement; neither do the security assurance requirements in this Security Target introduce dependencies on any security functional requirement.

The following table demonstrates the dependencies of SFRs modelled in CC Part 2 and how the SFRs for the TOE resolve those dependencies:

Security Functional Requirement	Dependencies	Resolution
FAU_GEN.1	FPT_STM.1	It is met by OE.TIME that the CloudOS provides reliable timestamps to TOE.
FAU_GEN.2	FAU_GEN.1	FAU_GEN.1

Table 7 Dependencies between TOE Security Functional Requirements

Security	Dependencies	Resolution
Functional		
Requirement		
	FIA_UID.1	FIA_UID.2
FAU_SAR.1	FAU_GEN.1	FAU_GEN.1
FAU_SAR.3	FAU_SAR.1	FAU_SAR.1
FAU_STG.1	FAU_GEN.1	FAU_GEN.1
FAU_STG.3	FAU_STG.1	FAU_STG.1
FDP_ACC.1	FDP_ACF.1	FDP_ACF.1
FDP_ACF.1	FDP_ACC.1	FDP_ACC.1
	FMT_MSA.3	FMT_MSA.3
FIA_UID.2	None	N.A.
FIA_UAU.2	FIA_UID.1	FIA_UID.2
FIA_UAU.4	None	N.A.
FIA_AFL.1	FIA_UAU.1	FIA_UAU.2
FIA_ATD.1	None	N.A.
FIA_SOS.1	None	N.A.
FMT_SMF.1	None	N.A.
FMT_SMR.1	FIA_UID.1	FIA_UID.2
FMT_MOF.1	FMT_SMF.1	FMT_SMF.1
	FMT_SMR.1	FMT_SMR.1
FMT_MSA.1	[FDP_ACC.1 or FDP_IFC.1]	FDP_ACC.1
	FMT_SMR.1	FMT_SMR.1
	FMT_SMF.1	FMT_SMF.1
FMT_MSA.3	FMT_MSA.1	FMT_MSA.1
	FMT_SMR.1	FMT_SMR.1
FMT_SAE.1	FMT_SMR.1	FMT_SMR.1
	FPT_STM.1	FPT_STM.1 is met by OE.TIME
		that the CloudOS provides
		reliable timestamps to TOE.
FTA_MCS.1/WebLMT	FIA_UID.1	FIA_UID.2
FTA_MCS.1/U2020	FIA_UID.1	FIA_UID.2
FTA_SSL.3	None	N.A.
FTP_TRP.1	None	N.A.
FTP_ITC.1	None	N.A.

## **5.4** SECURITY FUNCTIONAL REQUIREMENTS RATIONALE

The following table provides a mapping of SFR to the security objectives, showing that each security functional requirement addresses at least one security objective.

The security objectives are covered by the security functional requirements, shown as Table 9.

	X O.AUDIT	0.IDAUTH	O.COMMUNICATI ON
FAU_GEN.1	X		
FAU_GEN.2	X		
FAU_SAR.1	X		
FAU_SAR.3	X		
FAU_STG.1	X		
FAU_STG.3	X		
FDP_ACC.1		X	
FDP_ACF.1		X	
FIA_UID.2		X	
FIA_UAU.2		X	
FIA_UAU.4		X	
FIA_AFL.1		X	
FIA_ATD.1		X	
FIA_SOS.1		X	
FMT_SMF.1		X	X
FMT_SMR.1		X	
FMT_MOF.1		X	
FMT_MSA.1		X	
FMT_MSA.3		X	
FMT_SAE.1		X	
FTA_MCS.1/WebLMT		X	
FTA_MCS.1/U2020		X	
FTA_SSL.3		X	
FTP_TRP.1			X
FTP_ITC.1			X

Table 8 Coverage for the Security Objectives

The following rationale provides justification for each security objective for the TOE, showing that all security objectives are addressed, and the security functional requirements are suitable to meet and achieve the security objectives:

Table 9	Rationale fo	r the Security	Requirements
---------	--------------	----------------	--------------

Rationale	Security objectives
The generation of audit records is implemented by FAU_GEN.1. Audit records are supposed to include user identities (FAU_GEN.2) which are supplied by the identification mechanism. Functionality is provisioned to read and filter these records (FAU_SAR.1, FAU_SAR.3). The protection of the stored audit records is implemented in FAU_STG.1. Functionality to prevent audit data loss is provided by FAU_STG.3.	
User authentication is implemented by FIA_UAU.2 and FIA_UAU.4 while	O.IDAUTH

Rationale	Security objectives
user identification is implemented in FIA_UID.2. The necessary user	
attributes are spelled out in FIA_ATD.1. The authentication mechanism	
supports authentication failure handling (FIA_AFL.1), and a password	
policy (FIA_SOS.1).	
Security management functionality, which includes user management and	
configuration management, is provided in FMT_SMF.1.	
Security roles definition is FMT_SMR.1.	
Security functions behaviour management is <b>FMT_MOF.1</b> .	
Security attribute management is FMT_MSA.1 and FMT_MSA.3.	
Time-limited authorization is modelled by FMT_SAE.1.	
TLS session termination function is provided in FTA_SSL.3.	
TLS/SSH session number limit is provided in FTA_MCS.1/WebLMT and	
FTA_MCS.1/U2020.	
The access control policy is implemented by FDP_ACC.1 and	
FDP_ACF.1.	
Management functionality to enable these mechanisms is provided in	
FMT_SMF.1.	
The communication path protection between TOE and WebLMT is	O.COMMUNICATION
provided in FTP_TRP.1.	0.commonication
The communication path protection between TOE and U2020 server is	
provided in FTP_ITC.1.	

## **5.5** SECURITY ASSURANCE REQUIREMENTS

The security assurance requirements for the TOE are the Evaluation Assurance Level 4 components as specified in [CC] Part 3, augmented with ALC\_FLR.1. No operations are applied to the assurance components.

Assurance class	Assurance Family	Assurance Components by Evaluation Assurance Level
Development	ADV ARC	
Development		1
	ADV_FSP	4
	ADV_IMP	1
	ADV_TDS	3
Guidance documents	AGD_OPE	1
	AGD_PRE	1
Life-cycle support	ALC_CMC	4
	ALC_CMS	4
	ALC_DEL	1
	ALC_DVS	1
	ALC_FLR	1
	ALC_LCD	1
	ALC_TAT	1
Security Target evaluation	ASE_CCL	1
	ASE_ECD	1
	ASE_INT	1
	ASE_OBJ	2
	ASE_REQ	2

Table 10 Security Assurance Requirements

Assurance class	Assurance Family	Assurance Components by Evaluation Assurance Level
	ASE_SPD	1
	ASE_TSS	1
Tests	ATE_COV	2
	ATE_DPT	1
	ATE_FUN	1
	ATE_IND	2
Vulnerability assessment	AVA_VAN	3

### **5.6** SECURITY ASSURANCE REQUIREMENTS RATIONALE

The evaluation assurance level has been chosen commensurate with the threat environment that is experienced by typical consumers of the TOE.

## **6 TOE SUMMARY SPECIFICATION**

## **6.1** AUDITING

Removing the logs is always forbidden (FAU\_STG.1)

There exist two kinds of audit files, the operation log and the security log.

- 1) Operation logs: Records operations that users perform on the system using configuration tools and operations that the system automatically performs.
- 2) Security logs: process, and error information of system account management security, protocol security, attack defence security, and status security in real time.

Each type of log file defines 1000 as the maximum number of audit records supported to be stored. If the audit record number of the log file exceeds the maximum number threshold, the latest audit record will be dropped. If the storage capacity reached the threshold (8MB), the latest log will overwrite the earliest log. (FAU STG.3)

Log files are prevented to be modified or deleted by any user who can access to the TOE, that TOE doesn't provide an interface to modify or delete log files. (FAU\_STG.1)

The TOE generates an audit record whenever an audited event occurs. The types of events that cause audit records to be generated include identification and authentication related events, and user logging-in or logging-out events and communication session events. Each of the events specified in the audit record is in enough detail to identify the user for which the event is associated (e.g., user identity, MAC address, IP address), when the event occurred, where the event occurred, the outcome of the event, and the type of event that occurred.

The audit trail consists of the individual audit records; one audit record for each event that occurred. The audit record contains a lot of information, such as the type of event that occurred. As noted above, the information includes at least all of the required information. Additional information can be configured and included if desired. (FAU\_GEN.1, FAU\_GEN.2)

Users with the appropriate rights can review the audit records available in the database. The TOE offers search functionality based on time range and security severity level. (FAU\_SAR.1, FAU\_SAR.3)

## **6.2** COMMUNICATION SECURITY

The TOE provides a trusted communication channel between the TOE and WebLMT/U2020.

When using maintenance terminals to perform OM operations for the TOE, carriers can use HTTPs/SSH to ensure the security of data transmission and maintenance interfaces on the TOE.

The TOE generates key pair or key for each session for security communication, which prevents reuse of authentication data. (FIA UAU.4)

#### **6.2.1** HTTPS

HTTPS provides the following security services for the communication between TOE and WebLMT:

Connection privacy

Connection privacy means that data is encrypted before transmission to prevent data from being read by malicious users. HTTPS enables confidentiality by using encryption algorithms. Common encryption algorithms are AES128/256 GCM. AES keys are derived from shared secret, which is calculated from key agreement between TOE and WebLMT. DH-scheme key pair or ECC-scheme key pair for key agreement is generated by TOE and WebLMT during HTTPS session establishment.

Data integrity

Data integrity means that any modification to data during transmission can be detected. HTTPS via TLS establishes a secure channel between the client and the server and uses message digest algorithms (SHA256 and SHA384) to ensure data integrity so that all the data processed by HTTPS can reach the destination without being modified.

The TOE supports HTTP via TLS, which is versions TLS1.2.

TLS protocol supports cipher suite:

ECDHE-RSA-AES128-GCM-SHA256

ECDHE-RSA-AES256-GCM-SHA384

DHE-RSA-AES128-GCM-SHA256

DHE-RSA-AES256-GCM-SHA384

(FTP\_TRP.1)

#### 6.2.2 SSH

SSH provides the following security services for the communication between TOE and U2020 server:

TOE can provide security services SSH v2.0 to protect the integrity and privacy of transmitting data between TOE and U2020 server, by encryption and hashing of the data.

TOE derive AES keys from shared secret, which is calculated from key agreement between TOE and U2020 server. DH-scheme key pair or ECDH-scheme key pair for key agreement is generated by TOE and WebLMT during HTTPS session establishment.

SSH protocol supports cipher suite:

Host public key algorithm: ecdsa-sha2-nistp521

Encryption algorithm:

Page 33 of 40

AES\_256\_CTR

AES\_128\_CTR

HMAC algorithm:

hmac-sha2-256

key exchange algorithm:

ecdh-sha2-nistp521

(FTP\_ITC.1)

## **6.3** AUTHENTICATION

The authorized users are able to configure a system-wide password policy that is then enforced by the TOE. Username supports 1-32 characters, case-insensitive characters. The password is a string of 8 to 32 characters. 1: The password is case-sensitive. 2: The password must contain digits, uppercase letters, lowercase letters, and special characters, except for commas (,), semicolons (;), equal signs (=), double quotation marks ("), single quotation marks, question marks (?), and spaces. 3: The password must not contain the username or its reverse form. 4: The password must be different from 10 latest historical passwords. Entering a password which is same as an existing password, is not allowed, either. (FIA\_SOS.1)

During user creation, the user group, which is one of user attributes, is set as the user role to category the user having the corresponding security functions access, refer to Table 11 for matrix of user group and user role. (FMT\_SMR.1, FIA\_ATD.1)

user group	user role
system-ug	system user
manage-ug	manage user
ems-ug	
monitor-ug	monitor user
visit-ug	visit user

Table 11 Matrix table for user group and user role

A user group defines a set of rights for different user type. A command group is a set of commands. A user group can be authorized rights via command groups, a user group may include more than one command groups. Commands are classified into command groups, and then the command groups are assigned to users with different authorities, realizing authority management. (FDP\_ACC.1, FDP\_ACF.1, FMT\_MSA.1, FMT\_MSA.3)

Table 12 User	· level and	authorized functions
---------------	-------------	----------------------

User Role	Rights
manage-ug,	A user of this role is allowed to perform commands
ems-ug	which include:
	Query security and operation logs,
	Create SSL policy,
	Delete SSL Policy,
	Modify SSL Policy,

User Role	Rights
	List SSL Policy,
	Create SSL cipher suite,
	Delete SSL cipher suite,
	Modify SSL cipher suite,
	List SSL cipher suite,
	Set SSH client encryption algorithm,
	List SSH client encryption algorithm,
	Set SSH client HMAC algorithm,
	List SSH client HMAC algorithm,
	Set SSH client key exchange algorithm,
	List SSH client key exchange algorithm,
	Create ACL rule group,
	Delete ACL rule group,
	Modify ACL rule group,
	List ACL rule group,
	Create basic ACL rule,
	Delete basic ACL rule,
	Modify basic ACL rule,
	List basic ACL rule,
	Add local user,
	Delete local user,
	Modify local user,
	List local user,
	Set SSH server parameters,
	List SSH server parameters.
system-ug	A user of this role is allowed to perform commands
	which include:
	List SSL Policy,
	List SSL cipher suite,
	Create ACL rule group,
	Delete ACL rule group,
	Modify ACL rule group,
	List ACL rule group,
	Create basic ACL rule,
	Delete basic ACL rule,
	Modify basic ACL rule,
	List basic ACL rule,
· · ·	List local user (only list user's own user data).
monitor-ug	A user of this role is allowed to perform commands
	which include:
	List SSL Policy,
	List SSL cipher suite,
	List ACL rule group,
	List basic ACL rule,
L	List local user (only list user's own user data).
visit-ug	A user of this role is allowed to perform commands
	which include:
	List local user (only list user's own user data).

Commands are classified into command groups, and command groups are assigned to users with different rights. One command belongs to only one specific command group. The system provides eight predefined command groups. The commands contained in these command groups cannot be modified. This means that a command group to which a command belongs cannot be changed, and rights can be assigned only by specifying command groups. (FMT\_MOF.1)

The TOE can identify local users in the management network by a unique username and enforces their authentication before granting them access to the TSF management interfaces. Error message "Incorrect username or password or log in restricted" will be returned when the user fails to provide a correct username or password of each user account has expiration date, by default, password expiration date is set as 90 days after user account creation. During login, if the password expired, TOE shall force user to change password by providing current password and new password. The user account life is permanently valid by default. The user account life of users could be configurable as 1-365 days or 65535 days during the user account creation or user account re-activation. If the user doesn't login within user account life, the user account is locked, and error message "Incorrect username or password or log in restricted" is returned during login. (FIA\_UID.2, FIA\_UAU.2, FIA\_ATD.1)

The TOE supports to lockout the user for 5 minutes once 3 attempts due to authentication failure for this user within 5 minutes. This function is achieved by providing counts on authentication failure.

The TOE also offers the enforcement of permanent or timer-based account lockouts: a user in manage-ug or ems-ug can specify after how many consecutively failed authentications attempts an account will be permanently or temporarily locked, and whether the counter for failed attempts will be reset automatically after 5 minutes.

When a session is inactive for a configured period of time, the TOE will lock this session and the user needs to re-enter his password to unlock the session. (FIA\_AFL.1, FTA\_SSL.3). In this line, the weblmt interface has a verification method that consists of a captcha composed by four digits, that is triggered when the user enters 3 wrong passwords.

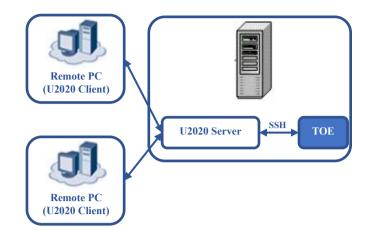
## **6.4** ACCESS CONTROL

The access control feature enables carriers to manage user authorities to ensure that only authorized users are allowed to operate the TOE within the authorization range, such as adding, modifying, or deleting users, logging in or logging out users, and assigning rights to users.

TOE can enforce the account locking function for the user access control.

The TOE supports a maximum of 6 concurrent sessions per user for the WebLMT login. The TOE supports only 1 concurrent session per user for the U2020 login TOE. (FTA\_MCS.1/WebLMT, FTA\_MCS.1/U2020)

Note: U2020 Server supports multiple concurrent session per user for U2020 client to login U2020 server. However, this concurrent session management is out of this evaluation scope. (see the chart as below)



When a user is not active, the account can be locked to prevent unauthorized access to the system.

Manage-ug and ems-ug users are able to configure the user inactivity time.

#### 6.4.1 ACL

The TOE supports IP-based Access Control List (ACL) to prevent internal traffic overload and service interruption.

The TOE also uses the ACL to identify flows and prevent the CPU and related services from being attacked.

- 1) Support enabling ACLs by associating ACLs to whitelist, blacklist, user-defined-flow. This function is achieved by interpreting ACL configurations then storing interpreted value in memory.
- 2) Support screening, filtering traffic destined to CPU. This function is achieved by downloading ACL configurations into hardware.

The TOE can use the ACL to deny the network's data packet based on some criteria defined in the ACL such as destination IP address.

The TOE can flexibly set the ACL rules for the user-defined flows to prevent unidentified attacks in the network. In addition, the characteristics of the attack data flows can be specified and rules for filtering the data flows of these characteristics can be set.

The TOE can use the APN based on ACL to deny the user's data packet based on some criteria defined in the ACL such as destination IP address.

The access sources can be specified to restrict the scope of access devices. For example, an access control list (ACL) can be defined to filter access users based on their IP addresses or specify the source interfaces through which users are allowed to log in.

(FIA\_AFL.1, FMT\_SMF.1)

### **6.5** SECURITY MANAGEMENT

The TOE offers management functionality for its security functions, where appropriate. This is partially already addressed in more detail in the previous sections of the TSS, but includes:

- 1) User management (deletion, modification and addition), including username, password, and User Group memberships, including the association of users and corresponding privileged functionalities, etc.
- 2) TLS configuration, authentication (certificate verification) and encryption.
- 3) SSH configuration, authentication (password and public key) and encryption, the duration of session time-out, access control, 3 attempts due to authentication failure within 1 minute.
- 4) Query TLS and SSH configuration of authentication and encryption.

Above functions are achieved by providing interpreting input commands and storing result of interpreting in memory. Some results like routes generated, ACLs will be downloaded into hardware to assist forwarding and other TSF functions.

(FMT\_SMF.1)

# **7** ACRONYMS AND ABBREVIATIONS

ACLAccess Control ListAESAdvance Encryption StandardAESAES Galois/Counter ModeAPNAccess Point NameBSSBusiness Support SystemsCACertificate AuthorityCGWCharging GateWayF-UTRANEvolved UMTS Terrestrial Radio Access NetworkECCElliptic-Curve CryptographyGGSNGateway GPRS Support NodeGPRSGeneral Packet Radio ServiceGSMGlobal System for Mobile communicationsGWGateWayHTTPsHypertext Transfer Protocol SecureIPSeeInternet Protocol SecurityLMTLocal Maintenance TerminalLTELong Term EvolutionMANOManagement and OrchestrationMMLMan-Machine LanguageMSMobile StationNFVNetwork Functions VirtualizationNFV1Network Functions VirtualizationNFV1Network Functions VirtualizationNFV1Network Functions VirtualizationNFV1Network Functions VirtualizationNFV1Network Functions VirtualizationNFV1Network Functions VirtualizationNFV1Serving GateWaySGSNServing GateWaySGSNServing GateWaySGSNServing GateWaySGSNServing Cortol PointSSHSecure ShellTLSLransport layer securityUGUser Group		
AESAdvance Encryption StandardAES-GCMAES Galois/Counter ModeAPNAccess Point NameBSSBusiness Support SystemsCACertificate AuthorityCGWCharging GateWayE-UTRANEvolved UMTS Terrestrial Radio Access NetworkECCElliptic-Curve CryptographyGGSNGateway GPRS Support NodeGPRSGeneral Packet Radio ServiceGSMGlobal System for Mobile communicationsGWGateWayHTTPsHypertext Transfer Protocol SecureIPSeeInternet Protocol SecurityLMTLocal Maintenance TerminalLTELong Term EvolutionMANOManagement and OrchestrationMMLMan-Machine LanguageMSMobile StationNFVNetwork Functions VirtualizationNFV1Network Functions VirtualizationNFV1Network Functions VirtualizationNFV1Network Functions VirtualizationSGMServing GateWaySGSNServing GAteWaySGSNServing GAteWaySGSNServing Control PointSRHSecure Sheptor Node supporting Rel-8 3GPPSCPService Control PointSRHSecure Sheptor Node supporting Rel-8 3GPPSCPService Control PointSGNService Control PointSGNService Control PointSGNService Control PointSGNService Control PointSGNService Control PointSCPService Control Point	AAA	Authentication, Authorization and Accounting
AES-GCMAFS Galois/Counter ModeAPNAccess Point NameBSSBusiness Support SystemsCACertificate AuthorityCGWCharging GateWayE-UTRANEvolved UMTS Terrestrial Radio Access NetworkECCElliptic-Curve CryptographyGGSNGateway GPRS Support NodeGPRSGeneral Packet Radio ServiceGSMGlobal System for Mobile communicationsGWGateWayHTTPsHypertext Transfer Protocol SecureIPSeeInternet Protocol SecurityLMTLocal Maintenance TerminalLTELong Term EvolutionMANOManagment and OrchestrationMMI.Man-Machine LanguageMSMobile StationNFVNetwork Functions Virtualization InfrastructureNFVNetwork Functions VirtualizationNFV1Network Functions VirtualizationNFV1Network Functions VirtualizationNFV1Non-StandaloneO&MOperation and MaintenancePDN GW/P-GWPacket Data Network GateWaySGSNServing GRPS Support Node supporting Rel-8 3GPPSCPServing GateWaySGSNServing CPRS Support Node supporting Rel-8 3GPPSLPSecure ShellTLStransport layer securityUGUser Group		
APNAccess Point NameBSSBusiness Support SystemsCACertificate AuthorityCGWCharging GateWayE-UTRANEvolved UMTS Terrestrial Radio Access NetworkECCElliptic-Curve CryptographyGGSNGateway GPRS Support NodeGPRSGeneral Packet Radio ServiceGSMGlobal System for Mobile communicationsGWGateWayHTTPsHypertext Transfer Protocol SecureIPSeeInternet Protocol SecurityLMTLocal Maintenance TerminalLTELong Terrn EvolutionMANOManagement and OrchestrationMILMan-Machine LanguageMSMobile StationNFVNetwork Functions VirtualizationNFV1Network Functions VirtualizationNFV1Network Functions VirtualizationNFV1Network Functions VirtualizationNFV1Network Functions VirtualizationNFV1Network GateWaySGNServing GateWaySGNSer		
BSSBusiness Support SystemsCACertificate AuthorityCGWCharging GateWayE-UTRANEvolved UMTS Terrestrial Radio Access NetworkECCElliptic-Curve CryptographyGGSNGateway GPRS Support NodeGPRSGeneral Packet Radio ServiceGSMGlobal System for Mobile communicationsGWGateWayHTTPsHypertext Transfer Protocol SecureIPSecInternet Protocol SecurityLMTLocal Maintenance TerminalLTELong Term EvolutionMANOManagement and OrchestrationMMLMan-Machine LanguageMSMobile StationNENetwork ElementNFVNetwork Functions Virtualization InfrastructureNSAOperation and MaintenancePDN GW/P-GWPacket Data Network GateWaySGSNServing GAteWaySGSNServing GRS Support Node supporting ReI-8 3GPPSCPService Control PointSIHSecure ShellTLStransport layer securityUGUser Group	AES-GCM	AES Galois/Counter Mode
CACertificate AuthorityCGWCharging GateWayE-UTRANEvolved UMTS Terrestrial Radio Access NetworkECCElliptic-Curve CryptographyGGSNGateway GPRS Support NodeGPRSGeneral Packet Radio ServiceGSMGlobal System for Mobile communicationsGWGateWayHTTPsHypertext Transfer Protocol SecureIPSecInternet Protocol SecurityLMTLocal Maintenance TerminalLTELong Term EvolutionMANOManagement and OrchestrationMMLMan-Machine LanguageMSMobile StationNFVNetwork Functions Virtualization InfrastructureNFVNetwork Functions VirtualizationNFVINetwork Functions VirtualizationNFVINetwork Functions VirtualizationNFVIPacket Data Network GateWayS-GWServing GateWaySGSNServing Control PointSSHSecure Shell <t< th=""><td>APN</td><td>Access Point Name</td></t<>	APN	Access Point Name
CGWCharging GateWayE-UTRANEvolved UMTS Terrestrial Radio Access NetworkECCElliptic-Curve CryptographyGGSNGateway GPRS Support NodeGPRSGeneral Packet Radio ServiceGSMGlobal System for Mobile communicationsGWGateWayHTTPsHypertext Transfer Protocol SecureIPSeeInternet Protocol SecurityLMTLocal Maintenance TerminalLTELong Term EvolutionMANOManagement and OrchestrationMLMan-Machine LanguageMSMobile StationNFVNetwork Functions VirtualizationNFVNetwork Functions VirtualizationNFVINetwork Functions VirtualizationNSAOperation and MaintenancePDN GW/P-GWPacket Data Network GateWaySGNServing GPRS Support Node supporting ReI-8 3GPPSCPServing GPRS Support Node supporting ReI-8 3GPPSCPServing GrueS upportSGSNServing GrueS upportSGSNServing GrueS upport Node supporting ReI-8 3GPPSCPServing GrueS Support Node supporting ReI-8 3GPPSCPServing GrueS Support Node supporting ReI-8 3GPPSCPServing Control PointSSHSecure ShellTLStransport layer securityUGUser Group	BSS	Business Support Systems
E-UTRANEvolved UMTS Terrestrial Radio Access NetworkECCElliptic-Curve CryptographyGGSNGateway GPRS Support NodeGPRSGeneral Packet Radio ServiceGSMGlobal System for Mobile communicationsGWGateWayHTTPsHypertext Transfer Protocol SecureIPSeeInternet Protocol SecurityLMTLocal Maintenance TerminalLTELong Terrn EvolutionMANOManagement and OrchestrationMILMan-Machine LanguageMSMobile StationNFVNetwork Functions Virtualization InfrastructureNFV1Network Functions Virtualization InfrastructureNSAOperation and MaintenancePDN GW/P-GWPacket Data Network GateWaySGSNServing GRES Support Node supporting ReI-8 3GPPSCPService Control PointSSHSecure ShellTLSUser Group	СА	Certificate Authority
ECCElliptic-Curve CryptographyGGSNGateway GPRS Support NodeGPRSGeneral Packet Radio ServiceGSMGlobal System for Mobile communicationsGWGateWayHTTPsHypertext Transfer Protocol SecureIPSeeInternet Protocol SecurityLMTLocal Maintenance TerminalLTELong Term EvolutionMANOManagement and OrchestrationMMLMan-Machine LanguageNSMobile StationNFVNetwork ElementNFVNetwork Functions Virtualization InfrastructureNSAOperation and MaintenancePDN GW/P-GWPacket Data Network GateWaySGSNServing GateWaySGSNServing GPRS Support Node supporting Rel-8 3GPPSRHSecure ShellTLStransport layer securityUGUser Group	CGW	Charging GateWay
GGSNGateway GPRS Support NodeGPRSGeneral Packet Radio ServiceGSMGlobal System for Mobile communicationsGWGateWayHTTPsHypertext Transfer Protocol SecureIPSecInternet Protocol SecurityLMTLocal Maintenance TerminalLTELong Term EvolutionMANOManagement and OrchestrationMMLMan-Machine LanguageMSMobile StationNFVNetwork ElementNFVNetwork Functions Virtualization InfrastructureNSANon-StandaloneO&MOperation and MaintenancePDN GW/P-GWPacket Data Network GateWayS-GSNServing GAteWaySGSNServing GPRS Support Node supporting Rel-8 3GPPSCPService Control PointSSHSecure ShellTLStransport layer securityUGUser Group	E-UTRAN	Evolved UMTS Terrestrial Radio Access Network
GPRSGeneral Packet Radio ServiceGSMGlobal System for Mobile communicationsGWGateWayHTTPsHypertext Transfer Protocol SecureIPSecInternet Protocol SecurityLMTLocal Maintenance TerminalLTELong Term EvolutionMANOManagement and OrchestrationMMLMan-Machine LanguageMSMobile StationNFVNetwork ElementNFV1Network Functions Virtualization InfrastructureNSANon-StandaloneO&MOperation and MaintenancePDN GW/P-GWPacket Data Network GateWaySGSNServing GPRS Support Node supporting Rel-8 3GPPSCPSecure ShellTLStransport layer securityUGUser Group	ECC	Elliptic-Curve Cryptography
GSMGlobal System for Mobile communicationsGWGateWayHTTPsHypertext Transfer Protocol SecureIPSeeInternet Protocol SecurityLMTLocal Maintenance TerminalLTELong Term EvolutionMANOManagement and OrchestrationMMLMan-Machine LanguageMSMobile StationNFVNetwork ElementNFVINetwork Functions Virtualization InfrastructureNSAOperation and MaintenanceO&MOperation and MaintenancePDN GW/P-GWPacket Data Network GateWaySGSNServing GAEWaySGSNServing GPRS Support Node supporting Rel-8 3GPPSSHSecure ShellTLStransport layer securityUGUser Group	GGSN	Gateway GPRS Support Node
GWGateWayHTTPsHypertext Transfer Protocol SecureIPSecInternet Protocol SecurityLMTLocal Maintenance TerminalLTELong Term EvolutionMANOManagement and OrchestrationMMLMan-Machine LanguageMSMobile StationNFNetwork ElementNFVNetwork Functions Virtualization InfrastructureNSANon-StandaloneO&MOperation and MaintenancePDN GW/P-GWPacket Data Network GateWaySGSNServing GPRS Support Node supporting Rel-8 3GPPSCPSecure ShellTLStransport layer securityUGUser Group	GPRS	General Packet Radio Service
HTTPsHypertext Transfer Protocol SecureIPSecInternet Protocol SecurityLMTLocal Maintenance TerminalLTELong Term EvolutionMANOManagement and OrchestrationMMLMan-Machine LanguageMSMobile StationNENetwork ElementNFVNetwork Functions Virtualization InfrastructureNSANon-StandaloneO&MOperation and MaintenancePDN GW/P-GWPacket Data Network GateWaySGSNServing GPRS Support Node supporting Rel-8 3GPPSCPSecure ShellTLStransport layer securityUGUser Group	GSM	Global System for Mobile communications
IPSecInternet Protocol SecurityLMTLocal Maintenance TerminalLTELong Term EvolutionMANOManagement and OrchestrationMMLMan-Machine LanguageMSMobile StationNENetwork ElementNFVNetwork Functions VirtualizationNFV1Network Functions Virtualization InfrastructureNSAOperation and MaintenanceO&MOperation and MaintenancePDN GW/P-GWPacket Data Network GateWaySGSNServing GPRS Support Node supporting Rel-8 3GPPSCPService Control PointSSHSecure ShellTLStransport layer securityUGUser Group	GW	GateWay
LMTLocal Maintenance TerminalLTELong Term EvolutionMANOManagement and OrchestrationMMLMan-Machine LanguageMSMobile StationNENetwork ElementNFVNetwork Functions VirtualizationNFVNetwork Functions Virtualization InfrastructureNSANon-StandaloneO&MOperation and MaintenancePDN GW/P-GWPacket Data Network GateWayS-GWServing GateWaySCPServing GPRS Support Node supporting Rel-8 3GPPSSHSecure ShellTLStransport layer securityUGUser Group	HTTPs	Hypertext Transfer Protocol Secure
LTELong Term EvolutionMANOManagement and OrchestrationMMLMan-Machine LanguageMSMobile StationNENetwork ElementNFVNetwork Functions VirtualizationNFV1Network Functions Virtualization InfrastructureNSANon-StandaloneO&MOperation and MaintenancePDN GW/P-GWPacket Data Network GateWaySGSNServing GPRS Support Node supporting Rel-8 3GPPSCPSecure ShellTLStransport layer securityUGUser Group	IPSec	Internet Protocol Security
MANOManagement and OrchestrationMMLMan-Machine LanguageMSMobile StationNENetwork ElementNFVNetwork Functions VirtualizationNFV1Network Functions Virtualization InfrastructureNSANon-StandaloneO&MOperation and MaintenancePDN GW/P-GWPacket Data Network GateWaySGSNServing GARS Support Node supporting Rel-8 3GPPSCPService Control PointSSHSecure ShellTLStransport layer securityUGUser Group	LMT	Local Maintenance Terminal
MMILMan-Machine LanguageMSMobile StationNENetwork ElementNFVNetwork Functions VirtualizationNFVINetwork Functions Virtualization InfrastructureNSANon-StandaloneO&MOperation and MaintenancePDN GW/P-GWPacket Data Network GateWaySGSNServing GPRS Support Node supporting Rel-8 3GPPSCPService Control PointSSHSecure ShellTLStransport layer securityUGUser Group	LTE	Long Term Evolution
MSMobile StationNENetwork ElementNFVNetwork Functions VirtualizationNFV1Network Functions Virtualization InfrastructureNSANon-StandaloneO&MOperation and MaintenancePDN GW/P-GWPacket Data Network GateWayS-GWServing GateWaySGSNServing GPRS Support Node supporting Rel-8 3GPPSSHSecure ShellTLStransport layer securityUGUser Group	MANO	Management and Orchestration
NENetwork ElementNFVNetwork Functions VirtualizationNFV1Network Functions Virtualization InfrastructureNSANon-StandaloneO&MOperation and MaintenancePDN GW/P-GWPacket Data Network GateWayS-GWServing GateWaySGSNServing GPRS Support Node supporting Rel-8 3GPPSCPService Control PointSSHSecure ShellTLStransport layer securityUGUser Group	MML	Man-Machine Language
NFVNetwork Functions VirtualizationNFV1Network Functions Virtualization InfrastructureNSANon-StandaloneO&MOperation and MaintenancePDN GW/P-GWPacket Data Network GateWayS-GWServing GateWaySGSNServing GPRS Support Node supporting Rel-8 3GPPSKHSecure ShellTLStransport layer securityUGUser Group	MS	Mobile Station
NFVINetwork Functions Virtualization InfrastructureNSANon-StandaloneO&MOperation and MaintenancePDN GW/P-GWPacket Data Network GateWayS-GWServing GateWaySGSNServing GPRS Support Node supporting Rel-8 3GPPSCPService Control PointSSHSecure ShellTLStransport layer securityUGUser Group	NE	Network Element
NSANon-StandaloneO&MOperation and MaintenancePDN GW/P-GWPacket Data Network GateWayS-GWServing GateWaySGSNServing GPRS Support Node supporting Rel-8 3GPPSCPService Control PointSSHSecure ShellTLStransport layer securityUGUser Group	NFV	Network Functions Virtualization
O&MOperation and MaintenancePDN GW/P-GWPacket Data Network GateWayS-GWServing GateWaySGSNServing GPRS Support Node supporting Rel-8 3GPPSCPService Control PointSSHSecure ShellTLStransport layer securityUGUser Group	NFVI	Network Functions Virtualization Infrastructure
PDN GW/P-GWPacket Data Network GateWayS-GWServing GateWaySGSNServing GPRS Support Node supporting Rel-8 3GPPSCPService Control PointSSHSecure ShellTLStransport layer securityUGUser Group	NSA	Non-Standalone
S-GWServing GateWaySGSNServing GPRS Support Node supporting Rel-8 3GPPSCPService Control PointSSHSecure ShellTLStransport layer securityUGUser Group	O&M	Operation and Maintenance
SGSNServing GPRS Support Node supporting Rel-8 3GPPSCPService Control PointSSHSecure ShellTLStransport layer securityUGUser Group	PDN GW/P-GW	Packet Data Network GateWay
SCP Service Control Point   SSH Secure Shell   TLS transport layer security   UG User Group	S-GW	Serving GateWay
SSH Secure Shell   TLS transport layer security   UG User Group	SGSN	Serving GPRS Support Node supporting Rel-8 3GPP
TLS transport layer security   UG User Group	SCP	Service Control Point
UG User Group	SSH	Secure Shell
	TLS	transport layer security
UE User Equipment	UG	User Group
	UE	User Equipment

UMTS	Universal Mobile Telecommunications System
UNC	Unified Network Controller
UTRAN	UMTS Terrestrial Radio Access Network
VNF	Virtualized Network Function
VNFC	Virtualized Network Function Component
VPN	Virtual Private Network
VRF	Virtual Routing and Forwarding
WebLMT	Web Local Maintenance Terminal