

Security Target for RICOH IM C2000 / C2500 / C3000 / C3500 / C4500 / C5500 / C6000, version JE-1.00-H



Version: 1.0

13	Table of	Contents	
14	1 ST Intro	oduction (ASE_INT)	7
15	1.1 ST	۲ Reference	7
16	1.2 T(DE Reference	7
17	1.3 T(DE Variants	19
18	1.3.1	Print speed variants	19
19	1.3.2	Regional variants	19
20	1.3.3	Branding variants	19
21	1.4 Ev	valuated and tested configurations	20
22	1.4.1	Required TOE components	20
23	1.4.2	Optional TOE components	20
24	1.4.3	Required non-TOE components	20
25	1.4.4	Optional non-TOE components	
26	1.5 T(DE Overview	21
27	1.5.1	ТОЕ Туре	21
28	1.5.2	TOE Usage	
29	1.5.3	Major Security Features of TOE	22
30	1.6 T(DE Description	23
31	1.6.1	Physical Boundary of TOE	23
32	1.6.2	Hardware components	
33	1.6.3	Logical Boundary of the TOE	
34	1.6.4	Basic Functions	
35	1.6.5	Security Functions	
36	1.6.6	Functions supported but not evaluated	
37	1.6.7	Guidance Documents	
38		formance Claims (ASE_CCL)	
39		ommon Criteria (CC) conformance claims	
40		rotection Profile (PP) conformance claims	
41	2.3 Co	onformance Claim Rationale	
42	2.3.2	Consistency Claim with Security Problems and Security Objectives in PP	
43	2.3.3	Consistency Claim with Security Requirements in PP	
44		y Problem Definitions (ASE_SPD)	
45		sers	
46		ssets	-
47	3.2.1	User Data	
48	3.2.2	TSF Data	
49		nreat definitions	
50		rganizational Security Policies	
51		ssumptions	
52		y Objectives (ASE_OBJ)	
53		ecurity Objectives for the TOE	
54		ecurity Objectives for the Operational Environment	
55		ecurity Objectives rationale	
56	5 Extend	ed Component Definitions (ASE_ECD)	38

57	-	/ Functional Requirements (ASE_REQ)	
58	6.1 No	tational conventions	39
59	6.2 Cla	ass FAU: Security Audit	39
60	6.2.1	FAU_GEN.1 Audit data generation	39
61	6.2.2	FAU_GEN.2 User identity association	40
62	6.2.3	FAU_SAR.1 Audit review	41
63	6.2.4	FAU_SAR.2 Restricted audit review	41
64	6.2.5	FAU_STG.1 Protected audit trail storage	42
65	6.2.6	FAU_STG_EXT.1 Extended: External Audit Trail Storage	42
66	6.2.7	FAU_STG.4 Prevention of audit data loss	43
67	6.3 Cla	ass FCO: Communication	44
68	6.4 Cla	ass FCS: Cryptographic Support	44
69	6.4.1	FCS_CKM.1(a) Cryptographic Key Generation (for asymmetric keys)	44
70	6.4.2	FCS_CKM.1(b)[DAR] Cryptographic key generation (Symmetric Keys) [Data At Rest]	45
71	6.4.3	FCS_CKM.1(b)[DIM] Cryptographic key generation (Symmetric Keys) [Data In Motion]	46
72	6.4.4	FCS_CKM_EXT.4 Extended: Cryptographic Key Material Destruction	46
73	6.4.5	FCS_CKM.4 Cryptographic key destruction	47
74	6.4.6	FCS_COP.1(a) Cryptographic Operation (Symmetric encryption/decryption)	50
75	6.4.7	FCS_COP.1(b) Cryptographic Operation (for signature generation/verification)	
76	6.4.8	FCS_COP.1(c)[L1] Cryptographic operation (Hash Algorithm)	51
77	6.4.9	FCS_COP.1(c) [L2] Cryptographic operation (Hash Algorithm)	53
78	6.4.10	FCS_COP.1(d) Cryptographic operation (AES Data Encryption/Decryption)	54
79	6.4.11	FCS_COP.1(f) Cryptographic operation (Key Encryption)	
80	6.4.12	FCS_COP.1(g) Cryptographic Operation (for keyed-hash message authentication)	57
81	6.4.13	FCS_HTTPS_EXT.1 Extended: HTTPS selected	58
82	6.4.14	FCS_IPSEC_EXT.1 Extended: IPsec selected	
83	6.4.15	FCS_KYC_EXT.1 Extended: Key Chaining	66
84	6.4.16	FCS_RBG_EXT.1 Extended: Cryptographic Operation (Random Bit Generation)	67
85	6.4.17	FCS_TLS_EXT.1 Extended: TLS selected	69
86	6.5 Cla	ass FDP: User Data Protection	
87	6.5.1	FDP_ACC.1 Subset access control	74
88	6.5.2	FDP_ACF.1 Security attribute based access control	
89	6.5.3	FDP_DSK_EXT.1 Extended: Protection of Data on Disk	
90	6.5.4	FDP_FXS_EXT.1 Extended: Fax separation	
91	6.5.5	FDP_RIP.1(a) Subset residual information protection	
92	6.6 Cla	ass FIA: Identification and Authentication	
93	6.6.1	FIA_AFL.1 Authentication failure handling	
94	6.6.2	FIA_ATD.1 User attribute definition	80
95	6.6.3		
96	6.6.4	FIA_PSK_EXT.1 Extended: Pre-Shared Key Composition	
97	6.6.5	FIA_UAU.1 Timing of authentication	
98	6.6.6	FIA_UAU.7 Protected authentication feedback	
99	6.6.7		
		FIA_USB.1 User-subject binding	

101	6.7 Cla	ass FMT: Security Management	86
102	6.7.1	FMT_MOF.1 Management of security functions behavior	
103	6.7.2	FMT_MSA.1 Management of security attributes	
104	6.7.3	FMT MSA.3 Static attribute initialization	
105	6.7.4	FMT_MTD.1 Management of TSF data	88
106	6.7.5	FMT_SMF.1 Specification of Management Functions	
107	6.7.6	FMT_SMR.1 Security roles	110
108	6.8 Cla	ass FPR: Privacy	110
109	6.9 Cla	ass FPT: Protection of the TSF	110
110	6.9.1	FPT_KYP_EXT.1 Extended: Protection of Key and Key Material	110
111	6.9.2	FPT_SKP_EXT.1 Extended: Protection of TSF Data	111
112	6.9.3	FPT_STM.1 Reliable time stamps	111
113	6.9.4	FPT_TST_EXT.1 Extended: TSF testing	112
114	6.9.5	FPT_TUD_EXT.1 Extended: Trusted Update	112
115	6.10 Cla	ass FRU: Resource Utilization	113
116	6.11 Cla	ass FTA: TOE Access	114
117	6.11.1	FTA_SSL.3 TSF-initiated termination	114
118	6.12 Cla	ass FTP: Trusted Paths/Channels	114
119	6.12.1	FTP_ITC.1[IPsec] Inter-TSF trusted channel	114
120	6.12.2	FTP_TRP.1(a) Trusted path (for Administrators)	116
121	6.12.3	FTP_TRP.1(b) Trusted path (for Non-administrators)	117
122	7 Security	y Assurance Requirements (APE_REQ)	119
123	7.1 Cla	ass ASE: Security Target evaluation	119
124	7.2 Cla	ass ADV: Development	119
125	7.2.1	ADV_FSP.1 Basic functional specification	120
126	7.3 Cla	ass AGD: Guidance Documents	121
127	7.3.1	AGD_OPE.1 Operational user guidance	121
128	7.3.2	AGD_PRE.1 Preparative procedures	122
129	7.4 Cla	ass ALC: Life-cycle Support	123
130	7.4.1	ALC_CMC.1 Labelling of the TOE	123
131	7.4.2	ALC_CMS.1 TOE CM coverage	123
132	7.5 Cla	ass ATE: Tests	124
133	7.5.1	ATE_IND.1 Independent testing - Conformance	124
134	7.6 Cla	ass AVA: Vulnerability Assessment	125
135	7.7 Se	curity Assurance Requirements rationale	126
136	8 TOE Su	mmary Specification (ASE_TSS)	127
137	8.1 Ide	entification and Authentication, Use-of-Feature Authorization (TSF_FIA)	127
138	8.1.1	FIA_UAU.1 and FIA_UID.1	127
139	8.1.2	FIA_PMG_EXT.1	127
140	8.1.3	FIA_UAU.7	127
141	8.1.4	FIA_AFL.1	127
142	8.1.5	FIA_USB.1 and FIA_ATD.1	128
143	8.1.6	FTA_SSL.3	128
144	8.2 Ac	ccess Control (TSF_FDP)	128

145	8.2.1	FDP_ACC.1 and FDP_ACF.1	128
146	8.3 Sto	pred Data Encryption (TSF_FCS)	129
147	8.3.1	FCS_KYC_EXT.1, FPT_KYP_EXT.1, and FCS_COP.1(f)	130
148	8.3.2	FCS_CKM.1(b)[DIM], FCS_CKM.1(b)[DAR], and FCS_RBG_EXT.1	130
149	8.3.3	FCS_CKM.4 and FCS_CKM_EXT.4	130
150	8.3.4	FDP_DSK_EXT.1 and FCS_COP.1(d)	130
151	8.4 Tru	usted Communications (TSF_FTP)	131
152	8.4.1	FTP_TRP.1 (a), FTP_TRP.1 (b), FCS_HTTPS_EXT.1, and FCS_TLS_EXT.1	131
153	8.4.2	FCS_CKM.1 (a), FCS_RBG_EXT.1, FCS_COP.1 (a), FCS_COP.1(b)[DIM], FCS_COP.1(c) , and	nd
154	FCS_CO	P.1(g)	131
155	8.4.3	FPT_SKP_EXT.1, FCS_CKM.4 and FCS_CKM_EXT.4	131
156	8.4.4	FCS_ITC.1[IPsec], FCS_IPSEC_EXT.1, FIA_PSK_EXT.1, and FCS_COP.1(g)	132
157	8.5 Ad	ministrative Roles (TSF_FMT)	133
158	8.5.1	FMT_SMR.1	133
159	8.5.2	FMT_SMF.1, FMT_MOF.1, and FMT_MTD.1	133
160	8.5.3	FMT_MSA.1 and FMT_MSA.3	133
161	8.6 Au	dit Function (TSF_FAU)	134
162	8.6.1	FAU_GEN.1 and FAU_GEN.2	
163	8.6.2	FAU_STG.1, FAU_STG_EXT.1, FAU_STG.4, FAU_SAR.1, and FAU_SAR.2	135
164	8.6.3	FPT_STM.1	135
165	8.7 Tru	usted Operation (TSF_FPT)	135
166	8.7.1	FPT_TST_EXT.1, FCS_COP.1(b), FCS_COP.1(c)[L1], and FCS_COP.1(c)[L2]	135
167	8.7.2	FPT_TUD_EXT.1, FCS_COP.1(b), FCS_COP.1(c)[L1], and FCS_COP.1(c)[L2]	136
168	8.8 PS	TN Fax-Line Separation (TSF_FXS)	137
169	8.8.1	FDP_FXS_EXT.1	137
170	8.9 Im	age Overwrite	137
171	8.9.1	FDP_RIP.1(a)	137
172	A Termino	ology	139
173		ossary	
174	A.2 Ac	ronyms	142

175

176 List of Figures

177	Figure 1 Example of TOE Environment	
178	Figure 2 Hardware Configuration of the TOE	
179	Figure 3 Logical Boundary of the TOE	
180		

181 List of Tables

182	Table 1 Required TOE components	20
183	Table 2 Optional TOE components	20
184	Table 3 Required non-TOE components	20
185	Table 4 Optional non-TOE components	21

186	Table 5 Protection Profile claims	30
187	Table 6 User categories	32
188	Table 7 Asset categories	32
189	Table 8 User Data types	32
190	Table 9 Document and Job Attributes	32
191	Table 10 TSF Data types	33
192	Table 11 Data in D.TSF.PROT	33
193	Table 12 Data in D.TSF.CONF	33
194	Table 13 Threats	34
195	Table 14 Organizational Security Policies	34
196	Table 15 Assumptions	34
197	Table 16 Security Objectives for the TOE	35
198	Table 17 Security Objectives for the Operational Environment	35
199	Table 18 Security Objectives rationale	37
200	Table 19 Auditable Events	40
201	Table 20 D.USER.DOC Access Control SFP	72
202	Table 21 D.USER.JOB Access Control SFP	73
203	Table 22 Authentication Events	79
204	Table 23 List of Actions for Authentication Failure	79
205	Table 24 Rules for Initial Association of Attributes	85
206	Table 25 User Roles for Security Attributes	87
207	Table 26 List of Administrator-only TSF Data, Operations, and Roles	107
208	Table 27 List of Additional TSF Data, Operations, and Roles	108
209	Table 28 TOE Security Assurance Requirements	119
210	Table 29 Stored Documents Access Control Rules for Normal Users	129
211	Table 30 Keychain encryption	130
212	Table 31 Random Number Sources	130
213	Table 32 Storage encryption cryptographic functions	130
214	Table 33 TLS/HTTPS cryptographic functions	131
215	Table 34 IPsec cryptographic functions	132
216	Table 35 List of Static Initialization for Security Attributes of Document Access Control SFP	134
217	Table 36 Roles allowed to override default values	134
218	Table 37 List of Audit Events	134
219	Table 38 Start-up integrity tests	136
220	Table 39 Glossary of Terms	141
221	Table 40 Acronyms	142
222		

- 223 1 ST Introduction (ASE_INT)
- 224 1.1 ST Reference
- 225 The following are the identification information of this ST.
- Title: Security Target for RICOH IM C2000 / C2500 / C3000 / C3500 / C4500 / C5500 / C6000 version JE 1.00-H
- Version: 1.0
- Date: 2020-01-05
- Author: RICOH COMPANY, LTD.
- Keywords: multifunction, hardcopy, MFD, MFP, HCD, printer, copier, scanner, facsimile, print, copy,
 scan, fax, document server

233 1.2 TOE Reference

- 234 The identification information of the TOE is shown below.
- 235 TOE Name: RICOH IM C2000 / C2500 / C3000 / C3500 / C4500 / C5500 / C6000
- 236 TOE Version: JE-1.00-H
- 237 TOE Type: Digital Multi-Function Printer (hereafter "MFP")
- 238 Target MFP models:

244

245

- RICOH IM C2000, IM C2000A, IM C2000F, and IM C2000G
- RICOH IM C2500, IM C2500A, IM C2500F, and IM C2500G
- RICOH IM C3000, IM C3000A, IM C3000F, and IM C3000G
- RICOH IM C3500, IM C3500A, IM C3500F, and IM C3500G
- e RICOH IM C4500, IM C4500A, IM C4500F, and IM C4500G
 - RICOH IM C5500, IM C5500A, and IM C5500F
 - RICOH IM C6000, IM C6000F, and IM C6000G
- All of the above MFPs are equipped with Printer, Scanner, and Copy functions, support an optional Fax function, and are upgraded to version JE-1.00-H software.
- Additional options such as document feeders and finishers are available, but none affects the TSF.
- The versions of the firmware and hardware corresponding to this version of the TOE are shown below. When using an MFP, you can display the firmware and hardware versions. The machine's serial number plate indicates which Type the model belongs to:
- 251 which Type the model belongs to:
- 252 Type 1: MFPs for "-27", "-65", "-17", "-18" or "-29" models:
- 253 RICOH IM C2000, RICOH IM C2000A, RICOH IM C2000G,
- 254 RICOH IM C2500, RICOH IM C2500A, RICOH IM C2500G,
- 255 RICOH IM C3000, RICOH IM C3000A, RICOH IM C3000G,
- 256 RICOH IM C3500, RICOH IM C3500A, RICOH IM C3500G,
- 257 SAVIN IM C2000, SAVIN IM C2000G,
- 258 SAVIN IM C2500, SAVIN IM C2500G,
- 259 SAVIN IM C3000, SAVIN IM C3000G,

260	SAVIN IM C3500, SAVIN IM C3500G,
261	LANIER IM C2000, LANIER IM C2000G,
262	LANIER IM C2500, LANIER IM C2500G,
263	LANIER IM C3000, LANIER IM C3000G,
264	LANIER IM C3500, LANIER IM C3500G,
265	 nashuatec IM C2000, nashuatec IM C2000A,
266	nashuatec IM C2500, nashuatec IM C2500A,
267	nashuatec IM C2300, nashuatec IM C2300A,
268	nashuatec IM C3500, nashuatec IM C3500A,
269	 Rex Rotary IM C2000, Rex Rotary C2000A,
209	 Rex Rotary C2500, Rex Rotary C2500A, Rex Rotary C2500, Rex Rotary C2500A,
270	
	Rex Rotary C3000, Rex Rotary C3000A,
272	Rex Rotary C3500, Rex Rotary C3500A,
273	Gestetner IM C2000, Gestetner IM C2000A, Gestetner IM C2500A
274	Gestetner IM C2500, Gestetner IM C2500A,
275	Gestetner IM C3000, Gestetner IM C3000A,
276	Gestetner IM C3500, Gestetner IM C3500A,
277	
278	Type 2: MFPs for "-27", "-65", "-17", "-18", "-57" or "-29" models
279	• RICOH IM C4500, RICOH IM C4500A, RICOH IM C4500G,
280	RICOH IM C5500, RICOH IM C5500A,
281	RICOH IM C6000, RICOH IM C6000G,
282	 SAVIN IM C4500, SAVIN IM C4500G,
283	SAVIN IM C6000, SAVIN IM C6000G,
284	 LANIER IM C4500, LANIER IM C4500G,
285	LANIER IM C6000, LANIER IM C6000G,
286	 nashuatec IM C4500, nashuatec IM C4500A,
280	nashuatec IM C5500, nashuatec IM C500A,
288	nashuatec IM C6000,
289	 Rex Rotary C4500, Rex Rotary C4500A,
289	Rex Rotary C5500, Rex Rotary C5500A,
290	
	Rex Rotary C6000,
292 293	 Gestetner IM C4500, Gestetner IM C4500A, Gestetner IM C5500, Gestetner IM C5500A,
295 294	Gestetner IM C5500, Gestetner IM C5500A, Gestetner IM C6000
294 295	destether in Course
295	
296	Type 3: MFPs for "-00" or "-01" models
297	RICOH IM C2000, RICOH IM C2000F
298	RICOH IM C2500, RICOH IM C2500F
299	RICOH IM C3000, RICOH IM C3000F
300	RICOH IM C3500, RICOH IM C3500F
301	
302	Type 4: MFPs for "-00", "-01" or "-04" models
303	RICOH IM C4500, RICOH IM C4500A, RICOH IM C4500F
304	RICOH IM C5500, RICOH IM C5500A, RICOH IM C5500F
305	RICOH IM C6000, RICOH IM C6000F
-	,

306

307 Machine firmware and hardware for Type 1

Primary Classification	Secondary Classification	Version
Firmware	System/Copy	2.21
	Network Support	18.56
	Web Support	2.17
	Fax	02.02.00
	RemoteFax	02.01.00
	Scanner	02.02
	Web Uapl	2.01
	NetworkDocBox	2.01
	animation	2.01
	Printer	2.13
	RPCS	3.23.13
	Font EXP	1.00
	PCL	1.01
	IRIPS PS3	1.00
	IRIPS PDF	1.06
	IRIPS Font	1.15
	GraphicData	2.00
	MovieData	1.00
	MovieData2	1.00
	MovieData3	1.00
	Data Erase Onb	1.05
	GWFCU3.8-22(WW)	04.00.00
	PowerSaving Sys	F.L3.23.1
	M2a_System	2.03
	M2a_BLEPlugin	4.0.1

Primary Classification	Secondary Classification	Version
	M2a_BluetoothSe	1.01
	M2a_cspf	3.00.00
	M2a_DeviceHub	2.01
	M2a_HelpService	6.01
	M2a_ICCdDisptch	3.07.00
	M2a_InstSetting	2.01
	M2a_iWnn	2.8.201
	M2a_iWnn_Hang	2.8.2
	M2a_iWnn_Hans	2.8.2
	M2a_iWnn_Hant	2.8.2
	M2a_KrbServ	1.07.01
	M2a_MeidaPrtScn	1.04
	M2a_NFCPlugin	3.03.00
	M2a_PrinterInfo	1.04
	M2a_PrinterSJob	1.03
	M2a_ProgramInfo	1.21
	M2a_QRCode_SDC	4.0.3
	M2a_QuickCdAuth	3.05.00
	M2a_RemAssist	1.1
	M2a_RemPnlOpe	1.2
	M2a_RemSptSvc	1.2
	M2a_SimpleWFD	1.17
	M2a_SmartCopy	1.07
	M2a_SmartFAX	5.08
	M2a_SmartScan	1.06
	M2a_SmartScanEx	2.02
	M2a_USBCdPlugin	3.03.00

Primary Classification	Secondary Classification	Version
	M2a_VoiceServ	2.01
	M2a_WEcoInfo	2.01
	M2a_WFaxInfo	2.00
	M2a_WLanguage	2.01
	M2a_WStopKey	2.00
	M2a_WTonner	2.00
	M2a_WTray	2.00
	M2a_zoo	3.02.00
	Engine	1.10:04
	ADF	01.000:03 (*1) 01.030:02 (*2) Blank (*3)
Hardware	Ic Ctlr	03
	Іс Кеу	01024704

(*1): When the MFP includes Auto Reverse Document Feeder 308

- 309 (*2): When the MFP includes One-Pass Duplex Scanning ADF
- (*3): When the MFP includes Exposure Glass Cover 310
- 311

Machine firmware and hardware for Type 2 312

Primary Classification	Secondary Classification	Version
Firmware	System/Copy	2.21
	Network Support	18.56
	Web Support	2.17
	Fax	02.02.00
	RemoteFax	02.01.00
	Scanner	02.02
	Web Uapl	2.01
	NetworkDocBox	2.01



Primary Classification	Secondary Classification	Version
	animation	2.01
	Printer	2.13
	RPCS	3.23.13
	Font EXP	1.00
	PCL	1.01
	IRIPS PS3	1.00
	IRIPS PDF	1.06
	IRIPS Font	1.15
	GraphicData	2.00
	MovieData	1.00
	MovieData2	1.00
	MovieData3	1.00
	Data Erase Onb	1.05
	GWFCU3.8-22(WW)	04.00.00
	PowerSaving Sys	F.L3.23.1
	M2a_System	2.03
	M2a_BLEPlugin	4.0.1
	M2a_BluetoothSe	1.01
	M2a_cspf	3.00.00
	M2a_DeviceHub	2.01
	M2a_HelpService	6.01
	M2a_ICCdDisptch	3.07.00
	M2a_InstSetting	2.01
	M2a_iWnn	2.8.201
	M2a_iWnn_Hang	2.8.2
	M2a_iWnn_Hans	2.8.2
	M2a_iWnn_Hant	2.8.2

Primary Classification	Secondary Classification	Version
	M2a_KrbServ	1.07.01
	M2a_MeidaPrtScn	1.04
	M2a_NFCPlugin	3.03.00
	M2a_PrinterInfo	1.04
	M2a_PrinterSJob	1.03
	M2a_ProgramInfo	1.21
	M2a_QRCode_SDC	4.0.3
	M2a_QuickCdAuth	3.05.00
	M2a_RemAssist	1.1
	M2a_RemPnlOpe	1.2
	M2a_RemSptSvc	1.2
	M2a_SimpleWFD	1.17
	M2a_SmartCopy	1.07
	M2a_SmartFAX	5.08
	M2a_SmartScan	1.06
	M2a_SmartScanEx	2.02
	M2a_USBCdPlugin	3.03.00
	M2a_VoiceServ	2.01
	M2a_WEcoInfo	2.01
	M2a_WFaxInfo	2.00
	M2a_WLanguage	2.01
	M2a_WStopKey	2.00
	M2a_WTonner	2.00
	M2a_WTray	2.00
	M2a_zoo	3.02.00
	Engine	1.10:04

Primary Classification	Secondary Classification	Version
	ADF	01.000:03 (*1) 01.030:02 (*2) Blank (*3)
Hardware	Ic Ctlr	03
	Іс Кеу	01024704

- 313 (*1): When the MFP includes Auto Reverse Document Feeder
- 314 (*2): When the MFP includes One-Pass Duplex Scanning ADF
- 315 (*3): When the MFP includes Exposure Glass Cover
- 316
- 317 Machine firmware and hardware for Type 3

Primary Classification	Secondary Classification	Version
Firmware	System/Copy	2.21
	Network Support	18.56
	Web Support	2.17
	Fax	02.02.00
	RemoteFax	02.01.00
	Scanner	02.02
	Web Uapl	2.01
	NetworkDocBox	2.01
	animation	2.01
	Printer	2.13
	RPCS	3.23.13
	RPCS Font	1.00
	IRIPS PS3	1.00
	IRIPS PDF	1.06
	IRIPS Font	1.21
	PSFont JIS2004	1.04
	Option MSIS	0.38

Primary Classification	Secondary Classification	Version
	GraphicData	2.00
	MovieData	1.00
	MovieData2	1.00
	MovieData3	1.00
	Data Erase Onb	1.05
	GWFCU3.8-22(WW)	04.00.00
	PowerSaving Sys	F.L3.23.1
	M2a_System	2.03
	M2a_BLEPlugin	4.0.1
	M2a_BluetoothSe	1.01
	M2a_cspf	3.00.00
	M2a_DeviceHub	2.01
	M2a_HelpService	6.01
	M2a_ICCdDisptch	3.07.00
	M2a_InstSetting	2.01
	M2a_iWnn	2.8.201
	M2a_iWnn_Hang	2.8.2
	M2a_iWnn_Hans	2.8.2
	M2a_iWnn_Hant	2.8.2
	M2a_KrbServ	1.07.01
	M2a_MeidaPrtScn	1.04
	M2a_NFCPlugin	3.03.00
	M2a_PrinterInfo	1.04
	M2a_PrinterSJob	1.03
	M2a_ProgramInfo	1.21
	M2a_QRCode_SDC	4.0.3
	M2a_QuickCdAuth	3.05.00

Primary Classification	Secondary Classification	Version
	M2a_RemAssist	1.1
	M2a_RemPnlOpe	1.2
	M2a_RemSptSvc	1.2
	M2a_SimpleWFD	1.17
	M2a_SmartCopy	1.07
	M2a_SmartFAX	5.08
	M2a_SmartScan	1.06
	M2a_SmartScanEx	2.02
	M2a_USBCdPlugin	3.03.00
	M2a_VoiceServ	2.01
	M2a_WEcoInfo	2.01
	M2a_WFaxInfo	2.00
	M2a_WLanguage	2.01
	M2a_WStopKey	2.00
	M2a_WTonner	2.00
	M2a_WTray	2.00
	M2a_zoo	3.02.00
	Engine	1.10:04
	ADF	01.000:03 (*1) 01.030:02 (*2) Blank (*3)
Hardware	Ic Ctlr	03
	Іс Кеу	01024704

318

319 Machine firmware and hardware for Type 4

Primary Classification	Secondary Classification	Version
Firmware	System/Copy	2.21
	Network Support	18.56

Primary Classification	Secondary Classification	Version
	Web Support	2.17
	Fax	02.02.00
	RemoteFax	02.01.00
	Scanner	02.02
	Web Uapl	2.01
	NetworkDocBox	2.01
	animation	2.01
	Printer	2.13
	RPCS	3.23.13
	RPCS Font	1.00
	IRIPS PS3	1.00
	IRIPS PDF	1.06
	IRIPS Font	1.21
	PSFont JIS2004	1.04
	Option MSIS	0.38
	GraphicData	2.00
	MovieData	1.00
	MovieData2	1.00
	MovieData3	1.00
	Data Erase Onb	1.05
	GWFCU3.8-22(WW)	04.00.00
	PowerSaving Sys	F.L3.23.1
	M2a_System	2.03
	M2a_BLEPlugin	4.0.1
	M2a_BluetoothSe	1.01
	M2a_cspf	3.00.00
	M2a_DeviceHub	2.01

Primary Classification	Secondary Classification	Version
	M2a_HelpService	6.01
	M2a_ICCdDisptch	3.07.00
	M2a_InstSetting	2.01
	M2a_iWnn	2.8.201
	M2a_iWnn_Hang	2.8.2
	M2a_iWnn_Hans	2.8.2
	M2a_iWnn_Hant	2.8.2
	M2a_KrbServ	1.07.01
	M2a_MeidaPrtScn	1.04
	M2a_NFCPlugin	3.03.00
	M2a_PrinterInfo	1.04
	M2a_PrinterSJob	1.03
	M2a_ProgramInfo	1.21
	M2a_QRCode_SDC	4.0.3
	M2a_QuickCdAuth	3.05.00
	M2a_RemAssist	1.1
	M2a_RemPnlOpe	1.2
	M2a_RemSptSvc	1.2
	M2a_SimpleWFD	1.17
	M2a_SmartCopy	1.07
	M2a_SmartFAX	5.08
	M2a_SmartScan	1.06
	M2a_SmartScanEx	2.02
	M2a_USBCdPlugin	3.03.00
	M2a_VoiceServ	2.01
	M2a_WEcoInfo	2.01
	M2a_WFaxInfo	2.00

Primary Classification	Secondary Classification	Version
	M2a_WLanguage	2.01
	M2a_WStopKey	2.00
	M2a_WTonner	2.00
	M2a_WTray	2.00
	M2a_zoo	3.02.00
	Engine	1.10:04
	ADF	01.000:03 (*1) 01.030:02 (*2) Blank (*3)
Hardware	lc Ctlr	03
	Іс Кеу	01024704

320 (*1): When the MFP includes Auto Reverse Document Feeder

- 321 (*2): When the MFP includes One-Pass Duplex Scanning ADF
- 322 (*3): When the MFP includes Exposure Glass Cover
- 323

324 1.3 TOE Variants

- The models listed in Section 1.2 correspond to differences in print speed, and regional markets / localization. In addition, some models are also marketed under different Ricoh Family Group brand names. A complete list of all certified models is provided in the Notes for Administrators document identified in section 1.6.7.
- All variants use the same hardware and the same versions of firmware for TOE security functions. All are included in the scope of this Common Criteria certification, but only one representative model is tested (see Section 1.4).

331 1.3.1 Print speed variants

The first two numeric digits correspond to copy speed, e.g. C2000 performs 20 copies per minute, C2500
 performs 25, and so on. Differences between models with different printing speeds are limited to print engine
 components that do not affect the TSF.

335 1.3.2 Regional variants

- An alphabetic suffix corresponds to regional variations for default user interface languages and other
- localization settings, and regional fonts and printer languages. There are no security-relevant differencesbetween regional variants.

339 1.3.3 Branding variants

340 In addition to RICOH models (with no suffix or "A", "F", or "G" suffix), some models are marketed under the 341 following brand names; however, they have not been tested as part of the certification:

- SAVIN and LANIER (with no suffix or with "G" suffix)
- nashuatec, RexRotary, and Gestetner (with no suffix or with "A" suffix).
- Differences between branding variants are limited to labels, displays, packaging materials, and documentation.
 None of these differences affects the TSF.

346 1.4 Evaluated and tested configurations

The evaluated configuration comprises all of the required and optional TOE and non-TOE components listed in the first two columns of the tables in subsections below. The specific components used for testing are identified in the third column.

- 350 The tested configuration is equivalent to evaluated configurations because none of the variants for branding,
- 351 marketing region, paper speed, or paper feed, affects the TSF, and all variants employ the same TSF-enforcing 352 hardware and software.
- 353 The representative model selected for Common Criteria evaluation is a RICOH IM C4500, fitted with Fax Option
- 354 M37 for testing of fax-related security functions. The IM C4500 model was chosen because it is a high-speed
- 355 model that is marketed in all regions.

356 1.4.1 Required TOE components

357 The following TOE components are required to perform basic security functions of a hardcopy device.

Function	Required TOE component(s)	Tested TOE components
Hardware	Any of the models specified in Section 1.2 and 1.3	RICOH IM C4500 D0BN-17
Software	Version JE-1.00-H software upgrade	Version JE-1.00-H software upgrade
Table 1 Pequire	d TOE components	

358 *Table 1 Required TOE components*

359 1.4.2 Optional TOE components

360 Optional security functions require additional TOE components, listed in Table 2:

Security function	Optional TOE components	Tested TOE components
Fax-network separation	Fax Control Unit (FCU)	Fax Control Unit Type M37

361 Table 2 Optional TOE components

362 1.4.3 Required non-TOE components

The following non-TOE components are required for the TOE to perform basic security functions of a hardcopy device.

Security function	Required non-TOE component(s)	Tested TOE components
Trusted communications	Connection to a local area network	Yes
Audit log collection	Connection to an audit log server on the LAN	syslog server
Table 3 Required non-TOE com	ponents	

365 *Table 3 Required non-TOE components*

366 1.4.4 Optional non-TOE components

367 Optional security functions require additional non-TOE components, listed in Table 4:

Security function	Optional non-TOE component(s)	Tested TOE components
Fax-network separation, fax-related security	Connection to a telephone line	PSTN emulator, PC with fax
functions		driver for sending, fax machine
		for receiving

Security function	Optional non-TOE component(s)	Tested TOE components
Network-based identification and authentication	Connection to an authentication server on the LAN	LDAP server
Protection of scanner output on network	Connection to an SMTP server on the LAN	SMTP server

368 *Table 4 Optional non-TOE components*

369 1.5 TOE Overview

370 This section defines TOE Type, TOE Usage and Major Security Features of TOE.

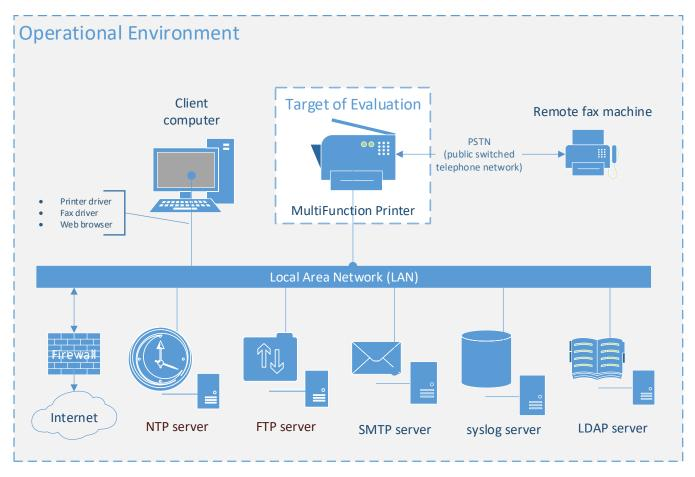
371 1.5.1 TOE Type

- 372 This TOE is a Digital Multi-Function Printer (MFP), which is an IT device that inputs, stores, and outputs
- 373 electronic and hardcopy documents.

374 1.5.2 TOE Usage

- 375 The operational environment of the TOE is illustrated below and the usage of the TOE is outlined in this section.
- 376 As shown in Figure 1, the TOE is connected to its operational environment through a local area network
- 377 (hereafter "LAN") and the public switched telephone network (PSTN). Other elements of the TOE's operational
- 378 environment include a remote fax machine, an SMTP server, an Audit Server, and a user's client computer. Users
- can operate the TOE from the Operation Panel of the TOE or through LAN communications. Each element is
- 380 described in this section.

381



382	Figure 1 Example of TOE Environment
383	1.5.2.1 Multifunction Printer (MFP)
384	It is the TOE. Users can perform the following operations from the Operation Panel of the MFP:
385 386 387 388	 Configuration of the MFP, Copying, faxing, storage, and network transmission of paper documents, Printing, faxing, network transmission, and deletion of the stored documents. Receiving fax documents via telephone lines and storing them as documents.
389	1.5.2.2 LAN
390	Network used in the TOE environment.
391	1.5.2.3 Client computer
392	A computer that performs as a client of the TOE via the LAN. Users can remotely operate the MFP from the
393	client computer:
394 395 396 397	 Various settings for the MFP using a Web browser installed on the client computer, Operation of stored documents using a Web browser installed on the client computer, Storage and/or printing of documents using the printer driver installed on the client computer, Faxing documents using the fax driver installed on the client computer.
398	1.5.2.4 PSTN line
399	A connection to a public switched telephone network for the TOE to communicate with external fax machines.
400	1.5.2.5 Firewall
401	A device to protect the LAN from Internet threats.
402	1.5.2.6 SMTP Server
403	An external IT entity used by the TOE for e-mail transmission.
404	1.5.2.7 syslog Server
405	An external IT entity used by the TOE for audit log storage.
406	1.5.2.8 LDAP server
407	An external IT entity used by the TOE for network authentication of users.
408	1.5.2.9 FTP server
409	An external IT entity used by the TOE to receive and store user documents.
410	1.5.3 Major Security Features of TOE
411	The TOE stores documents in it, and sends and receives documents to and from the IT devices connected to the
412	LAN. To ensure provision of confidentiality and integrity for those documents, the TOE has the following security
413	features:
414	Identification and Authentication

- 415 Use-of-Feature Authorization
- 416 Access Control
- 417 Stored Data Encryption
- 418 Trusted Communications

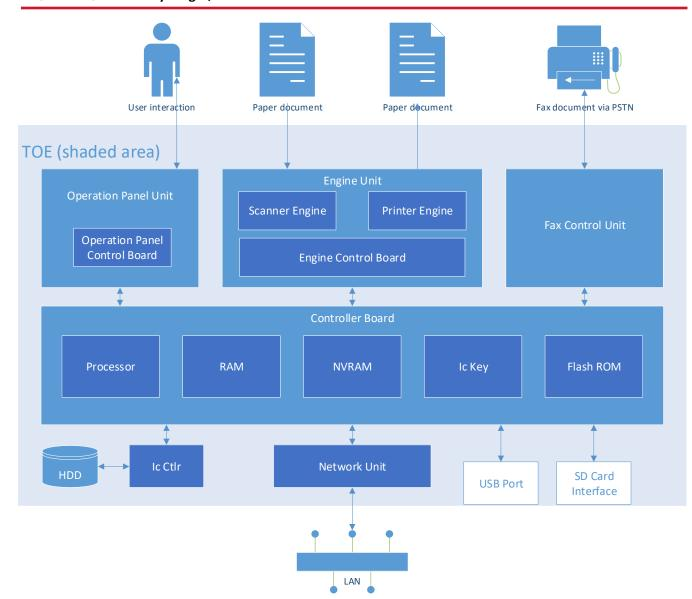
- Administrative Roles
- 420 Auditing
- 421 Trusted Operation
- 422 PSTN Fax-Network Separation

423 1.6 TOE Description

- 424 This section describes the Physical Boundary of TOE, Hardware components, Logical Boundary of TOE, TOE
- 425 Functions, and Guidance Documents.

426 1.6.1 Physical Boundary of TOE

- 427 The physical boundary of the TOE is the MFP, which consists of the following hardware components (shown in
- 428 Figure 2): Operation Panel Unit, Engine Unit, (optional) Fax Controller Unit, Controller Board, HDD, Ic Ctlr,
- 429 Network Unit, USB Port, and SD Card Slot. The MFP also consists of software components. These components
- 430 comprise a physically large product that is delivered at once by a delivery company to users, and it is often set
- 431 up with the assistance of a customer engineer.



432 433

Figure 2 Hardware Configuration of the TOE

434 1.6.2 Hardware components

435 1.6.2.1 Controller Board

- 436 The Controller Board is a device that contains Processors, RAM, NVRAM, Ic Key, and FlashROM. The Controller
- 437 Board sends and receives information to control the MFP. The information is processed by the MFP Control
- 438 Software. The following describes the components of the Controller Board:

439 1.6.2.1.1 Processor

440 A semiconductor chip that performs basic computer processing for MFP operations.

441 1.6.2.1.2 RAM

- 442 A volatile memory medium which is used as a working area for image processing such as
- 443 compressing/decompressing the image data. It is also used to temporarily read and write internal information.

444 1.6.2.1.3 NVRAM

- 445 A non-volatile memory medium in which TSF data for configuring MFP operations is stored. The NVRAM is a
- 446 field-replaceable non-volatile storage device, and is claimed as such in this document.
- **447** 1.6.2.1.4 Ic Key
- 448 A hardware security module which provides true random number generation and protected storage.

449 1.6.2.1.5 FlashROM

450 A non-volatile memory medium in which the MFP Control Software is installed.

451 1.6.2.2 Operation Panel

- The Operation Panel consists of an LCD touch screen user interface and LED indicators that are controlled by
 Operation Panel Control Software installed on the Operation Panel Control Board. The Operation Panel Control
 Software performs the following:
- 455 1. Transfers operation instructions from the LCD touch screen to the Controller Board.
- 456456 2. Controls the LED indicators and displays information on the LCD touch screen according to display457 instructions from the MFP Control Software.
- 458 The Operation Panel utilizes Linux 3.18 on an ARM Cortex-A9 Quad Core processor.

459 *1.6.2.3 Engine Unit*

- The Engine Unit consists of a Scanner Engine which scans paper documents, and a Printer Engine that prints and
 ejects paper documents, both controlled by the Engine Control Software installed on the Engine Control Board.
- 462 The Engine Control Software sends status information about the Scanner Engine and Printer Engine to the
- 463 Controller Board, and operates the Scanner Engine or Printer Engine according to instructions from the MFP
- 464 Control Software.

465 1.6.2.4 Fax Controller Unit (FCU)

The Fax Controller Unit consists of a modem which sends and receives fax data to and from other fax devices
using the G3 standard for communication. FCU Control Software is installed on the Fax Controller Unit operates
the modem and exchanges fax data according to instructions from the MFP Control Software. The Fax Controller
Unit type M37 utilizes the RU30 processor in its operation.

470 1.6.2.5 HDD

The HDD is a hard disk drive that is a non-volatile memory medium. It stores documents, login user names and
login passwords of Normal Users. The HDD is a field-replaceable non-volatile storage device, and is claimed as
such in this document.

474 *1.6.2.6 Ic Ctlr*

475 The Ic Ctlr is a board that implements data encryption and decryption functions for data stored on the HDD.

476 *1.6.2.7 Network Unit*

477 The Network Unit is an external interface to an Ethernet LAN.

478 *1.6.2.8 USB Port*

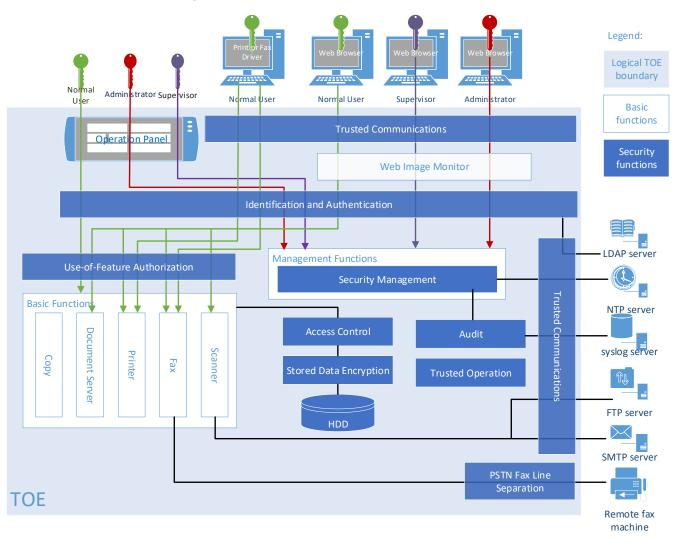
The USB Port is an external interface to connect a client computer to the TOE for printing directly from the clientcomputer. During installation, this interface is disabled.

481 *1.6.2.9 SD Card Slot*

- 482 There are two SD Card Slots, one for customer engineers and one for users.
- 483 The SD Card Slot for customer engineer is used when the customer engineer installs the TOE. A cover is placed 484 on the SD Card Slot during the TOE operation so that an SD Card cannot be inserted into or removed from the 485 slot.
- 486 The SD Card Slot for users is used by users to print documents in the SD Card. The slot is set to disabled at the 487 installation.

488 1.6.3 Logical Boundary of the TOE

489 The Basic Functions and Security Functions are described as follows:



490 491

Figure 3 Logical Boundary of the TOE

492 1.6.4 Basic Functions

493 1.6.4.1 Copy Function

494 The Copy Function scans paper documents to be printed.

495 *1.6.4.2 Printer Function*

The Printer Function prints or stores documents received from a printer driver installed on the client computer,
 and prints or deletes previously-stored documents from commands from the Operation Panel or the client
 computer's web browser.

499 *1.6.4.3 Scanner Function*

The Scanner Function scans paper documents and then transmits and deletes the scanned images, on commandfrom the Operation Panel.

502 *1.6.4.4 Fax Function*

- The Fax Function consists of a Fax Transmission Function and a Fax Reception Function. Both functions exchange
 documents according to the Group 3 standard over a Public Switch Telephone Network (PSTN).
- 505 The Fax Transmission Function sends scanned images of paper documents, or images of electronic documents 506 from a client computer, to external fax devices.
- 507 The Fax Reception Function receives documents from external fax devices, and stores them in the TOE.

508 1.6.4.5 Document Server Function

- 509 The Document Server Function is to perform operations on persistently-stored documents in the TOE.
- 510 From the Operation Panel, users can store, print and delete Document Server documents.
- 511 From a client computer, users can print and delete Document Server documents.

512 1.6.4.6 Management Function

- 513 The Management Function allows authorized users to configure the TOE's operation. The management function
- can be accessed from the Operation Panel or a client computer. Security Management functions can beaccessed only by Administrators.

516 1.6.4.7 Web Image Monitor Function

517 The Web Image Monitor Function (hereafter "WIM") allows authorized users to remotely control the TOE from a518 web browser on a client computer.

519 1.6.5 Security Functions

520 The Security Functions are described as follows:

521 *1.6.5.1 Identification and Authentication*

- 522 User identification, authentication, and authorization ensure that functions of the TOE are accessible only to
- 523 Users who have been authorized by an Administrator. User identification and authentication is also used as the
- basis for access control and administrative roles and helps associate security-relevant events and TOE use with
- 525 specific Users. Identification and authentication is performed by the TOE. User's credentials can be entered
- 526 locally on the Operation Panel, through WIM login, through print or fax drivers, or using network authentication
- 527 services.

528 *1.6.5.2 Use-of-Feature Authorization*

- 529 The Use-of-Feature Restriction Function authorizes authenticated users to perform the operations of Copy
- 530 Function, Printer Function, Scanner Function, Document Server Function and Fax Function, based on the user
- role and the permissions set by an Administrator for each user.

532 *1.6.5.3 Access Control*

Access controls ensure that documents, document processing job information, and security-relevant data, are
 accessible only to authenticated users who have appropriate access permissions.

535 1.6.5.4 Stored Data Encryption

536 The Stored Data Protection Function encrypts data on the HDD and in NVRAM to protect documents and

confidential system information if those devices are removed from the TOE. Keychains for both devices aredescribed in this document.

539 *1.6.5.5 Trusted Communications*

540 Trusted communication paths are established to ensure that communications with the TOE are performed with 541 known endpoints. Data encryption ensures that data assets cannot be accessed while in transit on the LAN.

542 1.6.5.6 Administrative Roles

Role-based access controls ensure that the ability to configure the security settings of the TOE is available only
to Users who have been authorized with an Administrator role.

545 *1.6.5.7 Auditing*

546 Audit logs are generated by the TOE to ensure that security-relevant events and TOE use can be monitored by 547 authorized personnel. The TOE generates audit logs and securely transmits them to an External IT entity for

548 storage. While stored in the TOE, audit logs are protected from unauthorized access and modification.

549 1.6.5.8 Trusted Operation

- 550 The Software Verification Function verifies the integrity and authenticity of MFP Control Software, FCU Control
- 551 Software, and Operation Panel Control Software, before applying updates. Power-on self-tests are performed to
- ensure that TOE operation is not disrupted by detectable malfunction.

553 1.6.5.9 PSTN Fax-Line Separation

- The Fax Line Separation Function restricts information received from or transmitted to the telephone network to only fax data and fax protocols. It ensures that the fax modem cannot be used to bridge to the LAN.
- 556 1.6.5.10 Image Overwrite
- The Image Overwrite Function actively overwrites residual image data stored on the HDD after a Document
- 558 Processing job has been completed or cancelled.

559 1.6.6 Functions supported but not evaluated

- 560 The following functions supported by the TOE are not included in this evaluation:
- Fax over IP
- Store while copying documents
- Store while sending documents by fax
- Menu Protect
- PDF Group Passwords
- SMTP Authentication
- 567 File Transfer Authentication
- 568 Erase All Memory

569 570	1.6.7 Guidance Documents A common set of guidance documents is provided for the TOE. Selection of a particular guidance document set		
570	depends on the print speed and sales region, and they are identified in the Notes for Administrators document.		
572	Paper manuals supplied with the TOE:		
573	Safe Use of This Machine		
574	For Users of This Product		
575	Notes for Users		
576	Software License Agreement		
577	Online manuals available for the TOE:		
578	Safety Information		
579	User Guide		
580	o Setup		
581	 Introduction and Basic Operations 		
582	о Сору		
583	 Document Server 		
584	o Fax		
585	o Scan		
586	o Printer		
587	• Maintenance		
588	 Troubleshooting 		
589	 Settings 		
590	• Specifications		
591	o Security		
592	 Driver Installation Guide 		
593	Security Reference		
594	• Notes for Administrators v1.0: Using This Machine in a Network Environment Compliant with Protection		
595	Profile for Hardcopy Devices PP_HCD_V1.0		
596	A complete list of manuals as they apply to all TOE variants is provided in the Notes for Administrators		

- 597 document. URLs for online manuals are provided in the paper manual, Safe Use of This Machine, which is
- 598 supplied with the TOE.

- **599** 2 ST Conformance Claims (ASE_CCL)
- 600 2.1 Common Criteria (CC) conformance claims
- 601 The CC conformance claim of this ST and TOE is as follows:
- Part 1: Introduction and general model Version 3.1 Revision 5 CCMB-2017-04-001
 - Part 2: Security functional components Version 3.1 Revision 5 CCMB-2017-04-002 extended
- Part 3: Security assurance components Version 3.1 Revision 5 CCMB-2017-04-003 conformant (EAL1)
- **605** 2.2 Protection Profile (PP) conformance claims
- 606 The PP to which this ST and TOE are strictly conformant and exactly compliant is:
 - PP Name: Protection Profile for Hardcopy Devices
- 608 PP Version: 1.0, dated 2015-09-11

603

607

- 609 The ST and TOE also address all of the NIAP Technical Decisions that apply to the PP:
- TD0074 FCS_CKM.1(a) Requirement in HCD PP v1.0
- TD0157 FCS_IPSEC_EXT.1.1 Testing SPDs
- TD0176 FDP_DSK_EXT.1.2 SED Testing
- TD0219 NIAP Endorsement of Errata for HCD PP v1.0 (Errata #1, June 2017)
- TD0253 Assurance Activities for Key Transport
- 615 TD0261 Destruction of CSPs in flash
- TD0299 Update to FCS_CKM.4 Assurance Activities
- TD0393 Require FTP_TRP.1(b) only for printing
- TD0474 Removal of Mandatory Cipher Suite in FCS_TLS_EXT.1
- Hereafter, the PP and applicable Technical Decisions are referred to collectively as "HCD PP v1.0".
- 620 The TOE claims conformance with the following essential, additional, and optional uses as specified in the PP:

Category	Features Conformance	
Essential Uses	Scanning	Claimed
	Printing	Claimed
	Copying	Claimed
	Network Communications	Claimed
	Administration	Claimed
Additional Uses	PSTN Faxing	Claimed
	Storage and Retrieval	Claimed
	Field-Replaceable Nonvolatile Storage	Claimed
Optional Uses	Internal Audit Log Storage	Claimed
	Image Overwrite	Claimed
	Purge Data	Not Claimed

621 Table 5 Protection Profile claims

- 622 2.3 Conformance Claim Rationale
- 623 2.3.1.1 Consistency Claim with TOE Type in this PP
- 624 In this PP, a conforming product must support at least one of the job functions printing, scanning, or copying 625 and must support the functions network communications and administration.
- The TOE is a product that supports printing, scanning, copying, network communications, and administrationfunctions, as required by the PP.
- 628 2.3.2 Consistency Claim with Security Problems and Security Objectives in PP
- 629 The TOE is exactly compliant with the Security Problems and Security Objectives in this PP.
- 630 2.3.3 Consistency Claim with Security Requirements in PP
- 631 The TOE is exactly compliant with the Security Requirements in this PP.

632 3 Security Problem Definitions (ASE_SPD)

633 This section describes Threats, Organizational Security Policies and Assumptions.

634 3.1 Users

635 There are two categories of Users defined in this ST, Normal and Admin. There are two Admin sub-roles.

Designation	Name	Definition
U.NORMAL	Normal User	A User who has been identified and authenticated
		and does not have an administrative role
U.ADMIN	Administrator	A User who has been identified and authenticated
U.ADMIN.SUP	MFP Supervisor	and has an administrative role
U.ADMIN.MFP	MFP Administrator	

- 636 Table 6 User categories
- 637 A pseudo-user role, Customer Engineer, can be enabled by an Administrator for use by an authorized service
- 638 representative. It is normally disabled, as it is in the evaluated configuration.

639 3.2 Assets

- 640 Assets are passive entities in the TOE that contain or receive information. In this PP, Assets are Objects (as
- 641 defined by the CC). There are two categories of Assets defined in this PP:

Designation	Asset category	Definition
D.USER	User Data	Data created by and for Users that do not affect the operation of the TSF
D.TSF	TSF Data	Data created by and for the TOE that might affect the operation of the TSF
Table 7 Accet eate	a autor	

642 Table 7 Asset categories

643 There are no additional Asset categories defined in this ST.

644 3.2.1 User Data

645 User Data are composed of two types:

Designation	User Data type	Definition
D.USER.DOC	User Document Data	Information contained in a User's Document, in electronic or hardcopy form
D.USER.JOB	User Job Data	Information related to a User's Document or Document Processing Job

646 Table 8 User Data types

- 647 There are no additional types of User Data defined in this ST. Attributes associate documents and document
- 648 processing jobs with the document processing functions of the TOE:

Document processing function	Attribute
Printing	+PRT
Copying	+CPY
Scanning	+SCN
Document Storage/Retrieval	+DSR
Fax (reception)	+FAXIN
Fax (transmission)	+FAXOUT

649 Table 9 Document and Job Attributes

650 3.2.2 TSF Data

651 TSF Data are composed of two types:

Designation	TSF Data type	Definition
D.TSF.PROT	Protected TSF Data	TSF Data for which alteration by a User who is neither the data owner nor in an Administrator role might affect the security of the TOE, but for which disclosure is acceptable
D.TSF.CONF	Confidential TSF Data	TSF Data for which either disclosure or alteration by a User who is neither the data owner nor in an Administrator role might affect the security of the TOE

652 *Table 10 TSF Data types*

653 There are no additional types of TSF Data defined in this ST.

654 3.2.2.1 Protected TSF Data

655 D.TSF.PROT is composed of the following data:

Data item
Login user name
Number of Attempts before Lockout
Settings for Lockout Release Timer
Lockout time
Date settings (year/month/day)
Time settings
Minimum Character No.
Password Complexity Setting
Operation Panel auto logout time
WIM auto logout time
Stored Reception File User
Document user list
Available function list
User authentication method
Device Certificate
Network settings
Audit transfer settings
TOE Software
Table 11 Data in D.TSF.PROT

657 3.2.2.2 Confidential TSF Data

656

658 In this ST, D.TSF.CONF is composed of the following data:

Data item
Login password
Audit log
HDD cryptographic key

659 Table 12 Data in D.TSF.CONF

660 3.3 Threat definitions

661 The following threats are mitigated by this TOE:

Designation	Definition
T.UNAUTHORIZED_ACCESS	An attacker may access (read, modify, or delete) User Document Data or change (modify or delete) User Job Data in the TOE through one of the TOE's interfaces.
T.TSF_COMPROMISE	An attacker may gain Unauthorized Access to TSF Data in the TOE through one of the TOE's
	interfaces.
T.TSF_FAILURE	A malfunction of the TSF may cause loss of security if the TOE is permitted to operate.
T.UNAUTHORIZED_UPDATE	An attacker may cause the installation of unauthorized software on the TOE.
T.NET_COMPROMISE	An attacker may access data in transit or otherwise compromise the security of the TOE by
	monitoring or manipulating network communication.

662 Table 13 Threats

663 3.4 Organizational Security Policies

664 The following Organizational Security Policies (OSPs) are enforced by this TOE:

Designation	Definition	
P.AUTHORIZATION	Users must be authorized before performing Document Processing and administrative functions.	
P.AUDIT	Security-relevant activities must be audited and the log of such actions must be protected and transmitted to an External IT Entity.	
P.COMMS_PROTECTION	The TOE must be able to identify itself to other devices on the LAN.	
P.STORAGE_ENCRYPTION (conditionally mandatory)	If the TOE stores User Document Data or Confidential TSF Data on Field-Replaceable Nonvolatile Storage Devices, it will encrypt such data on those devices.	
P.KEY_MATERIAL (conditionally mandatory)	Cleartext keys, submasks, random numbers, or any other values that contribute to the	
P.FAX_FLOW (conditionally mandatory)	If the TOE provides a PSTN fax function, it will ensure separation between the PSTN fax line and the LAN.	
P.IMAGE_OVERWRITE (optional)	Upon completion or cancellation of a Document Processing job, the TOE shall overwrite residual image data from its Field-Replaceable Nonvolatile Storage Device.	

665 Table 14 Organizational Security Policies

666 3.5 Assumptions

669

- 667 The following assumptions must be satisfied in order for the Security Objectives and Security Functional
- 668 Requirements to be effective:

Designation	Definition
A.PHYSICAL	Physical security, commensurate with the value of the TOE and the data it stores or processes, is assumed to be provided by the environment.
A.NETWORK	The Operational Environment is assumed to protect the TOE from direct, public access to its LAN interface.
A.TRUSTED_ADMIN	TOE Administrators are trusted to administer the TOE according to site security policies.
A.TRAINED_USERS	Authorized Users are trained to use the TOE according to site security policies.
Table 15 Assumptions	

670 4 Security Objectives (ASE_OBJ)

671 4.1 Security Objectives for the TOE

The following Security Objectives are satisfied by this TOE:

Designation	Definition	
O.USER_I&A	The TOE shall perform identification and authentication of Users for operations that require access control, User authorization, or Administrator roles.	
O.ACCESS_CONTROL	The TOE shall enforce access controls to protect User Data and TSF Data in accordance with security policies.	
O.USER_AUTHORIZATION	The TOE shall perform authorization of Users in accordance with security policies.	
O.ADMIN_ROLES	The TOE shall ensure that only authorized Administrators are permitted to perform administrator functions.	
O.UPDATE_VERIFICATION	The TOE shall provide mechanisms to verify the authenticity of software updates.	
O.TSF_SELF_TEST	The TOE shall test some subset of its security functionality to help ensure that subset is operating properly.	
O.COMMS_PROTECTION	The TOE shall have the capability to protect LAN communications of User Data and TSF Data from Unauthorized Access, replay, and source/destination spoofing.	
O.AUDIT	The TOE shall generate audit data, and be capable of sending it to a trusted External IT Entity. Optionally, it may store audit data in the TOE.	
O.STORAGE_ENCRYPTION (conditionally mandatory)	If the TOE stores User Document Data or Confidential TSF Data in Field-Replaceable Nonvolatile Storage devices, then the TOE shall encrypt such data on those devices.	
O.KEY_MATERIAL (conditionally mandatory)	The TOE shall protect from unauthorized access any cleartext keys, submasks, random numbers, or other values that contribute to the creation of encryption keys for storage of User Document Data or Confidential TSF Data in Field-Replaceable Nonvolatile Storage Devices; The TOE shall ensure that such key material is not stored in cleartext on the storage device that uses that material.	
O.FAX_NET_SEPARATION (conditionally mandatory)	If the TOE provides a PSTN fax function, then the TOE shall ensure separation of the PSTN fax telephone line and the LAN, by system design or active security function.	
O.IMAGE_OVERWRITE (optional)	Upon completion or cancellation of a Document Processing job, the TOE shall overwrite residual image data in its Field-Replaceable Nonvolatile Storage Devices.	

673 Table 16 Security Objectives for the TOE

674 4.2 Security Objectives for the Operational Environment

The following Security Objectives must be satisfied by the TOE's Operational Environment.

Designation	Definition
OE.PHYSICAL_PROTECTION	The Operational Environment shall provide physical security, commensurate with the
	value of the TOE and the data it stores or processes.
OE.NETWORK_PROTECTION	The Operational Environment shall provide network security to protect the TOE from
	direct, public access to its LAN interface.
OE.ADMIN_TRUST	The TOE Owner shall establish trust that Administrators will not use their privileges for
	malicious purposes.
OE.USER_TRAINING	The TOE Owner shall ensure that Users are aware of site security policies and have the
	competence to follow them.
OE.ADMIN_TRAINING	The TOE Owner shall ensure that Administrators are aware of site security policies and
	have the competence to use manufacturer's guidance to correctly configure the TOE
	and protect passwords and keys accordingly.
Table 17 Security Objectives for the Operational Environment	

676 Table 17 Security Objectives for the Operational Environment

677 4.3 Security Objectives rationale

The following table maps threats, OSPs, and assumptions, to their respective Security Objectives.

Threat/Policy/Assumption	Rationale
T.UNAUTHORIZED ACCESS	O.ACCESS_CONTROL restricts access to User Data in the TOE to
An attacker may access (read, modify, or delete) User	authorized Users.
Document Data or change (modify or delete) User Job	O.USER_I&A provides the basis for access control.
Data in the TOE through one of the TOE's interfaces.	O.ADMIN ROLES restricts the ability to authorize Users and set
	access controls to authorized Administrators.
T.TSF_COMPROMISE	O.ACCESS_ CONTROL restricts access to TSF Data in the TOE to
An attacker may gain Unauthorized Access to TSF Data	authorized Users.
in the TOE through one of the TOE's interfaces.	O.USER_I&A provides the basis for access control.
	O.ADMIN_ROLES restricts the ability to authorize Users and set
	access controls to authorized Administrators.
T.TSF_FAILURE	O.TSF_SELF_TEST prevents the TOE from operating if a
A malfunction of the TSF may cause loss of security if	malfunction is detected.
the TOE is permitted to operate.	
T.UNAUTHORIZED_UPDATE	O.UPDATE_VERIFICATION verifies the authenticity of software
An attacker may cause the installation of unauthorized	updates.
software on the TOE.	
T.NET_COMPROMISE	O.COMMS_PROTECTION protects LAN communications from
An attacker may access data in transit or otherwise	sniffing, replay, and man-in-the-middle attacks.
compromise the security of the TOE by monitoring or	
manipulating network communication.	
P.AUTHORIZATION	O.USER_AUTHORIZATION restricts the ability to perform
Users must be authorized before performing	Document Processing and administrative functions to
Document Processing and administrative functions.	authorized Users.
	O.USER_I&A provides the basis for authorization.
	O.ADMIN_ROLES restricts the ability to authorize Users to
	authorized Administrators.
P.AUDIT	O.AUDIT requires the generation of audit data.
Security-relevant activities must be audited and the log	O.ACCESS_CONTROL restricts access to audit data in the TOE to
of such actions must be protected and transmitted to	authorized Users.
an External IT Entity.	O.USER_AUTHORIZATION provides the basis for authorization.
P.COMMS PROTECTION	O.COMMS_PROTECTION protects LAN communications from
<i>The TOE</i> must be able to identify itself to other devices	man-in-the-middle attacks.
on the LAN.	
P.STORAGE_ENCRYPTION (conditionally mandatory)	O.STORAGE_ENCRYPTION protects User Document Data and
If the TOE stores User Document Data or Confidential	Confidential TSF Data stored in Field-Replaceable Nonvolatile
TSF Data on Field-Replaceable Nonvolatile Storage	Storage Devices from exposure if a device has been removed
Devices, it will encrypt such data on those devices.	from the TOE and its Operational Environment.
P.KEY_MATERIAL (conditionally mandatory)	O.KEY_MATERIAL protects keys and key materials from
Cleartext keys, submasks, random numbers, or any	unauthorized access and ensures that they any key materials
other values that contribute to the creation of	are not stored in cleartext on the device that uses those
encryption keys for Field-Replaceable Nonvolatile	materials for its own encryption.
Storage of User Document Data or Confidential TSF	
Data must be protected from unauthorized access and	
must not be stored on that storage device.	
P.FAX_FLOW (conditionally mandatory)	O.FAX_NET_SEPARATION requires a separation between the
If the TOE provides a PSTN fax function, it will ensure	PSTN fax line and the LAN.
separation between the PSTN fax line and the LAN.	

Threat/Policy/Assumption	Rationale
P.IMAGE_OVERWRITE (optional) Upon completion or cancellation of a Document Processing job, the TOE shall overwrite residual image data from its Field-Replaceable Nonvolatile Storage Device.	O.IMAGE_OVERWRITE overwrites residual image data from Field-Replaceable Nonvolatile Storage Devices after Document Processing jobs are completed or cancelled.
A.PHYSICAL Physical security, commensurate with the value of the TOE and the data it stores or processes, is assumed to be provided by the environment.	OE.PHYSICAL_PROTECTION establishes a protected physical environment for the TOE.
A.NETWORK The Operational Environment is assumed to protect the TOE from direct, public access to its LAN interface.	OE.NETWORK_PROTECTION establishes a protected LAN environment for the TOE.
A.TRUSTED_ADMIN TOE Administrators are trusted to administer the TOE according to site security policies.	OE.ADMIN_TRUST establishes responsibility of the TOE Owner to have a trusted relationship with Administrators.
A.TRAINED_USERS Authorized Users are trained to use the TOE according to site security policies.	OE.ADMIN_TRAINING establishes responsibility of the TOE Owner to provide appropriate training for Administrators. OE.USER_TRAINING establishes responsibility of the TOE Owner to provide appropriate training for Users.

679 Table 18 Security Objectives rationale

- **5** Extended Component Definitions (ASE_ECD)
- This ST uses extended components that are defined in HCD PP v1.0 and in the claimed Technical Decisions and
- 682 Errata. No additional extended components are defined for this ST.

683 6 Security Functional Requirements (ASE_REQ)

684 6.1 Notational conventions

- 685 **Bold** typeface indicates the portion of an SFR that has been completed or refined in the Protection Profile, 686 relative to the original SFR definition in Common Criteria Part 2 or an Extended Component Definition.
- 687 *Italic* typeface indicates the portion of an SFR that has been completed for this Security Target.
- Bold italic typeface indicates the portion of an SFR that has been partially completed or refined in the Protection
 Profile, relative to the original SFR definition in Common Criteria Part 2 or an Extended Component Definition,
 and which also has been completed for this Security Target.
- 691 SFR components that are followed by a letter in parentheses, e.g., (a), (b), ..., represent required iterations. This
- 692 Security Target uses the iteration identifiers that are used in the Protection Profile; therefore, they may not be 693 sequential in this Security Target.
- 694 SFR components that are followed by an identifier in square brackets, e.g., [1], [2]..., represent iterations that 695 have been added for this Security Target. In some cases, they may be combined with the (letter) designation of 696 required iterations, e.g., FCS_COP.1 (d)[1], FCS_COP.1 (d)[2],
- 697 Extended components are identified by " EXT" following the SFR name.

698 6.2 Class FAU: Security Audit

- 699 6.2.1 FAU_GEN.1 Audit data generation
- 700 (for O.AUDIT)
- 701 Hierarchical to: No other components.
- 702 Dependencies: FPT_STM.1 Reliable time stamps
- 703 **FAU_GEN.1.1** The TSF shall be able to generate an audit record of the following auditable events:
- a) Start-up and shutdown of the audit functions;
- b) All auditable events for the **not specified** level of audit; and
- c) All auditable events specified in Table 19, [no other specifically defined auditable events].
- 707 **FAU_GEN.1.2** The TSF shall record within each audit record at least the following information:
- 708a) Date and time of the event, type of event, subject identity (if applicable), and the outcome (success or709failure) of the event; and
- b) For each audit event type, based on the auditable event definitions of the functional components
 included in the PP/ST, additional information specified in Table 19, [no other audit
 relevant information].

Auditable event	Relevant SFR	Additional information
Job completion	FDP_ACF.1	Type of job
Unsuccessful User authentication	FIA_UAU.1	None
Unsuccessful User identification	FIA_UID.1	None
Use of management functions	FMT_SMF.1	None
Modification to the group of Users that are part of a role	FMT_SMR.1	None
Changes to the time	FPT_STM.1	None

Auditable event	Relevant SFR	Additional information
Failure to establish session.	/	Reason for failure.
	FTP_TRP.1(a),	
	FTP_TRP.1(b)	

713 Table 19 Auditable Events

714 Application Note:

- 715 In cases where user identification events are inseparable from user authentication events, they may be
 716 considered to be a single event for audit purposes.
- Regarding FMT_SMR.1, if the relationship between users and roles is not modifiable, its auditable event
 cannot be generated and the requirement to generate an audit record can be ignored.
- 719 The ST author can include other auditable events directly in the table; they are not limited to the list
 720 presented.
- 721 Assurance Activity:
- 722 TSS:
- The evaluator shall check the TOE Summary Specification (TSS) to ensure that auditable events and its
 recorded information are consistent with the definition of the SFR.
- 725 Operational Guidance:
- The evaluator shall check the guidance documents to ensure that auditable events and its recorded information are consistent with the definition of the SFRs.
- 728 Test:
- 729 The evaluator shall also perform the following tests:
- The evaluator shall check to ensure that the audit record of each of the auditable events described inTable 19 is appropriately generated.
- The evaluator shall check a representative sample of methods for generating auditable events, if there aremultiple methods.
- The evaluator shall check that FIA_UAU.1 events have been generated for each mechanism, if there are several different I&A mechanisms.
- 736 6.2.2 FAU_GEN.2 User identity association
- 737 (for O.AUDIT)
- 738 Hierarchical to: No other components.
- 739 Dependencies: FAU_GEN.1 Audit data generation
- 740 FIA_UID.1 Timing of identification
- FAU_GEN.2.1 For audit events resulting from actions of identified users, the TSF shall be able to associate each
 auditable event with the identity of the user that caused the event.
- 743 Assurance Activity:

744	The Assurance Activities for FAU_GEN.1 address this SFR.
745 746 747 748	6.2.3 FAU_SAR.1 Audit review (for O.AUDIT) Hierarchical to: No other components. Dependencies: FAU_GEN.1 Audit data generation
749 750 751	 FAU_SAR.1.1 The TSF shall provide [U.ADMIN] with the capability to read all records from the audit records. FAU_SAR.1.2 The TSF shall provide the audit records in a manner suitable for the user to interpret the information.
752	Assurance Activity:
753 754	The following assurance activities are required when storing audit records inside the TOE. <i>TSS:</i>
755 756	The evaluator shall check to ensure that the TSS contains a description that audit records can be viewed only by authorized users and functions to view audit records.
757 758 759	The evaluator shall check to ensure that the TSS contains a description of the methods of using interfaces that retrieve audit records (e.g., methods for user identification and authentication, authorization, and retrieving audit records).
760	Operational Guidance:
761 762	The evaluator shall check to ensure that the operational guidance appropriately describes the ways of viewing audit records and forms of viewing.
763	Test:
764	The evaluator shall also perform the following tests:
765 766	1. The evaluator shall check to ensure that the forms of audit records are provided as specified in the operational guidance by retrieving audit records in accordance with the operational guidance.
767 768	2. The evaluator shall check to ensure that no users other than authorized users can retrieve audit records.
769 770	3. The evaluator shall check to ensure that all audit records are retrieved by the operation of retrieving audit records.
771 772 773	6.2.4 FAU_SAR.2 Restricted audit review (for O.AUDIT) Hierarchical to: No other components.
774	Dependencies: FAU_SAR.1 Audit review
775 776	FAU_SAR.2.1 The TSF shall prohibit all users read access to the audit records, except those users that have been granted explicit read-access.

777 Assurance Activity:

778	Test:
779	The evaluator shall include tests related to this function in the set of tests performed in FMT_SMF.1.
780	6.2.5 FAU_STG.1 Protected audit trail storage
781	(for O.AUDIT)
782	Hierarchical to: No other components.
783	Dependencies: FAU_GEN.1 Audit data generation
784	FAU_STG.1.1 The TSF shall protect the stored audit records in the audit trail from unauthorised deletion.
785 786	FAU_STG.1.2 The TSF shall be able to prevent unauthorised modifications to the stored audit records in the audit trail.
787	Assurance Activity:
788	The following assurance activities are required when storing audit records inside the TOE.
789	TSS:
790 791	The evaluator shall check to ensure that the TSS contains a description of the means of preventing audit records from unauthorized access (modification, deletion).
792	Operational Guidance:
793 794 795	The evaluator shall check to ensure that the TSS and operational guidance contain descriptions of the interfaces to access to audit records, and if the descriptions of the means of preventing audit records from unauthorized access (modification, deletion) are consistent.
796	Test:
797	The evaluator shall also perform the following test:
798	1. The evaluator shall test that an authorized user can access the audit records.
799 800	2. The evaluator shall test that a user without authorization for the audit data cannot access the audit records.
801	6.2.6 FAU_STG_EXT.1 Extended: External Audit Trail Storage
802	(for O.AUDIT)
803	Hierarchical to: No other components.
804	Dependencies: FAU_GEN.1 Audit data generation,
805	FTP_ITC.1 Inter-TSF trusted channel.
806 807	FAU_STG_EXT.1.1 The TSF shall be able to transmit the generated audit data to an External IT Entity using a trusted channel according to FTP_ITC.1.
808	Assurance Activity:
809	TSS:

810 The evaluator shall examine the TSS to ensure it describes the means by which the audit data are 811 transferred to the external audit server, and how the trusted channel is provided. Testing of the trusted 812 channel mechanism will be performed as specified in the associated assurance activities for the particular 813 trusted channel mechanism.

The evaluator shall examine the TSS to ensure it describes the amount of audit data that are stored locally; what happens when the local audit data store is full; and how these records are protected against unauthorized access. The evaluator shall also examine the operational guidance to determine that it describes the relationship between the local audit data and the audit data that are sent to the audit log server. For example, when an audit event is generated, is it simultaneously sent to the external server and the local store, or is the local store used as a buffer and "cleared" periodically by sending the data to the audit server.

821 Operational Guidance:

The evaluator shall also examine the operational guidance to ensure it describes how to establish the trusted channel to the audit server, as well as describe any requirements on the audit server (particular audit server protocol, version of the protocol required, etc.), as well as configuration of the TOE needed to communicate with the audit server.

- 826 Test:
- 827 The evaluator shall perform the following test for this requirement:

Test 1: The evaluator shall establish a session between the TOE and the audit server according to the configuration guidance provided. The evaluator shall then examine the traffic that passes between the audit server and the TOE during several activities of the evaluator's choice designed to generate audit data to be transferred to the audit server. The evaluator shall observe that these data are not able to be viewed in the clear during this transfer, and that they are successfully received by the audit server. The

- evaluator shall record the particular software (name, version) used on the audit server during testing.
- 834 6.2.7 FAU_STG.4 Prevention of audit data loss
- 835 (for O.AUDIT)
- 836 Hierarchical to: FAU_STG.3 Action in case of possible audit data loss
- 837 Dependencies: FAU_STG.1 Protected audit trail storage

FAU_STG.4.1 Refinement: The TSF shall [*overwrite the oldest stored audit records*] and [*no other actions*] if the audit trail is full.

840 Assurance Activity:

- 841 The following assurance activities are required when storing audit records inside the TOE.
- 842 TSS:
- 843 The evaluator shall check to ensure that the TSS contains a description of the processing performed when 844 the capacity of audit records becomes full, which is consistent with the definition of the SFR.
- 845 *Operational Guidance:*

846 847	The evaluator shall check to ensure that the operational guidance contains a description of the processing performed (such as informing the authorized users) when the capacity of audit records becomes full.
848	Test:
849	The evaluator shall also perform the following tests:
850 851	 The evaluator generates auditable events after the capacity of audit records becomes full by generating auditable events in accordance with the operational guidance.
852 853	2. The evaluator shall check to ensure that the processing defined in the SFR is appropriately performed to audit records.
854 855	6.3 Class FCO: Communication There are no class FCO requirements.
856	6.4 Class FCS: Cryptographic Support
857	6.4.1 FCS_CKM.1(a) Cryptographic Key Generation (for asymmetric keys)
858	(for O.COMMS_PROTECTION)
859	Hierarchical to: No other components.
860	Dependencies: [FCS_COP.1(b) Cryptographic Operation (for signature generation/ verification)]
861	FCS_CKM_EXT.4 Extended: Cryptographic Key Material Destruction
862 863 864 865	FCS_CKM.1.1(a) Refinement: The TSF shall generate asymmetric cryptographic keys used for key establishment in accordance with [NIST Special Publication 800-56A, "Recommendation for Pair-Wise Key Establishment Schemes Using Discrete Logarithm Cryptography" for finite field-based key establishment schemes] and specified cryptographic key sizes equivalent to, or greater than, a symmetric key strength of 112 bits.
866	Application Note:
867 868 869 870 871	The ST author selects the key generation scheme used for key establishment and device authentication. If multiple schemes are supported, then the ST author should iterate this component to capture this capability. When key generation is used for device authentication, the public key is expected to be associated with an X.509v3 certificate. If the TOE acts as a receiver in the RSA key establishment scheme, the TOE does not need to implement RSA key generation.
872 873 874	Since the domain parameters to be used are specified by the requirements of the protocol in this PP, it is not expected that the TOE will generate domain parameters, and therefore there is no additional domain parameter validation needed when the TOE complies with the protocols specified in this PP.
875 876 877	SP 800-56B references (but does not mandate) key generation according to FIPS 186-3. For purposes of compliance in this version of the HCD PP, RSA key pair generation according to FIPS 186-4 is allowed in order for the TOE to claim conformance to SP 800-56B.
878 879 880	The generated key strength of 2048-bit DSA and rDSA keys need to be equivalent to, or greater than, a symmetric key strength of 112 bits. See NIST Special Publication 800-57, "Recommendation for Key Management" for information about equivalent key strengths.
881	Assurance Activity:

2	TSS:
3 4 5 6	The evaluator shall ensure that the TSS contains a description of how the TSF complies with 800-56A and/or 800-56B, depending on the selections made. This description shall indicate the sections in 800-56 and/or 800-56B that are implemented by the TSF, and the evaluator shall ensure that key establishment among those sections that the TSF claims to implement.
7 8 9	Any TOE-specific extensions, processing that is not included in the documents, or alternative implementations allowed by the documents that may impact the security requirements the TOE is to enforce shall be described in the TSS.
0	The TSS may refer to the Key Management Description (KMD), described in Appendix F , that may not be made available to the public.
2	Test:
3 4 5 6 7 8	The evaluator shall use the key pair generation portions of "The FIPS 186-4 Digital Signature Algorithm Validation System (DSA2VS)", "The FIPS 186-4 Elliptic Curve Digital Signature Algorithm Validation System (ECDSA2VS)", and "The 186-4 RSA Validation System (RSA2VS)" as a guide in testing the requirement above, depending on the selection performed by the ST author. This will require that the evaluator have a trusted reference implementation of the algorithms that can produce test vectors that are verifiable during the test.
9	6.4.2 FCS_CKM.1(b)[DAR] Cryptographic key generation (Symmetric Keys) [Data At Rest]
0	(for O.STORAGE_ENCRYPTION)
1	Hierarchical to: No other components.
2	Dependencies: [FCS_COP.1(f) Cryptographic Operation (Key Encryption)]
3	FCS_CKM_EXT.4 Extended: Cryptographic Key Material Destruction
4	FCS_RBG_EXT.1 Extended: Cryptographic Operation (Random Bit Generation)
5 6 7	FCS_CKM.1.1(b)[DAR] Refinement: The TSF shall generate symmetric cryptographic keys using a Random Bit Generator as specified in FCS_RBG_EXT.1 and specified cryptographic key sizes [256 bit] that meet the following: No Standard.
8	Application Note:
9	Symmetric keys may be used to generate keys along the key chain.
0	Assurance activity:
1	TSS:
2 .3	The evaluator shall review the TSS to determine that it describes how the functionality described by FCS_RBG_EXT.1 is invoked.
4	KMD:
.5 .6 .7	If the TOE is relying on random number generation from a third-party source, the KMD needs to describe the function call and parameters used when calling the third-party DRBG function. Also, the KMD needs to include a short description of the vendor's assumption for the amount of entropy seeding the third-

918 919 920	party DRBG. The evaluator uses the description of the RBG functionality in FCS_RBG_EXT or the KMD to determine that the key size being requested is identical to the key size and mode to be used for the encryption/decryption of the user data (FCS_COP.1(d)).
921	6.4.3 FCS_CKM.1(b)[DIM] Cryptographic key generation (Symmetric Keys) [Data In Motion]
922	(for O.COMMS_PROTECTION)
923	Hierarchical to: No other components.
924 925	Dependencies: [FCS_COP.1(a) Cryptographic Operation (Symmetric encryption/decryption) FCS_COP.1(g) Cryptographic Operation (for keyed-hash message authentication)]
926	FCS_CKM_EXT.4 Extended: Cryptographic Key Material Destruction
927	FCS_RBG_EXT.1 Extended: Cryptographic Operation (Random Bit Generation)
928 929 930	FCS_CKM.1.1(b)[DIM] Refinement: The TSF shall generate symmetric cryptographic keys using a Random Bit Generator as specified in FCS_RBG_EXT.1 and specified cryptographic key sizes [128 bit, 256 bit] that meet the following: No Standard.
931	Application Note:
932	Symmetric keys may be used to generate keys along the key chain.
933	Assurance activity:
934	TSS:
935 936	The evaluator shall review the TSS to determine that it describes how the functionality described by FCS_RBG_EXT.1 is invoked.
937	KMD:
938 939 940 941 942 943	If the TOE is relying on random number generation from a third-party source, the KMD needs to describe the function call and parameters used when calling the third-party DRBG function. Also, the KMD needs to include a short description of the vendor's assumption for the amount of entropy seeding the third- party DRBG. The evaluator uses the description of the RBG functionality in FCS_RBG_EXT or the KMD to determine that the key size being requested is identical to the key size and mode to be used for the encryption/decryption of the user data (FCS_COP.1(d)).
944	6.4.4 FCS_CKM_EXT.4 Extended: Cryptographic Key Material Destruction
945	(for O.COMMS_PROTECTION, O.STORAGE_ENCRYPTION)
946	Hierarchical to: No other components.
947	Dependencies: [FCS_CKM.1(a) Cryptographic Key Generation (for asymmetric keys), or
948	FCS_CKM.1(b) Cryptographic key generation (Symmetric Keys)],
949	FCS_CKM.4 Cryptographic key destruction
950 951	FCS_CKM_EXT.4.1 The TSF shall destroy all plaintext secret and private cryptographic keys and cryptographic critical security parameters when no longer needed.
952	Application Note:

953 954 955	"Cryptographic Critical Security Parameters" are defined in FIPS 140-2 as "security-related information (e.g., secret and private cryptographic keys, and authentication data such as passwords and PINs) whose disclosure or modification can compromise the security of a cryptographic module".
956 957 958 959 960 961 962	Keys, including intermediate keys and key material that are no longer needed are destroyed by using an approved method, FCS_CKM.4.1. Examples of keys are intermediate keys, submasks, and BEV. There may be instances where keys or key material that are contained in persistent storage are no longer needed and require destruction. Based on their implementation, vendors will explain when certain keys are no longer needed. There are multiple situations in which key material is no longer necessary, for example, a wrapped key may need to be destroyed when a password is changed. However, there are instances when keys are allowed to remain in memory, for example, a device identification key.
963	Assurance activity:
964	TSS:
965 966	The evaluator shall verify the TSS provides a high level description of what it means for keys and key material to be no longer needed and when then should be expected to be destroyed.
967	KMD:
968 969	The evaluator shall verify the Key Management Description (KMD) includes a description of the areas where keys and key material reside and when the keys and key material are no longer needed.
970 971 972 973	The evaluator shall verify the KMD includes a key lifecycle, that includes a description where key material reside, how the key material is used, how it is determined that keys and key material are no longer needed, and how the material is destroyed once it is not needed and that the documentation in the KMD follows FCS_CKM.4 for the destruction.
974	6.4.5 FCS_CKM.4 Cryptographic key destruction
975	(for O.COMMS_PROTECTION, O.STORAGE_ENCRYPTION)
976	Hierarchical to: No other components.
977	Dependencies: [FCS_CKM.1(a) Cryptographic Key Generation (for asymmetric keys), or
978	FCS_CKM.1(b) Cryptographic key generation (Symmetric Keys)]
979 980 981 982 983	FCS_CKM.4.1 Refinement: The TSF shall destroy cryptographic keys in accordance with a specified cryptographic key destruction method [For volatile memory, the destruction shall be executed by [removal of power to the memory]; For nonvolatile storage, the destruction shall be executed by a [single] overwrite of key data storage location consisting of [a new value of a key of the same size]] that meets the following: [no standard].
984	Application Note:
985 986	In the first selection, the ST Author is presented options for destroying disused cryptographic keys based on whether they are in volatile memory or non-volatile memory within the TOE.
987	The selection of block erase for non-volatile memory applies only to flash memory.

988 989 990	Within the selections is the option to overwrite the memory location with a new value of a key. The intent is that a new value of a key (as specified in another SFR within the PP) can be used to "replace" an existing key.
991 992 993 994 995 996	Several selections allow assignment of a 'value that does not contain any CSP'. This means that the TOE uses some other specified data not drawn from a source that may contain key material or reveal information about key material, and not being any of the particular values listed as other selection options. The point of the phrase 'does not contain any CSP' is to ensure that the overwritten data is carefully selected, and not taken from a general 'pool' that might contain current or residual data that itself requires confidentiality protection.
997	Assurance activity:
998	TSS:
999 1000	The evaluator shall verify the TSS provides a high level description of how keys and key material are destroyed.
1001 1002 1003	If the ST makes use of the open assignment and fills in the type of pattern that is used, the evaluator examines the TSS to ensure it describes how that pattern is obtained and used. The evaluator shall verify that the pattern does not contain any CSPs.
1004 1005	The evaluator shall check that the TSS identifies any configurations or circumstances that may not strictly conform to the key destruction requirement.
1006	KMD:
1007 1008 1009 1010	The evaluator examines the KMD to ensure it describes how the keys are managed in volatile memory. This description includes details of how each identified key is introduced into volatile memory (e.g. by derivation from user input, or by unwrapping a wrapped key stored in non-volatile memory) and how they are overwritten.
1011 1012	The evaluator shall check to ensure the KMD lists each type of key that is stored in non-volatile memory, and identifies the memory type (volatile or non-volatile) where key material is stored.
1013 1014 1015	The KMD identifies and describes the interface(s) that is used to service commands to read/write memory. The evaluator examines the interface description for each different media type to ensure that the interface supports the selection(s) made by the ST Author.
1016	Test:
1017 1018 1019 1020	For these tests the evaluator shall utilize appropriate development environment (e.g. a Virtual Machine) and development tools (debuggers, simulators, etc.) to test that keys are cleared, including all copies of the key that may have been created internally by the TOE during normal cryptographic processing with that key.
1021 1022 1023 1024	Test 1: Applied to each key held as in volatile memory and subject to destruction by overwrite by the TOE (whether or not the value is subsequently encrypted for storage in volatile or non-volatile memory). In the case where the only selection made for the destruction method key was removal of power, then this test is unnecessary. The evaluator shall:

RICOH IM C2000 / C2500 / C3000 / C3500 / C4500 / C5500 / C6000, version JE-1.00-H imagine. change. Security Target, 1.0

1025	1. Record the value of the key in the TOE subject to clearing.
1026	2. Cause the TOE to perform a normal cryptographic processing with the key from Step #1.
1027	3. Cause the TOE to clear the key.
1028	4. Cause the TOE to stop the execution but not exit.
1029	5. Cause the TOE to dump the entire memory of the TOE into a binary file.
1030 1031	 Search the content of the binary file created in Step #5 for instances of the known key value from Step #1.
1032 1033	Steps 1-6 ensure that the complete key does not exist anywhere in volatile memory. If a copy is found, then the test fails.
1034 1035 1036	Test 2: Applied to each key help in non-volatile memory and subject to destruction by the TOE, except for replacing a key using the selection <i>[a new value of a key of the same size]</i> . The evaluator shall use special tools (as needed), provided by the TOE developer if necessary, to ensure the tests function as intended.
1037 1038	 Identify the purpose of the key and what access should fail when it is deleted. (e.g. the data encryption key being deleted would cause data decryption to fail.)
1039	2. Cause the TOE to clear the key.
1040 1041	 Have the TOE attempt the functionality that the cleared key would be necessary for. The test succeeds if step 3 fails.
1042 1043 1044	Test 3: Applied to each key held in non-volatile memory and subject to destruction by overwrite by the TOE. The evaluator shall use special tools (as needed), provided by the TOE developer if necessary, to view the key storage location:
1045	1. Record the value of the key in the TOE subject to clearing.
1046	2. Cause the TOE to perform a normal cryptographic processing with the key from Step #1.
1047	3. Cause the TOE to clear the key.
1048 1049	4. Search the non-volatile memory the key was stored in for instances of the known key value from Step #1. If a copy is found, then the test fails.
1050 1051 1052	Test 4: Applied to each key held as non-volatile memory and subject to destruction by overwrite by the TOE. The evaluator shall use special tools (as needed), provided by the TOE developer if necessary, to view the key storage location:
1053	1. Record the storage location of the key in the TOE subject to clearing.
1054	2. Cause the TOE to perform a normal cryptographic processing with the key from Step #1.
1055	<i>3.</i> Cause the TOE to clear the key.
1056 1057	 Search the storage location in Step #1 of non-volatile memory to ensure the appropriate pattern is utilized.

1058 1059	The test succeeds if correct pattern is used to overwrite the key in the memory location. If the pattern is not found the test fails.
1060	6.4.6 FCS_COP.1(a) Cryptographic Operation (Symmetric encryption/decryption)
1061	(for O.COMMS_PROTECTION)
1062	Hierarchical to: No other components.
1063	Dependencies: [FCS_CKM.1(b) Cryptographic key generation (Symmetric Keys)]
1064	FCS_CKM_EXT.4 Extended: Cryptographic Key Material Destruction
1065 1066 1067	FCS_COP.1.1(a) Refinement: The TSF shall perform encryption and decryption in accordance with a specified cryptographic algorithm AES operating in [CBC] and cryptographic key sizes 128-bits and 256-bits that meets the following:
1068	 FIPS PUB 197, "Advanced Encryption Standard (AES)"
1069	[NIST SP 800-38A]
1070	Application Note:
1071 1072	For the assignment, the ST author should assign the mode or modes in which AES operates to support the cryptographic protocols chosen for FTP_ITC and FTP_TRP.
1073 1074	For the selection, the ST author should choose the standards that describe the modes specified in the assignment.
1075	Assurance Activity:
1076	Test:
1077	The evaluator shall use tests appropriate to the modes selected in the above requirement from "The
1078	Advanced Encryption Standard Algorithm Validation Suite (AESAVS)", The CMAC Validation System
1079	(CMACVS)", "The Counter with Cipher Block Chaining-Message Authentication Code (CCM) Validation
1080 1081	System (CCMVS)", and "The Galois/Counter Mode (GCM) and GMAC Validation System (GCMVS)" (these documents are available from http://csrc.nist.gov/groups/STM/cavp/index.html) as a guide in testing the
1081	requirement above. This will require that the evaluator have a reference implementation of the
1083	algorithms known to be good that can produce test vectors that are verifiable during the test.
1084	6.4.7 FCS_COP.1(b) Cryptographic Operation (for signature generation/verification)
1085	(for O.UPDATE_VERIFICATION, O.COMMS_PROTECTION)
1086	Hierarchical to: No other components.
1087	Dependencies: [FCS_CKM.1(a) Cryptographic Key Generation (for asymmetric keys)]
1088	FCS_CKM_EXT.4 Extended: Cryptographic Key Material Destruction
1089	FCS_COP.1.1(b) Refinement: The TSF shall perform cryptographic signature services in accordance with a [RSA
1090	Digital Signature Algorithm (rDSA) with key sizes (modulus) of [2048 bits]] that meets the following FIPS
1091	PUB 186-4, "Digital Signature Standard"].
1092	Application Note:

- 1093The ST Author should choose the algorithm implemented to perform digital signatures; if more than one1094algorithm is available, this requirement (and the corresponding FCS_CKM.1 requirement) should be1095iterated to specify the functionality. For the algorithm chosen, the ST author should make the appropriate1096assignments/selections to specify the parameters that are implemented for that algorithm.
- 1097 For elliptic curve-based schemes, the key size refers to the log2 of the order of the base point.

1098 Assurance Activity:

- 1099 Test:
- 1100The evaluator shall use the signature generation and signature verification portions of "The Digital1101Signature Algorithm Validation System" (DSA2VS), "The Elliptic Curve Digital Signature Algorithm1102Validation System" (ECDSA2VS), and "The RSA Validation System" RSA2VS as a guide in testing the1103requirement above. The Validation System used shall comply with the conformance standard identified in1104the ST (i.e., FIPS PUB 186-4). This will require that the evaluator have a reference implementation of the1105algorithms known to be good that can produce test vectors that are verifiable during the test.
- 1106 6.4.8 FCS_COP.1(c)[L1] Cryptographic operation (Hash Algorithm)
- 1107 (selected in FPT_TUD_EXT.1.3, or with FCS_SNI_EXT.1.1)
- 1108 Hierarchical to: No other components.
- 1109 Dependencies: No dependencies.
- **FCS_COP.1.1(c)[L1] Refinement**: The TSF shall perform cryptographic hashing services in accordance with [*SHA* 1111 1] that meet the following: [ISO/IEC 10118-3:2004].
- 1112 Application Note (for O.STORAGE_ENCRYPTION):
- 1113 The hash selection should be consistent with the overall strength of the algorithm used for FCS_COP.1(d).
- 1114 (SHA 256 should be chosen for AES 128-bit keys, SHA 512 should be chosen for AES-256-bit keys) The 1115 selection of the standard is made based on the algorithms selected.
- 1116 Vendors are strongly encouraged to implement updated protocols that support the SHA-2 family; until
 1117 updated protocols are supported, this PP allows support for SHA-1 implementations in compliance with SP
 1118 800-131A.

1119 Assurance activity:

- 1120 TSS:
- 1121 The evaluator shall check that the association of the hash function with other TSF cryptographic functions 1122 (for example, the digital signature verification function) is documented in the TSS.
- 1123 *Operational Guidance:*
- 1124 The evaluator checks the operational guidance documents to determine that any configuration that is 1125 required to be done to configure the functionality for the required hash sizes is present.
- 1126 Test:

RICOH IM C2000 / C2500 / C3000 / C3500 / C4500 / C5500 / C6000, version JE-1.00-H imagine. change. Security Target, 1.0

- 1127 The TSF hashing functions can be implemented in one of two modes. The first mode is the byte-oriented 1128 mode. In this mode the TSF only hashes messages that are an integral number of bytes in length; i.e., the 1129 length (in bits) of the message to be hashed is divisible by 8. The second mode is the bit-oriented mode. In 1130 this mode the TSF hashes messages of arbitrary length. As there are different tests for each mode, an 1131 indication is given in the following sections for the bit-oriented vs. the byte-oriented test mode.
- 1132 The evaluator shall perform all of the following tests for each hash algorithm implemented by the TSF and 1133 used to satisfy the requirements of this PP.

1134 <u>Short Messages Test - Bit-oriented Mode</u>

1135 The evaluators devise an input set consisting of m+1 messages, where m is the block length of the hash 1136 algorithm. The length of the messages range sequentially from 0 to m bits. The message text shall be 1137 pseudorandomly generated. The evaluators compute the message digest for each of the messages and 1138 ensure that the correct result is produced when the messages are provided to the TSF.

1139 <u>Short Messages Test - Byte-oriented Mode</u>

- 1140The evaluators devise an input set consisting of m/8+1 messages, where m is the block length of the hash1141algorithm. The length of the messages range sequentially from 0 to m/8 bytes, with each message being1142an integral number of bytes. The message text shall be pseudorandomly generated. The evaluators1143compute the message digest for each of the messages and ensure that the correct result is produced1144when the messages are provided to the TSF.
- 1145 <u>Selected Long Messages Test Bit-oriented Mode</u>
- 1146The evaluators devise an input set consisting of m messages, where m is the block length of the hash1147algorithm. For SHA-256, the length of the i-th message is $512 + 99^*i$, where $1 \le i \le m$. For SHA-512, the1148length of the i-th message is $1024 + 99^*i$, where $1 \le i \le m$. The message text shall be pseudorandomly1149generated. The evaluators compute the message digest for each of the messages and ensure that the1150correct result is produced when the messages are provided to the TSF.

1151 <u>Selected Long Messages Test - Byte-oriented Mode</u>

- 1152 The evaluators devise an input set consisting of m/8 messages, where m is the block length of the hash
- algorithm. For SHA-256, the length of the i-th message is 512 + 8*99*i, where $1 \le i \le m/8$. For SHA-512,
- 1154 the length of the i-th message is 1024 + 8*99*i, where $1 \le i \le m/8$. The message text shall be 1155 pseudorandomly generated. The evaluators compute the message digest for each of the messages and
- pseudorandomly generated. The evaluators compute the message digest for each of the messages
 ensure that the correct result is produced when the messages are provided to the TSF.

1157 <u>Pseudorandomly Generated Messages Test</u>

- 1158 This test is for byte-oriented implementations only. The evaluators randomly generate a seed that is n bits
- long, where n is the length of the message digest produced by the hash function to be tested. The
- evaluators then formulate a set of 100 messages and associated digests by following the algorithm
- 1161 provided in Figure 1 of The Secure Hash Algorithm Validation System (SHAVS). The evaluators then ensure 1162 that the correct result is produced when the messages are provided to the TSF.

- 1163 6.4.9 FCS_COP.1(c) [L2] Cryptographic operation (Hash Algorithm)
- 1164 (selected in FPT_TUD_EXT.1.3, or with FCS_SNI_EXT.1.1)
- 1165 Hierarchical to: No other components.
- 1166 Dependencies: No dependencies.
- FCS_COP.1.1(c)[L2] Refinement: The TSF shall perform cryptographic hashing services in accordance with [SHA SHA-384, SHA-512] that meet the following: [ISO/IEC 10118-3:2004].

1169 Application Note (for O.STORAGE_ENCRYPTION):

- 1170The hash selection should be consistent with the overall strength of the algorithm used for FCS_COP.1(d).1171(SHA 256 should be chosen for AES 128-bit keys, SHA 512 should be chosen for AES-256-bit keys) The1172selection of the standard is made based on the algorithms selected.
- 1173 Vendors are strongly encouraged to implement updated protocols that support the SHA-2 family; until 1174 updated protocols are supported, this PP allows support for SHA-1 implementations in compliance with SP 1175 800-131A.

1176 Assurance activity:

- 1177 TSS:
- 1178The evaluator shall check that the association of the hash function with other TSF cryptographic functions1179(for example, the digital signature verification function) is documented in the TSS.
- 1180 *Operational Guidance:*
- 1181 The evaluator checks the operational guidance documents to determine that any configuration that is 1182 required to be done to configure the functionality for the required hash sizes is present.
- 1183 Test:
- 1184 The TSF hashing functions can be implemented in one of two modes. The first mode is the byte-oriented 1185 mode. In this mode the TSF only hashes messages that are an integral number of bytes in length; i.e., the 1186 length (in bits) of the message to be hashed is divisible by 8. The second mode is the bit-oriented mode. In 1187 this mode the TSF hashes messages of arbitrary length. As there are different tests for each mode, an 1188 indication is given in the following sections for the bit-oriented vs. the byte-oriented test mode.
- 1189 The evaluator shall perform all of the following tests for each hash algorithm implemented by the TSF and 1190 used to satisfy the requirements of this PP.

1191 Short Messages Test - Bit-oriented Mode

- 1192 The evaluators devise an input set consisting of m+1 messages, where m is the block length of the hash 1193 algorithm. The length of the messages range sequentially from 0 to m bits. The message text shall be 1194 pseudorandomly generated. The evaluators compute the message digest for each of the messages and 1195 ensure that the correct result is produced when the messages are provided to the TSF.
- 1196 <u>Short Messages Test Byte-oriented Mode</u>

1197The evaluators devise an input set consisting of m/8+1 messages, where m is the block length of the hash1198algorithm. The length of the messages range sequentially from 0 to m/8 bytes, with each message being1199an integral number of bytes. The message text shall be pseudorandomly generated. The evaluators1200compute the message digest for each of the messages and ensure that the correct result is produced1201when the messages are provided to the TSF.

1202 <u>Selected Long Messages Test - Bit-oriented Mode</u>

1203The evaluators devise an input set consisting of m messages, where m is the block length of the hash1204algorithm. For SHA-256, the length of the i-th message is $512 + 99^*i$, where $1 \le i \le m$. For SHA-512, the1205length of the i-th message is $1024 + 99^*i$, where $1 \le i \le m$. The message text shall be pseudorandomly1206generated. The evaluators compute the message digest for each of the messages and ensure that the1207correct result is produced when the messages are provided to the TSF.

- 1208 <u>Selected Long Messages Test Byte-oriented Mode</u>
- 1209 The evaluators devise an input set consisting of m/8 messages, where m is the block length of the hash 1210 algorithm. For SHA-256, the length of the i-th message is 512 + 8*99*i, where $1 \le i \le m/8$. For SHA-512,
- algorithm. For SHA-256, the length of the i-th message is 512 + 8*99*i, where $1 \le i \le m/8$. For SHA-512,
- 1211 the length of the i-th message is 1024 + 8*99*i, where $1 \le i \le m/8$. The message text shall be
- 1212 pseudorandomly generated. The evaluators compute the message digest for each of the messages and
- 1213 ensure that the correct result is produced when the messages are provided to the TSF.
- 1214 Pseudorandomly Generated Messages Test
- 1215 This test is for byte-oriented implementations only. The evaluators randomly generate a seed that is n bits
- 1216 long, where n is the length of the message digest produced by the hash function to be tested. The
- 1217 evaluators then formulate a set of 100 messages and associated digests by following the algorithm
- 1218 provided in Figure 1 of The Secure Hash Algorithm Validation System (SHAVS). The evaluators then ensure
- 1219 that the correct result is produced when the messages are provided to the TSF.

1220 6.4.10 FCS_COP.1(d) Cryptographic operation (AES Data Encryption/Decryption)

- 1221 (for O. STORAGE_ENCRYPTION)
- 1222 Hierarchical to: No other components.
- 1223 Dependencies: [FCS_CKM.1(b) Cryptographic key generation (Symmetric Keys)]
 - FCS_CKM_EXT.4 Extended: Cryptographic Key Material Destruction

FCS_COP.1.1(d) The TSF shall perform data encryption and decryption in accordance with a specified cryptographic algorithm AES used in [CBC] mode and cryptographic key sizes [256 bits] that meet the following: AES as specified in ISO/IEC 18033-3, [CBC as specified in ISO/IEC 10116].

1228 Application Note:

1224

- 1229 This PP allows for software encryption or hardware encryption.
- 1230 If XTS Mode is selected, a cryptographic key of 256-bit or of 512-bit is allowed as specified in IEEE 1619.
- 1231 XTS-AES key is divided into two AES keys of equal size for example, AES-128 is used as the underlying
- 1232 algorithm, when 256-bit key and XTS mode are selected. AES-256 is used when a 512-bit key and XTS
- 1233 mode are selected.

1234 1235 1236 1237 1238 1239	The intent of this requirement is to specify the approved AES modes that the ST Author may select for AES encryption of the appropriate information on the Field-Replaceable Nonvolatile Storage Device. For the first selection, the ST author should indicate the mode or modes supported by the TOE implementation. The second selection indicates the key size to be used, which is identical to that specified for FCS_CKM.1(b). The third selection must agree with the mode or modes chosen in the first selection. If multiple modes are supported, it may be clearer in the ST if this component was iterated.
1240	Assurance activity:
1241	TSS:
1242 1243	The evaluator shall verify the TSS includes a description of the key size used for encryption and the mode used for encryption.
1244	Operational Guidance:
1245 1246	If multiple encryption modes are supported, the evaluator examines the guidance documentation to determine that the method of choosing a specific mode/key size by the end user is described.
1247	Test:
1248	The following tests are conditional based upon the selections made in the SFR.
1249	AES-CBC Tests
1250	AES-CBC Known Answer Tests
1251 1252 1253 1254 1255	There are four Known Answer Tests (KATs), described below. In all KATs, the plaintext, ciphertext, and IV values shall be 128-bit blocks. The results from each test may either be obtained by the evaluator directly or by supplying the inputs to the implementer and receiving the results in response. To determine correctness, the evaluator shall compare the resulting values to those obtained by submitting the same inputs to a known good implementation.
1256 1257 1258 1259	KAT-1 . To test the encrypt functionality of AES-CBC, the evaluator shall supply a set of 10 plaintext values and obtain the ciphertext value that results from AES-CBC encryption of the given plaintext using a key value of all zeros and an IV of all zeros. Five plaintext values shall be encrypted with a 128-bit all-zeros key, and the other five shall be encrypted with a 256-bit all-zeros key.
1260 1261	To test the decrypt functionality of AES-CBC, the evaluator shall perform the same test as for encrypt, using 10 ciphertext values as input and AES-CBC decryption.
1262 1263 1264 1265	KAT-2 . To test the encrypt functionality of AES-CBC, the evaluator shall supply a set of 10 key values and obtain the ciphertext value that results from AES-CBC encryption of an all-zeros plaintext using the given key value and an IV of all zeros. Five of the keys shall be 128-bit keys, and the other five shall be 256-bit keys.
1266 1267	To test the decrypt functionality of AES-CBC, the evaluator shall perform the same test as for encrypt, using an all-zero ciphertext value as input and AES-CBC decryption.
1268 1269	KAT-3 . To test the encrypt functionality of AES-CBC, the evaluator shall supply the two sets of key values described below and obtain the ciphertext value that results from AES encryption of an all-zeros plaintext

using the given key value and an IV of all zeros. The first set of keys shall have 128 128-bit keys, and the
second set shall have 256 256-bit keys. Key i in each set shall have the leftmost i bits be ones and the
rightmost N-i bits be zeros, for i in [1,N].

1273To test the decrypt functionality of AES-CBC, the evaluator shall supply the two sets of key and ciphertext1274value pairs described below and obtain the plaintext value that results from AES-CBC decryption of the1275given ciphertext using the given key and an IV of all zeros. The first set of key/ciphertext pairs shall have1276128 128-bit key/ciphertext pairs, and the second set of key/ciphertext pairs shall have 256 256-bit1277key/ciphertext pairs. Key i in each set shall have the leftmost i bits be ones and the rightmost N-i bits be1278zeros, for i in [1,N]. The ciphertext value in each pair shall be the value that results in an all-zeros plaintext1279when decrypted with its corresponding key.

- 1280**KAT-4**. To test the encrypt functionality of AES-CBC, the evaluator shall supply the set of 128 plaintext1281values described below and obtain the two ciphertext values that result from AES-CBC encryption of the1282given plaintext using a 128-bit key value of all zeros with an IV of all zeros and using a 256-bit key value of1283all zeros with an IV of all zeros, respectively. Plaintext value i in each set shall have the leftmost i bits be1284ones and the rightmost 128-i bits be zeros, for i in [1,128].
- 1285To test the decrypt functionality of AES-CBC, the evaluator shall perform the same test as for encrypt,1286using ciphertext values of the same form as the plaintext in the encrypt test as input and AES-CBC1287decryption.
- 1288 AES-CBC Multi-Block Message Test

1289The evaluator shall test the encrypt functionality by encrypting an i-block message where 1 < i <=10. The</th>1290evaluator shall choose a key, an IV and plaintext message of length i blocks and encrypt the message,1291using the mode to be tested, with the chosen key and IV. The ciphertext shall be compared to the result of1292encrypting the same plaintext message with the same key and IV using a known good implementation.

- 1293The evaluator shall also test the decrypt functionality for each mode by decrypting an i-block message1294where 1 < i <=10. The evaluator shall choose a key, an IV and a ciphertext message of length i blocks and</td>1295decrypt the message, using the mode to be tested, with the chosen key and IV. The plaintext shall be1296compared to the result of decrypting the same ciphertext message with the same key and IV using a1297known good implementation.
- 1298 AES-CBC Monte Carlo Tests

1299The evaluator shall test the encrypt functionality using a set of 200 plaintext, IV, and key 3-tuples. 100 of1300these shall use 128 bit keys, and 100 shall use 256 bit keys. The plaintext and IV values shall be 128-bit1301blocks. For each 3-tuple, 1000 iterations shall be run as follows:

- 1302 # Input: PT, IV, Key
- 1303 for i = 1 to 1000:
- 1304 if i == 1:
- 1305 CT[1] = AES-CBC-Encrypt(Key, IV, PT)
- 1306 PT = IV

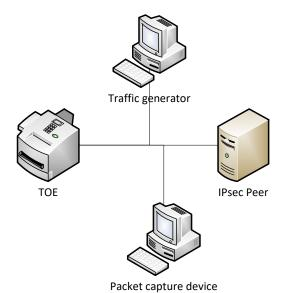
	else:					
	CT[i] = AES-CBC-Encrypt(Key, PT)					
PT = CT[i-1]						
be	e ciphertext computed in the 1000th iteration (i.e., CT[1000]) is the result for that trial. This result shall compared to the result of running 1000 iterations with the same values using a known good plementation.					
	The evaluator shall test the decrypt functionality using the same test as for encrypt, exchanging CT and PT and replacing AES-CBC-Encrypt with AES-CBC-Decrypt.					
6.4.11	CS_COP.1(f) Cryptographic operation (Key Encryption)					
(sel	ected from FCS_KYC_EXT.1.1)					
Hier	archical to: No other components.					
Dep	endencies: [FCS_CKM.1(b) Cryptographic key generation (Symmetric Keys)]					
	FCS_CKM_EXT.4 Extended: Cryptographic Key Material Destruction					
FCS_COP.1.1(f) Refinement: The TSF shall perform key encryption and decryption in accordance with a specified cryptographic algorithm AES used in [[CBC] mode] and cryptographic key sizes [256 bits] that meet the following: AES as specified in ISO / IEC 18033-3, [CBC as specified in ISO/IEC 10116].						
Application Note:						
	is requirement is used in the body of the ST if the ST Author chooses to use AES encryption/decryption r protecting the keys as part of the key chaining approach that is specified in FCS_KYC_EXT.1.					
Assur	ance activity:					
TSS.						
	e evaluator shall verify the TSS includes a description of the key encryption function(s) and shall verify e key encryption uses an approved algorithm according to the appropriate specification.					
KM	D:					
	e evaluator shall review the KMD to ensure that all keys are encrypted using the approved method and description of when the key encryption occurs is provided.					
Test						
The evaluator shall use tests in FCS_COP.1(d) to verify encryption.						
6.4.12 FCS_COP.1(g) Cryptographic Operation (for keyed-hash message authentication)						
(selected with FCS_IPSEC_EXT.1.4)						
Hier	archical to: No other components.					
	endencies: [FDP_ITC.1 Import of user data without security attributes, or					
Dep						
Dep	FDP_ITC.2 Import of user data with security attributes, or					

1341	FCS_CKM_EXT.4 Extended: Cryptographic Key Material Destruction
1342 1343 1344 1345 1346	 FCS_COP.1.1(g) Refinement: The TSF shall perform keyed-hash message authentication in accordance with a specified cryptographic algorithm Hash-[SHA-256, SHA-384, SHA-512], key size [64 (when using SHA-256), 128 (when using SHA-384 or SHA-512)], and message digest sizes [256, 384, 512] bits that meet the following: FIPS PUB 198-1, "The Keyed-Hash Message Authentication Code, and FIPS PUB 180-3, "Secure Hash Standard."
1347	Assurance Activity:
1348	Test:
1349 1350 1351 1352	The evaluator shall use "The Keyed-Hash Message Authentication Code (HMAC) Validation System (HMACVS)" as a guide in testing the requirement above. This will require that the evaluator have a reference implementation of the algorithms known to be good that can produce test vectors that are verifiable during the test.
1353	6.4.13 FCS_HTTPS_EXT.1 Extended: HTTPS selected
1354	(selected in FTP_TRP.1.1)
1355	Hierarchical to: No other components.
1356	Dependencies: FCS_TLS_EXT.1 Extended: TLS selected.
1357	FCS_HTTPS_EXT.1.1 The TSF shall implement the HTTPS protocol that complies with RFC 2818.
1358	Application Note:
1359 1360 1361	The ST author must provide enough detail to determine how the implementation is complying with the standard(s) identified; this can be done either by adding elements to this component, or by additional detail in the TSS.
1362	FCS_HTTPS_EXT.1.2 The TSF shall implement HTTPS using TLS as specified in FCS_TLS_EXT.1.
1363	Assurance Activity:
1364	TSS:
1365 1366 1367	The evaluator shall check the TSS to ensure that it is clear on how HTTPS uses TLS to establish an administrative session, focusing on any client authentication required by the TLS protocol vs. security administrator authentication which may be done at a different level of the processing stack.
1368	Test:
1369 1370	Testing for this activity is done as part of the TLS testing; this may result in additional testing if the TLS tests are done at the TLS protocol level.
1371	6.4.14 FCS_IPSEC_EXT.1 Extended: IPsec selected
1372	(selected in FTP_ITC.1.1, FTP_TRP.1.1)
1373	Hierarchical to: No other components.
1374	Dependencies: FIA_PSK_EXT.1 Extended: Pre-Shared Key Composition
1375	FCS_CKM.1(a) Cryptographic Key Generation (for asymmetric keys)

1376FCS_COP.1(a) Cryptographic Operation (Symmetric encryption/decryption)1377FCS_COP.1(b) Cryptographic Operation (for signature generation/verification)1378FCS_COP.1(c)[L2] Cryptographic Operation (Hash Algorithm)1379FCS_COP.1(g) Cryptographic Operation (for keyed-hash message authentication)1380FCS_RBG_EXT.1 Extended: Cryptographic Operation (Random Bit Generation)

1381 Application Note:

- 1382In order to show that the TSF implements the RFCs in accordance with the requirements of this PP, the1383evaluator shall perform the assurance activities listed below.
- 1384The TOE is required to use the IPsec protocol to establish connections used to communicate with an IPsec1385Peer.



1386

- 1387The evaluators shall minimally create a test environment equivalent to the test environment illustrated1388above. It is expected that the traffic generator is used to construct network packets and will provide the1389evaluator with the ability manipulate fields in the ICMP, IPv4, IPv6, UDP, and TCP packet headers. The
- 1390 evaluators must provide justification for any differences in the test environment.
- 1391 **FCS_IPSEC_EXT.1.1** The TSF shall implement the IPsec architecture as specified in RFC 4301.

1392 Application Note:

- 1393 RFC 4301 calls for an IPsec implementation to protect IP traffic through the use of a Security Policy
- 1394 Database (SPD). The SPD is used to define how IP packets are to be handled: PROTECT the packet (e.g.,
- 1395 encrypt the packet), BYPASS the IPsec services (e.g., no encryption), or DISCARD the packet (e.g., drop the
- 1396 packet). The SPD can be implemented in various ways, including router access control lists, firewall
- 1397 rulesets, a "traditional" SPD, etc. Regardless of the implementation details, there is a notion of a "rule"
- 1398 that a packet is "matched" against and a resulting action that take place.

While there must be a means to order the rules, a general approach to ordering is not mandated, as long
as the SPD can distinguish the IP packets and apply the rules accordingly. There may be multiple SPDs (one
for each network interface), but this is not required.

1402 Assurance Activity:

1403 TSS:

1404The evaluator shall examine the TSS and determine that it describes what takes place when a packet is1405processed by the TOE, e.g., the algorithm used to process the packet. The TSS describes how the SPD is1406implemented and the rules for processing both inbound and outbound packets in terms of the IPsec1407policy. The TSS describes the rules that are available and the resulting actions available after matching a1408rule. The TSS describes how those rules and actions form the SPD in terms of the BYPASS (e.g., no1409encryption), DISCARD (e.g., drop the packet) and PROTECT (e.g., encrypt the packet) actions defined in1410RFC 4301.

1411 As noted in section 4.4.1 of RFC 4301, the processing of entries in the SPD is non-trivial and the evaluator 1412 shall determine that the description in the TSS is sufficient to determine which rules will be applied given the rule structure implemented by the TOE. For example, if the TOE allows specification of ranges, 1413 1414 conditional rules, etc., the evaluator shall determine that the description of rule processing (for both inbound and outbound packets) is sufficient to determine the action that will be applied, especially in the 1415 1416 case where two different rules may apply. This description shall cover both the initial packets (that is, no SA is established on the interface or for that particular packet) as well as packets that are part of an 1417 1418 established SA.

1419 *Operational Guidance:*

1420The evaluator shall examine the guidance documentation to verify it instructs the Administrator how to1421construct entries into the SPD that specify a rule for processing a packet. The description includes all three1422cases – a rule that ensures packets are encrypted/decrypted, dropped, and flow through the TOE without1423being encrypted. The evaluator shall determine that the description in the guidance documentation is1424consistent with the description in the TSS, and that the level of detail in the guidance documentation is1425sufficient to allow the administrator to set up the SPD in an unambiguous fashion. This includes a1426discussion of how ordering of rules impacts the processing of an IP packet.

- 1427 Test:
- 1428 The evaluator uses the guidance documentation to configure the TOE to carry out the following tests:
- 1429 a) Test 1: The evaluator shall configure the SPD such that there is a rule for dropping a packet, encrypting 1430 a packet, and (if configurable) allowing a packet to flow in plaintext. The selectors used in the construction 1431 of the rule shall be different such that the evaluator can generate a packet and send packets to the 1432 gateway with the appropriate fields (fields that are used by the rule - e.g., the IP addresses, TCP/UDP 1433 ports) in the packet header. The evaluator performs both positive and negative test cases for each type of 1434 rule (e.g. a packet that matches the rule and another that does not match the rule). The evaluator 1435 observes via the audit trail, and packet captures that the TOE exhibited the expected behavior: 1436 appropriate packets were dropped, allowed to flow without modification, encrypted by the IPsec 1437 implementation.

b) Test 2: The evaluator shall devise several tests that cover a variety of scenarios for packet processing. As with Test 1, the evaluator ensures both positive and negative test cases are constructed. These scenarios must exercise the range of possibilities for SPD entries and processing modes as outlined in the TSS and guidance documentation. Potential areas to cover include rules with overlapping ranges and conflicting entries, inbound and outbound packets, and packets that establish SAs as well as packets that belong to established SAs. The evaluator shall verify, via the audit trail and packet captures, for each scenario that the expected behavior is exhibited, and is consistent with both the TSS and the guidance documentation.				
FCS_IPSEC_EXT.1.2 The TSF shall implement [transport mode].				
Assurance Activity:				
TSS:				
The evaluator checks the TSS to ensure it states that the VPN can be established to operate in tunnel mode and/or transport mode (as selected).				
Operational Guidance:				
The evaluator shall confirm that the operational guidance contains instructions on how to configure the connection in each mode selected.				
Test:				
The evaluator shall perform the following test(s) based on the selections chosen:				
1. (conditional): If tunnel mode is selected, the evaluator uses the operational guidance to configure the TOE to operate in tunnel mode and also configures an IPsec Peer to operate in tunnel mode. The evaluator configures the TOE and the IPsec Peer to use any of the allowable cryptographic algorithms, authentication methods, etc. to ensure an allowable SA can be negotiated. The evaluator shall then initiate a connection from the client to connect to the IPsec Peer. The evaluator observes (for example, in the audit trail and the captured packets) that a successful connection was established using the tunnel mode.				
2. (conditional): If transport mode is selected, the evaluator uses the operational guidance to configure the TOE to operate in transport mode and also configures an IPsec Peer to operate in transport mode. The evaluator configures the TOE and the IPsec Peer to use any of the allowed cryptographic algorithms, authentication methods, etc. to ensure an allowable SA can be negotiated. The evaluator then initiates a connection from the TOE to connect to the IPsec Peer. The evaluator observes (for example, in the audit trail and the captured packets) that a successful connection was established using the transport mode.				
FCS_IPSEC_EXT.1.3 The TSF shall have a nominal, final entry in the SPD that matches anything that is otherwise unmatched, and discards it.				
Assurance Activity:				
TSS:				

- 1473 The evaluator shall examine the TSS to verify that the TSS provides a description of how a packet is 1474 processed against the SPD and that if no "rules" are found to match, that a final rule exists, either 1475 implicitly or explicitly, that causes the network packet to be discarded.
- 1476 *Operational Guidance:*
- 1477 The evaluator checks that the operational guidance provides instructions on how to construct the SPD and 1478 uses the guidance to configure the TOE for the following tests.
- 1479 Test:
- 1480 The evaluator shall perform the following test:

1481 The evaluator shall configure the SPD such that it has entries that contain operations that DISCARD, 1482 BYPASS, and PROTECT network packets. The evaluator may use the SPD that was created for verification 1483 of FCS IPSEC EXT.1.1. The evaluator shall construct a network packet that matches a BYPASS entry and 1484 send that packet. The evaluator should observe that the network packet is passed to the proper destination interface with no modification. The evaluator shall then modify a field in the packet header; 1485 1486 such that it no longer matches the evaluator-created entries (there may be a "TOE created" final entry 1487 that discards packets that do not match any previous entries). The evaluator sends the packet, and 1488 observes that the packet was not permitted to flow to any of the TOE's interfaces.

FCS_IPSEC_EXT.1.4 The TSF shall implement the IPsec protocol ESP as defined by RFC 4303 using [<u>the</u> *cryptographic algorithms AES-CBC-128 (as specified by RFC 3602) together with a Secure Hash Algorithm* (SHA)-based HMAC, AES-CBC-256 (as specified by RFC 3602) together with a Secure Hash Algorithm (SHA) <u>based HMAC</u>].

- 1493 Assurance Activity:
- 1494 TSS:

1495The evaluator shall examine the TSS to verify that the symmetric encryption algorithms selected (along1496with the SHA-based HMAC algorithm, if AES-CBC is selected) are described. If selected, the evaluator1497ensures that the SHA-based HMAC algorithm conforms to the algorithms specified in FCS_COP.1(g)1498Cryptographic Operations (for keyed-hash message authentication).

- 1499 *Operational Guidance:*
- 1500The evaluator checks the operational guidance to ensure it provides instructions on how to configure the1501TOE to use the algorithms selected by the ST author.
- 1502 Test:
- 1503 The evaluator shall also perform the following tests:
- 1504The evaluator shall configure the TOE as indicated in the operational guidance configuring the TOE to1505using each of the selected algorithms, and attempt to establish a connection using ESP. The connection1506should be successfully established for each algorithm.

1507 FCS IPSEC EXT.1.5 The TSF shall implement the protocol: [IKEv1, using Main Mode for Phase 1 exchanges, as 1508 defined in RFCs 2407, 2408, 2409, RFC 4109, [no other RFCs for extended sequence numbers], and [RFC 4868 1509 for hash functions];]. 1510 **Application Note:** 1511 Either IKEv1 or IKEv2 support must be provided, although conformant TOEs can provide both; the first 1512 selection is used to make this choice. For IKEv1, the requirement is to be interpreted as requiring the IKE 1513 implementation conforming to RFC 2409 with the additions/modifications as described in RFC 4109. RFC 1514 4304 identifies support for extended sequence numbers, which compliant TOEs can specify using the second selection. RFC 4868 identifies additional hash functions for use with both IKEv1 and IKEv2; if these 1515 1516 functions are implemented, the third (for IKEv1) and fourth (for IKEv2) selection can be used. 1517 **Assurance Activity:** 1518 TSS: The evaluator shall examine the TSS to verify that IKEv1 and/or IKEv2 are implemented. 1519 1520 **Operational Guidance:** 1521 The evaluator shall check the operational guidance to ensure it instructs the administrator how to 1522 configure the TOE to use IKEv1 and/or IKEv2 (as selected), and uses the guidance to configure the TOE to 1523 perform NAT traversal for the following test if IKEv2 is selected. 1524 Test: 1525 (conditional): If IKEv2 is selected, the evaluator shall configure the TOE so that it will perform NAT traversal processing as described in the TSS and RFC 5996, section 2.23. The evaluator shall initiate an 1526 IPsec connection and determine that the NAT is successfully traversed. 1527 FCS IPSEC EXT.1.6 The TSF shall ensure the encrypted payload in the [IKEv1] protocol uses the cryptographic 1528 algorithms AES-CBC-128, AES-CBC-256 as specified in RFC 3602 and [no other algorithm]. 1529 1530 Assurance Activity: TSS: 1531 The evaluator shall ensure the TSS identifies the algorithms used for encrypting the IKEv1 and/or IKEv2 1532 1533 payload, and that the algorithms AES-CBC-128, AES-CBC-256 are specified, and if others are chosen in the 1534 selection of the requirement, those are included in the TSS discussion. 1535 **Operational Guidance:** 1536 The evaluator ensures that the operational guidance describes the configuration of the mandated 1537 algorithms, as well as any additional algorithms selected in the requirement. The guidance is then used to 1538 configure the TOE to perform the following test for each ciphersuite selected. 1539 Test: 1540 The evaluator shall configure the TOE to use the ciphersuite under test to encrypt the IKEv1 and/or IKEv2 1541 payload and establish a connection with a peer device, which is configured to only accept the payload

- encrypted using the indicated ciphersuite. The evaluator will confirm the algorithm was that used in the 1542 1543 negotiation. 1544 FCS_IPSEC_EXT.1.7 The TSF shall ensure that IKEv1 Phase 1 exchanges use only main mode. 1545 **Assurance Activity:** 1546 TSS: 1547 The evaluator shall examine the TSS to ensure that, in the description of the IPsec protocol supported by the TOE, it states that aggressive mode is not used for IKEv1 Phase 1 exchanges, and that only main mode 1548 is used. It may be that this is a configurable option. 1549 1550 **Operational Guidance:** 1551 If the mode requires configuration of the TOE prior to its operation, the evaluator shall check the 1552 operational guidance to ensure that instructions for this configuration are contained within that guidance. Test: 1553 1554 The evaluator shall also perform the following test: (conditional): The evaluator shall configure the TOE as indicated in the operational guidance, and attempt 1555 1556 to establish a connection using an IKEv1 Phase 1 connection in aggressive mode. This attempt should fail. The evaluator should then show that main mode exchanges are supported. This test is not applicable if 1557 1558 IKEv1 is not selected above in the FCS_IPSEC_EXT.1.5 protocol selection. FCS_IPSEC_EXT.1.8 The TSF shall ensure that [IKEv1 SA lifetimes can be established based on [length of time, 1559 1560 where the time values can be limited to: 24 hours for Phase 1 SAs and 8 hours for Phase 2 SAs]]. 1561 **Application Note:** 1562 The ST Author is afforded a selection based on the version of IKE in their implementation. If the lifetime 1563 limitations are configurable, then the evaluator verifies that the appropriate instructions for configuring
- 1564 these values are included in the operational guidance.
- 1565As far as SA lifetimes are concerned, the TOE can limit the lifetime based on the number of bytes1566transmitted, or the number of packets transmitted. Either packet-based or volume-based SA lifetimes are1567acceptable; the ST author makes the appropriate selection to indicate which type of lifetime limits are1568supported.
- 1569 Assurance Activity:
- 1570 Operational Guidance:

1571The evaluator verifies that the values for SA lifetimes can be configured and that the instructions for doing1572so are located in the operational guidance. If time-based limits are supported, the evaluator ensures that1573the values allow for Phase 1 SAs values for 24 hours and 8 hours for Phase 2 SAs. Currently there are no1574values mandated for the number of packets or number of bytes, the evaluator just ensures that this can1575be configured if selected in the requirement.

RICOH IM C2000 / C2500 / C3000 / C3500 / C4500 / C5500 / C6000, version JE-1.00-H imagine. change. Security Target, 1.0

When testing this functionality, the evaluator needs to ensure that both sides are configured appropriately. From the RFC "A difference between IKEv1 and IKEv2 is that in IKEv1 SA lifetimes were negotiated. In IKEv2, each end of the SA is responsible for enforcing its own lifetime policy on the SA and rekeying the SA when necessary. If the two ends have different lifetime policies, the end with the shorter lifetime will end up always being the one to request the rekeying. If the two ends have the same lifetime policies, it is possible that both will initiate a rekeying at the same time (which will result in redundant SAS). To reduce the probability of this happening, the timing of rekeying requests SHOULD be intered."

- 1582 SAs). To reduce the probability of this happening, the timing of rekeying requests SHOULD be jittered."
- 1583 *Test:*
- 1584Each of the following tests shall be performed for each version of IKE selected in the FCS_IPSEC_EXT.1.51585protocol selection:
- 15861. (Conditional): The evaluator shall configure a maximum lifetime in terms of the # of packets (or bytes)1587allowed following the operational guidance. The evaluator shall establish an SA and determine that once1588the allowed # of packets (or bytes) through this SA is exceeded, the connection is renegotiated.
- 1589 2. (Conditional): The evaluator shall construct a test where a Phase 1 SA is established and attempted to
 1590 be maintained for more than 24 hours before it is renegotiated. The evaluator shall observe that this SA is
 1591 closed or renegotiated in 24 hours or less. If such an action requires that the TOE be configured in a
 1592 specific way, the evaluator shall implement tests demonstrating that the configuration capability of the
 1593 TOE works as documented in the operational guidance.
- 15943. (Conditional): The evaluator shall perform a test similar to Test 1 for Phase 2 SAs, except that the1595lifetime will be 8 hours instead of 24.
- **FCS_IPSEC_EXT.1.9** The TSF shall ensure that all IKE protocols implement DH Groups 14 (2048-bit MODP), and
 [[DH groups 1 and 2]].
- 1598 *Application Note:*
- 1599The above requires that the TOE support DH Group 14. If other groups are supported, then those should1600be selected (for groups 24, 19, 20, and 5) or specified in the assignment above; otherwise "no other DH1601groups" should be selected. This applies to IKEv1/IKEv2 exchanges.
- 1602 Assurance Activity:
- 1603 TSS:
- 1604The evaluator shall check to ensure that the DH groups specified in the requirement are listed as being1605supported in the TSS. If there is more than one DH group supported, the evaluator checks to ensure the1606TSS describes how a particular DH group is specified/negotiated with a peer.
- 1607 Test:
- 1608The evaluator shall also perform the following test (this test may be combined with other tests for this1609component, for instance, the tests associated with FCS_IPSEC_EXT.1.1):
- 1610 For each supported DH group, the evaluator shall test to ensure that all IKE protocols can be successfully 1611 completed using that particular DH group.

FCS IPSEC EXT.1.10 The TSF shall ensure that all IKE protocols perform Peer Authentication using the [RSA] 1612 1613 algorithm and Pre-shared Keys. 1614 **Application Note:** 1615 The selected algorithm should correspond to an appropriate selection for FCS COP.1(b). If IPsec is 1616 included in the TOE, the ST author also includes FIA PSK EXT from Appendix D.2.6. 1617 **Assurance Activity:** TSS: 1618 1619 The evaluator shall check that the TSS contains a description of the IKE peer authentication process used by the TOE, and that this description covers the use of the signature algorithm or algorithms specified in 1620 1621 the requirement. 1622 Test: 1623 The evaluator shall also perform the following test: 1624 For each supported signature algorithm, the evaluator shall test that peer authentication using that algorithm can be successfully achieved and results in the successful establishment of a connection. 1625 6.4.15 FCS KYC EXT.1 Extended: Key Chaining 1626 1627 (for O.STORAGE ENCRYPTION) 1628 Hierarchical to: No other components. 1629 Dependencies: [FCS_COP.1(e) Cryptographic operation (Key Wrapping), 1630 FCS SMC EXT.1 Extended: Submask Combining, FCS COP.1(f) Cryptographic operation (Key Encryption), 1631 FCS_KDF_EXT.1 Cryptographic Operation (Key Derivation), and/or 1632 FCS COP.1(i) Cryptographic operation (Key Transport)] 1633 **Application Note:** 1634 1635 This SFR forms a keychain that terminates either with a DEK or a BEV to unlock a self-encrypting drive. If 1636 passwords are not used, it can be a keychain of one, with no intermediate keys forming the DEK or BEV, 1637 provided that key is protected. For example, if the DEK for an SED is not stored on the SED and is released 1638 on power-up, a keychain of one is allowed. 1639 FCS KYC EXT.1.1 The TSF shall maintain a key chain of: [intermediate keys originating from one or more submask(s) to the BEV or DEK using the following method(s): [key encryption as specified in FCS_COP.1(f)]] 1640 1641 while maintaining an effective strength of [256 bits]. 1642 **Application Note:** 1643 Key Chaining is the method of using multiple layers of encryption keys to ultimately secure the BEV (Border 1644 Encryption Value). The number of intermediate keys will vary – from one (e.g., taking the conditioned 1645 password authorization factor and directly using it as the BEV) to many. This applies to all keys that

- 1646 contribute to the ultimate wrapping or derivation of the BEV; including those in areas of protected storage 1647 (e.g. TPM stored keys, comparison values). 1648 Multiple key chains to the BEV are allowed, as long as all chains meet the key chain requirement. 1649 Once the ST Author has selected a method to create the chain (either by unwrapping or encrypting keys), 1650 they pull the appropriate requirement out of this appendix. It is allowable for an implementation to use for any or all methods. 1651 The method the TOE uses to chain keys and manage/protect them is described in the Key Management 1652 1653 Description; see Key Management Description for more information. 1654 **Assurance activity:** 1655 TSS: 1656 The evaluator shall verify the TSS contains a high-level description of the BEV sizes – that it supports BEV 1657 outputs of no fewer 128 bits for products that support only AES-128, and no fewer than 256 bits for 1658 products that support AES-256. 1659 KMD: 1660 The evaluator shall examine the KMD to ensure that it describes a high level description of the key 1661 hierarchy for all accepted BEVs. The evaluator shall examine the KMD to ensure it describes the key chain 1662 in detail. The description of the key chain shall be reviewed to ensure it maintains a chain of keys using 1663 key wrap, submask combining, or key encryption. 1664 The evaluator shall examine the KMD to ensure that it describes how the key chain process functions, such that it does not expose any material that might compromise any key in the chain. (e.g. using a key 1665 directly as a compare value against a TPM) This description must include a diagram illustrating the key 1666 1667 hierarchy implemented and detail where all keys and keying material is stored or what it is derived from. The evaluator shall examine the key hierarchy to ensure that at no point the chain could be broken 1668 without a cryptographic exhaust or the initial authorization value and the effective strength of the BEV is 1669 maintained throughout the Key Chain. 1670 1671 The evaluator shall verify the KMD includes a description of the strength of keys throughout the key chain. 6.4.16 FCS_RBG_EXT.1 Extended: Cryptographic Operation (Random Bit Generation) 1672 1673 (for O.STORAGE ENCRYPTION and O.COMMS PROTECTION) Hierarchical to: No other components. 1674 1675 Dependencies: No dependencies. 1676 FCS_RBG_EXT.1.1: The TSF shall perform all deterministic random bit generation services in accordance with 1677 [NIST SP 800-90A] using [Hash_DRBG (refinement: SHA-256)]. 1678 FCS RBG EXT.1.2 The deterministic RBG shall be seeded by at least one entropy source that accumulates 1679 entropy from [[one (1)] hardware-based noise source(s)] with a minimum of [256 bits] of entropy at least
- 1680 equal to the greatest security strength, according to ISO/IEC 18031:2011 Table C.1 "Security Strength Table
 1681 for Hash Functions", of the keys and hashes that it will generate.

1682 Application Note:

- 1683ISO/IEC 18031:2011 contains different methods of generating random numbers; each of these, in turn,1684depends on underlying cryptographic primitives (hash functions/ciphers). The ST author will select the1685function used and include the specific underlying cryptographic primitives used in the requirement. While1686any of the identified hash functions (SHA-1, SHA-224, SHA-256, SHA-384, SHA-512) are allowed for1687Hash_DRBG or HMAC_DRBG, only AES-based implementations for CTR_DRBG are allowed. Table C.2 in1688ISO/IEC 18031:2011 provides an identification of Security strengths, Entropy and Seed length requirements1689for the AES-128 and 256 Block Cipher.
- 1690The CTR_DRGB in ISO/IEC 18031:2011 requires using derivation function, whereas NIST SP 800-90A does1691not. Either model is acceptable. In the first selection in FCS_RBG_EXT.1.1, the ST Author chooses the1692standard with which they are compliant.
- 1693The first selection in FCS_RBG_EXT.1.2 the ST author fills in how many entropy sources are used for each1694type of entropy source they employ. It should be noted that a combination of hardware and software1695based noise sources is acceptable.
- 1696It should be noted that the entropy source is considered to be a part of the RBG and if the RBG is included1697in the TOE, the developer is required to provide the entropy description outlined in Appendix E. The1698documentation *and tests* required in the Evaluation Activity for this element necessarily cover each1699source indicated in FCS_RBG_EXT.1.2.
- 1700 Assurance activity:

1701 TSS:

1702For any RBG services provided by a third party, the evaluator shall ensure the TSS includes a statement1703about the expected amount of entropy received from such a source, and a full description of the1704processing of the output of the third-party source. The evaluator shall verify that this statement is1705consistent with the selection made in FCS_RBG_EXT.1.2 for the seeding of the DRBG. If the ST specifies1706more than one DRBG, the evaluator shall examine the TSS to verify that it identifies the usage of each1707DRBG mechanism.

1708 Entropy Description:

1709The evaluator shall ensure the Entropy Description provides all of the required information as described in1710Appendix E. The evaluator assesses the information provided and ensures the TOE is providing sufficient1711entropy when it is generating a Random Bit String.

- 1712 *Operational Guidance:*
- 1713 The evaluator shall verify that the AGD guidance instructs the administrator how to configure the TOE to 1714 use the selected DRBG mechanism(s), if necessary.

1715 Test:

- 1716 The evaluator shall perform 15 trials for the RBG implementation. If the RBG is configurable by the TOE, 1717 the evaluator shall perform 15 trials for each configuration. The evaluator shall verify that the instructions
- in the operational guidance for configuration of the RBG are valid.

1719 If the RBG has prediction resistance enabled, each trial consists of (1) instantiate DRBG, (2) generate the 1720 first block of random bits (3) generate a second block of random bits (4) uninstantiate. The evaluator 1721 verifies that the second block of random bits is the expected value. The evaluator shall generate eight 1722 input values for each trial. The first is a count (0 - 14). The next three are entropy input, nonce, and personalization string for the instantiate operation. The next two are additional input and entropy input 1723 1724 for the first call to generate. The final two are additional input and entropy input for the second call to 1725 generate. These values are randomly generated. "Generate one block of random bits" means to generate 1726 random bits with number of returned bits equal to the Output Block Length (as defined in NIST SP800-1727 90A).

- 1728 If the RBG does not have prediction resistance, each trial consists of (1) instantiate DRBG, (2) generate the 1729 first block of random bits (3) reseed, (4) generate a second block of random bits (5) uninstantiate. The 1730 evaluator verifies that the second block of random bits is the expected value. The evaluator shall generate 1731 eight input values for each trial. The first is a count (0 - 14). The next three are entropy input, nonce, and 1732 personalization string for the instantiate operation. The fifth value is additional input to the first call to 1733 generate. The sixth and seventh are additional input and entropy input to the call to reseed. The final 1734 value is additional input to the second generate call.
- 1735 The following paragraphs contain more information on some of the input values to be generated/selected 1736 by the evaluator.
- 1737 Entropy input: the length of the entropy input value must equal the seed length.
- 1738 Nonce: If a nonce is supported (CTR DRBG with no Derivation Function does not use a nonce), the nonce 1739 bit length is one-half the seed length.
- Personalization string: The length of the personalization string must be <= seed length. If the 1740 1741 implementation only supports one personalization string length, then the same length can be used for 1742 both values. If more than one string length is support, the evaluator shall use personalization strings of 1743 two different lengths. If the implementation does not use a personalization string, no value needs to be 1744 supplied.
- 1745 Additional input: the additional input bit lengths have the same defaults and restrictions as the 1746 personalization string lengths.

6.4.17 FCS TLS EXT.1 Extended: TLS selected 1747

- 1748 (selected in FTP_TRP.1.1)
- 1749 Hierarchical to: No other components.

FCS_CKM.1(a) Cryptographic Key Generation (for asymmetric keys) 1750 Dependencies: 1751

- FCS COP.1(a) Cryptographic Operation (Symmetric encryption/decryption)
- 1752 FCS COP.1(b) Cryptographic Operation (for signature generation/verification)
- 1753 FCS COP.1(c) Cryptographic Operation (Hash Algorithm) 1754 FCS COP.1(g) Cryptographic Operation (for keyed-hash message authentication)
- 1755 FCS RBG EXT.1 Extended: Cryptographic Operation (Random Bit Generation)
- 1756 FCS_TLS_EXT.1.1 The TSF shall implement one or more of the following protocols [TLS 1.2 (RFC 5246)]
- 1757 supporting the following ciphersuites:

4750

1/58	
1759	[TLS_DHE_RSA_WITH_AES_128_CBC_SHA
1760	TLS_DHE_RSA_WITH_AES_256_CBC_SHA
1761	TLS_DHE_RSA_WITH_AES_128_CBC_ SHA256
1762	TLS_DHE_RSA_WITH_AES_256_CBC_ SHA256
1763	TLS_ECDHE_RSA_WITH_AES_128_CBC_SHA256
1764	TLS_ECDHE_RSA_WITH_AES_256_CBC_SHA384
1765	TLS_ECDHE_RSA_WITH_AES_128_GCM_SHA256
1766	TLS_ECDHE_RSA_WITH_AES_256_GCM_SHA384].
1767	Application Note:
1768	The ST author must make the appropriate selections and assignments to reflect the TLS implementation.
1769 1770 1771 1772	The ciphersuites to be tested in the evaluated configuration are limited by this requirement. The ST author should select the ciphersuites that are supported. If administrative steps need to be taken so that the suites negotiated by the implementation are limited to those in this requirement, the appropriate instructions need to be contained in the guidance called for by AGD_OPE.
1773 1774 1775	The Suite B algorithms (RFC 5430) listed above are the preferred algorithms for implementation. The TLS requirement may be changed in the next version of the HCD PP to comply with CNSSP 15 and NIST SP 800-131A.
1776	Assurance Activity:
1777	TSS:
1778 1779 1780 1781 1782 1783	The evaluator shall check the description of the implementation of this protocol in the TSS to ensure that the ciphersuites supported are specified. The evaluator shall check the TSS to ensure that the ciphersuites specified are identical to those listed for this component. The evaluator shall also check the operational guidance to ensure that it contains instructions on configuring the TOE so that TLS conforms to the description in the TSS (for instance, the set of ciphersuites advertised by the TOE may have to be restricted to meet the requirements).
1784	Test:
1785	The evaluator shall also perform the following test:
1786 1787 1788 1789 1790 1791	1. The evaluator shall establish a TLS connection using each of the ciphersuites specified by the requirement. This connection may be established as part of the establishment of a higher-level protocol, e.g., as part of a HTTPS session. It is sufficient to observe the successful negotiation of a ciphersuite to satisfy the intent of the test; it is not necessary to examine the characteristics of the encrypted traffic in an attempt to discern the ciphersuite being used (for example, that the cryptographic algorithm is 128-bit AES and not 256-bit AES).

17922. The evaluator shall setup a man-in-the-middle tool between the TOE and the TLS Peer and shall1793perform the following modifications to the traffic:

1794 1795 1796	a.	[Conditional: TOE is a server] Modify at least one byte in the server's nonce in the Server Hello handshake message, and verify that the server denies the client's Finished handshake message.
1797 1798 1799 1800	b.	[Conditional: TOE is a client] Modify the server's selected ciphersuite in the Server Hello handshake message to be a ciphersuite not presented in the Client Hello handshake message. The evaluator shall verify that the client rejects the connection after receiving the Server Hello.
1801 1802 1803	c.	[Conditional: TOE is a client] If a DHE or ECDHE ciphersuite is supported, modify the signature block in the Server's KeyExchange handshake message, and verify that the client rejects the connection after receiving the Server KeyExchange.
1804 1805 1806 1807	d.	[Conditional: TOE is a client] Modify a byte in the Server Finished handshake message, and verify that the client sends a fatal alert upon receipt and does not send any application data.

1808 6.5 Class FDP: User Data Protection

1809 *Application Note:*

1810The User Data Access Control SFP is composed of Table 20, Table 21, FDP_ACC.1, FDP_ACF.1, FMT_MSA.1,1811and FMT_MSA.3.

		"Create"	"Read"	"Modify"	"Delete"
Print (+PRT)	Operation:	Submit a document to be printed	View image or Release printed output	Modify stored document	Delete stored document
	Job owner	Allowed (note 1)	View: no function Release: allowed	No function	Allowed
	U.ADMIN	No function	View: no function Release: allowed	No function	Allowed
	U.NORMAL	Allowed	Denied	Denied	Denied
	Unauthenticated	(condition 1)	Denied	Denied	Denied
Scan (+SCN)	Operation:	Submit a document for scanning	View scanned image	Modify stored image	Delete stored image
	Job owner	<i>Allowed</i> (note 2)	No function	No function	Allowed
	U.ADMIN	No function	No function	No function	Allowed
	U.NORMAL	Allowed	Denied	Denied (No function)	Denied (No function)
	Unauthenticated	Denied	Denied	Denied (No function)	Denied (No function)

		"Create"	"Read"	"Modify"	"Delete"
Copy (+CPY)	Operation:	Submit a document for copying	View scanned image or Release printed copy output	Modify stored image	Delete stored image
	Job owner	<i>Allowed</i> (note 2)	View: no function Release: no function	No function	Allowed
	U.ADMIN	No function	View: no function Release: no function	No function	Allowed
	U.NORMAL	Allowed	Denied	Denied (No function)	Denied (No function)
	Unauthenticated	Denied	Denied	Denied (No function)	Denied (No function)
Fax send (+FAXOUT)	Operation:	Submit a document to send as a fax	View scanned image	Modify stored image	Delete stored image
	Job owner	<i>Allowed</i> (note 2)	No function	No function	Allowed
	U.ADMIN	No function	No function	No function	Allowed
	U.NORMAL	Allowed	Denied	Denied (No function)	Denied (No function)
	Unauthenticated	Denied	Denied	Denied (No function)	Denied (No function)
Fax receive (+FAXIN)	Operation:	Receive a fax and store it	View fax image or Release printed fax output	Modify image of received fax	Delete image of received fax
	Fax owner	Allowed (note 3)	View: allowed Release: allowed	<i>No function</i>	Allowed
	U.ADMIN	Allowed (note 4)	View: no function Release: no function	No function	No function
	U.NORMAL	Allowed (note 4)	Denied	Denied	Denied
	Unauthenticated	Allowed	Denied	Denied	Denied
Storage / retrieval (+DSR)	Operation:	Store document	Retrieve stored document	Modify stored document	Delete stored document
	Job owner	Allowed (note 1)	Allowed	Allowed	Allowed
	U.ADMIN	No function	Denied	Allowed	Allowed
	U.NORMAL	Allowed	Denied	Denied	Denied

1812 Table 20 D.USER.DOC Access Control SFP

1813

		"Create" *	"Read"	"Modify"	"Delete"
Print (+PRT)	Operation:	Create print job	View print queue / log	Modify print job	Cancel print job
	Job owner	(note 1)	Allowed	No function	Allowed
	U.ADMIN	No function	Allowed	No function	Allowed
	U.NORMAL	Allowed	Allowed	Denied	Denied
	Unauthenticated	Allowed	Allowed	Denied	Denied
Scan (+SCN)	Operation:	Create scan job	View scan status / log	Modify scan job	Cancel scan job
	Job owner	(note 2)	Allowed	No function	Allowed
	U.ADMIN	No function	Allowed	No function	Allowed
	U.NORMAL	Allowed	Allowed	Denied	Denied
	Unauthenticated	Denied	Denied	Denied	Denied
Copy (+CPY)	Operation:	Create copy job	View copy status / log	Modify copy job	Cancel copy job
	Job owner	(note 2)	Allowed	No function	Allowed
	U.ADMIN	No function	Allowed	No function	Allowed
	U.NORMAL	Allowed	Allowed	Denied	Denied
	Unauthenticated	Denied	Denied	Denied	Denied
Fax send (+FAXOUT)	Operation:	Create fax send job	View fax job queue / log	Modify fax send job	Cancel fax send job
	Job owner	(note 2)	Allowed	Allowed	Allowed
	U.ADMIN	No function	Allowed	No function	Allowed
	U.NORMAL	Allowed	Allowed	Denied	Denied
	Unauthenticated	Denied	Denied	Denied	Denied
Fax receive (+FAXIN)	Operation:	Create fax receive job	View fax receive status / log	Modify fax receive job	Cancel fax receive job
	Fax owner	(note 3)	Allowed	No function	Allowed
	U.ADMIN	(note 4)	Allowed	No function	Allowed
	U.NORMAL	(note 4)	Allowed	Denied	Denied
	Unauthenticated	Allowed	Denied	Denied	Denied
Storage / retrieval (+DSR)	Operation:	Create storage / retrieval job	View storage / retrieval log	Modify storage / retrieval job	Cancel storage / retrieval job
	Job owner	(note 1)	Allowed	No function	No function
	U.ADMIN	No function	Allowed	No function	No function
	U.NORMAL	Allowed	Allowed	Denied	Denied

1814 Table 21 D.USER.JOB Access Control SFP

1815 Application note:

- 1816In general, the ST Author may modify this SFP provided that any changes are more restrictive. As1817examples, the ST Author may: remove the rules related to Document Processing functions that are not1818present in a TOE, add or modify rules to further deny access, or subdivide User Data to further restrict1819access for some data (e.g., D.USER.JOB.PROT and D.USER.JOB.CONF). Empty cells in the table indicate that1820the operation may be permitted, but it is not required to be permitted.
- 1821 In particular, referring to Table 20 and Table 21:
- 1822 A cell marked "Denied" indicates that the user (row) must not be permitted to perform the operation 1823 (column). The ST Author cannot override this.
- 1824A cell that is blank indicates that the user may be permitted to perform the operation. However, the ST1825author may add conditions or restrictions, or deny permission entirely.
- 1826A cell that is marked with a Condition means that the user can be permitted to perform the operation,1827provided that it meets that Condition as specified below. As with blank cells, the ST author can make it1828more restrictive.
- 1829 **Condition 1**: Jobs submitted by unauthenticated users must contain a credential that the TOE can use to 1830 identify the Job Owner.
- 1831 See also the following Notes that are referenced in Table 20 and Table 21:
- 1832 **Note 1**: Job Owner is identified by a credential or assigned to an authorized User as part of the process of 1833 submitting a print or storage Job.
- 1834 Note 2: Job Owner is assigned to an authorized User as part of the process of initiating a scan, copy, fax
 1835 send, or retrieval Job.
- 1836Note 3: Job Owner of received faxes is assigned by default or configuration. Minimally, ownership of1837received faxes is assigned to a specific user or U.ADMIN role.
- 1838 **Note 4**: PSTN faxes are received from outside of the TOE, they are not initiated by Users of the TOE.
- 1839 6.5.1 FDP_ACC.1 Subset access control
- 1840 (for O.ACCESS_CONTROL and O.USER_AUTHORIZATION)
- 1841 Hierarchical to: No other components.
- 1842 Dependencies: FDP_ACF.1 Security attribute based access control
- FDP_ACC.1.1 Refinement: The TSF shall enforce the User Data Access Control SFP on subjects, objects, and
 operations among subjects and objects specified in *Table 20 and Table 21*.
- 1845 *Application note:*
- 1846 Refer to the Application Note associated with Table 20 and Table 21.
- 1847 Assurance Activity:
- 1848 It is covered by assurance activities for FDP_ACF.1.

6.5.2 FDP ACF.1 Security attribute based access control 1849 1850 (for O.ACCESS CONTROL and O.USER AUTHORIZATION) 1851 Hierarchical to: No other components. 1852 **Dependencies:** FDP ACC.1 Subset access control FMT MSA.3 Static attribute initialization 1853 FDP_ACF.1.1 Refinement: The TSF shall enforce the User Data Access Control SFP to objects based on the 1854 following: subjects, objects, and attributes specified in Table 20 and Table 21. 1855 1856 FDP ACF.1.2 Refinement: The TSF shall enforce the following rules to determine if an operation among 1857 controlled subjects and controlled objects is allowed: [rules governing access among controlled subjects and 1858 controlled objects using controlled operations on controlled objects specified in Table 20 and Table 21]. 1859 FDP_ACF.1.3 Refinement: The TSF shall explicitly authorize access of subjects to objects based on the following additional rules: [no additional rules]. 1860 1861 FDP_ACF.1.4 Refinement: The TSF shall explicitly deny access of subjects to objects based on the following 1862 additional rules: [all controlled operations on controlled objects specified in Table 20 and Table 21 are 1863 explicitly denied to U.ADMIN.SUP]. 1864 **Assurance Activity:** 1865 TSS: 1866 The evaluator shall check to ensure that the TSS describes the functions to realize SFP defined in Table 20 1867 and Table 21 by providing specific details so that ST readers can understand without being misunderstood. 1868 1869 **Operational Guidance:** 1870 The evaluator shall check to ensure that the operational guidance contains a description of the operation 1871 to realize the SFP defined in Table 20 and Table 21, which is consistent with the description in the TSS. 1872 Test: 1873 The evaluator shall perform tests to confirm the functions to realize the SFP defined in Table 20 and Table 1874 21 with each type of interface (e.g., operation panel, Web interfaces) to the TOE. 1875 The evaluator testing should include the following viewpoints: representative sets of the operations against all the object types defined in Table 20 and Table 21 1876 1877 (including some cases where operations are either permitted or denied) 1878 representative sets for the combinations of the setting for security attributes that are used in ٠ access control 1879 1880 6.5.3 FDP_DSK_EXT.1 Extended: Protection of Data on Disk 1881 (for O.STORAGE_ENCRYPTION) 1882 Hierarchical to: No other components. 1883 Dependencies: FCS COP.1(d) Cryptographic operation (AES Data Encryption/Decryption).

1884 1885 1886	FDP_DSK_EXT.1.1 The TSF shall [<i>perform encryption in accordance with FCS_COP.1(d)</i>], such that any Field- Replaceable Nonvolatile Storage Device contains no plaintext User Document Data and no plaintext Confidential TSF Data.
1887	Application Note:
1888 1889 1890	If the self-encrypting device option is selected, the device must be certified in conformance to the current Full Disk Encryption Protection Profile. The ST Author should consult with a CC Scheme for advice on approved Protection Profiles.
1891	FDP_DSK_EXT.1.2 The TSF shall encrypt all protected data without user intervention.
1892	Application Note:
1893 1894 1895	The intent of this requirement is to specify that encryption of any confidential data will not depend on a user electing to protect that data. The encryption specified in FDP_DSK_EXT.1 occurs transparently to the user and the decision to protect the data is outside the discretion of the user.
1896	Assurance activity:
1897 1898 1899	In the assurance activities, below, "Device" refers to the Field-Replaceable Nonvolatile Storage Device from FDP_DSK_EXT.1. If the TOE contains more than one applicable Device, then the assurance activities are performed as necessary on each such Device.
1900	TSS:
1901 1902	The evaluator shall examine the TSS to ensure that the description is comprehensive in how the data is written to the Device and the point at which the encryption function is applied.
1903 1904	For the cryptographic functions that are provided by the Operational Environment, the evaluator shall check the TSS to ensure it describes the interface(s) used by the TOE to invoke this functionality.
1905 1906 1907 1908 1909 1910	The evaluator shall verify that the TSS describes the initialization of the Device at shipment of the TOE, or by the activities the TOE performs to ensure that it encrypts all the storage devices entirely when a user or administrator first provisions the Device. The evaluator shall verify the TSS describes areas of the Device that it does not encrypt (e.g., portions that do not contain confidential data boot loaders, partition tables, etc.). If the TOE supports multiple Device encryptions, the evaluator shall examine the administration guidance to ensure the initialization procedure encrypts all Devices.
1911	Operational Guidance:

- 1912The evaluator shall review the AGD guidance to determine that it describes the initial steps needed to1913enable the Device encryption function, including any necessary preparatory steps. The guidance shall1914provide instructions that are sufficient to ensure that all Devices will be encrypted when encryption is1915enabled or at shipment of the TOE.
- 1916 *KMD*:
- 1917The evaluator shall verify the KMD includes a description of the data encryption engine, its components,1918and details about its implementation (e.g. for hardware: integrated within the device's main SOC or1919separate co-processor, for software: initialization of the Device, drivers, libraries (if applicable), logical

1920 interfaces for encryption/decryption, and areas which are not encrypted (e.g. boot loaders, portions that 1921 do not contain confidential data, partition tables, etc.)). The evaluator shall verify the KMD provides a 1922 functional (block) diagram showing the main components (such as memories and processors) and the 1923 data path between, for hardware, the Device's interface and the Device's persistent media storing the 1924 data, or for software, the initial steps needed to the activities the TOE performs to ensure it encrypts the 1925 storage device entirely when a user or administrator first provisions the product. The hardware 1926 encryption diagram shall show the location of the data encryption engine within the data path. The 1927 evaluator shall validate that the hardware encryption diagram contains enough detail showing the main 1928 components within the data path and that it clearly identifies the data encryption engine.

- 1929 The evaluator shall verify the KMD provides sufficient instructions to ensure that when the encryption is 1930 enabled, the TOE encrypts all applicable Devices. The evaluator shall verify that the KMD describes the 1931 data flow from the interface to the Device's persistent media storing the data. The evaluator shall verify 1932 that the KMD provides information on those conditions in which the data bypasses the data encryption 1933 engine (e.g. read-write operations to an unencrypted area).
- 1934The evaluator shall verify that the KMD provides a description of the boot initialization, the encryption1935initialization process, and at what moment the product enables the encryption. If encryption can be1936enabled and disabled, the evaluator shall validate that the product does not allow for the transfer of1937confidential data before it fully initializes the encryption. The evaluator shall ensure the software1938developer provides special tools which allow inspection of the encrypted drive either in-band or out-of-1939band, and may allow provisioning with a known key.
- 1940 Test:
- 1941 The evaluator shall perform the following tests:
- 1942**Test 1.** Write data to Storage device: Perform writing to the storage device with operating TSFI which1943enforce write process of User documents and Confidential TSF data.
- 1944**Test 2.** Confirm that written data are encrypted: Verify there are no plaintext data present in the1945encrypted range written by Test 1; and, verify that the data can be decrypted by proper key and key1946material.
- 1947All TSFIs for writing User Document Data and Confidential TSF data should be tested by above Test 1 and1948Test 2.
- 1949 6.5.4 FDP_FXS_EXT.1 Extended: Fax separation
- 1950 (for O.FAX_NET_SEPARATION)
- 1951 Hierarchical to: No other components.
- 1952 Dependencies: No dependencies.
- **FDP_FXS_EXT.1.1** The TSF shall prohibit communication via the fax interface, except transmitting or receiving
 User Data using fax protocols.
- 1955 *Application note:*
- 1956 FDP_FXS.EXT.1 is required if fax-net separation is performed by the TSF.

Assurance Activity:
The following assurance activities are required when the TOE has a fax communication function to transmit and receive via PSTN.
TSS:
The evaluator shall check the TSS to ensure that it describes:
1. The fax interface use cases
2. The capabilities of the fax modem and the supported fax protocols
3. The data that is allowed to be sent or received via the fax interface
4. How the TOE can only be used transmitting or receiving User Data using fax protocols
Operational Guidance:
The evaluator shall check to ensure that the operational guidance contains a description of the fax interface in terms of usage and available features.
Test:
The evaluator shall test to ensure that the fax interface can only be used transmitting or receiving User Data using fax protocols. Testing will be dependent upon how the TOE enforces this requirement. The following tests shall be used and supplemented with additional testing or a rationale as to why the following tests are sufficient:
 Verify that the TOE accepts incoming calls using fax carrier protocols and rejects calls that use data carriers. For example, this may be achieved using a terminal application to issue modem commands directly to the TOE from a PC modem (issue terminal command: 'ATDT <toe fax<br="">Number>') – the TOE should answer the call and disconnect.</toe>
2. Verify TOE negotiates outgoing calls using fax carrier protocols and rejects negotiation of data carriers. For example, this may be achieved by using a PC modem to attempt to receive a call fro the TOE (submit a fax job from the TOE to <pc modem="" number="">, at PC issue terminal command: 'ATA') – the TOE should disconnect without negotiating a carrier.</pc>
6.5.5 FDP_RIP.1(a) Subset residual information protection
(for O.IMAGE_OVERWRITE)
Hierarchical to: No other components.
Dependencies: No dependencies.
FDP_RIP.1.1(a) Refinement: The TSF shall ensure that any previous information content of a resource is made unavailable by overwriting data upon the deallocation of the resource from the following objects: D.USER.DOC.
Assurance activity:
TSS:

- 1991The evaluator shall examine the TSS to ensure that the description is comprehensive in describing where1992image data is stored and how and when it is overwritten.
- 1993 Operational Guidance:
- 1994 The evaluator shall check to ensure that the operational guidance contains instructions for enabling the 1995 Image Overwrite function.
- 1996 Test:
- 1997 The evaluator shall include tests related to this function in the set of tests performed in FMT_SMF.1.
- 1998 6.6 Class FIA: Identification and Authentication
- 1999 6.6.1 FIA_AFL.1 Authentication failure handling
- 2000 (for O.USER_I&A)
- 2001 Hierarchical to: No other components.
- 2002 Dependencies: FIA_UAU.1 Timing of authentication
- FIA_AFL.1.1 The TSF shall detect when [*an administrator configurable positive integer within* [*1 to 5*]]
 unsuccessful authentication attempts occur related to [*list of authentication events shown in Table 22*].

Authentication Events	
-----------------------	--

User authentication using the Operation Panel User authentication using WIM from the client computer User authentication when printing from the client computer User authentication when using LAN Fax from the client computer Table 22 Authentication Events

- 2005 Table 22 Authentication Events
- FIA_AFL.1.2 When the defined number of unsuccessful authentication attempts has been [*met*], the TSF shall
 [*perform actions shown in Table 23*].

Unsuccessfully Authenticated Users	Actions for Authentication Failure
Normal user	The lockout for the Normal User is released by the lockout time set by the
	MFP Administrator, or release operation by the MFP Administrator.
MFP Supervisor	The lockout for a MFP Supervisor is released by the lockout time set by the
	MFP Administrator, release operation by the MFP Administrator, or elapse
	of a given time after the TOE's restart.
MFP Administrator	The lockout for the MFP Administrator is released by the lockout time set
	by the MFP Administrator, release operation by a MFP Supervisor, or
	elapse of a given time after the TOE's restart.

- 2008 Table 23 List of Actions for Authentication Failure
- 2009 *Application note:*
- 2010 This SFR applies only to internal identification and authentication.
- 2011 Assurance Activity:
- 2012 TSS:

2013 2014 2015	The evaluator shall check to ensure that the TSS contains a description of the actions in the case of authentication failure (types of authentication events, the number of unsuccessful authentication attempts, actions to be conducted), which is consistent with the definition of the SFR.			
2016	Operational Guidance:			
2017 2018	The evaluator shall check to ensure that the administrator guidance describes the setting for actions to be taken in the case of authentication failure, if any are defined in the SFR.			
2019	Test:			
2020	The evaluator shall also perform the following tests:			
2021 2022 2023	 The evaluator shall check to ensure that the subsequent authentication attempts do not succeed by the behavior according to the actions defined in the SFR when unsuccessful authentication attempts reach the status defined in the SFR. 			
2024 2025	2. The evaluator shall check to ensure that authentication attempts succeed when conditions to re- enable authentication attempts are defined in the SFR and when the conditions are fulfilled.			
2026 2027 2028	3. The evaluator shall perform the tests 1 and 2 described above for all the targeted authentication methods when there are multiple Internal Authentication methods (e.g., password authentication, biometric authentication).			
2029 2030 2031	 The evaluator shall perform the tests 1 and 2 described above for all interfaces when there are multiple interfaces (e.g., operation panel, Web interfaces) that implement authentication attempts. 			
2032	6.6.2 FIA_ATD.1 User attribute definition			
2033	(for O.USER_AUTHORIZATION)			
2034	Hierarchical to: No other components.			
2035	Dependencies: No dependencies.			
2036 2037	FIA_ATD.1.1 The TSF shall maintain the following list of security attributes belonging to individual users: [Login User Name, User Role, Available Functions List].			
2038	Application note:			
2039 2040	The list of security attributes should be the union of all attributes for each of the supported authentication methods.			
2041	Assurance Activity:			
2042	TSS:			
2043 2044	The evaluator shall check to ensure that the TSS contains a description of the user security attributes that the TOE uses to implement the SFR, which is consistent with the definition of the SFR.			
2045	6.6.3 FIA_PMG_EXT.1 Extended: Password Management			
2046	(for O.USER_I&A)			
2047	Hierarchical to: No other components.			

2048	Dependencies: No dependencies.
2049	FIA_PMG_EXT.1.1 The TSF shall provide the following password management capabilities for User passwords:
2050 2051 2052	Passwords shall be able to be composed of any combination of upper and lower case letters, numbers, and the following special characters: ["!", "@", "#", "\$", "%", "^", "&", "&", "(", ")", [""", "!", "+", ",", "-", ".", "/", ".", ";", ";", ";", ";", ",", ",", ",
2053 2054	 Minimum password length shall be settable by an Administrator, and have the capability to require passwords of 15 characters or greater;
2055	Application Note:
2056	This SFR applies only to password-based single-factor Internal Authentication.
2057	Assurance Activity:
2058	Operational Guidance:
2059 2060 2061	The evaluator shall examine the operational guidance to determine that it provides guidance to security administrators on the composition of passwords, and that it provides instructions on setting the minimum password length.
2062	Test:
2063	The evaluator shall also perform the following test:
2064 2065 2066 2067 2068	The evaluator shall compose passwords that either meet the requirements, or fail to meet the requirements, in some way. For each password, the evaluator shall verify that the TOE supports the password. While the evaluator is not required (nor is it feasible) to test all possible compositions of passwords, the evaluator shall ensure that all characters, rule characteristics, and a minimum length listed in the requirement are supported, and justify the subset of those characters chosen for testing.
2069	6.6.4 FIA_PSK_EXT.1 Extended: Pre-Shared Key Composition
2070	(selected with FCS_IPSEC_EXT.1.4)
2071	Hierarchical to: No other components.
2072	Dependencies: FCS_RBG_EXT.1 Extended: Cryptographic Operation (Random Bit Generation)
2073	Application Note:
2074 2075 2076 2077 2078 2079	The TOE must support pre-shared keys for use in the IPsec protocol. There are two types of pre-shared keystext-based (which are required) and bit-based (which are optional)supported by the TOE, as specified in the requirements below. The first type is referred to as "text-based pre-shared keys", which refer to pre-shared keys that are entered by users as a string of characters from a standard character set, similar to a password. Such pre-shared keys must be conditioned so that the string of characters is transformed into a string of bits, which is then used as the key.
2080 2081 2082 2083	The second type is referred to as "bit-based pre-shared keys" (for lack of a standard term); this refers to keys that are either generated by the TSF on a command from the administrator, or input in "direct form" by an administrator. "Direct form" means that the input is used directly as the key, with no "conditioning" as was the case for text-based pre-shared keys. An example would be a string of hex digits that represent

2084 the bits that comprise the key.

- 2085The requirements below mandate that the TOE must support text-based pre-shared keys and optionally2086support bit-based pre-shared keys, although generation of the bit-based pre-shared keys may be done2087either by the TOE or in the Operational Environment.
- 2088 **FIA_PSK_EXT.1.1** The TSF shall be able to use pre-shared keys for IPsec.
- 2089 **FIA_PSK_EXT.1.2** The TSF shall be able to accept text-based pre-shared keys that are:
- 2090 22 characters in length and [[1-32 characters]];
- composed of any combination of upper and lower case letters, numbers, and special characters (that include: "!", "@", "#", "\$", "%", "^", "&", "*", "(", and ")").
- FIA_PSK_EXT.1.3 The TSF shall condition the text-based pre-shared keys by using [SHA-256] and be able to [use
 no other pre-shared keys].
- 2095 Application Note:
- 2096For the length of the text-based pre-shared keys, a common length (22 characters) is required to help2097promote interoperability. If other lengths are supported they should be listed in the assignment; this2098assignment can also specify a range of values (e.g., "lengths from 5 to 55 characters") as well.
- 2099In the second selection for FIA_PSK_EXT.1.3, the ST author fills in the method by which the text string2100entered by the administrator is "conditioned" into the bit string used as the key. This can be done by using2101one of the specified hash functions, or some other method through the assignment statement. If "bit-2102based pre-shared keys" is selected, the ST author specifies whether the TSF merely accepts bit-based pre-2103shared keys, or is capable of generating them. If it generates them, the requirement specified that they2104must be generated using the RBG specified by the requirements. If the use of bit-based pre-shared keys is2105not supported, the ST author chooses "use no other pre-shared keys".
- 2106 Assurance Activity:
- 2107 Operational Guidance:

The evaluator shall examine the operational guidance to determine that it provides guidance on the composition of strong text-based pre-shared keys, and (if the selection indicates keys of various lengths can be entered) that it provides information on the merits of shorter or longer pre-shared keys. The guidance must specify the allowable characters for pre-shared keys, and that list must be a super-set of the list contained in FIA_PSK_EXT.1.2.

2113 TSS:

The evaluator shall examine the TSS to ensure that it states that text-based pre-shared keys of 22 characters are supported, and that the TSS states the conditioning that takes place to transform the textbased pre-shared key from the key sequence entered by the user (e.g., ASCII representation) to the bit string used by IPsec, and that this conditioning is consistent with the first selection in the FIA_PSK_EXT.1.3 requirement. If the assignment is used to specify conditioning, the evaluator will confirm that the TSS describes this conditioning.

2120 If "bit-based pre-shared keys" is selected, the evaluator shall confirm the operational guidance contains
2121 instructions for either entering bit-based pre-shared keys for each protocol identified in the requirement,

- 2122or generating a bit-based pre-shared key (or both). The evaluator shall also examine the TSS to ensure it2123describes the process by which the bit-based pre-shared keys are generated (if the TOE supports this2124functionality), and confirm that this process uses the RBG specified in FCS RBG EXT.1.
- 2125 Test:
- 2126 The evaluator shall also perform the following tests:
- 2127 1. The evaluator shall compose at least 15 pre-shared keys of 22 characters that cover all allowed
 2128 characters in various combinations that conform to the operational guidance, and demonstrates that a
 2129 successful protocol negotiation can be performed with each key.
- 2130 2. [conditional]: If the TOE supports pre-shared keys of multiple lengths, the evaluator shall repeat Test 1
 2131 using the minimum length; the maximum length; and an invalid length. The minimum and maximum
 2132 length tests should be successful, and the invalid length must be rejected by the TOE.
- 2133 3. [conditional]: If the TOE supports bit-based pre-shared keys but does not generate such keys, the
 2134 evaluator shall obtain a bit-based pre-shared key of the appropriate length and enter it according to the
 2135 instructions in the operational guidance. The evaluator shall then demonstrate that a successful protocol
 2136 negotiation can be performed with the key.
- 4. [conditional]: If the TOE supports bit-based pre-shared keys and does generate such keys, the evaluator
 shall generate a bit-based pre-shared key of the appropriate length and use it according to the
 instructions in the operational guidance. The evaluator shall then demonstrate that a successful protocol
 negotiation can be performed with the key.
- 2141 6.6.5 FIA_UAU.1 Timing of authentication
- 2142 (for O.USER_I&A)
- 2143 Hierarchical to: No other components.
- 2144 Dependencies: FIA_UID.1 Timing of identification
- FIA_UAU.1.1 Refinement: The TSF shall allow [*the viewing of the list of user jobs, WIM Help, system status, counter and information of inquiries, and creation of fax reception and print jobs*] on behalf of the user to
 be performed before the user is authenticated.
- FIA_UAU.1.2 The TSF shall require each user to be successfully authenticated before allowing any other TSF mediated actions on behalf of that user.
- 2150 *Application note:*
- 2151 User authentication may be performed internally by the TOE or externally by an External IT Entity.
- 2152 Assurance Activity:
- 2153 TSS:
- The evaluator shall check to ensure that the TSS describes all the identification and authentication mechanisms that the TOE provides (e.g., Internal Authentication and authentication by external servers).
- The evaluator shall check to ensure that the TSS identifies all the interfaces to perform identification and authentication (e.g., identification and authentication from operation panel or via Web interfaces).

The evaluator shall check to ensure that the TSS describes the protocols (e.g., LDAP, Kerberos, OCSP) used 2158 2159 in performing identification and authentication when the TOE exchanges identification and authentication 2160 with External Authentication servers. 2161 The evaluator shall check to ensure that the TSS contains a description of the permitted actions before performing identification and authentication, which is consistent with the definition of the SFR. 2162 2163 **Operational Guidance:** The evaluator shall check to ensure that the administrator guidance contains descriptions of identification 2164 2165 and authentication methods that the TOE provides (e.g., External Authentication, Internal Authentication) 2166 as well as interfaces (e.g., identification and authentication from operation panel or via Web interfaces), 2167 which are consistent with the ST (TSS). 2168 Test: 2169 The evaluator shall also perform the following tests: 2170 1. The evaluator shall check to ensure that identification and authentication succeeds, enabling the 2171 access to the TOE when using authorized data. 2. The evaluator shall check to ensure that identification and authentication fails, disabling the 2172 2173 access to the TOE afterwards when using unauthorized data. 2174 The evaluator shall perform the tests described above for each of the authentication methods that the 2175 TOE provides (e.g., External Authentication, Internal Authentication) as well as interfaces (e.g., identification and authentication from operation panel or via Web interfaces). 2176 2177 6.6.6 FIA UAU.7 Protected authentication feedback 2178 (for O.USER_I&A) 2179 Hierarchical to: No other components. 2180 Dependencies: FIA_UAU.1 Timing of authentication 2181 FIA UAU.7.1 The TSF shall provide only [displaying dummy characters as authentication feedback on the **Operation Panel and through WIM**] to the user while the authentication is in progress. 2182 2183 Application note: 2184 FIA UAU.7 applies only to authentication processes in which the User interacts with the TOE. 2185 **Assurance Activity:** 2186 TSS: 2187 The evaluator shall check to ensure that the TSS contains a description of the authentication information 2188 feedback provided to users while the authentication is in progress, which is consistent with the definition 2189 of the SFR. 2190 Test: 2191 The evaluator shall also perform the following tests:

2192 2193	1. The evaluator shall check to ensure that only the information defined in the SFR is provided for feedback by attempting identification and authentication.
2194 2195	2. The evaluator shall perform the test 1 described above for all the interfaces that the TOE provides (e.g., operation panel, identification and authentication via Web interface).
2196	6.6.7 FIA_UID.1 Timing of identification
2197	(for O.USER_I&A and O.ADMIN_ROLES)
2198	Hierarchical to: No other components.
2199	Dependencies: No dependencies.
2200 2201 2202	FIA_UID.1.1 Refinement: The TSF shall allow [the viewing of the list of user jobs, WIM Help, system status, counter and information of inquiries, creation of fax reception jobs, and creation of print jobs] on behalf of the user to be performed before the user is identified.
2203 2204	FIA_UID.1.2 The TSF shall require each user to be successfully identified before allowing any other TSF-mediated actions on behalf of that user.
2205	Application note:
2206	User identification may be performed internally by the TOE or externally by an External IT Entity.
2207	Assurance Activity:
2208	It is covered by assurance activities for FIA_UAU.1.
2209	6.6.8 FIA_USB.1 User-subject binding
2210	(for O.USER_I&A)
2211	Hierarchical to: No other components.
2212	Dependencies: FIA_ATD.1 User attribute definition
2213	FIA_USB.1.1 The TSF shall associate the following user security attributes with subjects acting on the behalf of
2214	that user: [login user name of Normal User, login user name of MFP Administrator, login user name of MFP

- 2215 Supervisor, available function list, and user role].
- 2216 **FIA_USB.1.2** The TSF shall enforce the following rules on the initial association of user security attributes with
- subjects acting on the behalf of users: [*rules for the initial association of attributes listed in Table 24*].

Users	Subjects	User Security Attributes
Normal user	Normal user process	Login user name of Normal User User role Available functions list
MFP Administrator	MFP Administrator process	Login user name of MFP Administrator User role Available functions list (none for Administrators)
MFP Supervisor	MFP Supervisor process	Login user name of MFP Supervisor User role Available functions list (none for Administrators)

2218 Table 24 Rules for Initial Association of Attributes

2219 2220	FIA_USB.1.3 The TSF shall enforce the following rules governing changes to the user security attributes associated with subjects acting on the behalf of users: [<i>none</i>].
2221	Assurance Activity:
2222	TSS:
2223 2224 2225	The evaluator shall check to ensure that the TSS contains a description of rules for associating security attributes with the users who succeed identification and authentication, which is consistent with the definition of the SFR.
2226	Test:
2227	The evaluator shall also perform the following test:
2228 2229 2230	The evaluator shall check to ensure that security attributes defined in the SFR are associated with the users who succeed identification and authentication (it is ensured in the tests of FDP_ACF) for each role that the TOE supports (e.g., User and Administrator).
2231	6.7 Class FMT: Security Management
2232	6.7.1 FMT_MOF.1 Management of security functions behavior
2233	(for O.ADMIN_ROLES)
2234	Hierarchical to: No other components.
2235	Dependencies: FMT_SMR.1 Security roles
2236	FMT_SMF.1 Specification of Management Functions
2237 2238	FMT_MOF.1.1 Refinement: The TSF shall restrict the ability to [<i>determine the behavior of, enable, disable, modify the behavior of</i>] the functions [<i>listed in Table 26</i>] to U.ADMIN.
2239	Assurance Activity:
2240	TSS:
2241 2242 2243	The evaluator shall check to ensure that the TSS contains a description of the management functions that the TOE provides as well as user roles that are permitted to manage the functions, which is consistent with the definition of the SFR.
2244 2245	The evaluator shall check to ensure that the TSS identifies interfaces to operate the management functions.
2246	Operational Guidance:
2247 2248	The evaluator shall check to ensure that the administrator guidance describes the operation methods for users of the given roles defined in the SFR to operate the management functions.
2249	Test:
2250	The evaluator shall also perform the following tests:

2251 2252 2253		1.	The evaluator shall check to ensure that users of the given roles defined in the SFR can operate the management functions in accordance with the operation methods specified in the administrator guidance.
2254		2.	The evaluator shall check to ensure that the operation results are appropriately reflected.
2255 2256		3.	The evaluator shall check to ensure that U.NORMAL is not permitted to operate the management functions.
2257	6.7.2	FMT_	MSA.1 Management of security attributes
2258	(fo	or O.A0	CESS_CONTROL and O.USER_AUTHORIZATION)
2259	Hi	erarch	cal to: No other components.
2260	De	epende	ncies: [FDP_ACC.1 Subset access control]
2261			FMT_SMR.1 Security roles
2262			FMT_SMF.1 Specification of Management Functions

- 2263 FMT_MSA.1.1 Refinement: The TSF shall enforce the User Data Access Control SFP to restrict the ability to 2264 [[perform operations specified in Table 25]] the security attributes [listed in Table 25] to [the roles identified in Table 25].
- 2265

Security Attribute(s)	Operation(s)	User Role
Document data attribute	No operation permitted	None
Document user list [when document data attributes are (+PRT), (+SCN), (+CPY), and (+FAXOUT)]	No operation permitted	None
Document user list [when document data attribute is (+DSR)]	Query, modify	MFP Administrator, applicable Normal User who created the document data
Document user list [when document data attribute is (+FAXIN)]	Query, modify	MFP Administrator

2266 Table 25 User Roles for Security Attributes

2267 **Assurance Activity:**

TSS: 2268

2269 The evaluator shall check to ensure that the TSS contains a description of possible operations for security attributes and given roles to those security attributes, which is consistent with the definition of the SFR. 2270

- 2271 **Operational Guidance:**
- 2272 The evaluator shall check to ensure that the administrator guidance contains a description of possible 2273 operations for security attributes and given roles to those security attributes, which is consistent with the definition of the SFR. 2274
- 2275 The evaluator shall check to ensure that the administrator guidance describes the timing of modified 2276 security attributes.
- 2277 Test:
- 2278 The evaluator shall also perform the following tests:

)) L	 The evaluator shall check to ensure that users of the given roles defined in the SFR can perform operations to the security attributes in accordance with the operation methods specified in the administrator guidance.
<u>2</u> 3	2. The evaluator shall check to ensure that the operation results are appropriately reflected as specified in the administrator guidance.
1 5	3. The evaluator shall check to ensure that a user that is not part of an authorized role defined in the SFR is not permitted to perform operations on the security attributes.
	6.7.3 FMT_MSA.3 Static attribute initialization
	(for O.ACCESS_CONTROL and O.USER_AUTHORIZATION)
	Hierarchical to: No other components.
	Dependencies: FMT_MSA.1 Management of security attributes
	FMT_SMR.1 Security roles
	FMT_MSA.3.1 Refinement: The TSF shall enforce the User Data Access Control SFP to provide [restrictive] default values for security attributes that are used to enforce the SFP.
	FMT_MSA.3.2 Refinement : The TSF shall allow the [U.ADMIN] to specify alternative initial values to override the default values when an object or information is created.
	Application note:
	FMT_MSA.3.2 applies only to security attributes whose default values can be overridden.
	Assurance Activity:
	TSS:
	The evaluator shall check to ensure that the TSS describes mechanisms to generate security attributes which have properties of default values, which are defined in the SFR.
	Test:
	If U.ADMIN is selected, then testing of this SFR is performed in the tests of FDP_ACF.1.
	6.7.4 FMT_MTD.1 Management of TSF data
	(for O.ACCESS CONTROL)
	Hierarchical to: No other components.
	Dependencies: FMT_SMR.1 Security roles
	FMT_SMF.1 Specification of Management Functions
	FMT_MTD.1.1 Refinement: The TSF shall restrict the ability to perform the specified operations on the

2309 specified TSF Data to the roles specified in Table 26 and Table 27.

Area	TSF Data	T y e	l n t e r f a c e (s)	Operation	Authorized role(s)
Access control	Document user list for stored document types +DSR and +FAXIN	D T S F P R O T	O peration Panel, Webbrows er	Modify	MFP Administrator

Area	TSF Data	T y e	l n t e r f a c e (s)	Operation	Authorized role(s)
	Default values of the document user list	D T S F P R O T	O p e r a t i o n P a n e l , W e b b r o w s e r	Modify	MFP Administrator

Area	TSF Data	T y e	l n t e r f a c e (s)	Operation	Authorized role(s)
	Available function list	D T S F P R O T	O peration Panel, Webbrows er	Modify	MFP Administrator
Audit function	Audit log	D T S F C O N F	e b r o w s e	Query, delete, export	MFP Administrator

Area	TSF Data	T y e	lnterface(s)	Operation	Authorized role(s)
	Audit transfer settings	D. TSF. PROT	O p e r a t i o n P a n e I , W e b b r o w s e r	Modify	MFP Administrator

Area	TSF Data	T y e	l n t e r f a c e (s)	Operation	Authorized role(s)
	Date settings (year/month/day), Time	D T S F P R O T	OperationPanel,Webbrowser	Modify	MFP Administrator
Identification and Authentication	Minimum character number of password	D T S F P R O T	O p e r a t i o n P a n e I	Modify	MFP Administrator

Area	TSF Data	T y e	l n t e r f a c e (s)	Operation	Authorized role(s)
	Password complexity setting	D T S F P R O T	O p e r a t i o n P a n e I	Modify	MFP Administrator
	Operation Panel auto logout time	D T S F P R O T	O p e r a t i o n P a n e I	Modify	MFP Administrator
	WIM auto logout time	D T S F P R O T	W e b r o w s e	Modify	MFP Administrator

Area	TSF Data	T y e	l n t e r f a c e (s)	Operation	Authorized role(s)
	Login user names of Normal Users	D. TSF. PROT	O p e r a t i o n P a n e l , W e b b r o w s e r	Create, modify, delete	MFP Administrator

Area	TSF Data	T y e	lnterface(s)	Operation	Authorized role(s)
	Login user name of MFP Supervisor	D T S F R O T	OperationPanel,Webbrowser	Modify	MFP Supervisor

Area	TSF Data	T y e	l n t e r f a c e (s)	Operation	Authorized role(s)
	Login user name of MFP Administrator	D T S F P R O T	O p e r a t i o n P a n e l , W e b b r o w s e r	Modify	MFP Administrator (Owner)

Area	TSF Data	T y e	l n t e r f a c e (s)	Operation	Authorized role(s)
	Login passwords of Normal Users	D T S F C O N F	O p e r a t i o n P a n e l , W e b b r o w s e r	Modify	MFP Administrator

Area	TSF Data	T y e	lnterface(s)	Operation	Authorized role(s)
	Login password of MFP Supervisor	D T S F C O N F	O p e r a t i o n P a n e l , W e b b r o w s e r	Modify	MFP Supervisor

Area	TSF Data	T y e	l n t e r f a c e (s)	Operation	Authorized role(s)
	Login password of MFP Administrator	D T S F C O N F	O peration Panel, Webbrows er	Modify	MFP Supervisor

Area	TSF Data	T y e	l n t e r f a c e (s)	Operation	Authorized role(s)
	Login password of MFP Administrator	D T S F C O N F	O p e r a t i o n P a n e l , W e b b r o w s e r	Modify	MFP Administrator (Owner)

Area	TSF Data	T y e	lnterface(s)	Operation	Authorized role(s)
	Login password of MFP Administrator	D T S F C O N F	O peration Panel, Webbrows er	Modify	MFP Administrator
	Number of Attempts before Lockout	D T S F P R O T	W e b r o w s e	Modify	MFP Administrator

Area	TSF Data	T Y P e	l n t e r f a c e (s)	Operation	Authorized role(s)
	Settings for Lockout Release Timer	D T S F P R O T	W e b r o w s e r	Modify	MFP Administrator
	Lockout time	D T S F P R O T	W e b r o w s e r	Modify	MFP Administrator

Area	TSF Data	T y e	lnterface(s)	Operation	Authorized role(s)
PSTN Fax-Line Separation	Stored Reception File User	D T S F P R O T	O peration Panel, Webbrows er	Modify	MFP Administrator
Stored Data Encryption	HDD cryptographic key	D T S F C O N F	O p e r a t i o n P a n e I	Create, delete	MFP Administrator

Area	TSF Data	T y e	l n t e r f a c e (s)	Operation	Authorized role(s)
Trusted communications	Network Settings	D T S F P R O T	OperationPanel,Webbrowser	Modify	MFP Administrator

Area	TSF Data	T y e	l n t e r f a c e (s)	Operation	Authorized role(s)
	Device Certificate	D T S F C O N F	O peration Panel, Webbrows er	Create, query, modify, delete	MFP Administrator
Trusted operations	TOE Software	D T S F P R O T	e b r o w s e	Modify	MFP Administrator

Area	TSF Data	T y e	l n t e r f a c e (s)	Operation	Authorized role(s)
Multiple areas	TOE configuration data	D T S F P R O T	W e b r o w s e r	Export, import	MFP Administrator

2310 Table 26 List of Administrator-only TSF Data, Operations, and Roles

Area	TSF Data	T y p e	Interface(s)	Operation	Authorized role(s)
	Document user list for stored document type +DSR	D T S F P R O T	Operation Panel, Web browser	Modify	MFP Administrator, Normal User (Owner) who stored the document
Access control	Available function list	D T S F P R O T	Web browser	Query	Normal User (Owner)

Area	TSF Data	T y p e	Interface(s)	Operation	Authorized role(s)
Identification and Authentication	Login passwords of Normal Users	D T S F C O N F	Operation Panel, Web browser	Modify	Normal User (Owner)

- 2311 Table 27 List of Additional TSF Data, Operations, and Roles
- Note for Evaluators: If a +PRT or +SCN document is stored in the document server, the act of storing is a +DSR
 job and the attribute of the stored document becomes +DSR.

Assurance Activity:

Test:

2324

- 2315 *Operational Guidance:*
- The evaluator shall check to ensure that the administrator guidance identifies the management operations and authorized roles consistent with the SFR.
- The evaluator shall check to ensure that the administrator guidance describes how the assignment of roles is managed.
- The evaluator shall check to ensure that the administrator guidance describes how security attributes are assigned and managed.
- The evaluator shall check to ensure that the administrator guidance describes how the security-related rules (e.g., access control rules, timeout, number of consecutive logon failures,) are configured.
- 2325 The evaluator shall perform the following tests:
- The evaluator shall check to ensure that users of the given roles defined in the SFR can perform
 operations to TSF data in accordance with the operation methods specified in the administrator
 guidance.
- The evaluator shall check to ensure that the operation results are appropriately reflected as
 specified in the administrator guidance.
- The evaluator shall check to ensure that no users other than users of the given roles defined in
 the SFR can perform operations to TSF data.
- 2333 6.7.5 FMT_SMF.1 Specification of Management Functions
- 2334 (for O.USER_AUTHORIZATION, O.ACCESS_CONTROL, and O.ADMIN_ROLES)
- 2335 Hierarchical to: No other components.

2336	Dependencies: No dependencies.
2337 2338	FMT_SMF.1.1: The TSF shall be capable of performing the following management functions: [management functions listed in Table 26].
2339	Application note:
2340 2341	Regarding "management functions provided by the TSF", the ST Author should consider management functions that support the security objectives of this protection profile.
2342 2343	The management functions should be restricted to the authorized identified role in FMT_MOF.1, FMT_MTD.1, FMT_MSA.1.
2344	The ST Author may identify cases where a security objective is fulfilled without explicit manageability.
2345	For example, the following management functions are categorized by security objectives:
2346	For O.USER_AUTHORIZATION, O.USER_I&A, O.ADMIN_ROLES, O.ACCESS_CONTROL:
2347	User management (e.g., add/change/remove local user)
2348	• Role management (e.g., assign/deassign role relationship with user)
2349	• Configuring identification and authentication (e.g., selecting between local and external I&A)
2350	• Configuring authorization and access controls (e.g., access control lists for TOE resources)
2351	Configuring communication with External IT Entities
2352	For O.UPDATE_VERIFICATION:
2353	Configuring software updates
2354	For O.COMMS_PROTECTION:
2355	Configuring network communications
2356	• Configuring the system or network time source
2357	For O.AUDIT:
2358	Configuring data transmission to audit server
2359	• Configuring the system or network time source
2360	Configuring internal audit log storage
2361	For O.STORAGE_ENCRYPTION, O.KEY_MATERIAL:
2362	• Configuring and invoking encryption of Field-Replaceable Nonvolatile Storage Devices
2363	(Optional) For O.IMAGE_OVERWRITE, O.PURGE DATA:
2364	Configuring and/or invoking image overwrite functions
2365	Configuring and/or invoking data purging functions

2366	Assurance Activity:
2367	TSS:
2368 2369	The evaluator shall check the TSS to ensure that the management functions are consistent with the assignment in the SFR.
2370	Operational Guidance:
2371 2372	The evaluator shall check the guidance documents to ensure that management functions are consistent with the assignment in the SFR, and that their operation is described.
2373	6.7.6 FMT_SMR.1 Security roles
2374	(for O.ACCESS_CONTROL, O.USER_AUTHORIZATION, and O.ADMIN_ROLES)
2375	Hierarchical to: No other components.
2376	Dependencies: FIA_UID.1 Timing of identification
2377	FMT_SMR.1.1 Refinement: The TSF shall maintain the roles U.ADMIN, U.NORMAL.
2378	FMT_SMR.1.2 The TSF shall be able to associate users with roles.
2379	Assurance Activity:
2380	TSS:
2381 2382	The evaluator shall check to ensure that the TSS contains a description of security related roles that the TOE maintains, which is consistent with the definition of the SFR.
2383	Test:
2384	As for tests of this SFR, it is performed in the tests of FMT_MOF.1, FMT_MSA.1, and FMT_MTD.1.
2385	6.8 Class FPR: Privacy
2386	There are no class FPR requirements.
2387	6.9 Class FPT: Protection of the TSF
2388	6.9.1 FPT_KYP_EXT.1 Extended: Protection of Key and Key Material
2389	(for O.KEY_MATERIAL)
2390	Hierarchical to: No other components.
2391	Dependencies: No dependencies.
2392	FPT_KYP_EXT.1.1 Refinement: The TSF shall not store plaintext keys that are part of the keychain specified by
2393	FCS_KYC_EXT.1 in any Field-Replaceable Nonvolatile Storage Device.
2394	Assurance Activity:
2395	KMD:
2396 2397	The evaluator shall examine the Key Management Description (KMD) for a description of the methods used to protect keys stored in nonvolatile memory.

- The evaluator shall verify the KMD to ensure it describes the storage location of all keys and the protection of all keys stored in nonvolatile memory.
- 2400 6.9.2 FPT_SKP_EXT.1 Extended: Protection of TSF Data
- 2401 (for O.COMMS_PROTECTION)
- 2402 Hierarchical to: No other components.
- 2403 Dependencies: No dependencies.
- 2404 **FPT_SKP_EXT.1.1** The TSF shall prevent reading of all pre-shared keys, symmetric keys, and private keys.

2405 *Application Note:*

- 2406The intent of the requirement is that an administrator is unable to read or view the identified keys (stored2407or ephemeral) through "normal" interfaces. While it is understood that the administrator could directly2408read memory to view these keys, doing so is not a trivial task and may require substantial work on the part
- 2409 of an administrator. Since the administrator is considered a trusted agent, it is assumed they would not
- 2410 engage in such an activity.

2411 Assurance Activity:

- 2412 TSS:
- 2413 The evaluator shall examine the TSS to determine that it details how any pre-shared keys, symmetric keys, 2414 and private keys are stored and that they are unable to be viewed through an interface designed 2415 specifically for that purpose, as outlined in the application note. If these values are not stored in plaintext, 2416 the TSS shall describe how they are protected/obscured.
- 2417 6.9.3 FPT_STM.1 Reliable time stamps
- 2418 (for O.AUDIT)
- 2419 Hierarchical to: No other components.
- 2420 Dependencies: No dependencies.
- 2421 **FPT_STM.1.1** The TSF shall be able to provide reliable time stamps.

2422 Application note:

2423The time may be set by a trusted administrator or by a network service (e.g., NTP) from a trusted External2424IT Entity.

2425 Assurance Activity:

- 2426 TSS:
- 2427 The evaluator shall check to ensure that the TSS describes mechanisms that provide reliable time stamps.
- 2428 Operational Guidance:
- 2429 The evaluator shall check to ensure that the guidance describes the method of setting the time.
- 2430 Test:
- 2431 The evaluator shall also perform the following tests:

- 24321. The evaluator shall check to ensure that the time is correctly set up in accordance with the2433guidance or external network services (e.g., NTP).
- 2434 2. The evaluator shall check to ensure that the time stamps are appropriately provided.
- 2435 6.9.4 FPT_TST_EXT.1 Extended: TSF testing
- 2436 (for O.TSF_SELF_TEST)
- 2437 Hierarchical to: No other components.
- 2438 Dependencies: No dependencies.
- FPT_TST_EXT.1.1 The TSF shall run a suite of self-tests during initial start-up (and power on) to demonstrate the
 correct operation of the TSF.

2441 *Application note:*

2442 Power-on self-tests may take place before the TSF is operational, in which case this SFR can be satisfied by
2443 verifying the TSF image by digital signature as specified in FCS_COP.1(b), or by hash specified in
2444 FCS_COP.1(c).

2445 **Assurance Activity:**

2446 TSS:

The evaluator shall examine the TSS to ensure that it details the self-tests that are run by the TSF on startup; this description should include an outline of what the tests are actually doing (e.g., rather than saying "memory is tested", a description similar to "memory is tested by writing a value to each memory location and reading it back to ensure it is identical to what was written" shall be used). The evaluator shall ensure that the TSS makes an argument that the tests are sufficient to demonstrate that the TSF is operating correctly.

- 2453 *Operational Guidance:*
- 2454The evaluator shall also ensure that the operational guidance describes the possible errors that may result2455from such tests, and actions the administrator should take in response; these possible errors shall2456correspond to those described in the TSS.

2457 6.9.5 FPT_TUD_EXT.1 Extended: Trusted Update

- 2458 (for O.UPDATE_VERIFICATION)
- 2459 Hierarchical to: No other components.
- 2460 Dependencies: [FCS_COP.1(b) Cryptographic Operation (for signature generation/verification), or
- 2461 FCS_COP.1(c) Cryptographic Operation (Hash Algorithm)].
- FPT_TUD_EXT.1.1 The TSF shall provide authorized administrators the ability to query the current version of the
 TOE firmware/software.
- FPT_TUD_EXT.1.2 The TSF shall provide authorized administrators the ability to initiate updates to TOE
 firmware/software.

FPT_TUD_EXT.1.3 The TSF shall provide a means to verify firmware/software updates to the TOE using a digital signature mechanism and [*no other functions*] prior to installing those updates.

cation note: PT TUD EXT.1.2 may be interpreted to allow an administrator to "pre-authorize" automatic updates,					
TTID EXT 1.2 may be interpreted to allow an administrator to "pro-authorize" automatic undates					
ovided that they are verified according to FPT_TUD_EXT.1.3.					
ne digital signature mechanism is specified in FCS_COP.1(b). The published hash is generated by one of e functions specified in FCS_COP.1(c). It is acceptable to implement both mechanisms.					
Assurance Activity:					
:					
ne evaluator shall check to ensure that the TSS contains a description of mechanisms that verify softward r update when performing updates, which is consistent with the definition of the SFR.					
ne evaluator shall check to ensure that the TSS identifies interfaces for administrators to obtain the Irrent version of the TOE as well as interfaces to perform updates.					
erational Guidance:					
ne evaluator shall check to ensure that the administrator guidance contains descriptions of the peration methods to obtain the TOE version as well as the operation methods to start update occssing, which are consistent with the description of the TSS.					
t:					
e evaluator shall also perform the following tests:					
The evaluator shall check to ensure the current version of the TOE can be appropriately obtained by means of the operation methods specified by the administrator guidance.					
The evaluator shall check to ensure that the verification of the data for updates of the TOE succeeds using authorized data for updates by means of the operation methods specified by the administrator guidance.					
The evaluator shall check to ensure that only administrators can implement the application for updates using authorized data for updates.					
The evaluator shall check to ensure that the updates are correctly performed by obtaining the curren version of the TOE after the normal updates finish.					
The evaluator shall check to ensure that the verification of the data for updates of the TOE fails using unauthorized data for updates by means of the operation methods specified by the administrator guidance. (The evaluator shall also check those cases where hash verification mechanism and digital signature verification mechanism fail.)					

2499 There are no class FRU requirements.

2500	6.11 Class FTA: TOE Access				
2501	6.11.1 FTA_SSL.3 TSF-initiated termination				
2502	(for O.USER_I&A)				
2503	Hierarchical to: No other components.				
2504	Dependencies: No dependencies.				
2505 2506 2507	FTA_SSL.3.1 The TSF shall terminate an interactive session after a [<i>lapse of Operation Panel auto logout time, lapse of WIM auto logout time, completion of document data reception from the printer driver, and completion of document data reception from the fax driver</i>].				
2508	Assurance Activity:				
2509	TSS:				
2510 2511	The evaluator shall check to ensure that the TSS describes the types of user sessions to be terminated (e.g., user sessions via operation panel or Web interfaces) after a specified period of user inactivity.				
2512	Operational Guidance:				
2513 2514	The evaluator shall check to ensure that the guidance describes the default time interval and, if it is settable, the method of setting the time intervals until the termination of the session.				
2515	Test:				
2516	The evaluator shall also perform the following tests:				
2517 2518	1. If it is settable, the evaluator shall check to ensure that the time until the termination of the session can be set up by the method of setting specified in the administrator guidance.				
2519	2. The evaluator shall check to ensure that the session terminates after the specified time interval.				
2520 2521	3. The evaluator shall perform the tests 1 and 2 described above for all the user sessions identified in the TSS.				
2522	6.12 Class FTP: Trusted Paths/Channels				
2523	6.12.1 FTP_ITC.1[IPsec] Inter-TSF trusted channel				
2524	(for O.COMMS_PROTECTION, O.AUDIT)				
2525	Hierarchical to: No other components.				
2526	Dependencies: [FCS_IPSEC_EXT.1 Extended: IPsec selected, or				
2527	FCS_TLS_EXT.1 Extended: TLS selected, or				
2528	FCS_SSH_EXT.1 Extended: SSH selected, or				
2529	FCS_HTTPS_EXT.1 Extended: HTTPS selected].				
2530 2531 2532	FTP_ITC.1.1[IPsec] Refinement : The TSF shall use [<i>IPsec</i>] to provide a trusted communication channel between itself and authorized IT entities supporting the following capabilities : [<i>LDAP, FTP, NTP, syslog, and SMTP</i>] that is logically distinct from other communication channels and provides assured identification of its end points and protection of the shannel data from disclosure and detection of medification of the shannel data.				
2533	protection of the channel data from disclosure and detection of modification of the channel data.				

- FTP_ITC.1.2[IPsec] Refinement: The TSF shall permit the TSF, or the authorized IT entities, to initiate
 communication via the trusted channel
- 2536 **FTP_ITC.1.3[IPsec] Refinement**: The TSF shall initiate communication via the trusted channel for
- 2537 [communication via the LAN of document data, function data, protected data, and confidential data].
- 2538 Application note:
- 2539The assignment in FTP_ITC.1.3 should address the confidentiality and/or integrity requirements for2540communication of User and TSF Data between the TOE and another IT entity. FTP_TRP.1 is intended to be2541used for interactive communication between the TOE and remote users.
- 2542 The intent of the above requirement is to use a cryptographic protocol to protect external communications 2543 with authorized IT entities that the TOE interacts with to perform its functions. Protection (by one of the 2544 listed protocols) is required at least for communications with the server that collects the audit information. 2545 If it communicates with an authentication server (e.q., RADIUS), then the ST author chooses 2546 "authentication server" in FTP ITC.1.1 and this connection must be protected by one of the listed 2547 protocols. If other authorized IT entities (e.g., NTP server) are protected, the ST author makes the 2548 appropriate assignments (for those entities) and selections (for the protocols that are used to protect 2549 those connections). After the ST author has made the selections, they are to select the detailed 2550 requirements in Appendix D.2 of HCD PP v1.0 corresponding to their protocol selection to put in the ST. To 2551 summarize, the connection to an external audit collection server is required to be protected by one of the 2552 listed protocols. If an External Authentication server is supported, then it is required to protect that 2553 connection with one of the listed protocols. For any other external server, external communications are not 2554 required to be protected, but if protection is claimed, then it must be protected with one of the identified 2555 protocols.
- 2556 While there are no requirements on the party initiating the communication, the ST author lists in the 2557 assignment for FTP_ITC.1.3 the services for which the TOE can initiate the communication with the 2558 authorized IT entity.
- 2559The requirement implies that not only are communications protected when they are initially established,2560but also on resumption after an outage. It may be the case that some part of the TOE setup involves2561manually setting up tunnels to protect other communication, and if after an outage the TOE attempts to2562re-establish the communication automatically with (the necessary) manual intervention, there may be a2563window created where an attacker might be able to gain critical information or compromise a connection.
- 2564 Assurance Activity:
- 2565 TSS:
- The evaluator shall examine the TSS to determine that, for all communications with authorized IT entities identified in the requirement, each communications mechanism is identified in terms of the allowed protocols for that IT entity. The evaluator shall also confirm that all protocols listed in the TSS are specified and included in the requirements in the ST. The evaluator shall confirm that the operational guidance contains instructions for establishing the allowed protocols with each authorized IT entity, and that it contains recovery instructions should a connection be unintentionally broken.
- 2572 Test:

aluator shall also perform the following tests: e evaluators shall ensure that communications using each protocol with each authorized IT entity is sted during the course of the evaluation, setting up the connections as described in the operational idance and ensuring that communication is successful. r each protocol that the TOE can initiate as defined in the requirement, the evaluator shall follow e operational guidance to ensure that in fact the communication channel can be initiated from the te. e evaluator shall ensure, for each communication channel with an authorized IT entity, the channel ta are not sent in plaintext. e evaluator shall ensure, for each protocol associated with each authorized IT entity tested during st 1, the connection is physically interrupted. The evaluator shall ensure that when physical nnectivity is restored, communications are appropriately protected. r assurance activities are associated with the specific protocols. TRP.1(a) Trusted path (for Administrators) DMMS_PROTECTION) nical to: No other components. encies: [FCS_IPSEC_EXT.1 Extended: IPsec selected, or FCS_TLS_EXT.1 Extended: TLS selected, or FCS_SSH_EXT.1 Extended: SSH selected, or FCS_MITPS_EXT.1 Extended: SSH selected, or FCS_HITPS_EXT.1 Extended: HITPS selected].
sted during the course of the evaluation, setting up the connections as described in the operational idance and ensuring that communication is successful. r each protocol that the TOE can initiate as defined in the requirement, the evaluator shall follow e operational guidance to ensure that in fact the communication channel can be initiated from the tree. e evaluator shall ensure, for each communication channel with an authorized IT entity, the channel ta are not sent in plaintext. e evaluator shall ensure, for each protocol associated with each authorized IT entity tested during st 1, the connection is physically interrupted. The evaluator shall ensure that when physical nnectivity is restored, communications are appropriately protected. r assurance activities are associated with the specific protocols. TRP.1(a) Trusted path (for Administrators) DMMS_PROTECTION) nical to: No other components. encies: [FCS_IPSEC_EXT.1 Extended: IPsec selected, or FCS_TLS_EXT.1 Extended: TLS selected, or FCS_SSH_EXT.1 Extended: SSH selected, or
e operational guidance to ensure that in fact the communication channel can be initiated from the bE. e evaluator shall ensure, for each communication channel with an authorized IT entity, the channel ta are not sent in plaintext. e evaluator shall ensure, for each protocol associated with each authorized IT entity tested during st 1, the connection is physically interrupted. The evaluator shall ensure that when physical nnectivity is restored, communications are appropriately protected. r assurance activities are associated with the specific protocols. TRP.1(a) Trusted path (for Administrators) OMMS_PROTECTION) nical to: No other components. encies: [FCS_IPSEC_EXT.1 Extended: IPsec selected, or FCS_TLS_EXT.1 Extended: TLS selected, or FCS_SSH_EXT.1 Extended: SSH selected, or
ta are not sent in plaintext. e evaluator shall ensure, for each protocol associated with each authorized IT entity tested during st 1, the connection is physically interrupted. The evaluator shall ensure that when physical nnectivity is restored, communications are appropriately protected. r assurance activities are associated with the specific protocols. TRP.1(a) Trusted path (for Administrators) OMMS_PROTECTION) nical to: No other components. encies: [FCS_IPSEC_EXT.1 Extended: IPsec selected, or FCS_TLS_EXT.1 Extended: TLS selected, or FCS_SSH_EXT.1 Extended: SSH selected, or
 St 1, the connection is physically interrupted. The evaluator shall ensure that when physical nectivity is restored, communications are appropriately protected. r assurance activities are associated with the specific protocols. TRP.1(a) Trusted path (for Administrators) DMMS_PROTECTION) nical to: No other components. encies: [FCS_IPSEC_EXT.1 Extended: IPsec selected, or FCS_TLS_EXT.1 Extended: TLS selected, or FCS_SH_EXT.1 Extended: SSH selected, or
TRP.1(a) Trusted path (for Administrators) OMMS_PROTECTION) nical to: No other components. encies: [FCS_IPSEC_EXT.1 Extended: IPsec selected, or FCS_TLS_EXT.1 Extended: TLS selected, or FCS_SSH_EXT.1 Extended: SSH selected, or
OMMS_PROTECTION) nical to: No other components. encies: [FCS_IPSEC_EXT.1 Extended: IPsec selected, or FCS_TLS_EXT.1 Extended: TLS selected, or FCS_SSH_EXT.1 Extended: SSH selected, or
 No other components. Encies: [FCS_IPSEC_EXT.1 Extended: IPsec selected, or FCS_TLS_EXT.1 Extended: TLS selected, or FCS_SSH_EXT.1 Extended: SSH selected, or
encies: [FCS_IPSEC_EXT.1 Extended: IPsec selected, or FCS_TLS_EXT.1 Extended: TLS selected, or FCS_SSH_EXT.1 Extended: SSH selected, or
FCS_TLS_EXT.1 Extended: TLS selected, or FCS_SSH_EXT.1 Extended: SSH selected, or
FCS_SSH_EXT.1 Extended: SSH selected, or
FCS_HTTPS_EXT.1 Extended: HTTPS selected].
(a) Refinement: The TSF shall use [<i>TLS/HTTPS</i>] to provide a trusted communication path between remote administrators that is logically distinct from other communication paths and provides lentification of its end points and protection of the communicated data from disclosure and of modification of the communicated data.
(a) Refinement: The TSF shall permit remote administrators to initiate communication via the ath
(a) Refinement: The TSF shall require the use of the trusted path for initial administrator ation and all remote administration actions.
on Note:
quirement ensures that authorized remote administrators initiate all communication with the TOE rusted path, and that all communications with the TOE by remote administrators is performed over oth. The data passed in this trusted communication path are encrypted as defined the protocol of in the first selection. The ST author chooses the mechanism or mechanisms supported by the TOE, en ensures the detailed requirements in Appendix D.2 of HCD PP v1.0 corresponding to their on are copied to the ST if not already present.

TSS:					
The evaluator shall examine the TSS to determine that the methods of remote TOE administration are indicated, along with how those communications are protected. The evaluator shall also confirm that all protocols listed in the TSS in support of TOE administration are consistent with those specified in the requirements in the ST.					
Operational Guidance:					
The evaluator shall confirm that the operational guidance contains instructions for establishing the remote administrative sessions for each supported method.					
Test:					
The evaluator shall also perform the following tests:					
 The evaluators shall ensure that communications using each specified (in the operational guidance) remote administration method is tested during the course of the evaluation, setting up the connections as described in the operational guidance and ensuring that communication is successful. 					
 For each method of remote administration supported, the evaluator shall follow the operational guidance to ensure that there is no available interface that can be used by a remote user to establish a remote administrative sessions without invoking the trusted path. 					
3. The evaluator shall ensure, for each method of remote administration, the channel data are not sent in plaintext.					
Further assurance activities are associated with the specific protocols.					
6.12.3 FTP_TRP.1(b) Trusted path (for Non-administrators)					
(for O.COMMS_PROTECTION)					
Hierarchical to: No other components.					
Dependencies: [FCS_IPSEC_EXT.1 Extended: IPsec selected, or					
FCS_TLS_EXT.1 Extended: TLS selected, or					
FCS_SSH_EXT.1 Extended: SSH selected, or					
FCS_HTTPS_EXT.1 Extended: HTTPS selected].					
FTP_TRP.1.1(b) Refinement: The TSF shall use [TLS/HTTPS] to provide a trusted communication path between itself and remote users that is logically distinct from other communication paths and provides assured identification of its end points and protection of the communicated data from disclosure and detection of modification of the communicated data.					
FTP_TRP.1.2(b) Refinement: The TSF shall permit [the TSF, remote users] to initiate communication via the trusted path					
FTP_TRP.1.3(b) Refinement: The TSF shall require the use of the trusted path for initial user authentication and all remote user actions.					
Application Note:					

2644 2645 2646 2647 2648 2649	This requirement ensures that authorized remote users initiate all communication with the TOE via a trusted path, and that all communications with the TOE by remote users is performed over this path. The data passed in this trusted communication path are encrypted as defined the protocol chosen in the first selection. The ST author chooses the mechanism or mechanisms supported by the TOE, and then ensures the detailed requirements in Appendix D.2 of HCD PP v1.0 corresponding to their selection are copied to the ST if not already present.
2650	Assurance Activity:
2651	TSS:
2652 2653	The evaluator shall examine the TSS to determine that the methods of remote TOE access for non- administrative users are indicated, along with how those communications are protected.
2654 2655	The evaluator shall also confirm that all protocols listed in the TSS in support of remote TOE access are consistent with those specified in the requirement, and are included in the requirements in the ST.
2656	Operational Guidance:
2657 2658	The evaluator shall confirm that the operational guidance contains instructions for establishing the remote user sessions for each supported method.
2659	Test:
2660	The evaluator shall also perform the following tests:
2661 2662 2663	 The evaluators shall ensure that communications using each specified (in the operational guidance) remote user access method is tested during the course of the evaluation, setting up the connections as described in the operational guidance and ensuring that communication is successful.
2664 2665 2666	2. For each method of remote access supported, the evaluator shall follow the operational guidance to ensure that there is no available interface that can be used by a remote user to establish a remote user session without invoking the trusted path.
2667 2668	3. The evaluator shall ensure, for each method of remote user access, the channel data are not sent in plaintext.
2669	Further assurance activities are associated with the specific protocols.
2670	

2670

2671 7 Security Assurance Requirements (APE_REQ)

- This section describes Security Assurance Requirements (SARs) in the evaluations performed by the evaluator based on the CC. These are all common to the Security Functional Requirements (SFRs) in Section 5. Assurance activities to the individual SFRs are described in their respective sections.
- After the ST has been approved for evaluation, the Common Criteria IT Security Evaluation Facilities (ITSEF) will obtain the TOE, necessary IT environment, and the TOE guidance documents. The assurance activities described in the ST (which will be refined by the ITSEF to be TOE-specific, either within the ST or in a separate document) will be performed by the ITSEF. Although these activities were performed under the control of the ITSEF, it is allowed to obtain supports from the developer as well. The results of these activities will be documented and presented (along with the administrative guidance used) for validation.
- For each assurance family, "Developer Notes" are provided on the developer action elements to clarify what, if any, additional documentation/activity needs to be provided by the developer.
- The TOE security assurance requirements specified in Table 28 provides evaluative activities required to address the threats identified in Section 0 of this PP.

Assurance Class	Assurance Components	Assurance Components Description
Development	ADV_FSP.1	Basic functional specification
Guidance Documents	AGD_OPE.1	Operational user guidance
	AGD_PRE.1	Preparative procedures
Life-cycle support	ALC_CMC.1	Labelling of the TOE
	ALC_CMS.1	TOE CM coverage
Tests	ATE_IND.1	Independent testing – Conformance
Vulnerability assessment	AVA_VAN.1	Vulnerability survey

²⁶⁸⁵ Table 28 TOE Security Assurance Requirements

2686 7.1 Class ASE: Security Target evaluation

- The ST is evaluated as per ASE activities defined in the CEM. In addition, there may be Assurance Activities
 specified within the PP that call necessary descriptions to be included in the TSS that are specific to the TOE
 technology type.
- Appendix E of HCD PP v1.0 provides a description of the information expected to be provided regarding the quality of entropy in the random bit generator.
- Given the criticality of the key management scheme, this PP requires the developer to provide a detailed
 description of their key management implementation. This information can be submitted as an appendix to the
 ST and marked proprietary, as this level of detailed information is not expected to be made publicly available.
 See Appendix F of HCD PP v1.0 for details on the expectation of the developer's Key Management Description.

2696 7.2 Class ADV: Development

For TOEs conforming to this PP, the information about the TOE is contained in the guidance documentation available to the end user as well as the TOE Summary Specification (TSS) portion of the ST. While it is not required that the TOE developer write the TSS, the TOE developer must concur with the description of the product that is contained in the TSS as it relates to the functional requirements. The Assurance Activities contained in Section 5 should provide the ST authors with sufficient information to determine the appropriate content for the TSS section.

2703 7.2.1 ADV_FSP.1 Basic functional specification

The functional specification describes the TSF Interfaces (TSFIs). At the level of assurance provided by this PP, it 2704 2705 is not necessary to have a formal or complete specification of these interfaces. Additionally, because TOEs 2706 conforming to this PP will necessarily have interfaces to the Operational Environment that are not directly 2707 invokable by TOE users (to include administrative users), at this assurance level there is little point specifying 2708 that such interfaces be described in and of themselves since only indirect testing of such interfaces may be 2709 possible. The activities for this family for this PP should focus on understanding the interfaces presented in the 2710 TSS in response to the functional requirements, and the interfaces presented in the AGD documentation. No 2711 additional "functional specification" document should be necessary to satisfy the assurance activities specified. 2712 The interfaces that need to be evaluated are characterized through the information needed to perform the 2713 assurance activities listed, rather than as an independent, abstract list.

Developer action elements:

ADV_FSP.1.1D The developer shall provide a functional specification.

ADV_FSP.1.2D The developer shall provide a tracing from the functional specification to the SFRs.
 Developer Note: The developer shall provide appropriate TSS description and guidance documents as the functional specification. The TSS description identifies TSFIs associated with each SFR in order to confirm the validity of interface design. The developer is required to provide a description at least at a confirmable level in which TSS description and contents of guidance documents are consistent with each other. In case of insufficient information for evaluation in TSS description and contents of guidance documents, additional documentation can be requested. For the SFRs that cannot be directly operated/confirmed from external interfaces, the developer may be requested to provide additional information.

Content and presentation elements:

- ADV_FSP.1.1C The functional specification shall describe the purpose and method of use for each SFRenforcing and SFR-supporting TSFI.
- ADV_FSP.1.2C The functional specification shall identify all parameters associated with each SFRenforcing and SFR-supporting TSFI.
- ADV_FSP.1.3C The functional specification shall provide rationale for the implicit categorization of interfaces as SFR-non-interfering.
- ADV_FSP.1.4C The tracing shall demonstrate that the SFRs trace to TSFIs in the functional specification.

Evaluator action elements:

- ADV_FSP.1.1E The evaluator shall confirm that the information provided meets all requirements for content and presentation of evidence.
- ADV_FSP.1.2E The evaluator shall determine that the functional specification is an accurate and complete instantiation of the SFRs.

Assurance activity:

- 2715 TSS:
- The evaluator shall confirm identifiable external interfaces from guidance documents and examine that
 TSS description identifies all the interfaces required for realizing SFR.
- The evaluator shall confirm identification information of the TSFI associated with the SFR described in the TSS and confirm the consistency with the description related to each interface.

- The evaluator shall check to ensure that the SFR defined in the ST is appropriately realized, based on identification information of the TSFI in the TSS description as well as on the information of purposes, methods of use, and parameters for each TSFI in the guidance documents
- 2723 The assurance activities specific to each SFR are described in Section 5 and the evaluator shall perform 2724 evaluations by adding to this assurance component.

2725 7.3 Class AGD: Guidance Documents

2726 The guidance documents will be provided with the developer's security target. Guidance must include a

2727 description of how the administrator verifies that the Operational Environment can fulfill its role for the security

- 2728 functionality. The documentation should be in an informal style and readable by an administrator.
- Guidance must be provided for every Operational Environment that the product supports as claimed in the ST.This guidance includes
- instructions to successfully install the TOE in that environment; and
- instructions to manage the security of the TOE as a product and as a component of the larger
 Operational environment.
- 2734 Guidance pertaining to particular security functionality is also provided; requirements on such guidance are 2735 contained in the assurance activities specified in Section 5.

2736 7.3.1 AGD_OPE.1 Operational user guidance

Developer action elements:

- AGD_OPE.1.1D The developer shall provide operational user guidance.
- Developer Note: The developer should review the assurance activities for this component to ascertain the specifics of the guidance that the evaluators will be checking for. This will provide the necessary information for the preparation of acceptable guidance.

Content and presentation elements:

- AGD_OPE.1.1C The operational user guidance shall describe, for each user role, the user-accessible functions and privileges that should be controlled in a secure processing environment, including appropriate warnings.
- AGD_OPE.1.2C The operational user guidance shall describe, for each user role, how to use the available interfaces provided by the TOE in a secure manner.
- AGD_OPE.1.3C The operational user guidance shall describe, for each user role, the available functions and interfaces, in particular all security parameters under the control of the user, indicating secure values as appropriate.
- AGD_OPE.1.4C The operational user guidance shall, for each user role, clearly present each type of security-relevant event relative to the user-accessible functions that need to be performed, including changing the security characteristics of entities under the control of the TSF.

RICOH IM C2000 / C2500 / C3000 / C3500 / C4500 / C5500 / C6000, version JE-1.00-H imagine. change. Security Target, 1.0

- AGD_OPE.1.5C The operational user guidance shall identify all possible modes of operation of the TOE (including operation following failure or operational error), their consequences, and implications for maintaining secure operation.
- AGD_OPE.1.6C The operational user guidance shall, for each user role, describe the security measures to be followed in order to fulfill the security objectives for the operational environment as described in the ST.
- AGD_OPE.1.7C The operational user guidance shall be clear and reasonable.

Evaluator action elements:

AGD_OPE.1.1E The evaluator shall confirm that the information provided meets all requirements for content and presentation of evidence.

2737 Assurance activity:

- 2738 Operational Guidance:
- The contents of operational guidance are confirmed by the assurance activities in Section 5 and the TOE evaluation in accordance with the CEM.
- 2741 The evaluator shall check to ensure that the following guidance is provided:
- Procedures for administrators to confirm that the TOE returns to its evaluation configuration after the
 transition from the maintenance mode to the normal Operational Environment.

2744 Application note:

2745 During evaluation, the TOE returns to its evaluation configuration. In the field, the TOE may return to the 2746 configuration that was in force prior to entering maintenance mode.

2747 7.3.2 AGD_PRE.1 Preparative procedures

Developer action elements:

- AGD_PRE.1.1D The developer shall provide the TOE, including its preparative procedures.
- Developer Note: As with the operational guidance, the developer should look to the assurance activities to determine the required content with respect to preparative procedures.

Content and presentation elements:

- AGD_PRE.1.1C The preparative procedures shall describe all the steps necessary for secure acceptance of the delivered TOE in accordance with the developer's delivery procedures.
- AGD_PRE.1.2C The preparative procedures shall describe all the steps necessary for secure installation of the TOE and for the secure preparation of the operational environment in accordance with the security objectives for the operational environment as described in the ST.

Evaluator action elements:

- AGD_PRE.1.1E The evaluator shall confirm that the information provided meets all requirements for content and presentation of evidence.
- AGD_PRE.1.2E The evaluator shall apply the preparative procedures to confirm that the TOE can be prepared securely for operation.

2748 7.4 Class ALC: Life-cycle Support

- 2749 At the assurance level provided for TOEs conformant to this PP, life-cycle support is limited to end-user-visible
- aspects of the life-cycle, rather than an examination of the TOE vendor's development and configuration
- 2751 management process. This is not meant to diminish the critical role that a developer's practices play in
- 2752 contributing to the overall trustworthiness of a product; rather, it's a reflection on the information to be made
- available for evaluation at this assurance level.

2754 7.4.1 ALC_CMC.1 Labelling of the TOE

- 2755 This component is targeted at identifying the TOE such that it can be distinguished from other products or
- version from the same vendor and can be easily specified when being procured by an end user.

Developer action elements:

ALC_CMC.1.1D The developer shall provide the TOE and a reference for the TOE.

Content and presentation elements:

ALC_CMC.1.1C The TOE shall be labeled with its unique reference.

Evaluator action elements:

ALC_CMC.1.1E The evaluator *shall confirm* that the information provided meets all requirements for content and presentation of evidence.

2757 Assurance activity:

- 2758 Operational Guidance:
- 2759The evaluator shall check the ST to ensure that it contains an identifier (such as a product name/version2760number) that specifically identifies the version that meets the requirements of the ST. The evaluator shall
- ensure that this identifier is sufficient for an acquisition entity to use in procuring the TOE (including the
- appropriate administrative guidance) as specified in the ST. Further, the evaluator shall check the AGD
- 2763 guidance and TOE samples received for testing to ensure that the version number is consistent with that
- in the ST. If the vendor maintains a web site advertising the TOE, the evaluator shall examine the
- information on the web site to ensure that the information in the ST is sufficient to distinguish theproduct.

2767 7.4.2 ALC_CMS.1 TOE CM coverage

2768 Given the scope of the TOE and its associated evaluation evidence requirements, this component's assurance 2769 activities are covered by the assurance activities listed for ALC_CMC.1.

Developer action elements:

ALC_CMS.1.1D The developer shall provide a configuration list for the TOE.

Content and presentation elements:

- ALC_CMS.1.1C The configuration list shall include the following: the TOE itself; and the evaluation evidence required by the SARs.
- ALC_CMS.1.2C The configuration list shall uniquely identify the configuration items.

Evaluator action elements:

ALC_CMS.1.1E The evaluator *shall confirm* that the information provided meets all requirements for content and presentation of evidence.

2770 Assurance activity:

2771 *Operational Guidance:*

- 2772 The "evaluation evidence required by the SARs" in this PP is limited to the information in the ST coupled
- with the guidance provided to administrators and users under the AGD requirements. By ensuring that
- 2774 the TOE is specifically identified and that this identification is consistent in the ST and in the AGD guidance
- (as done in the assurance activity for ALC_CMC.1), the evaluator implicitly confirms the informationrequired by this component.
- **2777** 7.5 Class ATE: Tests
- Testing is specified for functional aspects of the system as well as aspects that take advantage of design or implementation weaknesses. The former is done through ATE_IND family, while the latter is through the AVA_VAN family. At the assurance level specified in this PP, testing is based on advertised functionality and interfaces as constrained by the availability of design information presented in the TSS. One of the primary outputs of the evaluation process is the test report as specified in the following requirements.

2783 7.5.1 ATE_IND.1 Independent testing - Conformance

- 2784 Testing is performed to confirm the functionality described in the TSS as well as the administrative (including
- 2785 configuration and operation) documentation provided. The focus of the testing is to confirm that the
- 2786 requirements specified in Section 5 are being met, although some additional testing is specified for SARs in
- 2787 Section 7. The Assurance Activities identify the minimum testing activities associated with these components.
- 2788 The evaluator produces a test report documenting the plan for and results of testing, as well as coverage
- arguments focused on the product models combinations that are claiming conformance to this PP.

Developer action elements:

ATE_IND.1.1D The developer shall provide the TOE for testing.

Content and presentation elements:

ATE_IND.1.1C The TOE shall be suitable for testing.

Evaluator action elements:

- ATE_IND.1.1E The evaluator shall confirm that the information provided meets all requirements for content and presentation of evidence.
- ATE_IND.1.2E The evaluator shall test a subset of the TSF to confirm that the TSF operates as specified.

2790 Assurance activity:

- 2791 Test:
- The evaluator shall prepare a test plan and report documenting the testing aspects of the system. The test plan covers all of the testing actions contained in the body of this PP's Assurance Activities. While it is not necessary to have one test case per test listed in an Assurance Activity, the evaluators must document in the test plan that each applicable testing requirement in the ST is covered.
- The Test Plan identifies the product models to be tested, and for those product models not included in the test plan but included in the ST, the test plan provides a justification for not testing the models. This justification must address the differences between the tested models and the untested models, and make an argument that the differences do not affect the testing to be performed. It is not sufficient to merely assert that the differences have no affect; rationale must be provided. In case the ST describes multiple models (product names) in particular, the evaluator shall consider the differences in language

- specification as well as the influences, in which functions except security functions such as a printing
 function, may affect security functions when creating this justification. If all product models claimed in the
 ST are tested, then no rationale is necessary.
- 2805The test plan describes the composition of each product model to be tested, and any setup that is2806necessary beyond what is contained in the AGD documentation. It should be noted that the evaluators2807are expected to follow the AGD documentation for installation and setup of each model either as part of a2808test or as a standard pre-test condition. This may include special test drivers or tools. For each driver or2809tool, an argument (not just an assertion) is provided that the driver or tool will not adversely affect the2810performance of the functionality by the TOE.
- The test plan identifies high-level test objectives as well as the test procedures to be followed to achieve those objectives. These procedures include the goal of the particular procedure, the test steps used to achieve the goal, and the expected results. The test report (which could just be an annotated version of the test plan) details the activities that took place when the test procedures were executed, and includes the actual results of the tests. This shall be a cumulative account, so if there was a test run that resulted in a failure; a fix installed; and then a successful re-run of the test, the report would show a "fail" and "pass" result (and the supporting details), and not just the "pass" result.

2818 7.6 Class AVA: Vulnerability Assessment

For the first generation of this protection profile, the evaluation lab is expected to survey open sources to
discover what vulnerabilities have been discovered in these types of products. In most cases, these
vulnerabilities will require sophistication beyond that of a basic attacker. Until penetration tools are created and
uniformly distributed to the evaluation labs, evaluators will not be expected to test for these vulnerabilities in
the TOE. The labs will be expected to comment on the likelihood of these vulnerabilities given the
documentation provided by the vendor. This information will be used in the development of penetration testing
tools and for the development of future protection profiles.

Developer action elements:

AVA_VAN.1.1D The developer shall provide the TOE for testing.

Content and presentation elements:

AVA_VAN.1.1C The TOE shall be suitable for testing.

Evaluator action elements:

- AVA_VAN.1.1E The evaluator shall confirm that the information provided meets all requirements for content and presentation of evidence.
- AVA_VAN.1.2E The evaluator shall perform a search of public domain sources to identify potential vulnerabilities in the TOE.
- AVA_VAN.1.3E The evaluator shall conduct penetration testing, based on the identified potential vulnerabilities, to determine that the TOE is resistant to attacks performed by an attacker possessing basic attack potential.

2826 Assurance activity:

2827 Test:

2828	As with ATE_IND, the evaluator shall generate a report to document their findings with respect to this
2829	requirement. This report could physically be part of the overall test report mentioned in ATE_IND, or a

- separate document. The evaluator performs a search of public information to determine the
 vulnerabilities that have been found in printing devices and the implemented communication protocols in
 general, as well as those that pertain to the particular TOE. The evaluator documents the sources
 consulted and the vulnerabilities found in the report.
- For each vulnerability found, the evaluator either provides a rationale with respect to its non-applicability, or the evaluator formulates a test (using the guidelines provided in ATE_IND) to confirm the vulnerability, if suitable. Suitability is determined by assessing the attack vector needed to take advantage of the vulnerability.
- For example, if the vulnerability can be detected by pressing a key combination on boot-up, for example,
 a test would be suitable at the assurance level of this PP. If exploiting the vulnerability requires an
 electron microscope and liquid nitrogen, for instance, then a test would not be suitable and an
 appropriate justification would be formulated.

2842 7.7 Security Assurance Requirements rationale

- 2843 The rationale for choosing these security assurance requirements is that they define a minimum security
- 2844 baseline that is based on the anticipated threat level of the attacker, the security of the Operational
- 2845 Environment in which the TOE is deployed, and the relative value of the TOE itself. The assurance activities
- throughout the PP are used to provide tailored guidance on the specific expectations for completing the security
- 2847 assurance requirements.

- **2848** 8 TOE Summary Specification (ASE_TSS)
- 2849 This section provides a summary specification for each TOE security function. The security functions are 2850 described for each corresponding security functional requirement.
- **2851** 8.1 Identification and Authentication, Use-of-Feature Authorization (TSF FIA)
- The Identification and Authentication Function verifies that users are authorized to operate the TOE and access the TOE's protected information.

2854 8.1.1 FIA_UAU.1 and FIA_UID.1

2855 The TOE identifies and authenticates a user by checking credentials entered by the user.

- User credentials are checked against user authentication data stored in the TOE, or against an external networkauthentication service (LDAP).
- 2858 Users can be identified and authenticated through several interfaces:
- Locally, manually entering a username and password using the Operation Panel.
- Remotely, manually entering credentials using a client computer's web browser to access the Web
 Image Monitor (WIM).
- Remotely, using a client computer's print driver or fax driver which has been configured to submit
 credentials on behalf of the user.
- 2864 When users are identified and authenticated via remote interfaces, their credentials are protected in transit 2865 using trusted paths.
- 2866 Certain functions may be performed without user identification and authentication:
- Viewing user job lists, WIM Help, system status, the counter and information of inquiries, repair request
 notifications, and eco information of system.
 - Creation of fax reception jobs.
 - Creation of print jobs.

2871 8.1.2 FIA_PMG_EXT.1

For authentication within the TOE, login passwords for users can be registered only if these passwords meet the conditions specified by the selections in FIA_PMG_EXT.1.

2874 8.1.3 FIA_UAU.7

2869

2870

2875 When users enter their passwords using the Operation Panel or using WIM from the client computer, the TOE 2876 displays a sequence of dummy characters whose length is the same as that of the entered password.

2877 8.1.4 FIA_AFL.1

- The TOE counts consecutive login failures for a given login name and locks out that user until the lockout is released. The TOE can lock out any user.
- Authentication events that are subject to lockout are listed with the SFR FIA_AFL.1.1 in Table 22, and the actions to release lockout are listed with the SFR FIA_AFL.1.2 in Table 23.

2882 8.1.5 FIA_USB.1 and FIA_ATD.1

After successful identification and authentication, users are authorized to perform functions according to the user role (Normal User, MFP Administrator, or MFP Supervisor) that is associated with their user registration. The user security attributes associated with each role are:

- 2886 Login User Name
- User Role
- Available Functions List

The User Role assigned to the user at login is maintained until the user is logged out. If user identification and authentication fails, use of the TOE is denied according to FIA_UAU.1 and FIA_UID.1.

An Available Functions List is associated with each Normal User. It lists the basic hardcopy functions that the user is permitted to perform.

2893 8.1.6 FTA_SSL.3

- 2894 User sessions are terminated according to the type of user session:
- Operation Panel: the user is logged out of the TOE when inactivity reaches the Operation Panel auto logout time
 (settable from 10 to 999 seconds).
- WIM: the user is logged out of the TOE when inactivity reaches the WIM auto logout time (settable from 3 to 60 minutes).
- 2899 Printer driver: the user is logged out of the TOE immediately after receiving the print data from the printer2900 driver.
- Fax driver: the user is logged out of the TOE immediately after receiving the transmission information from thefax driver.
- 2903 Network login: the user is logged out of the TOE when inactivity reaches the Operation Panel auto logout time2904 (settable from 10 to 999 seconds).

2905 8.2 Access Control (TSF_FDP)

The Access Control Function permits authorized TOE users to operate document data and user jobs inaccordance with the privileges allowed by their user role.

2908 8.2.1 FDP_ACC.1 and FDP_ACF.1

- 2909 The TOE controls user operations for document data and user jobs as specified in Table 20 and Table 21.
- **2910** *8.2.1.1 Access control rule on document data*
- 2911 The TOE provides users with the ability to perform operations on document data that are stored in the TOE.
- 2912 Normal Users are permitted to operate on document data if the ID of the user corresponds to the Document
- 2913 User List for that document (i.e., the user is the "Job Owner"). A Normal User is not permitted to operate on
- 2914 document data for which it is not the Job Owner. The privileges that allow users to edit the Document User List
- are described in section 8.5.
- As described in Table 29, a Normal User who is a Job Owner may print, download to client computers, send by fax, send by e-mail as attachments, and delete stored documents, using the Operation Panel or a web browser.

- 2918 The TOE allows only the Job Owner to view and delete the document data handled as a user job while Copy
- 2919 Function, Printer Function, Scanner Function, Fax Function, or Document Server Function is being used.
- 2920 While no interface to change job owners is provided, an interface to cancel user jobs is provided. If a user job is
- 2921 cancelled, any document the cancelled job operates will be deleted.

Function	User interface	Type of document	Operations permitted for authorized users
Printer	Operation Panel	+PRT	Print Delete
Printer	Web browser	+PRT	Print Delete
Scanner	Operation Panel	+SCN	E-mail transmission
Fax	Operation Panel	+FAXIN	Print Delete
Fax	Web browser	+FAXIN	Print Download Delete (Operations above are permitted only if Normal Users are authorized to use Document Server Function)
Document Server	Operation Panel	+DSR	Print Delete
Document Server	Operation Panel	+FAXOUT	Print Delete
Document Server	Web browser	+DSR	Print Delete
Document Server	Web browser	+FAXOUT	Fax transmission Download Print Delete (Fax transmission is permitted for Normal Users who are authorized to use Fax Function)

- 2922 Table 29 Stored Documents Access Control Rules for Normal Users
- 2923 MFP Administrators are not permitted to print, download, or send stored documents. MFP Administrators may 2924 delete stored documents, using the Operation Panel, web browser, or indirectly by cancelling a job.
- 2925 The MFP Supervisor is not permitted to perform any document operations.

2926 *8.2.1.2 Access control rule on user jobs*

- 2927 The TOE displays on the Operation Panel a menu to cancel a user job only if the user who logs in from the
- 2928 Operation Panel is a Job Owner or MFP Administrator and a cancellation of a user job is attempted by the Job 2929 Owner or an MFP Administrator. Other users are not allowed to operate user jobs.
- When a user job is cancelled, any documents operated by the cancelled job will be deleted. However, if the document data operated by the cancelled user job is a stored document, the data will not be deleted and
- 2932 remain stored in the TOE.

2933 8.3 Stored Data Encryption (TSF_FCS)

2934 The Stored Data Protection Function encrypts data on the HDD and in NVRAM.

2935 8.3.1 FCS_KYC_EXT.1, FPT_KYP_EXT.1, and FCS_COP.1(f)

- 2936 The keychain for encrypting field-replaceable non-volatile storage devices begins with a common Root
- 2937 Encryption Key (REK). The plaintext REK is stored in a hardware security module, Ic Key.
- 2938 The REK is used to encrypt and decrypt a Key Encryption Key (KEK). The KEK is used to encrypt and decrypt
- 2939 Device Encryption Keys (DEKs) for the HDD and NVRAM. All such operations use 256-bit AES keys to protect 256bit AES data another target devices
- 2940 bit AES data encryption on the target devices.

Кеу	En/decrypts	Algorithm	Length	SFR	Validation
Root Encryption Key (REK)	Key Encryption Key	AES CBC	256	FCS_COP.1(f)	CAVP AES #5364
Key Encryption Key (KEK)	HDD Key	AES CBC	256	FCS_COP.1(f)	CAVP AES #5364
	NVRAM Key				
	DevCert Key				

- 2941 Table 30 Keychain encryption
- Additional details about the keychain and device encryption are provided in the Key Management Description.

2943 8.3.2 FCS_CKM.1(b)[DIM], FCS_CKM.1(b)[DAR], and FCS_RBG_EXT.1

- 2944 The REK, KEK, HDD Key, and NVRAM Key, are created using a software-based DRBG that has been seeded by a
- third-party hardware-based TRNG and DRBG.

RNG	Method	Standard	Validation
Hardware TRNG	True RNG + DRBG	AIS31 Class 2	CC #ANSSI-CC-2012/84
Software DRBG	Hash_DRBG_SHA256	SP 800-90A	CAVP HMAC #3552
			CAVP SHS #4306
			CAVP DRBG #2075

- 2946 Table 31 Random Number Sources
- Additional details about key creation, the TRNG, and the DRBG, are provided in the Key Management
- 2948 Description and Entropy Description documents.

2949 8.3.3 FCS_CKM.4 and FCS_CKM_EXT.4

2950 Key destruction details are provided in the Key Management Description.

2951 8.3.4 FDP_DSK_EXT.1 and FCS_COP.1(d)

- 2952 Two field-replaceable non-volatile storage devices employ encryption: the HDD, and NVRAM.
- 2953 The entire HDD is encrypted. All HDD data is encrypted with AES 256 CBC encryption by a hardware component,
- Ic Ctrl. HDD encryption is enabled and initialized in the evaluated configuration, as described in the Notes for
 Administrators guidance document.
- Partition 3 of NVRAM is encrypted a software component, LPUX NVRAM Encryption Driver, with AES 256-bit
 encryption. It is enabled and initialized during manufacturing and cannot be disabled. Other partitions of
- 2958 NVRAM do not contain confidential User or TSF Data.
- 2959 The following algorithms are used:

Function	SFR	Algorithm	Validation
HDD encryption	FCS_COP.1(d)	AES 256 CBC	AES #3921
NVRAM encryption	FCS_COP.1(d)	AES 256 CBC	AES #4560
T 1 1 22 CL			

2960 Table 32 Storage encryption cryptographic functions

- 2961 Keychain, key management, and other details are provided in the Key Management Description.
- 2962 8.4 Trusted Communications (TSF_FTP)
- The Trusted Communications Function provides trusted paths for communications between the TOE and remote users / external IT entities.

2965 8.4.1 FTP_TRP.1 (a), FTP_TRP.1 (b), FCS_HTTPS_EXT.1, and FCS_TLS_EXT.1

- 2966 The TOE employs TLS 1.2 to protect communications between the TOE and remote users' client computers
- 2967 (print drivers, fax drivers, and WIM HTTPS sessions).

2968 The TOE supports these ciphersuites:

- 2969 TLS_DHE_RSA_WITH_AES_128_CBC_SHA
- 2970 TLS_DHE_RSA_WITH_AES_256_CBC_SHA
- 2971 TLS_DHE_RSA_WITH_AES_128_CBC_ SHA256
- 2972 TLS_DHE_RSA_WITH_AES_256_CBC_ SHA256
- 2973 TLS_ECDHE_RSA_WITH_AES_128_CBC_SHA256
- TLS_ECDHE_RSA_WITH_AES_256_CBC_SHA384
- 2975 TLS_ECDHE_RSA_WITH_AES_128_GCM_SHA256
- 2976 TLS_ECDHE_RSA_WITH_AES_256_GCM_SHA384

2977 8.4.2 FCS_CKM.1 (a), FCS_RBG_EXT.1, FCS_COP.1 (a), FCS_COP.1(b)[DIM], FCS_COP.1(c) , and 2978 FCS_COP.1(g)

2979 The TOE generates a self-signed Device Certificate according to FCS_CKM.1(a). Administrators may import a 2980 Device Certificate that is generated outside of the TOE.

To establish a session key for TLS communications, the TOE employs a Diffie-Hellman-based key establishment scheme conforming to NIST SP 800-56A, and a Hash DRBG. The session key is used to encrypt communications with AES 128 or AES 256 CBC:

Function	SFR	Algorithm	Validation
Кеу	FCS_CKM.1(a)	DSA KeyGen 186-4	DSA #1385
establishment	FCS_COP.1(b)[DIM]	KAS-FFC	Comp #1826
	FCS_COP.1(c)		
Random	FCS_RBG_EXT.1	Hash_DRBG_SHA256	HMAC #3552
number			DRBG #2075
generation			SHS #4306
Encryption /	FCS_COP.1(a)	AES 128 CBC	AES #5364
decryption		AES 256 CBC	

- 2984 Table 33 TLS/HTTPS cryptographic functions
- Per IG D.8, Scenario 6 non-approved primitive only, a partial DH key agreement scheme is allowed in an
 approved FIPS mode of operation. No keys are established into the module using DH. Key establishment
- 2987 methodology provides 112 bits of encryption strength.

2988 8.4.3 FPT_SKP_EXT.1, FCS_CKM.4 and FCS_CKM_EXT.4

All pre-shared keys, symmetric keys, and private keys are protected in storage and are not accessible to any user

- 2990 through TOE interfaces. A root encryption key is securely stored in IcKey (a Trusted Platform Module). No other
- 2991 plaintext keys are stored in non-volatile storage. The root encryption key is used to decrypt a key encryption key

RICOH IM C2000 / C2500 / C3000 / C3500 / C4500 / C5500 / C6000, version JE-1.00-H imagine. change. Security Target, 1.0

which is used to decrypt symmetric keys for encrypted storage and the Device Certificate. The IPsec PSK isstored in an encrypted partition of NVRAM. Key destruction is described in the Key Management Description.

2994 8.4.4 FCS_ITC.1[IPsec], FCS_IPSEC_EXT.1, FIA_PSK_EXT.1, and FCS_COP.1(g)

- The TOE employs IPsec to protect communications between the TOE and external IT entities in the operational environment. In the evaluated configuration, it is used for communications with LDAP, syslog, NTP, SMTP, and FTP servers.
- 2998 IPsec is operated in transport mode, as set by the administrator.
- 2999 IPsec supports automatic key exchange or automatic key exchange by IKEv1.
- In Phase 1, peer authentication supports two types of authentication: pre-shared key authentication and digitalcertificate authentication.
- The pre-shared key can be any length from 1 to 32 characters, and composed of any combination of upper and lower case letters, numbers, and special characters (that include: "!", "@", "#", "\$", "%", "^", "&", "*", "(", and ")").
- An administrator can select whether to use main mode or aggressive mode. In the evaluated configuration, only main mode is used.
- 3007 In IKEv1, supported DH groups are 1,2 and 14. The value set by the administrator is used.
- 3008 IKEv1 key lifetimes can be set by the administrator, from 300 seconds to 172,800 seconds. In the evaluated
 3009 configuration, Phase 1 key lifetime is set to 86,400 seconds (24 hours), and Phase 2 lifetime is set to 28,800
 3010 seconds (8 hours).
- 3011 As an SPD, four individual entries and one default entry can be set by an administrator. Beginning with the first
- 3012 entry the packet is compared, and if it matches the entry, IPsec communication is performed. If the packet does
- 3013 not match the first entry, subsequent entries are tested until there is a match. If no entries match the packet,
- 3014 the default entry will be compared, and if it does not match, the packet is discarded.
- 3015 The TOE supports these cryptographic algorithms:

Function	SFR	Algorithm	Validation
IKEv1	FCS_CKM.1(a)	RSA 186-4	RSA #2869
	FCS_COP.1(a)	AES 128 CBC	AES #5364
	FCS_COP.1(b)[DIM]	AES 256 CBCHMAC-SHA256	HMAC #3552
	FCS_COP.1(g)	HMAC-SHA384	SHS #4306
	FCS_RBG_EXT.1	HMAC-SHA512	
ESP	FCS_COP.1(a)	AES 128 CBC	AES #5315
	FCS_COP.1(b)[DIM]	AES 256 CBC	HMAC #3515
	FCS_COP.1(g)	HMAC-SHA256	SHS #4269
	FCS_RBG_EXT.1	HMAC-SHA384	
		HMAC-SHA512	

3016 *Table 34 IPsec cryptographic functions*

3017 8.5 Administrative Roles (TSF_FMT)

- 3018 The Security Management Function consists of functions to 1) control operations for TSF data, 2) maintain user
- roles assigned to Normal Users, MFP Administrator, or MFP Supervisor to operate the Security Management
 Function, and 3) set appropriate default values to security attributes, all of which accord with user role privileges
 or user privileges that are assigned to Normal Users, MFP Administrator, or MFP Supervisor.

3022 8.5.1 FMT_SMR.1

The TOE maintains U.NORMAL and U.ADMIN roles as described in Table 6. Normal Users are permitted to use document processing functions TOE and access their own data. Administrators do not initiate document processing jobs: the sub-role MFP Administrator can manage Normal Users' jobs and data and configures the TOE, and the sub-role MFP Supervisor sets MFP Administrators' passwords.

3027 8.5.2 FMT_SMF.1, FMT_MOF.1, and FMT_MTD.1

The TOE provides management functions listed in Table 26 and the TOE restricts operations on TSF Data according to the rules described in Table 26.

3030 8.5.3 FMT_MSA.1 and FMT_MSA.3

3031 The TOE restricts operations on security attributes according to the rules described in Table 25.

The TOE sets default values for objects/subjects according to the rules described in Table 35 when those objects/subjects are generated.

Objects	Security attributes	Default values
Document data	Document data attribute	 +PRT: Documents printed from the client computer with direct print, locked print, hold print, and sample print. +SCN: Documents sent by e-mail as attachments from the MFP. +CPY: Documents copied using the MFP. +FAXOUT: Documents sent by fax from the MFP or client computer. +FAXIN: Documents received from a telephone line. +DSR: Documents stored in the TOE by using Copy Function, Scanner Function, Document Server Function and Fax Data Storage Function. Documents printed using Document Server printing or stored print from the client computer.
Document data (stored document types are Document Server document, scanner document and fax transmission document)	Document user list	Default values of a document user list assigned to a Normal User who created the document data.
Document data (stored document type is printer document)	Document user list	Login user name of a Normal User who stored the document data.
Document data (stored document type is fax reception document)	Document user list	Login user name of a Normal User included in the Stored Reception File User list.

Objects	Security attributes	Default values
User jobs	Login user name of Normal User	Login user name of a Normal User who newly creates a user job.
Each MFP application (Copy Function, Printer Function, Scanner Function, Document Server Function and Fax Function)	Function type	The values specified for each function type is as follows: For Copy Function, values to identify Copy Function. For Document Server Function, values to identify Document Server Function. For Printer Function, values to identify Printer Function. For Scanner Function, values to identify Scanner Function. For Fax Function, values to identify Fax Function.

3034 Table 35 List of Static Initialization for Security Attributes of Document Access Control SFP

3035 The attributes which may be overridden are restricted to U.ADMIN, as described in Table 36

	Object	Attribute	Role that can override default value
	Document data when attribute is +DSR or +FAXIN	Document user list	MFP Administrator
3036	Table 36 Roles allowed to override default values		

3037 8.6 Audit Function (TSF_FAU)

- 3038 The Audit Function is to generate the audit log of TOE use and security-relevant events (hereafter, "audit
- 3039 events"). This function provides the recorded audit log in a legible fashion for users to audit (audit log review).
- 3040 The recorded audit log can be accessed and deleted only by the MFP Administrator.

3041 8.6.1 FAU_GEN.1 and FAU_GEN.2

3042 The TOE records an audit log of events listed in Table 37.

Auditable event requirements	Auditable events satisfied
Start-up and shutdown of the audit functions	Start-up of the Audit Function
	Shutdown of the Audit Function
Job completion	Printing via networks
	LAN Fax via networks
	Scanning documents
	Copying documents
	Receiving incoming faxes
	Creating document data (storing)
	Reading document data (print, download, fax transmission)
	Deleting document data
Unsuccessful User authentication,	Failure of login operations
Unsuccessful User identification	
Use of management functions	Use of functions identified in FMT_SMF.1
Modification to the group of Users that are part of a role	Modification of MFP Administrator roles
Changes to the time	Date settings (year/month/day), time settings (hour/minute)
Failure to establish session	Failure of communication with the audit server
	Failure of communication with the authentication server
	Failure of communication with the FTP server
	Failure of communication with the NTP server
	Failure of communication with print driver
	Failure of communication with fax driver
	Failure of communication with WIM

3043 Table 37 List of Audit Events

RICOH IM C2000 / C2500 / C3000 / C3500 / C4500 / C5500 / C6000, version JE-1.00-H imagine. change. Security Target, 1.0

- Audit log entries record the date and time of the event, type of event, subject identity (if applicable), and the outcome (success or failure) of the event. Additionally Job Completion events record the type of job, and Failure to Establish Session events record the reason for such failure.
- The complete list of audit log items, attributes, and content, can be found in the guidance documentation in (Logs That Can Be Managed Using Web Image Monitor).

3049 8.6.2 FAU_STG.1, FAU_STG_EXT.1, FAU_STG.4, FAU_SAR.1, and FAU_SAR.2

- The TOE stores audit log data in a dedicated storage area of the HDD. Audit records are buffered in that storage area before transfer to an audit server or retrieval by an Administrator.
- 3052 Audit data is Confidential TSF Data. Audit records can be retrieved by:
- An Administrator, using the WIM to initiate transfer of audit records.
- An Administrator-configured transfer over a trusted channel (IPSec) to the Audit Server in the
 Operational Environment.
- Administrator-configuration can initiate transfers on a time schedule, when the log storage area is reaching its capacity, or whenever events are logged.
- There are three types of audit logs: Job logs, Access logs, and Ecology logs. The maximum number of records that can be stored in the TOE are:
- 3060 Job log: 4,000 records
 - Access log: 12,000 records
- Ecology log: 4,000 records
- 3063 If a maximum is reached, records are overwritten by new records according to the following order:
- 3064 1. Records that have been transferred and records that are not set for transfer, oldest first
- 3065 2. Records for completed events that are set for transfer but not yet transferred, oldest first
- 3066 3. Records that are in process, oldest first

3067 8.6.3 FPT_STM.1

3061

- The date (year/month/day) and time (hour/minute/second) the TOE records for the audit log are derived from
 the system clock of the TOE. The system clock is also used for other time-related functions, including user
 lockout timing, idle session timeouts, and SA lifetimes.
- The system clock may be set locally or configured to use a network time server. Only an MFP Administrator can configure the system clock.

3073 8.7 Trusted Operation (TSF_FPT)

The Software Verification Function is to verify the integrity of the executable codes of the MFP Control Software,
 FCU Control Software and Operation Panel Control Software, and confirm that these codes can be trusted.

3076 8.7.1 FPT_TST_EXT.1, FCS_COP.1(b), FCS_COP.1(c)[L1], and FCS_COP.1(c)[L2]

SFR

- 3077 During start-up, the TOE verifies the integrity of the TSF through a series of integrity tests, using the
- 3078 cryptographic functions listed below.

Integrity test

Algorithm Validation

ТРМ	FCS COP.1(c)[L1]	SHA-1	SHS #C715
MFP Control Software	FCS_COP.1(b)	RSA 186-4	RSA #2002
	FCS_COP.1(c)[L2]	SHA-256	SHS #3231
Fax Control Unit	FCS_COP.1(c)[L1]	SHA-1	SHS #2363
Operation Panel Software	FCS_COP.1(b)	RSA 186-4	RSA #C582
	FCS_COP.1(c)[L1]	SHA-1	SHS #C582
Operation Panel Applications	FCS_COP.1(b)	RSA 186-4	RSA #
	FCS_COP.1(c)[L1]	SHA-1	C582
			SHS #
			C582

- **3079** *Table 38 Start-up integrity tests*
- 3080 TOE also performs Entropy testing as described in a separate Entropy Description document.
- 3081
- Testing the BIOS, MFP and Operation Panel operating systems, applications, and entropy source, demonstrates that the entire TSF is operating correctly.
- 3084 If any of these steps fails, the TOE displays a Service Call (SC) error code on the Operator Panel and the TOE
- 3085 becomes unavailable. In such cases, the Administrator should contact a Customer Engineer to service the TOE.
- 3086 If all steps succeed, then the TOE becomes available.

3087 8.7.2 FPT_TUD_EXT.1, FCS_COP.1(b), FCS_COP.1(c)[L1], and FCS_COP.1(c)[L2]

- 3088TOE allows only the MFP Administrator to read the version of the MFP Control Software, Operation Panel3089Control Software, and FCU Control Software. The MFP Administrator can read these versions using the
- 3090 Operation Panel or WIM from the client computer.
- The MFP Administrator can prepare for installation of updated MFP Control Software, Operation Panel Software, or FCU Control Software, by uploading an installation package from the client computer using WIM. The package contains the TOE Software and a digital signature (DS) that was created using the SERES private key. Digital signatures for trusted updates are generated outside of the TOE, by the manufacturer.
- 3095 For MFP Control or FCU Software, the TOE performs the following verifications before the installing the package:
- 3096 1. Identifies the type of software (e.g., MFP Control, Operation Panel, FCU);
- 3097 2. Verifies that the software model name matches the TOE;
- 3098
 Creates a SHA256 message digest (MD1) of the software, uses the SERES public key to decrypt DS (MD2),
 and then verifies that MD1 = MD2.
- 3100 For Operation Panel software, the TOE performs the following verifications before the installing the package:
- 3101 1. Identifies the type of software (e.g., MFP Control, Operation Panel, FCU);
- 3102 2. Verifies that the software model name matches the TOE;
- Creates a SHA256 message digest (MD1) of the index file, uses the SERES public key to decrypt DS
 (MD2), and then verifies that MD1 = MD2.
- 31054. Creates a SHA256 message digest (MD3) of the software image, uses an internal key to decrypt DS3106(MD4), and then verifies that MD3 = MD4.

The TOE performs the signature verification of the software to be updated using the encryption functions listed below when updating the software.

Integrity test	SFR	Algorithm	Validation
MFP Control Software	FCS_COP.1(b)	RSA 186-4	RSA #2002
	FCS_COP.1(c)[L2]	SHA-256	SHS #3231
Operation Panel Software	FCS_COP.1(b)	ECDSA SigVar 186-4	ECDSA # C629
	FCS_COP.1(c)[L2]	SHA-256	SHS # C629
Operation Panel Applications	FCS_COP.1(b)	RSA 186-4	RSA # C582
	FCS_COP.1(c)[L2]	ECDSA SigVar 186-4	ECDSA # C582
		SHA-256	SHS # C582

3109

3120

3121

3123

3124

3125

3110 8.8 PSTN Fax-Line Separation (TSF_FXS)

3111 The Fax Line Separation Function permits only fax transmissions as input information from telephone lines so 3112 that unauthorized intrusion from telephone lines can be prevented.

3113 8.8.1 FDP_FXS_EXT.1

- 3114 The fax interface use cases are below.
- Sending faxes
- The TOE receives documents from client PCs via the LAN, and using the fax interface, transmits
 them as fax documents via the PSTN line using the ITU-T T.30 protocol.
- 3118 The TOE can transmit stored documents as faxes.
- Receiving faxes
 - A remote fax machine establishes a connection to the TOE through the PSTN line using the ITU-T
 T.30 protocol, through which the TOE receives fax documents.
- Fax-Line Separation
 - The fax modem accepts connections through the PSTN only if they conform to the ITU-T T.30 protocol.
 - Data that is transmitted or received through the PSTN is fax-format, image data.
- 3126 8.9 Image Overwrite

3127 8.9.1 FDP_RIP.1(a)

During the processing of jobs, image data is stored on the HDD. When such data is no longer needed by the user or the TOE, residual data can be overwritten using the Auto Erase Memory function.

3130 When enabled, the Auto Erase Memory function automatically overwrites the residual image data after each 3131 completion of the following processing jobs:

• Copy jobs

- Print jobs
- Sample Print/Locked Print/Hold Print
- Stored Print jobs (after deletion of the job)
- Spool printing jobs
- LAN-Fax print data
- Faxes sent/received using remote machines
- Scanned files sent by e-mail
- Files sent by Scan to Folder
- Documents sent using Web Image Monitor
- Documents deleted from the Document Server using the Copier, Printer, Fax or Scanner functions
- 3143 When the Auto Erase Memory function is enabled, such data is actively overwritten with values and repetition 3144 selected by the Administrator:
- NSA: Temporary data is overwritten twice with random numbers and once with zeros.
- DoD: Each item of data is overwritten by a random number, then by its complement, then by another
 random number, and is then verified.
- Random Numbers: Temporary data is overwritten multiple times with random numbers. The number of
 overwrites can be selected from 1 to 9, default 3.

3150 A Terminology

3151 A.1 Glossary

Term	Definition	Source
Address Book	Electronic storage mechanism that equates names of persons or physical locations with machine-usable destinations (e.g., fax telephone numbers, email addresses, Uniform Resource Locators).	
Administrator	A User who has been specifically granted the authority to manage some portion or all of the TOE and whose actions may affect the security policies of the TOE. Administrators may possess special privileges that provide capabilities to override portions of security policies.	[2600.1]
Asset	Entities that the owner of the TOE presumably places value upon.	[CC]
Assumption	Physical, technical, and administrative conditions or requirements of the Operational Environment that must be upheld in order for the TOE to provide security functionality.	
Border Encryption Value	A secret value passed to a storage encryption component such as a self-encrypting storage device.	[CPP_FDE_E E_V2.0]
Commercial Off-The-Shelf	Products that are both commercial and sold in substantial quantities in the commercial marketplace, and that can be procured or utilized under government contract in the same precise form as available to the general public.	[FAR]
Confidential (TSF) Data	Assets for which either disclosure or alteration by a User who is not an Administrator or the owner of the data would have an effect on the operational security of the TOE.	[2600.1]
Create	Assigning a value or content to data in a storage device. Note that in the case of document processing jobs, the outcome is that the job is initiated	
Credentials	A form of authentication data that specifies basic identifying information about a User or application. Credentials may be bound in some way to the individual to whom they were issued, or they may be bearer Credentials. The former are necessary for identification, while the latter may be acceptable for some forms of authorization.	[2600]
Decommission	The act of retiring an HCD from active use in the Operational Environment. It may also involve a change in geographic location and/or ownership.	
Delete	Dereferencing or otherwise making unavailable data in a storage device. Note that in the case of document processing jobs, the outcome is that the job is terminated.	
Document	A medium and the information recorded on it that generally has permanence and can be read by a person or a machine.	[610.12]
Document Processing	Printing, scanning, or copying a Document.	
Document Processing Job	A User request to the TOE to perform a Document Processing operation on a Document.	
Entropy Description	A non-public document that is part of CC evaluation	[HCDPP]
External IT Entity	An External Entity that is an IT device (not a human).	[CC] defines "External Entity"

Term	Definition	Source
Field-Replaceable (Unit)	The smallest subassembly that can be swapped in the field to repair a fault.	[IEEE]
Intermediate key	A key used in a point between the initial user authorization and the DEK	[CPP_FDE_E E_V2.0]
Job Owner	A User who initiates or creates a document processing job. It may also refer to a User to whom ownership of a document or job has been delegated or otherwise permitted by the Job Owner.	
Hardcopy Device	A system producing or utilizing a physical embodiment of an electronic document or image. These systems include printers, scanners, fax machines, digital copiers, MFPs (multifunction peripherals), MFDs (multifunction devices), "all-in-ones" and other similar products.	[2600]
Internal Authentication	Identification and authentication function that is wholly contained within the TOE.	
Key Management Description	A non-public document that is part of CC evaluation	[HCDPP]
Local Area Network	A non-public data network in which serial transmission is used without store and forward techniques for direct data communication among data stations located on the User's premises.	[8802-6]
Local User	A User who is physically present at the HCD.	
MFP Administrator	An administrative user with control of one or more aspects of MFP operations.	
MFP Supervisor	An administrative user with control of MFP Administrators	
Modify Multifunction Printer	Changing the value / content of data in a storage device. Note that in the case of document processing jobs, the outcome is that the instructions or other parameters of the job are changed. A device that performs Document printing, scanning, and copying. It	
	may also send and receive Documents over the PSTN using facsimile protocols.	
Network Printing	Printing operation that has been initiated by a Network User.	
Network User	A User who interacts with the HCD over a network.	
Nonvolatile Storage Device	A device that provides computer storage of data that is not cleared when the power is turned off.	
Normal User	A User who is authorized to perform functions that process User Document Data in the TOE.	
Operational Environment	Environment in which the TOE is operated.	[CC]
Organizational Security Policy	Set of security rules, procedures, or guidelines for an organization.	[CC]
Output Tray	A receptacle for the TOE's printed output.	
Protected (TSF) Data	Assets for which alteration by a User who is not an Administrator or the owner of the data would have an effect on the operational security of the TOE, but for which disclosure is acceptable.	[2600.1]
Protection Profile	Implementation-independent statement of security needs for a TOE type.	[CC]
Read	To access data from a storage device or data medium. (Note that in this case, the data medium may be a printed output, and therefore, release of a print job is a "read" operation)	[610.12]
Redeploy	The act of moving an HCD from one Operational Environment to another Operational Environment.	

Term	Definition	Source
Security Assurance	A description of how assurance is to be gained that the TOE meets the	[CC]
Requirement	SFRs.	
Security Functional	A translation of the Security Objectives for the TOE into a standardized	[CC]
Requirement	language.	
Security Objective	Statement of an intent to counter identified Threats and/or satisfy identified organization security policies and/or Assumptions.	[CC]
Security Target	Implementation-dependent statement of security needs for a specific identified TOE.	[CC]
Servicing	Performing repairs or preventative maintenance on the HCD.	
Standard Protection Profile	A Protection Profile that is developed according to processes defined by NIAP.	
Submask	A submask is a bit string that can be generated and stored in a number of ways, such as passphrases, tokens, etc.	[CPP_FDE_E E_V2.0]
Target of Evaluation	Set of software, firmware and/or hardware possibly accompanied by guidance.	[CC]
Temporary Storage	Storage of data that is not intentionally retained by the TOE after the completion of a Document Processing Job.	
Threat	Capabilities, intentions, and attack methods of adversaries, or any circumstance or event, with the potential to violate the TOE security policy.	[2600.1]
TOE Owner	A person or organizational entity responsible for protecting TOE Assets and establishing related security policies.	[2600.1]
TOE Security Functionality	Combined functionality of all hardware, software, and firmware of a TOE that must be relied upon for the correct enforcement of the SFRs.	[CC]
TSF Data	Data for the operation of the TOE upon which the enforcement of the SFR relies.	[CC]
Unauthorized Access	Access to a resource that a User is not permitted to access.	
User	Human or IT entity possibly interacting with the TOE from outside of the TOE boundary.	[CC]
User Data	Data for the User that does not affect the operation of the TSF.	[CC]
User Document Data	The Asset that consists of the information contained in a User's Document. This includes the original Document itself in either hardcopy or electronic form, image data, or residually stored data created by the hardcopy device while processing an original Document and printed hardcopy output	[2600.1]
User Job Data	The Asset that consists of the information about a User's Document or job to be processed by the TOE.	[2600.1]

3152 Table 39 Glossary of Terms

3153 Sources:

- 3154 [2600] IEEE Std. 2600[™]-2008 "IEEE Standard for Information Technology: Hardcopy Device and System Security"
- 3155 [2600.1] IEEE Std. 2600.1[™]-2009 "IEEE Standard for a Protection Profile in Operational Environment A"
- 3156 [610.12] IEEE Std 610.12-1990 "IEEE Standard Glossary of Software Engineering Terminology"
- 3157 [8802-6] ISO /IEC 8802-6:1994 "Information technology Telecommunications and information exchange
 3158 between systems Local and metropolitan area networks Specific requirements Part 6"

- 3159 [CC] ISO/IEC 15408-1:2009 "Information technology Security techniques Evaluation criteria for IT security –
 3160 Part 1"
- 3161 [CPP_FDE_EE_V2.0] collaborative Protection Profile for Full Drive Encryption Encryption
- Engine, Version 2.0, September 09, 2016
- 3163 [FAR] United States Federal Acquisition Regulations
- 3164 [HCDPP] "Protection Profile for Hardcopy Devices v1.0"
- 3165 [IEEE] IEEE Standards Dictionary (ISBN 973-0-7381-2601-2)

3166 A.2 Acronyms

Acronym	Definition
BEV	Border Encryption Value
CC	Common Criteria
CCEVS	Common Criteria Evaluation and Validation Service
COTS	Commercial Off-The-Shelf
EAL	Evaluation Assurance Level
HCD	Hardcopy Device
IPA	Information-technology Promotion Agency
I&A	Identification and Authentication
IT	Information Technology
JISEC	Japan Information technology Security Evaluation and Certification scheme
KMD	Key Management Description
LAN	Local Area Network
LDAP	Lightweight Directory Access Protocol
MFP	Multifunction Printer
NIAP	National Information Assurance Partnership
OSP	Organizational Security Policy
РР	Protection Profile
PSTN	Public Switched Telephone Network
SAR	Security Assurance Requirement
SFR	Security Functional Requirement
SPP	Standard Protection Profile
TOE	Target of Evaluation
TSF	TOE Security Functionality
TSS	TOE Summary Specification

3167 Table 40 Acronyms

3168