OPERATOR TERMINAL ADAPTER

SECURITY TARGET

Edition: 8

05 Mars 04

Previous editions:

Edition 1: 20 Jan 03 Edition 2: 24 Feb 03 Edition 3: 7 May 03 Edition 4: 6 June 03 Edition 5: 23 June 03 Edition 6: 30 January 04 Edition 7: 04 February 04

Author: CNN32

Appr.: CNV25

All pages in this document shall have the same edition number

TABLE OF CONTENTS

1.	SECURITY TARGET INTRODUCTION	.4
	.1 Security Target identification	
	.2 Security Target overview	
	.3 Common Criteria conformance	
	.4 Related documents	
	.5 Abbreviations and acronyms	
	.6 Definitions	
2.	TOE DESCRIPTION	
	.1 TOE in the VCS	
	.2 The TOE HW	
	4 Voice reception	
	.5 Voice transmission	
2	.6 Audio devices HW	.10
	.7 VCF	
2	.8 Scope of evaluation	.11
3.	TOE SECURITY ENVIRONMENT	. 12
	.1 Assumptions	
3	.2 Threats	
	3.2.1 Identification of Assets	
	3.2.2 Identification of Threat Agents	
2	3.2.3 Threats	.13
4.	SECURITY OBJECTIVES	
	.1 TOE IT Security Objectives	
	.3 Environment IT Security Objectives	
	.4 Environment Non-IT Security Objectives	
5.	SECURITY REQUIREMENTS	
•.	.1 TOE Security Functional Requirements	
•	5.1.1 Security Audit	.19
	5.1.2 User Data Protection	.20
	5.1.3 Security Management	.21
	5.1.4 Protection of the TSF	.22
_	5.1.5 Trusted path/channels	
5	.2 Security requirements for the IT environment	
	5.2.1 Security audit 5.2.2 Identification and authentication	
	5.2.3 Security Management	
	5.2.4 Protection of the IT environment	
5	.3 TOE security assurance requirements	
	.4 Strength of Function Claim	
6.	TOE SUMMARY SPECIFICATION	.27
6	.1 TOE security functions	
	6.1.1 SF.Security.Alarm	
	6.1.2 SF.Information.Flow.Control	
	6.1.3 SF.Security.Management	
	6.1.4 SF.Self.Test	
	6.1.5 SF.Fail.Secure 6.1.6 SF.Passive.Protection	
	6.1.7 SF.Domain.Separation	
	6.1.8 SF.Trusted.Path	
6	.2 Assurance measures	
7.	PROTECTION PROFILES CLAIMS	
7. 8.	RATIONALE	
Ο.		. 55

3
3
3
3
3
7
)
)
1
2

1. SECURITY TARGET INTRODUCTION

1.1 Security Target identification

Title	Security Target for Operator Terminal Adapter (OTA)
Target of evaluation (TOE) Identification	Operator Terminal Adapter (OTA); comprising
	OTA hardware: 3AQ 21564 AAAA ICS5A
	OTA software: 3AQ 21530 XAAA Version 2.9
	The list of document editions associated with these versions is given in ref. [5].
Assurance level	EAL5

1.2 Security Target overview

The OTA is part of the Voice Communication System (VCS) used in operation sites. The Voice Communication Facilities (VCF) in the VCS are used by the operators to communicate with aircraft and naval forces afloat via G-A-G or G-M-G radio, other site operators, higher and lower echelons and other authorities and subscribers via G-G communications.

The VCS provides secure and non-secure voice communications to operators in the operation sites, between operators and external military and civilian networks and between operators and radios where that is required. The system is designed to provide a continuous 24 hours operation 7 days a week during times of peace, crisis/tension and war.

The main purpose of the OTA is to provide the capabilities required handling all voice presented at the VCF and to perform the required red/black separation of voice and data. The OTA connects each VCF to both the secure and non-secure switching networks. The OTA is also used between the management system and the secure / non-secure switching networks so that the management system can manage both the secure and non-secure part of the VCS.

1.3 Common Criteria conformance

The OTA has been developed to include components as defined in the Common Criteria (CC) version 2.1 part 2 [2]. The OTA has been developed to conform to the EAL5 assurance level, as identified in the Common Criteria version 2.1 part 3 [3].

1.4 Related documents

[1]	3AQ 21901 XAAA DEZZA	OTA Security Design
[2]	CCIMB-99-032	Common Criteria version 2.1 part 2
[3]	CCIMB-99-033	Common Criteria version 2.1 part 3
[4]	C-M(55)15(Final), Enclosure C	Security within the North Atlantic Treaty Organisation
[5]	3AQ 21900 XAAA DSL	Document Status List for OTA Security Evaluation

1.5 Abbreviations and acronyms

CC CCI DSP EAL FW G-A-G G-G G-M-G HW IP IT LAN MFT NBC NSM OTA PBX PTT SF SFP SFR SFP SFR SFP SFR SMA SOF ST STT SW TOE TSC TSF TSP	Common Criteria Crypto/Comsec Controlled Item Digital Signal Processor Evaluation Assurance Level Firewall Ground-Air-Ground Ground-to-Ground Ground-to-Maritime-Ground Hardware Internet Protocol Information Technology Local Area Network Multifunction Terminal Nuclear, Biological and Chemical Nasjonal sikkerhetsmyndighet Operator Terminal Adapter Private Branch Exchange Push To Talk Security Function Security Function Policy Security Functional Requirement(s) Site Management Application Strength of Function Security Target Step To Talk Software Target of evaluation TSF Scope of Control TOE Security Functions TOE Security Policy
VCF	Voice Communication Facilities
VCS	Voice Communication System Voice over IP
VoIP VoX	Voice Over IP Voice Operation

1.6 Definitions

Classified information	Classified information is information regarded as sensitive by the security authorities for the owners of the system that comprises the TOE. Sensitive information is information that these security authorities determine must be protected because its unauthorised disclosure will cause perceivable damage.
Secure domain (red) Non-secure domain (black)	The domain that handles classified information in clear. The domain that does not handle classified information in clear.
	damage. The domain that handles classified information in clear.

2. TOE DESCRIPTION

This section presents an overview of the OTA to assist potential users in determining whether it meets their needs. Further in this document the OTA will be referred to as the TOE.

2.1 TOE in the VCS

Figure 1 shows the TOE in the VCS. TOE is used in two configurations in the VCS, namely:

- OTA in VCF
- OTA for SMA

The two configurations have identical hardware and software. The mode of operation is determined by an installation parameter. OTA in VCF has audio handling and must have a lamp panel connected in order to handle audio. OTA for SMA does not have audio handling and has no lamp panel connected.

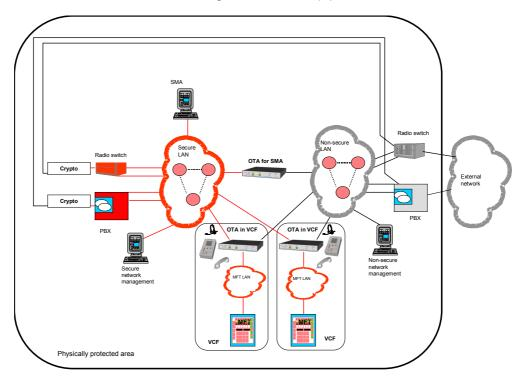


Figure 1: VCS Architecture

2.2 The TOE HW

The TOE HW provides connection for the audio devices, the loudspeaker and lamps and the Ethernet interfaces, see Figure 2 below.

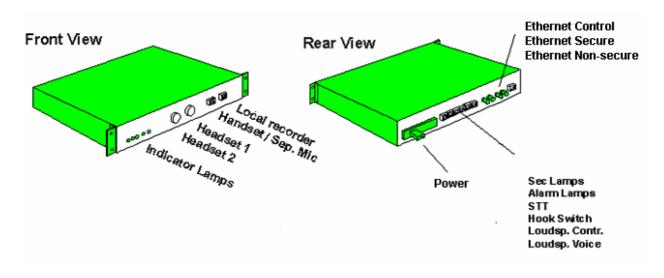


Figure 2 TOE mechanical characteristics

The main functions of the TOE HW are to process voice, and to perform red/black separation. The TOE uses an external AC/DC converter. All connectors that may be used by VCF users are located at the front of the TOE; while all connectors intended to be handled by installation and maintenance are located at the rear end. The front end has also some indicator lamps providing information of the status of the TOE, the power and each of the Ethernet interfaces.

The VCF has both handset and headset, but only one at a time can be active.

The VCF supervisor feature is provided by use of a second headset. The voice from the microphone in one headset is sent back into the left ear of the other headset. The microphone voice to be sent by the TOE towards the communication resources is a sum of the microphone voice from the two headset microphones.

The handset connector can also be used for a separate microphone. The intended use is for personnel wearing NBC gear. The headset connector #1 is then used to connect the headset.

The TOE is connected to secure and non-secure LAN by use of 100 Mb/s Ethernet interface on fibre and can be connected to the MFT via a 10/100 Mb/s electrical Ethernet interface (called Ethernet Control in Figure 2).

2.3 The TOE SW

The TOE SW performs the following main functions:

Voice handling

The TOE sums the voice that shall be sent to different outputs: left ear, right ear and loudspeaker. The different communication services are configured from the MFT to send the voice to one of the voice outputs. The voice from the microphone is also sent towards the access network. These features are further described in chapter 2.4 and 2.5 below.

• Routing

The TOE can have 3 different LAN connected; one MFT LAN, one secure LAN, and one non-secure LAN respectively, see Figure 1. This implies that TOE must be able to route IP packets.

Firewall

The firewall checks all messages from secure to non-secure domain. The firewall filter is not configurable and it is identical in all TOEs.

Red/black separation

Red/black separation is mainly achieved by separation of the secure (red) and non-secure (black) data and application SW in the TOE.

 Recording TOE supports centralised and local recording of the voice output (i.e. voice to loudspeaker and left and right ear) and the voice input (i.e. microphone voice).

When the TOE is configured as OTA in VCF, all functions are used. When the TOE is configured as OTA for SMA, voice handling and recording functions are not used.

2.4 Voice reception

The TOE receives voice from different connections for the different voice communication services, as shown in Figure 3 below:

- The radio communication service provides connections from the Radio Switch
- The telephone communication service provides connection from the PBX
- The intercom communication service provides connections from other VCFs
- The loop monitoring communication service provides connections from the PBX

The allocation of these voice connections to the different voice output devices are controlled from MFT.

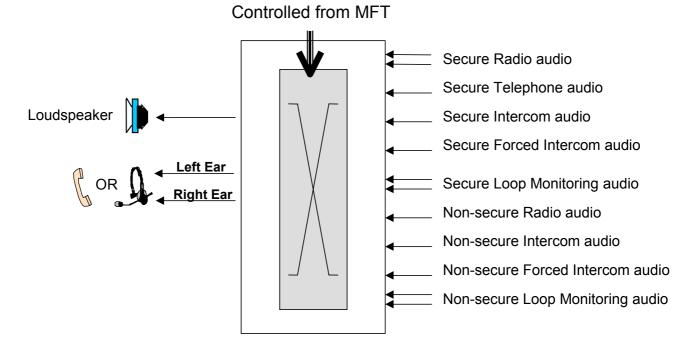


Figure 3 Audio presentation capabilities

The voice handling capacity for voice reception in the TOE is the combination of secure and non-secure voice connections. To avoid unwanted acoustic cross-talk, secure voice reception will in some cases be muted. When the handset is used, secure voice reception will be muted when the microphone is connected to a non-secure connection. Similarly if the separate microphone is used, the secure voice reception will be muted when the microphone is connected to a non-secure connection.

The voice sent to the loudspeaker shall be non-secure only.

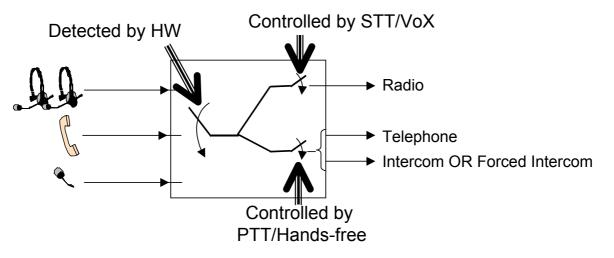
When the handset is used (i.e. off-hook), the voice for the left and right ear is summed before sent to the handset. The voice to the headset can be configured from the MFT to be sent in mono; i.e. the same voice is sent to both ears.

2.5 Voice transmission

The TOE sends voice to different connections for the different voice communication services, as shown in Figure 4 below:

- The radio communication service provides connection to the Radio Switch
- The telephone communication service provides connection to the PBX
- The intercom communication service provides connection to other VCFs; this VoIP connection is used either for the normal intercom or for the forced intercom service

The TOE selects voice from one of the microphone inputs. The voice from the separate microphone is selected if a separate microphone is connected. The voice from the handset microphone is selected when the handset is off-hook. If the handset is on-hook and separate microphone not connected, the voice from the headset microphones is used.





Transmission of voice on the different channels is controlled by STT, PTT, VoX or can be permanent for a period of time. (e.g. during a telephone call). The latter is called handsfree operation. An example on how it can be used is described in the following and depicted in Figure 4:

The voice from the selected microphone source is then sent to the connections for the different voice communication services depending on the STT/PTT status. STT (i.e. foot-operated PTT) is used to send the voice to the Radio Switch, while PTT (i.e. hand-operated PTT) is used to send the voice to the PBX for the telephone communication service and another VCF position for the intercom communication service. If both PTT and STT are active at the same time, the STT has priority.

If the hands-free capability is selected (from the MFT), the TOE emulates an always-active PTT. The hands-free mode applies to secure telephone and secure intercom connections only. If the VCF user answers or establishes a non-secure telephone call while in hands-free mode, the hands-free mode is automatically disabled.

© THALES COMMUNICATIONS AS All Rights Reserved. If the VoX capability is selected (from the MFT), the VoX emulates the STT. This implies that VoX applies for radio communication only.

2.6 Audio devices HW

The audio devices of the VCF position are identified in Figure 5 below.

The headset has a PTT button on the cord. The headset microphone provides noise cancelling in order to minimise the pick-up of noise from the neighbouring positions. The handset has a built in PTT button.

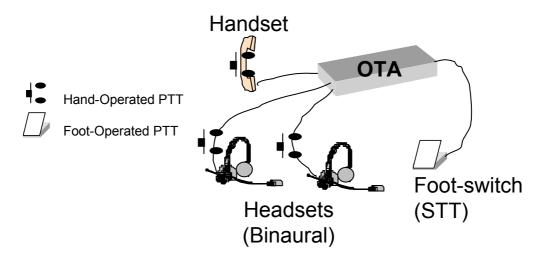


Figure 5: Audio devices

2.7 VCF

The VCF consists of the TOE, the MFT, the loudspeaker with on/off switch and volume control, and a lamp panel. The MFT consist of a touch display with an integrated PC. The loudspeaker and lamp panel are connected to the TOE. The lamp panel includes 6 lamps showing the security status of the VCF and the security status of neighbour positions, PTT/STT status, power and TOE error status.

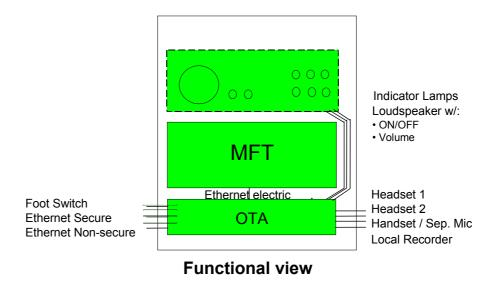


Figure 6: VCF

2.8 Scope of evaluation

- The TOE is the OTA comprising hardware and software as identified in section 1.1 "Security Target identification"
- The scope of evaluation is evaluation of security functions in the OTA. These security functions are identified in section 6.1"TOE security functions".

The TEMPEST certification is not within this scope of evaluation.

3. TOE SECURITY ENVIRONMENT

This section provides the statement of the TOE security environment, which identifies and explains all:

- 1. Assumptions about the secure usage of the TOE, including physical, personnel and connectivity aspects.
- 2. Known and presumed threats countered by either the TOE or by the security environment.
- 3. Organisational security policies the TOE must comply with.

3.1 Assumptions

The following conditions are assumed to exist in the operational environment.

A.PHYSICAL	The VCS is installed in a physical protected area, minimum approved for the highest security level of information handled in the system.
A.TRAINING	All VCF users are trained in the correct use of the VCS facilities.
A.CLEARANCE	All VCF users have a minimum clearance for the highest security level of information handled in the system, and is authorised for all information handled by the system.
A.MAN.AUTHORISED	Only users with special authorisation are allowed to do configuration and management of the system including TOE.
A.VCS.COM	The LANs in the VCS shall not be used for other communication than voice and signalling for call handling and system internal management communication.
A.USAGE	The TOE is used in the VCS and is installed according to the installation guidelines for the VCS.
A.AUDIT	The audit functionality is handled outside the TOE.

3.2 Threats

This section identifies the assets, threat agents and threats.

3.2.1 Identification of Assets

The assets within the TOE that needs protection are all classified information transmitted through the TOE.

3.2.2 Identification of Threat Agents

TA.INTERNAL Personnel which have authorised access to the operations site and which has intent to perform unauthorised actions. These persons may be trained specially to perform their unauthorised actions. They may bring unauthorised software into the site and may be able to load it. They may be supported by entities with unlimited resources.

TA.EXTERNAL	Personnel which do not have access to the operations site and which has the intent to divulge classified information. These persons may have unlimited resources.
TA.USER	VCF users with no intent to perform unauthorised actions. They may unintentionally perform unauthorised actions.
TA.TECHNICIAN	Technicians with no intent to perform unauthorised actions. They may unintentionally perform unauthorised actions.
TA.MALFUNCTIONS	System malfunctions. System malfunctions to be considered are limited to single point of failure.
3.2.3 Threats	
T.CONN.SEC.NON-SEC	Classified information on a secure channel may be transferred to non-secure channels.
Threat agents	TA.TECHNICIAN, and/or TA.MALFUNCTIONS. In addition the following must be present: TA.EXTERNAL
Asset Unwanted outcome Attack methods	Unauthorised personnel get access to classified information.
T.TAMPERING	Security-critical part of the TOE may be subject to physical attack that may compromise security.
Threat agent Asset Unwanted outcome Attack method	Classified information Unauthorised personnel get access to classified information.
T.MISUSE Threat agent Asset	

Unwanted outcome Attack method	Unauthorised personnel get access to classified information. A person (TA.INTERNAL) introduce/modify software and/or hardware in the secure network to pick up classified information and transfer this information to non-secure channels via the firewall. The classified information is picked up from the non- secure channels by persons (TA.EXTERNAL) outside the physically protected area. This threat increases if this can continue undetected.
T.WRONG.SEC.IND	System malfunctions may give the VCF user a wrong indication of whether the microphone is connected to a secure channel or a non-secure channel. The VCF user may then speak classified information on the non-secure network.
Threat agent	TA.USER, TA.MALFUNCTIONS combined with TA.EXTERNAL
Asset Unwanted outcome Attack method	Classified information Unauthorised personnel get access to classified information. System malfunctions gives the VCF user (TA.USER) an indication that the microphone is not connected to a non-secure channel, while in reality the microphone is connected to a non- secure channel. The VCF user then speaks classified. The classified information is picked up by the microphone and transmitted on a non-secure channel. The classified information is picked up from the non-secure channels by persons (TA.EXTERNAL) outside the physically protected area.
T.SEC.IND.MISSING	The VCF user speaks classified information when the microphone is connected to the non-secure network
Threat agent Asset	TA.USER combined with TA.EXTERNAL Classified information
Unwanted outcome	Unauthorised personnel get access to classified information.
Attack method	This threat will occur if the TOE does not provide the VCF user (TA.USER) an indication of when the microphone is connected to a non-secure channel. When the microphone is connected to a non-secure channel, and the VCF user then speaks classified, then the classified information is picked up by the microphone and transmitted on a non-secure channel. The classified information is picked up from the non-secure channels by persons (TA.EXTERNAL) outside the physically protected area.
T.ACOUSTIC.PICK-UP	Microphones connected to non-secure channels may pick up classified speech.
Threat agent Asset	TA.USER combined with TA.EXTERNAL Classified information
Unwanted outcome	Unauthorised personnel get access to classified information.

Attack method	When the microphone is connected to a non-secure channel, and the a person in the room (TA.USER) speaks classified or classified information is presented on audio output devices, then the classified information can be picked up by the microphone and transmitted on a non-secure channel. The classified information is picked up from the non-secure channels by persons (TA.EXTERNAL) outside the physically protected area.
T.TEMPEST Threat agent	Electromagnetic emanations may divulge classified information. TA.EXTERNAL possibly in combination with TA.INTERNAL
Asset Unwanted outcome Attack method	Classified information Unauthorised personnel get access to classified information. Information on secure channels (i.e. classified information) is electromagnetically emanated onto non-secure channels.
	The classified information is picked up from the non-secure channels by persons (TA.EXTERNAL) outside the physically protected area.
T.UNAUTHORISED.USE	Authorised persons may perform unauthorised use of the operator position applications and management system inside the operation site.
Threat agent	TA.INTERNAL or TA.USER. In addition the following must be present TA.EXTERNAL.
Asset Unwanted outcome Attack method	Classified information Unauthorised personnel get access to classified information. Authorised persons may perform intentionally (TA.INTERNAL) or unintentionally (TA.USER) unauthorised use of the operator position applications and management system inside the operation site. The threat is that this may lead to transfer of classified information onto non-secure channels. The classified information is picked up from the non-secure channels by persons (TA.EXTERNAL) outside the physically protected area.

3.3 Organisational security policies

The TOE must be compliant with:

• Audio coupling of secure communications onto active non-secure lines at operator consoles shall be avoided i.a.w. C-M(55)15(Final) [4], Enclosure C, paragraphs 72 and 74.

4. SECURITY OBJECTIVES

4.1 TOE IT Security Objectives

O.ALARM.FAILURE	If a hardware or software failure is detected in the TOE, the TOE shall raise a local alarm indication and if possible transmit an alarm to the management system (i.e. SMA). When the TOE operates in the mode "OTA in VCF", the TOE shall also upon detection of failures on the security indicators (lamp panel), raise a local alarm indication and transmit an alarm message to the management system.
O.ALARM.FW	The TOE shall transmit an alarm message to the management system when the threshold for traffic through the firewall is exceeded or when a message is rejected by the firewall.
O.CROSS-TALK	To prevent unacceptable acoustic cross-talk, the TOE shall ensure the following:
	• Secure channels shall be disconnected from the audio outputs when the voice transmission is activated and the microphone is connected to a non-secure channel to prevent unacceptable acoustic cross-talk of voice from secure channels to non-secure voice channels via audio devices connected to the TOE.
	 The microphone(s) shall be disconnected from non- secure channels when voice transmission is not activated.
	The loudspeaker shall not be connected to secure channels.
	Remark to the term "unacceptable acoustic cross-talk": The headsets and the use of the headsets shall prevent unacceptable acoustic cross-talk between earpiece and microphone of the headsets. The TOE shall cover all other potential cases of acoustic cross-talk of voice from secure channels to non-secure voice channels via audio devices connected to the TOE.
O.FILTER	Classified information shall be prevented from being transmitted on non-secure channels.
O.SEC.ATTRIBUTES	The TOE shall ensure that only secure (valid) values are accepted for security attributes that are received from the environment.
O.SEC.NON-SEC	Information transmitted on secure voice channels shall not be transferred to non-secure voice channels.
O.SELF.TEST	Security critical functions shall be tested by a combination of power-up tests, periodic tests and/or continuous tests.

O.TX.STATUS	The VCF user shall unambiguously be made aware whether the microphone is connected to a non-secure channel.	
4.2 TOE Non-IT Security Ob	jectives	
NO.SEALING	The TOE shall be sealed in such a way that it is easy to see that it has been opened/tampered with.	
NO.TEMPEST	TEMPEST evaluation and certification of the TOE is performed by NSM. This certification ensures that NO.TEMPEST is achieved. This aspect is not treated further in this document.	
4.3 Environment IT Security	Objectives	
OE.AUDIT	The management system shall receive auditable events from the TOE and provide facilities to securely store the audit data and present them for authorised management operators.	
OE.MAN.ACCESS	Special authorisation is required to grant access to handle configuration and management of the VCS.	
OE.MAN.ALARM	The management system shall receive alarms from the TOE and present them for the management operator.	
OE.RECORDING	The voice from the VCF shall be recorded.	
4.4 Environment Non-IT Security Objectives		
NOE.ACCESS.CTRL	Only authorised persons shall be given physical access to the VCS.	
NOE.AUDIT	Authorised users of the audit facilities must ensure that the audit facilities are used and managed effectively. On particular, audit logs should be inspected on a regular basis,	

audit facilities are used and managed effectively. On particular, audit logs should be inspected on a regular basis, appropriate and timely action should be taken on the detection of breaches of security, or events that are likely to lead to a breach in the future. Also, the audit logs should be archived in a timely manner to ensure that the machine does not run out of audit log data storage space.

- NOE.CCI The TOE shall be treated as a CCI material.
- NOE.CLEARANCE All VCF users shall have a minimum clearance for the maximum-security level of information handled in the system.
- NOE.INSTALL The responsible for the TOE must ensure that the VCS including the TOE are installed accordingly to the installation guidelines for the VCS.
- NOE.MAN.TRAIN The VCS managers are fully trained to use and interpret the management application for the TOE.

NOE.NEIGHBOURS	Each VCF user shall be made aware of ongoing non-secure transmission on the neighbouring VCFs. Operational procedures, not technical solutions shall regulate concurrent use of classified and unclassified conversations to prevent acoustic cross-talk of classified conversations to be transmitted on unclassified communication channels.
NOE.PHYS. PROT	The VCS site shall have physical protection, which is minimum approved for the highest level of information handled in the system.
NOE.USER.TRAIN	The VCF users are fully trained to use the TOE.

5. SECURITY REQUIREMENTS

This section contains the functional requirements that are provided by the TOE and the IT environment. These requirements consist of functional components from Part 2 of the Common Criteria (CC), extended with explicitly stated requirements.

5.1 TOE Security Functional Requirements

The Table 1 list the functional components included in this ST.

Component	Name
FAU_ARP.1(1)	Security alarms
FAU_ARP.1(2)	Security alarms
FDP_IFC.2	Complete information flow control
FDP_IFF.1	Simple security attributes
FDP_IFF.6	Illicit information flow monitoring
FMT_MOF.1	Management of security functions behaviour
FMT_MSA.1	Management of security attributes
FMT_MSA.2	Secure security attributes
FMT_MSA.3	Static attribute initialisation
FPT_AMT.1	Abstract machine testing
FPT_FLS.1	Failure with preservation of secure state
FPT_PHP.1	Passive detection of physical attack
FPT_SEP.1	TSF domain separation
FTP_TRP.1	Trusted path

Table 1 TOE Security Functional Requirements

5.1.1 Security Audit

This section involves recognising, recording and storing information related to security relevant activities.

FAU_ARP.1(1) Security alarms

FAU_ARP.1.1(1) The TSF shall take [*an action to raise a local and if possible send an alarm to the management system (i.e. SMA)*] upon detection of a potential security violation.

Dependencies: FAU_SAA.1 Potential violation analysis is included.

FAU_ARP.1(2) Security alarms

FAU_ARP.1.1(2) The TSF shall take [*an action to send an alarm to the management system (i.e. SMA)*] upon detection of a potential security violation.

Dependencies: FAU_SAA.1 Potential violation analysis is included.

5.1.2 User Data Protection

This section specifies the User Data Protection security requirements for the TOE.

FDP_IFC.2 Complete Information Flow Control

- FDP_IFC.2.1 The TSF shall enforce the [*information flow control SFP*] on [*the following subjects:*
 - TOE secure domain functions and
 - TOE non-secure domain functions

for the following information:

- potentially classified information (secure information) and
- unclassified information (non-secure information)]

and all operations that cause that information to flow to and from subjects covered by the SFP.

Note: The TOE information flow control SFP includes the policy statement to reject unacceptable messages attempted transmitted from the secure domain to the non-secure domain.

FDP_IFC.2.2 The TSF shall ensure that all operations that cause any information in the TSC to flow to and from any subject in the TSC are covered by the information flow control SFP.

Dependencies: FDP_IFF.1 Simple security attributes is included.

FDP_IFF.1 Simple security attributes

- FDP_IFF.1.1 The TSF shall enforce the [*information flow control SFP*] based on the following types of subject and information security attributes: [*The subjects are identified as blocks in the information flow block diagram, which is a part of the Information flow control SFP. The Information flow shall be controlled by the transmission security status.*].
- FDP_IFF.1.2 The TSF shall permit an information flow between a controlled subject and controlled information via a controlled operation if the following rules hold: [The rules are specified in the information flow control SFP].
- FDP_IFF.1.3 The TSF shall enforce [no additional information flow control SFP rules].
- FDP_IFF.1.4 The TSF shall provide [no list of additional SFP capabilities].
- FDP_IFF.1.5 The TSF shall explicitly authorize an information flow based on the following rules: [stated in the information flow control SFP].
- FDP_IFF.1.6 The TSF shall explicitly deny an information flow based on the following rules: [none].

Dependencies: FDP_IFC.1 is covered as FDP_IFC.2 is included. FMT_MSA.3 is included.

FDP_IFF.6 Illicit information flow monitoring

FDP_IFF.6.1 The TSF shall enforce the [information flow control SFP] to monitor the [*illicit information flows through the firewall*] when it exceeds the [*traffic thresholds (see table 2)*].

Dependencies: AVA_CCA.1 Covert channel analysis is included. FDP_IFC.1 Subset information flow control is covered as FDP_IFC.2 is included.

5.1.3 Security Management

This section specifies the Security Management of the TOE.

FMT_MOF.1 Management of security functions behaviour

FMT_MOF.1.1 The TSF shall restrict the ability to [determine the behaviour of] the function [security alarms] to [the role local configuration manager (see table 2)].

Dependencies: FMT_SMR.1 Security roles is included.

FMT_MSA.1 Management of security attributes

FMT_MSA.1.1 The TSF shall enforce the [none] to restrict the ability to [modify] the security attributes [shown in Table 2] to [the roles shown in the table].

Dependencies: FDP_IFC.1 Subset information flow control is covered as FDP_IFC.2 is included. FMT_SMR.1 Security roles is included.

FMT_MSA.2 Secure security attributes

FMT_MSA.2.1 The TSF shall ensure that only secure values are accepted for security attributes.

Dependencies: ADV_SPM.1 Informal TOE security policy model is included. FDP_IFC.1 Subset information flow control is covered as FDP_IFC.2 is included. FMT_MSA.1 Management of security attributes is included. FMT_SMR.1 Security roles is included.

FMT_MSA.3 Static attribute initialization

- FMT_MSA.3.1 The TSF shall enforce the [*information flow control SFP*] to provide [*restrictive*] default values for security attributes that are used to enforce the *SFP*.
- FMT_MSA.3.2 The TSF shall allow the [none] to specify alternative initial values to override the default values when an object or information is created.

Dependencies: FMT_MSA.1 Management of security attributes is included. FMT_SMR.1 Security roles is included.

Security attribute	Role	Access
traffic_threshold If the traffic through the FW is higher than this threshold, an alarm is given to the management system.	Management system security manager	Read, write
 TOE_mode The TOE can operate in the following modes: Serving in a VCF, i.e. supporting voice services. A lamp panel is required (OTA in VCF) Serving SMA, i.e. not supporting voice services. A lamp panel is not required (OTA for SMA). 	Local configuration manager	Read, write
Transmission security status The status shall specify whether the microphone is connected to a non-secure channel.	VCF user	Read, write

Table 2: Management of user security attributes

5.1.4 Protection of the TSF

This section specifies the Protection of the TSF of the TOE.

FPT_AMT.1 Abstract machine testing

FPT_AMT.1.1 The TSF shall run a suite of tests [*during initial start-up, periodically during normal operation*] to demonstrate the correct operation of the security assumptions provided by the abstract machine that underlies the TSF.

FPT_FLS.1 Failure with preservation of secure state

FPT_FLS.1.1 The TSF shall preserve a secure state when the following types of failures occur: [single point failures and security lamp failures].

Dependencies: ADV_SPM.1 Informal TOE security policy model is included.

FPT_PHP.1 Passive detection of physical attack

- FPT_PHP.1.1 The TSF shall provide unambiguous detection of physical tampering that might compromise the TSF.
- FPT_PHP.1.2 The TSF shall provide the capability to determine whether physical tampering with the TSF's devices or TSF's elements has occurred.

Dependencies: FMT_MOF.1 Management of security functions behavior is included.

FPT_SEP.1 TSF Domain Separation

- FPT_SEP.1.1 The TSF shall maintain a security domain for its own execution that protects it from interference and tampering by untrusted subjects.
- FPT_SEP.1.2 The TSF shall enforce separation between the security domains of subjects in the TSC.

5.1.5 Trusted path/channels

This section specifies the Trusted path/channels of the TOE.

FTP_TRP.1 Trusted Path

FTP_TRP.1.1	The TSF shall provide a communication path between itself and the following [<i>local</i>] users that is logical distinct from the other communication paths and provides assured identification of its end points and protection of the communicated data from modification or disclosure.
	(Note: VCF users are local users.)
FTP_TRP.1.2	The TSF shall permit [<i>the TSF and the local users identified in FTP_TRP.1.1</i>] to initiate communication via the trusted path.
FTP_TRP.1.3	The TSF shall require the use of the trusted path for [[VCF user audio handling and security indications]].

5.2 Security requirements for the IT environment

This section details the IT security requirements to be met by the IT environment of the TOE. Table 3 lists the IT security requirements to be provided by the IT environment.

Component	Name
FAU_ARP.1.Env	Security alarms
FAU_GEN.1	Audit data generation
FAU_SAA.1	Potential violation analysis
FAU_SAR.1	Audit review
FAU_STG.1	Protected audit trail storage
FIA_UAU.1	Timing of authentication
FIA_UID.1	Timing of identification
FMT_SMR.1	Security roles
FPT_STM.1	Reliable time stamps

Table 3 Security requirements for the IT environment

5.2.1 Security audit

This section involves recognising, recording and storing information related to security relevant activities.

FAU_ARP.1.Env Security alarms

FAU_ARP.1.1 The IT environment shall take [an action to send an alarm to the management operator] upon detection of a potential security violation.

Dependencies: FAU_SAA.1 Potential violation analysis is included.

FAU_GEN.1 Audit Data Generation

- FAU_GEN.1.1 The IT environment shall be able to generate an audit record of the following auditable events:
 - a) Start-up and shutdown of the audit functions
 - b) All auditable events for the [not specified] level of audit; and
 - c) [Firewall traffic threshold alarm, Change of Firewall alarm threshold, Firewall traffic rejection alarm, Firewall testing alarm, Hardware and software failure alarm].
- FAU_GEN.1.2 The IT environment shall record within each audit record at least the following information:
 - a) Date and time of the event, type of event, subject identity, and the outcome (success or failure) of the event; and
 - b) For each audit event type, based on the auditable event definitions of the functional components included in the PP/ST, [none].

Dependencies: FPT_STM.1 Reliable time stamps is included.

- FAU_SAA.1 Potential violation analysis
- FAU_SAA.1.1 The IT environment shall be able to apply a set of rules in monitoring the audited events and based upon these rules indicate a potential violation in the TSP.
- FAU_SAA.1.2 The IT environment shall enforce the following rules for monitoring audited events:
 - a) Accumulation or combination of [*none*] known to indicate a potential security violation.
 - b) [*None*]

Dependencies: FAU_GEN.1 Audit data generation is included.

FAU_SAR.1 Audit Review

- FAU_SAR.1.1 The IT environment shall provide [*authorised users*] with the capability to read [*all audit information*] from the audit records.
- FAU_SAR.1.2 The IT environment shall provide the audit records in a manner suitable for the user to interpret the information.

Dependencies: FAU_GEN.1 Audit data generation is included.

FAU_STG.1 Protected Audit Trail Storage

FAU_STG.1.1 The IT environment shall protect the stored audit records from

unauthorised deletion.

FAU_STG.1.2 The IT environment shall be able to [*prevent*] modifications to the audit records.

Dependencies: FAU_GEN.1 Audit data generation is included.

5.2.2 Identification and authentication

FIA_UAU.1 Timing of authentication

- FIA_UAU.1.1 The IT environment shall allow [*change of transmission security status and mode of operation*] on behalf of the user to be performed before the user is authenticated.
- FIA_UAU.1.2 The IT environment shall require each user to be successfully authenticated before allowing any other TSF-mediated actions on behalf of that user.

Dependencies: FIA_UID.1 Timing of identification is included.

FIA_UID.1 Timing of identification

- FIA_UID.1.1 The IT environment shall allow [*change of transmission security status and mode of operation*] on behalf of the user to be performed before the user is identified.
- FIA_UID.1.2 The IT environment shall require each user to be successfully identified before allowing any other TSF-mediated actions on behalf of that user.

5.2.3 Security Management

FMT_SMR.1 Security roles

- FMT_SMR.1.1 The IT environment shall maintain the roles [VCF user, management system security operator and local configuration manager].
- FMT_SMR.1.2 The IT environment shall be able to associate users with roles.

Dependencies: FIA_UID.1 Timing of identification is included.

5.2.4 Protection of the IT environment

FPT_STM.1 Reliable time stamps

FPT_STM.1.1 The IT environment shall be able to provide reliable time stamps for its own use.

5.3 TOE security assurance requirements

The assurance requirements for this Security Target, taken from Part 3 of the CC, comprise the EAL5 level of assurance. The assurance components are summarised in Table 4 below.

Assurance class		Assurance components
Configuration Management	ACM_AUT.1	Partial CM automation
	ACM_CAP.4	Generation support and acceptance procedures
	ACM_SCP.3	Development tools CM coverage
Class ADO: Delivery and	ADO_DEL.2	Detection of modification
operation	ADO_IGS.1	Installation, generation and start-up procedures
Class ADV: Development	ADV_FSP.3	Semiformal functional specification
	ADV_HLD.3	Semiformal high-level design
	ADV_IMP.2	Implementation of the TSF
	ADV_INT.1	Modularity
	ADV_LLD.1	Descriptive low-level design
	ADV_RCR.2	Semiformal correspondence demonstration
	ADV_SPM.3	Formal TOE security policy model
Class AGD: Guidance	AGD_ADM.1	Administrator guidance
documents	AGD_USR.1	User guidance
Class ALC: Life Cycle	ALC_DVS.1	Identification of security measures
support	ALC_LCD.2	Standardised life-cycle model
	ALC_TAT.2	Compliance with implementation standards
Class ATE: Tests	ATE_COV.2	Analysis of coverage
	ATE_DPT.2	Testing: low level design
	ATE_FUN.1	Functional testing
	ATE_IND.2	Independent testing – sample
Class AVA: Vulnerability	AVA_CCA.1	Covert channel analysis
assessment	AVA_MSU.2	Validation of analysis
	AVA_SOF.1	Strength of TOE security function evaluation
	AVA_VLA.3	Moderately resistant

Table 4 Assurance Requirements: EAL5

5.4 Strength of Function Claim

A Strength of Function (SOF) claim of SOF-high is made for the TOE. There are no TOE security functions having a TOE security function claim.

6. TOE SUMMARY SPECIFICATION

6.1 TOE security functions

This describes the security functions provided by the TOE to meet the security functional requirements specified for the TOE in chapter 5.1.

6.1.1 SF.Security.Alarm

The TOE will send an alarm to the management system in the following situations:

- The traffic through the FW exceeds the threshold value.
- The traffic drops below the threshold value.
- The threshold value for generating alarm is changed.
- The threshold value for generating alarm in the FW exceeds the maximum legal value.
- A message is rejected by the FW.

The TOE will raise a local alarm indication, and if possible, transmit an alarm to the management system in the following situations:

- A firewall test failure is detected in the TOE.
- A hardware or software failure is detected in the TOE.

Alarms are time-stamped by the management system.

6.1.2 SF.Information.Flow.Control

The information flow control provides flow control between the user interfaces and the secure and nonsecure network and information flow control between the secure and non-secure network. The flow control rules are based on:

- All messages from the secure network to the non-secure network are filtered in a firewall. If a message is rejected by the FW or the traffic through the FW exceeds the threshold value an alarm is generated.
- When there is a possibility that non-secure microphones may pick up from secure sources, the audio handling on the TOE will block secure audio to the audio devices.
- The TOE will prevent the microphones to be connected to the non-secure network in the case of a failing TOE security indicator.

6.1.3 SF.Security.Management

The TOE can receive the following security management information:

- The mode the TOE shall operate in after a restart (installation parameter).
- The firewall traffic thresholds.

If the threshold value exceeds the maximum legal value an alarm is generated.

6.1.4 SF.Self.Test

The testing of TOE will detect errors in the security critical functions on the TOE and it will detect lamp errors. If a firewall failure, or a hardware or software failure is detected in the TOE, an alarm is generated.

6.1.5 SF.Fail.Secure

The most serious violation of the TSF is that classified voice or data on the secure network is sent on the non-secure network. The following measures shall prevent this to happen as a result of TOE-failures:

- The TOE is designed to handle single failures without violating the trusted functionality. In other words: If TOE fails, it will fail in a safe manner.
- The audio part of TOE is designed in such a way that the trusted functionality in TOE do not rely on any other modules. E.g. a failure may occur which implies that a security status given by the MFT application software in the workstation is corrupted on its way to the TOE. This should however not violate the security policy as the TOE informs the VCF user directly of whether the microphone is connected to a secure or a non-secure channel.
- If a security lamp failure is detected, the TOE will block the signals from the microphone to the nonsecure voice path and an alarm is generated.

6.1.6 SF.Passive.Protection

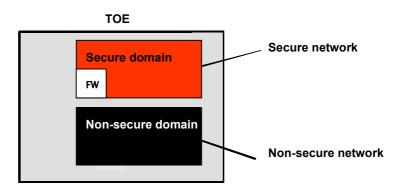
The TOE has a physical sealing.

6.1.7 SF.Domain.Separation

The TOE has the following domains:

- Non-secure domain
- Secure domain

The firewall checks all messages from secure to non-secure domain.





6.1.8 SF.Trusted.Path

The TOE provides a trusted path between itself and the VCF user for audio handling and for security related lamps.

6.2 Assurance measures

Table 5 lists the assurance components defined by the EAL5 package and the documentation submitted as assurance measures.

Assurance	Component name	Assurance measure
component		
ACM_AUT.1	Partial CM automation	V-SDP-207 chapter 5.12.2,
		PRO1026 Styre Konfigurasjon.
ACM_CAP.4	Generation support and acceptance procedures	3aq 21530 xaaa OTA CM plan.
ACM_SCP.3	Development tools CM coverage	3aq 21530 xaaa OTA CM plan.
ADO_DEL.2	Detection of modification	PRO 1015 Levere Systemer
ADO_IGS.1	Installation, generation and start-up procedures	3aq 12889 abaa eo
		VCS OTA Technical Manual.
ADV_FSP.3	Semiformal functional specification	OTA Security Design [1].
ADV_HLD.3	Semiformal high-level design	OTA Security Design [1].
ADV_IMP.2	Implementation of the TSF	Various source code modules for the TSF,
		VHDL code for HW.
ADV_INT.1	Modularity	OTA Security Design [1].
ADV_LLD.1	Descriptive low-level design	OTA Security Design [1].
ADV_RCR.2	Semiformal correspondence demonstration	OTA Security Design [1].
ADV_SPM.3	Formal TOE security policy model	OTA Security Design [1].
AGD_ADM.1	Administrator guidance	3aq 12889 abaa eo
		VCS OTA Technical Manual.
AGD_USR.1	User guidance	AL1V-03-00625-A-P VCS VCF Operator Manual.
ALC_DVS.1	Identification of security measures	PRO-0139 Utg. 2 Sikringsutstyr for Thales Communications AS.
ALC_LCD.2	Standardised life-cycle model	3aq 21530 xaaa OTA CM plan
ALC_TAT.2	Compliance with implementation standards	3aq 21530 xaaa OTA CM plan,
		V-SDP-207.

ATE_COV.2	Analysis of coverage	OTA Security Design [1].
ATE_DPT.2	Testing: low level design	3AQ 21530 QPZZA.
ATE_FUN.1	Functional testing	3AQ 21530 QPZZA.
ATE_IND.2	Independent testing – sample	Performed at the TCN lab by an independent evaluation agency
AVA_CCA.1	Covert channel analysis	OTA Security Design [1].
AVA_MSU.2	Validation of analysis	OTA Security Design [1].
AVA_SOF.1	Strength of TOE security function evaluation	OTA Security Target.
AVA_VLA.3	Moderately resistant	OTA Security Design [1].

Table 5: Assurance measures

Ref. [5] is the document status list that includes the assurance measures listed in Table 5.

7. PROTECTION PROFILES CLAIMS

There are no Protection Profile Claims.

8. RATIONALE

8.1 Introduction

This section demonstrates that the TOE provides an effective set of IT security countermeasures within the security environment and that the TOE summary specification addresses the requirements.

8.2 Security Objectives for the TOE Rationale

Threats/ Assumptions		_	_	_	_	_	_	_	Ъ	Ъ	Ъ	Ъ	Ъ	Ъ	Ъ
Objectives	C	.T/	.≤	≤	S	A	T	Ċ	בי ס	Ξ.		ĭ. ≤	Ś	Ċ	Ň
	T.CONN.SEC.NON-SEC	T.TAMPERING	T.MISUSE	T.WRONG.SEC.IND	T.SEC.IND.MISSING	T.ACOUSTIC.PICK-UP	T.TEMPEST	T.UNAUTHORISED.USE	A.PHYSICAL	A. TRAINING	A.CLEARANCE	A.MAN.AUTHORISED	A.VCS.COM	A.USAGE	A.AUDIT
	Z	PE	S	ž	ĪZ	C C	PE	C	SIC	Ī	AR	.⊳	Ö	GE	Ξ
	SE	R	Ш	G	D.	Ĕ	N I	Ξ.	A	N	Ą	L L	R		
	C.I	NG		Ĕ	SIN 2	<u>C</u>		R			Ω.	H	_		
	õ			$\frac{\circ}{=}$	SS	0 0		ISE				R			
	Z			€	Z	<u></u>		Ü				SE			
	SE				0,	P		C S				Θ			
	C					_		ň							
O.ALARM.FAILURE	х			х											
O.ALARM.FW			х												
O.CROSS-TALK	Х					Х									
O.FILTER			х												
O.SEC.ATTRIBUTES			х					Х							
O.SEC.NON-SEC	Х														
O.SELF.TEST	Х			Х											
O.TX.STATUS					Х										
NO.SEALING		Х													
NO.TEMPEST	Х						Х								
OE.AUDIT															Х
OE.MAN.ACCES								Х				Х			
OE.MAN.ALARM	Х		х												
OE.RECORDING								Х							
NOE.ACCESS.CTRL									Х		Х				
NOE.AUDIT															Х
NOE.CCI		х								Х					
NOE.CLEARANCE											Х				
NOE.INSTALL	Х						Х		Х	Х			Х	Х	Х
NOE.MAN.TRAIN	Х		Х							Х					
NOE.NEIGHBOURS						Х									
NOE.PHYS.PROT		Х							Х						
NOE.USER.TRAIN	Х			Х	Х			Х		Х					

Table 6 Mapping of Objectives to Threats and Assumptions

As can be seen from Table 6, at least one objective, either TOE or environment, as applicable meets all threats and assumptions. The coverage of the threats and assumptions countered by the TOE is discussed in the subsections below.

T.CONN.SEC.NON-SEC

The TOE controls the separation of non-secure and secure information and the information flowing from the audio interfaces to/from the non-secure/secure networks (O.SEC.NON-SEC). The audio handling on the TOE will block secure information to the audio outputs, when there is a possibility that non-secure microphones may pick up classified information (O.CROSS-TALK). The TOE will eliminate the threat that classified information can exist on the loudspeaker that could be picked up by non-secure microphones

(O.CROSS-TALK). A failing in domain separation will be detected during power-up and/or normal operation (O.SELF.TEST). A local alarm indication is given by detection of hardware or software failure (O.ALARM.FAILURE). The alarm is reported to the management system (if possible) which will raise an alarm to the management operator (OE.MAN.ALARM). All users of VCS are fully trained to use, handle and interpret the VCS equipment (NOE.USER.TRAIN), (NOE.MAN.TRAIN). The TOE is installed (NOE.INSTALL) and given TEMPEST protection (NO.TEMPEST) according to established guidelines.

T.TAMPERING

To prevent tampering the TOE is installed in physical protected area that is provided with access control system (NOE.PHYS.PROT). The TOE is also sealed, so it is easy to see that the seal has been broken (NO.SEALING). Periodical manual inspection will detect possible tampering (NOE.CCI).

T.MISUSE

The TOE will receive firewall traffic threshold from the management system and ensure that only valid values are accepted (O.SEC.ATTRIBUTES). All messages from the secure network to the non-secure network are checked in the TOE firewall (O.FILTER). The firewall will report an alarm to the management system if it discovers possible unauthorised use of covert channels or if a message is rejected (O.ALARM.FW). The management system will then raise alarm to the management operator (OE.MAN.ALARM). The manager is trained to respond correctly to the firewall alarm (NOE.MAN.TRAIN) to stop any attempt to misuse the covert channels.

T.WRONG.SEC.IND

If a security indicator to the VCF user fails, the TOE will block the signals from the microphone to the nonsecure network (O.SELF.TEST). A localalarm is always given by detection of hardware or software failure (O.ALARM.FAILURE). All VCF users are fully trained in the correct use and interpretation of the TOE (NOE.USER.TRAIN).

T.SEC.IND.MISSING

The VCF user shall always have a clear indication whether the microphone is connected to the secure or non-secure network (O.TX.STATUS). All VCF users are fully trained in the correct use and interpretation of the TOE (NOE.USER.TRAIN).

T.ACOUSTIC.PICK-UP

The audio handling on the TOE will block secure information to the audio outputs, when there is a possibility that non-secure microphones on the TOE may pick up classified information (O.CROSS-TALK). The TOE will eliminate the threat that classified information can exist on the loudspeaker that could be picked up by non-secure microphones (O.CROSS-TALK). To prevent acoustic pick up from neighbouring VCF users, each VCF user is made aware of ongoing non-secure transmission on the neighbouring VCFs (NOE.NEIGHBOURS). The TOE will minimise the risk that non-secure microphones can pick up classified information by blocking the microphone when not used (O.CROSS-TALK).

T.TEMPEST

The TOE shall be installed according to VCS installation guidelines (NOE.INSTALL), which complies with the TEMPEST installation guidelines. NSM performs TEMPEST evaluation and certification of the TOE (NO.TEMPEST).

T.UNAUTHORISED.USE

Users need special authorisation to handle the configuration and management part of the VCS (OE.MAN.ACCES), and all received security attributes are checked by the TOE (O.SEC.ATTRIBUTES).

The voice from the VCF will be recorded and unauthorised used can be exposed (OE.RECORDING). All VCF users are fully trained in the correct use and interpretation of the TOE (NOE.USER.TRAIN).

A.PHYSICAL

The VCS including the TOE must be installed accordingly to the installation guidelines (NOE.INSTALL). Only authorised persons shall be given physical access to the VCS (NOE.ACCESS.CTRL). The TOE must be installed in a physical protected area, minimum approved for the highest security level of information handled in the system (NOE.PHYS.PROT).

A.TRAINING

All users of VCS are fully trained to use, handle and interpret the VCS equipment (NOE.CCI), (NOE.USER.TRAIN), (NOE.MAN.TRAIN). The technicians should be trained to install the VCS including the TOE accordingly to the installation guidelines (NOE.INSTALL).

A.CLEARANCE

Only authorised persons shall be given physical access to the VCS (NOE.ACCESS.CTRL). All VCF users have the minimum clearance for the maximum-security level of information handled in the system (NOE.CLEARANCE).

A.MAN.AUTHORISED

Special authorisation is required to grant access to handle configuration and management of the VCS (OE.MAN.ACCESS).

A.VCS.COM / A.USAGE

The VCS including the TOE must be installed accordingly to the installation guidelines (NOE.INSTALL).

A.AUDIT

All audit data is stored on a secure way and authorised users ensures that the logs are maintained and inspected on a regular basis, and ensures that proper action is taken on any breaches of security (OE.AUDIT), (NOE.AUDIT). The audit functionality is put outside the TOE (NOE.INSTALL).

8.3 Security Requirements Rationale

8.3.1 Requirements are appropriate

Table 7 identifies which SFRs satisfy the Objectives in chapter 4.

Component	FA	FAU	FDP	Е	FDP	FMT	FMT	FMT	FMT	FPT	FPT	FΡ	뀨	Γ
Objectives]⊂	,	P	무	P	1		1	1		1 .	_ ⊣	PT	Ţ,
	ARP	Ŗ	IFC	Ī	 		Σ.	MSA.2	_MSA.3	_AMT.1	FLS.1	PHP.	SEP.1	TRP.1
		.P	i N	.'' ב	." 0	Ϋ́	MSA.1	ÅS A	SA.	1	S.1	P.1	Ţ	P
	.1(1)	ARP.1(2)				<u>`</u> _	-	Ν	ω	_		_	–	_
))												
O.ALARM.FAILURE	Х													
O.ALARM.FW		х	х		х									
O.CROSS-TALK			х	х										
O.FILTER			х										х	
O.SEC.ATTRIBUTES				Х		Х	х	Х	Х					
O.SEC.NON-SEC	х	х	х							Х	Х		Х	
O.SELF.TEST										х	х			
O.TX.STATUS			х	х										х
NO.SEALING												х		

Table 7: Mapping of Objectives to SFRs

As it can be seen in Table 7 all objectives are satisfied by at least one SFR and all SFRs are required to meet at least one objective. Therefore, as demonstrated in Table 6 and Table 7 all SFRs specified for the TOE are appropriate to counter the threats and meet the objectives of the TOE.

8.3.1.1 Security Functional Requirements vs. Objectives

FAU_ARP.1(1) Security alarms

The TOE will raise a local alarm indication, and if possible, transmit an alarm to the management system if a TOE hardware or software failure is detected (O.ALARM.FAILURE). A failure that is reported may compromise the secure/non-secure protection (O.SEC.NON-SEC).

FAU_ARP.1(2) Security alarms

The TOE will transmit an alarm/event to the management when the firewall traffic threshold is exceeded, a message is rejected in the firewall or the threshold value for generating alarm exceeds the maximum legal value (O.ALARM.FW). A failure that is reported may compromise the secure/non-secure protection (O.SEC.NON-SEC).

FDP_IFC.2 Complete information flow control

The TOE has complete information flow control that controls all information flow. The information flow control prevents secure information to be transferred to non-secure channels (O.SEC.NON-SEC). Unacceptable acoustic cross-talk is prevented by blocking of audio devices (O.CROSS-TALK). The TOE gives correct security status, which prevents the user to talk classified on non-secure channels (O.TX.STATUS). The TOE filters all messages sent from the secure network to the non-secure network (O.FILTER) and will raise an alarm when a message is rejected (O.ALARM.FW)

FDP_IFF.1 Simple security attributes

The transmission security status is a security attribute (O.SEC.ATTRIBUTES) that controls the information flow (O.TX.STATUS, O.CROSS-TALK).

FDP_IFF.6 Illicit information flow monitoring

The illicit information flow monitoring will give an alarm if the traffic threshold is exceeded or a message is rejected in the firewall (O.ALARM.FW).

FMT_MOF.1 Management of security functions behaviour

The TOE shall ensure that the TOE mode is an installation parameter (O.SEC.ATTRIBUTES).

FMT_MSA.1 Management of security attributes

The validity of all security attributes received from the environment, are checked by the TOE (O.SEC.ATTRIBUTES).

FMT_MSA.2 Secure security attributes

The TOE checks that the security attributes are secure (O.SEC.ATTRIBUTES).

FMT_MSA.3 Static attribute initialisation

The default values for the firewall traffic threshold values shall be zero (O.SEC.ATTRIBUTES).

FPT_AMT.1 Abstract machine testing

Security critical functions will be tested by a combination of power-up tests, periodic tests, and/or continuous tests (O.SELF.TEST). A failure detected during this test, may compromise the secure/non-secure protection (O.SEC.NON-SEC).

FPT_FLS.1 Failure with preservation of secure state

The TOE is designed to fail in a safe manner. This includes security indicator failure, failure during self-test (O.SELF.TEST) and failure that compromises the secure/non-secure protection (O.SEC.NON-SEC).

FPT_PHP.1 Passive detection of physical attack

The TOE has sealing (NO.SEALING) to protect the TOE against tampering.

FPT_SEP.1 TSF domain separation

To handle both secure and non-secure information (O.SEC.NON-SEC), the TOE has well defined division between the secure and non-secure domain. All message transferred from the secure network to the non-secure network is filtered in the firewall (O.FILTER).

FTP_TRP.1 Trusted path

The TOE gives the VCF user an unambiguous indication of whether the microphone is connected to a non-secure channel (O.TX.STATUS).

8.3.1.2 Objectives vs. Security Functional Requirements

O.ALARM.FAILURE

The TOE will raise a local alarm indication and provides automatic alarm sending to the management system FAU_ARP.1(1), if a potential security violation is detected due to failure in the TOE.

O.ALARM.FW

FAU_ARP.1(2) provides automatic alarm sending to the management system, if a potential security violation is detected.

The TOE shall ensure that information transmitted from secure domain to non-secure domain is unclassified. This is handled by FDP_IFC.2 that provides the information flow control trough the TOE and rejects attempts to send unacceptable messages transmitted in the direction from the secure domain to the non-secure domain. An alarm will be sent to the management system when a message is rejected.

FDP_IFF.6 provides monitoring of exploitation of covert channels in the TOE (i.e. through the firewall) and provides automatic alarm sending to the management system, if a potential security violation is detected (i.e. a traffic threshold is exceeded).

O.CROSS-TALK

The TOE shall control the information to/from the TOE audio interfaces to prevent unacceptable acoustic cross-talk. This is handled by FDP_IFC.2 that provides the information flow control trough the TOE.

The information flow control rules are dependent of the transmission security status as handled by FDP_IFF.1.

O.FILTER

The TOE shall ensure that information transmitted from secure domain to non-secure domain is unclassified. This is handled by FDP_IFC.2 that provides the information flow control trough the TOE.

FPT_SEP.1 provides separation of the TOE domains: secure domain and non-secure domain.

O.SEC.NON-SEC

FAU_ARP.1(1) will raise a local alarm indication, and if possible, send an alarm to the management system, if a potential security violation is detected due to failure in the TOE.

FAU_ARP.1(2) will provide automatic alarm sending to the management system, if a potential security violation is detected in the firewall.

FDP_IFC.2 provides the information flow control trough the TOE that prevents information to flow from secure domain to non-secure domain except information that TOE as verified is unclassified.

FPT_AMT.1 provides that security critical functions are tested by a combination of power-up tests, periodic tests and/or continuous tests.

FPT_FLS.1 provides preservation of a secure state after a single point of failure and security indicator failure.

FPT_SEP.1 provides separation of the TOE domains: secure domain and non-secure domain.

O.SEC.ATTRIBUTES

The information flow control rules are dependent of the transmission security status as handled by FDP_IFF.1.

FMT_MOF.1 ensures that the TOE mode of operation is an installation parameter.

FMT_MSA.1 provides check validity on all security attributes received by the TOE.

FMT_MSA.2 provides that the security attributes are secure.

FMT_MSA.3 provides that the default values for the firewall traffic threshold are restrictive.

O.SELF.TEST

FPT_AMT.1 provides that security critical functions are tested by a combination of power-up tests, periodic tests and/or continuous tests.

FPT_FLS.1 provides preservation of a secure state after a single failure and security indicator failure.

O.TX.STATUS

FDP_IFC.2 provides the information flow control trough the TOE. This information flow is controlled by the transmission security status.

FDP_IFF.1 provides the VCF user an unambiguous indication whether the microphone is connected to a non-secure channel using a trusted channel provided by FTP_TRP.1.

NO.SEALING

FPT_PHP.1 provides the passive protection of the TOE.

8.3.2 Environment requirements are appropriate

Table 8 identifies which Security requirements for the IT environment that satisfy the Objectives in chapter 4.

Components Environment IT Objectives	FAU_ARP.1.Env	FAU_GEN.1	FAU_SAA.1	FAU_SAR.1	FAU_STG.1	FIA_UAU.1	FIA_UID.1	FMT_SMR.1	FPT_STM.1
OE.AUDIT		х	Х	х	х			х	х
OE.MAN.ACCES						х	Х	Х	
OE.MAN.ALARM	Х		Х						
OE.RECORDING		Х		Х	Х				х

Table 8: Mapping of Environment IT Objectives to Components

As it can be seen in Table 8, all objectives are satisfied by at least one Security requirement for the IT environment and all Security requirements for the IT environment are required to meet at least one Environment IT Objectives.

8.3.2.1 Environment IT Security Objectives vs. Security Requirements for the IT Environment

OE.AUDIT

The management system shall receive auditable events indicating type of event and outcome of the event from the TOE and store them with timestamp (FPT_STM.1) and TOE identity (FAU_GEN.1). All auditable events that are defined as security related events are recognised by the management system (FAU_SAA.1). The management system shall protect the stored audit records from unauthorised deletion and prevent modifications (FAU_STG.1). Authorised management system security operators (FMT_SMR.1) can read the stored event records (FAU_SAR.1).

OE.MAN.ACCES

Management operators must identify themselves (FIA_UID.1) and authenticate themselves (FIA_UAU.1) before they can perform management and configuration and manage audit records as determined by their role (FMT_SMR.1).

OE.MAN.ALARM

The management system shall raise an alarm (FAU_ARP.1.Env) upon reception of an alarm or auditable event which potentially can indicate a security violation (FAU_SAA.1).

OE.RECORDING

The IT environment shall receive audio to be recorded from the TOE and store it with timestamp (FPT_STM.1) and information that can be used to uniquely identify the VCF and the VCF user (FAU_GEN.1). The recorded voice shall be protected for a specified period against modification (FAU_STG.1). It shall be possible to replay the recorded voice (FAU_SAR.1) from a given VCF.

8.3.3 Security dependencies are satisfied

Table 9 shows a mapping of Functional Components to their dependencies.

Functional Component	Dependency	Included
TOE Security Functional Requirements		
FAU_ARP.1(1)	FAU_SAA.1	YES
FAU_ARP.1(2)	FAU_SAA.1	YES
FDP_IFC.2	FDP_IFF.1	YES
FDP_IFF.1	FDP_IFC.1	YES
	FMT MSA.3	YES
FDP_IFF.6	AVA.CCA.1	YES
	FDP_IFC.1	YES
FMT_MOF.1	FMT_SMR.1	YES
FMT_MSA.1	FDP_IFC.1	YES
	(FDP_ACC.1)	NO
	FMT.SMR.1	YES
FMT_MSA.2	ADV_SPM.1	YES
	FDP_IFC.1	YES
	FMT_MSA.1	YES
	FMT_SMR.1	YES
FMT_MSA.3	FMT_MSA.1	YES
	FMT_SMR.1	YES
FPT_AMT.1	None	
FPT_FLS.1	ADV_SPM.1	YES
FPT_PHP.1	FMT_MOF.1	YES
FPT_SEP.1	None	
FTP_TRP.1	None	
Security requirements for the IT environment		
FAU_ARP.1.Env	FAU_SAA.1	YES
FAU_GEN.1	FPT_STM.1	YES
FAU_SAA.1	FAU_GEN.1	YES
FAU_SAR.1	FAU_GEN.1	YES
FAU_STG.1	FAU_GEN.1	YES
FIA_UAU.1	FIA_UID.1	YES
FIA_UID.1	None	
FMT_SMR.1	FIA.UID.1	YES
FPT_STM.1	None	

Table 9: Security Requirements dependencies

The dependency FMT_MSA.1 -> FDP_ACC.1 is not required as FMT_MSA.1 -> FDP_IFC.1 is included (only one of these must be included according to CC).

- Note1: FDP_IFF.6, FMT_MSA.1 and FMT_MSA.2 have a dependency to FDP_IFC.1, which is covered by FDP_IFC.2.
- Note2: FMT_MSA.2 and FPT_FLS.1 have a dependency to ADV_SPM.1, which is covered by ADV_SPM.3.

8.4 TOE summary specification rationale

Table 10 shows how TOE Security Functions satisfy SFRs.

TOE Security functions	SFRs	Description
SF.Security.Alarm	FAU_ARP.1(1), FAU_ARP.1(2)	The TOE security alarm function will raise security alarms automatically upon a potential security violation detected by the TOE firewall (FAU_ARP.1(2)), and if possible, upon detection of a failure in the TOE (FAU_ARP.1(1)).
SF.Information.Flow.Control	FDP_IFC.2, FDP_IFF.1, FDP_IFF.6	The TOE information flow control controls all information flows (FDP_IFC.2) determined by the transmission security status (FDP_IFF.1) and monitors possible misuse of the covert channel in the TOE firewall (FDP_IFF.6).
SF.Security.Management	FMT_MOF.1, FMT_MSA.1, FMT_MSA.2, FMT_MSA.3	The TOE security management function has a mode of operation as installation parameter (FMT_MOF.1) and receives firewall traffic threshold from the management system (FMT_MSA.1). These values are validated (FMT_MSA.2) and the default values are restrictive (FMT_MSA.3).
SF.Self.Test	FPT_AMT.1	The TOE self-test function performs an underlying abstract machine testing.
SF.Fail.Secure	FPT_FLS.1	The fail secure function preserves a secure state after failure.
SF.Passive.Protection	FPT_PHP.1	The TOE sealing is constructed so that physical tampering is easily discovered.
SF.Domain.Separation	FPT_SEP.1	The domain separation function separates the TOE domain into non-secure network and secure network.
SF.Trusted.Path	FTP_TRP.1	The TOE has trusted path/channels to the VCF user to ensure that the VCF user unambiguously is made aware whether the microphone is connected to a non- secure channel. The microphone is directly connected to the TSF.

Table 10: TOE Security Functions satisfy SFRs

Strength of TOE security function analysis shall be performed on probabilistic or permutational functions.

The TOE does not have any probabilistic or permutational functions. Hence, there are no TOE security functions having a TOE security function claim and there is no further strength of TOE security function analysis required.