


IDmove v5 on SCR404U in EAC configuration with AA in option

Public Security Target

ISSUE: 6.0





	DOCUMENT REVISION HISTORY			
Issue	Date	Author	Purpose	
1	25/10/2023	IDEMIA	Creation of the document	
2	30/10/2023	IDEMIA	Update with PACE-CAM product identification	
3	08/11/2023	IDEMIA	Issue	
4	13/11/2023	IDEMIA	Issue for publication	
5	20/11/2023	IDEMIA	Issue with AGD_PRE Ed4.	
6	21/11/2023	IDEMIA	Issue with AGD_PRE Ed5.	

21/11/2023 | FQR 110 A0C0

IDEMIA Certification Secure Elements

2/130



TABLE OF CONTENTS

1	GENERA	L	11
		ODUCTION	
2		DUCTION	
		EFERENCE AND TOE REFERENCE	
	2.1.1	ST reference	
	2.1.2	TOE reference	
	2.1.3	IC identification	
	2.1.4	TOE Delivered Parts	
	2.2 TOE 2.2.1	OVERVIEWUsage and major security features of the TOE	
	2.2.2	TOE type	18
	2.2.3	TOE life cycle	19
	2.2.3.1	Life cycle overview	19
	2.2.3.2	Life cycle phases	21
	2.2.4	Required non-TOE hardware/Software/firmware	23
	2.3 TOE 2.3.1	DESCRIPTIONTOE Architecture	
	2.3.2	Integrated Circuit	25
	2.3.3	Low layer	25
	2.3.3.1	IDEMIA Basic Input/Output System (BIOS)	25
	2.3.3.2	IDEMIA Cryptographic library (Crypto)	25
	2.3.4	Platform layer	25
	2.3.4.1	Services	25
	2.3.5	Authentication Protocols	26
	2.3.5.1	Terminal Authentication (TA)	26
	2.3.5.2	Chip Authentication (CA)	26
	2.3.5.3	Password Authenticated Connection Establishment (PACE v2)	26
	2.3.5.4	Active Authentication (AA)	27
	2.3.6	Application layer	28
	2.3.6.1	Start-Up and Applications Manager (Boot)	28
	2.3.6.2	Application Creation Engine (ACRE)	28
	2.3.6.3	Resident Application (RA)	28
	2.3.6.4	Machine Readable Travel Document (MRTD)	28
	2.3.7	Other features	
	2.3.7.1	Automatic BAC phasing out	
	2.3.7.2	Enhanced protection over Sensitive biometric data reading	
	2.3.7.3	Automatic TDES SM phasing out	
3		MANCE CLAIMS	
	3.1 Com	MON CRITERIA CONFORMANCE	30
			3/130

IDEMIA Certification Secure Elements



	3.2 PRO 3.2.1	TECTION PROFILE CONFORMANCE	
	3.2.2	Assumptions	_
	3.2.3	Threats	
	3.2.4	Organizational Security Policies	
	3.2.5	Security Objectives	
		CONFORMANCE AND USAGE IN REAL LIFE	
4		Y PROBLEM DEFINITION	
•		ETS	
	4.1.1	Logical MRTD data	
	4.1.1.1	Personal Data	34
	4.1.1.2	Biometric Data	34
	4.1.1.3	EF.COM	34
	4.1.1.4	EF.SOD	34
	4.1.1.5	Chip Authentication Public Key (CA_PK)	35
	4.1.1.6	Chip Authentication Private Key (CA_SK)	35
	4.1.1.7	Active Authentication Public Key (AA_PK)	35
	4.1.1.8	Active Authentication Private Key (AA_SK)	35
	4.1.1.9	CPLC	35
	4.1.1.1	O TOE_ID	35
	4.1.1.1	Pre-personalization Agent keys (Pre-perso_K)	35
	4.1.1.1	Personalization Agent keys (Perso_K)	35
	4.1.1.1	Secure Messaging session keys (Session_K)	35
	4.1.1.1	4 TOE Life Cycle State (LCS)	35
	4.1.1.1	5 Configuration Data	35
	4.1.1.1	6 Updatable Data	36
	4.1.2	Authenticity of the MRTD's chip	36
	4.1.3	Assets related to Update Mechanism	36
	4.1.3.1	Secret Cryptographic Update Keys	36
	4.1.3.2	Meta-Data	36
	4.1.3.3	Update Data	36
	4.1.3.4	Update Log Data	36
	4.1.3.5	Update Package	36
	4.1.3.6	Update Package Verification Status	37
	4.1.3.7	Version Information	37
	4.1.3.8	Load Secure Key (LSK) and Diversified LSK (DIV_LSK, DIV2_LSK)	37
		JECTS	
	4.2.1	Overview	
	4.2.2	IC manufacturer	
	4.2.3	MRTD packaging responsible	
	4.2.4	Embedded software loading responsible	38
			4/130



4.2.5	Pre-personalization Agent	38
4.2.6	Personalization Agent	38
4.2.7	Country Verifying Certification Authority	38
4.2.8	Document Verifier	38
4.2.9	Terminal	38
4.2.10	Inspection system (IS)	38
4.2.11	MRTD Holder	39
4.2.12	Traveler	39
4.2.13	Attacker	39
	UMPTIONS	
4.3.1	A.MRTD_Manufact "MRTD manufacturing on steps 4 to 6"	
4.3.2	A.MRTD_Delivery "MRTD delivery during steps 4 to 6"	
4.3.3	A.Pers_Agent "Personalization of the MRTD's chip"	
4.3.4	A.Insp_Sys "Inspection Systems for global interoperability"	
4.3.5	A.Signature_PKI "PKI for Passive Authentication"	
4.3.6	A.Auth_PKI "PKI for Inspection Systems"	41
4.3.7	$\textbf{A.Insp_Sys_Chip_Auth} \ \text{``Inspection Systems for global interoperability on chip authenticity''}.$	41
	EATS	
4.4.1	T.Read_Sensitive_Data "Read the sensitive biometric reference data"	
4.4.2	T.Forgery "Forgery of data on MRTD's chip"	
4.4.3	T.Counterfeit "MRTD's chip"	
4.4.4	T.Abuse-Func "Abuse of Functionality"	
4.4.5	T.Information_Leakage "Information Leakage from MRTD's chip"	
4.4.6	T.Phys-Tamper "Physical Tampering"	
4.4.7	T.Malfunction "Malfunction due to Environmental Stress"	
4.4.8	T.Configuration "Tampering attempt of the TOE during preparation"	
4.4.9	T. Forgery_Supplemental_Data "Forgery of supplemental data stored in the TOE"	44
4.4.10	T.Unauthorized_Load	
4.4.11	T.Bad_Activation	
4.4.12	T.DES_Session_Key_Uncovery "DES session keys are uncovered"	45
4.4.13	Threats for Update mechanism	46
4.4.14	T.FaTSF "Faulty TSF"	46
4.4.15	T.UaU "Unauthorized Update"	46
4.5 ORG 4.5.1	SANISATIONAL SECURITY POLICIES	
4.5.2	P.Sensitive_Data "Privacy of sensitive biometric reference data"	47
4.5.3	P.Manufact "Manufacturing of the MRTD's chip"	47
4.5.4	P.Personalization "Personalization of the MRTD by issuing State or Organization only"	47
4.5.5	OSP from PP Module for Update mechanism	47
4.5.5.1	P.Code_Confidentiality	47
4.5.5.2	P.Secure_Environment	47
	\rangle	5/130



	4.5.5.3	P.Eligible_Terminals_Only	48
5	SECURIT	Y OBJECTIVES	48
į	5.1 SECI 5.1.1	JRITY OBJECTIVES FOR THE TOE	
	5.1.2	OT.Data_Int "Integrity of personal data"	48
	5.1.3	OT.Sens_Data_Conf "Confidentiality of sensitive biometric reference data"	48
	5.1.4	OT.Identification "Identification and Authentication of the TOE"	48
	5.1.5	OT.Chip_Auth_Proof "Proof of MRTD's chip authenticity"	49
	5.1.6	OT.Prot_Abuse-Func "Protection against Abuse of Functionality"	49
	5.1.7	OT.Prot_Inf_Leak "Protection against Information Leakage"	49
	5.1.8	OT.Prot_Phys-Tamper "Protection against Physical Tampering"	49
	5.1.9	OT.Prot_Malfunction "Protection against Malfunctions"	49
	5.1.10	OT.Configuration "Protection of the TOE preparation"	49
	5.1.11	OT.Update_File "Modification of file in Operational Use Phase"	50
	5.1.12	OT.AC_SM_Level "Access control to sensitive biometric reference data according to SM level	".50
	5.1.13	OT.DES_SM_Expiration "Automatic deactivation of DES-based secure messaging"	50
	5.1.14	OT.DBI "Digital Blurring of Images"	50
	5.1.15	OT.Update_Mechanism "TOE Update Mechanism"	
	5.1.16	OT.Enc_Sign_Update "Encrypted-then-signed Update Packages"	50
	5.1.17	OT.Update_Terminal_Auth "Updates only by authenticated Update Terminals"	50
	5.1.18	OT.Attack_Detection "Detection of Attacks on the TOE using the Update Mechanism"	50
	5.1.19	OT.Key_Secrecy "Key Secrecy of Cryptographic Update Keys"	
į	5.2 S ECI 5.2.1	JRITY OBJECTIVES FOR THE OPERATIONAL ENVIRONMENT	
	5.2.1.1	OE.MRTD_Manufact "Protection of the MRTD Manufacturing"	51
	5.2.1.2	OE.MRTD_Delivery "Protection of the MRTD delivery"	51
	5.2.1.3	OE.Personalization "Personalization of logical MRTD"	51
	5.2.1.4	OE.Pass_Auth_Sign "Authentication of logical MRTD by Signature"	51
	5.2.1.5	OE.Auth_Key_MRTD "MRTD Authentication Key"	52
	5.2.1.6	OE.Authoriz_Sens_Data "Authorization for Use of Sensitive Biometric Reference Data"	52
	5.2.1.7	OE.BAC_PP "Fulfillment of the Basic Access Control Protection Profile"	52
	5.2.2	Receiving State or Organization	52
	5.2.2.1	OE.Exam_MRTD "Examination of the MRTD passport book"	52
	5.2.2.2	OE.Exam_Chip_Auth "Examination of the chip authenticity"	52
	5.2.2.3	OE.Passive_Auth_Verif "Verification by Passive Authentication"	52
	5.2.2.4	OE.Prot_Logical_MRTD "Protection of data from the logical MRTD"	53
	5.2.2.5	OE.Ext_Insp_Systems "Authorization of Extended Inspection Systems"	53
	5.2.1	OEs from PP Module for Update mechanism	53
	5.2.1.1	OE.Secure_Environment	53
	5.2.1.2	OE.Eligible_Terminals_Only	53
			6/130



	5.2.2	Security Objectives for the Development and Production Environment	53
	5.2.2.1	OE.Code_Confidentiality	53
	5.3 SEC 5.3.1	URITY OBJECTIVES RATIONALE	
	5.3.2	Rationales for Assumptions	
	5.3.2.1	A.MRTD_Manufact	
	5.3.2.2		
	5.3.2.3	_ •	
	5.3.2.4	_ 0	
	5.3.2.5	A.Insp_Sys_Chip_Auth	
	5.3.2.6		
	5.3.2.7	A.Auth_PKI	57
	5.3.3	Rationales for Threats	58
	5.3.3.1	T.Read_Sensitive_Data	58
	5.3.3.2	T.Forgery	58
	5.3.3.3	T.Counterfeit	58
	5.3.3.4	T.Abuse-Func	59
	5.3.3.5	T.Information_Leakage, T.Phys-Tamper and T.Malfunction	59
	5.3.3.6	T.Configuration	59
	5.3.3.7	T.Forgery_Supplemental _Data	59
	5.3.3.8	T.DES_Session_Key_Uncovery	59
	5.3.3.9	T.FaTSF	59
	5.3.3.10	0 T.UaU	60
	5.3.4	Rationales for Organisational Security Policies	
	5.3.4.1	P.BAC-PP	
	5.3.4.2		
	5.3.4.3	P.Personalization	
	5.3.4.4	P.Sensitive_Data	
	5.3.4.5	The organizational security policies for Update Mechanism	
6	EXTEND	ED COMPONENTS DEFINITION	62
	6.1 EXT	ENDED COMPONENTS DEFINITION	
	6.1.2	Definition of the Family FCS_RND	63
	6.1.3	Definition of the Family FIA_API	64
	6.1.4	Definition of the Family FMT_LIM	65
	6.1.5	Definition of the Family FPT_EMS	66
7	SECURIT	Y REQUIREMENTS	67
	7.1 SEC 7.1.1	URITY FUNCTIONAL REQUIREMENTS	
	7.1.1.1	FAU_SAS.1 "Audit Storage"	
ı	7.1.2	Class _i FCS "Cryptographic _i Support"	
) >	7/130



7.1.2.1	FCS_CKM.1 "Cryptographic key generation"	70
7.1.2.2	FCS_CKM.4 "Cryptographic key destruction"	71
7.1.2.3	FCS_COP.1 "Cryptographic operation"	72
7.1.2.4	FCS_RND.1 "Quality metric for random numbers"	74
7.1.3	Class FIA "Identification and Authentication"	74
7.1.3.1	FIA_UID.1 "Timing of identification"	74
7.1.3.2	FIA_UAU.1 "Timing of authentication"	75
7.1.3.3	FIA_UAU.4 "Single-use authentication mechanisms"	75
7.1.3.4	FIA_UAU.5 "Multiple authentication mechanisms"	76
7.1.3.5	FIA_UAU.6 "Re-authenticating"	78
7.1.3.6	FIA_AFL.1 "Authentication failure handling"	78
7.1.3.7	FIA_API.1 "Authentication Proof of Identity"	78
7.1.4	Class FDP "User Data Protection"	79
7.1.4.1	FDP_ACC.1 "Subset access control"	79
7.1.4.2	FDP_ACF.1 "Basic Security attribute based access control"	79
7.1.4.3	FDP_UCT.1 "Basic data exchange confidentiality"	83
7.1.4.4	FDP_UIT.1 "Data exchange integrity"	83
7.1.4.5	FDP_ITC.1 "Import of user data without security attributes"	85
7.1.4.6	FDP_IFC.1/UPD "Subset information flow control	85
7.1.4.7	FDP_IFF.1/UPD "Simple security attributes"	85
7.1.4.8	FDP_RIP.1 "Subset residual information protection"	87
7.1.5	Class FMT "Security Management"	87
7.1.5.1	FMT_MOF "Management of functions in TSF"	87
7.1.5.2	FMT_SMF.1 "Specification of Management Functions"	88
7.1.5.3	FMT_SMR.1 "Security roles"	88
7.1.5.4	FMT_LIM.1 "Limited capabilities"	89
7.1.5.5	FMT_LIM.2 "Limited availability"	90
7.1.5.6	FMT_MTD.1 "Management of TSF data"	90
7.1.5.7	FMT_MTD.3 "Secure TSF data"	94
7.1.6	Class FPT "Protection of the Security Functions"	95
7.1.6.1	FPT_EMS.1 "TOE Emanation"	95
7.1.6.2	FPT_FLS.1 "Failure with preservation of secure state"	96
7.1.6.3	FPT_TST.1 "TSF testing"	97
7.1.6.4	FPT_PHP.3 "Resistance to physical attack"	97
7.1.7	Class FTP "Trusted path/channels"	97
7.1.7.1	FTP_ITC.1 "Inter-TSF trusted channel"	97
	URITY ASSURANCE REQUIREMENTS	
7.2.1	EAL rationale	
7.2.2	EAL augmentation rationale	
7.2.2.1	ALC_DVS.2 "Sufficiency of security measures"	99
	\rangle	8/130



7.2.2.2	AVA_VAN.5 "Advanced methodical vulnerability analysis" and others augmentations	99
7.2.3	Dependencies	99
	URITY REQUIREMENTS RATIONALE	
7.3.1	Security Functional Requirements Rationale	
7.3.1.1	Overview	
7.3.1.2	OT.AC_Pers	
7.3.1.3	OT.Data_Int	
7.3.1.4	OT.Sens_Data_Conf	
7.3.1.5		
7.3.1.6	OT.Chip_Auth_Proof	
7.3.1.7	_	
7.3.1.8	OT.Prot_Inf_Leak	
7.3.1.9	- , , ,	
7.3.1.1		
7.3.1.1	1 OT.Configuration	107
7.3.1.1	'	
7.3.1.1	3 OT.DBI	109
7.3.1.1	4 OT.Update_Mechanism	110
7.3.1.1	5 OT.Enc_Sign_Update	110
7.3.1.1	6 OT.Update_File	110
7.3.1.1	7 OT.AC_SM_Level	110
7.3.1.1	8 OT.Update_Terminal_Auth	111
7.3.1.1	9 OT.Attack_Detection	111
7.3.1.2	OT.Key_Secrecy	111
7.3.2	Dependency Rationale	111
7.3.2.1	Overview	
7.3.2.2	Rationale for the exclusion of dependencies	114
B TOE SUM	MMARY SPECIFICATION	116
	SUMMARY SPECIFICATION	
8.1.1	Overview	
8.1.2	Access Control in Reading	
8.1.3	Access Control in Writing	
8.1.4	Active Authentication	
8.1.5	Extended Access Control	
8.1.6	MRTD Personalization	
8.1.7	Physical Protection	
8.1.8	MRTD Pre-personalization	
8.1.9	Safe State Management	
8.1.10	Secure Messaging	
8.1.11	Self Tests	118
	\ \ \ \ \ \	
	1 / /	9/130



10	LITEDATUDE	120
9.2	ACRONYMS	127
9.1	GLOSSARY	122
9 (SLOSSARY AND ACRONYMS	122
8.2	SFR AND TSF	119
8	3.1.12 Update Mechanism	119

))))))

IDEMIA Certification Secure Elements



1 GENERAL

1.1 Introduction

This security target describes the security needs induced by the IDmove v5 on IDEMIA in EAC configuration with AA in option.

The objectives of this Security Target are to:

- describe the Target of Evaluation (TOE), its life cycle and to position it in the smart card life cycle,
- describe the security environment of the TOE including the assets to be protected and the threats to be countered by the TOE and by the operational environment during the platform active phases,
- describe the security objectives of the TOE and its supported environment in terms of integrity and confidentiality of sensitive information. It includes protection of the TOE (and its documentation) during the product active phases,
- specify the security requirements including the TOE functional requirements, the TOE assurance requirements and the security requirements for the environment,
- describe the summary of the TOE specification including a description of the security functions and assurance measures that meet the TOE security requirements,
- present evidence that this ST is a complete and cohesive set of requirements that the TOE provides on an
 effective set of IT security countermeasures within the security environment, and that the TOE summary
 specification addresses the requirements.

1.2 Product overview

IDmove v5 is a multi-configuration MRTD product. It provides four configurations, which are:

- IDmove v5 on SCR404U in BAC configuration with AA and/or CA in option,
- IDmove v5 on SCR404U in EAC configuration with AA in option,
- IDmove v5 on SCR404U in EAC with PACE configuration with AA in option,
- IDmove v5 on SCR404U in PACE configuration with AA and/or CA in option.

IDmove v5 on IDEMIA Operating System is embedded in the component identified in [IC_ST] manufactured by IDEMIA.

Mutatis mutandis, the product may also be used as an ISO driving license, compliant to ISO/IEC 18013 or ISO/IEC TR 19446 supporting EAC and AA, as both applications (MRTD and IDL) share the same protocols and data structure organization.

Therefore, in the rest of the document, the word "MRTD" MAY be understood either as a MRTD in the sense of ICAO, or a driving license compliant to ISO/IEC 18013 or ISO/IEC TR 19446 depending on the targeted usage envisioned by the issuer.

| \rightarrow \rig



2 ST INTRODUCTION

2.1 ST reference and TOE reference

2.1.1 ST reference

Title	IDmove v5 on SCR404U in EAC configuration with AA in option – Security Target	
Version	6.0	
Authors	IDEMIA	
Publication date	21/11/2023	
CC version	3.1 revision 5	
EAL	EAL5 augmented with:	
	ADV_IMP.2,	
	• ADV_INT.3,	
	• ADV_TDS.5,	
	ALC_CMC.5,	
	• ALC_TAT.3,	
	ALC_FLR.3,	
	ALC_DVS.2,	
	• ATE_COV.3,	
	ATE_FUN.2,	
	AVA_VAN.5	
PP	See [PP_EAC]	

Table 1 - ST reference

2.1.2 TOE reference

Developer name	IDEMIA
Product name	IDmove v5 on SCR404U
TOE name	IDmove v5 on SCR404U in EAC configuration with AA in option
	TOE identification
Integrated Circuit	See Table 3 - IC identification
Embedded Software	Operating System Commercial Version SAAAAR: 098912
	Operating System Unique Identifier: B7BC0108 with PACE-CAM or
	E48C0108 without PACE-CAM
User Guidance documentation	Preparative Documentation: FQR 110 A110 Ed5 and FQR 110 A17E Ed1
	Operational Documentation: FQR 110 A111 Ed3

Table 2 - TOE reference

2.1.3 IC identification

IC certificates	See [IC_CERT]
IC public Security Target	See [IC_ST]

Table 3 - IC identification



All Information and Intellectual property rights reserved at ©IDEMIA 2023



2.1.4 TOE Delivered Parts

Part of the TOE	Format	Delivery Method	Comment
Integrated Circuit			See [IC_ST]
Embedded Software	Specific file containing APDUs allowing the embedded software loading.	Encrypted file in email	The file contains all commands to be used to load the embedded software. These commands are already formatted to ensure the integrity and the confidentiality of the embedded software.
Optional Updated Code	Specific file containing APDUs allowing the additional code loading	Encrypted file in email	If necessary optional Updated package can be delivered. The file contains all updated packages for the Embedded software. The embedded software Update mechanism ensures the integrity and the confidentiality of the additional code. The updated code need to be Common Criteria certified.
Final TOE	ID1 cards, wafers, modules, inlays, ecovers, eDatapage or passeports	Secure transport	Customer can ask for rising of the security of the delivery method.
User Guidance Documentation	Personalized pdf	Encrypted file in email	-

Table 4- TOE delivery parts





2.2 TOE overview

2.2.1 Usage and major security features of the TOE

A State or Organization issues MRTDs to be used by the holder for international travel. The traveler presents a MRTD to the inspection system to prove his or her identity. The MRTD in context of this Security Target contains (i) visual (eye readable) biographical data and portrait of the holder, (ii) a separate data summary (MRZ data) for visual and machine reading using OCR methods in the Machine readable zone (MRZ) and (iii) data elements on the MRTD's chip according to LDS for contactless machine reading. The authentication of the traveler is based on (i) the possession of a valid MRTD personalized for a holder with the claimed identity as given on the biographical data page and (ii) optional biometrics using the reference data stored in the MRTD. The issuing State or Organization ensures the authenticity of the data of genuine MRTD's. The receiving State trusts a genuine MRTD of an issuing State or Organization.

The MRTD is viewed as unit of

- (a) the **physical MRTD** as travel document in form of paper, plastic and chip. It presents visual readable data including (but not limited to) personal data of the MRTD holder
 - (1) the biographical data on the biographical data page of the passport book,
 - (2) the printed data in the Machine-Readable Zone (MRZ) and
 - (3) the printed portrait.
- (b) the **logical MRTD** as data of the MRTD holder stored according to the Logical Data Structure [ICAO_9303] as specified by ICAO on the contactless integrated circuit. It presents contactless readable data including (but not limited to) personal data of the MRTD holder
 - (1) the digital Machine Readable Zone Data (digital MRZ data, EF.DG1),
 - (2) the digitized portraits (EF.DG2),
 - (3) the optional biometric reference data of finger(s) (EF.DG3) or iris image(s) (EF.DG4) or both
 - (4) the other data according to LDS (EF.DG5 to EF.DG16) and
 - (5) the Document security object.

The issuing State or Organization implements security features of the MRTD to maintain the authenticity and integrity of the MRTD and their data. The MRTD as the passport book and the MRTD's chip is uniquely identified by the Document Number.

The physical MRTD is protected by physical security measures (e.g. watermark on paper, security printing), logical (e.g. authentication keys of the MRTD's chip) and organizational security measures (e.g. control of materials, personalization procedures) [ICAO_9303]. These security measures include the binding of the MRTD's chip to the passport book.

The logical MRTD is protected in authenticity and integrity by a digital signature created by the document signer acting for the issuing State or Organization and the security features of the MRTD's chip.

The ICAO defines in [ICAO_9303] the baseline security methods Passive Authentication and the optional advanced security methods Basic Access Control to the logical MRTD, Active Authentication of the MRTD's chip, Extended Access Control to and the Data Encryption of additional sensitive biometrics as optional security measure in the 'ICAO Doc 9303' [ICAO_9303]. The Passive Authentication Mechanism and the Data Encryption are performed completely and independently on the TOE by the TOE environment.

This security target addresses the protection of the logical MRTD (i) in integrity by write-only-once access control and by physical means, and (ii) in confidentiality by the Extended Access Control Mechanism. This protection profile addresses the Chip Authentication described in [ICAO_9303] as an alternative to the Active Authentication stated in [ICAO_9303].

| \rightarrow \rig



The confidentiality by Basic Access Control is a mandatory security feature that shall be implemented by the TOE, too. Nevertheless this is not explicitly covered by this PP as there are known weaknesses in the quality (i.e. entropy) of the BAC keys generated by the environment. Therefore, the MRTD has additionally to fulfill the 'Common Criteria Protection Profile Machine Readable Travel Document with "ICAO Application", Basic Access Control' [PP_BAC]. Due to the fact that [PP_BAC] does only consider extended basic attack potential to the Basic Access Control Mechanism (i.e. AVA_VAN.3) the MRTD has to be evaluated and certified separately. The evaluation and certification process might have taken place in advance or could – more likely – be carried out simultaneously to the current process according the PP in hand.

Application Note1: It is assumed that there are separate Security Targets for BAC and EAC. Note, that the claim for conformance to the BAC-PP [PP_BAC] does not require the conformance claim to the EAC-PP. Nevertheless claiming conformance of this (EAC-) PP requires that the TOE meets a (separate) ST conforming to the BAC-PP [PP_BAC]. Moreover, if possible with respect to the applied national scheme there might be one ST and with it one evaluation process merging the claims for [PP_BAC] and this PP at hand.

For BAC, the inspection system (i) reads optically the MRTD, (ii) authenticates itself as inspection system by means of Document Basic Access Keys. After successful authentication of the inspection system the MRTD's chip provides read access to the logical MRTD by means of private communication (secure messaging) with this inspection system [ICAO_9303], normative appendix 5.

As defined in [ICAO_9303] in part 11 §6.1, Active Authentication authenticates the contactless IC by signing a challenge sent by the IFD (inspection system) with a private key known only to the IC. For this purpose the contactless IC contains its own Active Authentication Key pair (KPrAA and KPuAA). A hash representation of Data Group 15 (Public Key (KPuAA) info) is stored in the Document Security Object (SOD) and therefore authenticated by the issuer's digital signature. The corresponding Private Key (KPrAA) is stored in the contactless IC's secure memory. By authenticating the visual MRZ (through the hashed MRZ in the Document Security Object (SOD)) in combination with the challenge response, using the eMRTD's Active Authentication Key Pair (KPrAA and KPuAA), the inspection system verifies that the Document Security Object (SOD) has been read from the genuine contactless IC, stored in the genuine eMRTD.

The security target requires the TOE to implement the Chip Authentication defined in [ICAO_9303]. The Chip Authentication prevents data traces described in [ICAO_9303], informative appendix 7, A7.3.3. The Chip Authentication is provided by the following steps: (i) the inspection system communicates by means of secure messaging established by Basic Access Control, (ii) the inspection system reads and verifies by means of the Passive Authentication the authenticity of the MRTD's Chip Authentication Public Key using the Document Security Object, (iii) the inspection system generates an ephemeral key pair, (iv) the TOE and the inspection system agree on two session keys for secure messaging in ENC_MAC mode according to the Diffie-Hellman Primitive and (v) the inspection system verifies by means of received message authentication codes whether the MRTD's chip was able or not to run this protocol properly (i.e. the TOE proves to be in possession of the Chip Authentication Private Key corresponding to the Chip Authentication Public Key used for derivation of the session keys). The Chip Authentication requires collaboration of the TOE and the TOE environment.

The security target requires the TOE to implement the Extended Access Control as defined in [ICAO_9303]. The Extended Access Control consists of two parts (i) the Chip Authentication Protocol and (ii) the Terminal Authentication Protocol. The Chip Authentication Protocol (i) authenticates the MRTD's chip to the inspection system and (ii) establishes secure messaging which is used by Terminal Authentication to protect the confidentiality and integrity of the sensitive biometric reference data during their transmission from the TOE to the inspection system. Therefore Terminal Authentication can only be performed if Chip Authentication has been successfully executed. The Terminal Authentication Protocol consists of (i) the authentication of the inspection system as entity authorized by the receiving State or Organization through the issuing State, and (ii) an access control by the TOE to allow reading the sensitive biometric reference data only to successfully authenticated authorized inspection systems. The issuing State or Organization authorizes the receiving State by means of certification the authentication public keys of Document Verifiers who create Inspection System Certificates.

 \rangle

15/130

IDEMIA Certification Secure Elements



The **DBI** feature is used as an additional layer of security during personalization. When the DBI Activation process is performed, the biometric image of the card holder shall be blurred. After personalization, a specific terminal that has a de-blurring access rights will be used to deactivate or revert the image to its original state. If this step is not performed, this means that the proper personalization up to issuance procedures were not followed. The photo will remain blurred which will be noticeable when reading the contents of the document. This will alert the agencies that the document has been compromised.



Mutatis mutandis, the TOE may also be used as an ISO driving license, compliant to ISO/IEC 18013 or ISO/IEC TR 19446 supporting EAC and AA, as both applications (MRTD and IDL) share the same protocols and data structure organization. Therefore, in the rest of the document, the word "MRTD" MAY be understood either as a MRTD in the sense of ICAO, or a driving license compliant to ISO/IEC 18013 or ISO/IEC TR 19446 depending on the targeted usage envisioned by the issuer.

The table below indicates how terms and concept present in the current document shall be read when considering the TOE to be an ISO driving license:

MRTD	ISO driving licence
MRTD	IDL
ICAO	ISO/IEC
ICAO 9303	ISO/IEC 18013 or ISO/IEC TR 19446
BAC	BAP-1
DG3	DG7
DG4	DG8
DG15	DG13
MRZ	MRZ or SAI (Scanning area identifier)
Traveler	Holder

Finally, the TOE can be updated in post-emission. The mechanism allows to protect the integrity and confidentiality of product data loaded and data already in the product as established in the PP module [PP_0090]. The mechanism is called Update Mechanism in this document.

17/130



2.2.2 TOE type

The TOE is the contactless and/or contact integrated circuit chip of machine readable travel documents (MRTD's chip) programmed according to the Logical Data Structure (LDS) and providing the Basic Access Control, Active Authentication and Extended Access Control according to the 'ICAO Doc 9303' [ICAO_9303].

The TOE comprises at least:

- the circuitry of the MRTD's chip (the integrated circuit, IC),
- the IC Dedicated Software with the parts IC Dedicated Test Software and IC Dedicated Support Software,
- the IC Embedded Software (operating system),
- the MRTD application,
- the associated guidance documentation.

Note: The antenna and the form factor are not part of the TOE as they do not have any impact on the security.

))))))))

IDEMIA Certification Secure Elements 21/11/2023 | FQR 110 A0C0



2.2.3 TOE life cycle

2.2.3.1 Life cycle overview

The following table presents the TOE subjects and the corresponding responsible:

Subject		Responsible	
IC developer		IDEMIA	
TOE developer		IDEMIA	
	IC manufacturer	IDEMIA or identified actors in [IC_ST]	
Manufacturer	MRTD packaging responsible	IDEMIA or another agent	
	Embedded software loading responsible	IDEMIA or identified actors in [IC_ST]	
	Pre-personalization Agent	IDEMIA or another agent	
Personalization Agent		IDEMIA or another agent	

Table 5 - Subjects identification on the life cycle

Several life cycles are available, depending when the Flash Code is loaded and who loads the Flash Code. The following tables present the subjects following TOE life cycle steps in accordance with the standard smart card life cycle [PP_IC], and describe for each of them, (1) the TOE delivery point and (2) the assurance coverage:

Scheme 1, MRTD chip Embedded Software loaded by the IC Manufacturer in step 3:

Phase	Step	Subject	Emb. Sw.	Covered by	Sites
			loading		
	1	IC developer	×	IC certification	IC certification
1 - Development	2	TOE developer	×	ALC R&D sites	Pessac and Courbevoie
		IC manufacturer	×		
	3	Embedded software	./	IC certification	IC manufacturer site
		loading responsible	•		
2 - Manufacturing	TOE delivery point				
2 - Manufacturing	4	MRTD packaging responsible	×		Packaging centre
	5	Pre-personalization agent	×	AGD_PRE	
3 - Personalization	6	Personalization agent	×	AGD_PRE	
4 - Operational Use	7	End user	×	AGD_OPE	

Table 6 - Subjects identification following life cycle steps – Scheme 1

For the scheme 1, the OS loading is done at IC manufacturer site (audited). Once OS loaded, the TOE is autoprotected. Thus, the delivery to other entities (IDEMIA or any other not audited site) is a standard delivery.

IDEMIA Certification Secure Elements



Scheme 2, MRTD chip Embedded Software loaded by the Flash Loader with the optional Package 1 (See [IC_ST]) in step 4 before TOE delivery point:

Phase	Step	Subject	Emb. Sw. loading	Covered by	Sites
	1	IC developer	×	IC certification	IC developer site
1 - Development	2	TOE developer	×	ALC R&D sites	Pessac and Courbevoie
	3	IC manufacturer	×	IC certification	IC manufacturer site
	4	MRTD packaging responsible	×		Packaging centre
2 - Manufacturing		Embedded software loading responsible	√	ALC Embedded software loading centre	IDEMIA audited sites
	TOE delivery point				
	5	Pre-personalization agent	×	AGD_PRE	
3 - Personalization	6	Personalization agent	×	AGD_PRE	
4 - Operational Use	7	End user	×	AGD_OPE	

Table 7 - Subjects identification following life cycle steps - Scheme 2

For the scheme 2, the IC is delivered to IDEMIA after IC manufacturing (audited). Then the OS loading is done at one audited IDEMIA site. Once OS loaded, the TOE is auto-protected. The next delivery to any entity is done following ALC_DEL.



All Information and Intellectual property rights reserved at ©IDEMIA 2023



2.2.3.2 Life cycle phases

The following text was extracted from [PP_EAC]. Due to the previous specified life cycles and to the technology of the IC, some interpretations have to be done by the reader of this ST. The table below indicates how terms shall be read:

Term in [PP_EAC]	Meaning in this ST		
Software developer	TOE developer		
non-volatile non-programmable memory(ies)	Part of the Flash memory where the Flash Loader and the OS		
ROM	are loaded. This memory is programmable by the IC manufacturer or using the Flash Loader. Once the Flash Loader is blocked, this memory is Read Only Memory		
non-volatile programmable memory(ies)	Part of the Flash memory where initialization data and user data are written.		

The TOE life cycle is described in terms of the four life cycle phases and subdivided into 7 steps (with respect to the [PP_IC]).

2.2.3.2.1 Phase 1 "Development"

(Step1) The TOE is developed in phase 1. The IC developer develops the integrated circuit, the IC Dedicated Software and the guidance documentation associated with these TOE components.

(Step2) The software developer uses the guidance documentation for the integrated circuit and the guidance documentation for relevant parts of the IC Dedicated Software and develops the IC Embedded Software (operating system), the MRTD application and the guidance documentation associated with these TOE components.

The manufacturing documentation of the IC including the IC Dedicated Software and the Embedded Software in the Flash memory is securely delivered to the IC manufacturer. The IC Embedded Software in the non-volatile programmable memories, the MRTD application and the guidance documentation is securely delivered to the MRTD manufacturer.

Note: If scheme 1 is applied, the Embedded Software in the Flash memory is securely delivered to the IC manufacturer. For details, please refer to ALC and in particular to [ALC_STM].

If scheme 2 is applied, the Embedded Software in the Flash memory is securely delivered to the MRTD manufacturer. For details, please refer to ALC and in particular to [ALC_SCT].

2.2.3.2.2 Phase 2 "Manufacturing"

(Step3) In a first step the TOE integrated circuit is produced containing the MRTD's IC Dedicated Software and the parts of the MRTD's chip Embedded Software in the Flash memory. The IC manufacturer writes the IC Identification Data onto the chip to control the IC as MRTD material during the IC manufacturing and the delivery process to the MRTD manufacturer. The IC is securely delivered from the IC manufacture to the MRTD manufacturer.

If necessary the IC manufacturer adds the parts of the IC Embedded Software in the non-volatile programmable memories (for instance Flash memory). The manufacturer can use the update mechanism to modify or update the software.

Note: If scheme 2 is applied, the TOE integrated circuit is produced containing IC dedicated software. The IC manufacturer writes the IC Identification Data onto the chip to control the IC as MRTD material during the IC manufacturing and the delivery process to the MRTD manufacturer. The IC is securely delivered from the IC manufacturer to the MRTD manufacturer.

Note 2: Regarding key management, the Flash Loader usage is protected by successful Km authentication. This key is securely transferred to IC manufacturer as detailed in ALC and more precisely in [ALC_KM].

| DEMIA Certification Secure Elements | 21/11/2023 | FQR 110 A0C0



(Step4) The MRTD manufacturer combines the IC with hardware for the contactless interface in the passport book.

(Step5) The MRTD manufacturer (i) creates the MRTD application and (ii) equips MRTD's chips with prepersonalization Data.

Application Note: Creation of the application implies the creation of MF and ICAO.DF.

The pre-personalized MRTD together with the IC Identifier is securely delivered from the MRTD manufacturer to the Personalization Agent. The MRTD manufacturer also provides the relevant parts of the guidance documentation to the Personalization Agent.

Also this step authorizes to update the OS.

2.2.3.2.3 Phase 3 "Personalization of the MRTD"

(Step6) The personalization of the MRTD includes (i) the survey of the MRTD holder's biographical data, (ii) the enrolment of the MRTD holder biometric reference data (i.e. the digitized portraits and the optional biometric reference data), (iii) the printing of the visual readable data onto the physical MRTD, (iv) the writing of the TOE User Data and TSF Data into the logical MRTD and (v) configuration of the TSF if necessary. The step (iv) is performed by the Personalization Agent and includes but is not limited to the creation of (i) the digital MRZ data (EF.DG1), (ii) the digitized portrait (EF.DG2), and (iii) the Document security object.

The signing of the Document security object by the Document Signer [ICAO_9303] finalizes the personalization of the genuine MRTD for the MRTD holder. The personalized MRTD (together with appropriate guidance for TOE use if necessary) is handed over to the MRTD holder for operational use.

Application note: The TSF data comprise (but are not limited to) the Personalization Agent Authentication Key(s) and the Basic Authentication Control Key.

Application note: This security target distinguishes between the Personalization Agent as entity known to the TOE and the Document Signer as entity in the TOE IT environment signing the Document security object as described in [6]. This approach allows but does not enforce the separation of these roles. The selection of the authentication keys should consider the organization, the productivity and the security of the personalization process. Asymmetric authentication keys provide comfortable security for distributed personalization but their use may be more time consuming than authentication using symmetric cryptographic primitives. Authentication using symmetric cryptographic primitives allows fast authentication protocols appropriate for centralized personalization schemes but relies on stronger security protection in the personalization environment.

Also this step authorizes to update the OS.

2.2.3.2.4 Phase 4 "Operational Use"

(Step7) The TOE is used as MRTD chip by the traveler and the inspection systems in the "Operational Use" phase. The user data can be read according to the security policy of the issuing State or Organization and can be used according to the security policy of the issuing State but they can never be modified.

Application note: The authorized Personalization Agents might be allowed to add (not to modify) data in the other data groups of the MRTD application (e.g. person(s) to notify EF.DG16) in the Phase 4 "Operational Use". This will imply an update of the Document Security Object including the re-signing by the Document Signer.

Application note: The intention of this security target is to consider at least the phases 1 and parts of phase 2 (i.e. Step1 to Step3) as part of the evaluation and therefore to define the TOE delivery according to CC after this phase 2 or later. Since specific production steps of phase 2 are of minor security relevance (e. g. booklet manufacturing and antenna integration) these are not part of the CC evaluation under ALC. Nevertheless the decision about this

)))))))))) _{22/130}

IDEMIA Certification Secure Elements



has to be taken by the certification body resp. the national body of the issuing State or Organization. In this case the national body of the issuing State or Organization is responsible for these specific production steps. Note that the personalization process and its environment may depend on specific security needs of an issuing State or Organization. All production, generation and installation procedures after TOE delivery up to the "Operational Use" (phase 4) have to be considered in the product evaluation process under AGD assurance class. Therefore, the Security Target has to outline the split up of P.Manufact, P.Personalization and the related security objectives into aspects relevant before vs. after TOE delivery.

Also this step authorizes to update the OS.

IDEMIA Certification Secure Elements

2.2.4 Required non-TOE hardware/Software/firmware

There is no explicit non-TOE hardware, software or firmware required by the TOE to perform its claimed security features. The TOE is defined to comprise the chip and the complete operating system and application. Note, the inlay holding the chip as well as the antenna and the booklet (holding the printed MRZ) are needed to represent a complete MRTD, nevertheless these parts are not inevitable for the secure operation of the TOE.

Note: in particular the TOE may be used in contact mode, without any inlay or antenna.

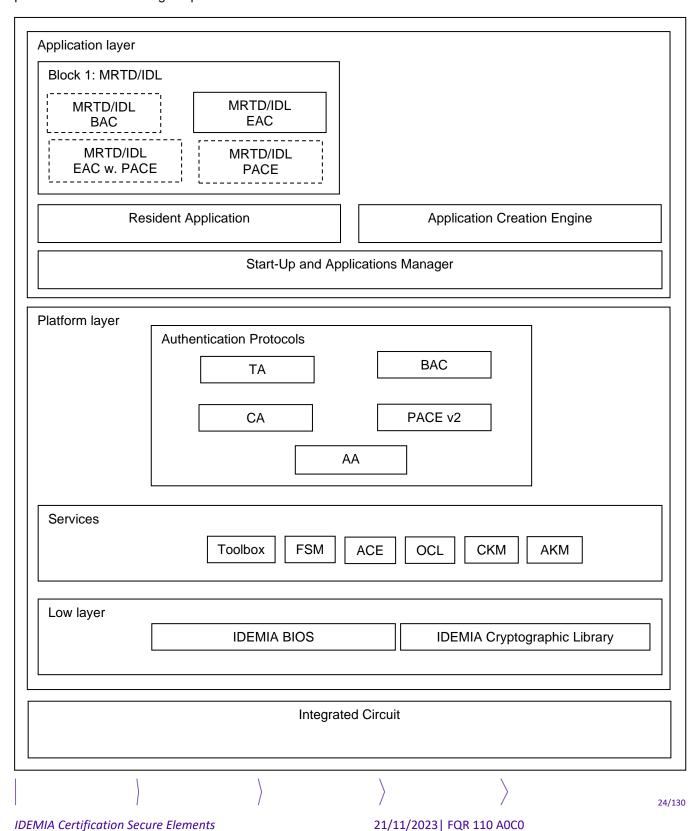
23/130 21/11/2023 | FQR 110 A0C0



2.3 TOE description

2.3.1 TOE Architecture

The TOE is composed of an IC and some software components as presented in Figure 1. Each part of the TOE is presented in the following chapters.



All Information and Intellectual property rights reserved at ©IDEMIA 2023



Figure 1 - TOE architecture

2.3.2 Integrated Circuit

The TOE is embedded on SCR404U component (cf § 2.1.3).

IC is part of the TOE and also part of the TSF. More information on the chips with physical and logical protections is given in the related Security Target [IC_ST].

It is a hardware device composed of a processing unit, memories, security components and I/O interfaces. It has to implement security features able to ensure:

- The confidentiality and the integrity of information processed and flowing through the device,
- The resistance of the security IC to externals attacks such as physical tampering, environmental stress or any other attacks that could compromise the sensitive assets stored or flowing through it.

2.3.3 Low layer

2.3.3.1 IDEMIA Basic Input/Output System (BIOS)

The BIOS module provides access management (read/write) functionalities to upper-layer application. It also provides exception and communication functionalities.

The BIOS module is part of the TOE and is also part of the TSF.

2.3.3.2 IDEMIA Cryptographic library (Crypto)

The Cryptography module provides secure cryptographic functionalities to upper-layer applications. Ciphering operations are implemented to resist environmental stress and glitches and include measures for preventing information leakage through covert channels.

The Crypto module is part of the TOE and is also part of the TSF.

2.3.4 Platform layer

2.3.4.1 Services

2.3.4.1.1 File System Management (**FSM**)

The FSM module manages files and data objects according to ISO 7816-4 and 7816-9. It also manages the Digitally Blurred Image process, allowing for blurring a JPG or JPEG2000 image stored in a transparent file. This feature is covered by a patent owned by IDEMIA. Sensitive data have to be protected in integrity from modifications: keys, updated code and sensitive MRTD data.

The FSM module is part of the TOE and is also part of the TSF.

2.3.4.1.2 Os Communication Layer (**OCL**)

Os Communication Layer (OCL) is the first subsystem that takes in charge the communication layer (ISO7816 and ISO14443) and it's the first entry point to make the link between external to internal. It manages the protocol, the ATR sending, the Secure Messaging and brings some specific functionalities

The Secure Messaging OCL provides functionalities to encrypt/decrypt data for secure communication in Manufacturing, Personalization and Operational Use phases (steps 5, 6 and 7). A Secure Messaging session begins after a successful authentication (GP authentication for Pre-personalization and Personalization phases or CA for Operational Use phase).

The OCL module is part of the TOE and is also part of the TSF.

| DEMIA Certification Secure Elements | 21/11/2023 | FQR 110 A0C0



2.3.4.1.3 Cryptography Key Management (CKM)

The CKM module is responsible for asymmetric cryptography key management and asymmetric cryptography operations.

The CKM module is part of the TOE and is also part of the TSF.

2.3.4.1.4 Authentication and Key Management (AKM)

This module supplies:

- Symmetric Key management (read, write, access control),
- Services to manage Global Platform authentication and secure messaging.

The AKM module is part of the TOE and is also part of the TSF.

2.3.4.1.5 Access Condition Engine (ACE)

The ACE module is in charge of the verification of the Access Conditions of an object (files and keys) when an application tries to access this object.

The ACE module is part of the TOE and is also part of the TSF.

2.3.4.1.6 Toolbox (**TBX**)

The Toolbox module provides different kind of services to other modules.

- Services to manage APDU,
- Services to handle BER-TLV constructed data object,
- Services to process specific cryptographic operations,
- Services to handle Object Identifier,
- Services to manage MRZ (personalization and misuse management),
- · Services to handle data in a secure way.

The TBX module is part of the TOE but and is also part of the TSF.

2.3.5 Authentication Protocols

2.3.5.1 Terminal Authentication (TA)

The TA module processes the Terminal Authentication (v1 and v2) mechanism. Terminal Authentication v1 is part of the EACv1 procedure defined in [ICAO_9303].

The TA module is part of the TOE and also part of the TSF.

2.3.5.2 Chip Authentication (CA)

The CA module processes the Chip Authentication (v1 and v2) mechanism. Chip Authentication v1 is part of the EACv1 procedure defined in [ICAO_9303].

The CA module is part of the TOE and also part of the TSF.

2.3.5.3 Password Authenticated Connection Establishment (PACE v2)

The PACE module provides functionalities to process the PACE v2 mechanism as defined in [ICAO_9303].

The PACE v2 module is part of the TOE but is **NOT** part of the TSF.

26/130

IDEMIA Certification Secure Elements



2.3.5.4 Active Authentication (AA)

The AA module provides functionalities to process the AA mechanism as defined in [ICAO_9303].

The AA module is part of the TOE and is also part of the TSF.

27/130



2.3.6 Application layer

2.3.6.1 Start-Up and Applications Manager (**Boot**)

The Boot module is responsible to manage the start-up of the applications (MRTD, RA and ACRE).

The Boot module is part of the TOE and is also part of the TSF

2.3.6.2 Application Creation Engine (ACRE)

The Application Creation Engine is a complete set of commands used to (pre-)personalize the card and its application(s). It includes:

- · Creation of application,
- Import and Generation of the Active Authentication key (ECC and RSA keys),
- Import and Generation of multiple Chip Authentication keys under the ADF (supporting ECC and RSA Keys),
- Storage of CVCA Keys under each ADF.

The ACRE module is part of the TOE and is also part of the TSF.

2.3.6.3 Resident Application (RA)

The Resident Application is a complete set of commands, which allows the management of the card in the Operational Use phase (data management and authentication process under MF). The RA is also in charge of Update mechanism.

The Additional Code Loading, i.e the Update mechanism process is as follow:

- 1. Additional Code's Secure Messaging keys (authenticity and confidentiality) calculation,
- 2. Additional Code loading,
- 3. Additional Code activation.

The RA module is part of the TOE and is also part of the TSF.

2.3.6.4 Machine Readable Travel Document (MRTD)

The MRTD is a complete set of commands, which allows the management of MRTD data in the Operational Use phase (data management and authentication process under MRTD ADF).

The MRTD module is part of the TOE and is also part of the TSF.

2.3.7 Other features

2.3.7.1 Automatic BAC phasing out

The TOE also supports a mechanism allowing the automatic deactivation of the BAC protocol after the current date (of the TOE) has reached a reference date - chosen by the issuer and configured by the personalization Agent. The current date is the internal date updated through the EAC protocol. Thanks to this feature, it is possible to issue MRTD supporting both PACE and BAC as needed for interoperability reasons and perform smooth phasing out of the BAC protocol in the medium term (due to its cryptographic weaknesses) during the life time of the issued MRTD, without having to wait for the complete renewal of issued MRTD (> 10 years).

The automatic BAC phasing out is part of the TOE and is also part of the TSF.





2.3.7.2 Enhanced protection over Sensitive biometric data reading

The access to sensitive biometric data (such as the fingerprint and iris stored in DG3 and DG4) are protected in accordance with the requirements of the protection profile and specification. Beyond that, the TOE also provides a feature able to ensure a high level of confidentiality when reading these data. The TOE supports a mechanism enforcing to use a minimum cryptographic strength for the confidentiality, integrity and authenticity protection of these sensitive biometric data when being read. This may be useful for issuing authority that do not consider DES algorithm strong enough to ensure a sufficient level of confidentiality. This mechanism allows the TOE to enforce the terminal using a stronger algorithm such as AES 128, or 192 bits, or 256 bits when reading the sensitive biometric data. If this condition is not met (algorithm not strong enough), the access to the sensitive data is denied.

The enhanced protection over sensitive biometric data reading is part of the TOE and is also part of the TSF.

2.3.7.3 Automatic TDES SM phasing out

IDEMIA Certification Secure Elements

The TOE allows for the automatic deactivation of the DES algorithm, in the scope of secure channel protection, after the current date has reached a target date - chosen by the issuer and configured by the Personalization Agent. The current date is the internal date updated through the EAC protocol. This mechanism enables smooth phasing out of the DES protocol in the medium term (due to its cryptographic weaknesses) during the lifetime of the issued MRTDs, without having to wait for the complete renewal of issued MRTD (> 10 years).

The automatic DES SM phasing out is part of the TOE and is also part of the TSF.

))))))) _{29/130}



Conformance claims

3.1 **Common Criteria conformance**

This Security Target (ST) claims conformance to the Common Criteria (CC) version 3.1 revision 5.

The conformance to the CC is claimed as follows Part 2 extended and Part 3 Conformant:

CC	Conform	nance Claim			
Part 1	Strict conformance				
Part 2	Confor	mance with exte	ensions:		
	•	FAU_SAS.1	"Audit storage",		
	•	FCS_RND.1	"Quality metric for random numbers",		
	•	FIA_API.1	"Authentication Proof of Identity",		
	•	FMT_LIM.1	"Limited capabilities",		
	•	FMT_LIM.2	"Limited availability",		
	•	FPT_EMS.1	"TOE Emanation"		
Part 3	Conformance with package EAL5 defined in [CC_3] augmented with:				
	•	ADV_IMP.2	"Complete mapping of the implementation representation of the TSF",		
	•	ADV_INT.3	"Minimally complex internals",		
	•	ADV_TDS.5	"Complete semiformal modular design",		
	•	ALC_CMC.5	"Advanced support",		
	•	ALC_TAT.3	"Compliance with implementation standards – all parts",		
	•	ALC_FLR.3	"Flaw remediation",		
	•	ALC_DVS.2	"Sufficiency of security measures",		
	•	ATE_COV.3	"Rigorous analysis of coverage",		
	•	ATE_FUN.2	"Ordered Functional testing",		
	•	AVA_VAN.5	"Advanced methodical vulnerability analysis".		

Table 8 - Common Criteria conformance claim

Remark

IDEMIA Certification Secure Elements

FPT_EMSEC.1 from [PP_EAC] has been renamed to FPT_EMS.1, in order to keep the SFR formatting.

30/130 21/11/2023 | FQR 110 A0C0



3.2 Protection Profile conformance

3.2.1 Overview

This ST claims strict conformance to the following Protection Profile (PP):

Title	Protection Profile – Machine Readable Travel Document with ICAO Application, Extended Access Control (PP-MRTD EAC)
CC Version	3.1 (Revision 2)
Assurance Level	The minimum assurance level for this PP is EAL4 augmented
Version Number	1.10
Registration	BSI-CC-PP-0056

Table 9 – Protection Profile conformance

This ST also addresses the Manufacturing and Personalization phases at TOE level (cf. §2.2.3 TOE life cycle), as well as the Active Authentication (AA) protocols available in operational use phase. The additions do not contradict any of the threats, assumptions, organizational policies, objectives or SFRs stated in the [PP_EAC] that covers the advanced security methods EAC in operational use phase.

The following parts list assumptions, threats, OSP, OT and OE for this TOE (i.e. from [PP_EAC] and additional).

This ST is also based on the following PP Configuration:

Title	Machine Readable Electronic Documents - Optionales Nachladen (Optional Post- Emission Updates) [MR.ED-ON-PP]
CC Version	3.1 (Revision 4)
Assurance Level	The minimum assurance level for this PP is EAL4 augmented
Version	Version 0.9.2, August 18th, 2016
Number	
Registration	BSI-CC-PP-0090-2016

Table 1 - Protection Profile Configuration conformance

The strict conformance can't be announced here because the [PP_0087] is not used, but the PP module for OS post emission update [PP_0090] is completely used. For code loading, this ST is also based on the support of [JIL_SRCL] document.

3.2.2 Assumptions

The following Assumptions are assumed for this TOE:

- A.MRTD Manufact "MRTD manufacturing on steps 4 to 6" defined in [PP EAC],
- A.MRTD Delivery "MRTD delivery during steps 4 to 6" defined in [PP EAC].
- A.Pers_Agent "Personalization of the MRTD's chip" defined in [PP_EAC],
- A.Insp_Sys "Inspection Systems for global interoperability" defined in [PP_EAC],
- A.Signature PKI "PKI for Passive Authentication" defined in [PP EAC],
- A.Auth_PKI "PKI for Inspection Systems" defined in [PP_EAC],
- A.Insp_Sys_Chip_Auth "Inspection Systems for global interoperability on chip authenticity" defined in this ST

A.Insp_Sys_Chip_Auth is additional for Active Authentication protocol which is not in the original scope of the [PP_EAC]. This assumption is only linked to threats for the Active Authentication protocol so these objectives neither mitigate a threat (or a part of a threat) meant to be addressed by security objectives for the TOE in the

))))))

IDEMIA Certification Secure Elements



[PP_EAC], nor fulfils an OSP (or part of an OSP) meant to be addressed by security objectives for the TOE in the [PP_EAC].

3.2.3 Threats

The following threats are averted by this TOE:

- T.Read_Sensitive_Data "Read the sensitive biometric reference data" defined in [PP_EAC],
- T.Forgery "Forgery of data on MRTD's chip" defined in [PP_EAC],
- T.Counterfeit "MRTD's chip" defined in [PP_EAC],
- T.Abuse-Func "Abuse of Functionality" defined in [PP_EAC],
- T.Information_Leakage "Information Leakage from MRTD's chip" defined in [PP_EAC],
- **T.Phys-Tamper** "Physical Tampering" defined in [PP_EAC],
- T.Malfunction "Malfunction due to Environmental Stress" defined in [PP_EAC],
- T.Configuration "Tampering attempt of the TOE during preparation" defined in this ST,
- T. Forgery_Supplemental_Data "Forgery of supplemental data stored in the TOE" defined in this ST,
- T.DES_Session_Key_Uncovery "DES session keys are uncovered" defined in this ST.

Threats for Update mechanism:

- T.FaTSF, defined in [PP 0090],
- T.UaU "Unauthorized Update", defined in [PP_0090].

3.2.4 Organizational Security Policies

This TOE complies with the following OSP:

- P.BAC-PP "Fulfillment of the Basic Access Control Protection Profile" defined in [PP EAC],
- P.Sensitive Data "Privacy of sensitive biometric reference data" defined in [PP EAC],
- P.Manufact "Manufacturing of the MRTD's chip" defined in [PP_EAC],
- P.Personalization "Personalization of the MRTD by issuing State or Organization only" defined in [PP_EAC]

OSP for Update mechanism:

- P.Code_Confidentiality, defined in [PP_0090],
- P.Secure_Environment, defined in [PP_0090],
- P.Eligible_Terminals_Only, defined in [PP_0090],

3.2.5 Security Objectives

The Security Objectives for this TOE are the following:

- OT.AC_Pers "Access Control for Personalization of logical MRTD" defined in [PP_EAC],
- OT.Data_Int "Integrity of personal data" defined in [PP_EAC],
- OT.Sens_Data_Conf "Confidentiality of sensitive biometric reference data" defined in [PP_EAC],
- OT.Identification "Identification and Authentication of the TOE" defined in [PP_EAC],
- OT.Chip_Auth_Proof "Proof of MRTD's chip authenticity" defined in [PP_EAC],
- OT.Prot_Abuse-Func "Protection against Abuse of Functionality" defined in [PP_EAC],
- OT.Prot_Inf_Leak "Protection against Information Leakage" defined in [PP_EAC],
- OT.Prot Phys-Tamper "Protection against Physical Tampering" defined in [PP EAC],
- OT.Prot Malfunction "Protection against Malfunctions" defined in [PP EAC],
- OT.Configuration "Protection of the TOE preparation" defined in this ST,
- OT.Update File "Modification of file in Operational Use Phase" defined in this ST,

defined in this ST,

 \rangle

32/130

IDEMIA Certification Secure Elements



- OT.AC_SM_Level "Access control to sensitive biometric reference data according to SM level" defined in this ST.
- OT.DES_SM_Expiration "Automatic deactivation of DES-based secure messaging" defined in this ST.
- OT.DBI "Digital Blurring of Images" defined in this ST.

OT for update mechanism:

- OT.Update_Mechanism "TOE Update Mechanism" defined in [PP_0090],
- OT.Enc_Sign_Update "Encrypted-then-signed Update Packages" defined in [PP_0090],
- OT.Update_Terminal_Auth "Updates only by authenticated Update Terminals" defined in [PP_0090],
- OT.Attack_Detection "Detection of Attacks on the TOE using the Update Mechanism" defined in [PP 0090],
- OT.Key_Secrecy "Key Secrecy of Cryptographic Update Keys" defined in [PP_0090].

The Security Objectives for the environment of this TOE are the following:

- **OE.MRTD_Manufact** "Protection of the MRTD Manufacturing" defined in [PP_EAC],
- **OE.MRTD_Delivery** "Protection of the MRTD delivery" defined in [PP_EAC],
- **OE.Personalization** "Personalization of logical MRTD" defined in [PP_EAC],
- OE.Pass_Auth_Sign "Authentication of logical MRTD by Signature" defined in [PP_EAC],
- **OE.Auth_Key_MRTD** "MRTD Authentication Key" defined in [PP_EAC],
- **OE.Authoriz_Sens_Data** "Authorization for Use of Sensitive Biometric Reference Data" defined in [PP_EAC],
- OE.BAC_PP "Fulfillment of the Basic Access Control Protection Profile" defined in [PP_EAC],
- **OE.Exam_MRTD** "Examination of the MRTD passport book" defined in [PP_EAC],
- OE.Exam_Chip_Auth "Examination of the chip authenticity" defined in this ST,
- OE.Passive_Auth_Verif "Verification by Passive Authentication" defined in [PP_EAC],
- OE.Prot Logical MRTD "Protection of data from the logical MRTD" defined in [PP EAC],
- OE.Ext_Insp_Systems "Authorization of Extended Inspection Systems" defined in [PP_EAC].

OE for Update mechanism

- OE.Secure_Environment defined in [PP_0090],
- **OE.Eligible_Terminals_Only** defined in [PP_0090],
- OE.Code_Confidentiality defined in [PP_0090].

OE.Exam_Chip_Auth is additional for Active Authentication protocol which is not in the original scope of the [PP_EAC]. This assumption is only linked to threats for the Active Authentication protocol so these objectives neither mitigate a threat (or a part of a threat) meant to be addressed by security objectives for the TOE in the [PP_EAC], nor fulfils an OSP (or part of an OSP) meant to be addressed by security objectives for the TOE in the [PP_EAC].

3.3 CC conformance and usage in real life

In the real life, for interoperability purposes, the MRTD will most likely support BAC, PACE and EAC.

- If the terminal reads the content of the MRTD by performing BAC then EAC, the security of the MRTD will be covered by the security evaluation of (1) the TOE described by the ST claiming compliance to [PP_BAC] and (2) the TOE described by the ST claiming compliance to [PP_EAC], assuming PACE is not supported (as not used for the inspection procedure)
- If the terminal reads the content of the MRTD by performing PACE then EAC, the security of the MRTD will be covered by the security evaluation of the TOE described by the ST claiming compliance to [PP_EACwPACE], assuming BAC is not supported (as not used for the inspection procedure).





4 Security problem definition

4.1 Assets

4.1.1 Logical MRTD data

The following table presents the assets of the TOE and their corresponding phase(s) according to §2.2.3 TOE life cycle:

Asset	Step 5	Step 6	Step 7
Personal Data	×	✓	✓
Biometric Data	×	✓	✓
EF.COM	×	✓	✓
EF.SOD	×	✓	✓
CA_PK	×	✓	✓
CA_SK	×	✓	✓
AA_PK	×	✓	✓
AA_SK	×	✓	✓
CPLC	✓	✓	✓
TOE_ID	✓	✓	✓
Pre-Perso_K	✓	×	×
Perso_K	×	✓	×
Session_K	✓	✓	✓
LCS	✓	✓	✓
Configuration data	✓	✓	✓
Updatable Data	×	✓	✓
Updated Package	√	✓	√
LSK	✓	✓	✓
DIV_LSK,	✓	✓	✓
DIV2_LSK			

Table 10 – Assets of the TOE and their corresponding phase(s)

4.1.1.1 Personal Data

The Personal Data are the logical MRTD standard User Data of the MRTD holder (EF.DG1, EF.DG2, EF.DG5 to EF.DG13, EF.DG16).

4.1.1.2 Biometric Data

The Biometric Data are the sensitive biometric reference data (EF.DG3, EF.DG4).

4.1.1.3 EF.COM

The EF.COM is an elementary file containing the list of the existing elementary files (EF) with the user data.

4.1.1.4 EF.SOD

The elementary file Document Security Object is used by the inspection system for Passive Authentication of the logical MRTD.





4.1.1.5 Chip Authentication Public Key (CA_PK)

The Chip Authentication Public Key (contained in EF.DG14) is used by the inspection system for the Chip Authentication.

4.1.1.6 Chip Authentication Private Key (CA_SK)

The Chip Authentication Private Key is used by the application to process Chip Authentication.

4.1.1.7 Active Authentication Public Key (AA_PK)

The Active Authentication Public Key (contained in EF.DG15) is used by the inspection system for the Active Authentication.

4.1.1.8 Active Authentication Private Key (AA_SK)

The Active Authentication Private Key is used by the application to process Active Authentication.

4.1.1.9 CPLC

The CPLC Data are the Card Production Life Cycle data. They are considered as user data as they enable to track the holder. These data are filled during steps 4, 5 and 6 by subjects.

4.1.1.10 TOE_ID

These data allow the identification of the TOE. These data are part of the IC Embedded Software in the non-volatile non-programmable memory. If Additional Code is loaded, then the TOE_ID contains Additional Code Identification Data.

4.1.1.11 Pre-personalization Agent keys (Pre-perso_K)

This key set used for mutual authentication between the Pre-personalization agent and the chip, and secure communication establishment.

4.1.1.12 Personalization Agent keys (Perso_K)

This key set used for mutual authentication between the Personalization agent and the chip, and secure communication establishment.

4.1.1.13 Secure Messaging session keys (Session_K)

Session keys are used to secure communication in confidentiality and authenticity.

4.1.1.14 TOE Life Cycle State (LCS)

This is the Life Cycle State of the TOE.

4.1.1.15 Configuration Data

These specific data set the configuration of the TOE in terms of security features and security functions. These configuration data can be set in Manufacturing and Personalization phases (Steps 5 and 6) after authentication of the relevant agent with the relevant key set.

| \rightarrow \rig



4.1.1.16 Updatable Data

Data other than Personal Data, Biometric Data, EF.COM, EF.SOD, CA_PK, CA_SK, AA_PK, AA_SK, CPLC, TOE_ID, Pre-Perso_K, Perso_K, Session_K, LCS and Configuration Data which can be modified in Operational Use phase.

4.1.2 Authenticity of the MRTD's chip

The authenticity of the MRTD's chip personalized by the issuing State or Organization for the MRTD holder is used by the traveler to prove his possession of a genuine MRTD.

4.1.3 Assets related to Update Mechanism

4.1.3.1 Secret Cryptographic Update Keys

All cryptographic key material related to the update mechanism; i.e. cryptographic material that is used to establish a secure communication channel with the update terminal, to authenticate an update terminal, to decrypt and verify the authenticity of an update package, and for other update-related cryptographic operations. Note that this term deliberately includes public (in the cryptographic sense) signing keys installed on the TOE for verifying the authenticity of update packages, as well as ephemeral keys. Application Note: the keys are LSK and derived ones: see 4.1.3.8.

4.1.3.2 Meta-Data

Data that contains information about the update, e.g. version information, checksums, information w.r.t. applicability to specific product versions and platforms, etc.

Application Note: Note that, depending on the deployment scenario, some meta-data are security relevant and must be encrypted. Consider for example an identifier, that uniquely identifies a product version. If the update fixes a security flaw, an attacker that obtains the identifier can directly find out whether some product is vulnerable. The precise definition of meta-data and which data are encrypted shall be given by the ST-Writer.

4.1.3.3 Update Data

Unencrypted data that is used to update the TOE software.

Note that we use the term *update data* to denote the unencrypted data. Encrypted update data, appended with optional additional unencrypted meta-data (i.e. version number, TOE product identifier), and signed, is called an *update package*.

4.1.3.4 Update Log Data

Log records that store information about previously applied updates and failed update attempts.

4.1.3.5 Update Package

Encrypted update data, appended with optional unencrypted meta-data, and signed. Application Note:

This is the Updated Code to be loaded on the Initial TOE during life cycle by an update Agent C. The result of this operation is the Final TOE.



4.1.3.6 Update Package Verification Status

Security attribute indicating whether the supplied update was successfully verified (and where hence its authenticity and integrity can be assumed) or not, and whether an attempt to verify was made or not. Allowed values are NOT VERIFIED, SUCCESSFULLY VERIFIED and VERIFICATION FAILED.

4.1.3.7 Version Information

Version information that uniquely identify the version of the TOE software currently installed on the TOE.

4.1.3.8 Load Secure Key (LSK) and Diversified LSK (DIV_LSK, DIV2_LSK)

This Load Secure Key (LSK) is the secret key used to calculate the Diversified LSK (DIV_LSK and DIV2_LSK). The Diversified LSK is a session key used to verify the Update Package confidentiality (DIV_LSK) and integrity (DIV2_LSK).

4.2 Subjects

4.2.1 Overview

The following table presents the assets of the TOE and their corresponding phase(s) according to §2.2.3 TOE life cycle:

Subject	Descr.	Step 3	Step 4	Step 5	Step 6	Step 7
IC manufacturer (Manufacturer role)	§ 4.2.2	✓	×	×	×	×
MRTD packaging responsible (Manufacturer role)	§ 4.2.3	×	✓	×	×	×
Embedded software loading responsible (Manufacturer role)	§ 4.2.4	✓	✓	×	×	×
Pre-personalization Agent (Manufacturer role)	§ 4.2.5	×	×	✓	×	×
Personalization Agent	§ 4.2.6	×	×	×	✓	×
Country Verifying Certification Authority	§ 4.2.7	×	×	×	×	✓
Document Verifier	§ 4.2.8	×	×	×	×	✓
Terminal	§ 4.2.9	×	×	✓	✓	✓
Inspection System	§ 4.2.10	×	×	×	×	✓
MRTD Holder	§ 4.2.11	×	×	×	×	✓
Traveler	§ 4.2.12	×	×	×	×	✓
Attacker	§ 4.2.13	✓	✓	✓	✓	✓

Table 11 – >Subjects of the TOE and their corresponding phase(s)

4.2.2 IC manufacturer

This additional subject is a refinement of the role Manufacturer as described in [PP_EAC]. It is the manufacturer of the IC.

If scheme 1 is applied (cf. § 2.2.3), this subject is responsible for the embedded software downloading in the IC. This subject does not use Flash loader, even if it is embedded in the IC.

4.2.3 MRTD packaging responsible

This additional subject is a refinement of the role Manufacturer as described in [PP_EAC]. This subject is responsible for the combination of the IC with hardware for the contactless and/or contact interface.

esponsible for the combination of the iC with hardware for the contactiess and/or contact interface.

IDEMIA Certification Secure Elements



4.2.4 Embedded software loading responsible

This additional subject is a refinement of the role Manufacturer as described in [PP_EAC]. This subject is responsible for the embedded software loading when scheme 1 or scheme 2 is applied (cf. § 2.2.3). This subject uses the Flash loader embedded in the IC.

4.2.5 Pre-personalization Agent

This additional subject is a refinement of the role Manufacturer as described in [PP_EAC]. This subject is responsible for the preparation of the card, i.e. creation of the MF and MRTD ADF. He also sets Personalization Agent keys and Configuration data.

4.2.6 Personalization Agent

The agent is acting on behalf of the issuing State or Organization to personalize the MRTD for the holder by some or all of the following activities (i) establishing the identity the holder for the biographic data in the MRTD, (ii) enrolling the biometric reference data of the MRTD holder i.e. the portrait, the encoded finger image(s) and/or the encoded iris image(s) (iii) writing these data on the physical and logical MRTD for the holder as defined for global, international and national interoperability, (iv) writing the initial TSF data and (iv) signing the Document Security Object defined in [ICAO_9303].

4.2.7 Country Verifying Certification Authority

The Country Verifying Certification Authority (CVCA) enforces the privacy policy of the issuing State or Organization with respect to the protection of sensitive biometric reference data stored in the MRTD. The CVCA represents the country specific root of the PKI of Inspection Systems and creates the Document Verifier Certificates within this PKI. The updates of the public key of the CVCA are distributed in the form of Country Verifying CA Link-Certificates.

4.2.8 Document Verifier

The Document Verifier (DV) enforces the privacy policy of the receiving State with respect to the protection of sensitive biometric reference data to be handled by the Extended Inspection Systems. The Document Verifier manages the authorization of the Extended Inspection Systems for the sensitive data of the MRTD in the limits provided by the issuing States or Organizations in the form of the Document Verifier Certificates.

4.2.9 Terminal

A terminal is any technical system communicating with the TOE through the contactless interface.

Note: as the TOE may also be used in contact mode, the terminal may also communicate using the contact interface.

4.2.10 Inspection system (IS)

A technical system used by the border control officer of the receiving State (i) examining an MRTD presented by the traveler and verifying its authenticity and (ii) verifying the traveler as MRTD holder. The Basic Inspection System (BIS) (i) contains a terminal for the contactless communication with the MRTD's chip, (ii) implements the terminals part of the Basic Access Control Mechanism and (iii) gets the authorization to read the logical MRTD under the Basic Access Control by optical reading the MRTD or other parts of the passport book providing this information. The General Inspection System (GIS) is a Basic Inspection System which implements additionally the Chip Authentication Mechanism. The Extended Inspection System (EIS) in addition to the General Inspection System (i) implements the Terminal Authentication Protocol and (ii) is authorized by the issuing State or Organization through the Document Verifier of the receiving State to read the sensitive biometric reference data. The security attributes of the EIS are defined of the Inspection System Certificates.

| \rightarrow \rig



4.2.11 MRTD Holder

The rightful holder of the MRTD for whom the issuing State or Organization personalized the MRTD.

4.2.12 Traveler

Person presenting the MRTD to the inspection system and claiming the identity of the MRTD holder.

4.2.13 Attacker

A threat agent trying (i) to manipulate the logical MRTD without authorization, (ii) to read sensitive biometric reference data (i.e. EF.DG3, EF.DG4) or (iii) to forge a genuine MRTD.

Application note: Note that an attacker trying to identify and to trace the movement of the MRTD's chip remotely (i.e. without knowing or optically reading the physical MRTD) is not considered by this PP since this can only be averted by the BAC mechanism using the "weak" Document Basic Access Keys that is covered by [25]. The same holds for the confidentiality of the user data EF.DG1, EF.DG2, EF.DG5 to EF.DG16 as well as EF.SOD and EF.COM.

Application note: An impostor is attacking the inspection system as TOE IT environment independent on using a genuine, counterfeit or forged MRTD. Therefore the impostor may use results of successful attacks against the TOE but the attack itself is not relevant for the TOE.

39/130



4.3 Assumptions

4.3.1 **A.MRTD_Manufact** "MRTD manufacturing on steps 4 to 6"

It is assumed that appropriate functionality testing of the MRTD is used. It is assumed that security procedures are used during all manufacturing and test operations to maintain confidentiality and integrity of the MRTD and of its manufacturing and test data (to prevent any possible copy, modification, retention, theft or unauthorized use).

4.3.2 **A.MRTD_Delivery** "MRTD delivery during steps 4 to 6"

Procedures shall guarantee the control of the TOE delivery and storage process and conformance to its objectives:

- Procedures shall ensure protection of TOE material/information under delivery and storage.
- Procedures shall ensure that corrective actions are taken in case of improper operation in the delivery process and storage.
- Procedures shall ensure that people dealing with the procedure for delivery have got the required skill.

4.3.3 **A.Pers Agent** "Personalization of the MRTD's chip"

The Personalization Agent ensures the correctness of (i) the logical MRTD with respect to the MRTD holder, (ii) the Document Basic Access Keys, (iii) the Chip Authentication Public Key (EF.DG14) if stored on the MRTD's chip, and (iv) the Document Signer Public Key Certificate (if stored on the MRTD's chip). The Personalization Agent signs the Document Security Object. The Personalization Agent bears the Personalization Agent Authentication to authenticate himself to the TOE by symmetric cryptographic mechanisms.

4.3.4 **A.Insp_Sys** "Inspection Systems for global interoperability"

The Inspection System is used by the border control officer of the receiving State (i) examining an MRTD presented by the traveler and verifying its authenticity and (ii) verifying the traveler as MRTD holder. The Basic Inspection System for global interoperability (i) includes the Country Signing CA Public Key and the Document Signer Public Key of each issuing State or Organization, and (ii) implements the terminal part of the Basic Access Control [ICAO_9303]. The Basic Inspection System reads the logical MRTD under Basic Access Control and performs the Passive Authentication to verify the logical MRTD.

The General Inspection System in addition to the Basic Inspection System implements the Chip Authentication Mechanism. The General Inspection System verifies the authenticity of the MRTD's chip during inspection and establishes secure messaging with keys established by the Chip Authentication Mechanism. The Extended Inspection System in addition to the General Inspection System (i) supports the Terminal Authentication Protocol and (ii) is authorized by the issuing State or Organization through the Document Verifier of the receiving State to read the sensitive biometric reference data.

4.3.5 **A.Signature_PKI** "PKI for Passive Authentication"

The issuing and receiving States or Organizations establish a public key infrastructure for passive authentication i.e. digital signature creation and verification for the logical MRTD. The issuing State or Organization runs a Certification Authority (CA) which securely generates stores and uses the Country Signing CA Key pair. The CA keeps the Country Signing CA Private Key secret and is recommended to distribute the Country Signing CA Public Key to ICAO, all receiving States maintaining its integrity. The Document Signer (i) generates the Document Signer Key Pair, (ii) hands over the Document Signer Public Key to the CA for certification, (iii) keeps the Document Signer Private Key secret and (iv) uses securely the Document Signer Private Key for signing the Document Security Objects of the MRTDs. The CA creates the Document Signer Certificates for the Document Signer Public Keys that are distributed to the receiving States and Organizations.

| DEMIA Certification Secure Elements | 21/11/2023 | FQR 110 A0C0



4.3.6 A.Auth_PKI "PKI for Inspection Systems"

The issuing and receiving States or Organizations establish a public key infrastructure for card verifiable certificates of the Extended Access Control. The Country Verifying Certification Authorities, the Document Verifier and Extended Inspection Systems hold authentication key pairs and certificates for their public keys encoding the access control rights. The Country Verifying Certification Authorities of the issuing States or Organizations are signing the certificates of the Document Verifier and the Document Verifiers are signing the certificates of the Extended Inspection Systems of the receiving States or Organizations. The issuing States or Organizations distribute the public keys of their Country Verifying Certification Authority to their MRTD's chip.

4.3.7 **A.Insp_Sys_Chip_Auth** "Inspection Systems for global interoperability on chip authenticity"

The Inspection System implements Active Authentication to authenticate the MRTD's chip. The Inspection System uses the signature returned by the TOE during Active Authentication as proof of authenticity.

| \rightarrow \rig



4.4 Threats

Adverse action:

Application note: The threats T.Chip_ID and T.Skimming (cf. [25]) are averted by the mechanisms described in the BAC PP [25] (cf. P.BAC-PP) which cannot withstand an attack with high attack potential thus these are not addressed here. T.Chip_ID addresses the threat of tracing the movement of the MRTD by identifying remotely the MRTD's chip by establishing or listening to communications through the contactless communication interface. T.Skimming addresses the threat of imitating the inspection system to read the logical MRTD or parts of it via the contactless communication channel of the TOE. Both attacks are conducted by an attacker who cannot read the MRZ or who does not know the physical MRTD in advance.

4.4.1 T.Read Sensitive Data "Read the sensitive biometric reference data"

An attacker tries to gain the sensitive biometric reference data through the communication interface of the MRTD's chip. The attack T.Read_Sensitive_Data is similar to the threat T.Skimming (cf. [PP_BAC]) in respect of the attack path (communication interface) and the motivation (to get data stored on the MRTD's chip) but differs from those in the asset under the attack (sensitive biometric reference data vs. digital MRZ, digitized portrait and other data), the opportunity (i.e. knowing Document Basic Access Keys) and therefore the possible attack methods. Note, that the sensitive biometric reference data are stored only on the MRTD's chip as private sensitive personal data whereas the MRZ data and the portrait are visually readable

on the physical MRTD as well.

Threat agent: having high attack potential, knowing the Document Basic Access Keys, being in possession

of a legitimate MRTD

Asset: confidentiality of sensitive logical MRTD (i.e. biometric reference) data.

4.4.2 **T.Forgery** "Forgery of data on MRTD's chip"

Adverse action:

An attacker alters fraudulently the complete stored logical MRTD or any part of it including its security related data in order to deceive on an inspection system by means of the changed MRTD holder's identity or biometric reference data. This threat comprises several attack scenarios of MRTD forgery. The attacker may alter the biographical data on the biographical data page of the passport book, in the printed MRZ and in the digital MRZ to claim another identity of the traveler. The attacker may alter the printed portrait and the digitized portrait to overcome the visual inspection of the inspection officer and the automated biometric authentication mechanism by face recognition. The attacker may alter the biometric reference data to defeat automated biometric authentication mechanism of the inspection system. The attacker may combine data groups of different logical MRTDs to create a new forged MRTD, e.g. the attacker writes the digitized portrait and optional biometric reference finger data read from the logical MRTD of a traveler into another MRTD's chip leaving their digital MRZ unchanged to claim the identity of the holder this MRTD. The attacker may also copy the complete unchanged logical MRTD to another contactless chip.

Threat agent: having enhanced basic attack potential, being in possession of one or more legitimate MRTDs.

Asset: authenticity of logical MRTD data.

4.4.3 **T.Counterfeit** "MRTD's chip"

Adverse action:

An attacker with high attack potential produces an unauthorized copy or reproduction of a genuine MRTD's chip to be used as part of a counterfeit MRTD. This violates the authenticity of the MRTD's chip used for authentication of a traveler by possession of a MRTD. The attacker may generate a new data set or extract completely or partially the data from a genuine MRTD's chip and copy them on another appropriate chip to imitate this genuine MRTD's chip.

 \rangle \rangle

IDEMIA Certification Secure Elements

21/11/2023 | FQR 110 A0C0

42/130



Threat agent: having high attack potential, being in possession of one or more legitimate MRTDs.

Asset: authenticity of logical MRTD data.

4.4.4 **T.Abuse-Func** "Abuse of Functionality"

Adverse action: An attacker may use functions of the TOE which shall not be used in the phase "Operational

Use" in order (i) to manipulate User Data, (ii) to manipulate (explore, bypass, deactivate or change) security features or functions of the TOE or (iii) to disclose or to manipulate TSF Data. This threat addresses the misuse of the functions for the initialization and the personalization

in the operational state after delivery to MRTD holder.

Threat agent: having enhanced basic attack potential, being in possession of a legitimate MRTD.

Asset: confidentiality and authenticity of logical MRTD and TSF data, correctness of TSF.

4.4.5 **T.Information_Leakage** "Information Leakage from MRTD's chip"

Adverse action:

An attacker may exploit information which is leaked from the TOE during its usage in order to disclose confidential TSF data. The information leakage may be inherent in the normal operation or caused by the attacker. Leakage may occur through emanations, variations in power consumption, I/O characteristics, clock frequency, or by changes in processing time requirements. This leakage may be interpreted as a covert channel transmission but is more closely related to measurement of operating parameters, which may be derived either from measurements of the contactless interface (emanation) or direct measurements (by contact to the chip still available even for a contactless chip) and can then be related to the specific operation being performed. Examples are the Differential Electromagnetic Analysis (DEMA) and the Differential Power Analysis (DPA). Moreover the attacker may try actively to enforce information leakage by fault injection (e.g. Differential Fault Analysis).

Threat agent: having enhanced basic attack potential, being in possession of a legitimate MRTD.

Asset: confidentiality of logical MRTD and TSF data.

4.4.6 **T.Phys-Tamper** "Physical Tampering"

Adverse action:

An attacker may perform physical probing of the MRTD's chip in order (i) to disclose TSF Data or (ii) to disclose/reconstruct the MRTD's chip Embedded Software. An attacker may physically modify the MRTD's chip in order to (i) modify security features or functions of the MRTD's chip, (ii) modify security functions of the MRTD's chip Embedded Software, (iii) modify User Data or (iv) to modify TSF data.

The physical tampering may be focused directly on the disclosure or manipulation of TOE User Data (e.g. the biometric reference data for the inspection system) or TSF Data (e.g. authentication key of the MRTD's chip) or indirectly by preparation of the TOE to following attack methods by modification of security features (e.g. to enable information leakage through power analysis). Physical tampering requires direct interaction with the MRTD's chip internals. Techniques commonly employed in IC failure analysis and IC reverse engineering efforts may be used. Before that, the hardware security mechanisms and layout characteristics need to be identified. Determination of software design including treatment of User Data and TSF Data may also be a pre-requisite. The modification may result in the deactivation of a security function. Changes of circuitry or data can be permanent or temporary.

Threat agent: having enhanced basic attack potential, being in possession of a legitimate MRTD.

Asset: confidentiality and authenticity of logical MRTD and TSF data, correctness of TSF.

 \rangle

IDEMIA Certification Secure Elements

21/11/2023 | FQR 110 A0C0

43/130



4.4.7 **T.Malfunction** "Malfunction due to Environmental Stress"

Adverse action: An attacker may cause a malfunction of TSF or of the MRTD's chip Embedded Software by

applying environmental stress in order to (i) deactivate or modify security features or functions of the TOE of (ii) circumvent, deactivate or modify security functions of the mRTD's chip Embedded Software. This may be achieved e.g. by operating the mRTD's chip outside the normal operating conditions, exploiting errors in the MRTD's chip Embedded Software or misusing administration function. To exploit these vulnerabilities an attacker needs information

about the functional operation

Threat agent: having high attack potential, being in possession of a legitimate MRTD

Asset: Confidentiality and authenticity of logical MRTD and TSF data, correctness of TSF

4.4.8 **T.Configuration** "Tampering attempt of the TOE during preparation"

Adverse action: An attacker may access to the TOE at Manufacturing and Personalization phases (steps 5

and 6) to try to (i) deactivate or modify security features or functions of the TOE or (ii) circumvent, deactivate or modify security functions of the MRTD's chip Embedded Software.

Threat agent: having high attack potential, being in possession of one or more MRTD in Pre-personalization

or Personalization phases.

Asset: authenticity of logical MRTD data

4.4.9 **T. Forgery Supplemental Data** "Forgery of supplemental data stored in the TOE"

Adverse action: An attacker alters fraudulently the data stored in files other than EF.DG1 to EF.DG16,

EF.COM and EF document security object. This may lead the extended inspection system

(EIS) using these data to be deceived.

Threat agent: having high attack potential, being in possession of one or more legitimate MRTDs.

Asset: authenticity of data stored in files other than EF.DG1 to EF.DG16, EF.COM and EF document

security object

4.4.10 T.Unauthorized Load

Adverse action: An attacker tries to load an additional code that is not intended to be assembled with the initial

TOE, i.e. the evidence of authenticity or integrity is not correct.

Threat agent: having high attack potential, knowing the MSK, LSK and derivation data, being in possession

of a legitimate MRTD

Asset: Logical MRTD data

4.4.11 T.Bad Activation

Adverse action: An attacker tries to perturbate the additional code activation such as the final TOE is different

than the expected one (initial TOE or perturbed TOE).

Threat agent: having high attack potential, knowing the MSK, LSK and derivation data, being in possession

of a legitimate MRTD, being in possession of an additional code that is authorized to be

loaded.

IDEMIA Certification Secure Elements



Asset: Logical MRTD data

4.4.12 **T.DES_Session_Key_Uncovery** "DES session keys are uncovered"

Adverse action:

An attacker manages to uncover the DES session keys protecting the exchanges between the TOE and the Inspection System using passive analysis, cryptanalysis means and powerful computation capacity leading to threaten (1) the confidentiality, (2) the integrity and (3) the authenticity of data exchanged during the session.

The attacker is able to monitor protected data exchanged between the TOE and the Inspection System through a secure channel previously established by the TOE and the Inspection System. Then due to the DES algorithm being vulnerable to known-plaintext attacks, the attacker is able to determine the values of the session keys using computational capacity and (1) reveal, (2) alter or (3) counterfeit exchanged data within the active secure messaging session.

Threat agent: having high attack potential, being able to monitor exchanges between the TOE and the

Inspection System.

Asset: confidentiality and integrity of MRTD data

 \rangle

45/130

IDEMIA Certification Secure Elements



4.4.13 Threats for Update mechanism

4.4.14 T.FaTSF "Faulty TSF"

Adverse action:

An attacker gains read or write access to user data or TSF data, or manipulates or mitigates the TSF, for example due to:

- software issues that were not detected, not exploitable, or deemed unable to being
 exploitable at the time of certification, but due to unforeseen advances in technology
 became a security risk during operational use of the TOE, or
- cryptographic mechanisms that were deemed secure at the time of certification, but due to unforeseen advances in the field of cryptography became a security risk during operational use of the TOE.

Threat agent: Having high attack potential, being in possession of one or more legitimate electronic

documents

Asset: all data stored on the TOE (esp. the integrity, authenticity and – if applicable – secrecy of the

data)

4.4.15 T.UaU "Unauthorized Update"

Adverse action:

An attacker gains read or write access to user data or TSF data, or manipulates or mitigates the TSF by misuse of the update functionality. This threat contains two main aspects:

- the unauthorized installation, which may lead to the use of untimely, outdated or revoked updates.
- the installation of updates that are not authorized and authentic.

Threat agent: Having high attack potential, being in possession of one or more legitimate electronic

documents.

Asset: all data stored on the TOE (esp. the integrity, authenticity and – if applicable – secrecy of the

data)

IDEMIA Certification Secure Elements

\rangle \rangle \rangle 46/130



4.5 Organisational Security Policies

4.5.1 P.BAC-PP "Fulfillment of the Basic Access Control Protection Profile"

The issuing States or Organizations ensures that successfully authenticated Basic Inspection Systems have read access to logical MRTD data DG1, DG2, DG5 to DG16 the 'ICAO Doc 9303' [ICAO_9303] as well as to the data groups Common and Security Data. The MRTD is successfully evaluated and certified in accordance with the 'Common Criteria Protection Profile Machine Readable Travel Document with "ICAO Application", Basic Access Control' [PP_BAC] in order to ensure the confidentiality of standard user data and preventing the traceability of the MRTD data.

Application note: The organizational security policy P.Personal_Data drawn from the 'ICAO Doc 9303' [ICAO_9303] is addressed by the [PP_BAC]. The confidentiality of the personal data other than EF.DG3 and EF.DG4 is ensured by the BAC mechanism. Note the BAC mechanisms may not resist attacks with high attack potential (cf. [PP_BAC]). The TOE shall protect the sensitive biometric reference data in EF.DG3 and EF.DG4 against attacks with high attack potential. Due to the different resistance the protection of EF.DG3 and EF.DG4 on one side and the other EF.SOD, EF.COM, EF.DG1, EF.DG2 and EF.DG5 to EF.DG16 are addressed separated protection profiles, which is assumed to result in technically separated evaluations (at least for classes ASE and VAN) and certificates (cf. also to application note 1).

4.5.2 P.Sensitive_Data "Privacy of sensitive biometric reference data"

The biometric reference data of finger(s) (EF.DG3) and iris image(s) (EF.DG4) are sensitive private personal data of the MRTD holder. The sensitive biometric reference data can be used only by inspection systems which are authorized for this access at the time the MRTD is presented to the inspection system (Extended Inspection Systems). The issuing State or Organization authorizes the Document Verifiers of the receiving States to manage the authorization of inspection systems within the limits defined by the Document Verifier Certificate. The MRTD's chip shall protect the confidentiality and integrity of the sensitive private personal data even during transmission to the Extended Inspection System after Chip Authentication

4.5.3 P.Manufact "Manufacturing of the MRTD's chip"

The Initialization Data are written by the IC Manufacturer to identify the IC uniquely. The MRTD Manufacturer writes the Pre-personalization Data which contains at least the Personalization Agent Key.

4.5.4 **P.Personalization** "Personalization of the MRTD by issuing State or Organization only"

The issuing State or Organization guarantees the correctness of the biographical data, the printed portrait and the digitized portrait, the biometric reference data and other data of the logical MRTD with respect to the MRTD holder. The personalization of the MRTD for the holder is performed by an agent authorized by the issuing State or Organization only.

4.5.5 OSP from PP Module for Update mechanism

4.5.5.1 P.Code_Confidentiality

Update code packages that are created by the TOE software developer or document manufacturer are kept confidential, are encrypted after development at the site of the electronic document manufacturer, and are delivered to the TOE in encrypted form.

4.5.5.2 P.Secure_Environment

Update terminals are placed in a secure environment that prevents unauthorized physical access, and are operated by authorized staff only. Authorized staff oversees the complete update procedure.

47/130

IDEMIA Certification Secure Elements



4.5.5.3 P.Eligible_Terminals_Only

Update terminals (i.e. terminals with appropriate certificates that are able to install updates) are handed only to those entities where P.Secure_Environment is enforced. In case of a security incident, these update terminals are functionally disabled (through organizational and/or cryptographic means by e.g. withdrawing certificates).

5 Security objectives

This chapter describes the security objectives for the TOE (OT) and the security objectives for the TOE environment (OE). The security objectives for the TOE environment are separated into security objectives for the development and production environment and security objectives for the operational environment.

5.1 Security objectives for the TOE

This section describes the security objectives for the TOE addressing the aspects of identified threats to be countered by the TOE and organizational security policies to be met by the TOE.

5.1.1 **OT.AC_Pers** "Access Control for Personalization of logical MRTD"

The TOE must ensure that the logical MRTD data in EF.DG1 to EF.DG16, the Document security object according to LDS [ICAO_9303] and the TSF data can be written by authorized Personalization Agents only. The logical MRTD data in EF.DG1 to EF.DG16 and the TSF data may be written only during and cannot be changed after its personalization. The Document security object can be updated by authorized Personalization Agents if data in the data groups EF.DG 3 to EF.DG16 are added.

5.1.2 **OT.Data_Int** "Integrity of personal data"

The TOE must ensure the integrity of the logical MRTD stored on the MRTD's chip against physical manipulation and unauthorized writing. The TOE must ensure the integrity of the logical MRTD data during their transmission to the General Inspection System after Chip Authentication.

5.1.3 **OT.Sens_Data_Conf** "Confidentiality of sensitive biometric reference data"

The TOE must ensure the confidentiality of the sensitive biometric reference data (EF.DG3 and EF.DG4) by granting read access only to authorized Extended Inspection Systems. The authorization of the inspection system is drawn from the Inspection System Certificate used for the successful authentication and shall be a non-strict subset of the authorization defined in the Document Verifier Certificate in the certificate chain to the Country Verifier Certification Authority of the issuing State or Organization. The TOE must ensure the confidentiality of the logical MRTD data during their transmission to the Extended Inspection System. The confidentiality of the sensitive biometric reference data shall be protected against attacks with high attack potential.

5.1.4 **OT.Identification** "Identification and Authentication of the TOE"

The TOE must provide means to store IC Identification and Pre-Personalization Data in its non-volatile memory. The IC Identification Data must provide a unique identification of the IC during Phase 2 "Manufacturing" and Phase 3 "Personalization of the MRTD". The storage of the Pre-Personalization data includes writing of the Personalization Agent Key(s).

Note: The IC shall be able to authenticate itself to external entities. The Initialisation Data are used for IC authentication verification data.





5.1.5 **OT.Chip_Auth_Proof** "Proof of MRTD's chip authenticity"

The TOE must support the General Inspection Systems to verify the identity and authenticity of the MRTD's chip as issued by the identified issuing State or Organization by means of the Chip Authentication as defined in [ICAO_9303]. The authenticity proof provided by MRTD's chip shall be protected against attacks with high attack potential.

5.1.6 **OT.Prot_Abuse-Func** "Protection against Abuse of Functionality"

After delivery of the TOE to the MRTD Holder, the TOE must prevent the abuse of test and support functions that may be maliciously used to (i) disclose critical User Data, (ii) manipulate critical User Data of the IC Embedded Software, (iii) manipulate Soft-coded IC Embedded Software or (iv) bypass, deactivate, change or explore security features or functions of the TOE.

Details of the relevant attack scenarios depend, for instance, on the capabilities of the Test Features provided by the IC Dedicated Test Software which are not specified here.

5.1.7 **OT.Prot_Inf_Leak** "Protection against Information Leakage"

The TOE must provide protection against disclosure of confidential TSF data stored and/or processed in the MRTD's chip

- by measurement and analysis of the shape and amplitude of signals or the time between events found by measuring signals on the electromagnetic field, power consumption, clock, or I/O lines and
- by forcing a malfunction of the TOE and/or
- by a physical manipulation of the TOE

5.1.8 **OT.Prot_Phys-Tamper** "Protection against Physical Tampering"

The TOE must provide protection of the confidentiality and integrity of the User Data, the TSF Data, and the MRTD's chip Embedded Software. This includes protection against attacks with high attack potential by means of

- measuring through galvanic contacts which is direct physical probing on the chips surface except on pads being bonded (using standard tools for measuring voltage and current) or
- measuring not using galvanic contacts but other types of physical interaction between charges (using tools
 used in solid-state physics research and IC failure analysis)
- manipulation of the hardware and its security features, as well as
- controlled manipulation of memory contents (User Data, TSF Data)

with a prior

reverse-engineering to understand the design and its properties and functions.

5.1.9 **OT.Prot_Malfunction** "Protection against Malfunctions"

The TOE must ensure its correct operation. The TOE must prevent its operation outside the normal operating conditions where reliability and secure operation has not been proven or tested. This is to prevent errors. The environmental conditions may include external energy (esp. electromagnetic) fields, voltage (on any contacts), clock frequency, or temperature.

5.1.10 **OT.Configuration** "Protection of the TOE preparation"

During Pre-personalization and Personalization phases, the TOE must control the access to its sensitive information and its functions and must provide the means to secure exchanges using cryptographic functions. It must also ensure secure erasing of useless keys.

| \rightarrow \rig



5.1.11 **OT.Update_File** "Modification of file in Operational Use Phase"

During Operational Use phase, the TOE must allow the modification of Updatable Data if the write access to these objects is fulfilled by the Terminal.

5.1.12 OT.AC_SM_Level "Access control to sensitive biometric reference data according to SM level"

During Operational Use phase, the TOE must allow read access to sensitive biometric data only if the Secure Messaging level reaches or exceeds the one specified in the biometric data Access Conditions data object.

5.1.13 OT.DES_SM_Expiration "Automatic deactivation of DES-based secure messaging"

During Pre-Personalization phase, Personalization Phase and Operational Use phase, the TOE must not authorize the establishment of a secure messaging session whose security relies on the DES algorithm in the event of the expiry of this algorithm.

5.1.14 **OT.DBI** "Digital Blurring of Images"

The TOE shall support Digital Blurring of Images. The feature may be used to restrict the access to the plain image data of particular EF(s). Enabling the feature will cause the image data to be blurred during the reading of the file contents until the blurring is removed by an authorized terminal.

Security Objectives from PP Module for Update mechanism

5.1.15 OT.Update_Mechanism "TOE Update Mechanism"

The TSF provides a mechanism to install code-signed updates of the TOE software by authorized staff during operational use.

5.1.16 **OT.Enc Sign Update** "Encrypted-then-signed Update Packages"

The TOE only installs update packages that are encrypted, integrity-protected and signed by the authority in charge of delivering and installing updates.

5.1.17 **OT.Update Terminal Auth** "Updates only by authenticated Update Terminals"

The TOE allows only authenticated update terminals to upload an update package to the TOE and to initiate the update procedure. The TOE uses a dedicated cryptographic method to authenticate an update terminal.

5.1.18 **OT.Attack Detection** "Detection of Attacks on the TOE using the Update Mechanism"

The TOE has logging capabilities that track installed updates and failed update attempts. It also limits the amount of faulty (signature verification or decryption fails) update attempts. It allows dedicated terminals to read out the update logs.

5.1.19 OT.Key_Secrecy "Key Secrecy of Cryptographic Update Keys"

The TOE keeps the cryptographic update keys secret, and is designed such that emissions from the TOE do not allow to read out or gain full or partial information about the keys.





5.2 Security objectives for the operational environment

5.2.1 Issuing State or Organization

The issuing State or Organization will implement the following security objectives of the TOE environment.

5.2.1.1 **OE.MRTD Manufact** "Protection of the MRTD Manufacturing"

Appropriate functionality testing of the TOE shall be used in step 4 to 6.

During all manufacturing and test operations, security procedures shall be used through phases 4, 5 and 6 to maintain confidentiality and integrity of the TOE and its manufacturing and test data.

5.2.1.2 **OE.MRTD_Delivery** "Protection of the MRTD delivery"

Procedures shall ensure protection of TOE material/information under delivery including the following objectives:

- non-disclosure of any security relevant information,
- identification of the element under delivery,
- meet confidentiality rules (confidentiality level, transmittal form, reception acknowledgment),
- physical protection to prevent external damage,
- secure storage and handling procedures (including rejected TOE's),
- traceability of TOE during delivery including the following parameters:
 - origin and shipment details,
 - reception, reception acknowledgement,
 - location material/information.

Procedures shall ensure that corrective actions are taken in case of improper operation in the delivery process (including if applicable any non-conformance to the confidentiality convention) and highlight all non-conformance to this process.

Procedures shall ensure that people (shipping department, carrier, reception department) dealing with the procedure for delivery have got the required skill, training and knowledge to meet the procedure requirements and be able to act fully in accordance with the above expectations.

5.2.1.3 **OE.Personalization** "Personalization of logical MRTD"

The issuing State or Organization must ensure that the Personalization Agents acting on behalf of the issuing State or Organization (i) establish the correct identity of the holder and create biographical data for the MRTD, (ii) enroll the biometric reference data of the MRTD holder i.e. the portrait, the encoded finger image(s) and/or the encoded iris image(s) and (iii) personalize the MRTD for the holder together with the defined physical and logical security measures to protect the confidentiality and integrity of these data.

5.2.1.4 **OE.Pass_Auth_Sign** "Authentication of logical MRTD by Signature"

The issuing State or Organization must (i) generate a cryptographic secure Country Signing CA Key Pair, (ii) ensure the secrecy of the Country Signing CA Private Key and sign Document Signer Certificates in a secure operational environment, and (iii) distribute the Certificate of the Country Signing CA Public Key to receiving States and Organizations maintaining its authenticity and integrity. The issuing State or Organization must (i) generate a cryptographic secure Document Signer Key Pair and ensure the secrecy of the Document Signer Private Keys, (ii) sign Document Security Objects of genuine MRTD in a secure operational environment only and (iii) distribute the Certificate of the Document Signer Public Key to receiving States and Organizations. The digital signature in the

51/130

IDEMIA Certification Secure Elements



Document Security Object relates all data in the data in EF.DG1 to EF.DG16 if stored in the LDS according to [ICAO 9303].

5.2.1.5 **OE.Auth_Key_MRTD** "MRTD Authentication Key"

The issuing State or Organization has to establish the necessary public key infrastructure in order to

(i) generate the MRTD's Chip Authentication Key Pair, (ii) sign and store the Chip Authentication Public Key in the Chip Authentication Public Key data in EF.DG14 and (iii) support inspection systems of receiving States or organizations to verify the authenticity of the MRTD's chip used for genuine MRTD by certification of the Chip Authentication Public Key by means of the Document Security Object.

5.2.1.6 OE.Authoriz Sens Data "Authorization for Use of Sensitive Biometric Reference Data"

The issuing State or Organization has to establish the necessary public key infrastructure in order to limit the access to sensitive biometric reference data of MRTD's holders to authorized receiving States or Organizations. The Country Verifying Certification Authority of the issuing State or Organization generates card verifiable Document Verifier Certificates for the authorized Document Verifier only.

5.2.1.7 **OE.BAC PP** "Fulfillment of the Basic Access Control Protection Profile"

It has to be ensured by the issuing State or Organization, that the TOE is additionally successfully evaluated and certified in accordance with the 'Common Criteria Protection Profile Machine Readable Travel Document with "ICAO Application", Basic Access Control' [PP_BAC]. This is necessary to cover the BAC mechanism ensuring the confidentiality of standard user data and preventing the traceability of the MRTD data. Note that due to the differences within the assumed attack potential the addressed evaluation and certification is a technically separated process.

5.2.2 Receiving State or Organization

The receiving State or Organization will implement the following security objectives of the TOE environment.

5.2.2.1 **OE.Exam_MRTD** "Examination of the MRTD passport book"

The inspection system of the receiving State or Organization must examine the MRTD presented by the traveler to verify its authenticity by means of the physical security measures and to detect any manipulation of the physical MRTD. The Basic Inspection System for global interoperability (i) includes the Country Signing CA Public Key and the Document Signer Public Key of each issuing State or Organization, and (ii) implements the terminal part of the Basic Access Control [ICAO_9303]. Additionally General Inspection Systems and Extended Inspection Systems perform the Chip Authentication Protocol to verify the Authenticity of the presented MRTD's chip.

5.2.2.2 **OE.Exam_Chip_Auth** "Examination of the chip authenticity"

Additionally to the OE.Exam_MRTD, inspection system performs the Active Authentication Protocol to verify the Authenticity of the presented MRTD's chip.

5.2.2.3 **OE.Passive_Auth_Verif** "Verification by Passive Authentication"

The border control officer of the receiving State uses the inspection system to verify the traveler as MRTD holder. The inspection systems must have successfully verified the signature of Document Security Objects and the integrity data elements of the logical MRTD before they are used. The receiving States and Organizations must manage the Country Signing CA Public Key and the Document Signer Public Key maintaining their authenticity and availability in all inspection systems.

| \rightarrow \rig



5.2.2.4 **OE.Prot_Logical_MRTD** "Protection of data from the logical MRTD"

The inspection system of the receiving State or Organization ensures the confidentiality and integrity of the data read from the logical MRTD. The inspection system will prevent eavesdropping to their communication with the TOE before secure messaging is successfully established based on the Chip Authentication Protocol.

5.2.2.5 **OE.Ext_Insp_Systems** "Authorization of Extended Inspection Systems"

The Document Verifier of receiving States or Organizations authorizes Extended Inspection Systems by creation of Inspection System Certificates for access to sensitive biometric reference data of the logical MRTD. The Extended Inspection System authenticates themselves to the MRTD's chip for access to the sensitive biometric reference data with its private Terminal Authentication Key and its Inspection System Certificate.

5.2.1 OEs from PP Module for Update mechanism

5.2.1.1 OE.Secure_Environment

The operational environment must ensure that update terminals are placed in a secure environment that prevents unauthorized physical access, and are operated by authorized staff only. The operational environment must also ensure through e.g. organizational policies and procedures, that authorized staff oversees the complete update procedure.

5.2.1.2 OE.Eligible_Terminals_Only

The operational environment must also ensure by e.g. organizational procedures, supported by cryptographic means, that only those entities that have policies in place that guarantee OE.Secure_Environment, are supplied with update terminals. Moreover the operational environment guarantees that update terminals can be functionally deactivated if these policies are no longer in place or not enforced at the entities. This can be implemented for example by the issuance of certificates for update terminals together with a public key infrastructure.

5.2.2 Security Objectives for the Development and Production Environment

5.2.2.1 OE.Code Confidentiality

The operational environment must ensure that the TOE software developer or document manufacturer keeps update code packages confidential, encrypts them after development at the site of the developer/manufacturer, and delivers them to the TOE in encrypted form.



All Information and Intellectual property rights reserved at ©IDEMIA 2023



5.3 Security objectives rationale

5.3.1 Introduction

Assumption	Related Security Objective(s)	Rationale
A.MRTD_Manufact	OE.MRTD_Manufact	§ 5.3.2.1
A.MRTD_Delivery	OE.MRTD_Delivery	§ 5.3.2.2
A.Pers_Agent	OE.Personalization	§ 5.3.2.3
A.Insp_Sys	OE.Exam_MRTD OE.Prot_Logical_MRTD	§ 5.3.2.4
A.Insp_Sys_Chip_Auth	OE.Exam_Chip_Auth	§ 5.3.2.5
A.Signature_PKI	OE.Pass_Auth_Sign OE.Exam_MRTD	§ 5.3.2.6
A.Auth_PKI	OE.Authoriz Sens Data OE.Ext Insp Systems	§ 5.3.2.7

Table 12- Assumptions of the TOE and Security Objectives

Threat	Related Security Objective(s)	Rationale
T.Read Sensitive Data	OT.Sens Data Conf OE.Authoriz Sens Data	§ 5.3.3.1
T.Nead_Jensitive_Data	OE.Ext Insp Systems OT.AC_SM_level	8 0.0.0.1
T.Forgery	OT.AC_Pers OT.Data_Int OT.Prot_Phys-Tamper OE.Pass_Auth_Sign OE.Exam MRTD OE.Passive_Auth_Verif	§ 5.3.3.2
T.Counterfeit	OT.Chip_Auth_Proof OE.Auth_Key_MRTD OE.Exam_MRTD OE.Exam_Chip_Auth OT.DBI	§ 5.3.3.3
T.Abuse-Func	OT.Prot_Abuse-Func	§ 5.3.3.4
T.Information_Leakage	OT.Prot_Inf_Leak	
T.Phys-Tamper	OT.Prot_Phys-Tamper	§ 5.3.3.5
T.Malfunction	OT.Prot_Malfunction	
T.Configuration	OT.Configuration	§ 5.3.3.6
T.Forgery_SupplementalData	OT.Update_File	§ 5.3.3.7
T.DES_Session_Key_Un	OT.DES_SM_Expiration	§ 5.3.3.8
covery		
T.FaTSF	OT.Update_Mechanism OT.Attack_Detection OT.Key_Secrecy	§ 5.3.3.9
T.UaU	OT.Enc_Sign_Update OT.Update_Terminal_Auth	§ 5.3.3.10

Table 13- Threats of the TOE and Security Objectives

OSP	Related Security Objective(s)	Rationale
P.BAC-PP	OE.BAC-PP	§ 5.3.4.1
P.Manufact	OT.Identification	§ 5.3.4.2
P.Personalization	OT.AC_Pers OT.Identification	§ 5.3.4.3

55/130

IDEMIA Certification Secure Elements



OSP	Related Security Objective(s)	Rationale	
	OE.Personalization		
P.Code_Confidentiality	OE.Code_Confidentiality	§ 5.3.4.5	
P.Secure_Environment	OE.Secure_Environment		
P.Eligible_Terminals_Only	OE.Eligible_Terminals_Only		
D Consitive Date	OT.Sens Data Conf OE.Authoriz Sens Data	\$E 2 4 4	
P.Sensitive_Data	OE.Ext Insp Systems	§5.3.4.4	

Table 14- OSP of the TOE and Security Objectives

56/130



5.3.2 Rationales for Assumptions

5.3.2.1 A.MRTD Manufact

The assumption **A.MRTD_Manufact** "MRTD manufacturing on steps 4 to 6" is covered by the security objective for the TOE environment **OE.MRTD_Manufact** "Protection of the MRTD Manufacturing" that requires to use security procedures during all manufacturing steps.

5.3.2.2 A.MRTD Delivery

The assumption **A.MRTD_Delivery** "MRTD delivery during steps 4 to 6" is covered by the security objective for the TOE environment **OE.MRTD_Delivery** "Protection of the MRTD delivery" that requires to use security procedures during delivery steps of the MRTD.

5.3.2.3 A.Pers_Agent

The assumption **A.Pers_Agent** "Personalization of the MRTD's chip" is covered by the security objective for the TOE environment **OE.Personalization** "Personalization of logical MRTD" including the enrolment, the protection with digital signature and the storage of the MRTD holder personal data.

5.3.2.4 A.Insp_Sys

The examination of the MRTD passport book addressed by the assumption **A.Insp_Sys** "Inspection Systems for global interoperability" is covered by the security objectives for the TOE environment **OE.Exam_MRTD** "Examination of the MRTD passport book" which requires the inspection system to examine physically the MRTD, the Basic Inspection System to implement the Basic Access Control, and the General Inspection Systems and Extended Inspection Systems to implement and to perform the Chip Authentication Protocol to verify the Authenticity of the presented MRTD's chip. The security objectives for the TOE environment **OE.Prot_Logical_MRTD** "Protection of data from the logical MRTD" require the Inspection System to protect the logical MRTD data during the transmission and the internal handling

5.3.2.5 A.Insp_Sys_Chip_Auth

The examination of the MRTD passport book addressed by the assumption **A.Insp_Sys_Chip_Auth** "Inspection Systems for global interoperability on chip authenticity" is covered by the security objectives for the TOE environment **OE.Exam_Chip_Auth** "Examination of the chip authenticity".

5.3.2.6 A.Signature_PKI

The assumption **A.Signature_PKI** "PKI for Passive Authentication" is directly covered by the security objective for the TOE environment **OE.Pass_Auth_Sign** "Authentication of logical MRTD by Signature" covering the necessary procedures for the Country Signing CA Key Pair and the Document Signer Key Pairs. The implementation of the signature verification procedures is covered by **OE.Exam_MRTD** "Examination of the MRTD passport book".

5.3.2.7 A.Auth_PKI

The assumption **A.Auth_PKI** "PKI for Inspection Systems" is covered by the security objective for the TOE environment **OE.Authoriz_Sens_Data** "Authorization for Use of Sensitive Biometric Reference Data" requires the CVCA to limit the read access to sensitive biometrics by issuing Document Verifier certificates for authorized receiving States or Organizations only. The Document Verifier of the receiving State is required by **OE.Ext_Insp_Systems** "Authorization of Extended Inspection Systems" to authorize Extended Inspection Systems by creating Inspection System Certificates. Therefore, the receiving issuing State or Organization has to establish the necessary public key infrastructure.

| \rightarrow \rig



5.3.3 Rationales for Threats

5.3.3.1 T.Read Sensitive Data

The threat **T.Read_Sensitive_Data** "Read the sensitive biometric reference data" is countered by the TOE-objective **OT.Sens_Data_Conf** "Confidentiality of sensitive biometric reference data" requiring that read access to EF.DG3 and EF.DG4 (containing the sensitive biometric reference data) is only granted to authorized inspection systems. Furthermore it is required that the transmission of these data ensures the data's confidentiality. The authorization bases on Document Verifier certificates issued by the issuing State or Organization as required by **OE.Authoriz_Sens_Data** "Authorization for Use of Sensitive Biometric Reference Data". The Document Verifier of the receiving State has to authorize Extended Inspection Systems by creating appropriate Inspection System certificates for access to the sensitive biometric reference data as demanded by **OE.Ext_Insp_Systems** "Authorization of Extended Inspection Systems".

This threat is also covered by **OT.AC_SM_Level** "Access control to sensitive biometric reference data according to SM level" that enhances this protection by allowing the issuing State or Organization to require the usage of a secure messaging with a minimum security level for accessing the sensitive biometric reference data. The strength of the secure messaging is tightly bound to the underlying block Cipher involved (DES, AES-128/192/256). This objective allows an issuing State or Organization to set a secure messaging level it considers as sufficient to ensure a long term confidentiality of the sensitive biometric data of its citizen when being read.

5.3.3.2 T.Forgery

The threat **T.Forgery** "Forgery of data on MRTD's chip" addresses the fraudulent alteration of the complete stored logical MRTD or any part of it. The security objective **OT.AC_Pers** "Access Control for Personalization of logical MRTD" requires the TOE to limit the write access for the logical MRTD to the trustworthy Personalization Agent (cf. **OE.Personalization** "Personalization of logical MRTD"). The TOE will protect the integrity of the stored logical MRTD according the security objective **OT.Data_Int** "Integrity of personal data" and **OT.Prot_Phys-Tamper** "Protection against Physical Tampering". The examination of the presented MRTD passport book according to **OE.Exam_MRTD** "Examination of the MRTD passport book" shall ensure that passport book does not contain a sensitive contactless chip which may present the complete unchanged logical MRTD. The TOE environment will detect partly forged logical MRTD data by means of digital signature which will be created according to **OE.Pass_Auth_Sign** "Authentication of logical MRTD by Signature" and verified by the inspection system according to **OE.Passive_Auth_Verif** "Verification by Passive Authentication".

5.3.3.3 T.Counterfeit

The threat **T.Counterfeit** "MRTD's chip" addresses the attack of unauthorized copy or reproduction of the genuine MRTD chip. This attack is thwarted by chip an identification and authenticity proof required by **OT.Chip_Auth_Proof** "Proof of MRTD's chip authenticity" using a authentication key pair to be generated by the issuing State or Organization. The Public Chip Authentication Key has to be written into EF.DG14 and signed by means of Documents Security Objects as demanded by **OE.Auth_Key_MRTD** "MRTD Authentication Key". According to **OE.Exam_MRTD** "Examination of the MRTD passport book" the inspection system has to perform the Chip Authentication Protocol to verify the authenticity of the MRTD's chip.

This threat is also covered by **OE.Auth_Key_MRTD** "MRTD Authentication Key" using a authentication key pair to be generated by the issuing State or Organization. The Public Active Authentication Key has to be written into EF.DG15 and signed by means of Documents Security Objects. According to **OE.Exam_Chip_Auth** "Examination of the chip authenticity" the inspection system has to perform the Active Authentication Protocol to verify the authenticity of the MRTD's chip.

The threat is also countered by **OT.DBI** that helps ensure that a counterfeit TOE is identified because of the digitally blurred images.





5.3.3.4 T.Abuse-Func

The threat **T.Abuse-Func** "Abuse of Functionality" addresses attacks of misusing MRTD's functionality to disable or bypass the TSFs. The security objective for the TOE **OT.Prot_Abuse-Func** "Protection against Abuse of Functionality" ensures that the usage of functions which may not be used in the "Operational Use" phase is effectively prevented. Therefore attacks intending to abuse functionality in order to disclose or manipulate critical (User) Data or to affect the TOE in such a way that security features or TOE's functions may be bypassed, deactivated, changed or explored shall be effectively countered.

5.3.3.5 T.Information_Leakage, T.Phys-Tamper and T.Malfunction

The threats **T.Information_Leakage** "Information Leakage from MRTD's chip", **T.Phys-Tamper** "Physical Tampering" and **T.Malfunction** "Malfunction due to Environmental Stress" are typical for integrated circuits like smart cards under direct attack with high attack potential. The protection of the TOE against these threats is addressed by the directly related security objectives **OT.Prot_Inf_Leak** "Protection against Information Leakage", **OT.Prot_Phys-Tamper** "Protection against Physical Tampering" and **OT.Prot_Malfunction** "Protection against Malfunctions".

5.3.3.6 T.Configuration

The threat **T.Configuration** "Tampering attempt of the TOE during preparation" addresses attacks in Prepersonalization and Personalization phases. The attacker trying to access to unauthorized TOE functions, trying to access or to modify sensitive information exchanged between the TOE and the Personalization system. Protection of the TOE during these two phases is directly addressed by **OT.Configuration** "Protection of the TOE preparation".

5.3.3.7 T.Forgery_Supplemental _Data

The threat **T. Forgery_Supplemental_Data** "Forgery of supplemental data stored in the TOE" addresses the fraudulent alteration of Updatable Data. The TOE protects the update of these data thanks to **OT.Update_File** "Modification of file in Operational Use Phase" that ensures inspection system are authenticated and data to be updated are sent through a secure channel ensuring integrity, authenticity and confidentiality.

5.3.3.8 T.DES_Session_Key_Uncovery

The threat **T.DES_Session_Key_Uncovery** "DES session keys are uncovered" addresses the attack aiming at uncovering the session keys from an already established secure channel, whose security relies on the DES algorithm. The security objective **OT.DES_SM_Expiration** "Automatic deactivation of DES-based secure messaging" assures the protection of the TOE against this threat as it prevents establishment of a DES-based secure channel from the moment the DES algorithm has been revoked.

5.3.3.9 T.FaTSF

The threat **T.FaTSF** addresses attacks on the TOE and TSF by an attacker exploiting flaws of the TOE software implementation that manifest themselves after the TOE enters the phase operational usage. This threat is countered by the TOE offering a secure update mechanism; in particular:

- The security objective **OT.Update_Mechanism** "TOE Update Mechanism" counters this threat by ensuring that the TOE has the ability to update the TOE software in a secure manner.
- The security objective **OT.Attack_Detection** "Detection of Attacks on the TOE using the Update Mechanism" ensures that the TOE is able to detect multiple failed update attempts and can take action upon that detection.
- The security objective OT.Key_Secrecy "Key Secrecy of Cryptographic Update Keys" makes sure that
 the required cryptographic key material for the update mechanism cannot be accessed or reconstructed
 by a malicious attacker.

| DEMIA Certification Secure Elements | 21/11/2023 | FQR 110 A0C0



5.3.3.10 T.UaU

The threat **T.UaU** addresses attacks on the TOE and TSF by an attacker installing unauthorized and potential harmful updates:

- The security objective OT.Enc_Sign_Update "Encrypted-then-signed Update Packages" ensures that
 only signed and encrypted updates are installed by the TOE, and that during the transmission to the TOE,
 a protocol based on encrypt-then-MAC is used.
- The security objective **OT.Update_Terminal_Auth** "Updates only by authenticated Update Terminals" ensures that only authenticated update terminals are able to read version information, upload update packages on the TOE, and initiate the update procedure.
- 5.3.4 Rationales for Organisational Security Policies

5.3.4.1 P.BAC-PP

The OSP **P.BAC-PP** "Fulfillment of the Basic Access Control Protection Profile" is directly addressed by the **OE.BAC_PP** "Fulfillment of the Basic Access Control Protection Profile".

5.3.4.2 P.Manufact

The OSP **P.Manufact** "Manufacturing of the MRTD's chip" requires a unique identification of the IC by means of the Initialization Data and the writing of the Pre-personalization Data as being fulfilled by **OT.Identification** "Identification and Authentication of the TOE".

5.3.4.3 P.Personalization

The OSP **P.Personalization** "Personalization of the MRTD by issuing State or Organization only" addresses the (i) the enrolment of the logical MRTD by the Personalization Agent as described in the security objective for the TOE environment **OE.Personalization** "Personalization of logical MRTD", and (ii) the access control for the user data and TSF data as described by the security objective **OT.AC_Pers** "Access Control for Personalization of logical MRTD". Note the manufacturer equips the TOE with the Personalization Agent Key(s) according to **OT.Identification** "Identification and Authentication of the TOE". The security objective **OT.AC_Pers** "Access Control for Personalization of logical MRTD" limits the management of TSF data and management of TSF to the Personalization Agent.

5.3.4.4 P.Sensitive_Data

The OSP **P.Sensitive_Data** "Privacy of sensitive biometric reference data" is fulfilled by the TOE-objective **OT.Sens_Data_Conf** "Confidentiality of sensitive biometric reference data" requiring that read access to EF.DG3 and EF.DG4 (containing the sensitive biometric reference data) is only granted to authorized inspection systems. Furthermore it is required that the transmission of these data ensures the data's confidentiality. The authorization bases on Document Verifier certificates issued by the issuing State or Organization as required by **OE.Authoriz_Sens_Data** "Authorization for Use of Sensitive Biometric Reference Data". The Document Verifier of the receiving State has to authorize Extended Inspection Systems by creating appropriate Inspection Systems "Authorization of Extended Inspection Systems" Authorization of Extended Inspection Systems"

5.3.4.5 The organizational security policies for Update Mechanism

P.Code_Confidentiality, **P.Secure_Environment**, and **P.Eligible_Terminals_Only**, address the confidentiality of the code, the way the update procedure must be carried out, and precise control over which terminals are allowed to carry out the update procedure. Each of these policies are enforced through security objectives for the

60/130

IDEMIA Certification Secure Elements



environment of the TOE, namely $OE.Code_Confidentiality$, $OE.Secure_Environment$, and $OE.Eligible_Terminals_Only$.

| DEMIA Certification Secure Elements | 21/11/2023 | FQR 110 A0C0



6 Extended components definition

6.1 Extended components definition

6.1.1 Definition of the Family FAU_SAS

To define the security functional requirements of the TOE a sensitive family (FAU_SAS) of the Class FAU (Security Audit) is defined here. This family describes the functional requirements for the storage of audit data. It has a more general approach than FAU_GEN, because it does not necessarily require the data to be generated by the TOE itself and because it does not give specific details of the content of the audit records.

The family "Audit data storage (FAU_SAS)" is specified as follows.

FAU_SAS "Audit data storage"

Family behavior

This family defines functional requirements for the storage of audit data.

Component leveling

FAU_SAS.1 Requires the TOE to the possibility to store audit data

Management: FAU_SAS.1

There are no management activities foreseen.

Audit: FAU_SAS.1

There are no actions defined to be auditable.

FAU_SAS.1 "Audit storage"

Hierarchical to: No other components.

Dependencies: No dependencies.

FAU_SAS.1.1 The TSF shall provide [assignment: authorized users] with the capability to store

[assignment: list of audit information] in the audit records.

 \rangle

62/130



6.1.2 Definition of the Family FCS_RND

To define the IT security functional requirements of the TOE a sensitive family (FCS_RND) of the Class FCS (cryptographic support) is defined here. This family describes the functional requirements for random number generation used for cryptographic purposes. The component FCS_RND is not limited to generation of cryptographic keys unlike the component FCS_CKM.1. The similar component FIA_SOS.2 is intended for non-cryptographic use.

The family "Generation of random numbers (FCS_RND)" is specified as follows.

FCS RND "Generation of random numbers"

Family behavior

This family defines quality requirements for the generation of random numbers which are intended to be used for cryptographic purposes.

Component leveling:

FCS_RND.1 Generation of random numbers requires that random numbers meet a defined quality

metric.

Management: FCS_RND.1

There are no management activities foreseen.

Audit: FCS_RND.1

There are no actions defined to be auditable.

FCS_RND.1 "Quality metric for random numbers"

Hierarchical to: No other components.

Dependencies: No dependencies.

FCS_RND.1.1 The TSF shall provide a mechanism to generate random numbers that meet

[assignment: a defined quality metric].

 \rangle

63/130



6.1.3 Definition of the Family FIA_API

To describe the IT security functional requirements of the TOE a sensitive family (FIA_API) of the Class FIA (Identification and authentication) is defined here. This family describes the functional requirements for the proof of the claimed identity for the authentication verification by an external entity where the other families of the class FIA address the verification of the identity of an external entity.

FIA_API "Authentication Proof of Identity"

Family behavior

This family defines functions provided by the TOE to prove their identity and to be verified by an external entity in the TOE IT environment.

Component leveling:

FIA_API.1 Authentication Proof of Identity.

Management: FIA_API.1

The following actions could be considered for the management functions in FMT:

Management of authentication information used to prove the claimed identity.

Audit: There are no actions defined to be auditable.

FIA_API.1 "Authentication Proof of Identity"

Hierarchical to: No other components.

Dependencies: No dependencies.

FIA_API.1.1 The TSF shall provide a [assignment: authentication mechanism] to prove the

identity of the [assignment: authorized user or role].

 \rangle

64/130



6.1.4 Definition of the Family FMT_LIM

The family FMT_LIM describes the functional requirements for the Test Features of the TOE. The new functional requirements were defined in the class FMT because this class addresses the management of functions of the TSF. The examples of the technical mechanism used in the TOE show that no other class is appropriate to address the specific issues of preventing the abuse of functions by limiting the capabilities of the functions and by limiting their availability.

The family "Limited capabilities and availability (FMT_LIM)" is specified as follows.

FMT_LIM "Limited capabilities and availability"

Family behavior

This family defines requirements that limit the capabilities and availability of functions in a combined manner. Note that FDP_ACF restricts the access to functions whereas the Limited capability of this family requires the functions themselves to be designed in a specific manner.

Component leveling:

FMT_LIM.1 Limited capabilities requires that the TSF is built to provide only the capabilities (perform

action, gather information) necessary for its genuine purpose.

FMT_LIM.2 Limited availability requires that the TSF restrict the use of functions (refer to Limited

capabilities (FMT_LIM.1)). This can be achieved, for instance, by removing or by disabling

functions in a specific phase of the TOE's life-cycle).

Management: FMT_LIM.1, FMT_LIM.2

There are no management activities foreseen.

Audit: FMT_LIM.1, FMT_LIM.2

There are no actions defined to be auditable.

To define the IT security functional requirements of the TOE a sensitive family (FMT_LIM) of the Class FMT (Security Management) is defined here. This family describes the functional requirements for the Test Features of the TOE. The new functional requirements were defined in the class FMT because this class addresses the management of functions of the TSF. The examples of the technical mechanism used in the TOE show that no other class is appropriate to address the specific issues of preventing the abuse of functions by limiting the capabilities of the functions and by limiting their availability.

FMT_LIM.1 "Limited capabilities"

Hierarchical to: No other components.

Dependencies: FMT_LIM.2 Limited availability.

FMT LIM.1.1 The TSF shall be designed in a manner that limits their capabilities so that in

conjunction with "Limited availability (FMT_LIM.2)" the following policy is enforced

[assignment: Limited capability and availability policy].

The TOE Functional Requirement "Limited availability (FMT LIM.2)" is specified as follows.

| \rightarrow \rig



FMT_LIM.2 "Limited availability"

Hierarchical to: No other components.

Dependencies: FMT_LIM.1 Limited capabilities.

FMT_LIM.2.1 The TSF shall be designed in a manner that limits their availability so that in

conjunction with "Limited capabilities (FMT_LIM.1)" the following policy is enforced

[assignment: Limited capability and availability policy].

6.1.5 Definition of the Family FPT EMS

The sensitive family FPT_EMS (TOE Emanation) of the Class FPT (Protection of the TSF) is defined here to describe the IT security functional requirements of the TOE. The TOE shall prevent attacks against the TOE and other secret data where the attack is based on external observable physical phenomena of the TOE. Examples of such attacks are evaluation of TOE's electromagnetic radiation, simple power analysis (SPA), differential power analysis (DPA), timing attacks, etc. This family describes the functional requirements for the limitation of intelligible emanations which are not directly addressed by any other component of [CC_2].

The family "TOE Emanation (FPT_EMS)" is specified as follows.

Family behavior

This family defines requirements to mitigate intelligible emanations.

Component levelling:

FPT EMS.1 TOE emanation has two constituents:

FPT EMS.1.1 Limit of Emissions requires to not emit intelligible emissions enabling access to TSF data

or user data.

FPT_EMS.1.2 Interface Emanation requires to not emit interface emanation enabling access to TSF data

or user data.

Management: FPT_EMS.1

There are no management activities foreseen.

Audit: FPT_EMS.1

There are no actions defined to be auditable.

"TOE Emanation" FPT_EMS.1

Hierarchical to: No other components.

Dependencies: No dependencies.

> FPT EMS.1.1 The TOE shall not emit [assignment: types of emissions] in excess of [assignment:

> > specified limits] enabling access to [assignment: list of types of TSF data] and

[assignment: list of types of user data].

FPT EMS.1.2 The TSF shall ensure [assignment: type of users] are unable to use the following

interface [assignment: type of connection] to gain access to assignment: list of types of TSF data] and [assignment: list of types of user data].

66/130

21/11/2023 | FQR 110 A0C0 **IDEMIA Certification Secure Elements**



7 Security requirements

7.1 Security functional requirements

This section on security functional requirements for the TOE is divided into sub-section following the main security functionality. This following table provides MRTD SFRs. The SFRs for Update Mechanism are in the next table.

250: 25	050 : 100 5401		Step				
SFR in ST	SFR in [PP_EAC]	Descr.	Before 5	5	6	7	
	Class FAU "Security A	udit"					
FAU_SAS.1.1	FAU_SAS.1.1	7.1.1.1	✓	×	×	×	
	Class FCS "Cryptographic	Support"					
FCS_CKM.1.1/CA	FCS_CKM.1.1						
FCS_CKM.1.1/MSK_DIV		7.1.2.1	×	✓	×	×	
FCS_CKM.1.1/GP	Additional SFR	7.1.2.1	×	✓	✓	×	
FCS_CKM.1.1/KEY_GEN			×	✓	✓	×	
FCS_CKM.4.1	FCS_CKM.4.1	7.1.2.2	×	\	✓	✓	
FCS_COP.1.1/CA_SHA	FCS_COP.1.1/SHA		×	×	×	✓	
FCS_COP.1.1/CA_ENC	FCS_COP.1.1/SYM		×	×	×	✓	
FCS_COP.1.1/CA_MAC	FCS_COP.1.1/MAC		×	×	×	✓	
FCS_COP.1.1/SIG_VER	FCS_COP.1.1/SIG_VER		×	×	×	✓	
FCS_COP.1.1/MSK_SHA		7400	×	✓	×	×	
FCS_COP.1.1/GP_ENC		7.1.2.3	×	✓	✓	×	
FCS_COP.1.1/GP_AUTH	A -l-lisi a ra -l OED		×	✓	✓	×	
FCS_COP.1.1/GP_MAC	Additional SFR		×	✓	✓	×	
FCS_COP.1.1/GP_SDT_DEC			×	✓	✓	×	
FCS_COP.1.1/SIG_GEN	7				×	✓	
FCS RND.1.1	FCS RND.1.1	7.1.2.4	×	✓	✓	✓	
_	Class FIA "Identification and A						
FIA_UID.1.1	FIA UID.1.1		×	✓	✓	✓	
FIA_UID.1.2	FIA UID.1.2	7.1.3.1	×	✓	✓	✓	
FIA UAU.1.1	FIA UAU.1.1	7.4.0.0	×	✓	✓	✓	
FIA_UAU.1.2	FIA UAU.1.2	7.1.3.2	×	✓	✓	✓	
FIA UAU.4.1	FIA UAU.4.1	7.1.3.3	×	✓	✓	✓	
FIA_UAU.5.1/EAC	FIA UAU.5.1		×	×	✓	✓	
FIA_UAU.5.2/EAC	FIA UAU.5.2	7404	×	×	✓	✓	
FIA_UAU.5.1/MP	_	7.1.3.4	×	✓	×	×	
FIA_UAU.5.2/MP	Additional SFR		×	✓	×	×	
FIA_UAU.6.1/EAC	FIA UAU.6.1		×	×	×	✓	
FIA_UAU.6.1/MP	Additional SFR	7,,,,	×	✓	✓	×	
FIA_AFL.1.1/MP	A 1133	7.1.3.5	×	✓	✓	×	
FIA AFL.1.2/MP	Additional SFR		×	✓	✓	×	
FIA_API.1.1/CA	FIA API.1.1	7.4.0.7	×	×	×	✓	
FIA API.1.1/AA	Additional SFR	7.1.3.7	×	×	×	✓	
	Class FDP "User Data Pro	otection"					
FDP_ACC.1.1/EAC	FDP ACC.1.1		×	×	✓	✓	
FDP ACC.1.1/MP	Additional SFR	7,,,	×	✓	✓	×	
FDP ACC.1.1/ID	Additional SFR	7.1.4.1	×	✓	✓	✓	
FDP_ACC.1.1/UPD_FILE	Additional SFR		×	×	×	✓	
FDP ACF.1.1/EAC	FDP ACF.1.1	7.4.4.5	×	×	✓	✓	
FDP ACF.1.2/EAC	FDP ACF.1.2	7.1.4.2	×	×	✓	✓	
			\			1	
)					67/130	

IDEMIA Certification Secure Elements



CED :- CT	CED in IDD EACI	Desar	Step				
SFR in ST	SFR in [PP_EAC]	Descr.	Before 5	5	6	7	
FDP_ACF.1.3/EAC	FDP_ACF.1.3		×	×	✓	✓	
FDP_ACF.1.4/EAC	FDP_ACF.1.4		×	×	✓	✓	
FDP_ACF.1.1/MP			×	✓	✓	×	
FDP_ACF.1.2/MP	Additional CED		×	✓	✓	×	
FDP_ACF.1.3/MP	Additional SFR		×	✓	✓	×	
FDP_ACF.1.4/MP			×	✓	✓	×	
FDP ACF.1.1/ID			×	✓	✓	✓	
FDP ACF.1.2/ID	A LIVI and OFD		×	✓	✓	✓	
FDP ACF.1.3/ID	Additional SFR		×	✓	✓	✓	
FDP ACF.1.4/ID			×	✓	✓	✓	
FDP ACF.1.1/UPD FILE			*	×	✓	✓	
FDP_ACF.1.2/UPD_FILE	—		*	×	✓	✓	
FDP ACF.1.3/UPD FILE	Additional SFR		×	×	√	√	
FDP_ACF.1.4/UPD_FILE			×	×	√	√	
FDP UCT.1.1/EAC	FDP UCT.1.1		×	×	×	√	
FDP UCT.1.1/MP	Additional SFR	7.1.4.3	×	√	✓	×	
FDP_UIT.1.1/EAC	FDP UIT.1.1		*	×	×	✓	
FDP UIT.1.2/EAC	FDP_UIT.1.2	+	*	×	×	· ✓	
FDP_UIT.1.1/MP	1 DF_011.1.2	7.1.4.4	*	~	<u></u> ✓	×	
FDP_UIT.1.2/MP	Additional SFR		*	→	· ·	×	
FDP_UIT.1.2/MP			*	▼	∨	×	
	A delition of OED	7445		∨	∨		
FDP_ITC.1.2/MP	Additional SFR	7.1.4.5	*	∨	∨	*	
FDP_ITC.1.3/MP			×	✓	✓	×	
EMT MOE 4.4/DDOT	Class FMT "Security Manag	lement"		./	√	40	
FMT_MOF.1.1/PROT	- 		*	✓ ✓	∨	×	
FMT_MOF.1.1/GP	Additional SFR	7.1.5.1	*	•		×	
FMT_MOF.1.1/BAC_EXP			*	√	√	✓	
FMT_MOF.1.1/DES_SM_EXP			*	✓	√	✓	
FMT_SMF.1.1	FMT_SMF.1.1	7.1.5.2	✓	✓	√	×	
FMT_SMR.1.1	FMT_SMR.1.1	7.1.5.3	×	✓	✓	✓	
FMT_SMR.1.2	FMT_SMR.1.2	7111010	×	✓	✓	✓	
FMT_LIM.1.1	FMT_LIM.1.1	7.1.5.4	×	✓	✓	✓	
FMT_LIM.2.1	FMT_LIM.2.1	7.1.5.4	×	✓	✓	\checkmark	
FMT_MTD.1.1/INI_ENA	FMT_MTD.1.1/INI_ENA		×	✓	✓	✓	
FMT_MTD.1.1/INI_DIS	FMT_MTD.1.1/INI_DIS		×	✓	✓	✓	
FMT_MTD.1.1/CVCA_INI	FMT_MTD.1.1/CVCA_INI		×	✓	✓	✓	
FMT_MTD.1.1/CVCA_UPD	FMT_MTD.1.1/CVCA_UPD		×	✓	✓	✓	
FMT_MTD.1.1/DATE	FMT_MTD.1.1/DATE		×	✓	✓	✓	
FMT_MTD.1.1/KEY_WRITE	FMT_MTD.1.1/KEY_WRITE		×	×	✓	×	
FMT MTD.1.1/CAPK	FMT MTD.1.1/CAPK		×	✓	✓	✓	
FMT_MTD.1.1/KEY_READ	FMT_MTD.1.1/KEY_READ	7	×	✓	✓	✓	
FMT_MTD.1.1/MP_KEY_WRITE		7	✓	✓	√	√	
FMT_MTD.1.1/MP_KEY_READ	\neg		√	√	√	√	
FMT_MTD.1.1/AA_KEY_WRITE		7.1.5.6	*	√	✓	✓	
FMT MTD.1.1/AA_KEY_READ	\dashv		*	✓	✓	· ✓	
FMT_MTD.1.1/LCS_PREP	\dashv		*	→	✓	· /	
FMT_MTD.1.1/LCS_PERS			*	→	✓	▼	
	Additional SFR		<u>~</u>	▼	▼	▼	
FMT_MTD.1.1/LSK_READ	\dashv			∨	∨	∨	
FMT_MTD.1.1/AA_KEY_GEN	_		×				
FMT_MTD.1.1/CA_KEY_GEN	\dashv		*	√	√	√	
FMT_MTD.1.1/BAC_EXP			*	√	√	√	
FMT_MTD.1.1/DES_SM_EXP			×	√	√	√	
FMT_MTD.1.1/UPD __ FILE			×	✓	✓	\checkmark	
	\		\ \				

IDEMIA Certification Secure Elements



CED in CT	CED in IDD EACI	Decer	Step				
SFR in ST	SFR in [PP_EAC]	Descr.	Before 5	5	6	7	
FMT_MTD.1.1/SM_LVL			×	×	✓	×	
FMT_MTD.1/Activate_DBI			×	\	✓	\	
FMT_MTD.1/Deactivate_DBI			×	\	✓	\	
FMT_MTD.1/DBI_Terminal			×	\	✓	\	
FMT_MTD.3.1	FMT_MTD.3.1	7.1.5.7	×	×	×	\	
Cla	ss FPT "Protection of the Secur	ity Functions'	,				
FPT_EMS.1.1	FPT_EMS.1.1	7.1.6.1	×	\	✓	\	
FPT_EMS.1.2	FPT_EMS.1.2	7.1.0.1	×	\	✓	\	
FPT_FLS.1.1	FPT_FLS.1.1	7.1.6.2	×	✓	✓	✓	
FPT_TST.1.1	FPT_TST.1.1		×	✓	✓	✓	
FPT_TST.1.2	FPT_TST.1.2	7.1.6.3	×	✓	✓	✓	
FPT_TST.1.3	FPT_TST.1.3		×	✓	✓	✓	
FPT_PHP.3.1	FPT_PHP.3.1	7.1.6.4	×	✓	✓	✓	
	Class FTP "Trusted path/cha	annels"					
FTP_ITC.1.1/MP			×	✓	✓	×	
FTP_ITC.1.2/MP	Additional SFR	7.1.7.1	×	✓	✓	×	
FTP_ITC.1.3/MP			×	✓	✓	×	

Table 15 - SFR of the TOE

The TOE SFR include also the PP module Update Mechanism Post-issuance SFRs mentioned with "/UPD":

These SFRs are available Steps 5 to 7 of life cycle:

to are available steps 5 to 7 of file cycle.	Descr.	Step					
SFR in ST and in [PP_0090]	DC3011	3	4 Sch. 1	4 Sch. 2	5	6	7
Class FAU "Security Audit"	_						
FAU_SAS.1/UPD	7.1.1.1	✓	×	✓	✓	✓	✓
Class FCS "Cryptographic Support"							
FCS_CKM.1/UPD_ITC		✓	×	✓	✓	✓	√
FCS_CKM.1/UPD_DEC	7.1.2.1	✓	×	✓	✓	✓	√
FCS_CKM.1/UPD_INT		✓	×	✓	✓	✓	✓
FCS_CKM.4/UPD	7.1.2.2	✓	×	✓	✓	✓	✓
FCS_COP.1/UPD_ITC		✓	×	✓	✓	✓	✓
FCS_COP.1/UPD_DEC	7.1.2.3	✓	×	✓	✓	>	✓
FCS_COP.1/UPD_SIG	1.1.2.3	√	×	✓	✓	✓	✓
FCS_COP.1/UPD_INT		√	×	✓	✓	✓	✓
Class FIA "Identification and Authentication"							
FIA_AFL.1/UPD	7.1.3.6	✓	×	✓	√	\checkmark	✓
FIA UID.1/UPD	7.1.3.1	✓	×	✓	✓	✓	✓
FIA_UAU.1/UPD	7.1.3.2	✓	×	✓	✓	✓	✓
Class FDP "User Data Protection"							
FDP_ACC.1/UPD	7.1.4.1	√	×	✓	✓	✓	✓
FDP_ACF.1/UPD	7.1.4.2	✓	×	✓	✓	✓	✓
FDP_IFC.1/UPD	7.1.4.6	✓	×	✓	✓	✓	✓
FDP_IFF.1/UPD	7.1.4.7	✓	×	✓	✓	✓	✓
FDP_RIP.1/UPD	7.1.4.8	✓	×	✓	✓	✓	✓
Class FMT "Security Management"							
FMT_SMF.1/UPD	7.1.5.2	√	×	✓	✓	✓	✓
FMT_MTD.1/UPD_SK_PICC	7450	✓	×	✓	✓	✓	✓
FMT_MTD.1/UPD_KEY_READ	7.1.5.6	✓	×	✓	✓	✓	✓
	\	•	•	\	•	•	

IDEMIA Certification Secure Elements

21/11/2023 | FQR 110 A0C0

69/130



CED in CT and in IDD 00001	Descr.			Step			
SFR in ST and in [PP_0090]		3	4 Sch. 1	4 Sch. 2	5	6	7
FMT_SMR.1/UPD	7.1.5.3	✓	×	✓	✓	✓	✓
Class FPT "Protection of the Security Functions"							
FPT_EMS.1 /UPD	7.1.6.1	✓	×	✓	√	✓	✓
FPT_FLS.1/UPD	7.1.6.2	✓	×	✓	✓	✓	√
FPT_TST.1/UPD	7.1.6.3	✓	×	✓	√	√	√
FTP_ITC.1/UPD	7.1.7.1	✓	×	✓	√	√	√

Table 16 – SFR of the TOE for Update Mechanism

7.1.1 Class FAU "Security Audit"

7.1.1.1 FAU SAS.1 "Audit Storage"

Hierarchical to: No other components.

Dependencies: No dependencies

FAU_SAS.1.1 The TSF shall provide the Manufacturer with the capability to store the IC

Identification Data in the audit records.

FAU_SAS.1.1/UPD The TSF shall provide the TOE update functionality with the capability to store

update log information and version history, namely the following data objects: Update Package identification and associated hash in the audit

records.

7.1.2 Class FCS "Cryptographic Support"

7.1.2.1 FCS_CKM.1 "Cryptographic key generation"

Hierarchical to: No other components.

Dependencies: [FCS_CKM.2 Cryptographic key distribution or

FCS_COP.1 Cryptographic operation]
FCS_CKM.4 Cryptographic key destruction

FCS_CKM.1.1/

CA

The TSF shall generate cryptographic keys in accordance with a specified cryptographic key generation algorithm [Algorithm] and specified cryptographic key sizes [Key size(s)] that meet the following: [Standard].

Algorithm		Key size(s)	Standard	
DH compliant	to	1024 to 2048 bit by		
PKCS#3		steps of 256 bits	[ICAO 9303]	
ECDH compliant	to	192 to 521 bit	[[CAO_9303]	
[ISO_15946]				

FCS_CKM.1.1/ MSK_DIV The TSF shall generate cryptographic keys in accordance with a specified cryptographic key generation algorithm MSK derivation from initial MSK, using

70/130

IDEMIA Certification Secure Elements



SHA-256 and specified cryptographic key sizes **256** bit that meet the following: none.

Application note:

In Step 5, (Master) MSK is diversified during the first command, and then replaced by the derived MSK generated by FCS_CKM.1/MSK. The secure erasing of the keys is ensured by FCS_CKM.4.

FCS_CKM.1.1/ GP The TSF shall generate cryptographic keys in accordance with a specified cryptographic key generation algorithm [Algorithm] and specified cryptographic key sizes [Key size(s)] that meet the following: [Standard].

Algorithm	Key size(s)	Standard
Triple-DES in CBC	112 bit	
mode		[GPC_SPE_034]; appendix E.4.1
AES in CBC mode	128, 192, 256 bit	

FCS_CKM.1.1/ KEY_GEN The TSF shall generate cryptographic keys in accordance with a specified cryptographic key generation algorithm [Algorithm] and specified cryptographic key sizes [key size(s)] that meet the following:[standard].

Algorithm	Key size(s)	Standard
RSA key generation	1024 to 3072 in steps of 256 bits	[ICAO_9303]
Key pair over Elliptic	192 to 521 bit with	[ICAO_9303]
curve	prime field p	

FCS_CKM.1.1/ UPD_ITC The TSF shall generate cryptographic keys in accordance with a specified cryptographic key generation algorithm [Algorithm] and specified cryptographic key sizes [Key size(s)] that meet the following: [Standard].

Algorithm	Key size(s)	Standard
Triple-DES in	112 bit	
CBC mode		[GPC_SPE_034]; appendix E.4.1
AES in CBC mode	128, 192, 256 bit	

FCS_CKM.1.1/ UPD_DEC The TSF shall generate cryptographic keys in accordance with a specified cryptographic key generation algorithm LSK derivation from Initial LSK and Derivation Data, using AES 128 ECB and specified cryptographic key sizes 128 bit that meet the following: None.

FCS_CKM.1.1/ UPD_INT The TSF shall generate cryptographic keys in accordance with a specified cryptographic key generation algorithm **second LSK derivation from Initial LSK and Derivation Data, using AES 128 ECB** and specified cryptographic key sizes **128 bit** that meet the following:**None.**

7.1.2.2 FCS_CKM.4 "Cryptographic key destruction"

Hierarchical to: No other components.

Dependencies: [FDP_ITC.1 Import of user data without security attributes, or

FDP_ITC.2 Import of user data with security attributes, or

FCS_CKM.1 Cryptographic key generation]

FCS_CKM.4.1

The TSF shall destroy cryptographic keys in accordance with a specified cryptographic key destruction method **zeroisation** that meets the following: **none**.

IDEMIA Certification Secure Elements

21/11/2023 | FQR 110 A0C0

71/130



Application note: This SFR addresses the destruction of the MSK, ISK, and SM sessions keys.

FCS_CKM.4.1/UPD The TSF shall destroy cryptographic keys in accordance with a specified

cryptographic key destruction method **zeroisation** that meets the following: **none**. This SER addresses the destruction of the diversified LSK keys used for undate

Application note: This SFR addresses the destruction of the diversified LSK keys used for update

mechanism sessions.

7.1.2.3 FCS_COP.1 "Cryptographic operation"

Hierarchical to: No other components.

Dependencies: [FDP_ITC.1 Import of user data without security attributes, or

FDP_ITC.2 Import of user data with security attributes, or

FCS_CKM.1 Cryptographic key generation] FCS_CKM.4 Cryptographic key destruction

FCS_COP.1.1/ CA_SHA The TSF shall perform **hashing** in accordance with a specified cryptographic algorithm **SHA-1** and **SHA-256** and cryptographic key sizes

none that meets the following [FIPS_180_2].

FCS_COP.1.1/ CA_ENC The TSF shall perform secure messaging – encryption and decryption in accordance with a specified cryptographic algorithm [Algorithm] and cryptographic key sizes [Key size(s)] that meets the following [Standard].

Algorithm	Key size(s)	Standard
Triple-DES in CBC mode	112 bit	IICA O 02021
AES in CBC mode	128, 192 and 256 bit	[ICAO_9303]

FCS_COP.1.1/ CA_MAC The TSF shall perform **secure messaging – message authentication code** in accordance with a specified cryptographic algorithm [Algorithm] and cryptographic key sizes [Key size(s)] that meets the following [Standard].

Algorithm	Key size(s)	Standard
Retail MAC	112 bit	[ISO_9797_1]
AES CMAC	128, 192 and 256	[NIST_800_38B]
	bit	

FCS_COP.1.1/ SIG_VER The TSF shall perform **digital signature verification** in accordance with a specified cryptographic algorithm [Algorithm] and cryptographic key sizes [Key size(s)] that meets the following [FIPS_186_5].

Algorithm	Key size(s)	Standard
RSA CRT with SHA-1, SHA-224, SHA-256, SHA-384 and SHA- 512	1024 to 4096 bit by steps of 256 bits	[FIPS_186_5]
ECDSA with SHA-1, SHA-224, SHA-256, SHA-384 and SHA- 512	192 to 521 bit	[FIPS_186_5]

 \rangle

72/130

IDEMIA Certification Secure Elements



FCS_COP.1.1/ MSK_SHA The TSF shall perform **hashing for MSK diversification** in accordance with a specified cryptographic algorithm **SHA-256** and cryptographic key sizes **none** that meets the following **[FIPS_180_2].**

FCS_COP.1.1/ GP_ENC The TSF shall perform secure messaging (GP) – encryption and decryption in accordance with a specified cryptographic algorithm [Algorithm] and cryptographic key sizes [Key size(s)] that meets the following [Standard].

Algorithm	Key size(s)	Standard
Triple-DES in CBC mode	112 bit	[FIPS_46_3]
AES in CBC mode	128, 192 and 256 bit	[FIPS_197]

FCS_COP.1.1/ GP_AUTH The TSF shall perform symmetric authentication – encryption and decryption in accordance with a specified cryptographic algorithm [Algorithm] and cryptographic key sizes [Key size(s)] that meets the following [Standard].

Algorithm	Key size(s)	Standard
Triple-DES	112 bit	[FIPS_46_3]
AES	128, 192 and 256	[FIPS_197]
	bit	

FCS_COP.1.1/ GP_MAC The TSF shall perform secure messaging – message authentication code in accordance with a specified cryptographic algorithm [Algorithm] and cryptographic key sizes [Key size(s)] that meets the following [Standard].

Algorithm	Key size(s)	Standard
MAC Algorithm 1 with Padding M2	112 bit	[ISO_9797_1]
AES CMAC	128, 192 and 256 bit	[NIST_800_38B]

FCS_COP.1.1/ GP_SDT_DEC The TSF shall perform **key decryption** in accordance with a specified cryptographic algorithm [Algorithm] and cryptographic key sizes [Key size(s)] that meets the following [Algorithm].

Algorithm	Key size(s)	Standard
Triple-DES in CBC mode	112 bit	[FIPS_46_3]
AES in CBC mode	128, 192 and 256 bit	[FIPS_197]

FCS_COP.1.1/ SIG_GEN The TSF shall perform **digital signature creation** in accordance with a specified cryptographic algorithm [Algorithm] and cryptographic key sizes [Key size(s)] that meet the following [Standard].

 \rangle \rangle

73/130

IDEMIA Certification Secure Elements



Algorithm	Key size(s)	Standard
RSA CRT with SHA-1, SHA-224, SHA-256, SHA-384 and SHA-512	1024 to 4096 bit by steps of 256 bits	[ISO_9796_2]
ECDSA with SHA- 1, SHA-224, SHA- 256, SHA-384 and SHA-512	192 to 521 bit	[TR_03111]

FCS_COP.1.1/ UPD_ITC

Cryptographic Operation – Inter Trusted Channel

The TSF shall perform **secure messaging – message authentication code** in accordance with a specified cryptographic algorithm [Algorithm] and cryptographic key sizes [Key size(s)] that meets the following [Standard].

Algorithm	Key size(s)	Standard
AES CMAC	128 bit	[NIST_800_38B]

FCS_COP.1.1/UPD_DEC

Cryptographic Operation - Decryption of Update Packages

The TSF shall perform **decryption of update package** in accordance with a specified cryptographic algorithm **AES in CBC mode** and cryptographic

key sizes 128 bit that meets the following [FIPS_197]

FCS_COP.1.1/UPD_SIG

Cryptographic Operation – Signature Verification of Update Packages
The TSF shall perform **digital signature verification** in accordance with a
specified cryptographic algorithm **checksum verification** and

provided

by

74/130

cryptographic key sizes 256 bit that meet the following none.

Application Note: 3 checksums SHA-256

FCS_COP.1.1/UPD_INT are verified.

FCS_COP.1.1/ UPD_INT Cryptographic Operation – Integrity Verification of Update Package

The TSF shall perform integrity verification of update packages_in accordance with a specified cryptographic algorithm SHA-256 and cryptographic key sizes none that meets the following [FIPS_186_5].

7.1.2.4 FCS_RND.1 "Quality metric for random numbers"

Hierarchical to: No other components.

Dependencies: No dependencies.

FCS_RND.1.1 The TSF shall provide a mechanism to generate random numbers that meet:

1. The requirement for random number generation following [SP800-90A] standard and [ANSSI-PG-083] recommendations.

7.1.3 Class FIA "Identification and Authentication"

7.1.3.1 FIA UID.1 "Timing of identification"



Dependencies: No dependencies.

> FIA_UID.1.1 The TSF shall allow

> > to establish the communication channel,

- 2. to read the Initialization Data if it is not disable by TSF according to FMT_MTD.1/INI_DIS
- 3. to carry out the Chip Authentication Protocol

on behalf of the user to be performed before the user is identified.

FIA UID.1.2 The TSF shall require each user to be successfully identified before allowing any

other TSF-mediated actions on behalf of that user.

FIA UID.1.1/UPD The TSF shall allow

1. to establish a communication channel,

2. to authenticate an update terminal by GP authentication

on behalf of the user to be performed before the user is identified.

FIA UID.1.2/UPD The TSF shall require each user to be successfully identified before allowing any

other TSF-mediated actions on behalf of that user.

7.1.3.2 FIA_UAU.1 "Timing of authentication"

Hierarchical to: No other components.

Dependencies: FIA_UID.1 Timing of identification.

FIA UAU.1.1 The TSF shall allow

- 1. to establish the communication channel,
- to read the Initialization Data if it is not disable by TSF according to 2. FMT_MTD.1/INI_DIS,

The TSF shall require each user to be successfully authenticated before allowing

- 3. to identify themselves by selection of the authentication key
- 4. to carry out the Chip Authentication Protocol

any other TSF-mediated actions on behalf of that user.

on behalf of the user to be performed before the user is authenticated.

The TSF shall allow

FIA_UAU.1.2

FIA_UAU.1.1/UPD

1. to establish a communication channel,

- 2. to authenticate an update terminal by GP authenticate.
- 3. to read the Initialization Data if it is not disable by TSF according to FMT_MTD.1/UPD_SK_PICC,

on behalf of the user to be performed before the user is authenticated.

FIA_UAU.1.2/UPD The TSF shall require each user to be successfully authenticated before allowing any other TSF-mediated actions on behalf of that user.

7.1.3.3 FIA UAU.4 "Single-use authentication mechanisms"

Hierarchical to: No other components 75/130 21/11/2023 | FQR 110 A0C0

IDEMIA Certification Secure Elements



Dependencies: No dependencies.

FIA_UAU.4.1 The TSF shall prevent reuse of authentication data related to

1. Terminal Authentication Protocol,

- 2. Authentication Mechanisms based on:
 - Triple-DES,

AES

Application Note:

The Authentication Mechanisms based on Triple-DES is the authentication process performed in phases 5 and 6.

7.1.3.4 FIA UAU.5 "Multiple authentication mechanisms"

Hierarchical to: No other components.

Dependencies: No dependencies.

FIA_UAU.5.1/ EAC The TSF shall provide

- 1. Terminal Authentication Protocol,
- 2. Secure messaging in MAC-ENC mode,
- 3. Symmetric Authentication Mechanisms based on:
 - Triple-DES,
 - AES

to support user authentication.

FIA_UAU.5.2/ EAC The TSF shall authenticate any user's claimed identity according to the **following rules:**

- The TOE accepts the authentication attempt as Personalization Agent by the Symmetric Authentication Mechanism with Personalization Agent Key.
- After run of the Chip Authentication Protocol the TOE accepts only received commands with correct message authentication code sent by means of secure messaging with key agreed with the terminal by means of the Chip Authentication Mechanism.
- The TOE accepts the authentication attempt by means of the Terminal Authentication Protocol only if the terminal uses the public key presented during the Chip Authentication Protocol and the secure messaging established by the Chip Authentication Mechanism.

FIA_UAU.5.1/ MP The TSF shall provide

- (n) Authentication Mechanism based on:
- Triple-DES.
- AES.

To support user authentication.

FIA_UAU.5.2/ MP The TSF shall authenticate any user's claimed identity according to the **following rules:**

 \rangle

76/130







7.1.3.5 FIA_UAU.6 "Re-authenticating"

Hierarchical to: No other components.

Dependencies: No dependencies.

> FIA UAU.6.1/ The TSF shall re-authenticate the user under the conditions each command sent

> **EAC** to the TOE after successful run of the Chip Authentication Protocol shall be

> > verified as being sent by the GIS.

FIA_UAU.6.1/ The TSF shall re-authenticate the user under the conditions each command sent MP

to the TOE after successful authentication of the terminal with the Symmetric

Authentication Mechanism.

This requirement applies to the authentication protocol used by (1) the Manufacturer Application note

and (2) the Personalization Agent

7.1.3.6 FIA_AFL.1 "Authentication failure handling"

Hierarchical to: No other components.

MP

FIA_UAU.1 Timing of authentication. Dependencies:

FIA AFL.1.1/ The TSF shall detect when 3 unsuccessful authentication attempts occur related to

authentication of the Manufacturer and the Personalization Agent. MP

FIA AFL.1.2/ When the defined number of unsuccessful authentication attempts has been met or

surpassed, the TSF shall wait for an increasing time between receiving of the terminal challenge and sending of the TSF response during the Authentication

Mechanisms (based on Triple-DES or AES) attempts.

FIA_AFL.1.1/ The TSF shall detect when 3 unsuccessful update attempts occurs—related to

UPD authentication of the Manufacturer and the Update Agent.

FIA_AFL.1.2/ When the defined number of unsuccessful authentication attempts has been met,

UPD the TSF shall wait for an increasing time between receiving of the terminal

challenge and sending of the TSF response during the Update authentication attempts.

7.1.3.7 FIA API.1 "Authentication Proof of Identity"

Hierarchical to: No other components.

Dependencies: No dependencies.

> FIA_API.1.1/ The TSF shall provide a Chip Authentication protocol according to [ICAO_9303]

to prove the identity of the **TOE**. CA

The TSF shall provide an Active Authentication protocol according to FIA API.1.1/

AA [ICAO_9303] to prove the identity of the TOE.

78/130

21/11/2023 | FQR 110 A0C0 **IDEMIA Certification Secure Elements**



7.1.4 Class FDP "User Data Protection"

7.1.4.1 FDP ACC.1 "Subset access control"

Hierarchical to: No other components.

Dependencies: FDP_ACF.1 Security attribute based access control

FDP_ACC.1.1/

EAC

The TSF shall enforce the Access Control SFP on terminals gaining write, read and modification access to data in the EF.COM, EF.SOD, EF.DG1 to EF.DG16

of the logical MRTD.

FDP_ACC.1.1/

MP

The TSF shall enforce the GP Access Control SFP on terminals gaining write, read and modification access to the CPLC, the Pre-Perso_K, the Perso_K, the LCS, the Configuration Data, the Update Package, the Active Authentication Keys (AA_PK and AA_SK) and the Chip Authentication Keys (CA_PK and

CA_SK).

FDP_ACC.1.1/

ID

The TSF shall enforce the ID Access Control on terminals gaining write, read

and modification access to the CPLC and the TOE_ID.

FDP_ACC.1.1/ UPD_FILE The TSF shall enforce the UPD_FILE Access Control SFP on terminals gaining write, read and modification access to data in the file(s) other than EF.COM,

EF.SOD, and EF.DG1 to EF.DG16 of the logical MRTD.

FDP_ACC.1/UPD Subset Access Control – Terminal Access

The TSF shall enforce the Update Access Control SFP on

1) Subjects:

a)terminal,

b)update terminal.

2)Objects:

a)version information identifying the TOE software

b)update package

c)update log information

3)Operations:

a)reading out version information,

b)reading out log data,

c)uploading an update package on the TOE, or

d)initiating an update procedure

and none².

7.1.4.2 FDP_ACF.1 "Basic Security attribute based access control"

Hierarchical to: No other components.

Dependencies: FDP_ACC.1 Subset access control

FMT_MSA.3 Static attribute initialization

FDP_ACF.1.1/

EAC

The TSF shall enforce the **Access Control SFP** to objects based on the following:

1. Subjects:

a. Personalization Agent,

b. Extended Inspection System,

[assignment: list of subjects, objects, and operations among subjects and objects covered by the SFP]

79/130

IDEMIA Certification Secure Elements



c. Terminal,

2. Objects:

- a. data EF.DG1, EF.DG2 and EF.DG5 to EF.DG16 of the logical MRTD.
- b. data EF.DG3 and EF.DG4 of the logical MRTD
- c. data in EF.COM,
- d. data in EF.SOD,
- 3. Security attributes
 - a. authentication status of terminals,
 - b. Terminal Authorization.

FDP_ACF.1.2/ EAC The TSF shall enforce the following rules to determine if an operation among controlled subjects and controlled objects is allowed:

- the successfully authenticated Personalization Agent is allowed to write and read the data of the EF.COM, EF.SOD, EF.DG1 to EF.DG16 of the logical MRTD,
- the successfully authenticated Extended Inspection System with the Read access to DG 3 (Fingerprint) granted by the relative certificate holder authorization encoding is allowed to read the data in EF.DG3 of the logical MRTD.
- the successfully authenticated Extended Inspection System with the Read access to DG 4 (Iris) granted by the relative certificate holder authorization encoding is allowed to read the data in EF.DG4 of the logical MRTD
- 4. Moreover, the successfully authenticated Inspection System shall communicate with the TOE using a secure messaging level at least equal to the one defined at the creation of the DG 3 and DG 4.

Application Note:

Possible secure messaging levels are: DES, AES 128, AES 192 or AES 256.

FDP_ACF.1.3/ EAC The TSF shall explicitly authorize access of subjects to objects based on the following additional rules: **none**.

FDP_ACF.1.4/ EAC The TSF shall explicitly deny access of subjects to objects based on the following additional rules:

- 1. A terminal authenticated as CVCA is not allowed to read data in the EF.DG3.
- A terminal authenticated as CVCA is not allowed to read data in the EF.DG4,
- A terminal authenticated as DV is not allowed to read data in the EF.DG3.
- 4. A terminal authenticated as DV is not allowed to read data in the EF.DG4.
- 5. Any terminal is not allowed to modify any of the EF.DG1 to EF.DG16 of the logical MRTD,
- 6. Any terminal not being successfully authenticated as Extended Inspection System is not allowed to read any of the EF.DG3 to EF.DG4 of the logical MRTD.

FDP_ACF.1.1/ MP The TSF shall enforce the **GP Access Control SFP** to objects based on the following

1. Subjects:

a. Manufacturer,

b. Personalization Agent,

80/130

IDEMIA Certification Secure Elements



- 2. Objects:
 - a. the Pre-Perso K,
 - b. the Perso K,
 - c. the LCS,
 - d the Configuration Data,
 - e the Update Package,
 - f. the Active Authentication Private Key,
 - g. the Active Authentication Public Key,
 - h. the Chip Authentication Private Key,
 - i. the Chip Authentication Public Key.
- 3. Security attributes
 - a. authentication status of the Manufacturer,
 - authentication status of the Personalization Agent.

FDP_ACF.1.2/ MP

The TSF shall enforce the following rules to determine if an operation among controlled subjects and controlled objects is allowed:

- 1. the Manufacturer is allowed to write the Pre-Perso_K, the Perso_K, the LCS and the Configuration Data,
- 2. the Manufacturer is allowed to read the Configuration Data and the LCS.
- 3. the Personalization Agent is allowed to write the Perso_K, the LCS and the Configuration Data,
- 4. the Personalization Agent is allowed to read the Configuration Data and the LCS,
- 5. the Manufacturer is allowed to load and activate the Update Package,
- 6. the Personalization Agent is allowed to import the Active Authentication Private Key,
- 7. the Personalization Agent is allowed to generate the Active Authentication Private Key and the Active Authentication Public Key
- 8. the Personalization Agent is allowed to import the Chip Authentication Private Key,
- 9. the Personalization Agent is allowed to generate the Chip Authentication Private Key and the Chip Authentication Public Key.

FDP_ACF.1.3/MP

The TSF shall explicitly authorize access of subjects to objects based on the following additional rules: **none.**

FDP_ACF.1.4/ MP

The TSF shall explicitly deny access of subjects to objects based on the following additional rules: **none**.

FDP_ACF.1.1/

The TSF shall enforce the **ID Access Control SFP** to objects based on the following

- 1. Subjects:
 - a. Manufacturer,
 - b. Personalization Agent,
 - c. Extended Inspection System,
 - d. Terminal.
- 2. Objects:
 - a. the TOE ID,
 - b. the CPLC.
- 3. Security attributes
 - a. authentication status of the Manufacturer,
 - b. authentication status of the Personalization Agent,
 - c. authentication status of the Basic Inspection System.

/ 21/11/2023| FQR 110 A0C0

IDEMIA Certification Secure Elements

81/130



FDP_ACF.1.2/ ID The TSF shall enforce the following rules to determine if an operation among controlled subjects and controlled objects is allowed:

- 1. the Manufacturer is allowed to write and read the CPLC,
- 2. the Personalization Agent is allowed to write and read the CPLC,
- 3. the Extended Inspection System is allowed to read the CPLC,

FDP_ACF.1.3/

The TSF shall explicitly authorize access of subjects to objects based on the following additional rules: **none**

FDP_ACF.1.4/

The TSF shall explicitly deny access of subjects to objects based on the following additional rules:

- 1. Any Terminal is not allowed to read the CPLC and the TOE_ID,
- 2. Any Terminal is not allowed to modify the CPLC.

FDP_ACF.1.1/ UPD_FILE The TSF shall enforce the **UPD_FILE Access Control SFP** to objects based on the following:

- 1. Subjects:
 - a. Personalization Agent,
 - b. Extended Inspection System,
 - c. Terminal,
- 2. Objects:
 - a. data in the file(s) other than EF.COM, EF.SOD, and EF.DG1 to EF.DG16 of the logical MRTD
- 3. Security attributes
 - a. authentication status of terminals,

FDP_ACF.1.2/ UPD_FILE The TSF shall enforce the following rules to determine if an operation among controlled subjects and controlled objects is allowed:

- the Personalization Agent is allowed to write, read and modify the data in the file(s) other than EF.COM, EF.SOD, and EF.DG1 to EF.DG16 of the logical MRTD,
- the successfully authenticated Extended Inspection System with the name corresponding to the one (or beginning of the one) set following FMT_MTD.1.1/UPD_FILE is allowed to modify the data in the file(s) other than EF.COM, EF.SOD, and EF.DG1 to EF.DG16 of the logical MRTD.

FDP_ACF.1.3/ UPD_FILE The TSF shall explicitly authorize access of subjects to objects based on the following additional rules: **none.**

FDP_ACF.1.4/ UPD_FILE The TSF shall explicitly deny access of subjects to objects based on the following additional rules:

1. Any Terminal is not allowed to modify the data in the file(s) other than EF.COM, EF.SOD, and EF.DG1 to EF.DG16 of the logical MRTD.

FDP_ACF.1.1/UPD

Security Attribute based Access Control - Terminal Access

The TSF shall enforce the **Update Access Control SFP** to objects based on the following:

1)Subjects:

a)terminal, b)update terminal

21/11/2023 | FQR 110 A0C0

82/130

IDEMIA Certification Secure Elements



2)Objects:

a)version information identifying the TOE software

b)update package c)update log information

3)Security attributes:

a)access rights

4) none.

FDP_ACF.1.2/UPD

The TSF shall enforce the following rules to determine if an operation among

controlled subjects and controlled objects is allowed:

The authentication level of a terminal must be determined by GP authenticate as required by FIA_UAU.1/UPD. Depending on the

authentication level, an authenticated update terminal is allowed one or

more of the following:

-read one or more data objects from FDP_ACF.1/UPD

-upload an update package to the TOE and initiate the update procedure.

The precise definition of access rights and how the authentication level is calculated from an authenticated terminal is defined in AGD PRE.

FDP_ACF.1.3/UPD

The TSF shall explicitly authorize access of subjects to objects based on the

following additional rules: none.

FDP ACF.1.4/UPD

The TSF shall explicitly deny access of subjects to objects based on the following

additional rules: none.

7.1.4.3 FDP_UCT.1 "Basic data exchange confidentiality"

Hierarchical to: No other components.

Dependencies: [FTP_ITC.1 Inter-TSF trusted channel, or

FTP_TRP.1 Trusted path]

[FDP_ACC.1 Subset access control, or FDP_IFC.1 Subset information flow control]

FDP_UCT.1.1/

EAC

The TSF shall enforce the **Access Control SFP** to be able to **transmit and receive** user data in a manner protected from unauthorized disclosure **after Chip**

Authentication.

FDP_UCT.1.1/

MP

The TSF shall enforce the GP Access Control SFP to transmit and receive user

data in a manner protected from unauthorized disclosure.

Application Note: Additional SFR FDP_UCT.1/MP enforces confidentiality of data import and export in

steps 5 and 6.

7.1.4.4 FDP_UIT.1 "Data exchange integrity"

Hierarchical to: No other components.

Dependencies: [FDP_ACC.1 Subset access control, or

FDP_IFC.1 Subset information flow control]

21/11/2023 | FQR 110 A0C0

83/130

IDEMIA Certification Secure Elements



[FTP_ITC.1 Inter-TSF trusted channel, or FTP_TRP.1 Trusted path]

5 and 6.

IDEMIA Certification Secure Elements

FDP_UIT.1.1/ EAC	The TSF shall enforce the Access Control SFP to be able to transmit and receive user data in a manner protected from modification , deletion , insertion and replay errors after Chip Authentication
FDP_UIT.1.2/ EAC	The TSF shall be able to determine on receipt of user data, whether modification , deletion , insertion and replay has occurred after Chip Authentication protocol .
FDP_UIT.1.1/ MP	The TSF shall enforce the GP Access Control SFP to be able to transmit and receive user data in a manner protected from modification , deletion , insertion and replay errors.
FDP_UIT.1.2/ MP	The TSF shall be able to determine on receipt of user data, whether modification , deletion , insertion and replay has occurred.
Application Note:	Additional SFR FDP_UIT.1/MP enforces integrity of data import and export in steps

84/130



7.1.4.5 FDP ITC.1 "Import of user data without security attributes"

Hierarchical to: No other components.

Dependencies: [FDP_ACC.1 Subset access control, or

FDP_IFC.1 Subset information flow control] FMT MSA.3 Static attribute initialization

FDP_ITC.1.1/

The TSF shall enforce the GP Access Control SFP when importing user data,

MP

MP

MP

controlled under the SFP, from outside the TOE.

FDP_ITC.1.2/

The TSF shall ignore any security attributes associated with the user data when

imported from outside the TOE.

FDP_ITC.1.3/

The TSF shall enforce the following rules when importing user data controlled under the SFP from outside the TOE: sensitive data (Pre-Perso_K, Perso_K, BAC_K,

CA_SK and AA_SK) shall be encrypted.

Application Note:

Additional SFR FDP_ITC.1/MP enforces confidentiality of sensitive data import in

steps 5 and 6.

7.1.4.6 FDP_IFC.1/UPD "Subset information flow control

Hierarchical to: No other components.

Dependencies: [FDP_ACC.1 Subset access control, or

FDP_IFF.1 Simple security attributes, fulfilled by FDP_IFF.1/UPD]

FDP_IFC.1.1/UPD

The TSF shall enforce the **Update Flow Control SFP** on **the following**:

- 1. Subjects:
 - a) terminal,
 - b) update terminal.
- 2. information:
 - a) update package
 - b) update data
 - c) meta-data, such as version information
- 3. operations:
 - a) performing an update.

7.1.4.7 FDP_IFF.1/UPD "Simple security attributes".

Hierarchical to: No other components.

Dependencies: FDP_IFC.1 Subset information flow control: fulfilled by FDP_IFC.1/UPD

FDP_IFF.1.1/UPD The TSF shall enforce the **Update Control SFP** based on the following types of

subject and information security attributes:

- 1. Subjects:
 - a) terminal,
 - b) update terminal.

 \rangle

85/130

IDEMIA Certification Secure Elements



- 2. information:
 - a) update package
 - b) update data
 - c) meta-data, such as version information
- 3. security attributes:
 - a) update package verification status with the values: NOT VERIFIED (default status), SUCCESSFULLY VERIFIED, and VERIFICATION FAILED.

FDP_IFF.1.2/UPD

The TSF shall permit an information flow between a controlled subject and controlled information via a controlled operation if the following rules hold:

- 1. The terminal has established a secure channel with the TOE.
- 2. The TOE shall only accept update packages sent via a secure channel established with an authenticated update terminal.

FDP_IFF.1.3/UPD

The TSF shall enforce the following rules in their specific order:

- 1) The integrity (using the keyed or unkeyed hash function cf. FCS_COP.1/UPD_INT) and authenticity (using the digital signature, cf. FCS_COP.1/UPD_SIG) of the first part of the update package is verified. If the integrity and authenticity are not both validated, abort with VERIFICATION FAILED, and erase all data transferred so far, cf. FDP_RIP.1.
- The first part of the update package is only decrypted, cf. FCS_COP.1/UPD_DEC, if the integrity and authenticity of the that part has been verified in rule 1. If the decryption fails, abort with VERIFICATION FAILED, and erase all data transferred so far. cf. FDP_RIP.1.
- 3) If all parts of the update package have been decrypted, continue with rule 4. Otherwise, apply rules 1. And 2. On the remaining parts (replace 'first part' with 'current part' above) until either all parts have been decrypted, or the procedure has been aborted with VERIFICATION FAILED.
- 4) If additional meta-data is stored in the update package Signature of the update package is not verified as correct according to SHA-256 signature the security attribute is set to VERIFICATION FAILED and the update package including all associated data are destroyed, cf. FDP_RIP.1. Correctness w.r.t. the referenced technical specification must not contradict any of the given rules here.
- 5) Next, the TSF shall verify that:
- a) the version number of the update package must be greater than the version of the installed corresponding software package;
- b) the update data are suitable to the specific TOE configuration/platform by checking relevant meta-data (i.e. TOE product identifier, version number etc.).

If all conditions in step 5 are verified, the verification status is set to SUCCESSFULLY VERIFIED. Otherwise abort with VERIFICATION FAILED, and erase all data transferred so far, cf. FDP_RIP.1.

Only if the verification status is SUCCESSFULLY VERIFIED, the TOE shall install the update data.

FDP_IFF.1.4/UPD

The TSF shall explicitly authorize an information flow based on the following rules: **none**

 \rangle

86/130

IDEMIA Certification Secure Elements



FDP_IFF.1.5/UPD The TSF shall explicitly deny an information flow based on the following rules: **none.**

7.1.4.8 FDP_RIP.1 "Subset residual information protection"

Hierarchical to: No other components.

Dependencies: No dependencies.

FDP_RIP.1/UPD The TSF shall ensure that any previous information content of a resource is made

unavailable upon the **deallocation of the resource from** the following objects:

2) session keys (immediately after closing related communication session),

- 3) all ephemeral keys DIV_LSK and DIV2_LSK related to the update mechanism.
- Update package, decrypted update data and meta-data uploaded to the TOE or generated during the update procedure.
- 5) none.

7.1.5 Class FMT "Security Management"

7.1.5.1 FMT_MOF "Management of functions in TSF"

Hierarchical to: No other components.

Dependencies: FMT_SMR.1 Security roles

FMT_SMF.1 Specification of Management Functions

FMT_MOF.1.1/

PROT

The TSF shall restrict the ability to enable the functions

- Active Authentication,
- Chip Authentication v1 through MSE: SET KAT

to the Manufacturer.

FMT_MOF.1.1/ GP The TSF shall restrict the ability to **enable** the functions

- transmission of user data in a manner protected from unauthorized disclosure,
- reception of user data in a manner protected from unauthorized disclosure,
- transmission of user data in a manner protected from modification, deletion, insertion and replay errors,
- reception of user data in a manner protected from modification, deletion, insertion and replay errors,

to the Manufacturer and the Personalization Agent.

FMT_MOF.1.1/
BAC_EXP

The TSF shall restrict the ability to **enable** the functions

\(\rangle \)
\(\rangle \)

87/130

IDEMIA Certification Secure Elements



deactivation of the BAC protocol

to Country Verifying Certification Authority and Domestic document Verifier once the current date has reached or passed the value set by FMT_MTD.1/BAC_EXP

Application Note:

The BAC is automatically deactivated by the TOE once the authenticated subject (Country Verifying Certification Authority or domestic Document Verifier) has updated the current date of the TOE with a date that reaches or passes the reference date configured by FMT_MTD.1/BAC_EXP

FMT_MOF.1.1/ DES_SM_EXP

The TSF shall restrict the ability to enable the functions

deactivation of secure channel algorithms based on DES

to Country Verifying Certification Authority and Domestic document Verifier once the current date has reached or passed the value set by FMT_MTD.1/DES_SM_EXP

Application Note:

Secure channel algorithms based on DES are automatically deactivated by the TOE once the authenticated subject (Country Verifying Certification Authority or domestic Document Verifier) has updated the current date of the TOE with a date that reaches or passes the reference date configured by FMT_MTD.1/DES_SM_EXP

7.1.5.2 FMT_SMF.1 "Specification of Management Functions"

Hierarchical to: No other components.

Dependencies: No Dependencies.

FMT_SMF.1.1 The TSF shall be capable of performing the following management functions:

- 1. Initialization
- 2. Pre-personalization
- 3. Personalization

FMT SMF.1.1/UPD

The TSF shall be capable of performing the following management functions:

1) Updating the TOE software with the mechanism specified in Update Mechanism

7.1.5.3 FMT_SMR.1 "Security roles"

Hierarchical to: No other components.

Dependencies: FIA_UID.1 Timing of identification.

FMT_SMR.1.1 The TSF shall maintain the roles:

- 1. Manufacturer
- 2. Personalization Agent
- 3. Country Verifying Certification Authority,
- 4. Document Verifier,
- 5. domestic Extended Inspection System
- 6. foreign Extended Inspection System

 \rangle

88/130

IDEMIA Certification Secure Elements



FMT_SMR.1.2 The TSF shall be able to associate users with roles.

FMT_SMR.1.1/UPD The TSF shall maintain the roles:

1. Terminal,

2. Update terminal,

3. Update key installation agent

FMT_SMR.1.2/UPD The TSF shall be able to associate users with roles.

Note This SFR also applies to the refinement of the role Manufacturer.

7.1.5.4 FMT_LIM.1 "Limited capabilities"

Hierarchical to: No other components.

Dependencies: FMT_LIM.2 Limited availability.

FMT_LIM.1.1 The TSF shall be designed in a manner that limits their capabilities so that in

conjunction with "Limited availability (FMT_LIM.2)" the following policy is enforced:

Deploying Test Features after TOE Delivery does not allow

1. User Data to be manipulated,

2. sensitive User Data (EF.DG3 and EF.DG4) to be disclosed,

3. TSF data to be disclosed or manipulated,

4. software to be reconstructed and,

5. substantial information about construction of TSF to be gathered

21/11/2023 | FQR 110 A0C0

which may enable other attacks.

 \rangle

IDEMIA Certification Secure Elements

89/130



7.1.5.5 FMT_LIM.2 "Limited availability"

Hierarchical to: No other components.

Dependencies: FMT_LIM.1 Limited capabilities.

FMT_LIM.2.1 The TSF shall be designed in a manner that limits their availability so that in

conjunction with "Limited capabilities (FMT_LIM.1)" the following policy is enforced:

Deploying Test Features after TOE Delivery does not allow

1. User Data to be disclosed or manipulated,

- 2. sensitive User Data (EF.DG3 and EF.DG4) to be disclosed,
- 3. TSF data to be disclosed or manipulated,
- 4. software to be reconstructed and,
- 5. substantial information about construction of TSF to be gathered which may enable other attacks.

7.1.5.6 FMT_MTD.1 "Management of TSF data"

Hierarchical to: No other components.

Dependencies: FMT_SMF.1 Specification of management functions

FMT_SMR.1 Security roles

FMT_MTD.1.1/ INI_ENA The TSF shall restrict the ability to write the Initialization Data and Prepersonalization Data to the Manufacturer.

FMT_MTD.1.1/ INI DIS The TSF shall restrict the ability to disable read access for users to the Initialization Data to the Personalization Agent.

FMT_MTD.1.1/ CVCA_INI The TSF shall restrict the ability to write the

- 1. initial Country Verifying Certification Authority Public Key,
- 2. initial Country Verifying Certification Authority Certificate,
- 3. initial Current Date

to the Personalization Agent.

FMT_MTD.1.1/ CVCA_UPD The TSF shall restrict the ability to update the

- 1. Country Verifying Certification Authority Public Key,
- 2. Country Verifying Certification Authority Certificate,

to Country Verifying Certification Authority.

FMT_MTD.1.1/ DATE The TSF shall restrict the ability to **modify** the **Current date** to

- 1. Country Verifying Certification Authority,
- 2. Document Verifier
- domestic Extended Inspection System.

FMT_MTD.1.1/ KEY_WRITE The TSF shall restrict the ability to write the Document Basic Access Keys to the Personalization Agent.

FMT_MTD.1.1/ CAPK The TSF shall restrict the ability to **load** the **Chip Authentication Private Key** to **the Personalization Agent.**

PK \

90/130

IDEMIA Certification Secure Elements 21/11/2023 | FQR 110 A0C0



All Information and Intellectual property rights reserved at ©IDEMIA 2023



	FMT_MTD.1.1/	The TSF shall restrict the ability to read the
	KEY_READ	 Document Basic Access Keys, Chip Authentication Private Key, Personalization Agent Keys
		to none
	FMT_MTD.1.1/ MP_KEY_WRITE	The TSF shall restrict the ability to write the Pre-personalization Agent Keys and the Personalization Agent Keys to the Manufacturer.
	FMT_MTD.1.1/ MP_KEY_READ	The TSF shall restrict the ability to read the Pre-personalization Agent Keys and the Personalization Agent Keys to none .
	FMT_MTD.1.1/ AA_KEY_WRITE	The TSF shall restrict the ability to write the Active Authentication Keys to the Personalization Agent.
	FMT_MTD.1.1/ AA_KEY_READ	The TSF shall restrict the ability to read the Active Authentication Keys to none .
	FMT_MTD.1.1/ LCS_PREP	The TSF shall restrict the ability to switch the LCS from phase 5 to phase 6 to the Manufacturer.
	FMT_MTD.1.1/ LCS_PERS	The TSF shall restrict the ability to switch the LCS from phase 6 to phase 7 to the Personalization Agent.
	FMT_MTD.1.1/ LSK_READ	The TSF shall restrict the ability to read the Load Secure Key to none.
	FMT_MTD.1.1/ AA_KEY_GEN	The TSF shall restrict the ability to generate the Active Authentication Keys (AA_PK and AA_SK) to the Personalization Agent.
	FMT_MTD.1.1/ CA_KEY_GEN	The TSF shall restrict the ability to generate the Chip Authentication Keys (CA_PK and CA_SK) to the Personalization Agent.
	FMT_MTD.1.1/ DES_SM_EXP	The TSF shall restrict the ability to set the DES secure messaging expiry date to the Personalization Agent.
	Application note:	By default, DES secure messaging expiration is not activated.
	FMT_MTD.1.1/ UPD_FILE	The TSF shall restrict the ability to set the name (or beginning of the name) of the terminal allowed to modify files in phase 7, and identifiers of these files (different from EF.COM, EF.SOD, EF.DG1 to EF.DG16) to the Personalization Agent.
	Application note:	Name of the terminal is the Card Holder Reference (CHR) of the EIS. Beginning of the name is a string of the left most significant bytes of the CHR of the EIS.
	FMT_MTD.1.1/ SM_LVL	The TSF shall restrict the ability to set the minimum Secure Messaging level required to access DG 3 and DG 4 to the Personalization Agent.
	Application Note:	Possible secure messaging levels are: DES, AES 128, AES 192 or AES 256.
		92/130
ID	EMIA Certification Secure Elements	21/11/2023 FQR 110 A0C0



FMT_MTD.1.1/ DBI_Terminal The TSF shall restrict the ability to set the name (or beginning of the name) of the terminal allowed to remove the watermarking on files in phase 7, and identifiers of these files to the Personalization Agent.

FMT_MTD.1/Activate_DBI

The TSF shall restrict the ability to digitally blur the images in EF DG1 to EF DG8 to the Personalization agent.

Application Note:

Even though practically EF DG2, EF DG3 and EF DG 4 will be the files which will be directly acted upon by the personalization agent but since the implementation is not restricted to only these files, so EF DG1 to EF DG 8 is also mentioned in above instantiation.

FMT MTD.1/Deactivate DBI

The TSF shall restrict the ability to remove the blurring on the digital images to the terminal whose name is set by the Personalization agent.

Application note:

Name of the terminal is the Card Holder Reference (CHR) of the EIS. Beginning of the name is a string of the left most significant bytes of the CHR of the EIS.

FMT_MTD.1.1/ CA_KEY_GEN The TSF shall restrict the ability to **generate** the **Chip Authentication Keys (CA_PK and CA_SK)** to **the Personalization Agent.**

FMT_MTD.1.1/UPD_SK_PICC

The TSF shall restrict the ability to create, load the LSK to the update

key installation agent

Application Note:

IDEMIA Certification Secure Elements

The_update key installation agent is the Manufacturer.

FMT_MTD.1.1/UPD_KEY_READ

The TSF shall restrict the ability to read the

1)LSK

2)DIV_LSK and DIV2_LSK

to none.

93/130



7.1.5.7 FMT_MTD.3 "Secure TSF data"

Hierarchical to: No other components.

Dependencies: FMT_MTD.1 Management of TSF data

FMT_MTD.3.1 The TSF shall ensure that only secure values of the certificate chain are accepted for TSF data of the Terminal Authentication Protocol and the Access Control.

Refinement: The certificate chain is valid if and only if

 the digital signature of the Inspection System Certificate can be verified as correct with the public key of the Document Verifier Certificate and the expiration date of the Inspection System Certificates is not before the Current Date of the TOE,

(2) the digital signature of the Document Verifier Certificate can be verified as correct with the public key in the Certificate of the Country Verifying Certification Authority and the expiration date of the Document Verifier Certificate is not before the Current Date of the TOE,

(3) the digital signature of the Certificate of the Country Verifying Certification Authority can be verified as correct with the public key of the Country Verifying Certification Authority known to the TOE and the expiration date of the Certificate of the Country Verifying Certification Authority is not before the Current Date of the TOE.

The Inspection System Public Key contained in the Inspection System Certificate in a valid certificate chain is a secure value for the authentication reference data of the Extended Inspection System.

The intersection of the Certificate Holder Authorizations contained in the certificates of a valid certificate chain is a secure value for Terminal Authorization of a successful authenticated Extended Inspection System.

21/11/2023 | FQR 110 A0C0

 \rangle

IDEMIA Certification Secure Elements

94/130



7.1.6 Class FPT "Protection of the Security Functions"

7.1.6.1 FPT_EMS.1 "TOE Emanation"

Hierarchical to: No other components.

Dependencies: No Dependencies.

FPT EMS.1.1

The TOE shall not emit power variations, timing variations during command execution in excess of non useful information enabling access to Personalization Agent Key(s) and Chip Authentication Private Key and:

- Personal Data including Biometric Data,
- EF.COM,
- EF.SOD,
- Active Authentication Private Key,
- Active Authentication Public Key,
- CPLC,
- TOE ÍD,
- Pre-personalization Agent Keys,
- Secure Messaging Session Keys,
- TOE Life Cycle State,
- Configuration Data,
- Updatable Data.

FPT_EMS.1.2

The TSF shall ensure **any users** are unable to use the following interface **smart card circuit contacts** to gain access to **Personalization Agent Key(s) and Chip Authentication Private Key** and:

- Personal Data including Biometric Data,
- EF.COM,
- EF.SOD,
- Active Authentication Private Key,
- Active Authentication Public Key,
- CPLC,
- TOE ID,
- Pre-personalization Agent Keys,
- Secure Messaging Session Keys,
- TOE Life Cycle State,
- Configuration Data,
- Updatable Data.

FPT EMS.1.1/UPD

The TOE shall not emit **power variations, timing variations during command execution** in excess of **non useful information** enabling access to

- 1. Update Package ID,
- 2. The LSK, derived LSK, derived MSK,
- 3. Secure Messaging Session Keys,
- 4. Update Package signature Keys.

FPT_EMS.1.2/UPD

The TSF shall ensure **any users** are unable to use the following interface **electronic document** 's **contactless/contact-based interface and circuit contacts** to gain access to

- Update Package ID
- 2. The LSK, DIV_LSK, DIV2_LSK, derived MSK

95/130

IDEMIA Certification Secure Elements



3. Secure Messaging Session Keys, and Update Package signature Keys.

7.1.6.2 FPT_FLS.1 "Failure with preservation of secure state"

Hierarchical to: No other components.

Dependencies: No Dependencies.

IDEMIA Certification Secure Elements

FPT_FLS.1.1 The TSF shall preserve a secure state when the following types of failures occur:

1. Exposure to out-of-range operating conditions where therefore a malfunction could occur,

2. failure detected by TSF according to FPT_TST.1.

FPT_FLS.1.1/UPD The TSF shall preserve a secure state when the following types of failures occur:

1. Failure during a transmission of the update package data file

2. Failure detected by TSF according to FPT_TST.1

3. Failure detected after a failed update

)))))))))



7.1.6.3 FPT_TST.1 "TSF testing"

Hierarchical to: No other components.

Dependencies: No Dependencies.

> FPT TST.1.1 The TSF shall run a suite of self tests at the conditions

> > At reset.

Before any cryptographic operation,

When accessing a DG or any EF,

Prior to any use of TSF data,

Before execution of any command,

When performing the EAC Authentication,

When performing the Active Authentication.

To demonstrate the correct operation of **the TSF**.

The TSF shall provide authorised users with the capability to verify the integrity of FPT_TST.1.2

TSF data.

FPT_TST.1.3 The TSF shall provide authorised users with the capability to verify the integrity of

stored TSF executable code.

The TSF shall run a suite of self tests at the conditions FPT TST.1.1/UPD

> 1. during initial start-up, 2. after a software update

To demonstrate the correct operation of **the TSF**.

FPT_TST.1.2/UPD The TSF shall provide authorized users with the capability to verify the integrity of

TSF data.

FPT_TST.1.3/UPD The TSF shall provide authorized users with the capability to verify the integrity of

stored TSF executable code.

7.1.6.4 FPT_PHP.3 "Resistance to physical attack"

Hierarchical to: No other components.

Dependencies: No Dependencies.

> FPT PHP.3.1 The TSF shall resist physical manipulation and physical probing to the TSF by

> > responding automatically such that the SFRs are always enforced.

7.1.7 Class FTP "Trusted path/channels"

7.1.7.1 FTP_ITC.1 "Inter-TSF trusted channel"

Hierarchical to: No other components.

Dependencies: No Dependencies.

> FTP ITC.1.1/ The TSF shall provide a communication channel between itself and another trusted

IT product that is logically distinct from other communication channels and provides

97/130

IDEMIA Certification Secure Elements



assured identification of its end points and protection of the channel data from modification or disclosure.

FTP_ITC.1.2/ MP	The TSF shall permit another trusted IT product to initiate communication via the trusted channel.
FTP_ITC.1.3/ MP	The TSF shall initiate communication via the trusted channel for loading sensitive data (Pre-Perso_K, Perso_K, CA_SK and AA_SK) shall be encrypted.
FTP_ITC.1.1/UPD	The TSF shall provide a communication channel between itself and an update terminal that is logically distinct from other communication channels and provides assured identification of its end points and protection of the channel data from modification or disclosure.
FTP_ITC.1.2/UPD	The TSF shall permit an update terminal to initiate communication via the trusted channel.
FTP_ITC.1.3/UPD	The TSF shall enforce communication via the trusted channel for any data

exchange between the TOE and the Terminal.

98/130

21/11/2023 | FQR 110 A0C0

IDEMIA Certification Secure Elements



7.2 Security assurance requirements

The assurance components for the evaluation of the TOE and its development and operating environment are those taken from the Evaluation Assurance Level 5 (EAL5) and augmented by taking the following component: ALC_DVS.2 and AVA_VAN.5.

7.2.1 EAL rationale

The EAL5 was chosen to permit a developer to gain maximum assurance from security engineering based upon rigorous commercial development practices supported by moderate application of specialist security engineering techniques.

EAL5 is therefore applicable in those circumstances where developers or users require a high level of independently assured security in a planned development and require a rigorous development approach without incurring unreasonable costs attributable to specialist security engineering techniques.

7.2.2 EAL augmentation rationale

7.2.2.1 ALC DVS.2 "Sufficiency of security measures"

The selection of the component ALC_DVS.2 provides a higher assurance of the security of the MRTD's development and manufacturing especially for the secure handling of the MRTD's material.

The component ALC_DVS.2 augmented to EAL5 has no dependencies to other security requirements.

7.2.2.2 AVA VAN.5 "Advanced methodical vulnerability analysis" and others augmentations

The selection of the component AVA_VAN.5 provides a higher assurance of the security by vulnerability analysis to assess the resistance to penetration attacks performed by an attacker possessing a high attack potential. This vulnerability analysis is necessary to fulfill the security objectives OT.Sens_Data_Conf and OT.Chip_Auth_Proof.

The component AVA_VAN.5 has the following dependencies:

- ADV ARC.1 "Security architecture description"
- ADV FSP.4 "Security-enforcing functional specification"
- ADV_TDS.3 "Basic modular design"
- ADV_IMP.1 "Implementation representation of the TSF"
- AGD_OPE.1 "Operational user guidance"
- AGD_PRE.1 "Preparative procedures"
- ATE_DPT.1 "Testing: basic design"

Also to enforce security and conformity for this type of TOE, these augmentations also been chosen: ADV_IMP.2, ADV_INT.3 , ADV_TDS.5, ALC_CMC.5, ALC_TAT.3, ATE_COV.3, ATE_FUN.2, ALC_FLR.3, added to ALC_DVS.2 and AVA_VAN.5.

All of these are met or exceeded in the EAL5 assurance package

7.2.3 Dependencies

SAR	Dependencies	Support of the Dependencies
ADV_ARC.1	ADV_FSP.1	ADV_FSP.5
	ADV_TDS.1	ADV_TDS.5
ADV_FSP.5	ADV_TDS.1	ADV_TDS.5
1	ADV_IMP.1	\ADV_IMP.1
		>

99/130

IDEMIA Certification Secure Elements



SAR	Dependencies	Support of the Dependencies						
ADV_IMP.2	ADV_TDS.3	ADV_TDS.5						
_	ALC_TAT.1	ALC_TAT.3						
	ALC_CMC.5	ALC_CMC.5						
ADV_INT.3	ADV_IMP.1	ADV_IMP.2						
	ADV TDS.3	ADV TDS.5						
	ALC_TAT.1	ALC_TAT.3						
ADV_TDS.5	ADV_FSP.5	ADV_FSP.5						
AGD_OPE.1	ADV_FSP.1	ADV_FSP.5						
AGD_PRE.1	No dependencies	n.a.						
ALC_CMC.5	ALC_CMS.1	ALC_CMS.5						
/ \LO_O\\\\\\\\\\\\\\\\\\\\\\\\\\\\\\\\\\	ALC_DVS.2	ALC_DVS.2						
	ALC_LCD.1	ALC_LCD.1						
ALC_CMS.5	No dependencies	n.a.						
ALC DEL.1	No dependencies	n.a.						
ALC_DVS.2	No dependencies	n.a.						
ALC_LCD.1	No dependencies							
ALC_LCD.1	ADV IMP.1	n.a. ADV_IMP.2						
ASE CCL.1	ASE INT.1	ASE INT.3						
ASE_CCL.1	ASE_INT.T	ASE_INT.3 ASE ECD.1						
	_	<u> </u>						
ASE ECD.1	ASE_REQ.1	ASE_REQ.2						
_	No dependencies	n.a.						
ASE_INT.1	No dependencies	n.a.						
ASE_OBJ.2	ASE_SPD.1	ASE_SPD.1						
ASE_REQ.2	ASE_OBJ.2	ASE_OBJ.2						
105 000 /	ASE_ECD.1	ASE_ECD.1						
ASE_SPD.1	No dependencies	n.a.						
ASE_TSS.1	ASE_INT.1	ASE_INT.3						
	ASE_REQ.1	ASE_REQ.2						
.== 0.01/.	ADV_FSP.1	ADV_FSP.5						
ATE_COV.3	ADV_FSP.2	ADV_FSP.5						
	ATE_FUN.2	ATE_FUN.2						
ATE_DPT.3	ADV_ARC.1	ADV_ARC.1						
	ADV_TDS.4	ADV_TDS.5						
	ATE_FUN.1	ATE_FUN.2						
ATE_FUN.2	ATE_COV.1	ATE_COV.3						
ATE_IND.2	ADV_FSP.2	ADV_FSP.5						
	AGD_OPE.1	AGD_OPE.1						
	AGD_PRE.1	AGD_PRE.1						
	ATE_COV.1	ATE_COV.3						
	ATE_FUN.1	ATE_FUN.2						
AVA_VAN.5	ADV_ARC.1	ADV_ARC.1						
	ADV_FSP.4	ADV_FSP.5						
	ADV_TDS.3	ADV_TDS.5						
	ADV_IMP.1	ADV_IMP.2						
	AGD_OPE.1	AGD_OPE.1						
	AGD_PRE.1	AGD_PRE.1						
	ATE_DPT.1	ATE_DPT.3						
ALC_FLR.3	No dependencies	n.a.						

Table 17 – SARs dependencies



100/130

IDEMIA Certification Secure Elements

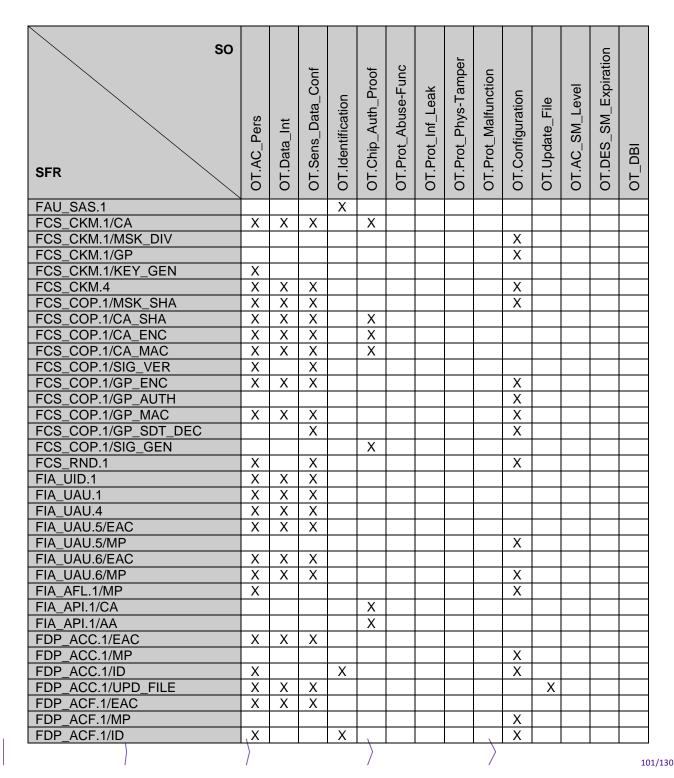


7.3 Security requirements rationale

7.3.1 Security Functional Requirements Rationale

7.3.1.1 Overview

T This section on security functional requirements for the TOE is divided into sub-section following the main security functionality. This following table provides MRTD SFRs. The SFRs for Update Mechanism are in the next table.



IDEMIA Certification Secure Elements



so								_					nc	
			onf		Joc	our		OT.Prot_Phys-Tamper	on				OT.DES_SM_Expiration	
			OT.Sens_Data_Conf	u	OT.Chip_Auth_Proof	OT.Prot_Abuse-Func	OT.Prot_Inf_Leak	Tar	OT.Prot_Malfunction	uc	(I)	OT.AC_SM_Level	∃xpi	
	(0		ata	OT.Identification	ıth_	esn	_Le	-S/	Ifur	OT.Configuration	OT.Update_File	_Le	/_E	
	ers] <u> </u> =	ے ا	fice	-Au	Abı	lnf	Ph	Ma	gur	te_	Σ̈́	S	
		Ita	SU	ənti	-di	ot_	ot_	l t	ot_	nfi	da	S _I	S	<u></u>
CED	A.	Da	Se	Jde	2	.Pro	.Pro	P.	.Pro	د	JU.	AC.	DE.	┌┌
SFR	OT.AC_Pers	OT.Data_Int	DT.	J.	JT.	JT.	J.	OT.	JT.	J.	JT.	DT.	OT.	OT_DB
FDP_ACF.1/UPD_FILE	X	X	X								Х			
FDP_UCT.1/EAC			X											
FDP_UCT.1/MP	Х	Х	X							Х				
FDP_UIT.1/EAC		X	X											
FDP_UIT.1/MP	Х	X	X							Χ				
FDP_ITC.1/MP		, ,	X							X				
FMT_MOF.1/PROT					Χ					X				
FMT_MOF.1/GP		Х	Х		X					X				
FMT_MOF.1/DES_SM_EXP		, ,	, ,		, .					-			Χ	
FMT_SMF.1	Х	Х								Х			- , ,	
FMT_SMR.1	Х	Х								X				
FMT_LIM.1	,	, ,				Χ				-				
FMT_LIM.2						Χ								
FMT_MTD.1/INI_ENA				Х		, ,								
FMT_MTD.1/INI_DIS				X										
FMT_MTD.1/CVCA_INI			Х	- / \										
FMT_MTD.1/CVCA_UPD			X											
FMT_MTD.1/DATE			X											
FMT_MTD.1/KEY_WRITE	Х													
FMT_MTD.1/CAPK	<u> </u>	Х	Χ		Χ									
FMT_MTD.1/KEY_READ	Х	X	X		X									
FMT_MTD.1/MP_KEY_WRITE		X	X							Х				
FMT_MTD.1/MP_KEY_READ		X	X							X				
FMT_MTD.1/AA_KEY_WRITE	Х				Χ									
FMT_MTD.1/AA_KEY_READ	X				X									
FMT MTD.1/LCS PREP	X									Х				
FMT_MTD.1/LCS_PERS	X													
FMT MTD.1/LSK READ														
FMT MTD.1/AA KEY GEN	Х													
FMT_MTD.1/CA_KEY_GEN	X													
FMT_MTD.1/DES_SM_EXP													Χ	
FMT MTD.1/UPD FILE											Х			
FMT_MTD.1/SM_LVL												Х		
FMT MTD.1/Activate DBI	Х											^\		Х
FMT MTD.1/Deactivate DBI	X													X
FMT MTD.1/DBI Terminal	X													X
FMT_MTD.3	<u> </u>		Х											
FPT_EMS.1	Х						Х			Χ				$\overline{}$
FPT_FLS.1	 ^`						X		Х	X				$\overline{}$
FPT_TST.1							X		X	- ` `				
FPT PHP.3							X	Х		Χ				
FTP ITC.1/MP										X				
1 11 _11 O.1/WII	<u> </u>							<u> </u>		<i>,</i> \				

Table 18 – SFRs and Security Objectives

102/130

IDEMIA Certification Secure Elements



SFR Class FCS	OT.Update_Mechanism	OT.Enc_Sign_Update	OT.Update_Terminal_Auth	OT.Attack_Detection	OT.Key_Secrecy
FCS_COP.1/UPD_ITC	~	~			
FCS_CKM.1/UPD_ITC	^ 	^ 			
FCS_COP.1/UPD_DEC					
FCS_CKM.1/UPD_DEC	X X X X X X	X X X X X X			
FCS_CKM.1/UPD_DEC FCS_COP.1/UPD_INT FCS_CKM.1/UPD_INT	X	X			
FCS CKM.1/UPD INT	X	X			
FCS_COP.1/UPD_SIG	X	X			
FCS_CKM.4/UPD	X	X			
Class FIA					
FIA_AFL.1/UPD	Х		Х		
FIA_UID.1/UPD	Χ		Χ		
FIA UAU.1/UPD	X X X		X X		
Class FDP					
FDP_ACC.1/UPD	Χ		Χ		
FDP_ACF.1/UPD	Χ		X X X		
FDP_IFC.1/UPD	Χ		Χ		
FDP_IFF.1/UPD	X X X X		Χ		
FDP_RIP.1/UPD	Χ				
Class FAU					
FAU_SAS.1/UPD	Χ			Χ	
Class FMT					
FMT_SMF.1/UPD	Χ				
FMT_MTD.1/UPD_SK_PICC		X X X	X X X		X X X
FMT_MTD.1/UPD_KEY_READ		Χ	Χ		Χ
FMT_SMR.1/UPD		Χ	Χ		Χ
Class FPT					
FPT_EMS.1/UPD					Χ
FPT_FLS.1/UPD				Х	
FPT_TST.1/UPD				Χ	
Class FTP			\ \		
FTP_ITC.1/UPD	Χ		Χ		

Table 19- SFRs and Security Objectives for Update mechanism.

7.3.1.2 OT.AC_Pers

The security objective OT.AC_Pers "Access Control for Personalization of logical MRTD" addresses the access control of the writing the logical MRTD. The write access to the logical MRTD data are defined by the SFR FIA_UID.1, FIA_UAU.1, FDP_ACC.1/EAC and FDP_ACF.1/EAC in the same way: only the successfully authenticated Personalization Agent is allowed to write the data of the groups EF.DG1 to EF.DG16 of the logical MRTD only once. The SFR FMT_SMR.1 lists the roles (including Personalization Agent) and the SFR FMT_SMF.1

/ 103/130

IDEMIA Certification Secure Elements



lists the TSF management functions (including Personalization). The Personalization Agent handles the Document Basic Access Keys according to the SFR **FMT_MTD.1/KEY_WRITE** as authentication reference data for Basic Access Control.

The Manufacturer Secret Key (MSK) loaded by IC Manufacturer is diversified at first command according to SFR FCS_CKM.1/MSK_DIV and FCS_CKM.1/MSK_SHA. This secures the transport of the chip between IC manufacturing centre and MRTD manufacturing centre.

The following paragraph is extracted from [PP_EAC] and has been refined according to the technical characteristics of this TOE. The refinement is right after.

The authentication of the terminal as Personalization Agent shall be performed by TSF according to SFR FIA_UAU.4 and FIA_UAU.5. If the Personalization Terminal want to authenticate itself to the TOE by means of the Terminal Authentication Protocol (after Chip Authentication) with the Personalization Agent Keys the TOE will use TSF according to the FCS_RND.1 (for the generation of the challenge), FCS_CKM.1, FCS_COP.1/CA_SHA (for the derivation of the new session keys after Chip Authentication), and FCS_COP.1/CA_ENC and FCS_COP.1/MAC (for the ENC_MAC_Mode secure messaging), FCS_COP.1/SIG_VER (as part of the Terminal Authentication Protocol) and FIA_UAU.6/EAC (for the re-authentication). If the Personalization Terminal wants to authenticate itself to the TOE by means of the Symmetric Authentication Mechanism with Personalization Agent Key the TOE will use TSF according to the FCS_RND.1 (for the generation of the challenge) and FCS_COP.1/CA_ENC (to verify the authentication attempt) and FCS_COP.1/CA_MAC for the ENC_MAC_Mode secure messaging. The session keys are destroyed according to FCS CKM.4 after use.

Note: As TA mechanism is not supported for the authentication of the terminal as Personalization Agent, the following two paragraphs have been added to demonstrate that symmetric authentication used in Personalization phase fulfills the OT.AC_Pers.

The authentication of the terminal as Personalization Agent is performed by TSF according to SFR FIA_UAU.4 and FIA_UAU.5/EAC. The Personalization Agent can be authenticated by using the symmetric authentication mechanism (FCS_COP.1/GP_AUTH) with the personalization key. FIA_UAU.6/MP describes the reauthentication. In case of failed authentication attempts FIA_AFL.1/MP enforces additional waiting time prolonging the necessary amount of time for facilitating a brute force attack.

As the symmetric authentication is used in Personalization phase, the SFR FIA_UAU.6/MP describes the reauthentication and FDP_UCT.1/MP and FDP_UIT.1/MP the protection of the transmitted data by means of secure messaging implemented by the cryptographic functions according to FCS_CKM.1/GP, FCS_RND.1 (for key generation), and FCS_COP.1/GP_ENC as well as FCS_COP.1/GP_MAC for the ENC_MAC_Mode. The SFR FCS_CKM.4 enforces the destruction of Secure Messaging session keys.

The SFR **FMT_MTD.1/KEY_READ** prevents read access to the secret key of the Personalization Agent Keys and ensures together with the SFR **FPT_EMS.1** the confidentially of these keys.

Only the Personalization Agent is allowed to set the Active Authentication Private Key according to the SFR FMT_MTD.1/AA_KEY_WRITE. The SFR FMT_MTD.1/AA_KEY_READ prevents read access to the Active Authentication Private Key and ensure together with the SFR FCS_CKM.4 and FPT_EMS.1 the confidentially of these keys.

SFR FDP_ACC.1/ID and FDP_ACF.1/ID define rules to access TOE_ID and CPLC which allow the TOE identification.

SFR FDP_ACC.1/UPD_FILE and FDP_ACF.1/UPD_FILE define rules to manage files different from the ones managed by FDP_ACC.1/EAC and FDP_ACF.1/EAC.

Only the Personalization Agent is allowed to generate Chip Authentication Key pair and Active Authentication Key pair according to respectively FMT_MTD.1/CA_KEY_GEN and FMT_MTD.1/AA_KEY_GEN. The generation of these key pairs is ensured by FCS_CKM.1/KEY_GEN.

| DEMIA Certification Secure Elements | 21/11/2023 | FQR 110 A0C0



The Personalisation Agent can set the name (or beginning of the name) of the terminal allowed to remove the watermarking on files in phase 7, according to FMT_MTD.1/Activate_DBI, FMT_MTD.1/Deactivate_DBI and FMT_MTD.1/DBI_Terminal.

The Personalization Agent is the only subject allowed to ends Personalization of logical MRTD, setting the TOE Life Cycle State in Operational Use state according to **FMT_MTD.1.1/LCS_PERS**, only if **FMT_MTD.1.1/LCS_PREP** has been realized. Since then it is no more possible to return in Personalization state.

7.3.1.3 OT.Data Int

The security objective **OT.Data_Int** "Integrity of personal data" requires the TOE to protect the integrity of the logical MRTD stored on the MRTD's chip against physical manipulation and unauthorized writing. The TOE supports **FCS_COP.1/MSK_SHA** for integrity check of master key. The write access to the logical MRTD data is defined by the SFR **FDP_ACC.1/EAC** and **FDP_ACF.1/EAC** in the same way: only the Personalization Agent is allowed to write the data in EF.DG1 to EF.DG16 of the logical MRTD (**FDP_ACF.1.2/EAC**, rule 1) and terminals are not allowed to modify any of the data in EF.DG1 to EF.DG16 of the logical MRTD (cf. **FDP_ACF.1.4/EAC**). The Personalization Agent must identify and authenticate themselves according to **FIA_UID.1** and **FIA_UAU.1** before accessing these data. The SFR **FMT_SMR.1** lists the roles and the SFR **FMT_SMF.1** lists the TSF management functions.

The TOE supports the inspection system detect any modification of the transmitted logical MRTD data after Chip Authentication. The authentication of the terminal as Personalization Agent shall be performed by TSF according to SRF FIA_UAU.4, FIA_UAU.5/EAC and FIA_UAU.6/EAC. The SFR FIA_UAU.6/EAC and FDP_UIT.1/EAC requires the integrity protection of the transmitted data after chip authentication by means of secure messaging implemented by the cryptographic functions according to FCS_CKM.1 (for the generation of shared secret), FCS_COP.1/CA_SHA (for the derivation of the new session keys), and FCS_COP.1/CA_ENC and FCS_COP.1/CA_MAC for the ENC_MAC_Mode secure messaging. The session keys are destroyed according to FCS_CKM.4 after use.

The SFR **FMT_MTD.1/CAPK** and **FMT_MTD.1/KEY_READ** requires that the Chip Authentication Key cannot be written unauthorized or read afterwards.

The following part is added to integrate the Manufacturing and Personalization phases in the OT_Data_Int.

Manufacturer and Personalization Agent are also able to detect any modification of the transmitted logical MRTD data by means of the Symmetric Authentication mechanism. The SFR FIA_UAU.6/MP, FDP_UCT.1/MP and FDP_UIT.1/MP requires the protection of the transmitted data by means of secure messaging implemented by the cryptographic functions with FCS_COP.1/GP_ENC and FCS_COP.1/GP_MAC for the ENC_MAC_Mode. The SFR FMT_MTD.1/MP_KEY_WRITE requires the Manufacturer to establish the Symmetric Authentication Private Key in a way that it cannot be read by anyone in accordance to FMT_MTD.1/MP_KEY_READ. FCS_CKM.4 enforces the destruction of Secure Messaging session keys.

The Manufacturer and the Personalization Agent can select the protection mode of user data following FMT_MOF.1/GP

SFR FDP_ACC.1/UPD_FILE and FDP_ACF.1/UPD_FILE define rules to manage files different from the ones managed by FDP_ACC.1/EAC and FDP_ACF.1/EAC.

7.3.1.4 OT.Sens_Data_Conf

The security objective OT.Sens_Data_Conf "Confidentiality of sensitive biometric reference data" is enforced by the Access Control SFP defined in FDP_ACC.1/EAC and FDP_ACF.1/EAC allowing the data of EF.DG3 and EF.DG4 only to be read by successfully authenticated Extended Inspection System being authorized by a validly verifiable certificate according FCS_COP.1/SIG_VER.

The SFR FIA_UID.1 and FIA_UAU.1 requires the identification and authentication of the inspection systems. The SFR FIA_UAU.5/EAC requires the successful Chip Authentication (CA) before any authentication attempt as

105/130

IDEMIA Certification Secure Elements



Extended Inspection System. During the protected communication following the CA the reuse of authentication data is prevented by FIA_UAU.4. The SFR FIA_UAU.6/EAC, and FDP_UIT.1/EAC and FDP_UCT.1/EAC requires the confidentiality protection of the transmitted data after chip authentication by means of secure messaging implemented by the cryptographic functions according to FCS_CKM.1/CA FCS_COP.1/CA_SHA and FCS_RND.1 (for the generation of the terminal authentication challenge), FCS_CKM.1 (for the generation of shared secret), FCS_COP.1/SHA (for the derivation of the new session keys), and FCS_COP.1/CA_ENC and FCS_COP.1/CA_MAC for the ENC_MAC_Mode secure messaging. The session keys are destroyed according to FCS_CKM.4 after use. The SFR FMT_MTD.1/CAPK and FMT_MTD.1/KEY_READ requires that the Chip Authentication Key cannot be written unauthorized or read afterwards.

To allow a verification of the certificate chain as in FMT_MTD.3 the CVCA's public key and certificate as well as the current date are written or update by authorized identified role as of FMT_MTD.1/CVCA_INI, FMT MTD.1/CVCA UPD and FMT MTD.1/DATE.

The following part is added to integrate the Manufacturing and Personalization phases in the OT.Data Conf.

Manufacturer and Personalization Agent are also able to detect any modification of the transmitted logical MRTD data by means of the Symmetric Authentication mechanism. The SFR <code>FIA_UAU.6/MP</code>, <code>FDP_ITC.1/MP</code>, <code>FDP_UCT.1/MP</code> and <code>FDP_UIT.1/MP</code> requires the protection of the transmitted data by means of secure messaging implemented by the cryptographic functions according to <code>FCS_CKM.1/GP</code>, <code>FCS_RND.1</code> (for key generation), and <code>FCS_COP.1/GP_ENC</code> and <code>FCS_COP.1/GP_MAC</code> for the <code>ENC_MAC_Mode</code>. The SFR <code>FMT_MTD.1/MP_KEY_WRITE</code> and <code>FCS_COP.1/GP_SDT_DEC</code> requires the Manufacturer to establish the Symmetric Authentication Private Key in a way that it cannot be read by anyone in accordance to <code>FMT_MTD.1/MP_KEY_READ</code>. <code>FCS_CKM.4</code> enforces the destruction of Secure Messaging session keys. The TOE supports FCS_COP.1/MSK_SHA for integrity check of master key.

The Manufacturer and the Personalization Agent can select the protection mode of user data following FMT_MOF.1/GP

SFR FDP_ACC.1/UPD_FILE and FDP_ACF.1/UPD_FILE define rules to manage files different from the ones managed by FDP ACC.1/EAC and FDP ACF.1/EAC.

7.3.1.5 OT.Identification

The security objective **OT.Identification** "Identification and Authentication of the TOE" address the storage of the IC Identification Data uniquely identifying the MRTD's chip in its non-volatile memory. This will be ensured by TSF according to SFR **FAU SAS.1**.

The SFR **FMT_MTD.1/INI_ENA** allows only the Manufacturer to write Initialization Data and Pre-personalization Data (including the Personalization Agent key). The SFR **FMT_MTD.1/INI_DIS** allows the Personalization Agent to disable Initialization Data if their usage in the phase 4 "Operational Use" violates the security objective **OT.Identification** "Identification and Authentication of the TOE".

SFR FDP_ACF.1/ID and **FDP_ACC.1/ID** define rules to read and write TOE_ID and CPLC which allow the TOE identification.

7.3.1.6 OT.Chip_Auth_Proof

The security objective OT.Chip_Auth_Proof "Proof of MRTD's chip authenticity" is ensured by the Chip Authentication Protocol provided by FIA_API.1/CA or the Active Authentication protocol provided by FIA_API.1/AA proving the identity of the TOE. The Chip Authentication Protocol defined by FCS_CKM.1/CA is performed using a TOE internally stored confidential private key as required by FMT_MTD.1/CAPK and FMT_MTD.1/KEY_READ. The Chip Authentication Protocol [ICAO_9303] requires additional TSF according to FCS_COP.1/CA_SHA (for the derivation of the session keys), FCS_COP.1/CA_ENC and FCS_COP.1/CA_MAC (for the ENC_MAC_Mode secure messaging).

| \rightarrow \rig



The Manufacturer and the Personalization Agent can select the protection mode of user data following **FMT MOF.1/GP**

This security objective is also ensured by the Active Authentication Protocol activated by **FMT_MOF.1/PROT** and provided by **FIA_API/AA** proving the identity and authenticity of the TOE. The Active Authentication relies on **FCS_COP.1/SIG_GEN** and **FCS_RND.1**. It is performed using a TOE internally stored confidential private key. Confidentiality of this key is ensured by **FMT_MTD.1/AA_KEY_WRITE** and **FMT_MTD.1/AA_KEY_READ**.

7.3.1.7 OT.Prot Abuse-Func

The security objective **OT.Prot_Abuse-Func** "Protection against Abuse of Functionality" is ensured by the SFR **FMT_LIM.1** and **FMT_LIM.2** which prevent misuse of test functionality of the TOE or other features which may not be used after TOE Delivery.

7.3.1.8 OT.Prot_Inf_Leak

The security objective **OT.Prot_Inf_Leak** "Protection against Information Leakage" requires the TOE to protect confidential TSF data stored and/or processed in the MRTD's chip against disclosure

- by measurement and analysis of the shape and amplitude of signals or the time between events found by measuring signals on the electromagnetic field, power consumption, clock, or I/O lines which is addressed by the SFR FPT_EMS.1,
- by forcing a malfunction of the TOE which is addressed by the SFR FPT_FLS.1 and FPT_TST.1, and/or
- by a physical manipulation of the TOE which is addressed by the SFR FPT PHP.3.

7.3.1.9 OT.Prot Phys-Tamper

The security objective **OT.Prot_Phys-Tamper** "Protection against Physical Tampering" is covered by the SFR **FPT_PHP.3**.

7.3.1.10 OT.Prot_Malfunction

The security objective **OT.Prot_Malfunction** "Protection against Malfunctions" is covered by (i) the SFR **FPT_TST.1** which requires self tests to demonstrate the correct operation and tests of authorized users to verify the integrity of TSF data and TSF code, and (ii) the SFR **FPT_FLS.1** which requires a secure state in case of detected failure or operating conditions possibly causing a malfunction.

7.3.1.11 OT.Configuration

The security objective **OT.Configuration** "Protection of the TOE preparation" addresses management of the Data Configuration, Pre-personalization Agent keys, Personalization Agent keys, CPLC Data and the Life Cycle State of the TOE.

The Manufacturer Secret Key (MSK) loaded by IC Manufacturer is diversified at first command according to SFR FCS_CKM.1/MSK_DIV and FCS_CKM.1/MSK_SHA. This secures the transport of the chip between IC manufacturing centre and MRTD manufacturing centre.

The authentication of the terminal as Manufacturer is performed by TSF according to SFR FIA_UAU.4 and FIA_UAU.5/MP. The Manufacturer can be authenticated by using the symmetric authentication mechanism (FCS_COP.1/GP_AUTH) with the Pre-personalization key. FIA_UAU.6/MP describes the re-authentication. In case of failed authentication attempts FIA_AFL.1/MP enforces additional waiting time prolonging the necessary amount of time for facilitating a brute force attack. The SFR FTP_ITC.1/MP allows the Manufacturer to communicate with the OS.

| \rightarrow \rig



Once step 4 is done, the MRTD packaging responsible is allowed to set the Pre-personalization Agent keys according to the SFR FMT_MTD.1/MP_KEY_WRITE, FDP_ITC.1/MP and FCS_COP.1/GP_SDT_DEC. The SFR FMT_MTD.1/MP_KEY_READ prevents read access to the Pre-personalization keys and ensure together with the SFR FPT_EMS.1, FPT_FLS.1 and FPT_PHP.3 the confidentially of these keys. This operation destroys the MSK (FCS CKM.4).

The write access to these data is defined by the SFR **FDP_ACC.1/MP** and **FDP_ACF.1/MP** as follows: only the successfully authenticated Pre-personalization Agent and Personalization Agent are allowed to write these data.

In step 5, the authentication of the terminal as Manufacturer shall be performed by TSF according to SFR FIA_UAU.4 and FIA_UAU.5/MP. The Manufacturer shall be authenticated by using the symmetric authentication mechanism (FCS COP.1/GP AUTH).

In case of failed authentication attempts **FIA_AFL.1/MP** enforces additional waiting time prolonging the necessary amount of time for facilitating a brute force attack

The SFR FIA_UAU.6/MP describes the re-authentication and FDP_UCT.1/MP and FDP_UIT.1/MP the protection of the transmitted data by means of secure messaging implemented by the cryptographic functions according to FCS_CKM.1/GP, FCS_RND.1 (for key generation), and FCS_COP.1/GP_ENC as well as FCS_COP.1/GP_MAC for the ENC_MAC_Mode. The SFR FCS_CKM.4 enforces the destruction of Secure Messaging session keys.

The Manufacturer can enable Chip Authentication and Active Authentication functionalities following **FMT_MOF.1.1/PROT**.

The Manufacturer and the Personalization Agent can select the protection mode of user data following FMT_MOF.1.1/GP.

The Personalization Agent can enable the modification of files in operational use phase according to **FMT_MTD.1/UPD_FILE**.

The SFR FMT_SMR.1 lists the roles and the SFR FMT_SMF.1 lists the TSF management functions setting the Pre-personalization Agent Keys according to the SFR FMT_MTD.1/MP_KEY_WRITE as authentication reference data. The SFR FMT_MTD.1/MP_KEY_READ prevents read access to the secret key of the Personalization Agent Keys and ensure together with the SFR FCS_CKM.4, FPT_EMS.1, FPT_FLS.1 and FPT_PHP.3 the confidentially of these keys.

SFR FDP_ACF.1/ID and FDP_ACC.1/ID define rules to access TOE_ID and CPLC which allow the TOE identification.

The Manufacturer is the only subject allowed to ends Pre-personalization of logical MRTD, setting the TOE Life Cycle State in Personalization state according to **FMT_MTD.1.1/LCS_PREP**. Since then it is no more possible to return in manufacturing state and the role Manufacturer is no longer available as **FCS_CKM.4** destroys Manufacturer keys.

7.3.1.12 OT.DES_SM_Expiration

SFRs FMT_MOF.1/DES_SM_EXP and FMT_MTD.1/DES_SM_EXP cover the security objective **OT.DES_SM_Expiration** "Automatic deactivation of DES-based secure messaging". FMT_MOF.1/DES_SM_EXP permits to the Country Verifying Certification Authority and Domestic Document Verifier to proceed with the deactivation of the function when it expires whereas FMT_MTD.1/DES_SM_EXP restricts the ability to set the expiry date of the function to the Personalization Agent.

| \rightarrow \rig



7.3.1.13 OT.DBI

OT.DBI is met by FMT_MTD.1/Activate_DBI that allows the personalization agent to digitally blur the images in defined Efs. FMT_MTD.1/DBI_Terminal helps to ensure that only an authorized terminal whose name is set by the personalization agent can remove the blurring as defined in FMT_MTD.1/Deactivate_DBI.

FMT_SMF.1 provides the necessary management functions based on the roles identified in FMT_SMR.1.

| DEMIA Certification Secure Elements | 21/11/2023 | FQR 110 A0C0



7.3.1.14 OT.Update_Mechanism

The update mechanism is dedicated to part or all OS update and is enforced by the SFRs FCS_COP.1/UPD_ITC, FCS_CKM.1/UPD_ITC, FCS_CCM.1/UPD_DEC, FCS_CKM.1/UPD_DEC, FCS_CCM.1/UPD_INT, FCS_CKM.1/UPD_INT, FCS_COP.1/UPD_SIG, FCS_CKM.4/UPD which are concerned with cryptographic operations and key generation. A secure messaging is used for Update Package transport (SCP03 by default). The SFRs are used to decipher the new Update Package and to check the associated signature.

FIA_AFL.1/UPD, **FIA_UID.1/UPD**, **FIA_UAU.1/UPD** are concerned with identification and authentication towards the TOE, they requires the protection of the received data by means of secure messaging implemented.

The access control policy is supported by FDP_ACC.1/UPD, FDP_ACF.1/UPD, FDP_IFC.1/UPD, FDP_IFF.1/UPD and FDP_RIP.1/UPD.

FAU_SAS.1/UPD addresses the storage of update Data in its non-volatile memory, whereby they also include the Update Package Identification Data uniquely identifying the TOE's Update Package.

FMT_SMF.1/UPD is concerned with management functions and data.

The Manufacturer is the only one who can load and activate the MSK according to SFRs, the LSK managed by the installation Update Package agent can't be read as required by FMT_MTD.1/UPD_SK_PICC and FMT_MTD.1/UPD_KEY_READ. FMT_SMR.1/UPD'.

Unauthorised modifying of the exchanged data is addressed, in the first line, by FTP ITC.1/UPD.

The Update Package installation agent is able to detect any modification of the transmitted code data by means of the Symmetric Authentication mechanism. The SFR FCS_COP.1/UPD_ITC requires the protection of the received data by means of secure messaging implemented by the cryptographic functions according to FCS_CKM.1.1/UPD_DEC, FCS_CKM.1.1/UPD_INT, and FCS_COP.1/UPD_DEC for the ENC_MAC_Mode. The LSK used as a seed for DIV_LSK and DIV2_LSK and DIV2_LSK cannot be read by anyone in accordance to FMT_MTD.1/UPD_KEY_READ. FCS_CKM.4 enforces the destruction of Secure Messaging session keys. FCS_CKM.4 also enforces the destruction of the LSK once the TOE is in Step 6.

7.3.1.15 OT.Enc_Sign_Update

The SFRs FCS_COP.1/UPD_ITC, FCS_CKM.1/UPD_ITC, FCS_COP.1/UPD_DEC, FCS_CKM.1/UPD_DEC, FCS_COP.1/UPD_INT, FCS_CKM.1/UPD_INT, FCS_COP.1/UPD_SIG, FCS_CKM.4/UPD are concerned with cryptographic operations and key generation for checking installs update packages that are encrypted, integrity-protected and signed by the authority in charge of delivering and installing updates.

The Update Package installation in non-volatile memory is enforced by FMT_MTD.1/UPD_SK_PICC and FMT_MTD.1/UPD_KEY_READ, FMT_SMR.1/UPD

7.3.1.16 OT.Update_File

The security objective **OT.Update_File** "Modification of file in Operational Use Phase" addresses the modification of Updatable Data as defined in FDP_ACC.1/UPD_FILE. The SFR FDP_ACF.1/UPD_FILE clarifies what can be done by which subject: after a correct authentication the Personalization Agent is allowed to write, read and modify these Updatable Data during Pre-Personalisation and Personalisation phases. Any Terminal is not allowed to modify them during Operational phase. Only a successfully authenticated Extended Inspection System is allowed to modify Updatable Data, only if with the name corresponding to the one (or beginning of the one) set following FMT_MTD.1/UPD_FILE by the Personalization Agent during Pre-Personalisation and Personalisation phases.

7.3.1.17 OT.AC_SM_Level

The security objective **OT.AC_SM_Level** "Access control to sensitive biometric reference data according to SM level" is covered by **FMT MTD.1/SM LVL**.



7.3.1.18 OT.Update_Terminal_Auth

FIA_AFL.1/UPD, FIA_UID.1/UPD, FIA_UAU.1/UPD are concerned with identification and authentication towards the TOE according GP authentication.

The access control policy is supported by FDP_ACC.1/UPD, FDP_ACF.1/UPD, FDP_IFC.1/UPD, FDP_IFF.1/UPD.

FMT_MTD.1/UPD_SK_PICC, FMT_MTD.1/UPD_KEY_READ, FTP_ITC.1/UPD and FMT_SMR.1/UPD are concerned with management functions and data. FMT_SMF.1/UPD supports OT.Update_Terminal_Auth,

7.3.1.19 OT.Attack Detection

FAU_SAS.1/UPD addresses the storage of Initialisation update and Pre-Personalisation Data in its non-volatile memory, whereby they also include the Update Package Identification Data uniquely identifying the TOE's Update Package. A bad log can confirm an attack detection.

The security objective requires the TOE to protect confidential TSF data stored and/or processed in the travel document's chip against disclosure by forcing a malfunction of the TOE which is addressed by the SFR FPT FLS.1/UPD and FPT TST.1/UPD.

7.3.1.20 OT.Key_Secrecy

FMT_MTD.1/UPD_SK_PICC, FMT_SMR.1/UPD and FMT_MTD.1/UPD_KEY_READ addresses the access control of the writing the logical travel document and respect key secrecy.

The security objective requires the TOE to protect confidential TSF data stored and/or processed in the travel document's chip against disclosure – by measurement and analysis of the shape and amplitude of signals or the time between events found by measuring signals on the electromagnetic field, power consumption, clock, or I/O lines which is addressed by the SFR **FPT_EMS.1/UPD**.

7.3.2 Dependency Rationale

7.3.2.1 Overview

The Table 20 shows the dependencies between the SFR of the TOE.

SFR	Dependencies	Support of the Dependencies
FAU_SAS.1	No dependencies	n.a.
FCS_CKM.1/CA		FCS_COP.1/CA_ENC and FCS_COP.1/CA_MAC
FCS_CKM.1/MSK_DIV		FCS_CKM.4 FCS_COP.1/GP_ENC and FCS_COP.1/GP_MAC
	[FCS_CKM.2 or FCS_COP.1]	FCS_CKM.4
	FGS_GGF.1]	FCS_COP.1/GP_ENC and
FCS_CKM.1/GP	FCS_CKM.4	FCS_COP.1/GP_MAC
		FCS_CKM.4
FCS_CKM.1/KEY_GEN		FCS_COP.1/CA_ENC and FCS_COP.1/CA_MAC and FCS_COP.1/SIG_GEN
		FCS_CKM.4
FCS_CKM.1/UPD_DEC		FCS_COP.1/UPD_DEC FCS_CKM.4/UPD
FCS_CKM.1/UPD_INT		FCS_COP.1/UPD_INT
)	$\overline{\rangle}$	<u> </u>

IDEMIA Certification Secure Elements

21/11/2023 | FQR 110 A0C0



SFR	Dependencies	Support of the Dependencies
		FCS_COP.1/UPD_SIG
		FCS_CKM.4/UPD
FCS_CKM.1/UPD_ITC		FCS_COP.1/UPD_ITC
		FCS_CKM.4/UPD
		FCS_CKM.1/BAC and
FCS_CKM.4		FCS_CKM.1/ MSK and
	FDP_ITC.1, or	FCS_CKM.1/GP and
EQQ. Q(A) 4/LIDD	FDP_ITC.2, or	FCS_CKM.1/CA_ECDH
FCS_CKM.4/UPD	FCS_CKM.1]	FCS_CKM.1/UPD_DEC
		FCS_CKM.1/UPD_INT
		FCS_CKM.1/UPD_ITC See § 7.3.2.2.1
FCS_COP.1/CA_SHA		See § 7.3.2.2.1
1 C3_COF.1/CA_SHA		FCS_CKM.4
		FCS CKM.1/BAC
FCS_COP.1/CA_ENC		1 CO_CRWI. I/BAC
1 00_001 : 1/0/(_ENO		FCS_CKM.4
		FCS CKM.1/BAC
FCS_COP.1/CA_MAC		
		FCS_CKM.4
		FCS_CKM.1/CA
FCS_COP.1/SIG_VER		
		FCS_CKM.4
		See § 7.3.2.2.1
FCS_COP.1/MSK_SHA		
		FCS_CKM.4
		FCS_CKM.1/GP
FCS_COP.1/GP_ENC	[FDP_ITC.1,	out.
	FDP ITC.2 or	FCS_CKM.4
FOO CODA/OD ALITH	FCS_CKM.1]	FCS_CKM.1/GP
FCS_COP.1/GP_AUTH		ECS CKM 4
	FCS_CKM.4	FCS_CKM.4 FCS_CKM.1/GP
FCS_COP.1/GP_MAC		FCS_CKIVI. I/GP
1 05_001 : 1/01 _IVIAC		FCS_CKM.4
		FCS CKM.1/GP
FCS_COP.1/GP_SDT_DEC		1 00_014Wii 1/01
. 66_66665526		FCS_CKM.4
		FDP ITC.1/MP
FCS_COP.1/SIG_GEN		1 - 1 - 1 - 1 - 1 - 1 - 1
		FCS_CKM.4
FCS_COP.1/UPD_ITC		FCS_CKM.1/UPD_ITC
		FCS_CKM.4/UPD
FCS_COP.1/UPD_DEC		FCS_CKM.1/UPD_DEC
		FCS_CKM.4/UPD
FCS_COP.1/UPD_SIG		FCS_CKM.1/UPD_INT
		FCS_CKM.4/UPD
FCS_COP.1/UPD_INT		FCS_CKM.1/UPD_INT
		FCS_CKM.4/UPD
FCS_RND.1	No dependencies	n.a.
FIA_UID.1	No dependencies	n.a.
FIA_UID.1/UPD	No dependencies	n.a.
FIA_UAU.1	FIA_UID.1	FIA_UID.1
FIA_UAU.1/UPD	FIA_UID.1	FIA_UID.1/UPD
FIA_UAU.4	No dependencies	n.a.

IDEMIA Certification Secure Elements



SFR	Dependencies	Support of the Dependencies
FIA_UAU.5/EAC	No dependencies	n.a.
FIA_UAU.5/MP	140 dependencies	11.4.
FIA_UAU.6/EAC	No dependencies	n.a.
FIA_UAU.6/MP	·	
FIA_AFL.1/MP	FIA_UAU.1	FIA_UAU.1
FIA_AFL.1/UPD	Nie de centre de c	FIA_UAU.1/UPD
FIA_API.1/CA	No dependencies	n.a.
FIA_API.1/AA	No dependencies	n.a.
FDP_ACC.1/EAC		FDP_ACF.1/EAC
FDP_ACC.1/MP	FDP_ACF.1	FDP_ACF.1/MP FDP_ACF.1/ID
FDP_ACC.1/ID		
FDP_ACC.1/UPD_FILE		FDP_ACF.1/UPD_FILE
FDP_ACC.1/UPD		FDP_ACF.1/UPD
FDP_ACF.1/EAC		FDP_ACC.1/EAC
		See § 7.3.2.2.2 FDP_ACC.1/MP
FDP ACF.1/MP		FDF_ACC. I/IVIF
FUF_AGE. I/IVIP	FDP_ACC.1,	Soo & 7 3 2 2 3
		See § 7.3.2.2.3 FDP ACC.1/ID
FDP_ACF.1/ID	FMT_MSA.3	_
		See § 7.3.2.2.3
FDP_ACF.1/UPD_FILE		FDP_ACC.1/UPD_FILE
. 5 10. 1., 6. 5 1.22		See § 7.3.2.2.2
FDP ACF.1/UPD	FDP_ACC.1, FMT_MSA.3	FDP_ACC.1/UPD
1 b1 _/(01 : 1/01 b	1 b1 _/(00:1, 1 W1_W0/(.0	See § 7.3.2.2.2
FDP IFC.1/UPD	FDP_ACC.1, FDP_IFF.1	FDP_ACC.1/UPD,
1 51 _11 6.1/61 5	1 21 _7(00:1, 1 21 _11 1 :1	FDP_IFF.1/UPD
FDP_IFF.1/UPD	FDP_IFC.1	FDP_IFC.1/UPD
151 _111.1761 5	FTP_ITC.1, or	FTP ITC.1
FDP_UCT.1/MP	FTP_TRP.1],	FDP ACC.1/MP
	[FDP_IFC.1, or	See § 7.3.2.2.4
FDP_UCT.1/EAC	FDP_ACC.1]	
		FDP_ACC.1/EAC
FDP_UIT.1/MP		FTP_ITC.1
. 56,		FDP_ACC.1/MP
		See § 7.3.2.2.4
FDP_UIT.1/EAC		
		FDP_ACC.1/EAC
	[FDP_ACC.1, or	FDP_ACC.1/MP
EDD ITC 1/MD	FDP_IFC.1]	
FDP_ITC.1/MP	_	
	FMT_MSA.3	See § 7.3.2.2.5
FDP_RIP.1/UPD	No dependencies	n.a.
FMT_MOF.1/PROT	FMT_SMF.1	FMT_SMF.1
FMT_MOF.1/GP	514T 014D (
	FMT_SMR.1	FMT_SMR.1
EMT MOE 1 1/DAC EVD	FMT_SMF.1	FMT_SMF.1
FIVIT IVIOF. I. I/DAG EAF	ENT OND 4	EMT CMD 1
FMT_MOF.1.1/BAC_EXP	FMT SMR.1	LIMIT SIMIK'I
FMT_MOF.1.1/DES_SM_EXP	FMT_SMR.1 FMT_SMF.1	FMT_SMR.1 FMT_SMF.1

IDEMIA Certification Secure Elements



SFR	Dependencies	Support of the Dependencies					
	FMT_SMR.1	FMT_SMR.1					
FMT_SMF.1	No dependencies	n.a.					
FMT_SMF.1/UPD	No dependencies	n.a.					
FMT_SMR.1/UPD	FIA_UID.1	FIA_UID.1/UPD					
FMT_SMR.1	FIA_UID.1	FIA_UID.1					
FMT_LIM.1	FMT_LIM.2	FMT_LIM.2					
FMT_LIM.2	FMT_LIM.1	FMT_LIM.1					
FMT_MTD.1/INI_ENA							
FMT_MTD.1/INI_DIS							
FMT_MTD.1/CVCA_INI							
FMT_MTD.1/CVCA_UPD							
FMT_MTD.1/DATE							
FMT_MTD.1/KEY_WRITE							
FMT_MTD.1/CAPK	7						
FMT_MTD.1/KEY_READ							
FMT_MTD.1/MP_KEY_WRITE							
FMT_MTD.1/MP_KEY_READ	FMT_SMF.1,						
FMT_MTD.1/AA_KEY_WRITE	,	FMT_SMF.1,					
FMT_MTD.1/AA_KEY_READ	FMT_SMR.1	,					
FMT_MTD.1/LCS_PREP	7	FMT_SMR.1					
FMT_MTD.1/LCS_PERS							
FMT_MTD.1/LSK_READ							
FMT_MTD.1/AA_KEY_GEN							
FMT_MTD.1/CA_KEY_GEN							
FMT_MTD.1/UPD_FILE							
FMT_MTD.1/SM_LVL							
FMT_MTD.1/Activate_DBI							
FMT_MTD.1/Deactivate_DBI							
FMT_MTD.1/DBI_Terminal							
FMT_MTD.1.1/DES_SM_EXP							
FMT_MTD.1.1/UPD_SK_PICC							
FMT_MTD.1.1/UPD_KEY_READ							
FMT_MTD.3	FMT MTD.1	FMT_MTD.1.1/CVCA_INI and					
		FMT_MTD.1.1/CVCA_UPD					
FPT_EMS.1	No dependencies	n.a.					
FPT_EMS.1/UPD	No dependencies	n.a.					
FPT_FLS.1	No dependencies	n.a.					
FPT_FLS.1/UPD	No dependencies	n.a.					
FPT_TST.1	No dependencies	n.a.					
FPT_TST.1/UPD	No dependencies	n.a.					
FPT_PHP.3	No dependencies	n.a.					
FTP_ITC.1/MP	No dependencies	n.a.					
FTP_ITC.1/UPD	No dependencies	n.a.					

Table 20 – Dependencies between the SFR for the TOE

7.3.2.2 Rationale for the exclusion of dependencies

7.3.2.2.1 FCS_COP.1/CA_SHA and FCS_COP.1/MSK_SHA

The hash algorithm required by the SFR FCS_COP.1/SHA and FCS_COP.1/MSK_SHA does not need any key material. Therefore neither a key generation (FCS_CKM.1) nor an import (FDP_ITC.1/2) is necessary.

| DEMIA Certification Secure Elements | 21/11/2023 | FQR 110 A0C0



7.3.2.2.2 FDP_ACF.1/EAC, FDP_ACF.1/UPD and FDP_ACF.1/UPD_FILE

The access control TSF according to FDP_ACF.1/EAC, FDP_ACF.1/UPD and FDP_ACF.1/UPD_FILE uses security attributes which are defined during the personalization and are fixed over the whole life time of the TOE. No management of these security attribute (i.e. SFR FMT_MSA.1 and FMT_MSA.3) is necessary here.

7.3.2.2.3 FDP ACF.1/MP, FDP ACF.1/UPD FILE and FDP ACF.1/ID

The access control TSF according to FDP_ACF.1/MP, FDP_ACF.1/UPD_FILE and FDP_ACF.1/ID uses security attributes which are fixed during the development of the OS and are fixed over the whole life time of the TOE. No management of these security attribute (i.e. SFR FMT_MSA.1 and FMT_MSA.3) is necessary here.

7.3.2.2.4 FDP_UCT.1/EAC and FDP_UIT.1/EAC

The SFR **FDP_UCT.1/EAC** and **FDP_UIT.1/EAC** require the use secure messaging between the MRTD and the GIS. There is no need for the SFR **FTP_ITC.1**, e.g. to require this communication channel to be logically distinct from other communication channels since there is only one channel. Since the TOE does not provide a direct human interface a trusted path as required by FTP_TRP.1 is not applicable here.

7.3.2.2.5 FDP_ITC.1/MP

The SFR FDP_ITC.1/MP requires the verification of security attributes when Manufacturer and Personalization Agent imports user data. There is no need for FMT_MSA.3, e.g. to initialize these security attributes, as they are fixed during the development of the OS.





8 TOE summary specification

8.1 TOE summary specification

8.1.1 Overview

The TOE provides the following Security Functions (TSF):

TSF	Acronym	Descr.		Step	
			5	6	7
Access Control in Reading	F.ACR	§ 8.1.2	✓	√	✓
Access Control in Writing	F.ACW	§ 8.1.3	✓	√	✓
Active Authentication	F.AA	§ 8.1.4	✓	×	✓
Extended Access Control	F.EAC	§ 8.1.5	×	×	✓
MRTD Personalization	F.PERS	§ 8.1.6	×	√	×
Physical Protection	F.PHY	§ 8.1.7	✓	√	✓
MRTD Pre-personalization	F.PREP	§ 8.1.8	✓	×	×
Safe State Management	F.SS	§ 8.1.9	✓	√	✓
Secure Messaging	F.SM	§ 8.1.10	✓	√	✓
Self Tests	F.STST	§ 8.1.11	√	✓	√
Update Mechanism ³	F.UPD	§ 8.1.12	✓	√	✓

Table 21 - TSF of the TOE

8.1.2 Access Control in Reading

This function controls access to read functions and enforces the security policy for data retrieval. Prior to any data retrieval, it authenticates the actor trying to access the data, and checks the access conditions are fulfilled as well as the life cycle state. It ensures that at any time, the following keys are never readable:

- MSK,
- Pre-personalization Agent keys,
- Personalization Agent keys,
- BAC keys,
- AA private key,
- CA private key,
- LSK.

It controls access to the CPLC data as follow:

- It ensures the CPLC data can be read during the personalization phase,
- It ensures it cannot be readable without authentication at the end of the personalization step.

It controls access to the TOE_ID as follow:

- It ensures the TOE_ID data can be read during the manufacturing and personalization phases,
- It ensures it cannot be readable without authentication in operational use phase.

Regarding the file structure:

In the Operational Use phase:

The Update mechanism is also available on step before 5, to the manufacturer.

116/130

IDEMIA Certification Secure Elements



- The terminal can read user data, the Document Security Object, EF.COM only after BAC authentication and through a valid secure channel.

In the Manufacturing and Personalization phases:

- The Manufacturer and the Personalization Agent can read all the data stored in the TOE after it is authenticated by the TOE (using its authentication keys).

It ensures as well that no other part of the memory can be accessed at anytime

8.1.3 Access Control in Writing

This function controls access to write functions (in Flash memory) and enforces the security policy for data writing. Prior to any data update, it authenticates the actor, and checks the access conditions are fulfilled as well as the life cycle state.

It also ensures the CPLC data cannot be written anymore once the TOE is in Operational Use phase.

Regarding the file structure:

In the Operational Use phase:

It is not possible to create any files (system or data files). Furthermore, it is not possible to update any files (system or data files), except for CVCA which can be updated if the "Secure Messaging" access condition is verified.

In the Manufacturing and Personalization phases:

The Manufacturing and Personalization Agent can create and write through a valid secure channel all the data files it needs after it is authenticated by the TOE (using its authentication keys).

8.1.4 Active Authentication

This TSF provides the Active Authentication as described in [ICAO_9303]. It also provides management of this function in phase 5.

8.1.5 Extended Access Control

This TSF provides the Extended Access Control, authentication and session keys generation to be used by F.SM, as described in [ICAO_9303].

For DBI, the EF is created under the directory where the EAC protocol will be done.

8.1.6 MRTD Personalization

This security functionality ensures that the TOE, when delivered to the Personalization Agent, provides and requires authentication for data exchange. This authentication is based on a Triple DES authentication mechanism. This function allows to:

- Manage symmetric authentication using Personalization Agent keys,
- Compute session keys to be used by F.SM,
- Load user data,
- Configure SM level for biometrical data access,
- Load Chip Authentication keys and Active Authentication keys,
- Set Personalization Agent CPLC Data,
- Configure BAC deactivation mechanism

 \rangle

117/130

IDEMIA Certification Secure Elements



- Set the name of the terminal allowed to modify files in phase 7, and identifiers of these files
- Set TOE life cycle in Operational Use phase.
- Optionally activate the blurring with DBI

8.1.7 Physical Protection

This Security Function protects the TOE against physical attacks, so that the integrity and confidentiality of the TOE is ensured, including keys, user data, CPLC data, configuration data and TOE life cycle. It detects physical tampering, responds automatically, and also controls the emanations sent out by the TOE.

8.1.8 MRTD Pre-personalization

This security functionality ensures that the TOE, when delivered to the Manufacturer, provides and requires an authentication mechanism for data exchange. This authentication is based on Triple DES symmetric authentication mechanism. This function allows to:

- Manage symmetric authentication using Pre-personalization Agent keys,
- Compute session keys to be used by F.SM,
- Load data,
- Create the MRTD application
- Load Personalization Agent keys,
- Load the Pre-personalization Agent CPLC Data,
- ,Set TOE life cycle in Personalization phase.
- Optionally activate the blurring with DBI

This security function ensures the destruction of the MSK, once ISK is loaded. This security function ensures the destruction of the ISK, once Personalization Agent keys are loaded.

8.1.9 Safe State Management

This security functionality ensures that the TOE gets back to a secure state when:

- an integrity error is detected by F.STST described in § 8.1.11,
- a tearing occurs (during a copy of data in Flash memory).

This security functionality ensures that if such a case occurs, the TOE is either switched in the state "kill card" or becomes mute.

8.1.10 Secure Messaging

This security functionality ensures the confidentiality, authenticity and integrity of the communication between the TOE and the interface device. In the operational phase, after a successful Authentication Procedure (i.e. BAC or CA), a secure channel is established. This security functionality also provides a Secure Messaging (SCP03-SCP02) for the Pre-personalization and Personalization phases. The protocols can be configured to protect the exchanges integrity and/or confidentiality. If an error occurs in the secure messaging layer, the session keys are destroyed.

8.1.11 Self Tests

The TOE performs self-tests to verify the integrity of the TSF data:

- At Reset,
- Before using the TSF data,
- Before using Chip Authentication key and Active Authentication key.

))))))

IDEMIA Certification Secure Elements



8.1.12 Update Mechanism

This function is in charge of loading Updated Package.

The update of the Initial TOE checks an evidence of authenticity and integrity of the loaded additional Code.

The mechanism enforces that only the allowed version of the Update Package can be loaded on the Initial TOE.

The mechanism forbids the loading of an additional Code not intended to be assembled with the Initial TOE. Activation of the Update Package and update of the Identification Data shall be performed at the same time in an Atomic way.

During the Load Phase of Update Package, the TOE shall remain secure. The secure messaging protects in confidentiality and integrity the exchange with the Update terminal.

A GP secure authentication is used and the TOE is in charge to decipher the Update Package, to check the associated signature and to install the new functionalities. The Update Package contains its identification elements that are used, during audit, to uniquely identify loaded code.

F.STST, F.SM, F.PERS, F.ACR, F.ACW, F.PHY and F_SM protect and support Update Mechanism.

8.2 SFR and TSF

TSF	F.ACR	F.ACW	F.AA	F.EAC	F.PERS	.РНҮ	F.PREP	.SS	SM.	STST.	F.UPD
	4	4	4	4	4	Щ	4	ш	匠	ഥ	4
FAU_SAS.1	×	×	×	×	×	✓	×	✓	×	×	×
FCS_CKM.1/CA	×	×	×	✓	×	×	×	×	×	✓	×
FCS_CKM.1/MSK_DIV	×	×	×	×	×	×	✓	×	×	✓	×
FCS_CKM.1/GP	×	×	×	×	✓	×	✓	×	×	✓	×
FCS_CKM.1/KEY_GEN	×	×	×	×	✓	×	√	×	×	√	×
FCS_CKM.4	×	×	×	×	✓	×	√	×	✓	×	×
FCS_COP.1/CA_SHA	×	×	×	\checkmark	×	×	×	×	×	×	×
FCS_COP.1/CA_ENC	×	×	×	×	×	×	×	×	√	✓	×
FCS_COP.1/CA_MAC	×	×	×	×	×	×	×	×	√	√	×
FCS_COP.1.1/SIG_VER	×	×	×	√	×	×	×	×	×	√	×
FCS_COP.1/MSK_SHA	×	×	×	×	×	×	✓	×	×	×	×
FCS_COP.1/GP_ENC	×	×	×	×	×	×	×	×	✓	✓	×
FCS_COP.1/GP_AUTH	×	×	×	×	✓	×	✓	×	×	✓	×
FCS_COP.1/GP_MAC	×	×	×	×	×	×	×	×	✓	✓	×
FCS_COP.1/GP_SDT_DEC	×	×	×	×	✓	×	✓	×	×	✓	×
FCS_COP.1/SIG_GEN	×	×	√	×	×	×	×	×	×	✓	×
FCS_RND.1	×	×	√	✓	✓	×	✓	×	×	×	×
FIA_UID.1	✓	✓	×	×	×	×	×	×	×	×	×
FIA_UAU.1	>	>	×	×	×	×	×	×	×	×	×
FIA_UAU.4	×	×	×	>	✓	×	>	×	×	>	×
FIA_UAU.5/EAC	×	×	×	>	✓	×	×	×	>	>	×
FIA_UAU.5/MP	×	×	×	×	×	×	✓	×	×	✓	×
FIA_UAU.6/EAC	×	×	×	×	×	×	×	×	✓	✓	×
FIA_UAU.6/MP	×	×	×	×	×	×	×	×	✓	✓	×
FIA_AFL.1/MP	×	×	×	×	✓	×	✓	×	×	✓	×
FIA_API.1/CA	×	×	×	✓	×	×	×	×	×	×	×
FIA_API.1/AA	×	×	✓	×	×	×	×	×	×	×	×
FDP_ACC.1/EAC	✓	✓	×	✓	√	×	×	×	×	×	×
FDP_ACC.1/MP	✓	✓	×	×	✓	×	✓	×	×	×	×
FDP_ACC.1/ID	✓	√	×	✓	✓ .	×	✓	×	ж ,	×	×
									,		

IDEMIA Certification Secure Elements



TSF											
101	~	>		ပ	RS	>	ЕР			TS.	
SFR	F.ACR	F.ACW	F.AA	F.EAC	F.PERS	F.PHY	F.PREP	F.SS	F.SM	F.STST	F.UPD
FDP_ACC.1/UPD_FILE	✓	√	×	√	√	×	×	×	×	×	×
FDP_ACF.1/EAC	✓	✓	×	✓	✓	×	×	×	×	×	×
FDP_ACF.1/MP	✓	✓	×	✓	✓	×	✓	×	×	×	×
FDP_ACF.1/ID	✓	✓	×	✓	✓	×	×	×	×	×	×
FDP_ACF.1/UPD_FILE	✓	✓	×	✓	✓	×	×	×	×	×	×
FDP UCT.1/EAC	×	×	×	×	×	×	×	×	✓	✓	×
FDP UCT.1/MP	×	×	×	×	×	×	×	×	✓	✓	×
FDP UIT.1/EAC	×	×	×	×	×	×	×	×	✓	✓	×
FDP UIT.1/MP	×	×	×	×	×	×	×	×	✓	✓	×
FDP ITC.1/MP	×	×	×	×	✓	×	✓	×	×	✓	×
FMT MOF.1/PROT	×	×	✓	×	×	×	✓	×	×	×	×
FMT MOF.1/GP	×	×	×	×	√	×	✓	×	×	×	×
FMT_MOF.1/DES_SM_EXP	×	×	×	√	×	×	×	×	×	×	×
FMT MOF.1/BAC EXP	√	√	√	×	√	×	×	×	×	×	×
FMT SMF.1	×	√	√	×	√	×	√	×	√	×	×
FMT SMR.1	×	×	×	√	√	×	√	×	×	×	×
FMT LIM.1	×	×	×	×	×	√	×	√	×	×	×
FMT LIM.2	×	×	×	×	×	√	×	√	×	×	×
FMT MTD.1/INI ENA		√	×	×	×	×	√	×	×	×	×
FMT MTD.1/INI DIS	✓	×	×	×	√	×	×	×	×	×	×
FMT_MTD.1/CVCA_INI	✓	√	×	×	√	×	×	×	×	×	×
FMT MTD.1/CVCA UPD	✓	✓	×	√	×	×	×	×	×	×	×
FMT MTD.1/DATE	✓	√	×	√	×	×	×	×	×	×	×
FMT MTD.1.1/KEY WRITE		✓	×	×	✓	×	×	×	×	×	×
FMT MTD.1.1/CAPK		√	×	×	√	×	×	×	×	×	×
FMT MTD.1/KEY READ		×	×	×	×	×	×	×	×	×	×
FMT MTD.1/MP KEY WRITE	✓	✓	×	×	×	×	√	×	×	×	×
FMT MTD.1/MP KEY READ	✓	×	×	×	×	×	×	×	×	×	×
FMT MTD.1/AA KEY WRITE	✓	√	×	×	√	×	×	×	×	×	×
FMT MTD.1/AA KEY READ	✓	×	×	×	×	×	×	×	×	×	×
FMT MTD.1/LCS PREP	✓	√	×	×	×	×	✓	×	×	×	×
FMT MTD.1/LCS PERS	√	√	×	×	√	×	×	×	×	×	×
FMT MTD.1/LSK READ	✓	×	×	×	×	×	×	×	×	×	×
FMT MTD.1/AA KEY GEN	×	×	×	×	√	×	√	×	×	×	×
FMT_MTD.1/CA_KEY_GEN	×	×	×	×	√	×	✓	×	×	×	×
FMT_MTD.1/DES_SM_EXP	✓	√	×	×	√	×	×	×	×	×	×
FMT_MTD.1/UPD_FILE	√	√	×	×	√	×	×	×	×	×	×
FMT_MTD.1.1/SM_LVL		√	×	×	√	×	×	×	×	×	×
FMT_MTD.1.1/BAC_EXP		√	×	×	√	×	×	×	×	×	×
FMT_MTD.1:// BAC_EXF		×	×	×	×		×	×	×	×	×
		×	×		×	×	×	×	×	×	×
FMT_MTD.1/Deactivate_DBI						^					
FMT_MTD.1/DBI_Terminal	×	×	*	×	×		*	*	*	×	*
FMT_MTD.3		√	×		×	×	×	×	×	×	×
FPT_EMS.1		×	√	√	√	√		×	√	√	×
FPT_FLS.1	×	×	*	×	×	√	×	√	×	×	*
FPT_TST.1		×	*	×	×	×	*	×	×	√	×
FPT_PHP.3	*	×	*	×	×	√	×	√	*	×	×
FTP_ITC.1/MP	*	×	×	×	√	*	√	*	×	√	×
FAU_SAS.1/UPD	×	×	×	×	×	×	\checkmark	×	√	×	×
1 AU_SAS.1/UPD		<u> </u>				\ \ \ \ \ \ \ \ \ \ \ \ \ \ \ \ \ \ \	<u> </u>		<u> </u>	<u> </u>	_^

IDEMIA Certification Secure Elements

21/11/2023 | FQR 110 A0C0



FCS CKM.1/UPD ITC	×	×	×	×	✓	×	✓	×	√	√	×
FCS CKM.1/UPD DEC	×	×	×	×	· ·	×	· ·	×	✓	→	×
			×	×	▼	×	▼	×	✓	▼	×
FCS_CKM.1/UPD_INT	×	×									
FCS_CKM.4/UPD	×	×	×	×	✓	×	✓	×	√	✓	✓
FCS_COP.1/UPD_ITC	×	×	×	×	×	×	×	×	×	×	\checkmark
FCS_COP.1/UPD_DEC	×	×	×	×	×	×	×	×	×	×	\checkmark
FCS_COP.1/UPD_SIG	×	×	×	×	×	×	×	×	×	×	√
FCS_COP.1/UPD_INT	×	×	×	×	×	×	×	×	×	×	√
FIA_AFL.1/UPD	×	×	×	×	×	×	×	×	×	×	√
FIA_UID.1/UPD	×	×	×	×	×	×	×	×	×	×	√
FIA_UAU.1/UPD	×	×	×	×	×	×	×	×	×	×	✓
FDP_ACC.1/UPD	×	×	×	×	×	×	×	×	×	×	✓
FDP_ACF.1/UPD	×	×	×	×	×	×	×	×	×	×	✓
FDP_IFC.1/UPD	×	×	×	×	×	×	×	×	×	×	✓
FDP_IFF.1/UPD	×	×	×	×	×	×	×	×	×	×	√
FDP_RIP.1/UPD	×	×	×	×	×	×	×	×	×	×	√
FMT_SMF.1/UPD	×	×	×	×	×	×	×	×	×	×	✓
FMT_MTD.1/UPD_SK_PICC	×	×	×	×	×	×	×	×	×	×	√
FMT_MTD.1/UPD_KEY_READ	×	×	×	×	×	×	×	×	×	×	√
FMT_SMR.1/UPD	×	×	×	×	×	×	×	×	×	×	√
FPT_EMS.1 /UPD	×	×	×	×	×	×	×	×	×	×	√
FPT_FLS.1/UPD	×	×	×	×	×	×	×	×	×	×	✓
FPT_TST.1/UPD	×	×	×	×	×	×	×	×	×	×	✓
FTP_ITC.1/UPD	×	×	×	×	×	×	×	×	×	×	\checkmark

Table 22- SFR and TSF





9 GLOSSARY AND ACRONYMS

9.1 Glossary

Term	Definition
Active Authentication	Security mechanism defined in [6] option by which means the MRTD's chip proves
	and the inspection system verifies the identity and authenticity of the MRTD's chip as
	part of a genuine MRTD issued by a known State or Organization.
Application note	Optional informative part of the PP containing sensitive supporting information that is
• •	considered relevant or useful for the construction, evaluation, or use of the TOE.
Audit records	Write-only-once non-volatile memory area of the MRTDs chip to store the Initialization
	Data and Pre-personalization Data.
Authenticity	Ability to confirm the MRTD and its data elements on the MRTD's chip were created
, and the second se	by the issuing State or Organization.
Basic Access Control	Security mechanism defined in [6] by which means the MRTD's chip proves and the
(BAC)	inspection system protects their communication by means of secure messaging with
,	Document Basic Access Keys (see there).
Basic Inspection	An inspection system which implements the terminals part of the Basic Access Control
System (BIS)	Mechanism and authenticates itself to the MRTD's chip using the Document Basic
(= 12)	Access Keys derived from the printed MRZ data for reading the logical MRTD.
Biographical data	The personalized details of the MRTD holder of the document appearing as text in the
(biodata)	visual and machine readable zones on the biographical data page of a passport book
(1.1.1.1.1)	or on a travel card or visa. [ICAO_9303]
Biometric reference	Data stored for biometric authentication of the MRTD holder in the MRTD's chip as (i)
data	digital portrait and (ii) optional biometric reference data.
Certificate chain	Hierarchical sequence of Inspection System Certificate (lowest level), Document
	Verifier Certificate and Country Verifying Certification Authority Certificates (highest
	level), where the certificate of a lower lever is signed with the private key
	corresponding to the public key in the certificate of the next higher level. The Country
	Verifying Certification Authority Certificate is signed with the private key
	corresponding to the public key it contains (self- signed certificate).
Counterfeit	An unauthorized copy or reproduction of a genuine security document made by
	whatever means. [ICAO_9303]
Country Signing CA	Self-signed certificate of the Country Signing CA Public Key (KPuCSCA) issued by
Certificate (Ccsca)	CSCA stored in the inspection system.
Country Verifying	The country specific root of the PKI of Inspection Systems and creates the Document
Certification Authority	Verifier Certificates within this PKI. It enforces the Privacy policy of the issuing State
•	or Organization in respect to the protection of sensitive biometric reference data
	stored in the MRTD.
Current date	The maximum of the effective dates of valid CVCA, DV and domestic Inspection
	System certificates known to the TOE. It is used the validate card verifiable
	certificates.
CVCA link Certificate	Certificate of the new public key of the Country Verifying Certification Authority signed
	with the old public key of the Country Verifying Certification Authority where the
	certificate effective date for the new key is before the certificate expiration date of the
	certificate for the old key.
Document Basic	The [ICAO_9303], describes the Document Basic Access Key Derivation Algorithm
Access Key Derivation	on how terminals may derive the Document Basic Access Keys from the second line
Algorithm	of the printed MRZ data.
Document Basic	Pair of symmetric (two-key) Triple-DES keys used for secure messaging with
Access Keys	encryption (key KENC) and message authentication (key KMAC) of data transmitted
•	between the MRTD's chip and the inspection system [ICAO_9303]. It is drawn from
	the printed MRZ of the passport book to authenticate an entity able to read the printed
	MRZ of the passport book.
1	

IDEMIA Certification Secure Elements

21/11/2023 | FQR 110 A0C0



Document Security Object (SOD) A RFC3369 CMS Signed Data Structure, signed by the Document Signer (Carries the hash values of the LDS Data Groups. It is stored in the MRTD's ch may carry the Document Signer Certificate (CDS). [ICAO_9303] Document Verifier Certification authority creating the Inspection System Certificates and managing authorization of the Extended Inspection Systems for the sensitive data of the M in the limits provided by the issuing States or Organizations. Eavesdropper A threat agent with Enhanced-Basic attack potential reading the communics between the MRTD's chip and the inspection system to gain the data on the MR chip. Enrolment The process of collecting biometric samples from a person and the subseq preparation and storage of biometric reference templates representing that pers identity. [ICAO_9303] Security mechanism identified in [ICAO_9303] by which means the MRTD's ch verifies the authentication of the inspection systems authorized to read the opti biometric reference data, (ii) controls the access to the optional biom reference data during their transmission to the inspection system by se messaging. The Personalization Agent may use the same mechanism to authenti themselves with Personalization Agent Private Key and to get write and read acc to the logical MRTD and TSF data. Extended Inspection System (EIS) A role of a terminal as part of an inspection system which is in addition to E Inspection System authorized by the issuing State or Organization to read the opti biometric reference data and supports the terminals part of the Extended Acc	ip. It I the RTD Interpolation TD's I the RTD
Document Verifier Certification authority creating the Inspection System Certificates and managing authorization of the Extended Inspection Systems for the sensitive data of the M in the limits provided by the issuing States or Organizations. Eavesdropper A threat agent with Enhanced-Basic attack potential reading the communicate between the MRTD's chip and the inspection system to gain the data on the MR chip. Enrolment The process of collecting biometric samples from a person and the subseq preparation and storage of biometric reference templates representing that persidentity. [ICAO_9303] Extended Access Control (EAC) Security mechanism identified in [ICAO_9303] by which means the MRTD's cheverifies the authentication of the inspection systems authorized to read the option biometric reference data, (ii) controls the access to the optional biometric reference data and (iii) protects the confidentiality and integrity of the optional biometric reference data during their transmission to the inspection system by semessaging. The Personalization Agent may use the same mechanism to authentity themselves with Personalization Agent Private Key and to get write and read action to the logical MRTD and TSF data. Extended Inspection System (EIS) A role of a terminal as part of an inspection system which is in addition to Enspection System authorized by the issuing State or Organization to read the option biometric reference data and supports the terminals part of the Extended Access.	ithe RTD ation TD's uent on's ip (i) onal ence etric cure cate cess asic onal
Document Verifier Certification authority creating the Inspection System Certificates and managing authorization of the Extended Inspection Systems for the sensitive data of the Min the limits provided by the issuing States or Organizations. A threat agent with Enhanced-Basic attack potential reading the communicate between the MRTD's chip and the inspection system to gain the data on the MR chip. Enrolment The process of collecting biometric samples from a person and the subsequent preparation and storage of biometric reference templates representing that personality. [ICAO_9303] Extended Access Control (EAC) Security mechanism identified in [ICAO_9303] by which means the MRTD's cheverifies the authentication of the inspection systems authorized to read the option biometric reference data, (ii) controls the access to the optional biometric reference data and (iii) protects the confidentiality and integrity of the optional biometric reference data during their transmission to the inspection system by semessaging. The Personalization Agent may use the same mechanism to authentification to the logical MRTD and TSF data. Extended Inspection System (EIS) A role of a terminal as part of an inspection system which is in addition to Elispection System authorized by the issuing State or Organization to read the option biometric reference data and supports the terminals part of the Extended Access.	ation TD's uent on's p (i) onal ence etric cure cate cess asic onal
authorization of the Extended Inspection Systems for the sensitive data of the Min the limits provided by the issuing States or Organizations. Eavesdropper A threat agent with Enhanced-Basic attack potential reading the communicate between the MRTD's chip and the inspection system to gain the data on the MRChip. Enrolment The process of collecting biometric samples from a person and the subsequentity. [ICAO_9303] Extended Access Control (EAC) Security mechanism identified in [ICAO_9303] by which means the MRTD's cheat verifies the authentication of the inspection systems authorized to read the option biometric reference data, (ii) controls the access to the optional biometric reference data during their transmission to the inspection system by semessaging. The Personalization Agent may use the same mechanism to authentit themselves with Personalization Agent Private Key and to get write and read action to the logical MRTD and TSF data. Extended Inspection System (EIS) A role of a terminal as part of an inspection system which is in addition to Enspection System authorized by the issuing State or Organization to read the option biometric reference data and supports the terminals part of the Extended Access to the optional biometric reference data and supports the terminals part of the Extended Access to the optional biometric reference data and supports the terminals part of the Extended Access to the optional biometric reference data and supports the terminals part of the Extended Access to the optional biometric reference data and supports the terminals part of the Extended Access to the optional biometric reference data and supports the terminals part of the Extended Access to the optional biometric reference data and supports the terminals part of the Extended Access to the optional biometric reference data and supports the terminals part of the Extended Access to the optional biometric reference data and supports the terminals part of the Extended Access to the optional biometric reference data an	ation TD's uent on's p (i) onal ence etric cure cate cess asic onal
in the limits provided by the issuing States or Organizations. Eavesdropper A threat agent with Enhanced-Basic attack potential reading the communicate between the MRTD's chip and the inspection system to gain the data on the MR chip. Enrolment The process of collecting biometric samples from a person and the subsequence preparation and storage of biometric reference templates representing that personality. [ICAO_9303] Extended Access Control (EAC) Security mechanism identified in [ICAO_9303] by which means the MRTD's chontrol verifies the authentication of the inspection systems authorized to read the optional biometric reference data, (ii) controls the access to the optional biometric reference data and (iii) protects the confidentiality and integrity of the optional biometric reference data during their transmission to the inspection system by semessaging. The Personalization Agent may use the same mechanism to authentity themselves with Personalization Agent Private Key and to get write and read action to the logical MRTD and TSF data. Extended Inspection System (EIS) A role of a terminal as part of an inspection system which is in addition to Enspection System authorized by the issuing State or Organization to read the option biometric reference data and supports the terminals part of the Extended Access.	ation TD's uent on's p (i) onal ence etric cure cate cate casic onal
Enrolment A threat agent with Enhanced-Basic attack potential reading the communicate between the MRTD's chip and the inspection system to gain the data on the MR chip. Enrolment The process of collecting biometric samples from a person and the subsequence preparation and storage of biometric reference templates representing that personal identity. [ICAO_9303] Extended Access Control (EAC) Security mechanism identified in [ICAO_9303] by which means the MRTD's choverifies the authentication of the inspection systems authorized to read the option biometric reference data, (ii) controls the access to the optional biometric reference data and (iii) protects the confidentiality and integrity of the optional biometric reference data during their transmission to the inspection system by semessaging. The Personalization Agent may use the same mechanism to authentithemselves with Personalization Agent Private Key and to get write and read action to the logical MRTD and TSF data. Extended Inspection System (EIS) A role of a terminal as part of an inspection system which is in addition to Eliminate part of the Extended Access to the optional biometric reference data and supports the terminals part of the Extended Access to the optional biometric reference data and supports the terminals part of the Extended Access to the optional biometric reference data and supports the terminals part of the Extended Access to the optional biometric reference data and supports the terminals part of the Extended Access to the optional biometric reference data and supports the terminals part of the Extended Access to the optional biometric reference data and supports the terminals part of the Extended Access to the optional biometric reference data and supports the terminals part of the Extended Access to the optional biometric reference data and supports the terminals part of the Extended Access to the optional biometric reference data and supports the terminals part of the Extended Access to the optional biometric reference data	uent on's ip (i) onal ence etric cure cate cess asic onal
between the MRTD's chip and the inspection system to gain the data on the MR chip. Enrolment The process of collecting biometric samples from a person and the subseq preparation and storage of biometric reference templates representing that persidentity. [ICAO_9303] Extended Access Control (EAC) Security mechanism identified in [ICAO_9303] by which means the MRTD's che verifies the authentication of the inspection systems authorized to read the option biometric reference data, (ii) controls the access to the optional biometric reference data and (iii) protects the confidentiality and integrity of the optional biometric reference data during their transmission to the inspection system by se messaging. The Personalization Agent may use the same mechanism to authentithemselves with Personalization Agent Private Key and to get write and read action to the logical MRTD and TSF data. Extended Inspection System (EIS) A role of a terminal as part of an inspection system which is in addition to Elimpection System authorized by the issuing State or Organization to read the option biometric reference data and supports the terminals part of the Extended Access	uent on's ip (i) onal ence etric cure cate cess asic onal
Chip. Enrolment The process of collecting biometric samples from a person and the subseq preparation and storage of biometric reference templates representing that persidentity. [ICAO_9303] Extended Access Control (EAC) Security mechanism identified in [ICAO_9303] by which means the MRTD's cheverifies the authentication of the inspection systems authorized to read the option biometric reference data, (ii) controls the access to the optional biometric reference data and (iii) protects the confidentiality and integrity of the optional biometric reference data during their transmission to the inspection system by semessaging. The Personalization Agent may use the same mechanism to authention themselves with Personalization Agent Private Key and to get write and read action to the logical MRTD and TSF data. Extended Inspection System (EIS) A role of a terminal as part of an inspection system which is in addition to Enspection System authorized by the issuing State or Organization to read the option biometric reference data and supports the terminals part of the Extended Access Control (EAC) Security mechanism identified in [ICAO_9303] by which means the MRTD's chevers identified in [ICAO_9303] by which means the MRTD's chevers identified in [ICAO_9303] by which means the MRTD's chevers identified in [ICAO_9303] by which means the MRTD's chevers identified in [ICAO_9303] by which means the MRTD's chevers identified in [ICAO_9303] by which means the MRTD's chevers identified in [ICAO_9303] by which means the MRTD's chevers identified in [ICAO_9303] by which means the MRTD's chevers identified in [ICAO_9303] by which means the MRTD's chevers identified in [ICAO_9303] by which means the MRTD's chevers identified in [ICAO_9303] by which means the MRTD's chevers identified in [ICAO_9303] by which means the MRTD's chevers identified in [ICAO_9303] by which means the MRTD's chevers identified in [ICAO_9303] by which means the MRTD's chevers identified in [ICAO_9303] by which means the MRTD's chevers identified in [uent on's ip (i) onal ence etric cure cate cess asic onal
Extended Access Control (EAC) Extended Access Control (EAC) Extended Inspection System (EIS) The process of collecting biometric samples from a person and the subseq preparation and storage of biometric reference templates representing that personal identity. [ICAO_9303] Extended Access Control (EAC) Security mechanism identified in [ICAO_9303] by which means the MRTD's chough verifies the authentication of the inspection systems authorized to read the optional biometric reference data and (iii) protects the confidentiality and integrity of the optional biometric reference data during their transmission to the inspection system by semessaging. The Personalization Agent may use the same mechanism to authentication to the logical MRTD and TSF data. Extended Inspection System (EIS) A role of a terminal as part of an inspection system which is in addition to Ending their transmission to the inspection system which is in addition to Ending their transmission to the inspection system which is in addition to the logical MRTD and TSF data. Extended Inspection System (EIS)	p (i) onal ence etric cure cate cess
preparation and storage of biometric reference templates representing that persidentity. [ICAO_9303] Extended Access Control (EAC) Security mechanism identified in [ICAO_9303] by which means the MRTD's cheverifies the authentication of the inspection systems authorized to read the optional biometric reference data, (ii) controls the access to the optional biometric reference data and (iii) protects the confidentiality and integrity of the optional biometric reference data during their transmission to the inspection system by semessaging. The Personalization Agent may use the same mechanism to authentithemselves with Personalization Agent Private Key and to get write and read action to the logical MRTD and TSF data. Extended Inspection System (EIS) A role of a terminal as part of an inspection system which is in addition to Eliminate Inspection System authorized by the issuing State or Organization to read the option biometric reference data and supports the terminals part of the Extended Acceptable Acceptable and the province of the inspection of the inspection in the province of the inspection is in addition to Eliminate in the province of the inspection in the province of the inspection is in addition to Eliminate in the province of the inspection is in addition to Eliminate in the province of the inspection is in addition to Eliminate in the province of the inspection is in addition to Eliminate in the province of the inspection is in addition to Eliminate in the province of the inspection is in addition to Eliminate in the province of the inspection is in addition to Eliminate in the province of the inspection is in addition to Eliminate in the province of the inspection is in addition to Eliminate in the province of the inspection is in addition to Eliminate in the province of the inspection is in addition to Eliminate in the province of the inspection is in addition to Eliminate in the province of the inspection is in the province of the inspection in the province of the inspection is in the province	p (i) onal ence etric cure cate cess
Extended Access Control (EAC) Security mechanism identified in [ICAO_9303] by which means the MRTD's che verifies the authentication of the inspection systems authorized to read the optional biometric reference data and (iii) protects the confidentiality and integrity of the optional biometric reference data during their transmission to the inspection system by se messaging. The Personalization Agent may use the same mechanism to authentithemselves with Personalization Agent Private Key and to get write and read action to the logical MRTD and TSF data. Extended Inspection System (EIS) A role of a terminal as part of an inspection system which is in addition to E Inspection System authorized by the issuing State or Organization to read the option biometric reference data and supports the terminals part of the Extended Acceptable Control Con	ip (i) onal ence etric cure cate cess asic onal
Extended Access Control (EAC) Security mechanism identified in [ICAO_9303] by which means the MRTD's che verifies the authentication of the inspection systems authorized to read the option biometric reference data, (ii) controls the access to the optional biometric reference data and (iii) protects the confidentiality and integrity of the optional biometric reference data during their transmission to the inspection system by se messaging. The Personalization Agent may use the same mechanism to authention the Inspection System and TSF data. Extended Inspection System (EIS) A role of a terminal as part of an inspection system which is in addition to E Inspection System authorized by the issuing State or Organization to read the option biometric reference data and supports the terminals part of the Extended Acceptable Control Inspection System authorized by the issuing State or Organization to read the option of the Extended Acceptable Control Inspection System authorized by the issuing State or Organization to read the option of the Extended Acceptable Control Inspection System authorized by the issuing State or Organization to read the option of the Extended Acceptable Control Inspection System authorized by the issuing State or Organization to read the option of the Extended Acceptable Control Inspection System authorized by the issuing State or Organization to read the option of the Extended Acceptable Control Inspection System authorized by the issuing State or Organization of the Extended Acceptable Control Inspection System authorized System Sy	onal ence etric cure cate cess
Control (EAC) verifies the authentication of the inspection systems authorized to read the option biometric reference data, (ii) controls the access to the optional biometric reference data and (iii) protects the confidentiality and integrity of the optional biometric reference data during their transmission to the inspection system by se messaging. The Personalization Agent may use the same mechanism to authention themselves with Personalization Agent Private Key and to get write and read action to the logical MRTD and TSF data. Extended Inspection System (EIS) A role of a terminal as part of an inspection system which is in addition to E Inspection System authorized by the issuing State or Organization to read the option biometric reference data and supports the terminals part of the Extended Acceptable Control of the Extended Acceptable Control of the Inspection System authorized by the issuing State or Organization to read the option of the Extended Acceptable Control of the Extended Acceptable Control of the Inspection System authorized by the issuing State or Organization to read the option of the Extended Acceptable Control of the Inspection System authorized by the issuing State or Organization to read the option of the Inspection System authorized by the issuing State or Organization to read the option of the Inspection System authorized by the issuing State or Organization to read the option of the Inspection System authorized by the issuing State or Organization of the Inspection System S	onal ence etric cure cate cess
biometric reference data, (ii) controls the access to the optional biometric reference data and (iii) protects the confidentiality and integrity of the optional biometric reference data during their transmission to the inspection system by se messaging. The Personalization Agent may use the same mechanism to authention themselves with Personalization Agent Private Key and to get write and read action to the logical MRTD and TSF data. Extended Inspection System (EIS) A role of a terminal as part of an inspection system which is in addition to E Inspection System authorized by the issuing State or Organization to read the option biometric reference data and supports the terminals part of the Extended Acceptable Control of the Extended Control of the Extended Acceptable Control of the Extended Acceptable Control of the Extended Control of the Ext	ence etric cure cate cess asic onal
data and (iii) protects the confidentiality and integrity of the optional biom reference data during their transmission to the inspection system by se messaging. The Personalization Agent may use the same mechanism to authentithemselves with Personalization Agent Private Key and to get write and read act to the logical MRTD and TSF data. Extended Inspection System (EIS) A role of a terminal as part of an inspection system which is in addition to E Inspection System authorized by the issuing State or Organization to read the option biometric reference data and supports the terminals part of the Extended Activities.	etric cure cate cess asic onal
reference data during their transmission to the inspection system by se messaging. The Personalization Agent may use the same mechanism to authenti themselves with Personalization Agent Private Key and to get write and read act to the logical MRTD and TSF data. Extended Inspection System (EIS) A role of a terminal as part of an inspection system which is in addition to E Inspection System authorized by the issuing State or Organization to read the option biometric reference data and supports the terminals part of the Extended Action 1.	cure cate cess asic onal
messaging. The Personalization Agent may use the same mechanism to authenti themselves with Personalization Agent Private Key and to get write and read act to the logical MRTD and TSF data. Extended Inspection System (EIS) A role of a terminal as part of an inspection system which is in addition to E Inspection System authorized by the issuing State or Organization to read the opti biometric reference data and supports the terminals part of the Extended Activities.	cate cess asic onal
themselves with Personalization Agent Private Key and to get write and read act to the logical MRTD and TSF data. Extended Inspection System (EIS) A role of a terminal as part of an inspection system which is in addition to E Inspection System authorized by the issuing State or Organization to read the option biometric reference data and supports the terminals part of the Extended Active Terminals (Control of the Extended Active Terminals (Cont	asic onal
to the logical MRTD and TSF data. Extended Inspection System (EIS) A role of a terminal as part of an inspection system which is in addition to E Inspection System authorized by the issuing State or Organization to read the option biometric reference data and supports the terminals part of the Extended Action 1.	asic onal
Extended Inspection System (EIS) A role of a terminal as part of an inspection system which is in addition to E Inspection System authorized by the issuing State or Organization to read the option biometric reference data and supports the terminals part of the Extended Action 1.	onal
System (EIS) Inspection System authorized by the issuing State or Organization to read the opti biometric reference data and supports the terminals part of the Extended Ac	onal
biometric reference data and supports the terminals part of the Extended Ac	
	,033
Control Authentication Mechanism.	
Forgery Fraudulent alteration of any part of the genuine document, e.g. changes to	the
biographical data or the portrait. [ICAO_9303]	
General Inspection A Basic Inspection System which implements sensitively the Chip Authentica	ation
System Mechanism.	
Global Interoperability The capability of inspection systems (either manual or automated) in different St	ates
throughout the world to exchange data, to process data received from system	ıs in
other States, and to utilize that data in inspection operations in their respective States	ites.
Global interoperability is a major objective of the standardized specifications	
placement of both eye-readable and machine readable data in all MR	ΓDs.
[ICAO_9303]	
IC Dedicated Support That part of the IC Dedicated Software (refer to above) which provides functions	
Software TOE Delivery. The usage of parts of the IC Dedicated Software might be restricted.	d to
certain phases.	
IC Dedicated Test That part of the IC Dedicated Software (refer to above) which is used to test the	ГОЕ
Software before TOE Delivery but which does not provide any functionality thereafter.	
IC Identification Data The IC manufacturer writes a unique IC identifier to the chip to control the IC as M	
material during the IC manufacturing and the delivery process to the M	לוט
manufacturer (i.e MRTD packaging responsible).	
Impostor A person who applies for and obtains a document by assuming a false name	
identity, or a person who alters his or her physical appearance to represent himse herself as another person for the purpose of using that person's docum	
[ICAO_9303]	CIII.
Improperly document A person who travels, or attempts to travel with: (a) an expired travel document of	r an
person invalid visa; (b) a counterfeit, forged or altered travel document or visa; (c) some	
else's travel document or visa; or (d) no travel document or visa, if requ	
[ICAO_9303]	
Initialisation Process of writing Initialisation Data (see below) to the TOE (cf.2.2.3.2.2).	
Initialization Data Any data defined by the TOE Manufacturer and injected into the non-volatile mer	norv
by the Integrated Circuits manufacturer (Phase 2). These data are for instance up	
for traceability and for IC identification as MRTD's material (IC identification data	

 \rangle

123/130

IDEMIA Certification Secure Elements



Term	Definition
Inspection	The act of a State examining an MRTD presented to it by a traveler (the MRTD holder) and verifying its authenticity. [ICAO_9303]
Inspection System (IS)	A technical system used by the border control officer of the receiving State (i)
	examining an MRTD presented by the traveler and verifying its authenticity and (ii)
	verifying the traveler as MRTD holder.
Integrated Circuit (IC)	Electronic component(s) designed to perform processing and/or memory functions. The MRTD's chip is a integrated circuit.
Integrity	Ability to confirm the MRTD and its data elements on the MRTD's chip have not been
-3 7	altered from that created by the issuing State or Organization
Issuing Organization	Organization authorized to issue an official travel document (e.g. the United Nations
recurry organization	Organization, issuer of the Laissez-passer). [ICAO_9303]
Issuing State	The Country issuing the MRTD. [ICAO_9303]
Logical Data Structure	The collection of groupings of Data Elements stored in the optional capacity
(LDS)	expansion technology [ICAO_9303]. The capacity expansion technology used is the MRTD's chip.
Logical MRTD	Data of the MRTD holder stored according to the Logical Data Structure [ICAO_9303]
	as specified by ICAO on the contactless integrated circuit. It presents contactless
	readable data including (but not limited to)
	(1) personal data of the MRTD holder,
	(2) the digital Machine Readable Zone Data (digital MRZ data, EF.DG1),
	(3) the digitized portraits (EF.DG2),
	(4) the biometric reference data of finger(s) (EF.DG3) or iris image(s) (EF.DG4) or
	both and
	(5) the other data according to LDS (EF.DG5 to EF.DG16).
	(6) EF.COM and EF.SOD
Logical travel document	Data stored according to the Logical Data Structure as specified by ICAO in the
Logical travel document	contactless integrated circuit including (but not limited to)
	(1) data contained in the machine-readable zone (mandatory),
	(2) digitized photographic image (mandatory) and
	(3) fingerprint image(s) and/or iris image(s) (optional).
Machine Readable	Official document issued by a State or Organization which is used by the holder for
Travel Document (MRTD)	international travel (e.g. passport, visa, official document of identity) and which contains mandatory visual (eye readable) data and a separate mandatory data summary, intended for global use, reflecting essential data elements capable of being machine read. [ICAO_9303]
Machine Readable Visa	A visa or, where appropriate, an entry clearance (hereinafter collectively referred to
(MRV)	as visas) conforming to the specifications contained herein, formulated to improve facilitation and enhance security for the visa holder. Contains mandatory visual (eye readable) data and a separate mandatory data summary capable of being machine read. The MRV is normally a label which is attached to a visa page in a passport. [ICAO_9303]
Machine Readable	Fixed dimensional area located on the front of the MRTD or MRP Data Page or, in the
Zone (MRZ)	case of the TD1, the back of the MRTD, containing mandatory and optional data for
. ,	machine reading using OCR methods. [ICAO_9303]
Machine-verifiable	A unique physical personal identification feature (e.g. an iris pattern, fingerprint or
biometrics feature	facial characteristics) stored on a travel document in a form that can be read and
	verified by machine. [ICAO_9303]
MRTD application	Non-executable data defining the functionality of the operating system on the IC as
• •	the MRTD's chip. It includes
	- the file structure implementing the LDS [ICAO_9303],
	- the definition of the User Data, but does not include the User Data itself (i.e. content
	of EF.DG1 to EF.DG14, EF.DG 16, EF.COM and EF.SOD) and
	- the TSF Data including the definition the authentication data but except the
	authentication data itself.

 \rangle \rangle

124/130

IDEMIA Certification Secure Elements



Term	Definition
MRTD Basic Access	Mutual authentication protocol followed by secure messaging between the inspection
Control	system and the MRTD's chip based on MRZ information as key seed and access
	condition to data stored on MRTD's chip according to LDS.
MRTD holder	The rightful holder of the MRTD for whom the issuing State or Organization
	personalized the MRTD.
MRTD's Chip	A contactless integrated circuit chip complying with ISO/IEC 14443 and programmed
	according to the Logical Data Structure as specified by ICAOT, [ICAO], p. 14.
MRTD's chip	Software embedded in a MRTD's chip and not being developed by the IC Designer.
Embedded Software	The MRTD's chip Embedded Software is designed in Phase 1 and embedded into the
	MRTD's chip in Phase 2 of the TOE life-cycle.
Optional biometric	Data stored for biometric authentication of the MRTD holder in the MRTD's chip as (i)
reference data	encoded finger image(s) (EF.DG3) or (ii) encoded iris image(s) (EF.DG4) or (iii) both.
	Note that the European commission decided to use only finger print and not to use
	iris images as optional biometric reference data.
Passive authentication	(i) verification of the digital signature of the Document Security Object and (ii)
	comparing the hash values of the read LDS data fields with the hash values contained
	in the Document Security Object.
Personalization	The process by which the portrait, signature and biographical data are applied to the
	document. This may also include the optional biometric data collected during the
	"Enrolment" (cf. 2.2.3.2.3, Step 6).
Personalization Agent	The agent acting on the behalf of the issuing State or Organization to personalize the
3	MRTD for the holder by (i) establishing the identity the holder for the biographic data
	in the MRTD, (ii) enrolling the biometric reference data of the MRTD holder i.e. the
	portrait, the encoded finger image(s) or (ii) the encoded iris image(s) and (iii) writing
	these data on the physical and logical MRTD for the holder.
Personalization Agent	TSF data used for authentication proof and verification of the Personalization Agent.
Authentication	у
Information	
Personalization Agent	Symmetric cryptographic authentication key used (i) by the Personalization Agent to
Key	prove their identity and get access to the logical MRTD and (ii) by the MRTD's chip to
	verify the authentication attempt of a terminal as Personalization Agent according to
	the SFR FIA_UAU.4/BAC, FIA_UAU.5/BAC and FIA_UAU.6/BAC.
Physical travel	Travel document in form of paper, plastic and chip using secure printing to present
document	data including (but not limited to)
	(1) biographical data,
	(2) data of the machine-readable zone,
	(3) photographic image and
	(4) other data.
Pre-Personalisation	9.1.1 Process of writing Pre-Personalisation Data (see below) to the TOE
	including the creation of the MRTD Application (cf. 2.2.3.2.3, Step 5)
	(or ======, end of
Pre-personalization	Any data that is injected into the non-volatile memory of the TOE by the MRTD
Data	Manufacturer (i.e IC manufacturer) (Phase 2) for traceability of non-personalized
Data	MRTD's and/or to secure shipment within or between life cycle phases 2 and 3. It
	contains (but is not limited to) the Active Authentication Key Pair and the
	Personalization Agent Key Pair.
Pre-personalized	MRTD's chip equipped with an unique identifier and an unique asymmetric Active
MRTD's chip	Authentication Key Pair of the chip.
Primary Inspection	An inspection system that contains a terminal for the contactless communication with
System (PIS)	the MRTD's chip and does not implement the terminals part of the Basic Access
Gyalem (FIG)	Control Mechanism.
Random identifier	Random identifier used to establish a communication to the TOE in Phase 3 and 4
Natiouti luctilillei	
	preventing the unique identification of the MRTD and thus participates in the
Pagaining State	prevention of traceability. The Country to which the Traveler is applying for entry [ICAO 0303]
Receiving State	The Country to which the Traveler is applying for entry. [ICAO_9303]
	\

IDEMIA Certification Secure Elements

21/11/2023 | FQR 110 A0C0



Term	Definition
reference data	Data enrolled for a known identity and used by the verifier to check the verification data provided by an entity to prove this identity in an authentication attempt.
Secondary image	A repeat image of the holder's portrait reproduced elsewhere in the document by whatever means. [ICAO_9303]
Secure messaging in encrypted mode	Secure messaging using encryption and message authentication code according to ISO/IEC 7816-4
Skimming	Imitation of the inspection system to read the logical MRTD or parts of it via the contactless communication channel of the TOE without knowledge of the printed MRZ data.
Terminal Authorization	Intersection of the Certificate Holder Authorizations defined by the Inspection System Certificate, the Document Verifier Certificate and Country Verifying Certification Authority which shall be all valid for the Current Date.
Travel document	A passport or other official document of identity issued by a State or Organization, which may be used by the rightful holder for international travel. [ICAO_9303]
Traveler	Person presenting the MRTD to the inspection system and claiming the identity of the MRTD holder.
TSF data	Data created by and for the TOE, that might affect the operation of the TOE ([CC_1]).
Unpersonalized MRTD	The MRTD that contains the MRTD Chip holding only Initialization Data and Prepersonalization Data as delivered to the Personalisation Agent from the Manufacturer.
User data	Data created by and for the user, that does not affect the operation of the TSF ([CC_1]).
Verification	The process of comparing a submitted biometric sample against the biometric reference template of a single enrolee whose identity is being claimed, to determine whether it matches the enrolee's template.
Verification data	Data provided by an entity in an authentication attempt to prove their identity to the verifier. The verifier checks whether the verification data match the reference data known for the claimed identity.

| DEMIA Certification Secure Elements | 21/11/2023 | FQR 110 A0C0



9.2 Acronyms

Acronym	Term
BIS	Basic Inspection System
CC	Common Criteria
EF	Elementary File
EIS	Extended Inspection System
GIS	General Inspection System
ICCSN	Integrated Circuit Card Serial Number
ISK	Issuer Secret Key
MF	Master File
MSK	Manufacturer Secret Key
n.a.	Not applicable
OSP	Organizational Security Policy
PT	Personalization Terminal
SAR	Security Assurance Requirements
SFR	Security Functional Requirement
TOE	Target Of Evaluation
TSF	TOE Security Functions

21/11/2023 | FQR 110 A0C0

IDEMIA Certification Secure Elements



10 LITERATURE

_			_		
(,,	m	mn	nſ	`rıt	eria

[CC_1]	Common Criteria for Information Technology Security Evaluation, Part 1: Introduction and General Model; CCMB-2012-09-001, Version 3.1, Revision 5, April 2017
[CC_2]	Common Criteria for Information Technology Security Evaluation, Part 2: Security Functional Components; CCMB-2012-09-002, Version 3.1, Revision 5, April 2017
[CC_3]	Common Criteria for Information Technology Security Evaluation, Part 3: Security Assurance Requirements; CCMB-2012-09-003, Version 3.1, Revision 5, April 2017
[CC_EM]	Common Methodology for Information Technology Security Evaluation, Evaluation Methodology; CCMB-2012-09-004, Version 3.1, Revision 5, April 2017

Protection Profiles

[PP_IC]	Security IC Platform Protection Profile with Augmented Packages, Version 1.0; registered and certified by BSI (Bundesamt für Sicherheit in der Informationstechnik) under the reference BSI-PP-0084-2014
[PP_BAC]	Machine readable travel documents with "ICAO Application", Basic Access control – BSI-PP-0055 v1.10 25^{th} march 2009
[PP_EAC]	Common Criteria Protection Profile Machine Readable Travel Document with "ICAO Application", Extended Access Control, BSI-PP-0056, Version 1.10, 25 th March 2009
[PP_EACwPACE]	Common Criteria Protection Profile Machine Readable Travel Document with "ICAO Application", Extended Application Control with PACE (EAC PP), BSI-CC-PP-0056-V2-2012-MA-02, Version 1.3.2, 5 th December 2012
[PP_0090]	Machine Readable Electronic Documents – Optionales Nachladen (Optional Post-Emission Updates) [MR.ED-ON-PP], BSI-CC-PP-0090-2016, Version 0.9.2, August 18 th , 2016.
[PP_0087]	Common Criteria Protection ProfileMachine-Readable Electronic Documents based on BSI TR-03110 for Official Use [MR.ED-PP], Version 2.0.3, July 18 th , 2016, BSI-CC-PP-0087-V2-2016-MA-01

ANSSI

[JIL_SRCL] Joint Interpretation Library – Security requirements for post-delivery code loading – Version 1.0, February 2016

[ANSSI-PG- Guide des mécanismes cryptographiques : Règles et recommandations concernant le choix et le dimensionnement des mécanismes cryptographiques. ANSSI, Version 2.04, 2020-01-01

IC

[IC_CERT] ANSSI-CC-2023_37

IDEMIA Certification Secure Elements



Public Security Target SCR404U version B Reference SEC222

ICAO	
[ICAO_9303]	ICAO Doc 9303, Machine Readable Travel Documents, Eighth Edition, 2021 – Part 11: Security Mechanisms for MRTDs
[ICAO_9303_10]	ICAO Doc 9303, Machine Readable Travel Documents, Eighth Edition, 2021 – Part 10: Part 10: Logical Data Structure (LDS) for Storage of Biometrics and Other Data in the Contactless Integrated Circuit (IC)
[ICAO_9303_12]	ICAO Doc 9303, Machine Readable Travel Documents, Eighth Edition, 2021 – Part 12: Part 12: Public Key Infrastructure for MRTDs
[ICAO]	INTERNATIONAL CIVIL AVIATION ORGANIZATION FACILITATION (FAL) DIVISION, twelfth session (Cairo, Egypt, 22 March – 1 April 2004)
ISO	
[ISO_9797_1]	ISO/IEC 9797-1 Information technology – Security techniques – Message Authentication codes (MACs) – part 1: Mechanisms using a block cipher, Second edition 2011-03-01
[ISO_15946]	Information technology - Security techniques - Cryptographic techniques based on elliptic curves
[ISO_9796_2]	ISO/IEC 9796-2:2010 Information technology — Security techniques — Digital signature schemes giving message recovery — Part 2: Integer factorization based mechanisms
IDEMIA	
[ALC_KM]	Key management for Flash code, I CRD13 2 CRD 512
[ALC_SCT]	ID division: sensitive code transfer, I/R&D/2/SQA 515
[ALC_STM]	Secure transfer of masks, I CRD13 2 CRD 507
Other	
[TR_03110]	Technical Guideline Advanced Security Mechanisms for Machine Readable Travel Documents – Extended Access Control (EAC), Version 1.11, TR-03110, Bundesamt für Sicherheit in der Informationstechnik (BSI)
[TR_03111]	BSI: Technical Guideline TR-03111: Elliptic Curve Cryptography, Version 2.0, 2012
[FIPS_180_2]	FIPS 180-2, Federal Information Processing Standards Publication (FIPS PUB) 180-2, Secure Hash Standard, August 2002
[FIPS_46_3]	FIPS 46-3, Federal Information Processing Standards Publication (FIPS PUB) 46-3, Data Encryption Standard (DES), 1999 October 25
[FIPS_186_5]	FIPS 186-5, Federal Information Processing Standards Publication (FIPS PUB) 186-5, Digital Signature Standard (DSS), Feb 2023
4 · · ·	

IDEMIA Certification Secure Elements

† The version of this document can be found in [IC_CERT].

[IC_ST]4

21/11/2023 | FQR 110 A0C0



[FIPS_197]	FIPS 197, Federal Information Processing Standards Publication (FIPS PUB 197), Advanced Encryption Standard (AES)
[NIST_800_38B]	NIST Special Publication 800-38B: 2005, Recommendation for Block Cipher Modes of Operation: The CMAC Mode for Authentication, May 2005
[GPC_SPE_034]	GlobalPlatform – Card Specification – Version 2.2.1 – Public Release, January 2011
[SP800-90A]	NIST SP 800-90 - Recommendation for Random Number Generation Using Deterministic Random Bit Generators (Revised)

130/130 21/11/2023 | FQR 110 A0C0

IDEMIA Certification Secure Elements