NXP JCOP 6.2 on SN220 Secure Element

Security Target Lite

Rev. 1.8 — 24 November 2022 NSCIB-CC-0428888 Product evaluation document PUBLIC

Document information

Information	Content
Keywords	Common Criteria, Security Target, NXP JCOP 6.2 on SN220 Secure Element
Abstract	This document contains information to fulfill the requirements of the Common Criteria component ASE (Security Target) for the Evaluation of the NXP JCOP 6.2 on SN220 Secure Element developed and provided by NXP Semiconductors, Business Unit Security and Connectivity, according to the Common Criteria for Information Technology Security Evaluation Version 3.1 at EAL5 augmented.



Revision History

Rev.	Date	Description	
1.0	2021-09-21	First Release.	
1.1	2022-03-03	Add Configuration R1.02.1	
Recertifica	Recertification Iterations of Security Target, adding Confirg R2.01.1 and switching to Java Card PP v3.1		
1.7	2022-11-08	Align with ST release v1.7	
1.8	2022-11-24	Align with ST Release v1.8	

1 ST Introduction (ASE_INT)

1.1 ST Reference and TOE Reference

Table 1. ST Reference and TOE Reference

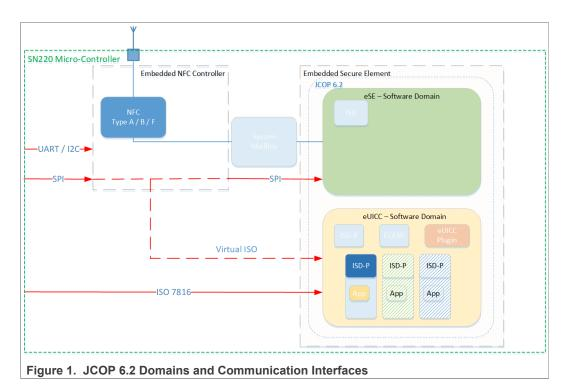
ST Title	JCOP 6.2 on SN220 Secure Element Security Target Lite
ST version	Revision 1.8
TOE version	R1.01.1, R1.02.1, R1.02.1-1 R2.01.1
Product Type	Secure Element and Software Stack
TOE name	NXP JCOP 6.2 on SN220 Secure Element
CC Version	Common Criteria for Information Technology Security Evaluation Version 3.1, Revision 5, April 2017 (Part 1 [1], Part 2 [2] and Part 3 [3])

1.2 TOE Overview

1.2.1 TOE Type

The TOE type is software deployed on a certified hardware platform (including hardware, firmware and crypto library), called the **micro-controller**. The TOE **software stack**, JCOP 6.2, is a patchable Java Card with GP functionality. It can be used to load, install, instantiate and execute off-card verified Java Card applets.

The **software stack** creates 2 separate domains, see Figure 1, to provide a converged product consisting of a familiar Java Card Secure Element domain (eSE) and an eUICC domain providing eUICC functionality in accordance with the GSMA Specification [43] and external ISO-7816 connectivity. The eUICC domain at the platform level is underpinned by the same Java Card and Global Platform technology as the eSE domain, but is dedicated to the eUICC application.



The eSE domain is externally accessible via SPI or by the System mailbox, which is connected to an Integrated NFC controller supporting Type A,B and F contactless communications. The dedicated eUICC Domain is directly accessible by the ISO-7816 interface.

The eUICC part is a UICC embedded in a consumer device and may be in a removable form factor or otherwise. It connects to a given mobile network, by means of its currently enabled MNO profile.

The TOE domains and communication interfaces are depicted in <u>Figure 1</u> and the constituent software components are described in more detail in <u>Section 1.3</u>.

Note: care should be taken to discern the concept of eSE and eUICC domains which are notional concepts to distinguish the eUICC application, accessible by ISO-7816 communications channels, from the familiar Java Card Open platform, accessible via the system mailbox and NFC controller or SPI Interfaces. The use of the term domain in this context is distinct from the definition of domain as per GlobalPlatform [29], which are instantiated and found within the notional domains, such as the ISD in the eSE Domain.

The NFC controller and system mailbox are not within the scope of the evaluation.

Both of the Domains, eSE and eUICC, are running on the Embedded Secure Element cpu of the micro-controller.

The main interface to the eSE domain is provided by the System Mailbox, which is connected to an embedded NFC Controller. All eSE communications must support HCl protocol. The integrated NFC controller provides up to 4 gates for external users to communicate with the TOE supporting Card Emulation Mode Type A, Type B and Type F as well as a wired Interface using APDUCard Gate.

The TOE also supports SPI communication directly with the eSE domain and ISO 7816 communication directly with the eUICC domain.

Security Target Lite

1.2.1.1 TOE Configurations

The SN220 certification includes the Hardware IC platform, IC dedicated firmware and Crypto library, and is certified in 2 different configurations, C13 and C37. See Section Section 1.3.2.

Table 2. SN220 configurations

Secure Element	Configuration	Alternative name
SN220	B0.1 C13	SN220.C13
SN220	B0.1 C37	SN220.C37

Product Versions are defined by a combination of the Hardware variant and the Software revision, this is detailed in the table below, which defines all of the versions in scope of this certification.:

Table 3. Product configurations

Version	JCOP 6.2 Revision	SN220 Config	eUICC Plugin	Patch ID
V1	R1.01.1	C13	1.6.016	00
V2	R1.02.1	C13	1.6.019	00
V2-1	R1.02.1-1	C13	1.6.019	01.00
V3	R2.01.1	C37	n/a	00

1.2.2 TOE usage and major features

The usage of the TOE is focused on security critical applications in small form factors. One main usage scenario is the use in mobile phones, which can use the TOE to enable mobile payment or mobile ticketing with the phone based on the security of the TOE.

The TOE provides a variety of security features. The hardware of the Micro Controller already protects against physical attacks by applying various sensors to detect manipulations and by processing data in ways which protect against leakage of data by side channel analysis. With the software stack the TOE provides many cryptographic primitives for encryption, decryption, signature generation, signature verification, key generation, secure management of PINs and secure storage of confidential data (e.g. keys, PINs). Also the software stack implements several countermeasures to protect the TOE against attacks.

TOE features are cumulatively developed from the previous version:

1.2.2.1 R1.01.1 Features

- Cryptographic algorithms and functionality:
 - 3DES for en-/decryption (CBC and ECB) and MAC generation and verification (2-key 3DES, 3-key 3DES, Retail-MAC, CMAC and CBC-MAC).
 - AES (Advanced Encryption Standard) for en-/decryption (GCM, CBC and ECB) and MAC generation and verification (CMAC, CBC-MAC).
 - RSA and RSA CRT for en-/decryption and signature generation and verification.
 - RSA and RSA CRT key generation.
 - SHA-1, SHA-224, SHA-256, SHA-384, SHA-512 hash algorithm.
 - Secure SHA-1, Secure SHA-224, Secure SHA-256, Secure SHA-384, Secure SHA-512 hash algorithm.
 - HMAC
 - ECC over GF(p) for signature generation and verification (ECDSA).
 - ECC over GF(p) key generation for key agreement.
 - Random number generation according to class DRG.3 of AIS 20 [49]
- · Java Card functionality:
 - Executing Java Card bytecodes.
 - Managing memory allocation of code and data of applets.
 - Enforcing access rules between applets and the JCRE.
 - Mapping of Java method calls to native implementations of e.g. cryptographic operation.
 - Garbage Collection fully implemented with complete memory reclamation including compactification.
 - Support for Extended Length APDUs.
 - Persistent Memory Management and Transaction Mechanism.
- GlobalPlatform Card Specification functionality including Amendments A,B,C,D,E,F,H and I and is compliant with the Common Implementation Configuration.
 - Loading of Java Card packages.
 - Instantiating applet instances.
 - Java package deletion.
 - Java applet instance deletion.
 - Creating Supplementary Security Domains.
 - Associating applets to Security Domains.
 - Installation of keys.
 - Verification of signatures of signed applets.
 - CVM Management (Global PIN) fully implemented.
 - Secure Channel Protocol is supported.
 - Delegated Management, DAP (RSA 1024 and ECC 256).
 - Compliance to Secure Element configuration.
- GSMA 'Remote SIM Provisioning Architecture for consumer Devices', version 2.2.1
 [41] and v2.2.2
 [42]
- Cryptographic Service Provider features, [46]
- NXP Proprietary Functionality:
 - Felica functionality accessible via Applets using the Felica API no security functionality is claimed for this functionality.
 - Config Applet: JCOP OS includes a Config Applet that can be used for configuration of the TOE.

ST-JCOP62-01

6 / 126

- OS Update Component: Proprietary functionality that can update JCOP OS or UpdaterOS.
- Restricted Mode: In Restricted Mode only very limited functionality of the TOE is available such as, e.g.: reading logging information or resetting the Attack Counter.
- Error Detection Code (EDC) API.

1.2.2.2 R1.02.1

The Release includes an updated eUICC Plugin to version 1.6.019.

1.2.2.3 R1.02.1-1

An MNO specific patch for eUICC is made available

1.2.2.4 R2 Features

R2.01.1 is deployed on an updated revision of the Hardware B0.1 (SN220.C37).

The RSP compliance is updated to version 2.2.2 [42] and the Java Card API is updated to fully support Javacard version 3.1 [26], [28] and [27]

Array Views, API Extensibility and Static Resources are introduced as mandatory features in version 3.1 of Java Card Specifications and are therefore built into R2.01.1 as well as a subset of the optional Augmentation packages identified in the Java Card PP [6]

- SensitiveResult
- · Monotonic Counters
- · Cryptographic Certificate Management
- · Key Derivation Functions
- System Time

The Security Objectives and SFRs for these listed features are applicable only to R2.x

1.2.3 TOE components

The JCOP 6.2 **software stack** can be further split several components. These are illustrated for R1.x products in <u>Figure 2</u> whilst <u>Figure 3</u> illustrates the internal impact of the removal of the eUICC plugin support for direct integration in R2.x, with no effect on the provided external interfaces.

1.2.3.1 JCOP 6.2 R1.x Interfaces

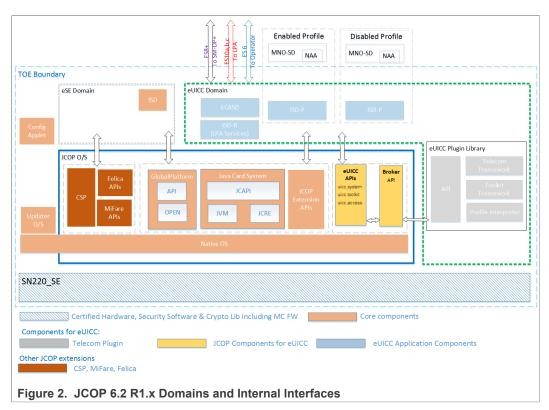
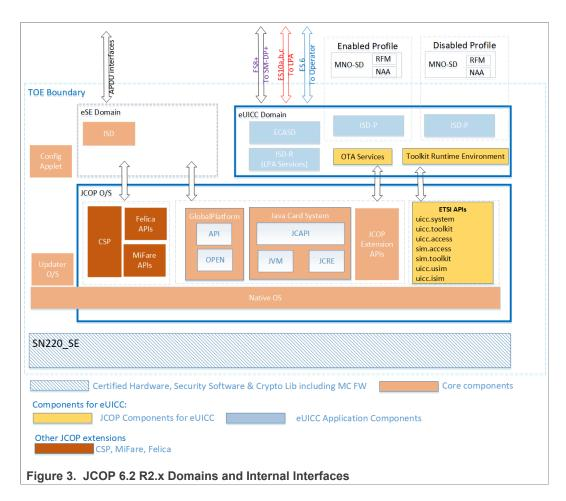


Figure 2 shows the components of the JCOP 6.2 R1.x O/S including the extension APIs for MiFare, Felica, eUICC and CSP. It also shows the Config Applet which has special privileges and is used to personalise and configure the TOE. The eUICC APIs provide access to NXP proprietary functions and a broker API which forwards eSIM/SIM/UICC/ISIM commands to an eUICC plugin library.

1.2.3.2 JCOP 6.2 R2.x Interfaces

JCOP 6.2 R2.x fully integrates the eUICC functionality, removing the overhead of the broker layer and tying the eUICC functionality directly to the JCOP Release version, which differs from R1, where an independent, uniquely identifiable Plugin was able to be replaced without affecting the JCOP PID. This is shown in Figure 3.



1.2.3.3 JCOP component

The base of the product is composed of:

- Firmware for booting and low level functionality of the Secure Element, called MC FW included in the hardware certification.
- Software for implementing cryptographic operations on the Secure Element, called Security Software included in the hardware certification.
- Software for implementing the JCOP OS:
 - Software that implements low level functionality, called Native OS.
 - Software that implements the Java Card Virtual Machine, called JCVM
 - Software that implements the Java Card Runtime Environment, called JCRE
 - Software that implements the Java Card Application Programming Interface, called JCAPI.
 - Software for implementing content management according to GlobalPlatform Card Specification, called GP.
 - Software that implements a proprietary programming interface, called Extension API.
 - Software that handles personalization and configuration, called Config Applet.
 - Software that implements the API and functionality for MiFare no security claims are made on MiFare.
 - Software that implements the API and functionality for Felica no security claims are made on Felica.

ST-JCOP62-01

All information provided in this document is subject to legal disclaimers.

- Software that implements NXP Proprietary API for eUICC implementations, called eUICC API.
- Other APIs (e.g. OSCCA, UAI) for wich no security claims are made.
- Software to update the JCOP OS or UpdaterOS, called OS Update Component.

1.2.3.4 eUICC component

The eUICC component implements the GSMA RSP architecture following [41] and [42] specifications.

Table 4. JCOP RSP Version Compliance

JCOP 6.2 Release	RSP Specification
R1.01.1	v2.2.1 [41]
R1.02.1	v2.2.1 [41]
R2.01.1	v2.2.2 [42]

It is composed of:

- The Application Layer: privileged applications, such as Security Domains, providing the remote provisioning and administration functionality the notion of Security Domain follows the definition given by [35]
 - An ISD-R, including LPA Services, providing life-cycle management of profiles;
 - ECASD providing secure storage of credentials and security functions for key establishment and eUICC authentication;
 - ISD-P security domains, each one hosting a unique profile.
- The Platform Layer: a set of functions providing support to the Application Layer:
 - A Telecom Framework providing network authentication algorithms;
 - A Profile Package Interpreter translating Profile Package data into an installed Profile;
 - And a Profile Policy Enabler which comprises Profile Policy verification and enforcement functions.
- Software that allows forwarding of SIM/UICC/USIM/ISIM API calls to a Plugin component, called Broker API (JCOP 6.2 R1 specific).

JCOP 6.2 R2.x fully integrates the functionality provided via a software plugin component in R1.x. This reduces the overhead of the socket but removes the unique identification of the plugin component.

1.2.3.5 CSP component

The CSP JavaCard extension implements a Cryptographic Service Provider (CSP) following [46] specifications.

1.2.3.6 TOE Java packages

1.2.3.6.1 External APIs

The TOE presents the following API versions with Global Scope (G) or restricted to one or other of the available Domains (eSE or eUICC).

Table 5. Java Card External APIs

Package	Scope	R1 Version	R2 version
api-broker	G	1.0	1.0
api-bsi-csp	eSE	0.2	0.2
api-crs-datastore	eSE	1.1	1.1
api-cupmobile-commerce	eSE	1.0	1.0
api-factory-reset-application	eSE	1.3	1.3
api-felica	eSE	1.3	1.3
api-globalplatform	G	1.6	1.7
api-globalplatform-contactless	G	1.3	1.3
api-globalplatform-upgrade	G	1.1	1.1
api-javacard	G	3.0.5u1R1	3.1.0u3
api-loader-service	G	2.0	2.0
api-mifare4mobile	eSE	2.1	2.1
api-mtps	eSE	1.0	1.0
api-sim-ts143019	eUICC	05.06.00p	05.06.00p
api-uicc-hci-ts102705	eUICC	11.00.00p0	13.00.00p0
api-uicc-isim-ts131133	eUICC	14.00.00p0	14.00.00p0
api-uicc-ts102241	eUICC	13.00.00p0 R1	16.02.00p0
api-uicc-usim-ts131130	eUICC	15.03.00p0	15.03.00p0
api-visa-broker	eSE	1.0	1.0

1.2.3.6.2 Java packages

The core package versions and scope are detailed below.

Table 6. Java Package Versions

Package	Scope	R1 Version	R2 version
com.felicanetworks.javacard.crypto.twopassauth	eSE	1.0	1.0
com.nxp.id.jcop.globalplatform	G	2.2	2.2
com.nxp.id.jcopx.accelerator	G	1.4	1.4
com.nxp.id.jcopx.authority	G	1.4	1.4
com.nxp.id.jcopx.blob	eUICC	6.0	removed
com.nxp.id.jcopx.egovaccelerators	G	1.1	1.1
com.nxp.id.jcopx.iar	G	1.0	1.0
com.nxp.id.jcopx.m4mext	G	1.0	1.0
com.nxp.id.jcopx.math	G	1.1	1.1
com.nxp.id.jcopx.mifare.mifaredesfire	eSE	2.0	2.0
com.nxp.id.jcopx.mifare.mifareplus	eSE	2.0	2.0
com.nxp.id.jcopx.oscca	G	1.9	1.9

ST-JCOP62-01

All information provided in this document is subject to legal disclaimers.

Table 6. Java Package Versions...continued

ıaı	ble 6. Java Package versionscontinued			
Pa	ackage	Scope	R1 Version	R2 version
со	m.nxp.id.jcopx.security	G	1.28	1.28
со	m.nxp.id.jcopx.strongbox	G	n/a	1.0
со	m.nxp.id.jcopx.uicc.auth	eUICC	6.0	removed
со	m.nxp.id.jcopx.uicc.globalplatform	eUICC	6.0	removed
со	m.nxp.id.jcopx.uicc.interfacebroker	eUICC	6.0	removed
со	m.nxp.id.jcopx.uicc.interfacebroker.sim	eUICC	6.0	removed
со	m.nxp.id.jcopx.uicc.interfacebroker.uicc	eUICC	6.0	removed
со	m.nxp.id.jcopx.uicc.system	eUICC	6.0	removed
со	m.nxp.id.jcopx.uicc.toolkit	eUICC	6.0	removed
со	m.nxp.id.jcopx.util	G	1.24	1.26
со	m.sec.mobile.fra	eSE	1.3	1.3
со	m.sony.javacard.crypto	eSE	1.2	1.2
со	m.sony.javacard.crypto.a4	eSE	1.0	1.0
со	m.sony.javacard.crypto.a5	eSE	1.0	1.0
со	m.sony.javacard.crypto.a6	eSE	1.0	1.0
со	m.sony.javacard.crypto.advance	eSE	1.0	1.0
со	m.sony.javacard.crypto.advance.e3	eSE	1.0	1.0
со	m.sony.javacard.crypto.advance.e4	eSE	1.0	1.0
de	e.bsi.csp	eSE	0.2	0.2
jaν	va.io	G	1.0	1.0
jaν	va.lang	G	1.0	1.0
jaν	vacard.framework	G	1.6	1.8
jaν	vacard.security	G	1.6	1.7
jaν	vacardx.apdu	G	1.0	1.0
jaν	vacardx.crypto	G	1.6	1.7
jaν	vacardx.framework.util.intx	G	1.0	1.1
jaν	vacardx.security	G	1.0	1.0
org	g.globalplatform	G	1.6	1.7
org	g.globalplatform.contactless	G	1.3	1.3
or	g.globalplatform.upgrade	G	1.1	1.1
or	g.mifare4mobile.hostinterface	eSE	2.1	2.1
org	g.mifare4mobile.parser	eSE	1.0	1.0
or	g.mifare4mobile.userverifier	eSE	1.0	1.0
or	g.mifare4mobile.walletInterface	eSE	2.1	2.1
sir	m.access	eUICC	2.2	2.2
sir	m.toolkit	eUICC	2.6	2.6
uic	cc.access	eUICC	1.2	1.2

Table 6. Java Package Versions...continued

Package	Scope	R1 Version	R2 version
uicc.access.bertlvfile	eUICC	1.0	1.0
uicc.access.fileadministration	eUICC	1.0	1.0
uicc.hci.framework	eUICC	1.2	1.3
uicc.hci.services.cardemulation	eUICC	1.0	1.0
uicc.hci.services.cltobserver	eUICC	n/a	1.0
uicc.hci.services.connectivity	eUICC	1.0	1.0
uicc.hci.services.readermode	eUICC	1.0	1.1
uicc.isim.access	eUICC	1.1	1.1
uicc.services.highupdatearray	eUICC	1.0	1.0
uicc.system	eUICC	1.1	1.2
uicc.toolkit	eUICC	1.10	1.12
uicc.usim.access	eUICC	1.4	1.4
uicc.usim.geolocation	eUICC	2.0	2.0
uicc.usim.suci	eUICC	1.0	1.0
uicc.usim.toolkit	eUICC	1.9	1.9

Additional packages related to the R2 features are listed below

Table 7. Optional Augmentation Java Packages for R2

Package	Scope	R2 version
javacardx.framework.time	G	1.0
javacardx.security.cert	G	1.0
javacardx.security.derivation	G	1.0
javacardx.security.util	G	1.0

1.2.4 Non-TOE Hardware/Software/Firmware

Three groups of users shall be distinguished here.

- The first group is the end-users group, which uses the TOE with one or more loaded applets in the final form factor as an embedded Secure Element. These users only require a communication device to be able to communicate with the TOE. The eSE domain of the TOE communicates via the Secure Mail Box, which is connected to the Integrated NFC controller and also supports an SPI interface with the NFC controller. The NFC controller facilitates contactless or wired interfaces supporting:
 - Card Emulation Type A, Type B and Type F according to ETSI 102 622 [47].
 - Wired Mode by using the APDUCard Gate according to ETSI 102 622 [47].
 The wired interface is expected to be connected to an applications processor.
 The eUICC domain of the TOE communicates directly via the ISO-7816 interface or via a Virtual ISO over SPI.
- The second group of users are **administrators of cards**. They can configure the TOE by using the Config Applet or install additional applets. These users require the <u>same equipment as end-users</u>.

ST-JCOP62-01

All information provided in this document is subject to legal disclaimers.

The third group of users develops Java Card applets and executes them on the TOE.
 These applet developers need in addition to the communication device <u>a set of tools</u> for the development of applets. This set of tools can be obtained from the TOE vendor and comprises elements such as PC development environment, byte code verifier, compiler, linker and debugger.

1.3 TOE Description

1.3.1 TOE scope

The TOE scope covers the following components:

- The certified certified NXP SN220 Secure Element and Crypto LibrarySecure.
- The JavaCard platform in open configuration.
- The eUICC implementation in composition with the certified certified NXP SN220 Secure Element and Crypto LibrarySecure
- · The CSP JavaCard extension.

The NFC controller and the system mailbox are not in the scope of the evaluation.

The TOE can be in two configurations: with access to eUICC component or not, depending on whether the ISO-7816 interface is enabled; both configuration are in the scope of the evaluation.

The TOE is deployed on certified variants of the SN220 Secure Element, which are SN220 B0.1 C13 and SN220 B0.1 C37.

The CSP extended package is active in all configurations.

1.3.2 TOE Composition

The certification of this TOE is a composite certification. This means that for the certification of this TOE other certifications of components, which are part of this TOE, are re-used. In the following sections more detailed descriptions of the product components of are provided. In the description it is also made clear whether a component is covered by a previous certification or whether it is covered in the certification of this TOE.

1.3.2.1 Micro-Controller component details

The Micro Controller is a secure element from NXP based on ARM architecture. The Micro Controller contains a co-processor for symmetric cipher, supporting AES and DES operations, and a co-processor for asymmetric algorithms. It contains volatile (RAM) memory and non-volatile Flash memory. The product design is based on smart card technology and is interchangeably referred to as a secure element or smart card product. The Micro Controller has been certified in a previous certification and the results are reused for this certification.

Two micro-controller configurations are certified with the life cycle extended to cover two manufacturing sites, namely GF1 and SMIC.

The exact reference to the certified micro-controller confirguations are given in <u>Table 8</u> and <u>Table 9</u>:

ST-JCOP62-01

All information provided in this document is subject to legal disclaimers.

Table 8. Reference to Certified Micro Controller for R1.x products

Hardware Commercial Name	NXP SN220 Series Secure Element with Crypto Library	
Certified HW Version	SN220_SE B0.1 C13	
Certification ID	NSCIB CC-21-0258298	
Shortened Identifier	SN220.C13	
Security Target Reference	[22]	

Table 9. Reference to Certified Micro Controller for R2.x products

Hardware Commercial Name	NXP SN220 Series Secure Element with Crypto Library
Certified HW Version	SN220_SE B0.1 C37
Certification ID	NSCIB CC-21-0258298
Shortened Identifier	SN220.C37
Security Target Reference	[22]

1.3.2.1.1 MC FW (Micro Controller Firmware)

The Micro Controller Firmware, is used for testing of the Micro Controller at production, for booting of the Micro Controller after power-up or after reset,

The MC FW, referred to as 'IC Dedicated Support Software', has been certified together with the Micro Controller and carries the same references ([22]) as given for the Micro Controller.

1.3.2.1.2 Security Software

The Security Software provided by the IC Embedded Software provides a cryptographic library (CryptoLib) and security services software, which includes Flash memory services as well as utility functinoality for other services such as resource management, patch handling, service and system configurations functionality. This Security Software is included in the hardware certification [22].

1.3.2.2 JCOP component details

1.3.2.2.1 JCOP6.2 OS

The JCOP OS consists of Native OS, JCVM, JCRE, GP framework, JCAPI, Extension API and Config Applet. JCVM, JCRE, JCAPI and GP framework are implemented according to the Java Card Specification and GlobalPlatform version listed below.

Table 10. Java Card v3.05 Specifications

JCRE	Version 3.0.5 Classic Edition [25]
JCVM	Version 3.0.5 Classic Edition [24]
JCAPI	Version 3.0.5 Classic Edition [23]

Table 11. Java Card v3.1 Specifications

JCRE	Version 3.1 Classic Edition [28]
JCVM	Version 3.1 Classic Edition [27]
JCAPI	Version 3.1 Classic Edition [26]

Table 12. Global Platform Specifications and Amendments

Name	Version	Security Claimed	eSE domain
GP Framework	Version 2.3 [29]	yes	yes
Amendment A, Confidential Card Content Management	Version 1.1 [31]	yes	yes
Amendment B, Remote Application Management over HTTP	Version 1.1.3 [32]	yes	no
Amendment C, Contactless Services	Version 1.1 [34]	yes	yes
Amendment D, Secure Channel Protocol '03'	Version 1.1.1 [35]	yes	yes
Amendment E, Security Upgrade for CCM	Version 1.0.1 [36]	yes	yes
Amendment F, Secure Channel Protocol '11'	Version 1.1 [37]	yes	yes
Amendment H, Executable Load File Upgrade	Version 1.1 [38]	no	yes
Amendment I, Secure Element Management Service (SEMS)	Version 1.0 [39]	no	yes
Common Implementation Configuration	Version 2.0 [40]	no	yes
UICC Configuration	Version 1.0.1 [44]	no	yes
UICC Configuration - Contactless Extension	Version 1.0 [<u>45</u>]	no	yes

JCOP components version can be identified by using the GET PLATFORM IDENTIFIER command. This command returns the card identification data, which includes the Hardware Type, JCOP Version, Build Number, Mask ID, a Patch ID and Non-Volatile Memory Size. The Platform ID is a data string that identifies the JCOP OS component

1.3.2.2.2 Native Applications

The Native Applications extend the available cryptographic algorithms for the Security Software. These Native Applications are proprietary implementations (e.g. Felica) which make use of the Security Software's security mechanisms. Native Applications are provided to JCOP OS via the Security Software. No security functionality claimed for Native Applications, it is an extension to the Crypto Lib.

1.3.2.2.3 OS Update Component

The OS Update Component can update the JCOP OS and the Updater OS. It contains two main components:

- · OsSelector (no security claimed): After a hardware reset it provides the functionality to either boot UpdaterOS or JCOP OS. OsSelector also ensures that
 - only one OS is active (running) at a time.
 - at any time, at least one OS can be booted.
 - an invalid OS (e.g. partly flashed) can never be booted.
- UpdaterOS:
 - it handles APDUs to write a new OS (either JCOP or UpdaterOS) to flash.
 - it verifies the integrity of the new OS before updating.
 - it decrypts the new OS before updating.
 - it checks if the new OS can be authenticated and checks if the update can be authorized.
 - it ensures that the activation and setting of the information that identifies the new OS is done atomically.
 - if the update fails the system stays in a secure state.

The UpdaterOS is a standalone operating system that can only be active when JCOP6.2 OS is not active. Besides the capability to update JCOP6.2 OS, UpdaterOS is also capable of updating itself. The UpdaterOS version can be queried by using a SELECT OS Update AID Command (see UGM [11]). UpdaterOS shares parts of the Native OS with JCOP6.2 OS, e.g.: communication interface, wrapper to Security Software (Flash Services and CryptoLib).

1.3.2.3 eUICC component details

The eUICC component provides interpretation of the Telecom commands defined in ETSI TS 102 222, ETSI TS 102 221, ETSI TS 131 102, ETSI TS 131 103, 3GPP2 C.S00065-0, and all the support of CAT API (defined in ETSI TS 143 019, ETSI TS 102 241, ETSI TS 131 130). The eUICC component is only available in the eUICC Domain and uses Security and Cryptographic Services provided by the JCOP platform.

1.3.2.4 CSP component details

The CSP component is a JavaCard package extension exposing a Java Card CSP API to other JavaCard applications.

It implements a platform architecture defined in the CSP PP i.e. users are other applications running on top of the JCOP platform. The JCOP platform provides the required secure execution environment while the CSP JavaCard package provides the secure services implementation.

Table 13. CSP Application Identification

The state of the s	
Registered AID	E804007F00070308
Version	0.2

1.3.3 TOE Life Cycle

1.3.3.1 TOE Life Cycle

The life cycle for this TOE is based on the general smart card life cycle defined in the Java Card Protection Profile - Open Configuration [6], but also considers the life-cycle presented by the GSMA Embedded UICC for Consumer Devices Protection Profile [8], both of which are mapped to the lifecycle presented in BSI-PP-0084 [5], see Figure 4.

All information provided in this document is subject to legal disclaimers.

The JCOP lifecycle is fully described in table 1.8, whilst the eUICC application lifecycle is covered in table 1.9 in Section 1.4.2.1.

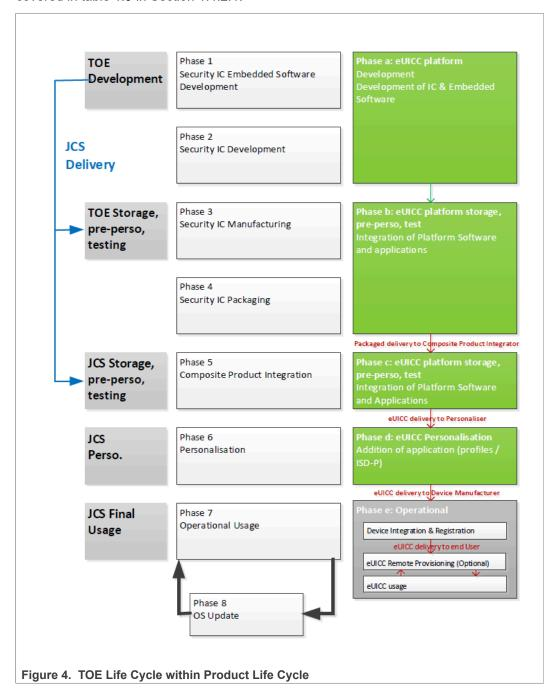


Table 14. Life-cycle

Phase	Name	Description
1	Security IC Embedded Software Development	The IC Embedded Software Developer is in charge of smartcard embedded software development including the development of Java Card applets and specification of IC pre-personalization requirements, though the actual data for IC pre-personalization comes from phase 4, 5, or 6.
2	Security IC Development	The IC Developer designs the IC, develops IC Dedicated Software, provides information, software or tools to the IC Embedded Software Developer, and receives the embedded software from the developer, through trusted delivery and verification procedures. From the IC design, IC Dedicated Software and Smartcard Embedded Software, the IC Developer constructs the smartcard IC database, necessary for the IC photomask fabrication.
3	Security IC Manufacturing	The IC Manufacturer is responsible for • producing the IC through three main steps: IC manufacturing, IC testing, and IC prepersonalization. The IC Mask Manufacturer • generates the masks for the IC manufacturing based upon an output from the smarcard IC database. Configuration items may be changed/deleted.
4	Security IC Packaging	The IC Packaging Manufacturer is responsible for IC packaging and testing.
5	Composite Product Integration	The Composite Product Manufacturer is responsible for the smartcard product finishing process.
6	Personalization	The Personalizer is responsible for • smartcard (including applet) personalization and final tests. User Applets may be loaded onto the chip at the personalization process and configuration items may be changed/ deleted. The Config Applet can be used to set Configuration Items.

Security Target Lite

Table 14. Life-cycle...continued

Phase	Name	Description
7	Operational Usage	 The Personalizer is responsible for smartcard product delivery to the smartcard end-user, and the end of life process. applets may be loaded onto the chip. triggering an OS update. Config Applet: changing Config Items. perform card content management according to Global Platform and Amendments specifications.

The evaluation process is limited to phases 1 to 5. User Applet development is outside the scope of this evaluation. Applets can be loaded into Flash memory. Applet loading into Flash memory can be done in phases 3, 4, 5, and 6. Applet loading in phase 7 is also allowed. This means post-issuance loading of applets can be done for a certified TOE. The certification is only valid for platforms that return the Platform Identifier as stated in Table 16. The delivery process from NXP to their customers (to phase 4 or phase 5 of the life cycle) guarantees, that the customer is aware of the exact versions of the different parts of the TOE as outlined above. TOE documentation is delivered in electronic form (encrypted according to defined mailing procedures).

Note: Phases 1 to 3 are under the TOE developer scope of control. Therefore, the objectives for the environment related to phase 1 to 3 are covered by Assurance measures, which are materialized by documents, process and procedures evaluated through the TOE evaluation process. During phases 4 to 7 the TOE is no more under the Evaluation Version developer control. In this environment, the TOE protects itself with its own Security functions. But some additional usage recommendation must also be followed in order to ensure that the TOE is correctly and securely handled, and that shall be not damaged or comprised. This ST assumes (A.USE_DIAG, A.USE_KEYS) that users handle securely the TOE and related Objectives for the environment are defined (OE.USE_DIAG, OE.USE_KEYS).

1.3.3.2 eUICC specific life-cycle

The eUICC life-cycle is composed of the following stages as described by GSMA - Embedded UICC for Consumer Devices Protection Profile [8]:

Table 15. eUICC lifecycle stages and Delivery Options

Phase	Description
а	Development corresponds to the first two stages of the IC development;
b	Storage, pre-personalisation and test cover the stages related to manufacturing and packaging of the IC; • TOE Delivery [optional]: At this phase the delivery of the TOE to the customer of the eUICC manufacturer could happen, if the TOE is already self-protected;
С	eUICC platform storage, pre-personalization, test covers the stage of the embedding of software products onto the eUICC; • TOE Delivery [optional]: At this phase the delivery of the TOE to the customer of the eUICC manufacturer could happen, if the TOE is already self-protected;

Table 15. eUICC lifecycle stages and Delivery Options...continued

Phase	Description
d	 eUICC personalization covers the insertion of provisioning Profiles and Operational Profiles onto the eUICC; • TOE Delivery [optional]: At this phase the delivery of the TOE to the customer of the eUICC manufacturer happens at the latest;
е	 operational usage of the TOE covers the following steps: eUICC integration onto the Device is performed by the Device Manufacturer. The Device Manufacturer and/or the eUICC Manufacturer also register the eUICC in a given SM-DS; The eUICC is then used to provide connectivity to the Device end-user. The eUICC may be provisioned again, at post-issuance, using the remote provisioning infrastructure.

The eUICC product will be delivered at the end of Phase c.

1.3.3.3 CSP specific life-cycle

The CSP life-cycle follows the JCOP life cycle in compliance with the CSP PP [9]

1.3.4 TOE delivery information

1.3.4.1 Delivery method

The TOE is shipped to the customer by NXP as embedded firmware on the certified Hardware Platform. The available documentation can be downloaded by customers in PDF format directly from the NXP DocStore.

1.3.4.2 Delivery form factor

The only commercially available package type is "Wafer Level Chip Scale Package" (WLCSP). This package is a thin fine-pitch ball grid array package. All (enabled) pins of the TOE are externally accessible. Any additional security provided by the package is ignored for the security of the TOE and therefore the package type is not security relevant.

1.3.4.3 Delivery content

The delivery comprises the TOE and an associated set of UGM documentation (note: each TOE revision has it's own specific set of UGM documents and it follows naturally that where mention is made of reference to the UGM or addendum, the user should ensure that they are referencing the correctly associated document):

Table 16. JCOP6.2 R1.01.1 Delivery Items

Туре	Name	Version
Product	NXP JCOP 6.2 on SN220 Secure Element including software (JCOP OS, native applications and OS Update Component) that is identified by Platform ID.	
Document	NXP JCOP 6.2 R1.01.1, User Guidance Manual, Rev. 1.7, 2022-09-30	[11] (pdf)
Document	NXP JCOP 6.2 R1.01.1, AMD I SEMS Application User Manual Addendum, Rev. 1.0, 2021-06-16	[12] (pdf)

Table 16. JCOP6.2 R1.01.1 Delivery Items...continued

Туре	Name	Version
Document	NXP. JCOP 6.2 R1.01.1, CSP User Manual Addendum, Rev. 1.0, 2021-06-16	see [15] (pdf)
Document	NXP. JCOP 6.2 R1.01.1, eUICC Profile Package Interpreter Guide, Rev. 1.1, 2021-07-30	see [13] (pdf)

Table 17. JCOP6.2 R1.02.1 Delivery Items

Туре	Name	Version
Product	NXP JCOP 6.2 on SN220 Secure Element including software (JCOP OS, native applications and OS Update Component) that is identified by Platform ID.	see <u>Table 19</u>
Document	NXP JCOP 6.2 R1.02.1, User Guidance Manual, Rev. 1.2, 2022-09-30	[16] (pdf)
Document	NXP JCOP 6.2 R1.02.1, AMD I SEMS Application User Manual Addendum, Rev. 1.1, 2022-03-03	[17] (pdf)
Document	NXP. JCOP 6.2 R1.02.1, CSP User Manual Addendum, Rev. 1.1, 2022-03-03	see [18] (pdf)
Document	NXP. JCOP 6.2 R1 eUICC Profile Package Interpreter Guide, Rev. 1.2, 2022-02-03	see [14] (pdf)

The delivery items for R1.02.1-1 are the same as for R1.02.1. All Patch information is included in the UGM [16].

Table 18. JCOP6.2 R2.01.1 Delivery Items

Туре	Name	Version
Product	NXP JCOP 6.2 on SN220 Secure Element including software (JCOP OS, native applications and OS Update Component) that is identified by Platform ID.	see <u>Table 19</u>
Document	NXP JCOP 6.2 R2.01.1, User Guidance Manual, Rev. 1.2, 2022-09-30	[19] (pdf)
Document	NXP JCOP 6.2 R2.01.1, AMD I SEMS Application User Manual Addendum, Rev. 1.0, 2022-08-05	[20] (pdf)
Document	NXP. JCOP 6.2 R2.01.1, CSP User Manual Addendum, Rev. 1.0, 2022-08-05	see [21] (pdf)

1.4 TOE Identification

The TOE platform can be identified by the JCOP Platform ID, and for R1 products only the eUICC plugin ID, which is specific to the eUICC Domain. (see <u>Table 19</u>).

- The Platform ID can be obtained by using the GET PLATFORM IDENTIFIER command .
- The eUICC plugin ID can be obtained, on R1.x products, by using the GET EUICC PLUGIN VERSION command.
- The patch information is given by the GET VERSION QUERY command, returned in the R-APDU as TLV data.

Table 19. Product Identification

JCOP6.2 Revision	Component	Identifier
R1.01.1	PID	N5D2M003245A0600
	eUICC plugin version	1.6.016
R1.02.1	PID	N5D2M00372520600
	eUICC plugin version	1.6.019
R1.02.1-1	PID	N5D2M00372520600
	eUICC plugin version	1.6.019
	patch version	01.00
R2.01.1	PID	N5D2M003D0430600
	eUICC plugin version	Not applicable for JCOP 6.2 R2.01.1

The Platform ID (PID) has the following form:

Nabcccxxxxxxyyzz

The "N" is constant, the other letters are variables. For a detailed description of these variables, please see Table 20.

Table 20. Platform ID Format (example R2.01.1)

Variable	Meaning	Value	Parameter Settings
а	Hardware Type	5	NFC hardware
b	JCOP OS Version	D	JCOP6.2
ссс	Non-Volatile Memory Size	2M0	2.0MB
ABCDEF	Build Number (hexadecimal)	029E7D	svn revision number - specific to each release
уу	Mask ID	06	Mask 6
zz	RFU	00	-

Conformance Claims

2.1 CC Conformance Claim

This Security Target claims to be conformant to the Common Criteria version 3.1:

- Common Criteria for Information Technology Security Evaluation, Part 1: Introduction and general model, Version 3.1, Revision 5, CCMB-2017-04-001, April 2017 [1].
- Common Criteria for Information Technology Security Evaluation, Part 2: Security functional components, Version 3.1, Revision 5, CCMB-2017-04-002, April 2017 [2].
- Common Criteria for Information Technology Security Evaluation, Part 3: Security assurance components, Version 3.1, Revision 5, CCMB-2017-04-003, April 2017 [3].

For the evaluation the following methodology will be used:

ST-JCOP62-01

PUBLIC

All information provided in this document is subject to legal disclaimers.

• Common Methodology for Information Technology Security Evaluation, Evaluation methodology, Version 3.1, Revision 5, CCMB-2017-04-004, April 2017 [4].

This Security Target claims to be CC Part 2 extended and CC Part 3 conformant. The extended Security Functional Requirements are defined in Chapter Section 6.

2.2 CC Package Claim

This Security Target claims conformance to the assurance package EAL5 augmented. The augmentation to EAL5 is AVA VAN.5 "Advanced methodical vulnerability analysis", ALC DVS.2 "Sufficiency of security measures", ASE TSS.2 "TOE summary specification with architectural design summary", and ALC FLR.1 "Basic flaw remediation".

2.3 PP Claim

The Security Target claims demonstrable conformance to the Java Card Protection Profile - Open Configuration v3.1 [6], which replaces Java Card Protection Profile - Open Configuration v3.0.5 [7].

2.3.1 Note on New Features

Array Views, API Extensibility and Static Resources are introduced as mandatory features in version 3.1 of Java Card Specifications. Java Card systems that are compliant with previous versions of Java Card Specifications may not provide these features. Therefore, the TOE shall only provide these features when the Java Card System is compliant with version 3.1.x of Java Card Specifications.

Table A3-3 of Appendix 3 in the PP [6] clarifies that the Security Objectives for the TOE related to ArrayView features may be excluded from products with a v3.0.5 configuration.

Table 21. Java Card API Version Compliance

JCOP 6.2 Release	Java Card API Version Compliance
R1.01.1	3.0.5
R1.02.1	3.0.5
R2.01.1	3.1

The Java Card Protection Profile [6] provides a number of optional augmentation packages. No packages are claimed for JCOP 6.2 R1 products.

Table 22 maps the optional packages claimed by JCOP 6.2 R2.01.1

Table 22. Optional Augmentation Packages

Augmentation Package	Claimed by JCOP 6.2 R2
Biometric Templates	N
JCRMI	N
Extended Memory	N
SensitiveArray	N
SensitiveResult	Υ

ST-JCOP62-01

PUBLIC

All information provided in this document is subject to legal disclaimers.

Table 22. Optional Augmentation Packages...continued

Augmentation Package	Claimed by JCOP 6.2 R2
Monotonic Counters	Υ
Cryptographic Certificate Management	Υ
Key Derivation Functions	Υ
System Time	Υ

This ST is more restrictive than the PP which Section 2.4 provides a rationale for.

The Security Target claims also demonstrable conformance to the eUICC for Consumer Devices Protection Profile (Base-PP only)[8].

The Security Target claims also strict conformance to the Cryptographic Service Provider Protection Profile [9].

2.4 Conformance Claim Rationale

2.4.1 **TOE Type**

The TOE type as stated in Section 1.2 of this ST corresponds to the TOE type of the PP as stated in Section 1.2 of [6] namely:

- A Java Card platform, implementing the Java Card Specifications [27], [28] and [26].
- An eUICC co-existing application, also underpinned by the Java Card and Global Platform Technologies, but accessible via separate, independent communications channels.
- An extended JavaCard package implementing the CSP specifications [46].

2.4.2 SPD Statement

2.4.2.1 JCOP

2.4.2.1.1 JCOP threats

The SPD statement that is presented in Section 4 includes the threats as presented in the PPs [6] and [8], but also includes additional and refined threats. These threats are:

Table	23.	Java	Card	Additional
T 1	4 .			

Threats T.INTEG-APPLI-DATA[REFINED] T.UNAUTHORIZED CARD MNGT T.COM EXPLOIT T.LIFE CYCLE T.RND **T.CONFIG** T.CONFID-UPDATE-IMAGE.LOAD

T.UNAUTH-LOAD-UPDATE-IMAGE

ST-JCOP62-01

All information provided in this document is subject to legal disclaimers.

Table 23. Java Card Additional

Threats...continued

T.INTEG-UPDATE-IMAGE.LOAD

T.INTERRUPT-OSU

T.ATTACK-COUNTER

The threat T.INTEG-APPLI-DATA[REFINED] refines the threat T.INTEG-APPLI-DATA in the PP [6].

The threat T.UNAUTHORIZED_CARD_MNGT refines the threats T.INSTALL and T.DELETION from the PP [6].

The threat T.COM_EXPLOIT is included to cover communication channels attacks and it is an addition to the threats in the PP [6].

The threat T.LIFE_CYCLE is included to cover content management attacks and it is an addition to the threats in the PP [6].

The threat T.RND is taken from the Security IC PP [5].

The threat T.CONFIG is an additional threat to cover unauthorized modifications and read access of the configuration area in the TOE. It is an addition to the threats defined in the PP [6].

The threats T.CONFID-UPDATE-IMAGE.LOAD, T.INTEG-UPDATE-IMAGE.LOAD, T.UNAUTH-LOAD-UPDATE-IMAGE and T.INTERRUPT-OSU are included for the OS Update which is additional functionality the PP allows.

The threat T.ATTACK-COUNTER is included for the Restricted Mode which is additional functionality the PP allows.

The threat T.COM_EXPLOIT is included to cover communication channels attacks and it is an addition to the threats in the PP [6].

Note that the threat T.EXE-CODE-REMOTE is not included, since the TOE does not support Java Card RMI. The Java Card Protection Profile [6] makes the use of Java Card RMI optional.

2.4.2.1.2 JCOP OSP

The SPD statement presented in <u>Section 4</u>, copies the OSP from the PP [6], and adds the following additional OSPs:

- OSP.PROCESS-TOE
- OSP.KEY-CHANGE
- OSP.SECURITY-DOMAINS

The OSP OSP.PROCESS-TOE is introduced for the pre-personalisation feature of the TOE and is an addition to the OSPs in PP [6]. The OSP OSP.KEY-CHANGE is introduced for the SD feature of the TOE and is an addition to the OSPs in PP [6]. The OSP OSP.SECURITY-DOMAINS is introduced for the SD feature of the TOE and is an addition to the OSPs in PP [6].

The SPD statement includes two of the three assumptions from the PP [6]. The assumption A.Deletion is excluded. The Card Manager is part of the TOE and therefore the assumption is no longer relevant. Leaving out the assumption, makes the SPD of this ST more restrictive than the SPD in the PP [6]. As the Card Manager is part of the TOE,

it is ensuring that the deletion of applets through the Card Manager is secure, instead of assuming that it is handled by the Card Manager in the environment of the TOE.

2.4.2.1.3 JCOP Assumptions

Besides the assumptions from the PP [6], five additional assumptions are added:

- A.PROCESS-SEC-IC
- A.USE DIAG
- A.USE KEYS
- A.APPS-PROVIDER
- A.VERIFICATION-AUTHORITY

The assumption A.PROCESS-SEC-IC is taken from the underlying certified Micro Controller [22], which is compliant to the Security IC PP [5].

The assumptions A.USE_DIAG and A.USE_KEYS are included because the Card Manager is part of the TOE and no longer part of the environment.

The assumptions A.APPS-PROVIDER and A.VERIFICATION-AUTHORITY are added because Security Domains from the GlobalPlatform Specification are introduced. All the applets and packages are signed by the APSD and the correctness is verified on the TOE by VASD before the package or applet is installed or loaded. A.APPS-PROVIDER and A.VERIFICATION-AUTHORITY are additions to PP [6] for card content management environment.

2.4.2.2 eUICC

The Security Problem Definition of the eUICC component is the same as in eUICC PP [8], no item have been added, removed or modified.

2.4.2.3 CSP

The Security Problem Definition of the CSP component is the same as in CSP PP [9], no item have been added, removed or modified.

2.4.3 Security Objectives Statement

2.4.3.1 JCOP

The statement of security objectives in the ST presented in <u>Section 5</u> includes all security objectives as presented in the PP [6], but also includes a number of additional security objectives. These security objectives are:

- OT.IDENTIFICATION
- OT.RND
- OT.CONFID-UPDATE-IMAGE.LOAD
- OT.AUTH-LOAD-UPDATE-IMAGE
- OT.SECURE LOAD ACODE
- OT.SECURE AC ACTIVATION
- OT.TOE IDENTIFICATION
- OT.CARD-CONFIGURATION
- OT.ATTACK-COUNTER
- OT.RESTRICTED-MODE

ST-JCOP62-01

All information provided in this document is subject to legal disclaimers.

- OT.DOMAIN-RIGHTS
- OT.APPLI-AUTH
- OT.COMM AUTH
- OT.COMM INTEGRITY
- OT.COMM CONFIDENTIALITY

The security objectives OT.IDENTIFICATION, OT.RND are part of the security objectives of the certified Micro Controller [5] (see also Section 1.3.2.1) which are also components of this composite certification. Therefore the security objective statement is equivalent to the PP [6] for these two security objectives. OT.IDENTIFICATION is also included for the pre-personalisation feature of the TOE, which is additional functionality the PP allows.

The security objective OT.CONFID-UPDATE-IMAGE.LOAD, OT.AUTH-LOAD-UPDATE-IMAGE, OT.SECURE_LOAD_ACODE, OT.SECURE_AC_ACTIVATION, OT.TOE_IDENTIFICATION are included for the OS Update which is additional functionality the PP allows. The security objectives OT.CARD-CONFIGURATION is included for the Config Applet which is additional functionality the PP allows. The security objectives OT.ATTACK-COUNTER and OT.RESTRICTED-MODE are included for the restricted mode which is additional functionality the PP allows. The security objectives OT.DOMAIN-RIGHTS, OT.APPLI-AUTH, OT.COMM_AUTH, OT.COMM_INTEGRITY, OT.COMM_CONFIDENTIALITY are objectives for the TOE as the GlobalPlatform API and the definitions for Secure Channel, Security Domains and Card Content Management are used from it.

The ST contains OE.APPLET, OE.VERIFICATION and OE.CODE-EVIDENCE from Security Objectives for the Operational Environment from [6]. Additionally, some of the Security Objectives for the Operational Environment from [6] are listed as TOE Security Objectives in this ST:

- OT.SCP.RECOVERY instead of OE.SCP.RECOVERY
- OT.SCP.SUPPORT instead of OE.SCP.SUPPORT
- · OT.SCP.IC instead of OE.SCP.IC
- OT.CARD-MANAGEMENT instead of OE.CARD-MANAGEMENT

OT.SCP.RECOVERY, OT.SCP.SUPPORT, and OT.SCP.IC are objectives for the TOE as the Smart Card Platform belongs to the TOE for this evaluation. OT.CARD-MANAGEMENT is an objective for the TOE as the Card Manager belongs to the TOE for this evaluation. Moving objectives from the environment to the TOE, adds objectives to the TOE without changing the overall objectives. The statement of security objectives is therefore equivalent to the security objectives in the PP [6] to which conformance is claimed.

The security objectives OT.INSTALL, OT.LOAD, and OT.DELETION from the PP [6] are not included since these functionality and objectives are covered by the refined OT.CARD-MANAGEMENT.

Note that the objective OT.REMOTE is not included, since the TOE does not support Java Card RMI. The Java Card Protection Profile makes the use of Java Card RMI optional.

Note that the objective OT.EXT-MEM is not included, since the TOE does not support "Extended Memory (EXT-MEM)". The Java Card Protection Profile makes the use of "Extended Memory (EXT-MEM)" optional.

A part of the security objectives for the environment defined in the PP [6] has been included in this ST. The other part of security objectives for the environment, which is present in the PP [6], is used as part of the security objectives for the TOE in this ST. The

ST-JCOP62-01

All information provided in this document is subject to legal disclaimers.

ST also introduces eight additional security objectives for the environment. The additional objectives for the environment are:

- OE.USE DIAG
- OE.USE KEYS
- OE.PROCESS SEC IC
- OE.CONFID-UPDATE-IMAGE.CREATE
- OE.APPS-PROVIDER
- OE.VERIFICATION-AUTHORITY
- OE.KEY-CHANGE
- OE.SECURITY-DOMAINS

The security objective for the environment OE.PROCESS_SEC_IC is from the hardware platform (Micro Controller [5], see also <u>Section 1.3.2.1</u>) that is part of this composite product evaluation. Therefore the statement of security objectives for the environment is equivalent to the statement in the Security IC PP [5].

OE.USE_KEYS and OE.USE_DIAG are included because the Card Manager is part of the TOE and not a security objective for the environment as in PP [6].

The security objective for the environment OE.CONFID-UPDATE-IMAGE.CREATE is to cover the confidentiality during creation and transmission phase of D.UPDATE_IMAGE and therfore partly covers the threats introduced by the update mechanism which is additional functionality.

OE.APPS-PROVIDER and OE.VERIFICATION-AUTHORITY cover trusted actors which enable the creation, distribution and verification of secure applications. OE.KEY-CHANGE covers the switch to trusted keys for the AP. OE.SECURITY-DOMAINS covers the management of security domains in the context of the GlobalPlatform Specification.

The statement of security objectives for the environment is therefore considered to be equivalent to the security objectives in the PP [6] to which conformance is claimed.

2.4.3.2 eUICC

The Security Objectives for the TOE and its environment of the eUICC component is the same as in the eUICC PP [8] with some exclusions due to the overlap with the JCOP objectives defined in [6]:

- OE.IC.SUPPORT from eUICC PP [8] refines the objective OE.SCP.SUPPORT from the Java Card PP [6] with its own specific needs; it is then directly met by the coverage of the JCOP objective OE.SCP.SUPPORT.
- OE.IC.RECOVERY from eUICC PP [8] refines the objective OE.SCP.RECOVERY from the Java Card PP [6] with its own specific needs; it is then directly met by the coverage of the JCOP objective OE.SCP.RECOVERY.
- OE.RE.PPE-PPI from eUICC PP [8] is a request on the Runtime Environment and is met by the JCOP component objectives related to the threats T.DELETION and T.INSTALL defined in [6].
- OE.RE.SECURE-COMM from eUICC PP [8] is a request on the Runtime Environment and is met by the JCOP component objectives OT.FIREWALL and those related to the threats T.CONFID-APPLI-DATA and T.INTEG-APPLI-DATA defined in [6].
- OE.RE.API from eUICC PP [8] is a request on the Runtime Environment and is met by the JCOP component objectives related to the threats T.CONFID-JCS-CODE, T.INTEG-JCS-CODE, T.CONFID-JCS-DATA and T.INTEG-JCS-DATA defined in [6].

- OE.RE.DATA-CONFIDENTIALITY from eUICC PP [8] is a request on the Runtime Environment and is met by the JCOP component objectives related to the threat T.CONFID-APPLI-DATA defined in [6].
- OE.RE.DATA-INTEGRITY from eUICC PP [8] is a request on the Runtime Environment and is met by the JCOP component objectives related to the threats T.INTEG-APPLI-DATA, T.INTEG-APPLI-DATA.LOAD, T.INTEG-APPLI-CODE, T.INTEG-APPLI-CODE.LOAD defined in [6].
- OE.RE.CODE-EXE from eUICC PP [8] is a request on the Runtime Environment and is met by the JCOP component objectives related to the threats T.EXE-CODE.1, T.EXE-CODE.2 and T.NATIVE defined in [6].
- OE.RE.IDENTITY from eUICC PP [8] is a request on the Runtime Environment and is met by the JCOP component objectives related to the threats T.SID.1 and T.SID.2 defined in [6].
- OE.IC.PROOF_OF_IDENTITY from eUICC PP [8] is a request on the IC component and is met as described in Section 1.3.2.1.

2.4.3.3 CSP

The Security Objectives for the TOE and its environment of the CSP component is the same as in the CSP PP [9] with following exclusions due to the overlap with the JCOP objectives defined in [6]:

• OE.SecComm from CSP PP [9] is a request on the Runtime Environment and is met by the JCOP component objectives OT.FIREWALL and those related to the threats T.CONFID-APPLI-DATA and T.INTEG-APPLI-DATA defined in [6].

2.4.4 Security Functional Requirements Statement

2.4.4.1 JCOP

The Security Functional Requirements Statement copies most SFRs as defined in the Java Card PP [6], with a few exceptions. For the copied set of SFRs the ST is considered equivalent to the statement of SFRs in the PP. Moreover as requested by the PP, the ST adds additional threats, objectives and SFRs to fully cover and describe additional security functionality implemented in the TOE.

The SFR FDP_ITC.2/INSTALLER from the PP [6] is replaced by FDP_ITC.2[CCM] which enforces the Firewall access control policy and the Secure Channel Protocol information flow policy and which is more restrictive than the PACKAGE LOADING information flow control SFP from PP [6].

The set of SFRs that define the card content management mechanism CarG are partly replaced or refined and are considered to be equivalent or more restrictive because of the newly introduced SFPs:

- · Security Domain access control policy
- · Secure Channel Protocol information flow policy

These SFPs provide a concrete and more restrictive implementation of the PACKAGE LOADING information flow control SFP from PP [6] by following the information flow policy defined by Global latform specifications. The table below lists the SFRs from CarG of PP [6] and their corresponding refinements in this ST.

Table 24. CarG SFRs refinements

SFR from PP [6]	Refinement
FCO_NRO.2/CM	FCO_NRO.2[SC]
FDP_IFC.2/CM	FDP_IFC.2[SC]
FDP_IFF.1/CM	FDP_IFF.1[SC]
FDP_UIT.1/CM	FDP_UIT.1[CCM]
FIA_UID.1/CM	FIA_UID.1[SC]
FMT_MSA.1/CM	FMT_MSA.1[SC]
FMT_MSA.3/CM	FMT_MSA.3[SC]
FMT_SMF.1/CM	FMT_SMF.1[SC]
FMT_SMR.1/CM	FMT_SMR.1[SD]
FTP_ITC.1/CM	FTP_ITC.1[SC]

The following SFRs realize refinements of SFRs from PP [6] and add functionality to the TOE making the Security Functional Requirements Statement more restrictive than the PP [6]:

FDP_ROL.1[CCM], FPT_FLS.1[CCM] and FPT_PHP.3 realize additional security functionality for the card manager which is allowed by the PP [6].

The set of SFRs that define the security domains mechanism as specified by GlobalPlatform, realize refinements of SFRs from PP [6] (see above <u>Table 24</u>) and additional security functionality which is allowed by the PP [6]. This set of SFRs comprise FDP_ACC.1[SD], FDP_ACF.1[SD], FMT_MSA.1[SD], FMT_MSA.3[SD], FMT_SMF.1[SD], and FMT_SMR.1[SD].

The set of SFRs that define the secure channel mechanism as specified by GlobalPlatform, realize refinements of SFRs from PP [6] (see above <u>Table 24</u>) and additional security functionality which is allowed by the PP [6]. This set of SFRs comprise FCO_NRO.2[SC], FDP_IFC.2[SC], FDP_IFF.1[SC], FMT_MSA.1[SC], FMT_MSA.3[SC], FMT_SMF.1[SC], FIA_UID.1[SC], FIA_UAU.1[SC], FIA_UAU.4[SC], and FTP_ITC.1[SC].

The SFRs FAU_SAS.1[SCP] and FIA_AFL.1[PIN] realize additional security functionality which is allowed by the PP [6].

The set of SFRs that define the Config Applet realize additional security functionality, which is allowed by the PP [6]. This set of SFRs comprise FDP_IFC.2[CFG], FDP_IFF.1[CFG], FIA_UID.1[CFG], FMT_MSA.1[CFG], FMT_MSA.3[CFG], FMT_SMF.1[CFG], FMT_SMR.1[CFG] The set of SFRs that define the OS Update realize additional security functionality, which is allowed by the PP [6]. This set of SFRs comprise FDP_IFC.2[OSU], FDP_IFF.1[OSU], FMT_MSA.3[OSU], FMT_MSA.1[OSU], FMT_SMR.1[OSU], FMT_SMF.1[OSU], FIA_UAU.1[OSU], FIA_UAU.4[OSU] and FPT_FLS.1[OSU].

The set of SFRs that define the Restricted Mode realize additional security functionality, which is allowed by the PP [6]. This set of SFRs comprise FDP_ACC.2[RM], FDP_ACF.1[RM], FMT_MSA.3[RM], FMT_MSA.1[RM], FMT_SMF.1[RM], FIA_UID.1[RM] and FIA_UAU.1[RM].

2.4.4.1.1 Optional Augmentation Packages

The PP [6] defines a number of Optional Augmentation Packages. Those are not implemented in R1.x products but those which are implemented implemented in JCOP 6.2 R2.x products are detailed in.

Table 25. Optional Augmentation Packages

Package	SFRs
Sensitive Result	FDP_SDI.2/RESULT Integrity_Sensitive_Result
Monotonic Counter	FDP_SDI.2/MONOTONIC_COUNTER
Cryptographic Certificate Management	FDP_SDI.2/CRT_MNGT, FCS_COP.1/CRT_MNGT Certificate Management
Key Derivation	FCS_CKM.5/KDF Key Derivation Function
System Time	FPT_STM.1/SYS_TIME

2.4.4.2 eUICC

The Security Functional Requirements for the eUICC component are the same as in eUICC PP [8], none have been added, removed or modified.

2.4.4.3 CSP

The Security Functional Requirements for the CSP component are the same as in CSP PP [9] with some exclusions due to the overlap with the Java Card PP [6]:

- Common cryptographic SFRs: SFRs FCS RNG.1 and FCS CKM.4
- Common self-protection requirements: FPT_PHP.3

The confidentiality of stored data by encryption mechanism is handled at the hardware level as described in [22]; SFRs FDP_SDC.1 and related SFRs FCS_CKM.1[SDEK] and FCS_COP.1[SDE] are then also excluded due to this overlap.

In SFR FTP_TST.1, the requirements that a test suite has to be run "at the request of the authorised user" is not implemented by the issuance of a dedicated command; however, at the execution of any command invoked by users, regular integrity checks by are performed by the underlying JavaCard platform and hardware platform (memory integrity verification, control flow, etc.).

In SFR FDP_ACF.1.2[UCP], the statement "Version Number of the Update Code Package is equal or higher than the Version Number of the TSF" is handed by a requirement into the UGM [15]

The following SFRs names are extended with the "[CSP]" iterations to identify them as part of the CSP component: FIA_AFL.1, FIA_ATD.1, FIA_UID.1, FIA_UAU.1, FIA_UAU.5, FIA_UAU.6, FIA_USB.1, FMT_MOF.1, FMT_SMF.1, FMT_SMR.1, FMT_MSA.2, FMT_MTD.3, FMT_SAE, FPT_FLS.1, FTP_ITC.1, FPT_TST.1, FRU_FLT.2

In remaining SFRs, any item related to the following mechanisms are not supported (as authorized by the CSP PP [9]):

- Clustering
- Time service
- Time stamps
- Audit

ST-JCOP62-01

All information provided in this document is subject to legal disclaimers.

Concerning the SFRs dependency, only the following differences exist:

- FCS_COP.1[VDSUCP]: the import of UCP signature verification key is done during manufacturing.
- FCS_COP.1.1[DecUCP]: the import of UCP decryption key is done during manufacturing.

3 Security Aspects

All of the Security Aspects described in Chapter 4 and the selected Optional Augmentation packages of the Java Card PP [6] apply to this ST. This chapter describes only the Security Aspects which describe additional Security Features claimed for the TOE.

3.1 Confidentiality

Table 26.

SA.CONFID-UPDATE -IMAGE

Confidentiality of Update Image

The update image must be kept confidential. This concerns the non disclosure of the update image in transit to the card.

3.2 Integrity

Table 27.

SA.INTEG-UPDATE-I MAGE

Integrity of Update Image

The update image must be protected against unauthorized modification. This concerns the modification of the image in transit to the card.

3.3 Config Applet

Table 28.

SA.CONFIG-APPLET

Config Applet

The Config Applet is a JCOP functionality which allows to:

- Read and modify configuration items in the configuration area of the TOF
- · Disable Access to configuration item.

3.4 OS Update

Table 29.

SA.OSU

OS Update

The UpdaterOS updates the JCOP OS and the UpdaterOS itself. It ensures that only valid updates can be installed on the TOE.

Security Target Lite

3.5 Restricted Mode

Table 30.

SA.RM

Restricted Mode

If the Attack Counter reaches its limit the TOE goes into Restricted Mode. In this mode it is possible to perform a limited set of functions, like authenticate against the ISD, reset the Attack Counter or read logging information.

4 Security Problem Definition (ASE_SPD)

This Security Problem Definition lists the assets, threats, organisational security policies and assumptions from the Protection Profiles. In this Security Target, each of the cited PPs are addressed as individual components.

Component	Protection Profile
JCOP	[6]
eUICC	[8]
CSP	[9]

4.1 JCOP

4.1.1 Assets

Assets are security-relevant elements to be directly protected by the TOE. Confidentiality of assets is always intended with respect to un-trusted people or software, as various parties are involved during the first stages of the smart card product life-cycle. Details concerning the threats are given in <u>Section 4.1.2</u> hereafter.

Assets have to be protected, some in terms of confidentiality and some in terms of integrity or both integrity and confidentiality. These assets might get compromised by the threats that the TOE is exposed to.

The assets to be protected by the TOE are listed below. They are grouped according to whether it is data created by and for the user (User data) or data created by and for the TOE (TSF data). This definition of grouping is taken from Section 5.1 of [6].

4.1.1.1 User Data

User Data assets defined in Section 5.1.1 of [6] are given here as a reminder.

D.APP_CODE	The code of the applets and libraries loaded on the card. To be protected from unauthorized modification.
D.APP_C_DATA	Confidentiality - sensitive data of the applications, like the data contained in an object, a static field of a package, a local variable of the currently executed method, or a position of the operand stack. To be protected from unauthorized disclosure.
D.APP_I_DATA	Integrity sensitive data of the applications, like the data contained in an object and the PIN security attributes (PIN Try limit, PIN Try counter and State). To be protected from unauthorized modification.

ST-JCOP62-01

All information provided in this document is subject to legal disclaimers.

D.APP_KEYS	Cryptographic keys owned by the applets. To be protected from unauthorized disclosure and modification.
D.PIN	Any end-user's PIN. To be protected from unauthorized disclosure and modification.

Assets refined by this security target are given below:

D.APSD_KEYS	Refinement of D.APP_KEYS of [6]. Application Provider Security Domains cryptographic keys are needed to establish secure channels with the AP. These keys can be used to load and install applications on the card if the Security Domain has the appropriate privileges. To be protected from unauthorized disclosure and modification.
D.ISD_KEYS	Refinement of D.APP_KEYS of [6]. Issuer Security Domain cryptographic keys are needed to perform card management operations on the card. To be protected from unauthorized disclosure and modification.
D.VASD_KEYS	Refinement of D.APP_KEYS of [6]. Verification Authority Security Domain cryptographic keys needed to verify applications Mandated DAP signature. To be protected from unauthorized disclosure and modification.
D.CARD_MNGT_DATA	The data of the card management environment, like for instance, the identifiers, the privileges, life cycle states. To be protected from unauthorized modification.

4.1.1.2 TSF Data

TSF data defined in Section 5.1.2 of [6] are given here as a reminder.

D.API_DATA	Private data of the API, like the contents of its private fields. To be protected from unauthorized disclosure and modification.
D.CRYPTO	Cryptographic data used in runtime cryptographic computations, like a seed used to generate a key. To be protected from unauthorized disclosure and modification.
D.JCS_CODE	The code of the Java Card System. To be protected from unauthorized disclosure and modification.
D.JCS_DATA	The internal runtime data areas necessary for the execution of the JCVM, such as, for instance, the frame stack, the program counter, the class of an object, the length allocated for an array, any pointer used to chain data-structures. To be protected from unauthorized disclosure or modification.
D.SEC_DATA	The runtime security data of the JCRE, like, for instance, the AIDs used to identify the installed applets, the currently selected applet, the current context of execution and the owner of each object. To be protected from unauthorized disclosure and modification.

Additionally defined TSF data categories for this Security Target are given below

D.CONFIG_ITEM	A configuration that can be changed using the Configuration Mechanism.
D.MODULE_CODE	The code of a Module. The code of a module might comprise Java code, native code, code of a native Library or a combination of them. To be protected against unauthorized disclosure and modification. Further to be protected against unauthorized removal or presence forgery.

ST-JCOP62-01

All information provided in this document is subject to legal disclaimers.

D.MODULE_DATA	Private data of a Module, like the contents of its private fields. To be protected from unauthorized disclosure and modification.
D.UPDATE_IMAGE	Can be an update for JCOP6.2 and UpdaterOS. It is sent to the TOE, received by the UpdaterOS. It includes executable code, configuration data, as well as a Sequence Number (Received Sequence Number) and Image Type. To be protected from unauthorized disclosure and modification. It is decrypted using the Package Decryption Key and its signature is verified using the Verification Key. Is also referred to as Additional Code, see [10].
D.TOE_IDENTIFIER	Identification data specific to the TOE

4.1.2 JCOP Threats

The Security Problem Definition for the JCOP component of the TOE adds and refines items regarding the Security Problem Definition described in the JavaCard PP [6]. The threats are listed in <u>Table 31</u> as a reminder.

Table 31. Threats defined in Java Card PP

Threat	Refined
T.CONFID-APPLI-DATA	-
T.CONFID-JCS-CODE	-
T.CONFID-JCS-DATA	-
T.INTEG-APPLI-CODE	-
T.INTEG-APPLI-CODE.LOAD	-
T.INTEG-APPLI-DATA	[REFINED]
T.INTEG-JCS-CODE	-
T.CONFID-APPLI-DATA	-
T.INTEG-JCS-DATA	-
T.SID.1	-
T.SID.2	-
T.CONFID-APPLI-DATA	-
T.EXE-CODE.1	-
T.EXE-CODE.2	-
T.NATIVE	-
T.RESOURCES	-
T.DELETION	-
T.INSTALL	-
T.OBJ-DELETION	-
T.PHYSICAL	-

The following sections define only the refined and additional threats relative to the Java Card PP [6]

4.1.2.1 Integrity

Table 32.

[REFINED]

T.INTEG-APPLI-DATA Integrity of Application Data

The attacker executes an application to alter (part of) another application's data. See SA.INTEG-APPLI-DATA for details. Directly threatened asset(s): D.APP I DATA, D.PIN, D.APP KEYS, D.ISD KEYS, D.VASD KEYS and D.APSD KEYS. This threat is a refinement of the Threat T.INTEG-APPLI-DATA from [6].

4.1.2.2 Card Management

Table 33.

T.UNAUTHORIZED CARD_MNGT

Unauthorized Card Management

The attacker performs unauthorized card management operations (for instance impersonates one of the actor represented on the card) in order to take benefit of the privileges or services granted to this actor on the card such as fraudulent:

- · load of a package file
- · installation of a package file
- extradition of a package file or an applet
- · personalization of an applet or a Security Domain
- · deletion of a package file or an applet
- · privileges update of an applet or a Security Domain

Directly threatened asset(s): D.ISD KEYS, D.APSD KEYS, D.APP C DATA, D.APP I DATA, D.APP CODE, D.SEC DATA, and D.CARD MNGT DATA (any other asset may be jeopardized should this attack succeed, depending on the virulence of the installed application). This security objective is a refinement of the Threats T.INSTALL and

T.DELETION from [6].

T.COM_EXPLOIT

Communication Channel Remote Exploit

An attacker remotely exploits the communication channels established between a third party and the TOE in order to modify or disclose confidential data. All assets are threatened.

T.LIFE_CYCLE

Life Cycle

An attacker accesses to an application outside of its expected availability range thus violating irreversible life cycle phases of the application (for instance, an attacker repersonalizes the application). Directly threatened asset(s): D.APP I DATA, D.APP C DATA, and D.CARD MNGT DATA.

4.1.2.3 Random Numbers

Table 34.

T.RND

Deficiency of Random Numbers

An attacker may predict or obtain information about random numbers generated by the TOE for instance because of a lack of entropy of the random numbers provided. An attacker may gather information about the produced random numbers which might be a problem because they may be used for instance to generate cryptographic keys. Here the attacker is expected to take advantage of statistical properties of the random numbers generated by the TOE without specific knowledge about the TOE's generator. Malfunctions or premature ageing are also considered which may assist in getting information about random numbers.

ST-JCOP62-01

All information provided in this document is subject to legal disclaimers.

4.1.2.4 Config Applet

Table 35.

T.CONFIG

Unauthorized configuration

The attacker tries to change configuration items without authorization. Directly threatened asset(s): D.CONFIG ITEM.

4.1.2.5 OS Update

Table 36.

T.CONFID-UPDATE-I **MAGE.LOAD**

Confidentiality of Update Image - Load

The attacker discloses (part of) the image used to update the TOE in the field while the image is transmitted to the card for installation. See SA.CONFID-UPDATE-IMAGE for details. Directly threatened asset(s): D.UPDATE_IMAGE, D.JCS_CODE, and D.JCS_DATA.

T.UNAUTH-LOAD-UP DATE-IMAGE

Load unauthorized version of Update Image

The attacker tries to upload an unauthorized Update Image. Directly threatened asset(s): D.JCS CODE, D.JCS DATA, D.UPDATE IMAGE.

T.INTEG-UPDATE-IM AGE.LOAD

Integrity of Update Image - Load

The attacker modifies (part of) the image used to update the TOE in the field while the image is transmitted to the card for installation. See SA.INTEG-UPDATE-IMAGE for details. Directly threatened asset(s): D.UPDATE IMAGE, D.JCS CODE, and D.JCS DATA.

T.INTERRUPT-OSU

OS Update procedure interrupted

The attacker tries to interrupt the OS Update procedure (Load Phase through activation of additional code) leaving the TOE in a partially functional state. Directly threatened asset(s): D.JCS_CODE, D.JCS_ DATA, D.UPDATE_IMAGE, D.TOE_IDENTIFIER.

4.1.2.6 Restricted Mode

Table 37.

T.ATTACK-COUNTER | Modification of the Attack Counter

The attacker tries to modify the attack counter without authorization. Directly threatened asset: D.ATTACK COUNTER.

4.1.3 JCOP related Organisational Security Policies

OSP.PROCESS-TOE Identification of the TOE

An accurate identification must be established for the TOE. This requires

that each instantiation of the TOE carries this identification.

OSP.KEY-CHANGE Security Domain Keys Change

The AP shall change its initial security domain keys (APSD) before any operation on its Security Domain.

OSP.SECURITY-DOM

AINS

Security Domains

Security domains can be dynamically created, deleted and blocked

during usage phase in post-issuance mode.

4.1.4 JCOP related Assumptions

A.USE_DIAG Usage of TOE's Secure Communication Protocol by OE

It is assumed that the operational environment supports and uses the secure communication protocols offered by the TOE.

A.USE_KEYS Protected Storage of Keys Outside of TOE

It is assumed that the keys which are stored outside the TOE and which are used for secure communication and authentication between Smart Card and terminals are protected for confidentiality and integrity in their own storage environment. This is especially true for D.APSD_KEYS, D.ISD KEYS, and D.VASD KEYS.

Info: This is to assume that the keys used in terminals or systems are correctly protected for confidentiality and integrity in their own environment, as the disclosure of such information which is shared with the TOE but is not under the TOE control, may compromise the security of the TOE.

A.PROCESS-SEC-IC

Protection during Packaging, Finishing and Personalisation

It is assumed that security procedures are used after delivery of the TOE by the TOE Manufacturer up to delivery to the end consumer to maintain confidentiality and integrity of the TOE and of its manufacturing and test data (to prevent any possible copy, modification, retention, theft or unauthorised use). This means that the Phases after TOE Delivery are assumed to be protected appropriately. The assets to be protected are: The information and material produced and/or processed by the Security IC Embedded Software Developer in Phase 1 and by the Composite Product Manufacturer can be grouped as follows:

- the Security IC Embedded Software including specifications, implementation and related documentation,
- pre-personalisation and personalisation data including specifications of formats and memory areas, test related data,
- · the User Data and related documentation, and
- material for software development support as long as they are not under the control of the TOE Manufacturer.

A.APPS-PROVIDER Application Provider

The AP is a trusted actor that provides basic or secure applications. He is responsible for his security domain keys (D.APSD KEYS).

Info: An AP generally refers to the entity that issues the application. For instance it can be a financial institution for a payment application such as EMV or a transport operator for a transport application.

A.VERIFICATION-AU THORITY

Verification Authority

The VA is a trusted actor who is able to verify bytecode of an application loaded on the card, guarantee and generate the digital signature attached to an application and ensure that its public key for verifying the application signature is on the TOE.

Info: As a consequence, it guarantees the success of the application validation upon loading.

4.2 eUICC

The Securiity Problem Definition for the JCOP component of the TOE is strictly compliant with the Security Problem Definition described in the eUICC PP [8].

ST-JCOP62-01

All information provided in this document is subject to legal disclaimers.

4.3 CSP

The Securiity Problem Definition for the JCOP component of the TOE is strictly compliant with the Security Problem Definition described in the CSP PP [9].

5 Security objectives

5.1 Security Objectives for the TOE

This security target refines the prefix from O to OT for TOE Security Objectives, to distinguish from OE for Environmental Security Objectives.

5.1.1 JCOP

The Security Objectives for the TOE defined in Section 6 of the Java Card Protection Profile [6], which are also applicable for [7] are listed in <u>Table 38</u> and apply entirely to this Security Target.

Table 38. Security Objectives for the TOE shared by all configurations

Security Objective
OT.SID
OT.FIREWALL
OT.GLOBAL_ARRAYS_CONFID
OT.GLOBAL_ARRAYS_INTEG
OT.NATIVE
OT.OPERATE
OT.REALLOCATION
OT.RESOURCES
OT.ALARM
OT.CIPHER
OT.RNG
OT.KEY-MNGT
OT.TRANSACTION
OT.OBJ-DELETION
OT.DELETION
OT.LOAD
OT.INSTALL

The Security objectives in <u>Table 39</u> relate only to Java Card 3.1 products and are defined in [6].

Table 39. Additional Security Objectives for Java Card v3 1

V3.1
Security Objective
OT.ARRAY_VIEWS_CONFID
OT.ARRAY_VIEWS_INTEG

5.1.1.1 Package Sensitive

Defined in Appendix 2, Section 6 of the Java Card PP[6]

• OT.SENSITIVE_RESULTS_INTEG

5.1.1.2 Package Monotonic Counter

Defined in Appendix 2, Section 7 of the Java Card PP[6]

OT.CRT-MNGT

5.1.1.3 Cryptographic Certificate Management

Defined in Appendix 2, Section 8 of the Java Card PP[6], there are no additional secuity objectives, but OT.CIPHER and OT.KEY-MNGT are relevant.

5.1.1.4 Package Key Derivation Functions (KDF)

Defined in Appendix 2, Section 9 of the Java Card PP[6], there are no additional secuity objectives, but OT.CIPHER and OT.KEY-MNGT are relevant.

5.1.1.5 Package System Time

Defined in Appendix 2, Section 10 of the Java Card PP[6], there are no additional secuity objectives, but OT.OPERATE and OT.RESOURCE are relevant.

The following sections describe only additional and refined items.

5.1.1.6 Smart Card Platform

Table 40.

OT.SCP.IC IC Physical Protection

The SCP shall provide all IC security features against physical attacks. This security objective for the environment refers to the point (7) of the security aspect SA.SCP. AppNote: The Security Objectives from [6] for the environment OE.SCP.RECOVERY, OE.SCP.SUPPORT, and OE.SCP.IC are listed as TOE Security Objectives (OT.SCP.RECOVERY, OT.SCP.SUPPORT, and OT.SCP.IC) for the TOE in this section as the Smart Card Platform belongs to the TOE for this evaluation.

Security Target Lite

Iai	ole	40.	continued
-----	-----	-----	-----------

OT.SCP.RECOVERY

SCP Recovery

If there is a loss of power, or if the smart card is withdrawn from the CAD while an operation is in progress, the SCP must allow the TOE to eventually complete the interrupted operation successfully, or recover to a consistent and secure state. This security objective for the environment refers to the security aspect SA.SCP

AppNote: The Security Objectives from [6] for the environment OE.SCP.RECOVERY, OE.SCP.SUPPORT, and OE.SCP.IC are listed as TOE Security Objectives (OT.SCP.RECOVERY, OT.SCP.SUPPORT, and OT.SCP.IC) for the TOE in this section as the Smart Card Platform belongs to the TOE for this evaluation.

OT.SCP.SUPPORT

The SCP shall support the TSFs of the TOE. This security objective refers to the security aspects 2, 3, 4 and 5 of SA.SCP

AppNote: The Security Objectives from [6] for the environment OE.SCP.RECOVERY, OE.SCP.SUPPORT, and OE.SCP.IC are listed as TOE Security Objectives (OT.SCP.RECOVERY, OT.SCP.SUPPORT, and OT.SCP.IC) for the TOE in this section as the Smart Card Platform belongs to the TOE for this evaluation.

OT.IDENTIFICATION

TOE identification

The TOE must provide means to store Initialization Data and Prepersonalization Data in its non-volatile memory. The Initialization Data (or parts of them) are used for TOE identification.

5.1.1.7 Random Numbers

Table 41.

OT.RND

Quality of random numbers

The TOE will ensure the cryptographic quality of random number generation. For instance random numbers shall not be predictable and shall have sufficient entropy. The TOE will ensure that no information about the produced random numbers is available to an attacker since they might be used for instance to generate cryptographic keys.

5.1.1.8 OS Update Mechanism

Table 42.

IMAGE.LOAD

OT.CONFID-UPDATE- Confidentiality of Update Image - Load

The TOE shall ensure that the encrypted image transferred to the device is not disclosed during the installation. The keys used for decrypting the

image shall be kept confidential.

OT.AUTH-LOAD-UPD ATE-IMAGE

Authorization of Update Image - Load

The TOE shall ensure that it is only possible to load an authorized image.

The following Security Objectives have been added to comply to JIL "Security requirements for post-delivery code loading" [10].

Ta	ıh	۵ا	43

OT.SECURE_LOAD_ ACODE

Secure loading of the Additional Code

The Loader of the Initial TOE shall check an evidence of authenticity and integrity of the loaded Additional Code. The Loader enforces that only the allowed version of the Additional Code can be loaded on the Initial TOE. The Loader shall forbid the loading of an Additional Code not intended to be assembled with the Initial TOE. During the Load Phase of an Additional Code, the TOE shall remain secure.

OT.SECURE AC **ACTIVATION**

Secure activation of the Additional Code

Activation of the Additional Code and update of the Identification Data shall be performed at the same time in an Atomic way. All the operations needed for the code to be able to operate as in the Final TOE shall be completed before activation. If the Atomic Activation is successful, then the resulting product is the Final TOE, otherwise (in case of interruption or incident which prevents the forming of the Final TOE), the Initial TOE shall remain in its initial state or fail secure.

OT.TOE IDENTIFICATION

Secure identification of the TOE

The Identification Data identifies the Initial TOE and Additional Code. The TOE provides means to store Identification Data in its non-volatile memory and guarantees the integrity of these data. After Atomic Activation of the Additional Code, the Identification Data of the Final TOE allows identifications of Initial TOE and Additional Code. The user shall be able to uniquely identify Initial TOE and Additional Code(s) which are embedded in the Final TOE.

5.1.1.9 Config Applet

Table 44.

OT.CARD-CONFIGUR | Card Configuration **ATION**

The TOE shall ensure that the customer can only configure customer configuration items and that NXP can configure customer and NXP configuration items. Additionally, the customer can only disable the customer configuration and NXP can disable customer and NXP configuration.

5.1.1.10 Restricted Mode

Table 45.

OT.ATTACK-COUNT ER	Attack Counter The TOE shall ensure that the Attack Counter can only be reset by the ISD or by application of an ECC signed token.
OT.RESTRICTED-MO DE	Restricted Mode The TOE shall ensure that in Restricted Mode all operations return an error except for the limited set of commands that are allowed by the TOE when in Restricted Mode.

5.1.1.11 Applet Management

Table 46.	
OT.APPLI-AUTH	Application Authentication
	The card manager shall enforce the application security policies established by the card issuer by requiring application authentication during application loading on the card. This security objective is a refinement of the Security Objective OT.LOAD from [6]. AppNote: Each application loaded onto the TOE has been signed by a VA. The VA will guarantee that the security policies established by the card issuer on applications are enforced. For example this authority (DAP) or a third party (Mandated DAP) can be present on the TOE as a Security Domain whose role is to verify each signature at application loading.
OT.DOMAIN-RIGHTS	Domain Rights
OT. DOMAIN-NOTITO	The Card issuer shall not get access or change personalized AP Security Domain keys which belong to the AP. Modification of a Security Domain keyset is restricted to the AP who owns the security domain. AppNote: APs have a set of keys that allows them to establish a secure channel between them and the platform. These keys sets are not known by the TOE issuer. The security domain initial keys are changed before any operation on the SD (OE.KEY-CHANGE).
OT.COMM_AUTH	Communication Mutual Authentication
	The TOE shall authenticate the origin of the card management requests that the card receives, and authenticate itself to the remote actor.
OT.COMM_ INTEGRITY	Communication Request Integrity The TOE shall verify the integrity of the card management requests that the card receives.
OT.COMM_ CONFIDENTIALITY	Communication Request Confidentiality The TOE shall be able to process card management requests containing encrypted data.

5.1.2 eUICC

The Security Objectives for the eUICC component of the TOE is strictly compliant with the Security Objectives for the TOE described in the eUICC PP [8].

5.1.3 CSP

The Security Objectives for the CSP component of the TOE is strictly compliant with the Security Objectives for the TOE described in the CSP PP [9].

5.2 Security Objectives for the Environment

5.2.1 JCOP

The Security Objectives for the environment of the JCOP component of the TOE adds items regarding the Security Objectives for the Environment described in Section 6.2 of the Java Card PP [6].

Table 47. Security Objectives for the Environment of the Java Card PP OE.CAP_FILE

ST-JCOP62-01

All information provided in this document is subject to legal disclaimers.

Table 47. Security Objectives for the Environment of the Java Card PP...continued

OE.CARD-MANAGEMENT

OE.SCP.IC

OE.SCP.RECOVERY

OE.SCP.SUPPORT

OE.VERIFICATION

OE.CODE-EVIDENCE

The following sections described only additional and refined items.

Table 48. Additional Security Objectives for the Environment

OE.APPS-PROVIDER Application Provider

The AP shall be a trusted actor that provides applications. The

AP is responsible for its security domain keys.

OE.VERIFICATION-AUTHOR

ITY

Verification Authority

The VA should be a trusted actor who is able to verify bytecode of an application loaded on the card, guarantee and generate the digital signature attached to an application and ensure that its public key for verifying the application signature is on the TOE.

OE.KEY-CHANGE Security Domain Key Change

The AP must change its security domain initial keys before any

operation on it.

OE.SECURITY-DOMAINS Security Domains

Security domains can be dynamically created, deleted and

blocked during usage phase in post-issuance mode.

OE.USE_DIAG Secure TOE communication protocols

Secure TOE communication protocols Secure TOE

communication protocols shall be supported and used by the

environment.

OE.USE KEYS Protection of OPE keys

During the TOE usage, the terminal or system in interaction with the TOE, shall ensure the protection (integrity and confidentiality) of their own keys by operational means and/or procedures.

OE.PROCESS_SEC_IC Protection during composite product manufacturing

Security procedures shall be used after TOE Delivery up to delivery to the end-consumer to maintain confidentiality and integrity of the TOE and of its manufacturing and test data (to prevent any possible copy, modification, retention, theft or unauthorised use). This means that Phases after TOE Delivery up to the end of Phase 6 must be protected appropriately.

OE.CONFID-UPDATE-IMAGE

.CREATE

Confidentiality of Update Image - CREATE

The off-card Update Image Creator ensures that the image is signed and transferred encrypted to the device and is not disclosed during the creation and transfer. The keys used for signing and encrypting the image are kept confidential.

5.2.2 eUICC

The Security Objectives for the Environment of the eUICC component are the same as the Security Objectives for the Environment described in the eUICC PP [8] with the exclusions justified in Section 2.4.3.2.

5.2.3 CSP

The Security Objectives for the Environment of the CSP component are the same as Security Objectives for the Environment described in the CSP PP [9] with the exclusion justified in Section 2.4.3.3.

5.3 Security Objectives Rationales

5.3.1 JCOP

The following rationales of Security Objectives for the JCOP component only covers the modifications regarding the Java Card PP [6] due to additions and refinements in Security Problem Definition and Security Objectives.

5.3.1.1 Threats

5.3.1.1.1 Confidentiality

5.3.1.1.1.1 T.CONFID-UPDATE-IMAGE.LOAD

Table 49.

Objective	Rationale
OT.CONFID-UPDATE- IMAGE.LOAD	Counters the threat by ensuring the confidentiality of D.UPDATE_IMAGE during installing it on the TOE.
OE.CONFID-UPDATE- IMAGE.CREATE	Counters the threat by ensuring that the D.UPDATE_IMAGE is not transfered in plain and that the keys are kept secret.

5.3.1.1.2 Integrity

5.3.1.1.2.1 T.INTEG-UPDATE-IMAGE.LOAD

Table 50.

Objective	Rationale
OT.SECURE_LOAD_ ACODE	Counters the threat directly by ensuring the authenticity and integrity of D.UPDATE_IMAGE.

5.3.1.1.2.2 T.INTEG-APPLI-DATA[REFINED]

Table 51.

Objective	Rationale	
OT.SID	Counters this threat by providing correct identification of applets.	
OT.FIREWALL	Contributes to counter this threat by providing means of separating data.	

ST-JCOP62-01

Table 51. ...continued

Objective	Rationale
OT.GLOBAL_ ARRAYS_INTEG	Counters this threat by ensuring the integrity of the information stored in the APDU buffer. Application data that is sent to the applet as clear text arrives in the APDU buffer, which is a resource shared by all applications.
OT.OPERATE	Counters the threat by ensuring that the firewall, which is dynamically enforced, shall never stop operating.
OT.REALLOCATION	Counters the threat by preventing any attempt to read a piece of information that was previously used by an application but has been logically deleted. It states that any information that was formerly stored in a memory block shall be cleared before the block is reused.
OT.ALARM	Contributes to counter this threat by obtaining clear warning and error messages from the firewall, which is a software tool automating critical controls, so that the appropriate countermeasure can be taken.
OT.CIPHER	Contributes to counter this threat by protecting the data shared or information communicated between applets and the CAD using cryptographic functions.
OT.KEY-MNGT	Counters this threat by providing appropriate management of keys, PINs which are particular cases of an application's sensitive data.
OT.PIN-MNGT	Counters this threat by providing appropriate management of keys, PINs which are particular cases of an application's sensitive data.
OT.TRANSACTION	Counters this threat by providing appropriate management of keys, PINs which are particular cases of an application's sensitive data.
OT.CARD-MANAGEM ENT	Contributes to counter this threat by controlling the access to card management functions.
OT.SCP.RECOVERY	Intended to support the OT.OPERATE and OT.ALARM objectives of the TOE, thus indirectly related to the threats that these objectives contribute to counter.
OT.SCP.SUPPORT	Intended to support the OT.OPERATE and OT.ALARM objectives of the TOE, thus indirectly related to the threats that these objectives contribute to counter.
OE.CODE-EVIDENCE	Contributes to counter this threat by ensuring that the application code loaded into the platform has not been changed after code verification, which ensures code integrity and authenticity.
OT.DOMAIN-RIGHTS	Contributes to counter this threat by ensuring that personalization of the application by its associated security domain is only performed by the authorized AP.
OE.VERIFICATION	Contributes to counter the threat by checking the bytecode.

5.3.1.1.3 Card Management

5.3.1.1.3.1 T.UNAUTHORIZED_CARD_MNGT

Table 52.

Objective	Rationale
OT.CARD-MANAGEM ENT	Contributes to counter this threat by controlling the access to card management functions such as the loading, installation, extradition or deletion of applets.

Table 52. ...continued

Objective	Rationale
OT.DOMAIN-RIGHTS	Contributes to counter this threat by restricting the modification of an AP security domain keyset to the AP who owns it.
OT.COMM_AUTH	Contributes to counter this threat by preventing unauthorized users from initiating a malicious card management operation.
OT.COMM_ INTEGRITY	Contributes to counter this threat by protecting the integrity of the card management data while it is in transit to the TOE.
OT.APPLI-AUTH	Counters this threat by ensuring that the loading of a package is safe.

5.3.1.1.3.2 T.COM_EXPLOIT

Table 53.

Objective	Rationale
OT.COMM_AUTH	Contributes to counter this threat by preventing unauthorized users from initiating a malicious card management operation.
OT.COMM_ INTEGRITY	Contributes to counter this threat by protecting the integrity of the card management data while it is in transit to the TOE.
OT.COMM_ CONFIDENTIALITY	Contributes to counter this threat by preventing from disclosing encrypted data transiting to the TOE.

5.3.1.1.3.3 T.LIFE_CYCLE

Table 54.

Objective	Rationale
OT.CARD-MANAGEM ENT	Contributes to counter this threat by controlling the access to card management functions such as the loading, installation, extradition or deletion of applets.
OT.DOMAIN-RIGHTS	Contributes to counter this threat by restricting the use of an AP security domain keysets, and thus the management of the applications related to this SD, to the AP who owns it.

5.3.1.1.4 Random Numbers

5.3.1.1.4.1 T.RND

Table 55.

Objective	Rationale
OT.RND	Counters the threat by ensuring the cryptographic quality of random number generation. For instance random numbers shall not be predictable and shall have sufficient entropy. Furthermore, the TOE ensures that no information about the produced random numbers is available to an attacker.

5.3.1.1.5 Config Applet

5.3.1.1.5.1 T.CONFIG

Table 56.

Table 50.	
Objective	Rationale
OT.CARD-CONFIGUR ATION	Counters the threat by ensuring that the customer can only read and write customer configuration items using the Customer Configuration Token and NXP can read and write configuration items using the NXP Configuration Token generation key. If access is disabled configuration items can not be read or written.

5.3.1.1.6 OS Update

5.3.1.1.6.1 T.UNAUTH-LOAD-UPDATE-IMAGE

Table 57.

Objective	Rationale
OT.SECURE_LOAD_ ACODE	Counters the threat directly by ensuring that only authorized (allowed version) images can be installed.
OT.AUTH-LOAD-UPD ATE-IMAGE	Counters the threat directly by ensuring that only authorized (allowed version) images can be loaded.

5.3.1.1.6.2 T.INTERRUPT-OSU

Table 58.

Objective	Rationale
OT.SECURE_LOAD_ ACODE	Counters the threat directly by ensuring that the TOE remains in a secure state after interruption of the OS Update procedure (Load Phase).
OT.TOE_ IDENTIFICATION	Counters the threat directly by ensuring that D.TOE_IDENTIFICATION is only updated after successful OS Update procedure.
OT.SECURE_AC_ ACTIVATION	Counters the threat directly by ensuring that the update OS is only activated after successful (atomic) OS Update procedure.

5.3.1.1.7 Restricted Mode

5.3.1.1.7.1 T.ATTACK-COUNTER

Table 59.

Objective	Rationale
OT.ATTACK-COUNTE R	Counters the threat by ensuring that only the ISD can reset the Attack Counter.
OT.RESTRICTED-MO DE	Counters the threat by ensuring that only the ISD can reset the Attack Counter.

5.3.1.1.8 Miscellaneous

5.3.1.1.8.1 T.PHYSICAL

The rationale for T.PHYSICAL given in the Java Card PP [6] is augmented with the JCOP Security Objective for Restricted Mode.

ST-JCOP62-01

All information provided in this document is subject to legal disclaimers.

Table 60.

Objective	Rationale
OT.SCP.IC	Counters phyiscal attacks. Physical protections rely on the underlying platform and are therefore an environmental issue.
OT.RESTRICTED-MO DE	Contributes to counter the threat by ensuring that if the limit of the Attack Counter is reached only limited functionality is available.

5.3.1.2 Assumptions

5.3.1.2.1 A.USE_DIAG

Table 61.

Objective	Rationale
OE.USE_DIAG	Directly upholds this assumption.

5.3.1.2.2 A.USE_KEYS

Table 62.

Objective	Rationale
OE.USE_KEYS	Directly upholds this assumption.

5.3.1.2.3 A.PROCESS-SEC-IC

Table 63.

Objective	Rationale
OE.PROCESS_SEC_ IC	Directly upholds this assumption.

5.3.1.2.4 A.APPS-PROVIDER

Table 64.

Objective	Rationale
OE.APPS-PROVIDER	Directly upholds this assumption.

5.3.1.2.5 A.VERIFICATION-AUTHORITY

Table 65.

Objective	Rationale
OE.VERIFICATION-A UTHORITY	Directly upholds this assumption.

5.3.1.3 Organizational Security Policies

5.3.1.3.1 OSP.PROCESS-TOE

Table 66.

Objective	Rationale	
OT.IDENTIFICATION	Enforces this organisational security policy by ensuring that the TOE can be uniquely identified.	

ST-JCOP62-01

All information provided in this document is subject to legal disclaimers.

5.3.1.3.2 OSP.KEY-CHANGE

Table 67.

Objective	Rationale	
OE.KEY-CHANGE	Enforces the OSP by ensuring that the initial keys of the security domain are changed before any operation on them are performed.	

5.3.1.3.3 OSP.SECURITY-DOMAINS

Table 68.

Objective	Rationale	
OE.SECURITY-DOMA INS	Enforces the OSP by dynamically create, delete, and block the security domain during usage phase in post-issuance mode.	

5.3.2 eUICC

The rationales of applicable Security Objectives for the eUICC component and for its Environment are strictly the same in the eUICC PP [8].

5.3.3 CSP

The rationales of applicable Security Objectives for the CSP component and its environment are strictly the same in the CSP PP [9].

6 Extended Components Definition

6.1 JCOP

Following extended components have been taken with no modification from the claimed Java Card PP [6]:

- FCS RNG.
- FCS CKM.5

Additionally, the following extended components have been taken with no modification from the Smartcard IC Platform PP [5]:

• FAU_SAS.1

6.2 eUICC

Following extended components have been taken with no modification from the claimed eUICC PP [8]:

• FIA_API, FPT_EMS (renamed FPT_EMSEC) and FCS_RNG.

6.3 CSP

Following extended components have been taken with no modification from the claimed CSP PP [9]:

• FCS_RNG, FCS_CKM.5, FIA_API, FPT_TCT, FPT_TIT, FPT_ISA, FPT_ESA, FDP_SDC.

ST-JCOP62-01

All information provided in this document is subject to legal disclaimers.

Security Requirements (ASE_REQ)

7.1 Security Functional Requirements

7.1.1 JCOP

The Security Functional Requirements for the JCOP component of the TOE implements all SFRs of the the Java Card PP [6]; however some are refined and some are added (see Conformance Claim Rationale).

In the following, only modified or added items regarding the Java Card PP [6] are described.

7.1.1.1 SFRs content items definitions

Additional groups used for readability purposes are defined:

Table 69. Requirement Groups

Group	Description	
Configuration	SFRs related to NXP Proprietary product configuration feature.	
OS UPdate	SFRs related to NXP Proprietary OS Update feature	
Restricted Mode	SFRs related to NXP Proprietary Restricted Mode.	

Additional subjects acting on behalf of TOE users are defined:

Table 70. Java Card Subject Descriptions

Subjects	Descriptions	
S.SD	A GlobalPlatform Security Domain representing on the card a off- card entity. This entity can be the Issuer, an Application Provider, the Controlling Authority or the Verification Authority.	
S.OSU	OSU provides secure functionality to update the TOE operating system with an image created by a trusted off-card entity (S.UpdateImageCreator)	
S.UpdateImageCreator	The off-card Update Image Creator ensures that the image is signed and transferred encrypted to the device and is not disclosed during the creation and transfer. The keys used for signing and encrypting the image are kept confidential.	
S.Customer	The subject that has the Customer Configuration Token.	
S.NXP	The subject that has the NXP Configuration Token generation key.	
S.ConfigurationMecha nism	On card entity which can read and write configuration items.	

No additional objects are defined.

Additional security attributes linked to subjects, objects and information are defined:

Table 71. Security attribute description

Security attributes	Description
Attack Counter	Attack Counter

ST-JCOP62-01

PUBLIC

All information provided in this document is subject to legal disclaimers.

Table 71. Security attribute description...continued

Security attributes	Description		
Current Sequence Number	The current number of a valid OS installed on the TOE or current number of a OS update step during update process.		
Final Sequence Number	The sequence number which is reached after completing the update process. This is uniquely linked to the JCOP version of the final TOE.		
Image Type	Type of D.UPDATE_IMAGE. Can be either Upgrade, Self Update or Downgrade.		
Reference Sequence Number	Is the sequence number which the TOE has before the update process is started. This is uniquely linked to the JCOP version of the initial TOE.		
Address Space	Accessible memory portion.		
Verification Key	Key to verify integrity of D.UPDATE_IMAGE.		
Decryption Key	Key for decrypting D.UPDATE_IMAGE.		
Customer Configuration Token generation key	The customer key to generate tokens for product configuration.		
NXP Configuration Token generation key	The NXP key to generate tokens for product configuration.		
Attack Counter Token Key	The key to generate tokens for Attack Counter Reset.		
NXP Configuration Access	The NXP Configuration Access can either be enabled or disabled.		
Customer Configuration Access	The Customer Configuration Access can either be enabled or disabled.		
Access privilege	For each configuration item the access privilege attribute defines who (Customer and/or NXP) is allowed to read/write the item.		
Key Set	Key Set for Secure Channel.		
Received Sequence Number	Sequence number of the uploaded D.UPDATE_IMAGE.		
Security Level	Secure Communication Security Level defined in Section 10.6 of [29].		
Secure Channel Protocol	Secure Channel Protocol version used.		
Session Key	Secure Channel's session key.		
Sequence Counter	Secure Channel Session's Sequence Counter.		
ICV	Secure Channel Session's ICV.		
CPU Mode	The execution mode of the CPU. Can be either Application Privileged Mode, Application Unprivileged Mode and Shared Mode. The modes Service Privileged and Service Unprivileged are reserved to the Security Software execution.		
MMU Segment Table	Defines the memory areas which can be accessed for read/write/ execute.		
Special Function Registers	Special Function Registers allow to set operation modes of functional blocks of the hardware.		
Card Life Cycle	Defined in Section 5.1.1 of [29].		
Privileges	Defined in Section 6.6.1 of [29].		

Table 71. Security attribute description...continued

Security attributes	Description	
Life-cycle Status	Defined in Section 5.3.2 of v.	

Additional operations are defined:

Table 72. Operation Description

- and the special control of the special cont		
Operations	Description	
OP.READ_CONFIG_ ITEM	Reading a Config Item from the configuration area.	
OP.MODIFY_ CONFIG_ITEM	Writing of a Config Item.	
OP.USE_CONFIG_ ITEM	Operational usage of Config Items by subjects inside the TOE.	
OP.TRIGGER_ UPDATE	APDU Command that initializes the OS Update procedure.	

7.1.1.2 COREG_LC Security Functional Requirements

The list of SFRs of this category are taken from [6].

7.1.1.2.1 Firewall policy

The following table provides the assignments and/or selections of related SFRs taken from the Java Card PP [6]:

Table 73.

SFR ID	Selection / Assignment text	Selection / Assignment value
FDP_IFF.1.3/ JCVM	[assignment: additional information flow control SFP rules]	no additional information flow control SFP rules
FDP_IFF.1.4/ JCVM	[assignment: rules, based on security attributes, that explicitly authorise information flows]	none
FDP_IFF.1.5/ JCVM	[assignment: rules, based on security attributes, that explicitly authorise information flows]	none

7.1.1.2.2 Application Programming Interface

The following table (<u>Table 74</u>) provides the assignments and/or selections of related SFRs taken from the Java Card PP [6]:

Table 74. API SFRs

SFR ID	Selection / Assignment text	Selection / Assignment value
FCS_CKM.1.1/	[assignment: cryptographic key generation algorithm]	JCOP RNG

Table 74. API SFRs...continued

SFR ID	Selection / Assignment text	Selection / Assignment value
	[assignment: cryptographic key sizes]	DES: Key lengths - LENGTH_DES3_2KEY, LENGTH_DES3_3KEY bit, AES: Key lengths - LENGTH_AES_128, LENGTH_AES_192, LENGTH_AES_256 bit RSA-CRT and RSA: Any length that is a multiple of 32 from 512 to 2048 bits, ECC: Key lengths - Any length from 128 to 528 bits
	[assignment: list of standards]	[48]
FCS_CKM.4.1/	[assignment: cryptographic key destruction method]	physically overwriting the keys in a randomized manner]
	[assignment: list of standards]	none
FCS_COP.1.1 [GCM]	[assignment: list of cryptographic operations]	decryption and encryption
	[assignment: cryptographic algorithm]	AES in GCM mode
	[assignment: cryptographic key sizes]	128 bits
	[assignment: list of standards]	FIPS 197 [50], Recommendation for BlockCipher [57]
FCS_COP.1.1 [TripleDES]	[assignment: list of cryptographic operations]	decryption and encryption
	[assignment: cryptographic algorithm]	 ALG_DES_CBC_ISO9797_M1 ALG_DES_CBC_ISO9797_M2 ALG_DES_CBC_NOPAD ALG_DES_ECB_ISO9797_M1 ALG_DES_ECB_ISO9797_M2 ALG_DES_ECB_NOPAD ALG_DES_CBC_PKCS5 ALG_DES_ECB_PKCS5
	[assignment: cryptographic key sizes]	LENGTH_DES3_2KEY, LENGTH_DES3_ 3KEY]
	[assignment: list of standards]	for ALG_DES_ECB_ISO9797_M2 see Java Card API Spec [26], for the rest see both [26] and JCOPX API [11]
FCS_COP.1.1 [AES]	[assignment: list of cryptographic operations]	decryption and encryption
	[assignment: cryptographic algorithm]	 ALG_AES_BLOCK_128_CBC_NOPAD ALG_AES_BLOCK_128_CBC_NOPAD_STANDARD ALG_AES_BLOCK_128_ECB_NOPAD ALG_AES_CBC_ISO9797_M2 ALG_AES_CBC_ISO9797_M2_STANDARD ALG_AES_ECB_ISO9797_M2 ALG_AES_ECB_ISO9797_M2 ALG_AES_ECB_PKCS5 ALG_AES_ECB_PKCS5
	[assignment: cryptographic key sizes]	LENGTH_AES_128, LENGTH_AES_192 and LENGTH_AES_256

Table 74. API SFRs...continued

SFR ID	Selection / Assignment text	Selection / Assignment value
	[assignment: list of standards]	for ALG_AES_BLOCK_128_CBC_NOPAD_see API specified in JCOPX [11], for the rest see Java Card API Spec [26]
FCS_COP.1.1 [RSACipher]	[assignment: list of cryptographic operations]	decryption and encryption
	[assignment: cryptographic algorithm]	ALG_RSA_NOPADALG_RSA_PKCS1ALG_RSA_PKCS1_OAEP
	[assignment: cryptographic key sizes]	any key length that is amultiple of 32 between 512 and 2048 bits
	[assignment: list of standards]	Java Card API Spec [26] and for the 32 bit step range see API specified in JCOPX [11]
FCS_COP.1.1 [ECDH_	[assignment: list of cryptographic operations]	Diffie-Hellman Key Agreement
P1363]	[assignment: cryptographic algorithm]	 ALG_EC_SVDP_DH ALG_EC_SVDP_DH_KDF ALG_EC_SVDP_DH_PLAIN ALG_EC_SVDP_DHC ALG_EC_SVDP_DHC_KDF ALG_EC_SVDP_DHC_PLAIN ALG_EC_SVDP_DH_PLAIN_XY
	[assignment: cryptographic key sizes]	LENGTH_EC_FP_224,LENGTH_EC_FP_ 256,LENGTH_EC_FP_384,LENGTH_EC_FP_ 521 and from 224 bit to 528 bit in 1 bit steps]
	[assignment: list of standards]	Java Card API Spec [26] and for ALG_EC_SVDP_DH_PLAIN_or 1 bit step range key size see API specified in JCOPX [11]]
FCS_COP.1.1 [DESMAC]	[assignment: list of cryptographic operations]	MAC generation and verification
	[assignment: cryptographic algorithm]	Triple-DES in outer CBC for Mode: • ALG_DES_MAC4_ISO9797_1_M1_ALG3 • ALG_DES_MAC4_ISO9797_1_M2_ALG3 • ALG_DES_MAC4_ISO9797_M1 • ALG_DES_MAC4_ISO9797_M2 • ALG_DES_MAC8_ISO9797_1_M1_ALG3 • ALG_DES_MAC8_ISO9797_1_M2_ALG3 • ALG_DES_MAC8_ISO9797_M1 • ALG_DES_MAC8_ISO9797_M2 • ALG_DES_MAC8_ISO9797_M2 • ALG_DES_MAC8_NOPAD • ALG_DES_MAC4_PKCS5 • ALG_DES_MAC8_PKCS5
	[assignment: cryptographic key sizes]	LENGTH_DES3_2KEY, LENGTH_DES3_3KEY
	[assignment: list of standards]	Java Card API Spec [26] and JCOPX API [11]

Table 74. API SFRs...continued

Table 74. API S	Selection / Assignment text	Selection / Assignment value
	[assignment: list of cryptographic operations]	digital signature generation and verification
PKCS1]	[assignment: cryptographic algorithm]	 ALG_RSA_SHA_224_PKCS1 ALG_RSA_SHA_224_PKCS1_PSS ALG_RSA_SHA_256_PKCS1 ALG_RSA_SHA_256_PKCS1_PSS ALG_RSA_SHA_384_PKCS1 ALG_RSA_SHA_384_PKCS1 ALG_RSA_SHA_512_PKCS1 ALG_RSA_SHA_512_PKCS1 ALG_RSA_SHA_512_PKCS1_PSS SIG_CIPHER_RSA in combination with MessageDigest.ALG_SHA_256, MessageDigest.ALG_MessageDigest.ALG_SHA_512 and in combination with Cipher.PAD_PKCS1_OAEP
	[assignment: cryptographic key sizes]	any key length that is a multiple of 32 between 512 and 2048 bits
	[assignment: list of standards]	Java Card API Spec [26] and for the 32 bit step range see API specified in JCOPX [11]
FCS_COP.1.1 [ECSignature]	[assignment: list of cryptographic operations]	digital signature generation and verification
	[assignment: cryptographic algorithm]	 ALG_ECDSA_SHA_224 ALG_ECDSA_SHA_256 ALG_ECDSA_SHA_384 ALG_ECDSA_SHA_512 SIG_CIPHER_ECDSA in combination with MessageDigest.ALG_SHA_256 or MessageDigest.ALG_SHA_384 or MessageDigest.ALG_SHA_512
	[assignment: cryptographic key sizes]	LENGTH_EC_FP_128,LENGTH_EC_FP_160, LENGTH_EC_FP_192, LENGTH_EC_FP_224, LENGTH_EC_FP_256, LENGTH_EC_FP_384, LENGTH_EC_FP_521 and from 128 bit to 528 bit in 1 bit steps
	[assignment: list of standards]	Java Card API Spec [26] and for 1 bit step range key size see API specified in JCOPX [11]
FCS_COP.1.1 [SHA]	[assignment: list of cryptographic operations]	secure hash computation
	[assignment: cryptographic algorithm]	 ALG_SHA ^[1] ALG_SHA_224 ALG_SHA_256 ALG_SHA_384 ALG_SHA_512
	[assignment: cryptographic key sizes]	 LENGTH_SHA LENGTH_SHA_224 LENGTH_SHA_256 LENGTH_SHA_384 LENGTH_SHA_512

Table 74. API SFRs...continued

SFR ID	Selection / Assignment text	Selection / Assignment value
	[assignment: list of standards]	Java Card API Spec [26], FIPS 180-4[51] FIPS 202-2015[53]
FCS_COP.1.1 [AES_CMAC]	[assignment: list of cryptographic operations]	CMAC generation and verification
	[assignment: cryptographic algorithm]	ALG_AES_CMAC16SIG_CIPHER_AES_CMAC16ALG_AES_CMAC16_STANDARD
	[assignment: cryptographic key sizes]	LENGTH_AES_128, LENGTH_AES_192 and LENGTH_AES_256 bit
	[assignment: list of standards]	assignment: see Java Card API Spec [26] and the JCOPX API specified in [11]
FCS_COP.1.1 [HMAC]	[assignment: list of cryptographic operations]	HMAC generation and verification
	[assignment: cryptographic algorithm]	ALG_HMAC_SHA_256 ALG_HMAC_SHA_384 ALG_HMAC_SHA_512
	[assignment: cryptographic key sizes]	LENGTH_SHA_256,LENGTH_SHA_384 and LENGTH_SHA_512 bit
	[assignment: list of standards]	Java Card specification [26] and JCOPX API [11]
FCS_COP.1.1 [TDES_CMAC]	[assignment: list of cryptographic operations]	message authentication and verification
	[assignment: cryptographic algorithm]	ALG_DES_CMAC8 SIG_CIPHER_DES_CMAC8
	[assignment: cryptographic key sizes]	LENGTH_DES3_2KEY and LENGTH_DES3_ 3KEY bit
	[assignment: list of standards]	see API specified in JCOPX [11]
FCS_COP.1.1 [DAP]	[assignment: list of cryptographic operations]	verification of the DAP signature attached to Executable Load Applications
	[assignment: cryptographic algorithm]	ALG_RSA_SHA_PKCS1 ALG_ECDSA_SHA_256
	[assignment: cryptographic key sizes]	LENGTH_RSA_1024, LENGTH_EC_FP_256
	•	

^[1] Due to mathematical weakness only resistant against AVA_VAN.5 for temporary data (e.g. as used for generating session keys), but not if repeatedly applied to the same input data.

<u>Table 38</u> provides the assignments and/or selections of related SFRs taken from the Java Card PP [6] which are applicable only for JCOP 6.2 R2.x configuration

Table 75. SFRs applicable from JCOP 6.2 R2

SFR ID	Selection / Assignment text	Selection / Assignment value
FCS_COP.1.1 [AES_XTS]	[assignment: list of cryptographic operations]	decryption and encryption

Table 75. SFRs applicable from JCOP 6.2 R2...continued

SFR ID	Selection / Assignment text	Selection / Assignment value
	[assignment: cryptographic algorithm]	ALG_AES_XTS
	[assignment: cryptographic key sizes]	LENGTH_AES_256 LENGTH_AES_512
	[assignment: list of standards]	[26]

<u>Table 39</u>provides the assignments and/or selections of related SFRs taken from the Java Card PP [6] which are applicable for the supported optional augmentation packages.

Table 76. Augmentation Package SFRs

SFR ID	Selection / Assignment text	Selection / Assignment value
FCS_COP.1.1/ CRT_MNGT	[assignment: list of cryptographic operations]	verification of X.509 Certificate
	[assignment: cryptographic algorithm]	 RSASSA_PSS with the digest SHA1_HASH SHA224_HASH SHA384_HASH SHA512_HASH PKSC#1 V1.5 with the digest ALG_MD5 SHA1_HASH SHA224_HASH SHA256_HASH SHA512_HASH SHA512_HASH SHA512_HASH SHA514_HASH SHA514_HASH SHA514_HASH SHA514_HASH SHA514_HASH SHA5154_HASH SHA5156_HASH SHA516_HASH SHA516_HASH SHA516_HASH SHA516_HASH SHA516_HASH SHA516_HASH SHA516_HASH SHA516_HASH
	[assignment: cryptographic key sizes]	for RSA see FCS_COP.1.1[RSASignature-PKCS1], for ECDSA see FCS_COP.1.1[ECSignature]
	[assignment: list of standards]	[26], [61]
FCS_CKM.5.1/ KDF	[assignment: key type]	AESKey, DESKey, HMACKey and GenericSecretKey
	[assignment: input parameters]	KDFCounterModeSpec, KDFIcaoMrtdSpec, KDFAnsiX963Spec, KDFHmacSpec
	[assignment: cryptographic key derivation algorithm]	ALG_KDF_COUNTER_MODEALG_KDF_ICAO_MRTDALG_KDF_ANSI_X9_63ALG_KDF_HKDF
	[assignment: cryptographic key sizes]	output length according to algorithm specification, limited to 896 bytes by JCOP
	[assignment: list of standards]	[26]

7.1.1.2.3 Card_security_management

The following table provides the assignments and/or selections of related SFRs taken from the Java Card PP [6]:

Table 77.

SFR ID	Selection / Assignment text	Selection / Assignment value
FAU_ARP.1.1	[assignment: list of other actions]	response with error code to S.CAD
	Refinement [assignment: list of other runtime errors]	none
FDP_SDI.2.1	[assignment: integrity errors]	integrity errors
[DATA]	[assignment: user data attributes]	integrity protected data Application Note - The following data elements have the user data attribute "integrity protected data": D.APP_KEYS D.PIN D.TOE_IDENTIFIER
FDP_SDI.2.2 [DATA]	[assignment: action to be taken]	reset the card session for integrity errors
FPR_UNO.1.1	[assignment: list of users and/ or subjects]	all users
	[assignment: list of operations]	all operations
	[assignment: list of objects]	D.APP_KEYs, D.PIN
	[assignment: list of protected users and/or subjects].	another user
FPT_TDC.1.2	[assignment: list of interpretation rules to be applied by the TSF]	none

7.1.1.2.4 AID Management

The following table provides the assignments and/or selections of related SFRs taken from the Java Card PP [6]:

Table 78.

SFR ID	Selection / Assignment text	Selection / Assignment value
FIA_ USB.1.1[AID]	[assignment: list of user security attributes] [1]	Package AID
FIA_ USB.1.2[AID]	[assignment: rules for the initial association of attributes]	each uploaded package is associated with an unique Package AID
FIA_ USB.1.3[AID]	[assignment: rules for the changing of attributes]	the initially assigned Package AID is unchangeable

^[1] assignment completed in Java Card PP and no refinement claimed here

7.1.1.3 INSTG Security Functional Requirements

The following table provides the assignments and/or selections of related SFRs taken from the Java Card PP [6]:

Note that the SFR FDP_ITC.2[INSTALLER] has been refined and is now part of the card management SFRs (FDP_ITC.2[CCM]).

Table 79.

SFR ID	Selection / Assignment text	Selection / Assignment value
FPT_RCV.3.1 [Installer]	[assignment: list of failures/ service discontinuities]	none
FPT_RCV.3.2 [Installer]	[assignment: list of failures/ service discontinuities]	a failure during load/installation of a package/ applet and deletion of a package/applet/object
FPT_RCV.3.3 [Installer]	[assignment: quantification]	0%

7.1.1.4 ADELG Security Functional Requirements

No assignments nor selections are needed for this group of SFRs defined the Java Card PP [6].

7.1.1.5 RMIG Security Functional Requirements

Not used in this ST because RMI is optional in PP [6] and the TOE does not support RMI.

7.1.1.6 ODELG Security Functional Requirements

No assignments nor selections are needed for this group of SFRs defined the Java Card PP [6].

7.1.1.7 CarG Security Functional Requirements

The card management SFRs from the PP [6] are refined by, replaced by and/or completed with the following SFRs.

FDP_UIT.1 [CCM] Data exchange integrity (CCM)

(refines FDP_UIT.1/CM)

Hierarchical to: No other components.

Dependencies: [FDP_ACC.1 Subset access control, or FDP_IFC.1 Subset

information flow control] [FTP_ITC.1 Inter-TSF trusted channel, or

FTP TRP.1 Trusted path].

FDP_UIT.1.1 [CCM] The TSF shall enforce the [assignment: Secure Channel

Protocol information flow control policy and the Security

Domain access control policy] to [selection:receive] user data
in a manner protected from [selection:modification, deletion,

insertion and replay] errors.

ST-JCOP62-01

All information provided in this document is subject to legal disclaimers.

FDP UIT.1.2 [CCM] The TSF shall be able to determine on receipt of user data,

whether [selection: modification, deletion, insertion, replay]

has occurred.

FDP_ROL.1 [CCM] Basic rollback (CCM)

(added)

Hierarchical to: No other components.

Dependencies: [FDP_ACC.1 Subset access control, or FDP_IFC.1 Subset

information flow control]

FDP_ROL.1.1

[CCM]

The TSF shall enforce [assignment: Security Domain access control policy] to permit the rollback of the [assignment: installation operation] on the [assignment: executable files

and application instances].

FDP_ROL.1.2

[CCM]

The TSF shall permit operations to be rolled back within the **[assignment: boundaries of available memory before the**

card content management function started].

FDP_ITC.2 [CCM] Import of user data with security attributes (CCM)

(replaces FDP_ITC.2/ INSTALLER)

Hierarchical to: No other components.

Dependencies: [FDP ACC.1 Subset access control, or FDP IFC.1 Subset

information flow control] [FTP_ITC.1 Inter-TSF trusted channel, or FTP_TRP.1 Trusted path] FPT_TDC.1 Inter-TSF basic TSF data

consistency

FDP_ITC.2.1 [CCM] The TSF shall enforce the [assignment: Security Domain

access control policy and the Secure Channel Protocol information flow policy] when importing user data, controlled

under the SFP, from outside of the TOE.

FDP_ITC.2.2 [CCM] The TSF shall ignore any security attributes associated with the

imported user data.

FDP_ITC.2.3 [CCM] The TSF shall ensure that the protocol used provides for the

unambiguous association between the security attributes and the

user data received.

FDP_ITC.2.4 [CCM] The TSF shall ensure that interpretation of the security attributes

of the imported user data is as intended by the source of the user

data.

FDP_ITC.2.5 [CCM] The TSF shall enforce the following rules when importing

user data controlled under the SFP from outside the TOE: [assignment:Package loading is allowed only if, for each dependent package, its AID attribute is equal to a resident package AID attribute, the major (minor) Version attribute associated to the dependent package is lesser than or equal to the major (minor) Version attribute associated to the

resident package ([24], §4.5.2).].

Application Note This SFR also covers security functionality required by

Amendment A of the GP specification [30], i.e. personalizing SDs

and loading ciphered load files.

FPT_FLS.1 [CCM] Failure with preservation of secure state (CCM)

(added)

Hierarchical to: No other components.

Dependencies: No dependencies.

FPT FLS.1.1 [CCM] The TSF shall preserve a secure state when the following types

of failures occur: [assignment: the Security Domain fails to load/install an Executable File/application instance as

described in [25], Section 11.1.5].

FDP_ACC.1 [SD] Subset access control (SD)

(added)

Hierarchical to: No other components.

Dependencies: FDP_ACF.1 Security attribute based access control.

FDP_ACC.1.1 [SD] The TSF shall enforce the **[assignment: Security Domain**

access control policy] on [assignment:

• Subjects: S.INSTALLER, S.ADEL, S.CAD (from [6]) and S.SD

• Objects: Delegation Token, DAP Block and Load File

• Operations: GlobalPlatform's card content management APDU

commands and API methods

].

FDP_ACF.1 [SD] Security attribute based access control (SD)

ST-JCOP62-01

All information provided in this document is subject to legal disclaimers.

(added)

Hierarchical to: No other components.

Dependencies: FDP ACC.1 Subset access control FMT MSA.3 Static attribute

initialisation

FDP ACF.1.1 [SD]

The TSF shall enforce the [assignment: Security Domain access control policy] to objects based on the following [assignment:

- · Subjects:
 - S.INSTALLER, defined in [6] and represented by the GlobalPlatform Environment (OPEN) on the card, the Card Life Cycle attributes (defined in Section 5.1.1 of [29])
 - S.ADEL, also defined in [6] and represented by the GlobalPlatform Environment (OPEN) on the card
 - S.SD receiving the Card Content Management commands (through APDUs or APIs) with a set of Privileges (defined in Section 6.6.1 of [29]), a Life-cycle Status (defined in Section 5.3.2 of [29]) and a Secure Communication Security Level (defined in Section 10.6 of [29])
 - S.CAD, defined in [6], the off-card entity that communicates with the S.INSTALLER and S.ADEL through S.SD
- Objects:
 - The Delegation Token, in case of Delegated Management operations, with the attributes Present or Not Present
 - The DAP Block, in case of application loading, with the attributes Present or Not Present
 - The Load File or Executable File, in case of application loading, installation, extradition or registry update, with a set of intended privileges and its targeted associated SD AID.
- Mapping subjects/objects to security attributes:
 - S.INSTALLER: Security Level, Card Life Cycle, Lifecycle Status, Privileges, Resident Packages, Registered Applets
 - S.ADEL: Active Applets, Static References, Card Life Cycle, Life-cycle Status, Privileges, Applet Selection Status, Security Level
 - S.SD: Privileges, Life-cycle Status, Security Level
 - S.CAD: Security Level

]

FDP_ACF.1.2 [SD]

The TSF shall enforce the following rules to determine if an operation among controlled subjects and controlled objects is allowed: [assignment: Runtime behavior rules defined by GlobalPlatform for:

loading (Section 9.3.5 of [29])

ST-JCOP62-01

All information provided in this document is subject to legal disclaimers.

- installation (Section 9.3.6 of [29])
- extradition (Section 9.4.1 of [29])
- registry update (Section 9.4.2 of [29])
- content removal (Section 9.5 of [29])

1

FDP_ACF.1.3 [SD]

The TSF shall explicitly authorise access of subjects to objects based on the following additional rules: [assignment: none]

FDP ACF.1.4 [SD]

The TSF shall explicitly deny access of subjects to objects based on the following additional rules: [assignment: when at least one of the rules defined by GlobalPlatform does not hold]

Application Note

FDP_ACF.1.2

[SD]

- This policy introduces the notion of reachability, which provides a general means to describe objects that are referenced from a certain applet instance or package.
- S.ADEL calls the "uninstall" method of the applet instance to be deleted, if implemented by the applet, to inform it of the deletion request. The order in which these calls and the dependencies checks are performed are out of the scope of this protection profile.

FMT_MSA.1 [SD]

Management of security attributes (SD)

(added)

Hierarchical to:

No other components.

Dependencies:

[FDP ACC.1 Subset access control, or FDP IFC.1 Subset information flow control], FMT_SMR.1 Security roles, FMT_SMF.1

Specification of Management Functions

FMT MSA.1.1 [SD]

The TSF shall enforce the **[assignment: Security Domain** access control policy] to restrict the ability to [selection: modify] the security attributes [assignment:

- · Card Life Cycle,
- · Privileges,
- Life-cycle Status,
- · Security Level.

1 to [assignment: the Security Domain and the application instance itself].

FMT MSA.3 [SD]

Static attribute initialisation (SD)

(added)

ST-JCOP62-01

All information provided in this document is subject to legal disclaimers.

Hierarchical to: No other components.

Dependencies: FMT MSA.1 Management of security attributes FMT SMR.1

Security roles

FMT MSA.3.1 [SD] The TSF shall enforce the **[assignment: Security Domain**

access control policy] to provide [restrictive] default values for

security attributes that are used to enforce the SFP.

FMT_MSA.3.2 [SD] The TSF shall allow the [assignment: Card Issuer or the

Application Provider] to specify alternative initial values to override the default values when an object or information is

created.

FMT_SMF.1 [SD] Specification of Management Functions (SD)

(refines FMT_SMF.1/CM)

Hierarchical to: No other components.

Dependencies: No dependencies.

FMT_SMF.1.1 [SD] The TSF shall be capable of performing the following

management functions: [assignment:

Management functions specified in GlobalPlatform

specifications [GP]:

- card locking (Section 9.6.3 of [29])

- application locking and unlocking (Section 9.6.2 of [29])

- card termination (Section 9.6.4 of [29])

- card status interrogation (Section 9.6.6 of [29])

- application status interrogation (Section 9.6.5 of [29])

1.

FMT_SMR.1 [SD] Security roles (SD)

(refines

FMT SMR.1/CM)

Hierarchical to: No other components.

Dependencies: FIA_UID.1 Timing of identification

FMT SMR.1.1 [SD] The TSF shall maintain the roles [assignment: ISD, SSD].

FMT_SMR.1.2 [SD] The TSF shall be able to associate users with roles.

ST-JCOP62-01

All information provided in this document is subject to legal disclaimers

FCO_NRO.2 [SC] Enforced proof of origin (SC)

(refines

FCO NRO.2/CM)

Hierarchical to: FCO NRO.1 Selective proof of origin.

Dependencies: FIA UID.1 Timing of identification.

FCO NRO.2.1 [SC] The TSF shall enforce the generation of evidence of origin for

transmitted [assignment: Executable load files] at all times.

FCO NRO.2.2 [SC] The TSF shall be able to relate the [assignment: DAP Block] of

the originator of the information, and the [assignment: identity]

of the information to which the evidence applies.

FCO NRO.2.3 [SC] The TSF shall provide a capability to verify the evidence of origin

of information to [selection: originator] given [assignment: at the time the Executable load files are received as no evidence is kept on the card for future verification].

Application Note FCO_NRO.2.1[

[SC]

 Upon reception of a new application package for installation, the card manager shall first check that it actually comes from the verification authority. The verification authority is the entity

responsible for bytecode verification.

FCO NRO.2.3[SC]:

 The exact limitations on the evidence of origin are implementation dependent. In most of the implementations, the card manager performs an immediate verification of the origin of the package using an electronic signature mechanism, and no evidence is kept on the card for future verifications.

FDP_IFC.2 [SC] Complete information flow control (SC)

(refines FDP_IFC.2/

CM)

Hierarchical to: FDP_IFC.1 Subset information flow control.

Dependencies: FDP IFF.1 Simple security attributes

FDP_IFC.2.1 [SC] The TSF shall enforce the [assignment: Secure Channel

Protocol information flow control policy] on [assignment:

 the subjects S.CAD and S.SD, involved in the exchange of messages between the TOE and the CAD through a potentially unsafe communication channel,

ST-JCOP62-01

All information provided in this document is subject to legal disclaimers.

- the information controlled by this policy are the card content management commands, including personalization commands, in the APDUs sent to the card and their associated responses returned to the CAD
- [assignment: none]

] and all operations that cause that information to flow to and from subjects covered by the SFP.

FDP_IFC.2.2 [SC]

The TSF shall ensure that all operations that cause any information in the TOE to flow to and from any subject in the TOE are covered by an information flow control SFP.

FDP_IFF.1 [SC]

Simple security attributes (SC)

(refines FDP_IFF.1/CM)

Hierarchical to:

No other components.

Dependencies:

FDP_IFC.1 Subset information flow control FMT_MSA.3 Static

attribute initialisation

FDP IFF.1.1 [SC]

The TSF shall enforce the [assignment: Secure Channel Protocol information flow control policy] based on the following types of subject and information security attributes [assignment: :

- Subjects:
 - S.SD receiving the Card Content Management commands (through APDUs or APIs).
 - S.CAD the off-card entity that communicates with the S.SD.
- · Information:
 - executable load file, in case of application loading;
 - applications or SD privileges, in case of application installation or registry update;
 - personalization keys and/or certificates, in case of application or SD personalization.
- [assignment: none]

1

FDP_IFF.1.2 [SC]

The TSF shall permit an information flow between a controlled subject and controlled information via a controlled operation if the following rules hold: **[assignment:**

ST-JCOP62-01

```
• Runtime behavior rules defined by GlobalPlatform for:
```

- loading (Section 9.3.5 of [29]);
- installation (Section 9.3.6 of [29]);
- extradition (Section 9.4.1 of [29]);
- registry update (Section 9.4.2 of [29]);
- content removal (Section 9.5 of [29])

1

FDP_IFF.1.3 [SC] The TSF shall enforce the [assignment: none]

FDP_IFF.1.4 [SC] The TSF shall explicitly authorise an information flow based on

the following rules: [assignment:none]

FDP_IFF.1.5 [SC] The TSF shall explicitly deny an information flow based on the following rules: **[assignment:**

 When none of the conditions listed in the element FDP_IFF.1.4 of this component hold and at least one of those listed in the element FDP_IFF.1.2 does not hold

].

Application note The subject S.SD can be the ISD or APSD.

Application note The on-card and the off-card subjects have security attributes such as MAC, Cryptogram, Challenge, Key Set, Static Keys, etc.

FMT_MSA.1 [SC] Management of security attributes (SC)

(refines

FMT_MSA.1/CM)

Hierarchical to: No other components.

Dependencies: [FDP_ACC.1 Subset access control, or FDP_IFC.1 Subset

information flow control], FMT_SMR.1 Security roles, FMT_SMF.1

Specification of Management Functions

FMT_MSA.1.1 [SC] The TSF shall enforce the **[assignment: Secure Channel**

Protocol information flow control policy] to restrict the ability to **[selection: modify]** the security attributes **[assignment:**

- · Key Set,
- Security Level,
- · Secure Channel Protocol,
- · Session Keys,
- · Sequence Counter,
- · ICV.

] to [assignment: the actor associated with the according security domain:

ST-JCOP62-01

All information provided in this document is subject to legal disclaimers

• The Card Issuer for ISD,

• The Application Provider for APSD

1.

Application note

The key data used for setting up a secure channel is according to GP spec [29], Amendment D [35] and Amendmend F [37].

FMT_MSA.3 [SC]

Static attribute initialisation (SC)

(refines

FMT MSA.3/CM)

Hierarchical to: No other components.

Dependencies: FMT MSA.1 Management of security attributes FMT SMR.1

Security roles

FMT MSA.3.1 [SC] The TSF shall enforce the [assignment: Secure Channel

Protocol information flow control policy] to provide

[restrictive] default values for security attributes that are used to

enforce the SFP.

FMT_MSA.3.2 [SC] The TSF shall allow the [assignment: Card Issuer, Application

Provider] to specify alternative initial values to override the default values when an object or information is created.

FMT_SMF.1 [SC] Sp

Specification of Management Functions (SC)

(refines FMT_SMF.1/CM)

Hierarchical to: No other components.

Dependencies: No dependencies.

FMT_SMF.1.1 [SC] The TSF shall be capable of performing the following

management functions: [assignment:

 Management functions specified in GlobalPlatform specifications [GP]:

- loading (Section 9.3.5 of [29])

- installation (Section 9.3.6 of [29])

- extradition (Section 9.4.1 of [29])

- registry update (Section 9.4.2 of [29])

- content removal (Section 9.5 of [29])

].

shall be relevant.

ST-JCOP62-01

All information provided in this document is subject to legal disclaimers

FIA_UID.1 [SC] Timing of Identification (SC)

(refines FIA_UID.1/

CM)

Hierarchical to: No other components.

Dependencies: No dependencies.

FIA_UID.1.1 [SC] The TSF shall allow **[assignment:**

application selection

· initializing a secure channel with the card

· requesting data that identifies the card or the Card Issuer

] on behalf of the user to be performed before the user is

identified.

FIA_UID.1.2 [SC] The TSF shall require each user to be successfully identified

before allowing any other TSF-mediated actions on behalf of that

user.

Application Note The GlobalPlatform TSF mediated actions listed in [GP] such as

selecting an application, requesting data, initializing, etc.

FIA_UAU.1 [SC] Timing of authentication (SC)

(added)

Hierarchical to: No other components.

Dependencies: FIA_UID.1 Timing of identification.

FIA_UAU.1.1 [SC] The TSF shall allow [assignment: the TSF mediated actions

listed in FIA_UID.1[SC]] on behalf of the user to be performed

before the user is authenticated.

FIA_UAU.1.2 [SC] The TSF shall require each user to be successfully authenticated

before allowing any other TSF-mediated actions on behalf of that

user.

FIA_UAU.4 [SC] Single-use authentication mechanisms (SC)

(added)

Hierarchical to: No other components.

Dependencies: No dependencies.

FIA_UAU.4.1 [SC] The TSF shall prevent reuse of authentication data related to

[assignment: the authentication mechanism used to open a

secure communication channel with the card]

FTP_ITC.1 [SC] Inter-TSF trusted channel(SC)

(refines FTP_ITC.1/

CM)

Hierarchical to: No other components.

Dependencies: No dependencies.

FTP_ITC.1.1 [SC] The TSF shall provide a communication channel between itself

and another trusted IT product that is logically distinct from other communication channels and provides assured identification of its end points and protection of the channel data from modification or

disclosure.

FTP_ITC.1.2 [SC] The TSF shall permit [selection: another trusted IT product] to

initiate communication via the trusted channel.

FTP_ITC.1.3 [SC] The TSF shall initiate communication via the trusted channel for

[assignment: all card management functions including:

• loading;

· installation;

· extradition;

· registry update;

· content removal;

· changing the Application Life Cycle or Card Life Cycle;

• SD personalization.

].

7.1.1.8 EMG Security Functional Requirements

Not used in this ST because EMG is optional in PP [6] and the TOE does not support EMG.

7.1.1.9 Proprietary Security Functional Requirements

The SFRs in this section provide JCOP additional proprietary features related SFRs.

FAU_SAS.1 [SCP] Audit Data Storage (SCP)

(added)

Hierarchical to: No other components.

Dependencies: No other components.

ST-JCOP62-01

All information provided in this document is subject to legal disclaimers.

FAU SAS.1.1 [SCP] The TSF shall provide [assignment: test personnel before **TOE Delivery]** with the capability to store the **[assignment:** Initialisation Data and/or Prepersonalisation Data and/or supplements of the Smartcard Embedded Software] in the [assignment: audit records].

FCS RNG.1

Random Number Generation.

(added)

Hierarchical to: No other components.

Dependencies: No dependencies.

FCS RNG.1.1

The TSF shall provide a [selection: hybrid deterministic] random number generator that implements: [assignment:

- (DRG.3.1) If initialized with a random seed using a PTRNG of class PTG.2 (as defined in [49]) as random source, the internal state of the RNG shall have at least 256 bit of entropy.
- (DRG.3.2) The RNG provides forward secrecy (as defined in
- (DRG.3.3) The RNG provides enhanced backward secrecy even if the current internal state is known (as defined in [49])

1.

FCS RNG.1.2

The TSF shall provide [selection: random numbers] that meet [assignment: a defined quality metric]

- (DRG.3.4) The RNG, initialized with a random seed using a PTRNG of class PTG.2 (as defined in [49]) as random source, generates output for which for AES-mode 248 and for TDEA-mode 235 strings of bit length 128 are mutually different with probability at least 1-2^24
- (DRG.3.5) Statistical test suites cannot practically distinguish the random numbers from output sequences of an ideal RNG. The random numbers must pass test procedure A (as defined in [49]).

1.

Application Note

This functionality is provided by the certified Security Software, see [22]

FIA_AFL.1 [PIN]

Basic Authentication Failure Handling (PIN)

(added)

Hierarchical to:

No other components.

Dependencies: FIA_UID.1 Timing of identification

FIA_AFL.1.1 [PIN] The TSF shall detect when [selection: an administrator

configurable positive integer within [1 and 127]] unsuccessful authentication attempts occur related to [assignment: any user

authentication using D.PIN].

FIA_AFL.1.2 [PIN] When the defined number of unsuccessful authentication

attempts has been [selection: surpassed], the TSF shall [assignment: block the authentication with D.PIN].

Application Note The dependency with FIA UAU.1 is not applicable. The TOE

implements the firewall access control SFP, based on which access to the object implementing FIA AFL.1[PIN] is organized.

FPT_EMSEC.1 TOE Emanation

(added)

Hierarchical to: No other components.

Dependencies: No dependencies.

FPT_EMSEC.1.1 The TOE shall ensure [assignment: variations in power

consumption or timing during command execution] is unable to use the following interface [assignment: nonuseful information] to gain access to [assignment: TSF data: D.CRYPTO] and [assignment: User data: D.PIN,

D.APP_KEYs].

FPT_EMSEC.1.2 The TOE shall ensure [assignment: that unauthorized

users] is unable to use the following interface [assignment: electrical contacts or RF field] to gain access to [assignment: TSF data D.CRYPTO] and [assignment: User data D.PIN,

D.APP_KEYS].

FPT_PHP.3 Resistance to physical attack

(added)

Hierarchical to: No other components.

Dependencies: No dependencies.

FPT_PHP.3.1 The TSF shall resist [assignment: physical manipulation and

physical probing] to the [assignment: TSF] by responding

automatically such that the SFRs are always enforced.

Refinement The TSF will implement appropriate mechanisms to continuously

counter physical manipulation and physical probing. Due to the

ST-JCOP62-01

All information provided in this document is subject to legal disclaimers.

nature of these attacks (especially manipulation) the TSF can by no means detect attacks on all of its elements. Therefore, permanent protection against these attacks is required ensuring that security functional requirements are enforced. Hence, "automatic response" means here (i) assuming that there might be an attack at any time and (ii) countermeasures are provided at any time.

Application Note

This SFR is taken from the certified Security IC Platform

Protection Profile [5].

7.1.1.10 Configuration Security Functional Requirements

FDP_IFC.2 [CFG] Complete information flow control (CFG)

(added)

Hierarchical to: FDP_IFC.1 Subset information flow control.

Dependencies: FDP_IFF.1 Simple security attributes

FDP_IFC.2.1 [CFG] The TSF shall enforce the **[assignment: CONFIGURATION**

information flow control SFP] on [assignment: S.Customer, S.NXP, S.ConfigurationMechanism, and D.CONFIG_ITEM].

FDP_IFC.2.2 [CFG] The TSF shall ensure that all operations that cause any

information in the TOE to flow to and from any subject in the TOE

are covered by an information flow control SFP.

FDP_IFF.1 [CFG] Simple security attributes

(added)

Hierarchical to: No other components.

Dependencies: FDP IFC.1 Subset information flow control FMT MSA.3 Static

attribute initialisation

FDP_IFF.1.1 [CFG] The TSF shall enforce the **[assignment: CONFIGURATION**

information flow control SFP] based on the following types of

subject and information security attributes [assignment:

 S.Customer: security attributes Customer Configuration Token

S.NXP: security attributes NXP Configuration Token generation key

 S.ConfigurationMechanism: security attributes NXP Configuration Access, Customer Configuration Access

D.CONFIG_ITEM: security attributes access privilege

].

ST-JCOP62-01

All information provided in this document is subject to legal disclaimers.

FDP IFF.1.2 [CFG]

The TSF shall permit an information flow between a controlled subject and controlled information via a controlled operation if the following rules hold: **[assignment:**

- Read and write operations of D.CONFIG_ITEM between S.ConfigurationMechanism and S.NXP shall only be possible when S.NXP is authenticated with its token using the NXP Configuration Token generation key.
- Read and write operations of D.CONFIG_ITEM between S.ConfigurationMechanism and S.Customer shall only be possible when S.Customer is authenticated with its token using the Customer Configuration Token and if access privilege allows it.
- Enabling or disabling of NXP Configuration Access between S.ConfigurationMechanism and S.NXP shall only be possible when S.NXP is authenticated with its token using the NXP Configuration Token generation key.

].

FDP_IFF.1.3 [CFG]

The TSF shall enforce the additional information flow control SFP rules [assignment: none]

FDP IFF.1.4 [CFG]

The TSF shall explicitly authorise an information flow based on the following rules: [assignment: none]

FDP_IFF.1.5 [CFG]

The TSF shall explicitly deny an information flow based on the following rules: **[assignment:**

- If the NXP Configuration Access is disabled then nobody can read or write D.CONFIG ITEM.
- If the Customer Configuration Access is disabled then S.Customer can not read or write D.CONFIG_ITEM.

1.

Application note

GlobalPlatform Framework authentication mechnism is used to authenticate the tokens.

FIA_UID.1 [CFG]

Timing of Identification (CFG)

(added)

Hierarchical to:

No other components.

Dependencies:

No dependencies.

FIA_UID.1.1 [CFG]

The TSF shall allow [assignment: to select the configuration applet] on behalf of the user to be performed before the user is

identified

ST-JCOP62-01

All information provided in this document is subject to legal disclaimers.

FIA_UID.1.2 [CFG] The TSF shall require each user to be successfully identified

before allowing any other TSF-mediated actions on behalf of that

user.

FMT MSA.1 [CFG] Management of security attributes (CFG)

(added)

Hierarchical to: No other components.

Dependencies: [FDP ACC.1 Subset access control, or FDP IFC.1 Subset

information flow control], FMT SMR.1 Security roles, FMT SMF.1

Specification of Management Functions

FMT_MSA.1.1 [CFG] The TSF shall enforce the [assignment: CONFIGURATION

information flow control SFP] to restrict the ability to [selection: modify] the security attributes [assignment: NXP Configuration Access and Customer Configuration Access]

to [assignment: S.NXP and S.Customer].

FMT_MSA.3 [CFG] Static attribute initialisation (CFG)

(added)

Hierarchical to: No other components.

Dependencies: FMT_MSA.1 Management of security attributes FMT_SMR.1

Security roles

FMT_MSA.3.1 [CFG] The TSF shall enforce the **[assignment: CONFIGURATION**

information flow control SFP] to provide **[restrictive]** default values for security attributes that are used to enforce the SFP.

FMT MSA.3.2 [CFG] The TSF shall allow the [assignment: nobody] to specify

alternative initial values to override the default values when an

object or information is created.

FMT_SMF.1 [CFG] Specification of Management Functions (CFG)

(added)

Hierarchical to: No other components.

Dependencies: No dependencies.

FMT SMF.1.1 [CFG] The TSF shall be capable of performing the following

management functions: [assignment: disable the NXP

Configuration Access, disable the Customer Configuration

Access]

ST-JCOP62-01

All information provided in this document is subject to legal disclaimers

FMT_SMR.1 [CFG] Security roles (CFG)

(added)

Hierarchical to: No other components.

Dependencies: FIA_UID.1 Timing of identification

FMT_SMR.1.1

[CFG]

The TSF shall maintain the roles [assignment: S.NXP and

S.Customer].

FMT_SMR.1.2

[CFG]

The TSF shall be able to associate users with roles.

Application note The roles of the CONFIGURATION information flow control SFP

are defined by the NXP Configuration Token generation key and

the Customer Configuration Token.

7.1.1.11 OS update Security Functional Requirements

The SFRs in this section provide JCOP OS Update proprietary features related SFRs.

FDP_IFC.2 [OSU] Complete information flow control (OSU)

(added)

Hierarchical to: FDP_IFC.1 Subset information flow control.

Dependencies: FDP_IFF.1 Simple security attributes

FDP_IFC.2.1 [OSU] The TSF shall enforce the **[assignment: OS Update**

information flow control SFP] on [assignment: S.OSU and

D.UPDATE_IMAGE].

FDP_IFC.2.2 [OSU] The TSF shall ensure that all operations that cause any

information in the TOE to flow to and from any subject in the TOE

are covered by an information flow control SFP.

FDP_IFF.1 [OSU] Simple security attributes

(added)

Hierarchical to: No other components.

Dependencies: FDP IFC.1 Subset information flow control FMT MSA.3 Static

attribute initialisation

FDP_IFF.1.1 [OSU] The TSF shall enforce the [assignment: OS Update

information flow control SFP] based on the following types of

subject and information security attributes [assignment:

ST-JCOP62-01

All information provided in this document is subject to legal disclaimers.

- S.OSU: security attributes Current Sequence Number, Verification Key, Package Decryption Key
- D.UPDATE_IMAGE: security attributes Received Sequence Number, Image Type

].

FDP IFF.1.2[OSU]

The TSF shall permit an information flow between a controlled subject and controlled information via a controlled operation if the following rules hold: [assignment:

- S.OSU shall only accept D.UPDATE_IMAGE which signature can be verified with Verification Key.
- S.OSU shall only accept D.UPDATE_IMAGE for the update process that can be decrypted with Package Decryption Key.

].

FDP_IFF.1.3 [OSU]

The TSF shall enforce the additional information flow control SFP rules [assignment: S.OSU shall only authorize D.UPDATE_IMAGE for the update process if the following rules apply:

- If Image Type equals Reset then Received Sequence Number shall equal Current Sequence Number.
- If Image Type equals Upgrade then Received Sequence Number shall be higher than Current Sequence Number.
- If Image Type equals Downgrade then Received Sequence Number shall be lower than Current Sequence Number.

1.

FDP IFF.1.4 [OSU]

The TSF shall explicitly authorise an information flow based on the following rules: [assignment: none]

FDP IFF.1.5[OSU]

The TSF shall explicitly deny an information flow based on the following rules: [assignment: D.Update_image which is not included in the pre-loaded OS Update plan]

Application note

The on-card S.OSU role interacts with the off-card S.UpdateImageCreator via OSU commands. The D.UPDATE_IMAGE is split up into smaller chunks and transmitted as payload within the OSU Commands to the TOE.

Application note

Decrypting the D.UPDATE_IMAGE with the Package Decryption Key prevents the authorization of the D.UPDATE_IMAGE for the update process on a not certified system. The Package Decryption Key is only available on a certified TOE.

FMT_MSA.3 [OSU] Static attribute initialisation (OSU)

(added)

ST-JCOP62-01

All information provided in this document is subject to legal disclaimers.

Hierarchical to: No other components.

Dependencies: FMT MSA.1 Management of security attributes FMT SMR.1

Security roles

FMT MSA.3.1

[OSU]

The TSF shall enforce the [assignment: OS Update

information flow control SFP] to provide [restrictive] default values for security attributes that are used to enforce the SFP.

FMT_MSA.3.2

[OSU]

The TSF shall allow the [assignment: S.OSU] to specify

alternative initial values to override the default values when an

object or information is created.

FMT MSA.1 [OSU] Management of security attributes (OSU)

(added)

Hierarchical to: No other components.

Dependencies: [FDP ACC.1 Subset access control, or FDP IFC.1 Subset

information flow control], FMT_SMR.1 Security roles, FMT_SMF.1

Specification of Management Functions

FMT MSA.1.1

[OSU]

The TSF shall enforce the [assignment: OS Update information flow control SFP] to restrict the ability to

[selection: modify] the security attributes [assignment: Current

Sequence Number] to [assignment: S.OSU].

FMT SMR.1 [OSU] Security roles (OSU)

(added)

Hierarchical to: No other components.

Dependencies: FIA UID.1 Timing of identification

FMT_SMR.1.1

[OSU]

The TSF shall maintain the roles [assignment: S.OSU].

FMT SMR.1.2

[OSU]

The TSF shall be able to associate users with roles.

FMT_SMF.1 [OSU] **Specification of Management Functions (OSU)**

(added)

Hierarchical to: No other components.

ST-JCOP62-01

Dependencies: No dependencies.

FMT_SMF.1.1 [OSU] The TSF shall be capable of performing the following

management functions: [assignment:

• query Current Sequence Number

query Reference Sequence Number

].

Sequence Number is returned on querying the Current Sequence

Number.

FIA_UID.1 [OSU] Timing of Identification (OSU)

(added)

Hierarchical to: No other components.

Dependencies: No dependencies.

FIA_UID.1.1 [OSU] The TSF shall allow [assignment: OP.TRIGGER_UPDATE] on

behalf of the user to be performed before the user is identified

FIA_UID.1.2 [OSU] The TSF shall require each user to be successfully identified

before allowing any other TSF-mediated actions on behalf of that

user.

FIA_UAU.1 [OSU] Timing of authentication (OSU)

(added)

Hierarchical to: No other components.

Dependencies: FIA UID.1 Timing of identification.

FIA_UAU.1.1 [OSU] The TSF shall allow [assignment: OP.TRIGGER_UPDATE]

on behalf of the user to be performed before the user is

authenticated.

FIA UAU.1.2 [OSU] The TSF shall require each user to be successfully authenticated

before allowing any other TSF-mediated actions on behalf of that

user.

FIA_UAU.4 [OSU] Single-use authentication mechanisms (OSU)

(added)

Hierarchical to: No other components.

ST-JCOP62-01

All information provided in this document is subject to legal disclaimers.

Dependencies: No dependencies.

FIA UAU.4.1[OSU] The TSF shall prevent reuse of authentication data related to

[assignment: the authentication mechanism used to load

D.UPDATE_IMAGE]

FPT_FLS.1 [OSU] Failure with preservation of secure state (OSU)

(added)

Hierarchical to: No other components.

Dependencies: No dependencies.

FPT_FLS.1.1 [OSU] The TSF shall preserve a secure state when the following types

of failures occur: [assignment:

• Corrupted D.UPDATE_IMAGE is received.

• Unauthorized D.UPDATE_IMAGE is received.

• The OS Update Process is interrupted.

• The activation of the additional code failed.

].

7.1.1.12 Restricted Mode Security Functional Requirements

The SFRs in this section provide JCOP Restricted Mode proprietary features related SFRs.

FDP_ACC.2 [RM] Complete access control (RM)

(added)

Hierarchical to: FDP ACC.1 Subset access control

Dependencies: FDP_ACF.1 Security attribute based access control

FDP_ACC.2.1 [RM] The TSF shall enforce the [assignment: Restricted Mode

access control SFP] on [assignment: S.SD, S.ACAdmin] and all operations among subjects and objects covered by the SFP.

FDP_ACC.2.2 [RM] The TSF shall ensure that all operations between any subject

controlled by the TSF and any object controlled by the TSF are

covered by an access control SFP.

FDP_ACF.1 [RM] Security attribute based access control (RM)

(added)

Hierarchical to: No other components.

ST-JCOP62-01

All information provided in this document is subject to legal disclaimers.

Dependencies: FDP_ACC.1 Subset access control FMT_MSA.3 Static attribute

initialisation

FDP_ACF.1.1 [RM] The TSF shall enforce the [assignment: Restricted Mode

access control SFP1 to objects based on the following

[assignment:

• S.SD: security attributes D.ATTACK_COUNTER

• S.ACAdmin: security attributes D.ATTACK_COUNTER

1

FDP_ACF.1.2 [RM] The TSF shall enforce the following rules to determine if an

operation among controlled subjects and controlled objects is allowed: [assignment:The D.ATTACK_COUNTER can be reset

by S.ACAdmin or by the ISD]

FDP_ACF.1.3 [RM] The TSF shall explicitly authorise access of subjects to objects

based on the following additional rules: [assignment: none].

FDP_ACF.1.4 [RM] The TSF shall explicitly deny access of subjects to objects

based on the following additional rules:[assignment: Deny all operations on all objects if the D.ATTACK_COUNTER has reached its limit (restricted mode), except for operations

listed in FMT_SMF.1[RM]].

Application Note FDP_ACF.1.2[RM]:

 This policy introduces the notion of reachability, which provides a general means to describe objects that are referenced from a

certain applet instance or package.

 S.RM calls the "uninstall" method of the applet instance to be deleted, if implemented by the applet, to inform it of the deletion request. The order in which these calls and the dependencies checks are performed are out of the scope of this protection

profile.

FMT_MSA.3 [RM] Static attribute initialisation (RM)

(added)

Hierarchical to: No other components.

Dependencies: FMT MSA.1 Management of security attributes FMT SMR.1

Security roles

FMT_MSA.3.1 [RM] The TSF shall enforce the **[assignment: Restricted Mode**

access control SFP] to provide [restrictive] default values for

security attributes that are used to enforce the SFP.

ST-JCOP62-01

All information provided in this document is subject to legal disclaimers.

FMT_MSA.3.2 [RM] The TSF shall allow the [assignment: nobody] to specify

alternative initial values to override the default values when an

object or information is created.

FMT_MSA.1 [RM] Management of security attributes (RM)

(added)

Hierarchical to: No other components.

Dependencies: [FDP_ACC.1 Subset access control, or FDP_IFC.1 Subset

information flow control], FMT SMR.1 Security roles, FMT SMF.1

Specification of Management Functions

FMT MSA.1.1 [RM] The TSF shall enforce the **[assignment: Restricted Mode**

access control] to restrict the ability to **[selection: modify]** the security attributes **[assignment: D.ATTACK COUNTER]** to

[assignment: ISD, S.ACAdmin].

FMT_SMF.1 [RM] Specification of Management Functions (RM)

(added)

Hierarchical to: No other components.

Dependencies: No dependencies.

FMT SMF.1.1 [RM] The TSF shall be capable of performing the following

management functions: [assignment:

reset D.ATTACK_COUNTER.

· select ISD.

• authentication against the ISD.

· initialize a Secure Channel with the card.

• query the Serial Number (Unique ID for chip).

· read Platform Identifier.

query the logging information.

• read Secure Channel Sequence Counter.

• read Current Sequence Number.

].

Application note After the atomic activation of the additional code the Final

Sequence Number is returned on querying the Current Sequence

Number.

FIA_UID.1 [RM] Timing of Identification (RM)

(added)

ST-JCOP62-01

All information provided in this document is subject to legal disclaimers

Rev. 1.8 — 24 November 2022

Hierarchical to: No other components.

Dependencies: No dependencies.

FIA_UID.1.1 [RM] The TSF shall allow [assignment:

authenticate to ISD

· identify the card

• query the debug logging information

send Restricted Mode Unlock Request

• read some of the sensitive data (see [11], section 4.1)

• store some of the sensitive data in eUICC domain (see [11], section 4.1)

] on behalf of the user to be performed before the user is identified

FIA_UID.1.2 [RM] The TSF shall require each user to be successfully identified

before allowing any other TSF-mediated actions on behalf of that

user.

FIA_UAU.1 [RM] Timing of authentication (RM)

(added)

Hierarchical to: No other components.

Dependencies: FIA UID.1 Timing of identification.

FIA_UAU.1.1 [RM] The TSF shall allow **[assignment:**

authenticate to ISD

· identify the card

query the debug logging information

• send Restricted Mode Unlock Request

read some of the sensitive data (see [11], section 4.1)

• store some of the sensitive data in eUICC domain (see [11], section 4.1)

) on behalf of the user to be performed before the user is authenticated.

FIA_UAU.1.2 [RM] The TSF shall require each user to be successfully authenticated

before allowing any other TSF-mediated actions on behalf of that

user.

7.1.2 eUICC

The Security Functional Requirements for the eUICC component of the TOE are defined in strict compliance with the Security Problem Definition described in the eUICC PP [8].

The following table provides the selection and assignments for SFRs:

ST-JCOP62-01

All information provided in this document is subject to legal disclaimers.

Table 80.

Table ov.		
SFR ID	Selection / Assignment text	Selection / Assignment value
FIA_UID.1.1 [EXT]	[assignment: list of additional TSF mediated actions]	no additional TSF mediated actions
FIA_UAU.1.1 [EXT]	[assignment: list of additional TSF mediated actions]	no additional TSF mediated actions
FIA_UID.1.1 [MNO-SD]	[assignment: list of TSF-mediated actions]	 application selection requesting data that identifies the eUICC
FDP_IFF.1.3 [SCP]	[assignment: additional information flow control SFP rules]	no additional information flow control SFP rules
FDP_IFF.1.4 [SCP]	[assignment: rules, based on security attributes, that explicitly authorise information flows]	none
FTP_ITC.1.3 [SCP]	[assignment: list of functions for which a trusted channel is required]	The TSF shall permit the SM-DP+ to open a SCP-SGP22 secure channel to transmit the following operations: • ES8+.InitialiseSecureChannel • ES8+.ConfigureISDP • ES8+.StoreMetadata • ES8+.ReplaceSessionKeys • ES8+.LoadProfileElements The TSF shall permit the remote OTA Platform to open a SCP80 or SCP81 secure channel to transmit the following operation: ES6.UpdateMetadata.
FDP_ITC.2.5 [SCP]	[assignment: additional importation control rules]	none
FPT_TDC.1.2 [SCP]	[assignment: list of interpretation rules to be applied by the TSF]	the rules defined in GSMA SGP.22 Specification [41], [42]
FCS_CKM.2.1 [SCP-MNO]	[assignment: cryptographic key distribution method]	set keys and components of DES, AES, RSA, RSA-CRT, EC, secure messaging and Network Authentication Algorithms EC
	[assignment: list of standards]	[26], [11]
FCS_CKM.4.1 [SCP-SCM]	[assignment: cryptographic key destruction method]	physically overwriting the keys in a randomized manner
	[assignment: list of standards]	none
FCS_CKM.4.1 [SCP-MNO]	[assignment: cryptographic key destruction method]	physically overwriting the keys in a randomized manner
	[assignment: list of standards]	none

Table 80. ...continued

SFR ID	Selection / Assignment text	Selection / Assignment value
FDP_ACF.1.3 [ISDR]	[assignment: rules, based on security attributes, that explicitly authorise access of subjects to objects]	ISDR shall perform the following operations: • ES8+.ConfigureISDP (Create and configure profile) • ES8+.StoreMetadata (Store profile metadata) • ES10c.EnableProfile (Enable profile) • ES10c.DisableProfile (Disable profile) • ES10c.DeleteProfile (Delete profile) • ES10c.eUICCMemoryReset (Perform a Memory reset) based on Profile "state" and profile policy rules "PPR"
FDP_ACF.1.4 [ISDR]	[assignment: rules, based on security attributes, that explicitly deny access of subjects to objects]	when any of the defined rules by SGP.22 Specification [41], [42], related to Profile "state" and profile policy rules "PPR" do not hold
FDP_ACC.1.1 [ECASD]	[assignment: additional list of subjects, objects, and operations between subjects and objects covered by the SFP]	 additional operations defined by the interfaces ES8+ (SM-DP+ – eUICC), and ES10x (LPA – eUICC) creation of an eUICC signature on material provided by an ISD-R
FDP_ACF.1.1 [ECASD]	[assignment: additional list of subjects and objects controlled under the indicated SFP, and for each, the SFP-relevant security attributes, or named groups of SFP-relevant security attributes]	none
FDP_ACF.1.2 [ECASD]	[assignment: additional rules governing access among controlled subjects and controlled objects using controlled operations on controlled objects]	Rules defined in section 2.4.of GSMA SGP.22 Specification [41], [42]
FDP_ACF.1.3 [ECASD]	[assignment: rules, based on security attributes, that explicitly authorise access of subjects to objects]	none
FDP_ACF.1.4 [ECASD]	[assignment: rules, based on security attributes, that explicitly deny access of subjects to objects]	none
FDP_IFF.1.3 [Platform- Services]	[assignment: additional information flow control SFP rules]	no additional information flow control SFP rules
FDP_IFF.1.4 [Platform- Services]	[assignment: rules, based on security attributes, that explicitly authorise information flows]	none

Table 80. ...continued

CED ID	Solostian / Assignment toyt	Coloction / Assignment value
SFR ID	Selection / Assignment text	Selection / Assignment value
FDP_IFF.1.5 [Platform- Services]	[assignment: rules, based on security attributes, that explicitly deny information flows]	 when none of the conditions listed in the element FDP_IFF.1.4 of this component. Hold and at least one of those listed in the element FDP_IFF.1.2 does not hold.
FPT_FLS.1.1 [Platform- Services]	[assignment: other type of failure]	none
FPT_ EMSEC.1.1	[assignment: types of emissions]	variations in power consumption or timing during command execution
[eUICC]	[assignment: specified limits]	non-useful information
FPT_	[assignment: type of users]	that unauthorized users
EMSEC.1.2 [eUICC]	[assignment: type of connection]	electrical contacts or RF field
FMT_SMF.1 [eUICC]	[assignment: list of management functions to be provided by the TSF]	Profile Management functions specified in GSMA SGP.22 [41], [42]
FCS_CKM.2.1 [Mobile_ network]	[assignment: cryptographic key distribution method]	set keys and components of DES, AES, RSA, RSA-CRT, EC, secure messaging and Network Authentication Algorithms EC
	[assignment: list of standards]	[26], [11]
FCS_COP.1.1 [Mobile_ network]	[selection: other algorithm, no other algorithm]	other algorithms (USIM_TEST and CDMA)
FCS_CKM.4.1 [Mobile_	[assignment: cryptographic key destruction method]	physically overwriting the keys in a randomized manner
network]	[assignment: list of standards]	none

7.1.3 CSP

The Security Functional Requirements for the CSP component of the TOE are defined in strict compliance with the Security Problem Definition described in the CSP PP [9].

The following table provides the selection and assignments for SFRs:

Table 81.

SFR ID	Selection / Assignment text	Selection / Assignment value
FDP_ACC.1.1 [KM]	(1) [selection: Administrator, Crypto-Officer]	Administrator
FMT_MSA.1.1 [KM]	 (1) [selection: Administrator, Crypto-Officer] (4) [selection: Administrator, Crypto-Officer] (5) [selection: Administrator, Crypto-Officer, Key Owner] 	Administrator Administrator Administrator, Key Owner
FMT_MSA.3.2 [KM]	[selection: Administrator, Crypto-Officer]	Administrator

Table 81. ...continued

Table 81continued		
SFR ID	Selection / Assignment text	Selection / Assignment value
FMT_MTD.1.1 [KM]	(1) [selection: Administrator, Crypto-Officer, Key Owner]] (2) [selection: Administrator, Crypto-Officer] (3) [selection: Administrator, Crypto-Officer, Key Owner] (4) [selection: Administrator, Crypto-Officer, Key Owner]	Administrator, Key Owner Administrator Administrator, Key Owner Administrator, Key Owner
FMT_MTD.1.1 [RK]	(1) [selection: Administrator, Crypto-Officer](2) [selection: Administrator, Crypto-Officer]	Administrator Administrator
FCS_CKM.1.1 [AES]	[selection: 256 bits, no other key size]	256 bits
FCS_CKM.5.1	[assignment: input parameters]	derivation data
[AES]	[selection: 256 bits, no other key size]	256 bits
FCS_CKM.1.1 [ECC]	[selection: elliptic curves in the table 2 ([9])]	 brainpoolP256r1 brainpoolP384r1 brainpoolP521r1 Curve P-256 Curve P-384 Curve P-521
	[selection: key size in the table 2 ([9])]	 256-bit 384-bit 521-bit 256-bit 384-bit 521-bit
	[selection: standards in the table 2 ([9])]	 RFC5639 [RFC5639], TR-03111, section 4.1.3 [TR-03111] RFC5639 [RFC5639], TR-03111, section 4.1.3 [TR-03111] RFC5639 [RFC5639], TR-03111, section 4.1.3 [TR-03111] FIPS PUB 186-4 B.4 and D.1.2.3 [FIPS PUB 186-4] FIPS PUB 186-4 B.4 and D.1.2.4 [FIPS PUB 186-4] FIPS PUB 186-4 B.4 and D.1.2.5 [FIPS PUB 186-4]
FCS_CKM.5.1	[assignment: input parameters]	derivation data
[ECC]	[selection: elliptic curves in table 2 ([9])]	 brainpoolP256r1 brainpoolP384r1 brainpoolP521r1 Curve P-256 Curve P-384 Curve P-521

ST-JCOP62-01

All information provided in this document is subject to legal disclaimers.

Table 81. ...continued

SFR ID	Selection / Assignment text	Selection / Assignment value
	[assignment: KDF]	CSP KDF
	[selection: key size in the table 2 ([9])]	 256-bit 384-bit 521-bit 256-bit 384-bit 521-bit
	[selection: standards in the table 2 ([9])]	 RFC5639 [RFC5639], TR-03111, section 4.1.3 [TR-03111] RFC5639 [RFC5639], TR-03111, section 4.1.3 [TR-03111] RFC5639 [RFC5639], TR-03111, section 4.1.3 [TR-03111] FIPS PUB 186-4 B.4 and D.1.2.3 [FIPS PUB 186-4] FIPS PUB 186-4 B.4 and D.1.2.4 [FIPS PUB 186-4] FIPS PUB 186-4 B.4 and D.1.2.5 [FIPS PUB 186-4]
FCS_CKM.1.1 [RSA]	[assignment: cryptographic key sizes]	from 2000 bit, up to 4096 bit in 8 bit steps
FCS_CKM.5.1 [ECDHE]	[selection: AES-256, none other]	AES-256
	[selection: elliptic curves in table 2 ([9])]	 brainpoolP256r1 brainpoolP384r1 brainpoolP521r1 Curve P-256 Curve P-384 Curve P-521
	[selection: DH group in table 3 ([9])]	 256-bit random ECP group 384-bit random ECP group 521-bit random ECP group brainpoolP256r1 brainpoolP384r1 brainpoolP521r1
	[assignment: key derivation function]	ANSI X9.63 key derivation function
	[selection:256 bits, none other]	256-bit
FCS_CKM.1.1 [ECKA-EG]	[selection: elliptic curves in table 2 ([9])]	 brainpoolP256r1 brainpoolP384r1 brainpoolP521r1 Curve P-256 Curve P-384 Curve P-521

Table 81. ...continued

SFR ID	Selection / Assignment text	Selection / Assignment value
	[selection: key size in the table 2 ([9])]	 256-bit 384-bit 521-bit 256-bit 384-bit 521-bit
	[selection: standards in the table 2 ([9])]	 RFC5639 [RFC5639], TR-03111, section 4.1.3 [TR-03111] RFC5639 [RFC5639], TR-03111, section 4.1.3 [TR-03111] RFC5639 [RFC5639], TR-03111, section 4.1.3 [TR-03111] FIPS PUB 186-4 B.4 and D.1.2.3 [FIPS PUB 186-4] FIPS PUB 186-4 B.4 and D.1.2.4 [FIPS PUB 186-4] FIPS PUB 186-4 B.4 and D.1.2.5 [FIPS PUB 186-4]
FCS_CKM.5.1 [ECKA-EG]	[selection: AES-256, none other]	AES-256
	[selection: elliptic curves in table 2 ([9])]	 brainpoolP256r1 brainpoolP384r1 brainpoolP521r1 Curve P-256 Curve P-384 Curve P-521
	[selection:256 bits, none other]	256 bits
FCS_CKM.1.1 [AES_RSA]	[selection: AES-256, none other]	AES-256
	[selection:256 bits, none other]	256 bits
FCS_CKM.5.1 [AES_RSA]	[selection: AES-256, none other]	AES-256
	[selection:256 bits, none other]	256 bits
FCS_COP.1.1	[selection: KW, KWP]	KWP
[KW]	[selection:256 bits, none other]	256 bits
FCS_COP.1.1	[selection: KW, KWP]	KWP
[KU]	[selection:256 bits, none other]	256 bits
FPT_ISA.1.5 [CK]	(2) [assignment: additional importation control rules]	none
FPT_ESA.1.4 [CK]	[assignment: additional exportation control rules]	none
FCS_COP.1.1 [ED]	[selection: AES-256, no other algorithm]	AES-256
	[selection: CRT, OFB, CFB, no other]	CRT, OFB, CFB

Table 81. ...continued

SFR ID	Selection / Assignment text	Selection / Assignment value
	[selection: 256 bits, no other key size]	256 bits
FCS_COP.1.1 [HEM]	[selection: FCS_CKM.1/ECKA-EG, FCS_CKM.1/AES_RSA, FCS_CKM.5/ECDHE]	FCS_CKM.1/ECKA-EG, FCS_CKM.1/AES_ RSA
	[selection: AES-256, none other]	AES-256
	[selection: CBC [54], CCM [56], GCM [57]]	CBC [54], CCM [56], GCM [57]
	[selection: CMAC [55], GMAC [57], HMAC [58]]	CMAC [55], GMAC [57], HMAC [58]
	[selection: 256 bits, no other key size]	256 bits
FCS_COP.1.1 [HDM]	[selection: FCS_CKM.5/ ECDHE, FCS_CKM.5/ECKA- EG, FCS_CKM.5/AES_RSA]	FCS_CKM.5/ECKA-EG, FCS_CKM.5/AES_ RSA
	[selection: CMAC [55], GCM [57], HMAC [58]]	CMAC [55], GCM [57], HMAC [58]
	[selection: AES-256, none other]	AES-256
	[selection: CBC [54], CCM [56], GMAC [57]]	CBC [54], CCM [56], GMAC [57]
	[assignment: cryptographic key sizes]	256 bits
FCS_COP.1.1 [MAC]	[selection: AES-256, none other]	AES-256
	[selection: GMAC [57], no other]	GMAC [57]
	[selection: 256 bits, no other key size]	256 bits
FCS_COP.1.1 [HMAC]	[selection: HMAC-SHA-1, HMAC-SHA384, no other]	HMAC-SHA-1, HMAC-SHA384
	[assignment: cryptographic key sizes]	from 128 bit to 896 bit in 8 bit steps
FCS_COP.1.1 [CDS-ECDSA]	[selection: elliptic curves in the table 2 ([9])]	 brainpoolP256r1 brainpoolP384r1 brainpoolP521r1 Curve P-256 Curve P-384 Curve P-521
	[selection: key size in the table 2 ([9])]	 256-bit 384-bit 521-bit 256-bit 384-bit 521-bit

ST-JCOP62-01

All information provided in this document is subject to legal disclaimers.

Table 81. ...continued

Table ofconti		
SFR ID	Selection / Assignment text	Selection / Assignment value
	[selection: standards in the table 2 ([9])]	 RFC5639 [RFC5639], TR-03111, section 4.1.3 [TR-03111] RFC5639 [RFC5639], TR-03111, section 4.1.3 [TR-03111] RFC5639 [RFC5639], TR-03111, section 4.1.3 [TR-03111] FIPS PUB 186-4 B.4 and D.1.2.3 [FIPS PUB 186-4] FIPS PUB 186-4 B.4 and D.1.2.4 [FIPS PUB 186-4] FIPS PUB 186-4 B.4 and D.1.2.5 [FIPS PUB 186-4]
FCS_COP.1.1 [VDS-ECDSA]	[selection: elliptic curves in the table 2 ([9])]	 brainpoolP256r1 brainpoolP384r1 brainpoolP521r1 Curve P-256 Curve P-384 Curve P-521
	[selection: key size in the table 2 ([9])]	 256-bit 384-bit 521-bit 256-bit 384-bit 521-bit
	[selection: standards in the table 2 ([9])]	 RFC5639 [RFC5639], TR-03111, section 4.1.3 [TR-03111] RFC5639 [RFC5639], TR-03111, section 4.1.3 [TR-03111] RFC5639 [RFC5639], TR-03111, section 4.1.3 [TR-03111] FIPS PUB 186-4 B.4 and D.1.2.3 [FIPS PUB 186-4] FIPS PUB 186-4 B.4 and D.1.2.4 [FIPS PUB 186-4] FIPS PUB 186-4 B.4 and D.1.2.5 [FIPS PUB 186-4]
FCS_COP.1.1 [CDS-RSA]	[assignment: cryptographic key sizes]	2000 bit up to 4096 bit in 8 bit steps
FCS_COP.1.1 [VDS-RSA]	[assignment: cryptographic key sizes]	2000 bit up to 4096 bit in 8 bit steps
FDP_DAU.2.1 [Sig]	[selection: FCS_COP.1/CDS-RSA, FCS_COP.1/CDS-ECDSA]	FCS_COP.1/CDS-RSA, FCS_COP.1/CDS- ECDSA

Table 81. continued

Table 81continued		
SFR ID	Selection / Assignment text	Selection / Assignment value
FDP_DAU.2.1 [Att]	[selection: FCS_COP.1/ CDS-RSA, FCS_COP.1/ CDS-ECDSA, ECDAA according to [selection: [59][60]], [assignment: other cryptographic authentication mechanism]]	FCS_COP.1/CDS-RSA, FCS_COP.1/CDS-ECDSA according to respectively RSA and ECDSA digital signature mechanisms
FTP_ITC.1.1 [CSP]	[selection: logically separated from other communication channels, using physical separated ports]	logically separated from other communication channels
	[selection: Authentication of TOE and remote entity according to the case in table 4] ([9])	 FIA_API.1/PACE, FIA_UAU.5.1 (2) FIA_API.1/CA, FIA_UAU.5.1 (4) or (5), and (6)
	[assignment: according to the case in table 4] ([9])	modfication, disclosuremodfication, disclosure
	[selection: cryptographic operation according to the case in table 4] ([9])	• FCS_COP.1/TCM • FCS_COP.1/TCE
FCS_CKM.1.1 [PACE]	[selection: elliptic curves in the table 2 ([9])]	 brainpoolP256r1 brainpoolP384r1 brainpoolP521r1 Curve P-256 Curve P-384 Curve P-521
	[selection: 128 bits, 192 bits, 256 bits]	128 bits, 192 bits, 256 bits
FCS_CKM.1.1 [TCAP]	[selection: 128 bits, 192 bits, 256 bits]	128 bits, 192 bits, 256 bits
FCS_COP.1.1 [TCE]	[selection: CBC [54], CCM [56], GCM [57]]	CBC [54], CCM [56], GCM [57]
	[selection: 128 bits, 192 bits, 256 bits]	128 bits, 192 bits, 256 bits
FCS_COP.1.1 [TCM]	[selection: CMAC [55], GMAC [57]]	CMAC [55], GMAC [57]
	[selection: 128 bits, 192 bits, 256 bits]	128 bits, 192 bits, 256 bits
FMT_MTD.1.1 [RAD]	(1) [selection: Administrator, User Administrator]	User Administrator
	(2) [selection: Administrator, User Administrator]	User Administrator
	(4) [selection: Administrator, User Administrator]	User Administrator
	(5) [assignment: time frame]	time frame chosen by the User Administrator
	(5) [selection: Administrator, User Administrator]	User Administrator

PUBLIC

Table 81. ...continued

SFR ID	Selection / Assignment text	Selection / Assignment value
	(6) [selection: Unidentified user, Unauthenticated user]	Unauthenticated user
	(6) [selection: Administrator, User Administrator]	User Administrator
FIA_AFL.1.1 [CSP]	[selection: [assignment: positive integer number]number], an [selection: Administrator, User Administrator] configurable positive integer within [assignment: range of acceptable values]]	Administrator configurable positive integer within a range of values determined by this administrator
	[assignment: list of authentication events]	consecutive failed authentication attempt
FIA_AFL.1.2	[assignment: met, surpassed]	met
[CSP]	[assignment: list of actions]	explicitly delete the password
FMT_SAE.1.1 [CSP]	[selection: Administrator, User Administrator]	User Administrator
FIA_UID.1.1 [CSP]	(3) [assignment: list of other TSF-mediated actions]	none
FIA_UAU.1.1 [CSP]	(3) [selection: a role, a set of role]	a role
	(4) [assignment: list of other TSF-mediated actions]	none
FIA_UAU.5.2 [CSP]	(7) [assignment: additional rules]	none
FIA_UAU.6.1 [CSP]	(4) [assignment: list of other conditions under which reauthentication is required]	none
FDP_ACC.1.1 [Oper]	(1) [selection: Administrator, Crypto-Officer]	Administrator
	(1) [assignment: other roles]	none
FDP_ACF.1.1 [Oper]	(1) [selection: Administrator, Crypto-Officer]	Administrator
	(1) [assignment: other roles]	None
FDP_ACF.1.2 [Oper]	(1) [selection: Administrator, Crypto-Officer]	Administrator
	(3) [assignment: other rules governing access among controlled subjects and controlled objects using controlled operations on controlled objects]	none
FDP_ACF.1.3 [Oper]	(1 - Table 5) [selection: Administrator, Crypto-Officer, Key Owner]	Administrator, Key Owner

Table 81. ...continued

SFR ID	Selection / Assignment text	Selection / Assignment value
	(1 - Table 5) [selection:	Administrator, Key Owner
	Administrator, Crypto-Officer, Key Owner]	Administrator, Ney Owner
	(2) [assignment: additional rules, based on security attributes, that explicitly authorise access of subjects to objects]	none
FDP_ACF.1.4 [Oper]	(3) [assignment: additional rules, based on security attributes, that explicitly deny access of subjects to objects]	none
FMT_SMF.1.1 [CSP]	(4) [assignment: additional list of security management functions to be provided by the TSF]	none
FMT_SMR.1.1 [CSP]	[selection: Administrator, Crypto-Officer, User Administrator, Update Agent]	Administrator, User Administrator, Update Agent
	[selection: [assignment: other roles], no other roles]	no other roles
FMT_MSA.2.1 [CSP]	(4) [assignment: additional security attributes]	none
FMT_MOF.1.1 [CSP]	(1) [selection: Administrator, User Administrator]	User Administrator
	(2) [selection: Administrator, User Administrator]	User Administrator
	(3) [selection: Administrator, User Administrator]	User Administrator
	(4) [selection: Administrator, User Administrator]	User Administrator
FDP_SDC.1.1 [CSP]	[assignment: memory area]	NVM
FPT_TST.1.1 [CSP]	[assignment: parts of TSF]	the TSF
FCS_COP.1.1 [VDSUCP]	[assignment: cryptographic algorithm]	ECDSA with NIST P-256, Brainpool P256r1
	[assignment: cryptographic key sizes]	256 bits
	[assignment: list of standards]	FIPS 186-4 [52]
FCS_COP.1.1 [DecUCP]	[assignment: cryptographic algorithm]	AES-128 in CBC mode
	[assignment: cryptographic key sizes]	128 bits
	[assignment: list of standards]	[54]

Table 81. ...continued

SFR ID	Selection / Assignment text	Selection / Assignment value
FDP_ACC.1.1 [UCP]	[selection: Administrator, Update Agent]	Update Agent
FDP_ACF.1.1 [UCP]	[selection: Administrator, Update Agent]	Update Agent
FDP_ACF.1.2 [UCP]	(1) [selection: Administrator, Update Agent]	Update Agent
	(2) [selection: Administrator, Update Agent]	Update Agent
	(2) (b) the Version Number of the Update Code Package is equal or higher than the Version Number of the TSF	This statement is covered by a requirement into the UGM [15]
FDP_ACF.1.3 [UCP]	[assignment: rules, based on security attributes, that explicitly authorise access of subjects to objects]	None
FDP_ACF.1.4 [UCP]	[assignment: rules, based on security attributes, that explicitly deny access of subjects to objects]	None

7.2 Security Assurance Requirements

The assurance requirements of this evaluation are EAL5 augmented by AVA_VAN.5, ALC_DVS.2, ASE_TSS.2, and ALC_FLR.1. This applies to all PP claimed in <u>Section 2.3</u>.

The assurance requirements ensure, among others, the security of the TOE during its development and production.

7.3 Security Functional Requirements Dependencies

7.3.1 JCOP

Table 82.

Requirements	CC Dependencies	Satisfied dependencies
FDP_ACC.1[SD]	FDP_ACF.1 Security attribute based access control	FDP_ACF.1[SD]
FDP_ACC.2[RM]	FDP_ACF.1 Security attribute based access control	FDP_ACF.1[RM]
FDP_ACF.1[SD]	FDP_ACC.1 Subset access control FMT_MSA.3 Static attribute initialisation	FDP_ACC.1[SD] FMT_MSA.3[SD]
FDP_ACF.1[RM]	FDP_ACC.1 Subset access control FMT_MSA.3 Static attribute initialisation	FDP_ACC.2[RM] FMT_MSA.3[RM]

Table 82. ...continued

commued		
Requirements	CC Dependencies	Satisfied dependencies
FDP_ROL.1[CCM]	[FDP_ACC.1 Subset access control, or FDP_IFC.1 Subset information flow control]	FDP_ACC.1[SD]
FIA_AFL.1[PIN]	FIA_UAU.1 Timing of authentication	see AppNote in FIA_ AFL.1[PIN]
FIA_UID.1[OSU]	No dependencies	
FIA_UID.1[CFG]	No dependencies	
FIA_UID.1[RM]	No dependencies	
FIA_UAU.1[SC]	A_UID.1 Timing of identification	FIA_UID.1[SC]
FIA_UAU.1[RM]	FIA_UID.1 Timing of identification	FIA_UID.1[RM]
FIA_UAU.1[OSU]	FIA_UID.1 Timing of identification	FIA_UID.1[OSU]
FIA_UAU.4[SC]	No dependencies	
FIA_UAU.4[OSU]	No dependencies	
FMT_MSA.1[OSU]	[FDP_ACC.1 Subset access control, or FDP_IFC.1 Subset information flow control] FMT_SMR.1 Security roles FMT_SMF.1 Specification of Management Functions	FDP_IFC.2[OSU] FMT_SMR.1[OSU] FMT_SMF.1[OSU]
FMT_MSA.1[CFG]	[FDP_ACC.1 Subset access control, or FDP_IFC.1 Subset information flow control] FMT_SMR.1 Security roles FMT_SMF.1 Specification of Management Functions	FDP_IFC.2[CFG] FMT_SMR.1[CFG] FMT_SMF.1[CFG]
FMT_MSA.1[SD]	[FDP_ACC.1 Subset access control, or FDP_IFC.1 Subset information flow control] FMT_SMR.1 Security roles FMT_SMF.1 Specification of Management Functions	FDP_ACC.1[SD] FMT_SMR.1[SD] FMT_SMF.1[SD]
FMT_MSA.1[RM]	[FDP_ACC.1 Subset access control, or FDP_IFC.1 Subset information flow control] FMT_SMR.1 Security roles FMT_SMF.1 Specification of Management Functions	FDP_ACC.2[RM] FMT_SMR.1[SD] FMT_SMF.1[RM]
FMT_MSA.3[OSU]	FMT_MSA.1 Management of security attributes FMT_SMR.1 Security roles	FMT_MSA.1[OSU] FMT_SMR.1[OSU]
FMT_MSA.3[CFG]	FMT_MSA.1 Management of security attributes FMT_SMR.1 Security roles	FMT_MSA.1[OSU] FMT_SMR.1[OSU]

Table 82. ...continued

CC Dependencies	Satisfied dependencies
FMT_MSA.1 Management of security attributes FMT_SMR.1 Security roles	FMT_MSA.1[OSU] FMT_SMR.1[OSU]
FMT_MSA.1 Management of security attributes FMT_SMR.1 Security roles	FMT_MSA.1[OSU] FMT_SMR.1[OSU]
No dependencies	
FIA_UID.1 Timing of identification	FIA_UID.1[OSU]
FIA_UID.1 Timing of identification	FIA_UID.1[CFG]
FIA_UID.1 Timing of identification	FIA_UID.1[SC]
No dependencies	
	FMT_MSA.1 Management of security attributes FMT_SMR.1 Security roles FMT_MSA.1 Management of security attributes FMT_SMR.1 Security roles No dependencies No dependencies No dependencies No dependencies FIA_UID.1 Timing of identification FIA_UID.1 Timing of identification FIA_UID.1 Timing of identification No dependencies No dependencies No dependencies No dependencies

7.3.1.1 JCOP Rationale for Exclusion of Dependencies

The dependency FIA_UID.1 of FMT_SMR.1[INSTALLER] is unsupported. This ST does not require the identification of the "installer" since it can be considered as part of the TSF.

The dependency FIA_UID.1 of FMT_SMR.1[ADEL] is unsupported. This ST does not require the identification of the "deletion manager" since it can be considered as part of the TSF.

The dependency FMT_SMF.1 of FMT_MSA.1[JCRE] is unsupported. The dependency between FMT_MSA.1[JCRE] and FMT_SMF.1 is not satisfied because no management functions are required for the Java Card RE.

The dependency FAU_SAA.1 of FAU_ARP.1 is unsupported. The dependency of FAU_ARP.1 on FAU_SAA.1 assumes that a "potential security violation" generates an audit event. On the contrary, the events listed in FAU_ARP.1 are self-contained (arithmetic exception, ill-formed bytecodes, access failure) and ask for a straightforward reaction of the TSFs on their occurrence at runtime. The JCVM or other components of the TOE detect these events during their usual working order. Thus, there is no mandatory audit recording in this ST.

The dependency FIA_UAU.1 of FIA_AFL.1[PIN] is unsupported. The TOE implements the firewall access control SFP, based on which access to the object Implementing FIA_AFL.1[PIN] is organized.

7.3.2 eUICC

The Security Functional Requirements dependencies for the eUICC component are strictly the same in the eUICC PP [8].

7.3.3 CSP

The Security Functional Requirements dependencies for the the CSP component are the same in the CSP PP [9] with only the following differences:

- FCS_COP.1[VDSUCP]: the import of UCP signature verification key is done during manufacturing.
- FCS_COP.1.1[DecUCP]: the import of UCP decryption key is done during manufacturing.

7.4 Security Requirements Rationales

7.4.1 Security Assurance Requirements Rationale

The selection of assurance components is based on the following underlying PPs:

- JavaCard [6]
- eUICC [8]
- CSP [9]

The Security Target uses the augmentations from the PP, chooses EAL5 and adds the components AVA VAN.5 ALC DVS.2, ASE TSS.2 and ALC FLR.1

The rationale for the augmentations is the same as in the PP.

The assurance level EAL5 is an elaborated pre-defined level of the CC, part 3 [3]. The assurance components in an EAL level are chosen in a way that they build a mutually supportive and complete set of components. The additional requirements chosen for augmentation do not add any dependencies, which are not already fulfilled for the corresponding requirements contained in EAL5. Therefore, the components AVA_VAN.5, ALC_DVS.2, ASE_TSS.2 and ALC_FLR.1 and ALC_FLR.1 add additional assurance to EAL5, but the mutual support of the requirements is still guaranteed.

7.4.2 Security Functional Requirements Rationales

7.4.2.1 JCOP

The following rationales of Security Functional Requirements for the JCOP component only covers the modifications regarding the Java Card PP [6] due to additions and refinements in Security Functional Requirements and Security Objectives.

7.4.2.1.1 Execution

7.4.2.1.1.1 OT.OPERATE

Table 83.

SFR	Rationale
FIA_AFL.1[PIN]	Contributes to meet the objective by protecting the authentication.

ST-JCOP62-01

All information provided in this document is subject to legal disclaimers.

7.4.2.1.2 Applet Management

7.4.2.1.2.1 OT.APPLI-AUTH

Table 84.

14010 0 11	
SFR	Rationale
FCS_COP.1	Refinement: applies to FCS_COP.1[DAP]. Contributes to meet the security objective by ensuring that the loaded Executable Application is legitimate by specifying the algorithm to be used in order to verify the DAP signature of the Verification Authority.
FDP_ROL.1[CCM]	Contributes to meet this security objective by ensures that card management operations may be cleanly aborted.
FPT_FLS.1[CCM]	Contributes to meet the security objective by preserving a secure state when failures occur.

7.4.2.1.2.2 OT.DOMAIN-RIGHTS

Table 85.

SFR	Rationale
FDP_ACC.1[SD]	Contributes to cover this security objective by enforcing a Security Domain access control policy (rules and restrictions) that ensures a secure card content management.
FDP_ACF.1[SD]	Contributes to cover this security objective by enforcing a Security Domain access control policy (rules and restrictions) that ensures a secure card content management.
FMT_MSA.1[SD]	Contributes to cover this security objective by enforcing a Security Domain access control policy (rules and restrictions) that ensures a secure card content management.
FMT_MSA.3[SD]	Contributes to cover this security objective by enforcing a Security Domain access control policy (rules and restrictions) that ensures a secure card content management.
FMT_SMF.1[SD]	Contributes to cover this security objective by enforcing a Security Domain access control policy (rules and restrictions) that ensures a secure card content management.
FMT_SMR.1[SD]	Contributes to cover this security objective by enforcing a Security Domain access control policy (rules and restrictions) that ensures a secure card content management.
FTP_ITC.1[SC]	Contributes to cover this security objective by enforcing Secure Channel Protocol information flow control policy that ensures the integrity and the authenticity of card management operations.
FCO_NRO.2[SC]	Contributes to cover this security objective by enforcing Secure Channel Protocol information flow control policy that ensures the integrity and the authenticity of card management operations.
FDP_IFC.2[SC]	Contributes to cover this security objective by enforcing Secure Channel Protocol information flow control policy that ensures the integrity and the authenticity of card management operations.
FDP_IFF.1[SC]	Contributes to cover this security objective by enforcing Secure Channel Protocol information flow control policy that ensures the integrity and the authenticity of card management operations.

Table 85. ...continued

SFR	Rationale
FMT_MSA.1[SC]	Contributes to cover this security objective by enforcing Secure Channel Protocol information flow control policy that ensures the integrity and the authenticity of card management operations.
FMT_MSA.3[SC]	Contributes to cover this security objective by enforcing Secure Channel Protocol information flow control policy that ensures the integrity and the authenticity of card management operations.
FMT_SMF.1[SC]	Contributes to cover this security objective by enforcing Secure Channel Protocol information flow control policy that ensures the integrity and the authenticity of card management operations.
FIA_UID.1[SC]	Contributes to cover this security objective by enforcing Secure Channel Protocol information flow control policy that ensures the integrity and the authenticity of card management operations.
FIA_UAU.1[SC]	Contributes to cover this security objective by enforcing Secure Channel Protocol information flow control policy that ensures the integrity and the authenticity of card management operations.
FIA_UAU.4[SC]	Contributes to cover this security objective by enforcing Secure Channel Protocol information flow control policy that ensures the integrity and the authenticity of card management operations.

7.4.2.1.2.3 OT.COMM_AUTH

Table 86.

SFR	Rationale
FCS_COP.1	Contributes to meet the security objective by specifying secure cryptographic algorithm that shall be used to determine the origin of the card management commands.
FMT_SMR.1[SD]	Contributes to meet the security objective by specifying the authorized identified roles enabling to send and authenticate card management commands.
FTP_ITC.1[SC]	Contributes to meet the security objective by ensuring the origin of card administration commands.
FDP_IFC.2[SC]	Contributes to meet the security objective by specifying the authorized identified roles enabling to send and authenticate card management commands.
FDP_IFF.1[SC]	Contributes to meet the security objective by specifying the authorized identified roles enabling to send and authenticate card management commands.
FMT_MSA.1[SC]	Contributes to meet the security objective by specifying security attributes enabling to authenticate card management requests.
FMT_MSA.3[SC]	Contributes to meet the security objective by specifying security attributes enabling to authenticate card management requests.
FIA_UID.1[SC]	Contributes to meet the security objective by specifying the actions that can be performed before authenticating the origin of the APDU commands that the TOE receives.
FIA_UAU.1[SC]	Contributes to meet the security objective by specifying the actions that can be performed before authenticating the origin of the APDU commands that the TOE receives.

7.4.2.1.2.4 OT.COMM_INTEGRITY

Table 87.

SFR	Rationale
FCS_COP.1	Contributes to meet the security objective by by specifying secure cryptographic algorithm that shall be used to ensure the integrity of the card management commands.
FMT_SMR.1[SD]	Contributes to cover this security objective by defining the roles enabling to send and authenticate the card management requests for which the integrity has to be ensured.
FTP_ITC.1[SC]	Contributes to meet the security objective by ensuring the integrity of card management commands.
FDP_IFC.2[SC]	Contributes to cover the security objective by enforcing the Secure Channel Protocol information flow control policy to guarantee the integrity of administration requests.
FDP_IFF.1[SC]	Contributes to cover the security objective by enforcing the Secure Channel Protocol information flow control policy to guarantee the integrity of administration requests.
FMT_MSA.1[SC]	Contributes to cover the security objective by specifying security attributes enabling to guarantee the integrity of card management requests.
FMT_MSA.3[SC]	Contributes to cover the security objective by specifying security attributes enabling to guarantee the integrity of card management requests.
FMT_SMF.1[SC]	Contributes to meet the security objective by specifying the actions activating the integrity check on the card management commands.

7.4.2.1.2.5 OT.COMM_CONFIDENTIALITY

Table 88.

SFR	Rationale
FCS_COP.1	Contributes to meet this objective by specifying secure cryptographic algorithm that shall be used to ensure the confidentiality of the card management commands.
FMT_SMR.1[SD]	Contributes to cover the security objective by defining the roles enabling to send and authenticate the card management requests for which the confidentiality has to be ensured.
FTP_ITC.1[SC]	Contributes to cover the security objective by ensuring the confidentiality of card management commands.
FDP_IFC.2[SC]	Contributes to cover the security objective by enforcing the Secure Channel Protocol information flow control policy to guarantee the confidentiality of administration requests.
FDP_IFF.1[SC]	Contributes to cover the security objective by enforcing the Secure Channel Protocol information flow control policy to guarantee the confidentiality of administration requests.
FMT_MSA.1[SC]	Contributes to cover the security objective by specifying security attributes enabling to guarantee the confidentiality of card management requests by decrypting those requests and imposing management conditions on that attributes.

Table 88. ...continued

SFR	Rationale
FMT_MSA.3[SC]	Contributes to cover the security objective by specifying security attributes enabling to guarantee the confidentiality of card management requests by decrypting those requests and imposing management conditions on that attributes.
FMT_SMF.1[SC]	Contributes to cover the security objective by specifying the actions ensuring the confidentiality of the card management commands.

7.4.2.1.3 Card Management

7.4.2.1.3.1 OT.CARD-MANAGEMENT

Table 89.

SFR	Rationale
FDP_ACC.2[ADEL]	Contributes to meet the objective by the ADEL access control policy which ensures the non-introduction of security holes. The integrity and confidentiality of data that does not belong to the deleted applet or package is a by-product of this policy as well.
FDP_ACF.1[ADEL]	Contributes to meet the objective by the ADEL access control policy which ensures the non-introduction of security holes. The integrity and confidentiality of data that does not belong to the deleted applet or package is a by-product of this policy as well.
FDP_RIP.1[ADEL]	Contributes to meet the objective by ensuring the non-accessibility of deleted data.
FMT_MSA.1[ADEL]	Contributes to meet the objective by enforcing the ADEL access control SFP.
FMT_MSA.3[ADEL]	Contributes to meet the objective by enforcing the ADEL access control SFP.
FMT_SMR.1[ADEL]	Contributes to meet the objective by maintaing the role applet deletion manager.
FPT_ RCV.3[INSTALLER]	Contributes to meet the objective by protecting the TSFs against possible failures of the deletion procedures.
FPT_ FLS.1[INSTALLER]	Contributes to meet the objective by protecting the TSFs against possible failures of the installer.
FPT_FLS.1[ADEL]	Contributes to meet the objective by protecting the TSFs against possible failures of the deletion procedures.
FDP_UIT.1[CCM]	Contributes to meet the objective by enforcing the Secure Channel Protocol information flow control policy and the Security Domain access control policy which controls the integrity of the corresponding data.
FDP_ROL.1[CCM]	Contributes to meet this security objective by ensures that card management operations may be cleanly aborted.
FDP_ITC.2[CCM]	Contributes to meet the security objective by enforcing the Firewall access control policy and the Secure Channel Protocol information flow policy when importing card management data.
FPT_FLS.1[CCM]	Contributes to meet the security objective by preserving a secure state when failures occur.

Table 89. ...continued

Table 89continued	
SFR	Rationale
FDP_ACC.1[SD]	Contributes to cover this security objective by enforcing a Security Domain access control policy (rules and restrictions) that ensures a secure card content management.
FDP_ACF.1[SD]	Contributes to cover this security objective by enforcing a Security Domain access control policy (rules and restrictions) that ensures a secure card content management.
FMT_MSA.1[SD]	Contributes to cover this security objective by enforcing a Security Domain access control policy (rules and restrictions) that ensures a secure card content management.
FMT_MSA.3[SD]	Contributes to cover this security objective by enforcing a Security Domain access control policy (rules and restrictions) that ensures a secure card content management.
FMT_SMF.1[SD]	Contributes to cover this security objective by enforcing a Security Domain access control policy (rules and restrictions) that ensures a secure card content management.
FMT_SMR.1[SD]	Contributes to cover this security objective by enforcing a Security Domain access control policy (rules and restrictions) that ensures a secure card content management.
FTP_ITC.1[SC]	Contributes to meet this security objective by enforcing Secure Channel Protocol information flow control policy that ensures the integrity and the authenticity of card management operations.
FCO_NRO.2[SC]	Contributes to meet this security objective by enforcing Secure Channel Protocol information flow control policy that ensures the integrity and the authenticity of card management operations.
FDP_IFC.2[SC]	Contributes to meet this security objective by enforcing Secure Channel Protocol information flow control policy that ensures the integrity and the authenticity of card management operations.
FDP_IFF.1[SC]	Contributes to meet this security objective by enforcing Secure Channel Protocol information flow control policy that ensures the integrity and the authenticity of card management operations.
FMT_MSA.1[SC]	Contributes to meet this security objective by enforcing Secure Channel Protocol information flow control policy that ensures the integrity and the authenticity of card management operations.
FMT_MSA.3[SC]	Contributes to meet this security objective by enforcing Secure Channel Protocol information flow control policy that ensures the integrity and the authenticity of card management operations.
FMT_SMF.1[SC]	Contributes to meet this security objective by enforcing Secure Channel Protocol information flow control policy that ensures the integrity and the authenticity of card management operations.
FIA_UID.1[SC]	Contributes to meet this security objective by enforcing Secure Channel Protocol information flow control policy that ensures the integrity and the authenticity of card management operations.
FIA_UAU.1[SC]	Contributes to meet this security objective by enforcing Secure Channel Protocol information flow control policy that ensures the integrity and the authenticity of card management operations.
FIA_UAU.4[SC]	Contributes to meet this security objective by enforcing Secure Channel Protocol information flow control policy that ensures the integrity and the authenticity of card management operations.

7.4.2.1.4 Smart Card Platform

7.4.2.1.4.1 OT.SCP.IC

SFR	Rationale
FAU_ARP.1	Contributes to the coverage of the objective by resetting the card session or terminating the card in case of physical tampering.
FPR_UNO.1	Contributes to the coverage of the objective by ensuring leakage resistant implementations of the unobservable operations.
FPT_EMSEC.1	Contributes to meet the objective.
FPT_PHP.3	Contributes to the coverage of the objective by preventing bypassing, deactivation or changing of other security features.

7.4.2.1.4.2 OT.SCP.RECOVERY

SFR	Rationale
FAU_ARP.1	Contributes to the coverage of the objective by ensuring reinitialization of the Java Card System and its data after card tearing and power failure.
FPT_FLS.1	Contributes to the coverage of the objective by preserving a secure state after failure.

7.4.2.1.4.3 OT.SCP.SUPPORT

SFR	Rationale
FCS_CKM.1	Contributes to meet the objective.
FCS_CKM.4	Contributes to meet the objective.
FCS_COP.1	Contributes to meet the objective.
FDP_ ROL.1[FIREWALL]	Contributes to meet the objective.

7.4.2.1.4.4 OT.IDENTIFICATION

SFR	Rationale
FAU_SAS.1[SCP]	Covers the objective.The Initialisation Data (or parts of them) are used for TOE identification

7.4.2.1.5 Config Applet

7.4.2.1.5.1 OT.CARD-CONFIGURATION

Table 90.

SFR	Rationale
FDP_IFC.2[CFG]	Contributes to meet the objective by controlling the ability to modify configuration items.
FDP_IFF.1[CFG]	Contributes to meet the objective by controlling the ability to modify configuration items.
FMT_MSA.3[CFG]	Contributes to meet the objective by controlling the ability to modify configuration items.

ST-JCOP62-01

All information provided in this document is subject to legal disclaimers.

Table 90. ...continued

SFR	Rationale
FMT_MSA.1[CFG]	Contributes to meet the objective by controlling the ability to modify configuration items.
FMT_SMR.1[CFG]	Contributes to meet the objective by controlling the ability to modify configuration items.
FMT_SMF.1[CFG]	Contributes to meet the objective by controlling the ability to modify configuration items.
FIA_UID.1[CFG]	Contributes to meet the objective by requiring identification before modifying configuration items.

7.4.2.1.6 OS Update

7.4.2.1.6.1 OT.CONFID-UPDATE-IMAGE.LOAD

Table 91.

SFR	Rationale
FPR_UNO.1	Contributes to the coverage of the objective by ensuring the unobservability of the S.OSU decryption key.
FIA_UID.1[OSU]	Contributes to the coverage of the objective by requiring identification.
FIA_UAU.1[OSU]	Contributes to the coverage of the objective by requiring authentication.

7.4.2.1.6.2 OT.AUTH-LOAD-UPDATE-IMAGE

Table 92.

Table 32.	
SFR	Rationale
FDP_IFC.2[OSU]	Contributes to the coverage of the objective by applying the rules of the Information Flow Control policy.
FDP_IFF.1[OSU]	Contributes to the coverage of the objective by applying the rules of the Information Flow Control policy.
FMT_MSA.3[OSU]	Contributes to the coverage of the objective by enforcing restrictive default values for the attributes of the OS Update information flow control SFP.
FMT_SMR.1[OSU]	Contributes to the coverage of the objective by letting S.OSU handle the OS Update procedure.
FIA_UID.1[OSU]	Contributes to the objective by requiring identification of the authorized images.
FIA_UAU.1[OSU]	Contributes to the objective by requiring authentication of the authorized images.

7.4.2.1.6.3 OT.SECURE_LOAD_ACODE

Table 93.

SFR	Rationale
FDP_IFC.2[OSU]	Contributes to the coverage of the objective by ensuring that only allowed versions of the D.UPDATE_IMAGE are accepted and by checking the evidence data of authenticity and integrity.

Table 93. ...continued

SFR	Rationale
FMT_SMR.1[OSU]	Contributes to the coverage of the objective by letting S.OSU handle the OS Update procedure.
FPT_FLS.1[OSU]	Contributes to the coverage of the objective by ensuring a secure state after interruption of the OS Update procedure (Load Phase).
FIA_UAU.4[OSU]	Contributes to meet the objective by enforcing authenticity and integrity of D.UPDATE_IMAGE (i.e. Additional Code).

7.4.2.1.6.4 OT.SECURE_AC_ACTIVATION

Table 94.

SFR	Rationale
FMT_MSA.1[OSU]	Contributes to the coverage of the objective by allowing to modify the Current Sequence Number only after successful OS Update procedure.
FMT_SMR.1[OSU]	Contributes to the coverage of the objective by letting S.OSU handle the OS Update procedure.
FMT_SMF.1[OSU]	Contributes to the objective by providing information on the currently activated software (Current Sequence Number).
FPT_FLS.1[OSU]	Contributes to the coverage of the objective by ensuring atomicity of the OS Update procedure (Load Phase).

7.4.2.1.6.5 OT.TOE_IDENTIFICATION

Table 95.

SFR	Rationale
FDP_SDI.2	Contributes to cover the objective by storing the identification data (D.TOE_IDENTIFICATION) in an integrity protected store.
FMT_SMF.1[OSU]	Contributes to cover the objective by providing the ability to query the identification data (Current Sequence Number, Reference Sequence Number, Final Sequence Number) of the TOE.

7.4.2.1.7 Restricted Mode

7.4.2.1.7.1 OT.ATTACK-COUNTER

Table 96.

SFR	Rationale
FMT_SMR.1[SD]	Contributes to cover the objective by defining the security role ISD.
FMT_MSA.3[RM]	Contributes to cover the objective by restricting the initial value of the Attack Counter and allowing nobody to change the initial value.
FMT_MSA.1[RM]	Contributes to cover the objective by only allowing the ISD to modify the Attack Counter.
FIA_UAU.1[RM]	Contributes to cover the objective by requiring authentication before resetting the Attack Counter.
FIA_UID.1[RM]	Contributes to cover the objective by requiring identification before resetting the Attack Counter.

7.4.2.1.7.2 OT.RESTRICTED-MODE

Table 97.

Table 31.	
SFR	Rationale
FMT_SMR.1[SD]	Contributes to cover the objective by defining the security role ISD.
FDP_ACC.2[RM]	Contributes to the coverage of the objective by defining the subject of the Restricted Mode access control SFP.
FDP_ACF.1[RM]	Contributes to cover the objective by controlling access to objects for all operations.
FMT_SMF.1[RM]	Contributes to cover the objective by defining the management functions of the restricted mode.
FIA_UAU.1[RM]	Contributes to cover the objective by requiring authentication before resetting the Attack Counter.
FIA_UID.1[RM]	Contributes to cover the objective by requiring identification before resetting the Attack Counter.

7.4.2.1.8 Optional Augmentation packages

The rationales for the augmentation packages are exactly as defined in the PP [6]. None of the packages are applicable to R1.x products. The packages applicable to R2.x products are detailed below.

7.4.2.1.8.1 Augmentation Packages for R2.x

Table 98.

Optional Augmentation Package
Sensitive Result
Monotonic Counters
Cryptographic Certification Management
Key Derivation Functions
System Time

7.4.2.2 eUICC

The rationale of Security Functional Requirements for the the eUICC component is strictly the same as in the eUICC PP [8].

7.4.2.3 CSP

The rationale of Security Functional Requirements for the CSP component is strictly the same as in the CSP PP [9].

8 TOE summary specification (ASE_TSS)

8.1 Introduction

The Security Functions (SF) introduced in this section realize the SFRs of the TOE and are classed according to the TOE components they belong to, JCOP ($\underline{\text{Table 99}}$), eUICC ($\underline{\text{Table 101}}$) and CSP($\underline{\text{Table 102}}$).

ST-JCOP62-01

All information provided in this document is subject to legal disclaimers.

8.2 Security Functionality

8.2.1 JCOP

The common Security Functionality is detailed in <u>Table 99</u> whilst additional functionality which fulfills the requirements for the implemented optional augmentation packages is detailed in Table 100.

Table 99. Security Functionality for JCOP

SF.JCVM	Java Card Virtual Machine
	SF.JCVM provides the Java Card Virtual Machine including byte code interpretation and the Java Card Firewall according to the specifications [24] and [25]. This fulfills the SFRs FDP_IFC.1[JCVM], FDP_IFF.1[JCVM], FMT_SMF.1, FMT_SMR.1, FDP_ROL.1[FIREWALL], FDP_ACF.1[FIREWALL], FDP_ACC.2[FIREWALL] and FIA_UID.2[AID]. SF.JCVM supports FAU_ARP.1 and FPT_FLS.1 by throwing Java Exceptions according to these specifications. Additionally it supports these SFRs by verification of the integrity of used Java object headers.
	Security attributes in SF.JCVM are separated from user data and not accessible by applets to fulfill FMT_MSA.1[JCRE] and FMT_MSA.1[JCVM]. All values for security attributes are initialized and assigned by the system itself which fulfills FMT_MSA.2[FIREWALL-JCVM], FMT_MSA.3[FIREWALL], and FMT_MSA.3[JCVM]. The full Java Card implementation is then controlled by this mechanism including GlobalPlatform GlobalPlatform Amendments A [31], B [32], C [34], D [35], E [36], F [37], H [38] and I [39]. SF.JCVM ensures together with SF.PERS_MEM that the system is halted in case non existing Java objects could be referenced after an aborted transaction to fulfill FDP_RIP.1[ABORT].
SF.CONFIG	Configuration Management SF.CONFIG provides means to store Initialization Data and Prepersonalization Data before TOE delivery FAU_SAS.1[SCP]. SF.CONFIG provides means to change configurations of the card. Some configurations can be changed by the customer and some can only be changed by NXP (FDP_IFC.2[CFG], FDP_IFF.1[CFG], FMT_MSA.3[CFG], FMT_MSA.1[CFG], FMT_SMR.1[CFG], FMT_SMF.1[CFG], FIA_UID.1[CFG]). SF.CONFIG supports FCS_COP.1 by configuring the behavior of cryptographic operations. Additionally, SF.CONFIG provides proprietary commands to select (FIA_UID.1[SC]) the OS update mechanism SF.OSU and to reset the OS to an initial state (FAU_ARP.1 and FPT_FLS.1).

PUBLIC

Table 99. Security Functionality for JCOP...continued

	Card Content Management
SF.OPEN	Card Content Management
	SF.OPEN provides the card content management functionality according the GlobalPlatform Specification [29] and GlobalPlatform Amendments A [31], B [32], C [34], D [35], E [36] and F [37]. This supports FCO_NRO.2[SC], FDP_ACC.1[SD], FDP_ACF.1[SD], FDP_UIT.1[CCM], FDP_IFF.1[SC], FDP_IFC.2[SC], FIA_UID.1[SC], FIA_UID.2[AID], FIA_USB.1[AID], FMT_MSA.1[SC], FMT_MSA.1[SD], FMT_MSA.3[SC], FMT_MSA.3[SD], FMT_SMF.1[ADEL], FMT_SMR.1[SD], FMT_SMF.1[SD], FTP_ITC.1[SC], FMT_MSA.3[ADEL], FMT_SMR.1[INSTALLER], FMT_SMR.1[ADEL], FDP_ITC.2[CCM], FDP_ROL.1[CCM], FIA_UAU.1[SC], FIA_UAU.4[SC], FTP_ITC.1[SC] and FCS_COP.1 (for DAP verification). In addition to the GP specification, the Java Card Runtime Environment specification [25] is followed to support FDP_ACC.2[ADEL], FDP_ACF.1[ADEL], FMT_MSA.3[SC], FMT_MSA.3[SD], FMT_MTD.1[JCRE], FMT_MTD.3[JCRE], FPT_FLS.1[INSTALLER], FDP_RIP.1[bArray], FDP_RIP.1[ADEL], FPT_TDC.1, FPT_FLS.1[ADEL], and FPT_FLS.1[CCM] for application loading, installation, and deletion. AID management is provided by SF.OPEN according to the GlobalPlatform Specification [29], the Java Card Runtime Environment Specification [25], and the Java Card API Specification [26] to support
	FIA_ATD.1[AID]. SF.OPEN is part of the TOE runtime environment and thus separated from other applications to fulfill FMT_MSA.1[ADEL]. It supports FAU_ARP.1 and FPT_FLS.1 by responding with error messages and fulfills FPT_RCV.3[INSTALLER] by inherent memory cleanup in case of aborted loading and installation.
SF.CRYPTO	Cryptographic Functionality
	SF.CRYPTO provides key creation, key management, key deletion and cryptographic functionality. It provides the API in accordance to the Java Card API Specification [26] to fulfill FCS_CKM.1, FCS_CKM.4, and FCS_COP.1. Proprietary solutions (e.g., key lengths not supported by the Java Card API) are supported following the Java Card API. SF.CRYPTO uses SF.DATA_STORAGE to support FCS_CKM.1, FCS_CKM.4, FDP_RIP.1[KEYS], and FDP_SDI.2[DATA]. The Security Software certified with the TOE hardware supports FCS_COP.1 and FPR_UNO.1. This TSF enforces protection of Key material during cryptographic functions processing and Key Generation, against state-of-the-art attacks, including IC power consumption analysis (FPT_EMSEC.1).
SF.RNG	Random Number Generator SF.RNG provides secure random number generation to fulfill FCS_CKM.1 and FCS_RNG.1. Random numbers are generated by the Security Software certified with the TOE hardware. SF.RNG provides an API according to the Java Card API Specification [26] to generate random numbers according to FCS_RNG.1.
SF.DATA_STORAGE	Secure Data Storage SF.DATA_STORAGE provides a secure data storage for confidential data. It is used to store cryptographic keys (supports FCS_CKM.1 and FCS_CKM.4) and to store PINs (supports FIA_AFL.1[PIN]). All data stored by SF.DATA_STORAGE is CRC32 integrity protected to fulfill FDP_SDI.2[DATA], FAU_ARP.1, and FPT_FLS.1. The stored data is AES encrypted to fulfill FPR_UNO.1.

PUBLIC

Table 99. Security Functionality for JCOP...continued

	Ictionality for JCOPcontinued
SF.OSU	Operating System Update SF.OSU provides secure functionality to update the JCOP6.2 OS or UpdaterOS itself with an image created by a trusted off-card entity (FMT_SMR.1[OSU], FMT_SMF.1[OSU]). SF.OSU allows an authenticated OSU command (FIA_UAU.4[OSU]) to upload an integrity and confidentiality protected update image to update to another operating system version(FDP_IFC.2[OSU], FDP_IFF.1[OSU]). User authentication is based on the verification of signed OSU commands to fulfill FIA_UAU.1[OSU] and FIA_UID.1[OSU]. Integrity protection of OSU commands uses ECDSA, SHA-256 and CRC verification to fulfill FDP_IFF.1[OSU]. Confidentiality of the update image is ensured by ECDH and AES encryption to fulfill FDP_IFF.1[OSU]. SF.OSU ensures that the system stays in a secure state in case of invalid or aborted update procedures to fulfill FPT_FLS.1[OSU] and ensures that the information identifying the currently running OS is modified and the updated code is activated only after successfull OS Update procedure FMT_MSA.3[OSU], FMT_MSA.1[OSU]. CSP requirements are covered as well: • Access control and transfer conditions FDP_ITC.2[UCP], FPT_TDC.1[UCP], FDP_ACC.1[UCP] and FDP_ACF.1[UCP] are covered as FDP_IFC.2[OSU], FDP_IFF.1[OSU], FIA_UD.1[OSU], FIA_UAU.1[OSU] and FIA_UAU.4[OSU] as those ones cover same requirements on package reception handling: authenticity verification, decryption, version (sequence number in the current product). • FCS_COP.1[VDSUCP] and FCS_COP.1[DecUCP] requirements are covered by the ECDH and ECDSA for signature verification, and by AES encryption.
SF.OM	Java Object Management SF.OM provides the object management for Java objects which are processed by SF.JCVM. It provides object creation (FDP_RIP.1[OBJECTS]) and garbage collection according to the Java Card Runtime Environment Specification [25] to fulfill FDP_RIP.1[ODEL] and FPT_FLS.1[ODEL]. SF.OM throws an Java Exception in case an object cannot be created as requested due to too less available memory. This fulfills FAU_ARP.1 and FPT_FLS.1.
SF.MM	Memory Management SF.MM provides deletion of memory for transient arrays, global arrays, and logical channels according to the Java Card Runtime Environment Specification [25]. Thus, it fulfills FDP_RIP.1[TRANSIENT] by granting access to and erasing of CLEAR_ON_RESET and CLEAR_ON_DESELECT transient arrays. It supports FIA_ATD.1[AID] when using logical channels and it fulfills FDP_RIP.1[APDU] and FDP_RIP.1[bArray] by clearing the APDU buffers for new incoming data and by clearing the bArray during application installation.
SF.PIN	PIN Management SF.PIN provides secure PIN management by using SF.DATA_STORAGE for PIN objects specified in the Java Card API Specification [26] and the GlobalPlatform Specification [33]. Thus, it fulfills FDP_SDI.2[DATA], FIA_AFL.1[PIN], and FPR_UNO.1.

Table 99. Security Functionality for JCOP...continued

rabio cor occarity rais	Ctionality for SCOPcontinued
SF.PERS_MEM	Persistent Memory Management SF.PERS_MEM provides atomic write operations and transaction management according to the Java Card Runtime Environment Specification [25]. This supports FAU_ARP.1, FPT_FLS.1, and FDP_ROL.1[FIREWALL]. SF.PERS_MEM supports FDP_RIP.1[ABORT] together with SF.JCVM by halting the system in case of object creation in aborted transactions. Low level write routines to persistent memory in SF.PERS_MEM perform checks for defect memory cells to fulfill FAU_ARP.1 and FPT_FLS.1.
SF.EDC	Error Detection Code API SF.EDC provides an Java API for user applications to perform high performing integrity checks based on a checksum on Java arrays [11]. The API throws a Java Exception in case the checksum in invalid. This supports FAU_ARP.1 and FPT_FLS.1.
SF.HW_EXC	Hardware Exception Handling SF.HW_EXC provides software exception handler to react on unforeseen events captured by the hardware (hardware exceptions). SF.HW_EXC catches the hardware exceptions, to ensure the system goes to a secure state to fulfill FAU_ARP.1 and FPT_FLS.1, as well as to increase the attack counter in order to resist physical manipulation and probing to fulfill FPT_PHP.3.
SF.RM	Restricted Mode SF.RM provides a restricted mode that is entered when the Attack Counter reaches its limit. In restricted mode only limited functionality is available. Only the issuer is able to reset the Attack Counter to leave the restricted mode. This supports FDP_ACC.2[RM], FDP_ACF.1[RM], FMT_MSA.3[RM], FMT_MSA.1[RM], and FMT_SMF.1[RM]. SF.RM only allows a limited set of operations to not identified and not authenticated users when in restricted mode. All other operations require identification and authentication (FIA_UID.1[RM], FIA_UAU.1[RM]).
SF.PID	Platform Identification SF.PID provides a platform identifier. For elements that can be identified see 1.8. This feature supports FAU_SAS.1.1[SCP] by using initialization data that is used for platform identification.
SF.SMG_NSC	No Side-Channel The TSF ensures that during command execution there are no usable variations in power consumption (measurable at e.g. electrical contacts) or timing (measurable at e.g. electrical contacts) that might disclose cryptographic keys or PINs. All functions of SF.CRYPTO except for SHA are resistant to side-channel attacks (e.g. timing attack, SPA, DPA, DFA, EMA, DEMA) (see FPR_UNO.1 and FPT_EMSEC.1).

Table 100. Security Functionality for R2.x Augmentation Packages

SF.SENSITIVE_ RESULT	Sensitive Result provides methods for asserting results of sensitive functions. FDP_SDI.2/ RESULT Integrity_Sensitive_Result
SF.COUNTER	MONOTONIC COUNTER provides methods for creating a counter that can only be increased, never decreased. FDP_SDI.2/MONOTONIC_COUNTER ensures an exception is thrown in the case of an integrity error on the counter object.

ST-JCOP62-01

All information provided in this document is subject to legal disclaimers.

Table 100. Security Functionality for R2.x Augmentation Packages...continued

SF.COUNTER	Monotonic counter provides methods for creating a counter that can only be increased, never decreased.
SF.CERT_MNGT	Cryptographic Certificate Management provides secure management of public key certificates from the javacardx.security.cert package of the Java Card platform. FCS_COP.1/CRT_MNGT Certificate Management ensures the verification of a certificate and FDP_SDI.2.1/CRT_MNGT ensures an exception is thrown on the detection of any data integrity errors.
SF.KEY_DERIVATION	Cryptographic Key Derivation provides secure management of public key certificates from the javacardx.security.cert package of the Java Card platform. FCS_CKM.5/ KDF Key Derivation Function ensures the derivation algorithms are correctly implemented.
SF.TIME	System Time provides methods for handling system time, suitable for timestamps or for estimating intervals between events. FPT_STM.1/SYS_TIME ensures the system shall be able to provide reliable time stamps.

8.2.2 eUICC

Table 101. Security Functionality for eUICC

SF.CRYPTO_eUICC	eUICC specific cryptographic algorithms
	This TSF provides key creation, key management, key deletion and cryptographic functionality specific to the eUICC component. It provides the API in accordance to eUICC specification [41], [42] to fulfill FCS_CKM.1[SCP-SM], FCS_CKM.2[SCP-MNO], FCS_CKM.2[Mobile_network], FCS_CKM.4[SCP-SM], FCS_CKM.4[SCP-MNO], FCS_CKM.4[Mobile_network], and FCS_COP.1[Mobile_network]. This TSF also enforces protection of key material during cryptographic functions processing and key Generation, against state-of-the-art attacks, including IC power consumption analysis (FPT_EMSEC.1).
SF.ACCESS_eUICC	eUICC features access protection This TSF handles the access to eUICC features by external or local users. It based on JavaCard and GlobalPlatform features to implement the different flow controls (FDP_IFC.1[SCP], FDP_IFF.1[SCP], FDP_IFC.1[Platform_services], FDP_IFC.1[Platform_services], FDP_IFC.1[Platform_services], access control (FDP_ACC.1[ISDR], FDP_ACF.1[ISDR], FDP_ACF.1[ISDR], FDP_ACF.1[ISDR], FDP_ACF.1[ISDR], FDP_ACF.1[ISDR], FDP_ACF.1[ISDR], FMT_MSA.1[PLATFORM_DATA], FMT_MSA.1[PPR], FMT_MSA.1[CERT_KEYS], FMT_SMF.1[EUICC], FMT_SMR.1[EUICC], FMT_SMR.1[EUICC], FMT_MSA.3[EUICC]), as well as the conditions realization granting the access: identification/authentication of users (FIA_UID.1[EXT], FIA_UAU.1[EXT], FIA_UAU.4[EXT], FIA_USB.1[EXT], FIA_UID.1[MNO-SD], FIA_USB.1[MNO-SD], FIA_ATD.1[EUICC], FIA_API.1[EUICC]) and the different trusted channels establishment (FTP_ITC.1[SCP], FDP_ITC.2[SCP], FPT_TDC.1[SCP], FDP_UCT.1[SCP], FDP_UIT.1[SCP]) in compliance with [41] [42].

Table 101. Security Functionality for eUICC...continued

SF.SELF-	eUICC specific self-protections
PROTECTION_eUICC	This TSF extends the scope of self-protections features provided by the JavaCard platform to the eUICC component needs (FDP_SDI.1[eUICC],
	FDP_RIP.1[eUICC], FPT_FLS.1[eUICC]).

8.2.3 CSP

Table 102. Security Functionality for CSP

SF.CRYPTO_CSP	CSP specific cryptography
	This TSF provides key creation, key management, key deletion and cryptographic functionality specific to the CSP component. It provides the API in accordance to CSP specification [46] to fulfill FCS_CKM.1[AES], FCS_CKM.5[AES], FCS_CKM.1[ECC], FCS_CKM.5[ECC], FCS_CKM.1[RSA], FCS_CKM.5[ECDHE], FCS_CKM.1[ECKA-EG], FCS_CKM.5[ECKA-EG], FCS_CKM.5[ECKA-EG], FCS_CKM.5[AES-RSA], FCS_COP.1[Hash], FCS_COP.1[KW], FCS_COP.1[KU], FCS_COP.1[ED], FCS_COP.1[HEM], FCS_COP.1[HDM], FCS_COP.1[MAC], FCS_COP.1[HMAC], FCS_COP.1[CDS-ECDSA], FCS_COP.1[VDS-ECDSA], FCS_COP.1[TCE], FCS_COP.1[TCM], FCS_CKM.1[PACE], FCS_CKM.1[TCAP]. All those are implemented in the JCOP platform. The specific storage of keys requested by FDP_SDC.1[CSP] is covered by AES encryption implemented provided by the JCOP platform.
SF.ACCESS_CSP	CSP access protection features
	This TSF handles the access to CSP features by external or local users. It bases on JavaCard and GlobalPlatform features to implement different access control (FDP_ACC.1[Oper], FDP_ACF.1[Oper], DP_ACC.1[KM]) and the conditions realization granting the access: identification/authentication of users (FIA_ATD.1[CSP], FIA_AFL.1[CSP], FIA_UAU.5[CSP], FIA_UBU.1[CSP], FIA_UAU.5[CSP], FIA_UAU.6[CSP], FIA_API.1[CA], FIA_API.1[PACE]) and trusted channels establishment (FTP_ITC.1[CSP]). Related security attributes and data are also based on JavaCard features (FMT_SMF.1[CSP], FMT_SMR.1[CSP], FMT_MOF.1[CSP], FMT_MSA.2[CSP], FMT_MSA.3[KM], FMT_MTD.1[KM], FMT_MTD.1[RAD], FMT_MTD.1[RK], FMT_MTD.3[CSP], FMT_SAE.1[CSP])
SF.SERVICES_CSP	CSP other services
	This TSF handles other services as generation of data validity evidences (FDP_DAU.2[Att], FDP_DAU.2[Sig]), exchanges of cryptographic keys (FPT_TDC.1[CK], FPT_TCT.1[CK], FPT_TIT.1[CK], FPT_ISA.1[CK], FPT_ESA.1[CK]), exchanges of certificates (FPT_TDC.1[Cert]), FPT_TIT.1[Cert], FPT_ISA.1[Cert]) and exchanges of user data (FDP_ETC.1[CSP], FDP_ETC.2[CSP], FDP_ITC.2[UD]).
SF.SELF-	CSP specific self-protections
PROTECTION_CSP	This TSF extends the scope of self-protections features provided by the JavaCard platform to the CSP component needs (FPT_FLS.1[CSP], FRU_FLT.2[CSP]).

8.3 Protection against Interference and Logical Tampering

The protection of JCOP6.2 against Interference and Logical Tampering is implemented in software within the TOE and supported by the hardware of the micro controller.

ST-JCOP62-01

All information provided in this document is subject to legal disclaimers.

The software protection of the TOE makes use of software security services which allow to detect and react on manipulation of the TOE. Two types of reactions are used: If invalid data from outside the TOE is detected then it is assumed that the TOE was used in a wrong way. This is indicated by an appropriate Status Word or Exception. Detected deviations from the physical operating conditions and inconsistencies of internal states and program flow however are considered to be an attack to the TOE. In such cases an internal Attack Counter is increased. Once the Attack Counter reaches the maximum value, the TOE will go into Restricted Mode.

Typical software security mechanisms implemented in the TOE are e.g.:

- Complex patterned values are used instead of boolean values which are sensible to tampering (only one bit needs to be changed to manipulate a false into a true).
- Small random delays are inserted in the program flow to make successful physical interfering more difficult.
- Secret information like Keys or PINs are stored encrypted in the TOE. The Masterkey to decrypt these is not accessible during normal operation.
- · Critical data is read after it has been written to non volatile memory.
- Enhanced cryptographic support is based on the certified Security Software for DES, AES, ECC and RSA including protection against fault injection and random number generation.
- Critical values (like PINs) are compared timing-invariant. This prevents from side channel attacks.

A full list of software countermeasures is contained in ADV ARC.

Further protection against Tampering and Logical Interference is realized by the MMU implemented in hardware. The MMU is able to perform access control to all types of memory. The special function registers access can be restricted by the bridges between the CPU and the peripherals.

JCOP6.2 defines several MMU contexts which restrict access to memory areas. The Master key is stored in specific coprocessor registers and blocked for reading/writing during JCOP operation. Additionally Interference and Logical Tampering is prevented by hardware security services. JCOP6.2 OS runs on a certified smart card HW platform which protects against bypass by physical and logical means such as:

- cryptographic coprocessors (for symmetric and asymmetric cryptography) protected against DPA and DFA,
- enhanced security sensors for clock frequency range, low and high temperature sensor, supply voltage sensors Single Fault Injection (SFI) attack detection, light sensors, and
- · encryption of data stored in persistent and transient memory.

8.4 Protection against Bypass of Security Related Actions

JCOP6.2 prevents bypassing security related actions by several software counter measures. Different mechanisms are used depending on the software environment.

Generally all input parameter are validated and in case of incorrect parameters the program flow is interrupted. Such event is indicated by an appropriate Status Word or Exception. This prevents the TOE from being attacked by undefined or unauthorized commands or data.

Basic protection is contributed by implementation of following standards within the TOE:

ST-JCOP62-01

All information provided in this document is subject to legal disclaimers.

- Java Applets are separated from each other as defined in the Java Card specifications [26], [27] and [28]. The separation is achieved by implementation of the firewall which prevents Applets to access data belonging to a different Java Card context. Sharing information between different contexts is possible by supervision of the well defined Java Card Firewall mechanism implemented in the TOE.
- Access to security relevant Applications in the TOE (like Security Domains) is protected
 by the Secure Channel mechanism defined by Global platform [33]. The secure
 channel allows access to Applications only if the secret keys are known. Further
 protection implemented in JCOP6.2 prevents brute force attacks to the secret keys of
 the Secure Channel.

The following mechanisms ensure that it is not possible to access information from the Java Layer without being authorized to do so.

- Status informations like Life Cycle of Applets or the Authentication State of a Secure Channel are stored in complex patterned values which protects them from manipulation.
- Correct order of Java Card Byte Code execution is ensured by the Virtual Machine which detects if Byte Code of a wrong context is executed.
- Correct processing of Byte Codes is ensured by checking at the beginning and end of Byte Code execution that the same Byte Code is executed.

Further protection is achieved by using different buffers for APDUs in case more than one physical interface is supported. This prevents bypassing the state machine on one physical interface by the other interface.

9 Bibliography

9.1 Evaluation documents

- [1] Common Criteria for Information Technology Security Evaluation, Part 1: Introduction and general model, Version 3.1, Revision 5, CCMB-2017-04-001, April 2017.
- [2] Common Criteria for Information Technology Security Evaluation, Part 2: Security functional components, Version 3.1, Revision 5, CCMB-2017-04-002, April 2017.
- [3] Common Criteria for Information Technology Security Evaluation, Part 3: Security assurance components, Version 3.1, Revision 5, CCMB-2017-04-003, April 2017.
- [4] Common Methodology for Information Technology Security Evaluation, Evaluation methodology, Version 3.1, Revision 5, CCMB-2017-04-004, April 2017.
- [5] Security IC Platform Protection Profile with Augmentation Packages, Registered and Certified by Bundesamt für Sicherheit in der Informationstechnik (BSI) under the reference BSI-CC-PP-0084-2014, Version 1.0, 13 January 2014.
- [6] Published by Oracle. Java card protection profile open configuration, version 3.1 (April 2020), published by oracle, inc. (BSI-CC-PP-0099-v2-2020)
- [7] Published by Oracle. Java card protection profile open configuration, version 3.0.5 (dec 2017), published by oracle, inc. (BSI-CC-PP-0099-2017)
- [8] GSMA SGP.25 Embedded UICC for Consumer Devices, GSMA Association, 05 June 2018 (BSI-CC-PP-0100-2018).
- [9] BSI. Common Criteria Protection Profile Cryptographic Service Provider, 19 February 2019 (BSI-CC-PP-0104).
- [10] Joint Interpretation Library. Joint Interpretation Library, Security requirements for post-delivery code loading, Draft Version 1.0, February 2016.

ST-JCOP62-01

All information provided in this document is subject to legal disclaimers.

9.2 Developer documents

- [11] NXP JCOP 6.2 R1.01.1, User Guidance Manual, Rev. 1.7, 2022-09-30.
- [12] NXP JCOP 6.2 R1.01.1, AMD I SEMS Application User Manual Addendum, Rev. 1.0, 2021-06-16.
- [13] NXP. JCOP 6.2 R1.01.1, eUICC Profile Package Interpreter Guide, Rev. 1.1, 2021-07-30.
- [14] NXP. JCOP 6.2 R1 eUICC Profile Package Interpreter Guide, Rev. 1.2, 2022-02-03.
- [15] NXP. JCOP 6.2 R1.01.1, CSP User Manual Addendum, Rev. 1.0, 2021-06-16.
- [16] NXP JCOP 6.2 R1.02.1, User Guidance Manual, Rev. 1.2, 2022-09-30.
- [17] NXP JCOP 6.2 R1.02.1, AMD I SEMS Application User Manual Addendum, Rev. 1.1, 2022-03-03.
- [18] NXP. JCOP 6.2 R1.02.1, CSP User Manual Addendum, Rev. 1.1, 2022-03-03.
- [19] NXP JCOP 6.2 R2.01.1, User Guidance Manual, Rev. 1.2, 2022-09-30.
- [20] NXP JCOP 6.2 R2.01.1, AMD I SEMS Application User Manual Addendum, Rev. 1.0, 2022-08-05.
- [21] NXP. JCOP 6.2 R2.01.1, CSP User Manual Addendum, Rev. 1.0, 2022-08-05.
- [22] NXP. SN220 Series Secure Element with Crypto Library, Security Target, NXP Semiconductors, Revision 1.5, 29 Sep 2022.

9.3 Standards

- [23] Published by Oracle. Java Card 3 Platform, Application Programming Interface, Classic Edition, Version 3.0 up to 3.0.5.
- [24] Published by Oracle. Java Card 3 Platform, Virtual Machine Specification, Classic Edition, Version 3.0 up to 3.0.5.
- [25] Published by Oracle. Java Card 3 Platform, Runtime Environment Specification, Classic Edition, Version 3.0 up to 3.0.5.
- [26] Published by Oracle. Java CardPlatform, versions 3.0 up to 3.1, Application Programming Interface, Classic Edition, Version 3.1, Feb 2021.
- [27] Published by Oracle. Java CardPlatform, versions 3.0 up to 3.1, Virtual Machine Specification, Classic Edition, Version 3.1, Feb 2021.
- [28] Published by Oracle. Java CardPlatform, versions 3.0 up to 3.1, Runtime Environment Specification, Classic Edition, Version 3.1, Feb 2021.
- [29] GlobalPlatform. GlobalPlatform Card Specification 2.3.1, GPC_SPE_034, GlobalPlatform Inc., Mar 2018.
- [30] GlobalPlatform. Confidential Card Content Management, GlobalPlatform Card Specification v2.2 Amendment A v1.0.1, January 2011.
- [31] GlobalPlatform. Confidential Card Content Management Amendment A v1.1, Nov 2015.
- [32] GlobalPlatform. Remote Application Management over HTTP Amendment B v1.1.3, May 2015.
- [33] GlobalPlatform. Contactless Services, GlobalPlatform Card Specification v 2.2 Amendment C v1.0.1, February 2012.
- [34] GlobalPlatform. Contactless Services Amendment C v1.1, April 2013.
- [35] GlobalPlatform. GlobalPlatform Card Technology Secure Channel Protocol '03' Amendment D v1.1, January 2011.
- [36] GlobalPlatform. Security Upgrade for Card Content Management Amendment E v1.1, November 2016.

ST-JCOP62-01

All information provided in this document is subject to legal disclaimers.

- [37] GlobalPlatform. GlobalPlatform Card Secure Channel Protocol '11' Amendment F Version 1.1, September 2017.
- [38] GlobalPlatform. GlobalPlatform Technology Executable Load File Upgrade Version 1.1, March 2018.
- [39] GlobalPlatform. GlobalPlatform Technology Secure Element Management Service -Version 1.0, March.
- [40] GlobalPlatform. GlobalPlatform common Implementation Configuration Version 2.0, December 2015.
- [41] GSMA. SGP.22 Remote SIM Provisioning (RSP) Technical Specification, version 2.2.1, GSMA Association, December 2018.
- [42] GSMA. SGP.22 Remote SIM Provisioning (RSP) Technical Specification, version 2.2.2, GSMA Association, June 2020.
- [43] GSMA. SGP.02 Remote Provisioning Architecture for Embedded UICC Technical Specification, version 3.2; 27 June 2017.
- [44] GlobalPlatform. GlobalPlatform UICC Configuration v1.0.1, January 2011.
- [45] GlobalPlatform. GlobalPlatform UICC Configuration Contactless Extension Version 1.0, February 2012.
- [46] BSI. CSP-API Definition, 5 November 2018.
- [47] ETSI. ETSI TS 102 622 v12.1.0 Smart Cards; UICC Contactless Front-end (CLF) Interface; Host Controller Interface (HCI), 10 2014.
- [48] Bundesamt für Sicherheit in der Informationstechnik, Technische Richtlinie Kryptographische Verfahren: Empfehlungen und Schlüssellängen, 09. Januar 2013, BSI-TR02102.
- [49] Bundesamt fuer Sicherheit in der Informationstechnik. AIS20/31: A proposal for: Functionality classes for random number generators, Bundesamt für Sicherheit in der Informationstechnik (BSI), Version 2.0, September 18th, 2011.
- [50] FIPS PUB 197: Advanced Encryption Standard (AES), Federal Information Processing Standards Publication 197, US Department of Commerce/National Institute of Standards and Technology, 26 November 2001.
- [51] FIPS PUB 180-4: Secure Hash Standard (SHS) Publication 180-4, US Department of Commerce/National Institute of Standards and Technology, August 2015.
- [52] FIPS PUB 186-4: Digital Signature Standard (DSS), US Department of Commerce/ National Institute of Standards and Technology, 2013.
- [53] FIPS PUB 202-2015: SHA-3 Standard: Permutation-Based Hash and Extendable-Output Functions, Federal Information Processing Standards Publication, August 2015.
- [54] NIST SP 800-38A: Recommendation for Block Cipher Modes of Operation: Methods and Techniques, National Institute of Standards and Technology, December 2001.
- [55] NIST SP 800-38B: Recommendation for Block Cipher Modes of Operation: The CMAC Mode for Authentication, Morris Dworkin, National Institute of Standards and Technology, May 2005.
- [56] NIST SP 800-38C: Recommendation for Block Cipher Modes of Operation: the CCM Mode for Authentication and Confidentiality, National Institute of Standards and Technology, May 2005.
- [57] National Institute of Standards and USA Technology. NIST Special Publication 800-38D Recommendation for Block Cipher Modes of Operation: Galois/Counter Mode (GCM) and GMAC, November 2007.
- [58] RFC 2104: HMAC: Keyed-Hashing for Message Authentication, Request For Comments, February 1997

ST-JCOP62-01

Security Target Lite

- [59] Trusted Platform Module Library, Part 1: Architecture, Family "2.0", Level 00, Revision 01.38, September 2016.
- [60] ECDAAFIDO Alliance, Alliance Proposed Standard FIDO ECDAA Algorithm, https://fidoalliance.org/specs/fido-u2f-v1.2-ps-20170411/fido-ecdaa-algorithm-v1.2-ps-20170411.html, April 2017.
- [61] D. Cooper, S. Santesson, S. Farrell, S. Boeyen, R. Housley, W. Polk. Internet X.509 Public Key Infrastructure Certificate and Certificate Revocation List (CRL) Profile

10 Legal information

10.1 Definitions

Draft — A draft status on a document indicates that the content is still under internal review and subject to formal approval, which may result in modifications or additions. NXP Semiconductors does not give any representations or warranties as to the accuracy or completeness of information included in a draft version of a document and shall have no liability for the consequences of use of such information.

10.2 Disclaimers

Limited warranty and liability — Information in this document is believed to be accurate and reliable. However, NXP Semiconductors does not give any representations or warranties, expressed or implied, as to the accuracy or completeness of such information and shall have no liability for the consequences of use of such information. NXP Semiconductors takes no responsibility for the content in this document if provided by an information source outside of NXP Semiconductors.

In no event shall NXP Semiconductors be liable for any indirect, incidental, punitive, special or consequential damages (including - without limitation - lost profits, lost savings, business interruption, costs related to the removal or replacement of any products or rework charges) whether or not such damages are based on tort (including negligence), warranty, breach of contract or any other legal theory.

Notwithstanding any damages that customer might incur for any reason whatsoever, NXP Semiconductors' aggregate and cumulative liability towards customer for the products described herein shall be limited in accordance with the Terms and conditions of commercial sale of NXP Semiconductors.

Right to make changes — NXP Semiconductors reserves the right to make changes to information published in this document, including without limitation specifications and product descriptions, at any time and without notice. This document supersedes and replaces all information supplied prior to the publication hereof.

Suitability for use — NXP Semiconductors products are not designed, authorized or warranted to be suitable for use in life support, life-critical or safety-critical systems or equipment, nor in applications where failure or malfunction of an NXP Semiconductors product can reasonably be expected to result in personal injury, death or severe property or environmental damage. NXP Semiconductors and its suppliers accept no liability for inclusion and/or use of NXP Semiconductors products in such equipment or applications and therefore such inclusion and/or use is at the customer's own risk.

Applications — Applications that are described herein for any of these products are for illustrative purposes only. NXP Semiconductors makes no representation or warranty that such applications will be suitable for the specified use without further testing or modification.

Customers are responsible for the design and operation of their applications and products using NXP Semiconductors products, and NXP Semiconductors accepts no liability for any assistance with applications or customer product design. It is customer's sole responsibility to determine whether the NXP Semiconductors product is suitable and fit for the customer's applications and products planned, as well as for the planned application and use of customer's third party customer(s). Customers should provide appropriate design and operating safeguards to minimize the risks associated with their applications and products.

NXP Semiconductors does not accept any liability related to any default, damage, costs or problem which is based on any weakness or default in the customer's applications or products, or the application or use by customer's third party customer(s). Customer is responsible for doing all necessary testing for the customer's applications and products using NXP Semiconductors products in order to avoid a default of the applications and the products or of the application or use by customer's third party customer(s). NXP does not accept any liability in this respect.

Limiting values — Stress above one or more limiting values (as defined in the Absolute Maximum Ratings System of IEC 60134) will cause permanent damage to the device. Limiting values are stress ratings only and (proper) operation of the device at these or any other conditions above those given in the Recommended operating conditions section (if present) or the Characteristics sections of this document is not warranted. Constant or repeated exposure to limiting values will permanently and irreversibly affect the quality and reliability of the device.

Terms and conditions of commercial sale — NXP Semiconductors products are sold subject to the general terms and conditions of commercial sale, as published at http://www.nxp.com/profile/terms, unless otherwise agreed in a valid written individual agreement. In case an individual agreement is concluded only the terms and conditions of the respective agreement shall apply. NXP Semiconductors hereby expressly objects to applying the customer's general terms and conditions with regard to the purchase of NXP Semiconductors products by customer.

No offer to sell or license — Nothing in this document may be interpreted or construed as an offer to sell products that is open for acceptance or the grant, conveyance or implication of any license under any copyrights, patents or other industrial or intellectual property rights.

Export control — This document as well as the item(s) described herein may be subject to export control regulations. Export might require a prior authorization from competent authorities.

Suitability for use in non-automotive qualified products — Unless this data sheet expressly states that this specific NXP Semiconductors product is automotive qualified, the product is not suitable for automotive use. It is neither qualified nor tested in accordance with automotive testing or application requirements. NXP Semiconductors accepts no liability for inclusion and/or use of non-automotive qualified products in automotive equipment or applications.

In the event that customer uses the product for design-in and use in automotive applications to automotive specifications and standards, customer (a) shall use the product without NXP Semiconductors' warranty of the product for such automotive applications, use and specifications, and (b) whenever customer uses the product for automotive applications beyond NXP Semiconductors' specifications such use shall be solely at customer's own risk, and (c) customer fully indemnifies NXP Semiconductors for any liability, damages or failed product claims resulting from customer design and use of the product for automotive applications beyond NXP Semiconductors' standard warranty and NXP Semiconductors' product specifications.

Translations — A non-English (translated) version of a document, including the legal information in that document, is for reference only. The English version shall prevail in case of any discrepancy between the translated and English versions.

Security — Customer understands that all NXP products may be subject to unidentified vulnerabilities or may support established security standards or specifications with known limitations. Customer is responsible for the design and operation of its applications and products throughout their lifecycles to reduce the effect of these vulnerabilities on customer's applications and products. Customer's responsibility also extends to other open and/or proprietary technologies supported by NXP products for use in customer's applications. NXP accepts no liability for any vulnerability. Customer should regularly check security updates from NXP and follow up appropriately. Customer shall select products with security features that best meet rules, regulations, and standards of the intended application and make the ultimate design decisions regarding its products and is solely responsible for compliance with all legal, regulatory, and security related requirements concerning its products, regardless of any information or support that may be provided by NXP.

NXP has a Product Security Incident Response Team (PSIRT) (reachable at PSIRT@nxp.com) that manages the investigation, reporting, and solution release to security vulnerabilities of NXP products.

ST-JCOP62-01

All information provided in this document is subject to legal disclaimers.

Security Target Lite

10.3 Trademarks

Notice: All referenced brands, product names, service names, and trademarks are the property of their respective owners.

NXP — wordmark and logo are trademarks of NXP B.V.

DESFire -- is a trademark of NXP B.V.

MIFARE — is a trademark of NXP B.V.

Tables

Tab. 1.	ST Reference and TOE Reference	3	Tab. 48.	Additional Security Objectives for the	
Tab. 2.	SN220 configurations	5		Environment	45
Tab. 3.	Product configurations		Tab. 49.		46
Tab. 4.	JCOP RSP Version Compliance		Tab. 50.		46
Tab. 5.	Java Card External APIs		Tab. 51.		46
Tab. 6.	Java Package Versions		Tab. 52.		47
Tab. 7.	Optional Augmentation Java Packages for		Tab. 53.		
	R2	13	Tab. 54.		48
Tab. 8.	Reference to Certified Micro Controller for		Tab. 55.		
-	R1.x products	15	Tab. 56.		
Tab. 9.	Reference to Certified Micro Controller for		Tab. 57.		
	R2.x products	15	Tab. 58.		
Tab. 10.	Java Card v3.05 Specifications		Tab. 59.		
Tab. 11.	Java Card v3.1 Specifications		Tab. 60.		
Tab. 12.	Global Platform Specifications and		Tab. 61.		
100. 12.	Amendments	16	Tab. 62.		
Tab. 13.	CSP Application Identification		Tab. 63.		
Tab. 14.	Life-cycle		Tab. 64.		
Tab. 15.	eUICC lifecycle stages and Delivery	10	Tab. 65.		
100. 10.	Options	20	Tab. 66.		
Tab. 16.	JCOP6.2 R1.01.1 Delivery Items		Tab. 67.		
Tab. 10.	JCOP6.2 R1.02.1 Delivery Items		Tab. 67.		
Tab. 17.	JCOP6.2 R2.01.1 Delivery Items		Tab. 69.	Requirement Groups	
Tab. 10.			Tab. 70.	Java Card Subject Descriptions	
Tab. 19.	Product IdentificationPlatform ID Format (example R2.01.1)		Tab. 70.	Security attribute description	
Tab. 20.	Java Card API Version Compliance		Tab. 71.	Operation Description	
Tab. 21.	•		Tab. 72.		
Tab. 23.	Optional Augmentation Packages		Tab. 73.	API SFRs	
	Java Card Additional Threats				
Tab. 24.	CarG SFRs refinements		Tab. 75.	SFRs applicable from JCOP 6.2 R2	50
Tab. 25.	Optional Augmentation Packages	32	Tab. 76.	Augmentation Package SFRs	ວະ
T-6 00					
Tab. 26.		33	Tab. 77.		60
Tab. 27.		33 33	Tab. 77. Tab. 78.		60 60
Tab. 27. Tab. 28.		33 33 33	Tab. 77. Tab. 78. Tab. 79.		60 60 61
Tab. 27. Tab. 28. Tab. 29.		33 33 33	Tab. 77. Tab. 78. Tab. 79. Tab. 80.		60 60 61
Tab. 27. Tab. 28. Tab. 29. Tab. 30.		33 33 33 33	Tab. 77. Tab. 78. Tab. 79. Tab. 80. Tab. 81.		60 61 86
Tab. 27. Tab. 28. Tab. 29. Tab. 30. Tab. 31.	Threats defined in Java Card PP	33 33 33 33 34	Tab. 77. Tab. 78. Tab. 79. Tab. 80. Tab. 81. Tab. 82.		60 61 86 88
Tab. 27. Tab. 28. Tab. 29. Tab. 30. Tab. 31. Tab. 32.	Threats defined in Java Card PP	33 33 33 34 36	Tab. 77. Tab. 78. Tab. 79. Tab. 80. Tab. 81. Tab. 82. Tab. 83.		60 61 86 88 97
Tab. 27. Tab. 28. Tab. 29. Tab. 30. Tab. 31. Tab. 32. Tab. 33.	Threats defined in Java Card PP	33 33 33 34 36 37	Tab. 77. Tab. 78. Tab. 79. Tab. 80. Tab. 81. Tab. 82. Tab. 83. Tab. 84.		60 61 86 88 97
Tab. 27. Tab. 28. Tab. 29. Tab. 30. Tab. 31. Tab. 32. Tab. 33. Tab. 34.	Threats defined in Java Card PP	33 33 33 34 36 37 37	Tab. 77. Tab. 78. Tab. 79. Tab. 80. Tab. 81. Tab. 82. Tab. 83. Tab. 84. Tab. 85.		60 61 86 88 97 100
Tab. 27. Tab. 28. Tab. 29. Tab. 30. Tab. 31. Tab. 32. Tab. 33. Tab. 34. Tab. 35.	Threats defined in Java Card PP	33 33 33 34 36 37 37	Tab. 77. Tab. 78. Tab. 79. Tab. 80. Tab. 81. Tab. 82. Tab. 83. Tab. 84. Tab. 85. Tab. 86.		60 61 86 97 100 101
Tab. 27. Tab. 28. Tab. 29. Tab. 30. Tab. 31. Tab. 32. Tab. 33. Tab. 34. Tab. 35. Tab. 36.	Threats defined in Java Card PP	33 33 33 34 36 37 37 37	Tab. 77. Tab. 78. Tab. 79. Tab. 80. Tab. 81. Tab. 82. Tab. 83. Tab. 84. Tab. 85. Tab. 86. Tab. 87.		60 61 86 97 100 101 101 102
Tab. 27. Tab. 28. Tab. 29. Tab. 30. Tab. 31. Tab. 32. Tab. 33. Tab. 34. Tab. 35. Tab. 36. Tab. 37.	Threats defined in Java Card PP	33 33 33 34 36 37 37 37	Tab. 77. Tab. 78. Tab. 79. Tab. 80. Tab. 81. Tab. 82. Tab. 83. Tab. 84. Tab. 85. Tab. 86. Tab. 87. Tab. 88.		60 61 86 97 101 101 102 103
Tab. 27. Tab. 28. Tab. 29. Tab. 30. Tab. 31. Tab. 32. Tab. 33. Tab. 34. Tab. 35. Tab. 36.	Threats defined in Java Card PP Security Objectives for the TOE shared by	33 33 33 34 36 37 37 37 38 38	Tab. 77. Tab. 78. Tab. 79. Tab. 80. Tab. 81. Tab. 82. Tab. 83. Tab. 84. Tab. 85. Tab. 86. Tab. 87. Tab. 88. Tab. 88.		60 61 86 97 101 101 102 103 103
Tab. 27. Tab. 28. Tab. 29. Tab. 30. Tab. 31. Tab. 32. Tab. 33. Tab. 34. Tab. 35. Tab. 36. Tab. 37. Tab. 38.	Threats defined in Java Card PP Security Objectives for the TOE shared by all configurations	33 33 33 34 36 37 37 37 38 38	Tab. 77. Tab. 78. Tab. 79. Tab. 80. Tab. 81. Tab. 82. Tab. 83. Tab. 84. Tab. 85. Tab. 86. Tab. 87. Tab. 88. Tab. 89. Tab. 90.		60 61 86 97 101 101 103 103 104 106
Tab. 27. Tab. 28. Tab. 29. Tab. 30. Tab. 31. Tab. 32. Tab. 33. Tab. 34. Tab. 35. Tab. 36. Tab. 37.	Threats defined in Java Card PP	33 33 33 34 36 37 37 37 38 38	Tab. 77. Tab. 78. Tab. 80. Tab. 81. Tab. 82. Tab. 83. Tab. 84. Tab. 85. Tab. 86. Tab. 87. Tab. 88. Tab. 89. Tab. 90. Tab. 91.		60 61 86 97 101 101 103 103 103 104 106
Tab. 27. Tab. 28. Tab. 29. Tab. 30. Tab. 31. Tab. 32. Tab. 33. Tab. 34. Tab. 35. Tab. 36. Tab. 37. Tab. 38.	Threats defined in Java Card PP Security Objectives for the TOE shared by all configurations Additional Security Objectives for Java Card v3.1	33 33 33 34 36 37 37 37 38 38	Tab. 77. Tab. 78. Tab. 80. Tab. 81. Tab. 82. Tab. 83. Tab. 84. Tab. 85. Tab. 86. Tab. 87. Tab. 88. Tab. 89. Tab. 90. Tab. 91.		6061868897100101103103104106107
Tab. 27. Tab. 28. Tab. 29. Tab. 30. Tab. 31. Tab. 32. Tab. 33. Tab. 34. Tab. 35. Tab. 36. Tab. 37. Tab. 38. Tab. 38.	Threats defined in Java Card PP Security Objectives for the TOE shared by all configurations Additional Security Objectives for Java Card v3.1	33 33 33 34 36 37 37 37 38 38 38	Tab. 77. Tab. 78. Tab. 80. Tab. 81. Tab. 82. Tab. 83. Tab. 84. Tab. 85. Tab. 86. Tab. 87. Tab. 88. Tab. 89. Tab. 90. Tab. 91. Tab. 92. Tab. 93.		6061868897100101103103104106107107
Tab. 27. Tab. 28. Tab. 29. Tab. 30. Tab. 31. Tab. 32. Tab. 33. Tab. 34. Tab. 35. Tab. 36. Tab. 37. Tab. 38. Tab. 39. Tab. 40. Tab. 41.	Threats defined in Java Card PP	33 33 33 34 36 37 37 37 38 38 38	Tab. 77. Tab. 78. Tab. 80. Tab. 81. Tab. 82. Tab. 83. Tab. 84. Tab. 85. Tab. 86. Tab. 87. Tab. 88. Tab. 89. Tab. 90. Tab. 91. Tab. 92. Tab. 93. Tab. 94.		6061868897100101103104106107107
Tab. 27. Tab. 28. Tab. 29. Tab. 30. Tab. 31. Tab. 32. Tab. 33. Tab. 34. Tab. 35. Tab. 36. Tab. 37. Tab. 38. Tab. 39. Tab. 40. Tab. 41. Tab. 42.	Threats defined in Java Card PP	33 33 33 34 36 37 37 38 38 38 38	Tab. 77. Tab. 78. Tab. 80. Tab. 81. Tab. 82. Tab. 83. Tab. 84. Tab. 85. Tab. 86. Tab. 87. Tab. 88. Tab. 89. Tab. 90. Tab. 91. Tab. 92. Tab. 93. Tab. 94. Tab. 95.		6061868897100101103104107107107108
Tab. 27. Tab. 28. Tab. 29. Tab. 30. Tab. 31. Tab. 32. Tab. 33. Tab. 34. Tab. 35. Tab. 36. Tab. 37. Tab. 38. Tab. 39. Tab. 40. Tab. 41. Tab. 42. Tab. 43.	Threats defined in Java Card PP	33 33 33 34 36 37 37 38 38 38 40	Tab. 77. Tab. 78. Tab. 80. Tab. 81. Tab. 82. Tab. 83. Tab. 85. Tab. 86. Tab. 87. Tab. 88. Tab. 89. Tab. 90. Tab. 91. Tab. 92. Tab. 93. Tab. 94. Tab. 95. Tab. 96.		6061868897100101103104107107107108108
Tab. 27. Tab. 28. Tab. 29. Tab. 30. Tab. 31. Tab. 32. Tab. 33. Tab. 34. Tab. 35. Tab. 36. Tab. 37. Tab. 38. Tab. 39. Tab. 40. Tab. 41. Tab. 42. Tab. 43. Tab. 44.	Threats defined in Java Card PP	33 33 33 34 36 37 37 38 38 38 40	Tab. 77. Tab. 78. Tab. 79. Tab. 80. Tab. 81. Tab. 82. Tab. 83. Tab. 84. Tab. 85. Tab. 86. Tab. 87. Tab. 88. Tab. 89. Tab. 90. Tab. 91. Tab. 92. Tab. 93. Tab. 94. Tab. 95. Tab. 96. Tab. 97.		6061
Tab. 27. Tab. 28. Tab. 29. Tab. 30. Tab. 31. Tab. 32. Tab. 33. Tab. 34. Tab. 35. Tab. 36. Tab. 37. Tab. 38. Tab. 39. Tab. 40. Tab. 41. Tab. 42. Tab. 43. Tab. 43. Tab. 44. Tab. 45.	Threats defined in Java Card PP Security Objectives for the TOE shared by all configurations Additional Security Objectives for Java Card v3.1	33 33 33 34 36 37 37 38 38 38 40	Tab. 77. Tab. 78. Tab. 79. Tab. 80. Tab. 81. Tab. 82. Tab. 83. Tab. 84. Tab. 85. Tab. 86. Tab. 87. Tab. 88. Tab. 89. Tab. 90. Tab. 91. Tab. 92. Tab. 93. Tab. 94. Tab. 95. Tab. 96. Tab. 97. Tab. 98.		6061
Tab. 27. Tab. 28. Tab. 29. Tab. 30. Tab. 31. Tab. 32. Tab. 33. Tab. 34. Tab. 35. Tab. 36. Tab. 37. Tab. 38. Tab. 40. Tab. 41. Tab. 42. Tab. 43. Tab. 43. Tab. 44. Tab. 45. Tab. 46.	Threats defined in Java Card PP	33 33 33 34 36 37 37 38 38 38 40	Tab. 77. Tab. 78. Tab. 79. Tab. 80. Tab. 81. Tab. 82. Tab. 83. Tab. 84. Tab. 85. Tab. 86. Tab. 87. Tab. 88. Tab. 89. Tab. 91. Tab. 92. Tab. 93. Tab. 94. Tab. 95. Tab. 96. Tab. 97. Tab. 98. Tab. 99.	Security Functionality for JCOP	6061
Tab. 27. Tab. 28. Tab. 29. Tab. 30. Tab. 31. Tab. 32. Tab. 33. Tab. 34. Tab. 35. Tab. 36. Tab. 37. Tab. 38. Tab. 39. Tab. 40. Tab. 41. Tab. 42. Tab. 43. Tab. 43. Tab. 44. Tab. 45.	Threats defined in Java Card PP Security Objectives for the TOE shared by all configurations Additional Security Objectives for Java Card v3.1 Security Objectives for the Environment of	33 33 33 34 36 37 37 38 38 38 40	Tab. 77. Tab. 78. Tab. 79. Tab. 80. Tab. 81. Tab. 82. Tab. 83. Tab. 84. Tab. 85. Tab. 86. Tab. 87. Tab. 88. Tab. 89. Tab. 91. Tab. 92. Tab. 93. Tab. 94. Tab. 95. Tab. 96. Tab. 97. Tab. 98. Tab. 99.	Security Functionality for JCOP	6061
Tab. 27. Tab. 28. Tab. 29. Tab. 30. Tab. 31. Tab. 32. Tab. 33. Tab. 34. Tab. 35. Tab. 36. Tab. 37. Tab. 38. Tab. 40. Tab. 41. Tab. 42. Tab. 43. Tab. 43. Tab. 44. Tab. 45. Tab. 46.	Threats defined in Java Card PP	33 33 33 34 36 37 37 38 38 38 40	Tab. 77. Tab. 78. Tab. 79. Tab. 80. Tab. 81. Tab. 82. Tab. 83. Tab. 85. Tab. 86. Tab. 87. Tab. 88. Tab. 89. Tab. 90. Tab. 91. Tab. 92. Tab. 93. Tab. 94. Tab. 95. Tab. 96. Tab. 97. Tab. 98. Tab. 99. Tab. 100.	Security Functionality for JCOP	6061

PUBLIC

NXP Semiconductors

NXP JCOP 6.2 on SN220 Secure Element

Security Target Lite

Tab. 102.	Security Fun	ctionality for CSP	115
-----------	--------------	--------------------	-----

Figures

Fig. 1.	JCOP 6.2 Domains and Communication	Fig. 3.	JCOP 6.2 R2.x Domains and Internal
Ü	Interfaces4	J	Interfaces
Fig. 2.	JCOP 6.2 R1.x Domains and Internal	Fig. 4.	TOE Life Cycle within Product Life Cycle 1
	Interfaces8		

Contents

1	ST Introduction (ASE_INT)	3	3.2	Integrity	33
1.1	ST Reference and TOE Reference		3.3	Config Applet	
1.2	TOE Overview		3.4	OS Update	
1.2.1	TOE Type		3.5	Restricted Mode	
1.2.1.1	TOE Configurations		4	Security Problem Definition (ASE_SPD)	
1.2.2	TOE usage and major features		4.1	JCOP	
1.2.2.1	R1.01.1 Features		4.1.1	Assets	
1.2.2.2	R1.02.1		4.1.1.1	User Data	
1.2.2.3	R1.02.1-1		4.1.1.2	TSF Data	
1.2.2.4	R2 Features		4.1.2	JCOP Threats	
1.2.3	TOE components		4.1.2.1	Integrity	
1.2.3.1	JCOP 6.2 R1.x Interfaces		4.1.2.1	Card Management	
1.2.3.1			4.1.2.2		
1.2.3.2	JCOP companent		4.1.2.3	Random Numbers	
	JCOP component			Config Applet	
1.2.3.4	eUICC component		4.1.2.5	OS Update	
1.2.3.5	CSP component		4.1.2.6	Restricted Mode	38
1.2.3.6	TOE Java packages		4.1.3	JCOP related Organisational Security	00
1.2.4	Non-TOE Hardware/Software/Firmware		4 4 4	Policies	
1.3	TOE Description		4.1.4	JCOP related Assumptions	
1.3.1	TOE scope		4.2	eUICC	
1.3.2	TOE Composition		4.3	CSP	
1.3.2.1	Micro-Controller component details		5	Security objectives	
1.3.2.2	JCOP component details		5.1	Security Objectives for the TOE	
1.3.2.3	eUICC component details		5.1.1	JCOP	
1.3.2.4	CSP component details		5.1.1.1	Package Sensitive	
1.3.3	TOE Life Cycle		5.1.1.2	Package Monotonic Counter	
1.3.3.1	TOE Life Cycle		5.1.1.3	Cryptographic Certificate Management	
1.3.3.2	eUICC specific life-cycle		5.1.1.4	Package Key Derivation Functions (KDF)	
1.3.3.3	CSP specific life-cycle		5.1.1.5	Package System Time	
1.3.4	TOE delivery information	21	5.1.1.6	Smart Card Platform	
1.3.4.1	Delivery method	21	5.1.1.7	Random Numbers	
1.3.4.2	Delivery form factor	21	5.1.1.8	OS Update Mechanism	
1.3.4.3	Delivery content	21	5.1.1.9	Config Applet	43
1.4	TOE Identification	22	5.1.1.10	Restricted Mode	43
2	Conformance Claims	23	5.1.1.11	Applet Management	44
2.1	CC Conformance Claim	23	5.1.2	eUICC	44
2.2	CC Package Claim	24	5.1.3	CSP	44
2.3	PP Claim	24	5.2	Security Objectives for the Environment	44
2.3.1	Note on New Features		5.2.1	JCOP	44
2.4	Conformance Claim Rationale	25	5.2.2	eUICC	46
2.4.1	TOE Type	25	5.2.3	CSP	46
2.4.2	SPD Statement	25	5.3	Security Objectives Rationales	46
2.4.2.1	JCOP	25	5.3.1	JCOP	
2.4.2.2	eUICC	27	5.3.1.1	Threats	
2.4.2.3	CSP	27	5.3.1.2	Assumptions	50
2.4.3	Security Objectives Statement	27	5.3.1.3	Organizational Security Policies	
2.4.3.1	JCOP		5.3.2	eUICC	
2.4.3.2	eUICC		5.3.3	CSP	
2.4.3.3	CSP	30	6	Extended Components Definition	
2.4.4	Security Functional Requirements		6.1	JCOP	
	Statement	30	6.2	eUICC	
2.4.4.1	JCOP		6.3	CSP	
2.4.4.2	eUICC		7	Security Requirements (ASE_REQ)	_
2.4.4.3	CSP		7.1	Security Functional Requirements	
3	Security Aspects		7.1.1	JCOP	
3.1	Confidentiality		7.1.1.1	SFRs content items definitions	
	,				

7.1.1.2	COREG_LC Security Functional	
	Requirements	
7.1.1.3	INSTG Security Functional Requirements	61
7.1.1.4	ADELG Security Functional Requirements	61
7.1.1.5	RMIG Security Functional Requirements	61
7.1.1.6	ODELG Security Functional Requirements	61
7.1.1.7	CarG Security Functional Requirements	
7.1.1.8	EMG Security Functional Requirements	
7.1.1.9	Proprietary Security Functional	
	Requirements	72
7.1.1.10		
	Requirements	75
7.1.1.1		
	Requirements	78
7.1.1.1		
	Requirements	82
7.1.2	eUICC	
7.1.3	CSP	
7.1.0	Security Assurance Requirements	
7.3	Security Functional Requirements	07
7.0	Dependencies	97
7.3.1	JCOP	
7.3.1.1	JCOP Rationale for Exclusion of	01
7.0.1.1	Dependencies	gg
7.3.2	eUICC	
7.3.3	CSP	
7.3.3 7.4	Security Requirements Rationales	
7. 4 7.4.1	Security Assurance Requirements	100
7. 4 .1	Rationale	100
7.4.2	Security Functional Requirements	100
1.4.2	Rationales	100
7.4.2.1	JCOP	
7.4.2.1 7.4.2.2	eUICC	
7.4.2.2	CSP	
7.4.2.3 8	TOE summary specification (ASE_TSS)	109
8.1	Introduction	
8.2	Security Functionality	
6.2 8.2.1	JCOP	
o.z. i 8.2.2	eUICC	
6.2.2 8.2.3	CSP	
o.z.s 8.3	Protection against Interference and Logical	115
0.3	· ·	. 115
0.4	Tampering	115
8.4	Protection against Bypass of Security	446
^	Related Actions	
9	Bibliography	
9.1	Evaluation documents	
9.2	Developer documents	
9.3	Standards	
10	Legal information	121

Please be aware that important notices concerning this document and the product(s) described herein, have been included in section 'Legal information'.