

# 5G PK 5.2.2 Platform

Common Criteria / ISO 15408 Security Target – Public version EAL4+

### TABLE OF CONTENTS

1.	REF	ERENCE DOCUMENTS	5
1	1.	EXTERNAL REFERENCES [ER]	5
1	2.	INTERNAL REFERENCES [IR]	7
2.		RONYMS	Q
۷.	-		_
3.	SEC	URITY TARGET INTRODUCTION	9
Э	8.1.	SECURITY TARGET IDENTIFICATION	9
З	3.2.	TOE IDENTIFICATION	9
З	8.3.	TOE OVERVIEW	9
4.	TOE	DESCRIPTION	11
4	l.1.	ARCHITECTURE OF THE 5G PK 5.2.2 ADVANCED SIM	11
4	1.2.	TOE BOUNDARIES	12
	4.2.	1. TOE physical boundaries	12
	4.2.	2. TOE logical boundaries	12
4	1.3.	5G PK 5.2.2 PLATFORM DESCRIPTION	13
4	1.4.	APPLICATION LAYER DESCRIPTION	15
4	1.5.	TOE LIFE-CYCLE	
4	1.6.	TOE Actors	20
5.	CON	NFORMANCE CLAIMS	21
6.	SEC	URITY PROBLEM DEFINITION	22
e	5.1.	Assets	22
	6.1.	1. [PP-GP] Protection Profile	22
	6.1.	2. [PP-JCS] Protection Profile	24
e	5.2.	Users / Subjects	24
e	5.3.	Threats	25
	6.3.	1. [PP-GP] Protection Profile	25
	6.3.		
6	5.4.	ORGANISATIONAL SECURITY POLICIES	
	6.4.		
	6.4.		
6	5.5.	SECURE USAGE ASSUMPTIONS.	
	6.5.		
	6.5.		
e	5.6. CC	COMPOSITION TASKS – SECURITY PROBLEM DEFINITION PART	
	6.6.		
	6.6.		
	6.6.	3. Statement of compatibility – Assumptions part	38
7.	SEC	URITY OBJECTIVES	40
7	<b>'</b> .1.	SECURITY OBJECTIVES FOR THE TOE	
	7.1.		
	7.1.	2. [PP-JCS] Protection Profile	42

7.2. Se	CURITY OBJECTIVES FOR THE OPERATIONAL ENVIRONMENT	44
7.2.1.	[PP-GP] Protection Profile	44
7.2.2.	[PP-JCS] Protection Profile	46
7.3. Se	CURITY OBJECTIVES RATIONALE	47
7.3.1.	Threats, OSPs and Assumptions coverage – Mapping tables	47
7.3.2.	Threats coverage – Rationale	49
7.3.3.	OSP coverage – Rationale	54
7.3.4.	Assumptions coverage – Rationale	55
7.4. Co	MPOSITION TASKS – OBJECTIVES PART	56
7.4.1.	Statement of compatibility – TOE Objectives part	56
7.4.2.	Statement of compatibility – ENV Objectives part	59
8. EXTENI	DED COMPONENTS DEFINITION	60
8.1. Ex	TENDED COMPONENT FCS_RNG.1	60
8.1.1.	Description	60
8.1.2.	Definition	60
9. SECURI	TY REQUIREMENTS	61
	CURITY FUNCTIONAL REQUIREMENTS	61
	CURITY FUNCTIONAL REQUIREMENTS	
9.1. Se		61
9.1. SE <i>9.1.1.</i>	Typographical conventions	61 61
9.1. SEC <i>9.1.1.</i> <i>9.1.2.</i> <i>9.1.3.</i>	Typographical conventions [PP-GP] Protection Profile	61 61 91
9.1. SE <i>9.1.1.</i> <i>9.1.2.</i> <i>9.1.3.</i> 9.2. SE	Typographical conventions [PP-GP] Protection Profile [PP-JCS] Protection Profile	61 61 91 14
9.1. SE <i>9.1.1.</i> <i>9.1.2.</i> <i>9.1.3.</i> 9.2. SE	Typographical conventions.         [PP-GP] Protection Profile.         [PP-JCS] Protection Profile .         curity Assurance Requirements .         1	61 61 91 14
9.1. SEC <i>9.1.1.</i> <i>9.1.2.</i> <i>9.1.3.</i> 9.2. SEC 9.3. SEC	Typographical conventions	61 61 91 14 14
9.1. SE 9.1.1. 9.1.2. 9.1.3. 9.2. SE 9.3. SE 9.3.1.	Typographical conventions.         [PP-GP] Protection Profile.         [PP-JCS] Protection Profile .         curity Assurance Requirements .         1         CURITY REQUIREMENTS RATIONALE.         1         TOE security objectives coverage – Mapping table.	61 91 14 14 14
9.1. SE 9.1.1. 9.1.2. 9.1.3. 9.2. SE 9.3. SE 9.3.1. 9.3.2.	Typographical conventions.         [PP-GP] Protection Profile.         [PP-JCS] Protection Profile	61 91 14 14 14 14 16 26
9.1. SE 9.1.1. 9.1.2. 9.1.3. 9.2. SE 9.3. SE 9.3.1. 9.3.2. 9.3.3.	Typographical conventions.         [PP-GP] Protection Profile.         [PP-JCS] Protection Profile .         [CURITY ASSURANCE REQUIREMENTS .         1         CURITY REQUIREMENTS RATIONALE.         1         TOE security objectives coverage – Mapping table.         1         TOE security objectives coverage – Rationale         1         SFR dependency rationale	61 91 14 14 14 14 16 126
9.1. SE 9.1.1. 9.1.2. 9.1.3. 9.2. SE 9.3. SE 9.3.1. 9.3.2. 9.3.3. 9.3.4. 9.3.5.	Typographical conventions.         [PP-GP] Protection Profile.         [PP-JCS] Protection Profile	61 91 14 14 14 16 26 30
<ul> <li>9.1. Set</li> <li>9.1.1.</li> <li>9.1.2.</li> <li>9.1.3.</li> <li>9.2. Set</li> <li>9.3. Set</li> <li>9.3.1.</li> <li>9.3.2.</li> <li>9.3.3.</li> <li>9.3.4.</li> <li>9.3.5.</li> <li>9.4. Co</li> </ul>	Typographical conventions.         [PP-GP] Protection Profile.         [PP-JCS] Protection Profile         [URITY ASSURANCE REQUIREMENTS         1         CURITY REQUIREMENTS RATIONALE         1         TOE security objectives coverage – Mapping table         1         TOE security objectives coverage – Rationale         1         SFR dependency rationale         1         SAR – Evaluation Assurance Level Rationale         1         SAR – Dependency rationale	61 91 114 114 114 116 126 130 130
9.1. SEC 9.1.1. 9.1.2. 9.1.3. 9.2. SEC 9.3. SEC 9.3.1. 9.3.2. 9.3.4. 9.3.4. 9.3.5. 9.4. Co 10. TOE	Typographical conventions.         [PP-GP] Protection Profile.         [PP-JCS] Protection Profile	61 91 114 114 114 126 130 130 131 <b>136</b>
9.1. SEC 9.1.1. 9.1.2. 9.1.3. 9.2. SEC 9.3. SEC 9.3.1. 9.3.2. 9.3.3. 9.3.4. 9.3.5. 9.4. Co 10. TOE	Typographical conventions	61 91 114 114 114 126 130 130 131 1 <b>36</b>

### TABLE OF FIGURES

FIGURE 1: TOE PRODUCT ENVIRONMENT	10
FIGURE 2: 5G PK 5.2.2 Advanced SIM architecture	11
FIGURE 3: TOE PHYSICAL BOUNDARIES	12
FIGURE 4: TOE LOGICAL BOUNDARIES	13
FIGURE 5: PRODUCT AND TOE LIFE-CYCLE	19

### TABLE OF TABLES

TABLE 1: GLOBALPLATFORM PRIVILEGES AND FEATURES SUPPORTED BY THE TOE	
TABLE 2: PRODUCT AND TOE LIFE-CYCLE PHASES	
TABLE 3: THREATS COVERAGE BY SECURITY OBJECTIVES – MAPPING TABLE	
TABLE 4: OSP COVERAGE BY SECURITY OBJECTIVES – MAPPING TABLE	
TABLE 5: ASSUMPTIONS COVERAGE BY SECURITY OBJECTIVES – MAPPING TABLE	
TABLE 6: LIFE CYCLE MANAGEMENT OPERATIONS, DATA, AND ROLES	65
TABLE 7: PRIVILEGES MANAGEMENT OPERATIONS, DATA, AND ROLES	
TABLE 8: SESSION KEY GENERATION COVERING THE SUPPORTED SCPS	67
TABLE 9: CRYPTOGRAPHIC OPERATIONS COVERING THE SUPPORTED SCPS	68
TABLE 10: GLOBALPLATFORM COMMON OPERATIONS, SECURITY ATTRIBUTES, AND ROLES	
TABLE 11: SCP11 OPERATIONS, SECURITY ATTRIBUTES, AND ROLES	
TABLE 12: SCP02 OPERATIONS, SECURITY ATTRIBUTES, AND ROLES	
TABLE 13: SCP80 OPERATIONS, SECURITY ATTRIBUTES, AND ROLES	
TABLE 14: SCP81 OPERATIONS, SECURITY ATTRIBUTES, AND ROLES	71
TABLE 15: ALGORITHMS USED TO DECRYPT CLFDB	
TABLE 16: ALGORITHMS USED TO VERIFY THE TOKEN SIGNATURE	80
TABLE 17: ALGORITHMS USED TO GENERATE THE RECEIPT SIGNATURE	
TABLE 18: ALGORITHMS USED TO VERIFY THE DAP SIGNATURE	
TABLE 19: CRYPTOGRAPHIC OPERATIONS INVOLVED IN IMPLEMENTATION OF PERSONALIZATION MODELS	83
TABLE 20: TOE SECURITY OBJECTIVES COVERAGE BY SFRS – MAPPING TABLE	116

## 1. Reference documents

### 1.1. EXTERNAL REFERENCES [ER]

[ISO]	ISO references
[ISO7816]	Identification cards – Integrated circuit(s) cards with contacts - Books 1 to 9
[Javacard]	Javacard references
	Java Card 3 Platform - Runtime Environment Specification, Classic Edition
[JCRE305]	Version 3.0.5, May 2015
	Java Card 3 Platform - Virtual Machine Specification, Classic Edition
[JCVM305]	Version 3.0.5, May 2015
	Java Card 3 Platform - Java Card API, Classic Edition
[JCAPI305]	Version 3.0.5, May 2015
[GP]	Global Platform references
	GlobalPlatform Technology - Card Specification v2.3.1, March 2018
[GPCS]	Reference: GPC_SPE_034
	GlobalPlatform Card - Confidential Card Content Management
[Amd A]	Card Specification v2.3 – Amendment A v1.2
	Reference: GPC_SPE_007
	GlobalPlatform Card - Remote Application Management over HTTP
[Amd B]	Card Specification v2.2 – Amendment B v1.1.3
	Reference: GPC_SPE_011
	GlobalPlatform Card Technology - Secure Channel Protocol '03'
[Amd D]	Card Specification v2.3 – Amendment D v1.1.1
	Reference: GPC_SPE_014
	GlobalPlatform Card Technology - Security Upgrade for Card Content
[Amd E]	Management
	Card Specification v2.3 – Amendment E v1.1
	Reference: GPC_SPE_042
	GlobalPlatform Card - Secure Channel Protocol '11'
[Amd F]	Card Specification v2.3 – Amendment F v1.2.1
	Reference: GPC_SPE_093
	GlobalPlatform Card - Executable Load File Upgrade
[Amd H]	Card Specification v2.3 – Amendment H v1.0
	Reference: GPC_SPE_120
[CIC]	Common Implementation Configuration v2.0
[0:0]	Reference: GPC_GUI_080
[UICC_CFG]	GlobalPlatform UICC Configuration v2.0
	Reference: GPC_GUI_010
[ETSI]	ETSI references
[TS 101.220]	ETSI numbering system for telecommunication application providers
,	Version 9.3.0
[TS 102.124]	Transport Protocol for UICC based Applications; Stage 1
[]	Version 7.1.0
[TS 102.127]	Transport protocol for CAT applications; Stage 2
	Version 6.10.0
[TS 102.221]	Physical and logical characteristics
	Version 15.4.0 (Partial)
[TS 102.222]	Administrative commands and telecommunications applications
	Version 15.0.0
[TS 102.223]	Card Application Toolkit (CAT)
	Version 15.3.0
[TS 102.224]	Security mechanisms for UICC based Applications - Functional requirements
	Version 14.0.0
[TS 102.225]	Secured packet structure for UICC based applications
	Version 13.0.0

[TS 102.226]	Remote APDU structure for UICC based applications
[10 102.220]	Version 13.1.0 (Partial)
[TS 102.230]	UICC-Terminal interface: Physical, electrical and logical test specification
[10 102.200]	Version 10.2.0
[TS 102.240]	UICC API and Loader Requirements; Service description
[10 102:240]	Version 7.0.0 + Release 8 (Partial)
[TS 102.241]	UICC API for Java Card
[10 102:241]	Version 13.1.0
[TS 102.267]	Connection Oriented Service API for the Java Card platform
[10 102:207]	Version 7.0.0
[TS 102.310]	Extensible Authentication Protocol support in the UICC
	Version 7.0.0
[3GPP]	3GPP references
[TS 21.111]	USIM and IC card requirements
[102]	Version 15.1.1
[TS 23.048]	Security mechanisms for the (U)SIM application toolkit; Stage 2
[10 20:010]	Version 5.9.0
[TS 31.101]	UICC-terminal interface; Physical and logical characteristics
[:::::]	Version 15.1.0
[TS 31.102]	Characteristics of the USIM application
[::::::]	Version 15.8.0
	Characteristics of the IP Multimedia Services Identity Module (ISIM)
[TS 31.103]	application
	Version 14.1.0
[TS 31.111]	USIM Application Toolkit (USAT)
[	Version 15.8.0
[TS 31.115]	Secured packet structure for USIM Toolkit applications
[	Version 15.0.0
[TS 31.116]	Remote APDU Structure for USIM Toolkit applications
	Version 15.0.0
[TS 31.130]	USIM API for Java Card
	Version 15.1.0 (Partial)
[TS 31.133]	ISIM API for Java Card
	Version 15.0.0
[TS 31.900]	SIM/USIM internal and external interworking aspects
	Version 8.0.0
ITC 24 0401	2G/3G Java Card Application Programming Interface (API) based applet
[TS 31.919]	interworking
	Version 8.0.0 3G security; Security architecture
[TS 33.102]	Version 15.1.0
	Cryptographic algorithm requirements
[TS 33.105]	Version 15.0.0
	System Architecture Evolution (SAE), Security architecture
[TS 33.401]	Version 15.10.0
	Security architecture and procedures for 5G system
[TS 33.501]	Version 15.7.0
	Specification of the Milenage algorithm, document 2: Algorithm specification
[TS 35.206]	Version 15.0.0
	Specification of the TUAK algorithm, document 1: Algorithm specification
[TS 35.231]	Version 15.0.0
[CC]	Common Criteria references
	Common Criteria for Information Technology Security Evaluation
[CC-1]	Part 1: Introduction and general model
	CCMB-2017-04-001, Version 3.1 Revision 5, April 2017.
	Common Criteria for Information Technology Security Evaluation
[CC-2]	Part 2: Security Functional Requirements
	CCMB-2017-04-002, Version 3.1 Revision 5, April 2017.
[CC-3]	Common Criteria for Information Technology Security Evaluation

Part 3: Security Assurance Components CCMB-2017-04-003, Version 3.1 Revision 5, April 2017.					
[CCDB]	Common Criteria Supporting Document, Mandatory Technical Document – Composite product evaluation for Smart Cards and similar devices Version 1.5.1, May 2018.				
[PP-GP]	GlobalPlatform Technology - Secure Element Protection Profile Ref: GPC_SPE_174, Version 1.0				
[PP-JCS]	Java Card System – Open Configuration Protection Profile Ref: BSI-CC-PP-0099-V2-2020, Version 3.1, April 2020				
[PP/0084]	Security IC Platform Protection Profile with augmentation Packages Ref: BSI-CC-PP-0084-2014				
[ST_IC]	Security Target Lite for ORION (Microcontroller ORION_CB_03) Ref: ORION_ST_Lite, Revision 1.5, April 30 <sup>th</sup> 2021, INVIA.				

### 1.2. INTERNAL REFERENCES [IR]

[AGD]	TOE guidance documentation
[PRE]	Preparative guidance of Thales Advanced 5G PK removable SIM
[]	Ref: D1542808, Release 1.0, February 2021
	Operational guidance of Thales Advanced 5G PK removable SIM, With or
[OPE]	Without Controlling Authority And Optional Verification Authority
	Ref: D1542809, Release 1.0, February 2021
	Operational guidance of Thales Advanced 5G PK removable SIM for Verification
[OPE_VA]	Authority
	Ref: D1542814, Release 1.0, February 2021
	GlobalPlatform Card - Composition Model - Security Guidelines for Basic
[GUI_BasicApp]	Applications
	Ref: GPC_GUI_050, Version 2.0, November 2014, GlobalPlatform
	Guidance for Secure application development on Thales Advanced 5G PK
[GUI_SecureApp]	removable SIM
	Ref: D1542841, Release 1.2, July 2022
[App Mogt]	Application Verification for Certified Secure Elements – External Procedure
[App_Mngt]	Ref: D1258682, Release C03, February 2021
[Patchl and Magt]	Patch Loading Management for Certified Secure Elements – External Procedure
[PatchLoad_Mngt]	Ref: D1344508, Release A03, February 2021
[Ident Conf]	Platform Identification and Configurability - rSIM 5G PK 522
[Ident_Conf]	Ref: D1542800, Release 1.4, July 4th 2022

## 2. Acronyms

AID       Application Identifier         AM       Authorized Management         AP       Application Provider         APDU       Application Protocol Data Unit         API       Application Provider Security Domain         CA       Controlling Authority         CASD       Controlling Authority Security Domain         CBC       Cipher Block Chaining         CC       Common Criteria         CVM       Cardholder Verification Method         DAP       Data Authentication Pattern         DM       Delegated Management         EAL       Evaluation Assurance Level         ECC       Elliptic Curve Cryptography         ELF       Executable Load File         GASD       GemActivate Security Domain         GP       GlobalPlatform         HMAC       Keyed-Hash Message Authentication Code         ISD       Issuer Security Domain         JCRE       JavaCard API         JCRE       JavaCard Runtime Environment         JCVM       JavaCard Virtual Machine         MAC       Message Authentication Code         MAC       Message Authentication Code         MAC       Message Authentication Code         MAC       Message Authentication Cod	450			
AM       Authorized Management         AP       Application Provider         APDU       Application Programming Interface         API       Application Programming Interface         APSD       Application Provider Security Domain         CA       Controlling Authority         CASD       Controlling Authority Security Domain         CBC       Cipher Block Chaining         CC       Common Criteria         CVM       Cardholder Verification Method         DAP       Data Authentication Pattern         DM       Delegated Management         EAL       Evaluation Assurance Level         ECC       Elliptic Curve Cryptography         ELF       Executable Load File         GASD       GemActivate Security Domain         GP       GlobalPlatform         HMAC       Keyed-Hash Message Authentication Code         ISD       Issuer Security Domain         JCAPI       JavaCard API         JCRE       JavaCard AVI         JCRE       JavaCard API         JCXM       JavaCard Virtual Machine         MAC       Message Authentication Code         MNO       Mobile Network Operator         NAA       Network Authentitication Number <td>AES</td> <td>Advanced Encryption Standard</td>	AES	Advanced Encryption Standard		
AP       Application Provider         APDU       Application Protocol Data Unit         AP       Application Protocol Data Unit         APSD       Application Provider Security Domain         CA       Controlling Authority         CASD       Controlling Authority Security Domain         CBC       Cipher Block Chaining         CC       Common Criteria         CVM       Cardholder Verification Method         DAP       Data Authentication Pattern         DM       Delegated Management         EAL       Evaluation Assurance Level         EC       Elliptic Curve Cryptography         ELF       Executable Load File         GASD       GemActivate Security Domain         GP       GlobalPlatform         HMAC       Keyed-Hash Message Authentication Code         ISD       Issuer Security Domain         JCAPI       JavaCard API         JCRE       JavaCard AVIrtual Machine         MAC       Message Authentication Code         MNO       Mobile Network Operator         NAA       Network Authentication Application         OTA       Over-The-Air         PIN       Personal Identification Number         PP       Protection Profile <td></td> <td></td>				
APDU       Application Protocol Data Unit         API       Application Programming Interface         APSD       Application Provider Security Domain         CA       Controlling Authority         CASD       Controlling Authority Security Domain         CBC       Cipher Block Chaining         CC       Common Criteria         CVM       Cardholder Verification Method         DAP       Data Authentication Pattern         DM       Delegated Management         EAL       Evaluation Assurance Level         ECC       Elliptic Curve Cryptography         ELF       Executable Load File         GASD       GemActivate Security Domain         GP       GlobalPlatform         HMAC       Keyed-Hash Message Authentication Code         ISD       Issuer Security Domain         JCRE       JavaCard API         JCRE       JavaCard Quittual Machine         MAC       Message Authentication Code         MNO       Mobile Network Operator         NAA       Network Authentication Application         OTA       Over-The-Air         PIN       Personal Identification Number         PP       Protection Profile         RAM       Random Access Memor				
API       Application Programming Interface         APSD       Application Provider Security Domain         CA       Controlling Authority         CASD       Controlling Authority Security Domain         CBC       Cipher Block Chaining         CC       Common Criteria         CVM       Cardholder Verification Method         DAP       Data Authentication Pattern         DM       Delegated Management         EAL       Evaluation Assurance Level         ECC       Elliptic Curve Cryptography         ELF       Executable Load File         GASD       GemActivate Security Domain         GP       GlobalPlatform         HMAC       Keyed-Hash Message Authentication Code         ISD       Issuer Security Domain         JCAPI       JavaCard API         JCRE       JavaCard Nuntime Environment         JCVM       JavaCard Virtual Machine         MAC       Message Authentication Code         MNO       Mobile Network Operator         NAA       Network Authentication Application         OTA       Over-The-Air         PIN       Personal Identification Number         PP       Protection Profile         RAM       Raivest / Shamir / Ad				
APSD       Application Provider Security Domain         CA       Controlling Authority         CASD       Controlling Authority Security Domain         CBC       Cipher Block Chaining         CC       Common Criteria         CVM       Cardholder Verification Method         DAP       Data Authentication Pattern         DM       Delegated Management         EAL       Evaluation Assurance Level         ECC       Elliptic Curve Cryptography         ELF       Executable Load File         GASD       GemActivate Security Domain         GP       GlobalPlatform         HMAC       Keyed-Hash Message Authentication Code         ISD       Issuer Security Domain         JCAPI       JavaCard API         JCARE       JavaCard Autime Environment         JCVM       JavaCard Virtual Machine         MAC       Message Authentication Code         MNO       Mobile Network Operator         NAA       Network Authentication Application         OTA       Over-The-Air         PIN       Personal Identification Number         PP       Protection Profile         RAM       Randorn Access Memory         RSA       Rivest / Shamir / Adleman asymmet	-			
CA       Controlling Authority         CASD       Controlling Authority Security Domain         CBC       Cipher Block Chaining         CC       Common Criteria         CVM       Cardholder Verification Method         DAP       Data Authentication Pattern         DM       Delegated Management         EAL       Evaluation Assurance Level         ECC       Elliptic Curve Cryptography         ELF       Executable Load File         GASD       GemActivate Security Domain         GP       GlobalPlatform         HMAC       Keyed-Hash Message Authentication Code         ISD       Issuer Security Domain         JCRE       JavaCard Runtime Environment         JCRYM       JavaCard Runtime Environment         JCVM       MacCard Runtime Environment         JCVM       Presonal Identification Number         PP       Protection Profile         RAM				
CASD       Controlling Authority Security Domain         CBC       Cipher Block Chaining         CC       Common Criteria         CVM       Cardholder Verification Method         DAP       Data Authentication Pattern         DM       Delegated Management         EAL       Evaluation Assurance Level         ECC       Elliptic Curve Cryptography         ELF       Executable Load File         GASD       GemActivate Security Domain         GP       GlobalPlatform         HMAC       Keyed-Hash Message Authentication Code         ISD       Issuer Security Domain         JCAPI       JavaCard API         JCRE       JavaCard Runtime Environment         JCVM       JavaCard Virtual Machine         MAC       Message Authentication Code         MNO       Mobile Network Operator         NAA       Network Authentication Application         OTA       Over-The-Air         PIN       Personal Identification Number         PP       Protection Profile         RAM       Random Access Memory         RSA       Rivest / Shamir / Adleman asymmetric algorithm         SCP       Security Domain         ST       Security Domain				
CBC       Cipher Block Chaining         CC       Common Criteria         CVM       Cardholder Verification Method         DAP       Data Authentication Pattern         DM       Delegated Management         EAL       Evaluation Assurance Level         ECC       Elliptic Curve Cryptography         ELF       Executable Load File         GASD       GemActivate Security Domain         GP       GlobalPlatform         HMAC       Keyed-Hash Message Authentication Code         ISD       Issuer Security Domain         JCAPI       JavaCard API         JCRE       JavaCard Runtime Environment         JCRE       JavaCard Runtime Environment         JCRE       JavaCard Virtual Machine         MAC       Message Authentication Code         MNO       Mobile Network Operator         NAA       Network Authentication Application         OTA       Over-The-Air         PIN       Personal Identification Number         PP       Protection Profile         RAM       Random Access Memory         RSA       Rivest / Shamir / Adleman asymmetric algorithm         SCP       Security Domain         ST       Security Domain	-			
CC       Common Criteria         CVM       Cardholder Verification Method         DAP       Data Authentication Pattern         DM       Delegated Management         EAL       Evaluation Assurance Level         ECC       Elliptic Curve Cryptography         ELF       Executable Load File         GASD       GemActivate Security Domain         GP       GlobalPlatform         HMAC       Keyed-Hash Message Authentication Code         ISD       Issuer Security Domain         JCAPI       JavaCard API         JCRE       JavaCard Virtual Machine         MAC       Message Authentication Code         MNO       Mobile Network Operator         NAA       Network Authentication Application         OTA       Over-The-Air         PIN       Personal Identification Number         PP       Protection Profile         RAM       Random Access Memory         RSA       Rivest / Shamir / Adleman asymmetric algorithm         SCP       Security Domain         ST       Security Target         TDES       Triple Data Encryption Standard         TOE       Target Of Evaluation         USIM       Universal Subscriber Identity Module		Controlling Authority Security Domain		
CVMCardholder Verification MethodDAPData Authentication PatternDMDelegated ManagementEALEvaluation Assurance LevelECCElliptic Curve CryptographyELFExecutable Load FileGASDGemActivate Security DomainGPGlobalPlatformHMACKeyed-Hash Message Authentication CodeISDIssuer Security DomainJCAPIJavaCard APIJCREJavaCard Runtime EnvironmentJCVMJavaCard Virtual MachineMACMessage Authentication CodeMNOMobile Network OperatorNAANetwork Authentication ApplicationOTAOver-The-AirPINPersonal Identification NumberPPProtection ProfileRAMRandom Access MemoryRSARivest / Shamir / Adleman asymmetric algorithmSCPSecurity DomainSTSecurity DomainSTSecurity TargetTDESTriple Data Encryption StandardTOETarget Of EvaluationVAVerification Authority		Cipher Block Chaining		
DAPData Authentication PatternDMDelegated ManagementEALEvaluation Assurance LevelECCElliptic Curve CryptographyELFExecutable Load FileGASDGernActivate Security DomainGPGlobalPlatformHMACKeyed-Hash Message Authentication CodeISDIssuer Security DomainJCAPIJavaCard APIJCREJavaCard Runtime EnvironmentJCVMJavaCard Virtual MachineMACMessage Authentication CodeMNOMobile Network OperatorNAANetwork Authentication ApplicationOTAOver-The-AirPINPersonal Identification NumberPPProtection ProfileRAMRandom Access MemoryRSARivest / Shamir / Adleman asymmetric algorithmSCPSecurity DomainSTSecurity DomainSTSecurity TargetTDESTriple Data Encryption StandardTOETarget Of EvaluationVAVerification Authority	CC	Common Criteria		
DMDelegated ManagementEALEvaluation Assurance LevelECCElliptic Curve CryptographyELFExecutable Load FileGASDGemActivate Security DomainGPGlobalPlatformHMACKeyed-Hash Message Authentication CodeISDIssuer Security DomainJCAPIJavaCard APIJCREJavaCard Runtime EnvironmentJCVMJavaCard Virtual MachineMACMessage Authentication CodeMNOMobile Network OperatorNAANetwork Authentication ApplicationOTAOver-The-AirPPProtection ProfileRAMRandom Access MemoryRSARivest / Shamir / Adleman asymmetric algorithmSCPSecurity DomainSTSecurity DomainSTSecurity TargetTDESTriple Data Encryption StandardTOETarget Of EvaluationVAVerification Authority		Cardholder Verification Method		
EALEvaluation Assurance LevelECCElliptic Curve CryptographyELFExecutable Load FileGASDGemActivate Security DomainGPGlobalPlatformHMACKeyed-Hash Message Authentication CodeISDIssuer Security DomainJCAPIJavaCard APIJCREJavaCard Runtime EnvironmentJCVMJavaCard Virtual MachineMACMessage Authentication CodeMNOMobile Network OperatorNAANetwork Authentication ApplicationOTAOver-The-AirPINPersonal Identification NumberPPProtection ProfileRAMRandom Access MemoryRSARivest / Shamir / Adleman asymmetric algorithmSCPSecure Channel Protocol; or (ETSI) Smart Card PlatformSDSecurity DomainSTSecurity TargetTDESTriple Data Encryption StandardTOETarget Of EvaluationVAVerification Authority	DAP	Data Authentication Pattern		
ECCElliptic Curve CryptographyELFExecutable Load FileGASDGemActivate Security DomainGPGlobalPlatformHMACKeyed-Hash Message Authentication CodeISDIssuer Security DomainJCAPIJavaCard APIJCREJavaCard Runtime EnvironmentJCVMJavaCard Virtual MachineMACMessage Authentication CodeMNOMobile Network OperatorNAANetwork Authentication ApplicationOTAOver-The-AirPINPersonal Identification NumberPPProtection ProfileRAMRandom Access MemoryRSARivest / Shamir / Adleman asymmetric algorithmSCPSecurity TargetTDESTriple Data Encryption StandardTOETarget Of EvaluationUSIMUniversal Subscriber Identity ModuleVAVerification Authority		Delegated Management		
ELFExecutable Load FileGASDGemActivate Security DomainGPGlobalPlatformHMACKeyed-Hash Message Authentication CodeISDIssuer Security DomainJCAPIJavaCard APIJCREJavaCard Runtime EnvironmentJCVMJavaCard Virtual MachineMACMessage Authentication CodeMNOMobile Network OperatorNAANetwork Authentication ApplicationOTAOver-The-AirPINPersonal Identification NumberPPProtection ProfileRAMRandom Access MemoryRSARivest / Shamir / Adleman asymmetric algorithmSCPSecurity DomainSTSecurity TargetTDESTriple Data Encryption StandardTOETarget Of EvaluationUSIMUniversal Subscriber Identity ModuleVAVerification Authority	EAL	Evaluation Assurance Level		
GASDGemActivate Security DomainGPGlobalPlatformHMACKeyed-Hash Message Authentication CodeISDIssuer Security DomainJCAPIJavaCard APIJCREJavaCard Runtime EnvironmentJCVMJavaCard Virtual MachineMACMessage Authentication CodeMNOMobile Network OperatorNAANetwork Authentication ApplicationOTAOver-The-AirPINPersonal Identification NumberPPProtection ProfileRAMRandom Access MemoryRSARivest / Shamir / Adleman asymmetric algorithmSCPSecure Channel Protocol; or (ETSI) Smart Card PlatformSDSecurity DomainSTSecurity TargetTDESTriple Data Encryption StandardTOETarget Of EvaluationUSIMUniversal Subscriber Identity ModuleVAVerification Authority		Elliptic Curve Cryptography		
GPGlobalPlatformHMACKeyed-Hash Message Authentication CodeISDIssuer Security DomainJCAPIJavaCard APIJCREJavaCard Runtime EnvironmentJCVMJavaCard Virtual MachineMACMessage Authentication CodeMNOMobile Network OperatorNAANetwork Authentication ApplicationOTAOver-The-AirPINPersonal Identification NumberPPProtection ProfileRAMRandom Access MemoryRSARivest / Shamir / Adleman asymmetric algorithmSCPSecurity DomainSTSecurity DomainSTSecurity TargetTDESTriple Data Encryption StandardTOETarget Of EvaluationVAVerification Authority	ELF	Executable Load File		
HMACKeyed-Hash Message Authentication CodeISDIssuer Security DomainJCAPIJavaCard APIJCREJavaCard Runtime EnvironmentJCVMJavaCard Virtual MachineMACMessage Authentication CodeMNOMobile Network OperatorNAANetwork Authentication ApplicationOTAOver-The-AirPINPersonal Identification NumberPPProtection ProfileRAMRandom Access MemoryRSARivest / Shamir / Adleman asymmetric algorithmSCPSecurity DomainSTSecurity TargetTDESTriple Data Encryption StandardTOETarget Of EvaluationUSIMUniversal Subscriber Identity ModuleVAVerification Authority	GASD	GemActivate Security Domain		
ISDIssuer Security DomainJCAPIJavaCard APIJCREJavaCard Runtime EnvironmentJCVMJavaCard Virtual MachineMACMessage Authentication CodeMNOMobile Network OperatorNAANetwork Authentication ApplicationOTAOver-The-AirPINPersonal Identification NumberPPProtection ProfileRAMRandom Access MemoryRSARivest / Shamir / Adleman asymmetric algorithmSCPSecurity DomainSTSecurity TargetTDESTriple Data Encryption StandardTOETarget Of EvaluationVAVerification Authority	GP	GlobalPlatform		
ISDIssuer Security DomainJCAPIJavaCard APIJCREJavaCard Runtime EnvironmentJCVMJavaCard Virtual MachineMACMessage Authentication CodeMNOMobile Network OperatorNAANetwork Authentication ApplicationOTAOver-The-AirPINPersonal Identification NumberPPProtection ProfileRAMRandom Access MemoryRSARivest / Shamir / Adleman asymmetric algorithmSCPSecurity DomainSTSecurity TargetTDESTriple Data Encryption StandardTOETarget Of EvaluationVAVerification Authority	HMAC	Keyed-Hash Message Authentication Code		
JCREJavaCard Runtime EnvironmentJCVMJavaCard Virtual MachineMACMessage Authentication CodeMNOMobile Network OperatorNAANetwork Authentication ApplicationOTAOver-The-AirPINPersonal Identification NumberPPProtection ProfileRAMRandom Access MemoryRSARivest / Shamir / Adleman asymmetric algorithmSCPSecure Channel Protocol; or (ETSI) Smart Card PlatformSDSecurity DomainSTSecurity TargetTDESTriple Data Encryption StandardTOETarget Of EvaluationUSIMUniversal Subscriber Identity ModuleVAVerification Authority	ISD			
JCVMJavaCard Virtual MachineMACMessage Authentication CodeMNOMobile Network OperatorNAANetwork Authentication ApplicationOTAOver-The-AirPINPersonal Identification NumberPPProtection ProfileRAMRandom Access MemoryRSARivest / Shamir / Adleman asymmetric algorithmSCPSecure Channel Protocol; or (ETSI) Smart Card PlatformSDSecurity DomainSTSecurity TargetTDESTriple Data Encryption StandardTOETarget Of EvaluationUSIMUniversal Subscriber Identity ModuleVAVerification Authority	JCAPI	JavaCard API		
MACMessage Authentication CodeMNOMobile Network OperatorNAANetwork Authentication ApplicationOTAOver-The-AirPINPersonal Identification NumberPPProtection ProfileRAMRandom Access MemoryRSARivest / Shamir / Adleman asymmetric algorithmSCPSecure Channel Protocol; or (ETSI) Smart Card PlatformSDSecurity DomainSTSecurity TargetTDESTriple Data Encryption StandardTOETarget Of EvaluationUSIMUniversal Subscriber Identity ModuleVAVerification Authority	JCRE	JavaCard Runtime Environment		
MNOMobile Network OperatorNAANetwork Authentication ApplicationOTAOver-The-AirPINPersonal Identification NumberPPProtection ProfileRAMRandom Access MemoryRSARivest / Shamir / Adleman asymmetric algorithmSCPSecure Channel Protocol; or (ETSI) Smart Card PlatformSDSecurity DomainSTSecurity TargetTDESTriple Data Encryption StandardTOETarget Of EvaluationUSIMUniversal Subscriber Identity ModuleVAVerification Authority	JCVM	JavaCard Virtual Machine		
NAANetwork Authentication ApplicationOTAOver-The-AirPINPersonal Identification NumberPPProtection ProfileRAMRandom Access MemoryRSARivest / Shamir / Adleman asymmetric algorithmSCPSecure Channel Protocol; or (ETSI) Smart Card PlatformSDSecurity DomainSTSecurity TargetTDESTriple Data Encryption StandardTOETarget Of EvaluationUSIMUniversal Subscriber Identity ModuleVAVerification Authority	MAC	Message Authentication Code		
OTAOver-The-AirPINPersonal Identification NumberPPProtection ProfileRAMRandom Access MemoryRSARivest / Shamir / Adleman asymmetric algorithmSCPSecure Channel Protocol; or (ETSI) Smart Card PlatformSDSecurity DomainSTSecurity TargetTDESTriple Data Encryption StandardTOETarget Of EvaluationUSIMUniversal Subscriber Identity ModuleVAVerification Authority	MNO	Mobile Network Operator		
OTAOver-The-AirPINPersonal Identification NumberPPProtection ProfileRAMRandom Access MemoryRSARivest / Shamir / Adleman asymmetric algorithmSCPSecure Channel Protocol; or (ETSI) Smart Card PlatformSDSecurity DomainSTSecurity TargetTDESTriple Data Encryption StandardTOETarget Of EvaluationUSIMUniversal Subscriber Identity ModuleVAVerification Authority	NAA	Network Authentication Application		
PP       Protection Profile         RAM       Random Access Memory         RSA       Rivest / Shamir / Adleman asymmetric algorithm         SCP       Secure Channel Protocol; or (ETSI) Smart Card Platform         SD       Security Domain         ST       Security Target         TDES       Triple Data Encryption Standard         TOE       Target Of Evaluation         USIM       Universal Subscriber Identity Module         VA       Verification Authority	ΟΤΑ	Over-The-Air		
RAMRandom Access MemoryRSARivest / Shamir / Adleman asymmetric algorithmSCPSecure Channel Protocol; or (ETSI) Smart Card PlatformSDSecurity DomainSTSecurity TargetTDESTriple Data Encryption StandardTOETarget Of EvaluationUSIMUniversal Subscriber Identity ModuleVAVerification Authority	PIN	Personal Identification Number		
RSARivest / Shamir / Adleman asymmetric algorithmSCPSecure Channel Protocol; or (ETSI) Smart Card PlatformSDSecurity DomainSTSecurity TargetTDESTriple Data Encryption StandardTOETarget Of EvaluationUSIMUniversal Subscriber Identity ModuleVAVerification Authority	PP	Protection Profile		
RSARivest / Shamir / Adleman asymmetric algorithmSCPSecure Channel Protocol; or (ETSI) Smart Card PlatformSDSecurity DomainSTSecurity TargetTDESTriple Data Encryption StandardTOETarget Of EvaluationUSIMUniversal Subscriber Identity ModuleVAVerification Authority	RAM	Random Access Memory		
SCPSecure Channel Protocol; or (ETSI) Smart Card PlatformSDSecurity DomainSTSecurity TargetTDESTriple Data Encryption StandardTOETarget Of EvaluationUSIMUniversal Subscriber Identity ModuleVAVerification Authority				
SD       Security Domain         ST       Security Target         TDES       Triple Data Encryption Standard         TOE       Target Of Evaluation         USIM       Universal Subscriber Identity Module         VA       Verification Authority	SCP			
ST       Security Target         TDES       Triple Data Encryption Standard         TOE       Target Of Evaluation         USIM       Universal Subscriber Identity Module         VA       Verification Authority				
TDES       Triple Data Encryption Standard         TOE       Target Of Evaluation         USIM       Universal Subscriber Identity Module         VA       Verification Authority				
TOE       Target Of Evaluation         USIM       Universal Subscriber Identity Module         VA       Verification Authority				
USIM Universal Subscriber Identity Module VA Verification Authority				
VA Verification Authority				
	VA			
	VASD	Verification Authority Security Domain		

### 3. Security Target introduction

#### 3.1. SECURITY TARGET IDENTIFICATION

Title:	5G PK 5.2.2 Platform – Security Target
Version:	1.2p
Author:	Thales
Reference:	D1537958
Publication date:	04/07/2022

#### 3.2. TOE IDENTIFICATION

Product name:	5G PK 5.2.2 Advanced SIM
TOE name:	Platform part of the 5G PK 5.2.2 smartcard software
TOE version:	TOE Identification Data = D00233151F016B
TOE documentation:	Guidance [AGD]
TOE hardware part:	ORION_CB_03 security controller
Developer:	Thales

#### 3.3. TOE OVERVIEW

The product 5G PK 5.2.2 Advanced SIM is a removable UICC card defined to be used in a smartphone or modem. As such, it ensures the authentication of the subscriber to the MNO network, giving access to MNO services and applications.

It is also a multi-applicative security device, meaning that it can also host third-party applications (such as e-ID application).

5G PK 5.2.2 Advanced SIM implements the [ISO7816] T=0 contact protocol.



Figure 1: TOE product environment

5G PK 5.2.2 Advanced SIM is built upon an opened platform implementing the [Javacard] and GlobalPlatform [GP] standards. Remote administration and post-issuance of applications is managed securely by the MNO and accredited third-party actors.

For the present evaluation, the Target of Evaluation (TOE) is the platform part of the 5G PK 5.2.2 smartcard software. The TOE boundaries encompass:

- The Javacard System (JCS) implemented according to the [Javacard] standard, which manages and executes applications called applets. It also provides Javacard APIs for applet development
- The GlobalPlatform (GP) functionalities implemented according to the [GP] standard, which
  provide a common and widely used interface to communicate with a smartcard and manage
  applications in a secure way
- **The Telecom environment** implemented according to [ETSI] and [3GPP], including Network Authentication Applications (NAA, not evaluated) and Telecom communication protocols
- **The GemActivate application**, which is the Thales proprietary solution to activate services and/or load software patches post-issuance, under MNO and Thales administration
- The ORION\_CB\_03 Integrated Circuit
- The guidance documentation [AGD]

## 4. TOE Description

### 4.1. ARCHITECTURE OF THE 5G PK 5.2.2 ADVANCED SIM

The high-level architecture of the 5G PK 5.2.2 Advanced SIM can be represented by Figure 2. In this figure, the elements in blue are configurable.

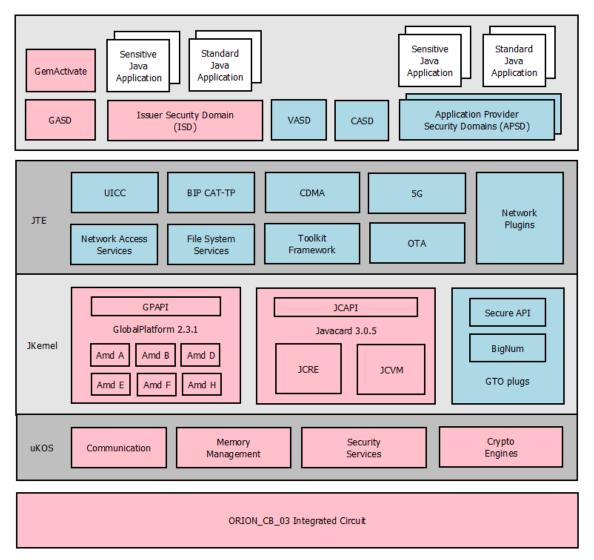


Figure 2: 5G PK 5.2.2 Advanced SIM architecture

The architecture can be decomposed in three layers:

- The hardware layer composed of the ORION\_CB\_03 integrated circuit
- The 5G PK 5.2.2 platform, which is the operating system of the product
- The application layer, encompassing standard and sensitive applications, as well as the security domains (ISD, GASD, VASD, CASD and APSDs).

#### 4.2. <u>TOE BOUNDARIES</u>

#### 4.2.1. TOE physical boundaries

The 5G PK 5.2.2 Advanced SIM is a manufactured smartcard product composed of:

- The ORION\_CB\_03 security controller with Thales 5G PK 5.2.2 embedded software
- The smartcard module, which provides galvanic plates for electrical interface, and ensures the mechanical protection of the security controller
- The smartcard plastic body (usually in 2FF, 3FF or 4FF format, for plugging into the mobile phone)

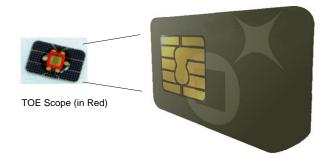


Figure 3: TOE physical boundaries

For the present evaluation, the TOE physical boundaries encompass the ORION\_CB\_03 security controller with the Thales 5G PK 5.2.2 embedded software. The other smartcard items (smartcard module and plastic body, graphical printing...) are outside the scope of the evaluation, as illustrated in Figure 3.

#### 4.2.2. TOE logical boundaries

The present Security Target claims conformance to the [PP-GP] protection profile; the TOE logical boundaries are delimited (dash line in red) in Figure 4.

In this figure, the TSF components have been put in yellow color. The other components (in white color) do not participate to the TOE security.

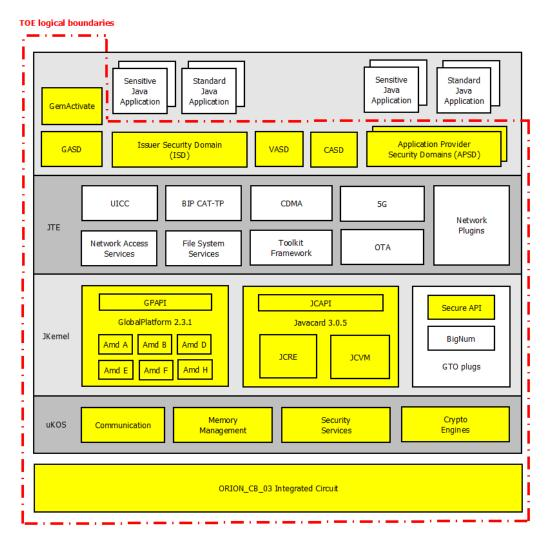


Figure 4: TOE logical boundaries

#### 4.3. 5G PK 5.2.2 PLATFORM DESCRIPTION

The 5G PK 5.2.2 platform implements two major industry standards:

- Oracle's Java Card 3.0.5 [Javacard], which consists of the Java Card 3.0.5 Virtual Machine, Java Card 3.0.5 Runtime Environment and the Java Card 3.0.5 Application Programming Interface.
- Global Platform 2.3.1 [GP], UICC Configuration.

It is an opened platform, meaning that additional applications - which may not be known at the time of the present evaluation - can be remotely loaded and installed "post issuance", i.e. after the card has been delivered to the end-user. Applications can also be installed "pre-issuance" during the prepersonalization or personalization phases. Whatever the scenario (pre-issuance or post-issuance), applications' loading and installation are secured by the GlobalPlatform security mechanisms and verification processes.

The platform implements (at least) the following services:

- Management and control of the communication between the card and external entities
- Card basic security services as follows:

- Checking environmental operating conditions using information provided by the IC
- Checking life cycle consistency
- Providing secure cryptography primitives and algorithms
- Ensuring the security of the PIN and cryptographic key objects
- Generating random numbers
- Handling secure data object and backup mechanisms
- Managing memory content
- Enforcement of the Javacard firewall mechanism
- Standard Application Programming Interfaces (APIs) such as the Javacard API (JCAPI) and the Global Platform API (GPAPI)
- Proprietary Thales API: Secure API which provides security services to applications
- Initialization of the Issuer Security Domain (ISD) and management of the card life cycle
- Creation and management of Supplementary Security Domains (SSD)
- SCP02, SCP03, SCP11, SCP80, SCP81 support
- RSA, ECC support
- Secure loading, installation and deletion of applications within each SD
- Secure loading of software patches (GemActivate)

Note: the GemActivate application is associated by default to ISD. GASD is optional and created only on MNO decision. In such case, GemActivate application can be extradited on GASD to use dedicated SCP80 secure channel. For ETSI secure scripting according to GP UICC configuration, by default ISD SCP80 is used, otherwise GASD or ascendant SD of GASD (e.g. ISD) SCP80 is used. In both cases, GemActivate application performs applicative checks prior any required operation.

Table 1 is instantiated from [GP-PP] and provides a complete view of the mandatory (M) and optional GlobalPlatform features implemented by the TOE (marked as 'Yes' in the table). Accordingly, the three rightmost columns indicate the corresponding selections from [GP-PP]:

- A cross ('X') indicates that the related privilege is covered by the core part of [GP-PP]
- PP packages taken into account for the present evaluation are: DAP, MDAP, DM, CVM, CLFDB, GS
- PP modules taken into account for the present evaluation are: ELFU, CCCM, OS Update
- PP modules not taken into account for the present evaluation (as the corresponding feature is not supported by the TOE) are: CTL, SEMS.

As part of a UICC product, the 5G PK 5.2.2 platform also implements a Javacard Telecom Environment (JTE) compliant with the [ETSI] and [3GPP] specifications. As shown in Figure 4, the JTE is included within the TOE but doesn't provide any security function for the present evaluation.

Supported	М	Yes	М	Selections in [PP-GP]		
Privilege	ISD	SSD	Application	Core	Package	PP-Module
Security Domain	М	М	NA	Х		
Card Lock	М	Yes	Yes	Х		
Card Terminate	М	Yes	Yes	Х		
Card Reset	Yes	Yes	Yes	Х		
Trusted Path	М	Yes	No	Х		
Global Delete	М	Yes	NA	Х		
Global Lock	М	Yes	NA	Х		
Global Registry	М	Yes	NA	Х		
Final Application	Yes	Yes	Yes	Х		
Authorised Management (AM)	М	Yes	NA	Х		
DAP Verification	Yes	Yes	NA		DAP	
Mandated DAP Verification	Yes	Yes	NA		MDAP	
Delegated Management (DM)	NA	Yes	NA		DM	
Token Verification	М	Yes	NA		DM	
Receipt Generation	М	Yes	NA		DM	
CVM Management	Yes	Yes	Yes		CVM	
Contactless Activation	No	No	No			CTL
Contactless Self Activation	No	No	No			CTL
Ciphered Load File Data Block (CLFDB)	Yes	Yes	No		CLFDB	
Global Service (GS) (optional)	Yes	Yes	Yes		GS	
				L		ELFU
						СССМ

CCCM SEMS OS Update

Table 1: GlobalPlatform privileges and features supported by the TOE

#### 4.4. <u>APPLICATION LAYER DESCRIPTION</u>

Applications can be split in two categories:

- Secure applications: these are sensitive applications, such as e.g. banking applets, whose security is assessed and certified through international schemes (Common Criteria, EMVco etc.)
- Standard applications, also called "basic" applications: these are the other applications. Although they do not face a formal security evaluation, assurance has to be provided that they do not threaten the sensitive applications and their assets. This assurance is provided through a verification process. Security mechanisms are in place at platform level to ensure that applications which are loaded post issuance have been verified.

### 4.5. TOE LIFE-CYCLE

The product and TOE life cycle is composed of 7 phases which are described in table 1. The table also mentions the actor(s) involved in each phase, as well as the associated location(s).

The IC does not contain any part of the 5G PK 5.2.2 software prior to phase 6. The loading of the 5G PK 5.2.2 software occurs during phase 6, after which the IC loading service is locked and no more available.

As described, at the end of phase 6 Thales delivers personalized 5G PK 5.2.2 cards to the Mobile Network Operator (MNO). At this stage, the TOE is entirely built and protects itself through the security mechanisms implemented in the operating system and the underlying IC. Consequently, the TOE delivery point - which determines the boundary between the ALC and AGD Common Criteria assurance classes - is put at the end of phase 6, as illustrated in figure 5.

#### Notes related to applications development

The basic and secure applets development is part of the product life cycle, but is outside the scope of the present evaluation (since applications are out of the TOE).

The Thales applications will be verified using the evaluated Thales verification process prior to be loaded in Pre-Issuance by Thales.

In the same way, but to protect the supplier intellectual property, the applications provided by external Application Providers must be verified and signed by the Verification Authority (VA) prior to be loaded in Pre-Issuance by Thales. Thales will check application signature prior to load these applications in Pre-Issuance.

#### Note related to patch development

No patch is present within the TOE for the present evaluation. Indeed, should a patch be needed in the future, it would require at least a maintenance of the CC certificate, as required by the CC scheme rules. However the patch mechanism is part of the TOE and as such its security is assessed within the present evaluation.

Phase	Designation	Description / comments	\$	Actor	Location
		5G PK 5.2.2 platform development	Platform development & tests	Thales DIS MCS R&D team - secure environment - Thales SL Crypto team	Thales Singapore site
				- secure environment -	Thales Singapore site
		Patch development	Patch development and tests	DIS MCS R&D and SL Crypto teams - secure environment -	Thales Singapore site
1	5G PK 5.2.2 software development	Basic and secure applets development	Applet development & tests	Thales or any other accredited Application Provider (AP) - secure environment -	Application Providers' development sites
			Management of the IC keys	Thales Product Engineering Team - secure environment -	Thales Gémenos site
		Industrialization	Production scripts development for phases 4 and 5 (assembly, preperso). Delivery to the production sites.	Thales Component Group Thales Product Engineering Team - secure environment -	Thales Gémenos site
			Perso scripts development for phase 6. Delivery to the personalization sites.	Thales CPC team - secure environment -	Thales Tczew site
2	IC development	Development of the ORION_CB_03 security controller and associated tools.		Thales DIS Design Services SAS - Secure environment -	Development site(s) stated in the ORION_CB_03 CC certificate
3	IC manufacturing	Manufacturing of virgin ORION_CB_03 integrated circuits protected by a dedicated transport key.		UMC (Taiwan) - Secure environment -	Manufacturing site(s) stated in the ORION_CB_03 CC certificate
4	Module manufacturing	IC packaging & testing		Thales - Secure environment -	Thales Pont-Audemer site Thales Singapore site
5	Card manufacturing and pre-personalization	Module embedding in plastic card body Preperso and Testing		Thales - Secure environment -	Thales Pont-Audemer site Thales Singapore site
6	5G PK 5.2.2 card personalization	Loading of the 5G PK 5.2.2 software (platform and pre-issuance applications). Creation of files and loading of end-user data.		Thales - Secure environment -	Thales Pont-Audemer site
7	End-usage	End-usage for the Mobile Network Operator (MNO) and accredited business partners (Application Providers).		Mobile Network Operator and accredited business partners (Application Providers)	Field

Page 17/214

Phase	Designation	Description / comments	Actor	Location
		The MNO, who is the issuer of the 5G PK 5.2.2 smartcard, is responsible for the card administration during the end-usage phase and the end of life process. The MNO also grants administration privileges to Application Providers on their respective Security Domains (APSD).		
		End-usage for mobile phone holder The end-user accesses the MNO network and related services, thanks to the 5G PK 5.2.2 smartcard.	Mobile phone holder	Field

Table 2: Product and TOE life-cycle phases

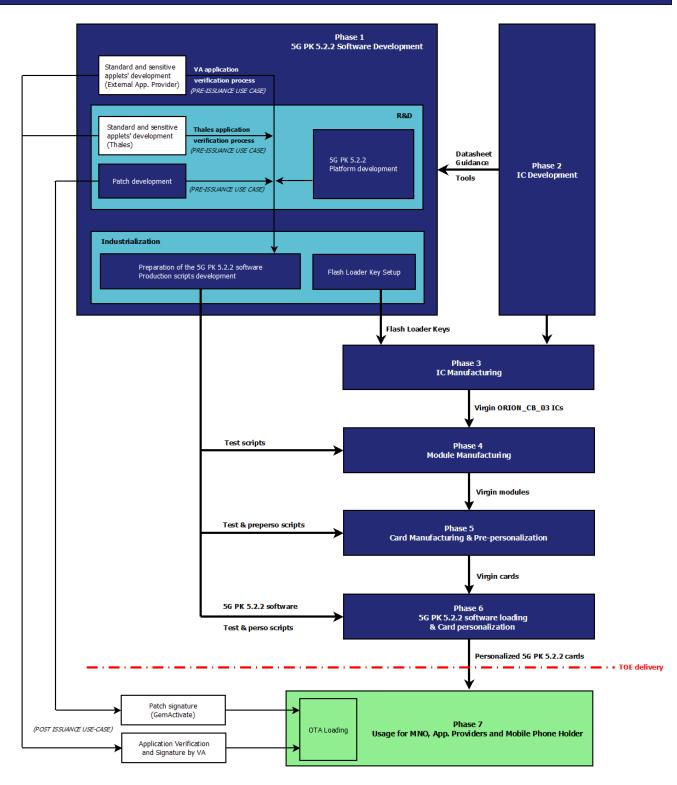


Figure 5: Product and TOE life-cycle

### 4.6. TOE Actors

The following actors are represented within the TOE:

- **The Mobile Network Operator (MNO)**, who is the issuer of the 5G PK 5.2.2 smartcard and owner of the TOE. The TOE authorizes the MNO, once authenticated, to manage the loading, instantiation or deletion of applications.
- **The Application Providers (AP)** are entities or institutions responsible for their applications and associated services. It may be for example a financial institution (a bank) or a transport operator.
- **The Controlling Authority (CA)**, optional entity independent from the MNO represented on the TOE and responsible for securing the keys creation and personalization of the Application Provider Security Domains (APSD).
- **The Verification Authority (VA)**, trusted third party represented on the TOE, acts on behalf of the MNO and is responsible for the verification of applications signatures (DAP) during the loading process. These applications shall be validated for the standard applications or certified for the secure ones.
- The GemActivate Administrator (usually Thales), represented on the TOE by the GemActivate application and associated keys, is responsible for the remote installation of platform patches (if needed) and the activation of optional platform services on the field (postissuance).

### 5. Conformance claims

Common criteria Version: This ST conforms to CC Version 3.1 [CC-1] [CC-2] [CC-3]

#### Conformance to CC part 2 and 3:

- This ST is CC part 2 extended with the FCS\_RNG.1 family. All the other SFRs have been drawn from the catalogue of requirements in CC part 2 [CC-2].
- This ST is CC part 3 conformant. It means that all SARs in that ST are based only upon assurance components in CC part 3 [CC-3].

#### Assurance package conformance: EAL4 augmented (EAL4+)

This ST conforms to the assurance package EAL4 augmented by ALC\_DVS.2 and AVA\_VAN.5.

#### **Evaluation type**

This is a composite evaluation, which relies on the ORION\_CB\_03 chip certificate and evaluation results.

#### ORION\_CB\_03 chip certificate:

- Certification done under the ANSSI scheme
- Certification report ANSSI-CC-2017/41
- Security Target [ST\_IC] strictly conformant to IC Protection Profile [PP/0084]
- Common criteria version: 3.1
- Assurance level: EAL5+ (ALC\_DVS.2 and AVA\_VAN.5 augmentations)

Consequently, the composite product evaluation (i.e. the present evaluation) includes the additional composition tasks defined in the CC supporting document "Composite product evaluation for smart cards and similar devices" [CCDB].

#### Protection Profile (PP) conformance claim:

This Security Target claims conformance to the [PP-GP] protection profile. As mentioned in section 4.3, in addition to the core part of the PP, the following PP packages and PP modules are taken into account for the present evaluation:

- PP packages: DAP, MDAP, DM, CLFDB, GS, CVM
- PP modules: ELFU, CCCM, OS Update

The following PP modules are not taken into account for the present evaluation, as the corresponding feature is not supported by the TOE: CTL, SEMS.

The conformance type is demonstrable.

Note that OE.SCP.IC, OE.SCP.RECOVERY and OE.SCP.SUPPORT from [PP-JCS] have become security objectives for the TOE in the present security target. The reason is that [PP-JCS] considers that the SCP (encompassing the IC and the low-level OS modules) is within the TOE environment. As the TOE considered for the present evaluation includes the SCP, these SCP objectives must be TOE security objectives.

## 6. Security problem definition

### 6.1. <u>Assets</u>

#### 6.1.1. [PP-GP] Protection Profile

The following assets are listed in [PP-GP] and shall be considered for the present evaluation.

From core part	
D.ISD_KEYS	Refinement of D.APP_KEYS of [PP-JCS]. ISD cryptographic keys needed to perform card management operations on the card. To be protected from unauthorized disclosure and modification.
D.APSD_KEYS	Refinement of D.APP_KEYS of [PP-JCS]. APSD cryptographic keys needed to establish Secure Channels with the AP. These keys can be used to load and install applications on the card if the Security Domain has the appropriate privileges. To be protected from unauthorized disclosure and modification.
D.CASD_KEYS	Refinement of D.APP_KEYS of [PP-JCS]. CASD cryptographic keys needed to establish Secure Channels with the CA and to decrypt confidential content for APSDs. To be protected from unauthorized disclosure and modification.
D.GP_REGISTRY	The information resource for Card Content management. The GlobalPlatform Registry contains information for managing the card, as well as Executable Load Files, Applications, SD associations, privileges, Identifiers, life cycle states, and memory resource quotas. To be protected from unauthorized modification.
D.GP_CODE	The code of the GlobalPlatform Framework on the card. To be protected from unauthorized modification.
D.TOE_IDENTIFIER	TOE Identification Data to identify the TOE. To be protected from unauthorized modification.
From package 'Ciphered	Load File Data Block (CLFDB)'
D.CLFDB-DK	Symmetric key to be used to decrypt Load File Data Blocks. To be protected from unauthorized disclosure and modification. Application Note: See [GPCS] section C.1.3.
From package 'Global Se	
D.GS-PARAMETERS	Global Service Parameters are the service family and the service ID within that family. To be protected from unauthorized modification. Application Note: As defined in [GPCS] section 8.1.3. This asset is an extension of D.GP_REGISTRY.
From package 'Cardholde	er Verification Method (CVM)'
D.CVM_PIN	A single global PIN used to authenticate the Cardholder, which can be shared by all the application instances in the card. To be protected from unauthorized modification and disclosure.
D.CVM_MGMT_STATE	<ul> <li>The CVM management data include: <ul> <li>CVM value and state (e.g. to determine if the CVM value has been submitted, verified, or blocked)</li> <li>CVM Retry Limit: The maximum number of presentations of invalid CVM values, until the CVM handler rejects further presentation attempts.</li> <li>CVM Retry Counter: A counter, used in conjunction with the Retry Limit, to determine when attempts for presenting CVM values shall be rejected.</li> </ul> </li> <li>To be protected from unauthorized modification.</li> </ul>

From package 'Delegated	Management (DM)'
D.TOKEN-	The symmetric key or the public asymmetric key to be used for token verification.
VERIFICATION-KEY	To be protected from unauthorized modification and disclosure.
	The symmetric key or the private asymmetric key to be used for receipt
D.RECEIPT- GENERATION-KEY	generation.
GENERATION-KET	To be protected from unauthorized modification and disclosure.
D.CONFIRMATION- DATA	The confirmation Data generated by an SD with the Receipt Generation Privilege.
	To be protected from unauthorized modification.
DATA	Application Note: See [GPCS] section 11.1.6.
From package 'DAP Verit	
	Authentication data present in the Load File and generated by an off-card entity
	(an Application Provider or a Verification Authority). The authentication data
D.DAP_BLOCK	contains the SD AID and the Load File Data Block Signature of the Load File Data
	Block Hash.
	To be protected from unauthorized modification.
	Refinement of D.APP_KEYS of [PP-JCS]. The APSD cryptographic keys which
D.APSD_DAP_KEYS	are required for verification of the Load File Block signatures.
	To be protected from unauthorized disclosure and modification.
From package 'Mandated	
	Refinement of D.APP_KEYS of [PP-JCS]. The CASD cryptographic keys which
D.CASD_DAP_KEYS	are required for verification of the Load File Data Block signatures.
	To be protected from unauthorized disclosure and modification.
From PP-module 'Amend	ment A: Confidential Card Content Management (CCCM)'
	The on-card generated RGKs with derived keys KENC, KMAC, and KDEK used to
D.CCCM_KEYS	perform Confidential Card Content Management operations.
	To be protected from unauthorized disclosure and modification.
From PP-module 'Amend	ment H: Executable Load File Upgrade (ELFU)'
	The ELF being upgraded. It is referred to as the "old ELF version".
D.OLD_ELF	To be protected from unauthorized modification.
	The ELF upgrading the old ELF version. It is referred to as the "new ELF version".
D.NEW_ELF	To be protected from unauthorized modification.
D.ELF_AID	The ELF AIDs defined in the old and new ELF versions.
	To be protected from unauthorized modification.
D.ELF_SESSION_ST	The ELF Upgrade Session Status as described in [Amd H] Table 4 8.
	To be protected from unauthorized modification.
D.ELF_APP_INS	The application instances.
	To be protected from unauthorized modification and disclosure.
	The registry data including any persistent on-card information related to the
D.ELF_RG_DATA	application instance which would not be stored or modified by the application
	instance.
From DD module (OC He	To be protected from unauthorized modification.
From PP-module 'OS Up	
D.OS-	Refinement of D.APP_KEYS.
UPDATE_SGNVER-	A symmetric cryptographic key, owned by the OS Developer, and used by the
KEY	TOE to verify the signature of the additional code to be loaded. To be protected from unauthorized disclosure and modification.
	Refinement of D.APP KEYS.
D.OS-UPDATE_DEC-	A symmetric cryptographic key, owned by the OS Developer, and used by the
KEY	TOE to decrypt the additional code to be loaded.
	To be protected from unauthorized disclosure and modification.
	The code to be added to the OS after TOE issuance. The additional code has to
D.OS-	be signed by the OS Developer. After successful verification of the signature by
UPDATE_ADDITIONAL	the Initial TOE, the additional code is loaded and installed through an atomic
CODE	activation (to create an Updated TOE).
-	To be protected from unauthorized disclosure and modification.
	The identification data associated with the additional code. It is loaded and/or
D.OS-UPDATE-CODE-	updated in the same atomic operation as additional code loading.
ID	To be protected from unauthorized modification.

### 6.1.2. [PP-JCS] Protection Profile

The following assets are listed in [PP-JCS]. According to [PP-GP] they shall also be considered for the present evaluation.

The code of the applets and libraries loaded on the card.
To be protected from unauthorized modification.
Confidentiality - sensitive data of the applications, like the data contained in
an object, an array view, a static field, a local variable of the currently
executed method, or a position of the operand stack.
To be protected from unauthorized disclosure.
Cryptographic keys owned by the applets.
To be protected from unauthorized disclosure and modification.
Note: D.APP_KEYS has been further refined in [PP-GP] as mentioned in
section 6.1.1.
Any end-user's PIN.
To be protected from unauthorized disclosure and modification.
Private data of the API, like the contents of its private fields.
To be protected from unauthorized disclosure and modification.
Cryptographic data used in runtime cryptographic computations, like a seed
used to generate a key.
To be protected from unauthorized disclosure and modification.
The code of the Java Card System.
To be protected from unauthorized disclosure and modification.
The internal runtime data areas necessary for the execution of the Java
Card VM, such as, for instance, the frame stack, the program counter, the
class of an object, the length allocated for an array, any pointer used to
chain data-structures.
To be protected from unauthorized disclosure or modification.
The runtime security data of the Java Card RE, like, for instance, the AIDs
used to identify the installed applets, the currently selected applet, the
current context of execution and the owner of each object.
To be protected from unauthorized disclosure and modification.

### 6.2. <u>USERS / SUBJECTS</u>

Subjects are active components of the TOE that (essentially) act on the behalf of users. Users of the TOE include people or institutions (like the AP, the MNO and the VA), hardware (like the CAD where the card is inserted) and software components (like the application packages installed on the card).

In this Security Target, relevant subjects are those mentioned in [PP-JCS] (i.e. S.ADEL, S.APPLET, S.BCV, S.CAD, S.INSTALLER, S.JCRE, S.JCVM, S.LOCAL, S.MEMBER and S.CAP\_FILE)<sup>1</sup> plus the following ones:

S.SD	A GlobalPlatform SD representing an off-card entity on the card. This entity can be the Issuer, an Application Provider, the Controlling Authority, or the Validation Authority.	
S.OPEN	It represents the GlobalPlatform Environment (OPEN) on the card. The main responsibility of the S.OPEN is to provide an API to applications, command dispatch, Application selection, (optional) logical channel management, Card Content management, memory management, and Life Cycle management. Note: S.ADEL and S.INSTALLER from [PP-JCS] are parts of S.OPEN.	
S.GEMACTIVATE	GemActivate Security Domain representing a Thales administrator on the card. This entity can authorize the activation of optional services and the loading of additional code (i.e. patch) post issuance.	

<sup>1</sup> For the description of these [PP-JCS] subjects, see the table at the beginning of section 9.1.3.

Note: this subject corresponds to 'S.OS-DEVELOPER' in the PP-Module 'OS Update'
of [PP-GP]. S.GEMACTIVATE and S.OS-DEVELOPER are aliases of the same
subject.

### 6.3. <u>Threats</u>

### 6.3.1. [PP-GP] Protection Profile

The following threats are listed in [PP-GP] and shall be considered for the present evaluation.

From core part		
T.UNAUTHORISED- CARD-MGMT	Threat agent: Attacker Adverse action: The attacker performs unauthorised card management operations (for instance impersonates one of the actors represented on the card) in order to take benefit of the privileges or services granted to this actor on the card and perform fraudulent operations: - Load of a package file - Installation of a package file - Extradition of a package file or an applet - Personalisation of an applet or an SD - Deletion of a package file or an applet - Privileges update of an applet or an SD Directly threatened asset(s): D.ISD_KEYS, D.APSD_KEYS, D.APP_C_DATA, D.APP_I_DATA, D.APP_CODE, D.SEC_DATA, D.PIN,	
	and D.GP_REGISTRY (any other asset may be jeopardised should this attack succeed, depending on the virulence of the installed application).	
T.LIFE-CYCLE	Threat agent: Attacker Adverse action: An attacker accesses an application outside of its expected availability range thus violating irreversible life cycle phases of the application (for instance, an attacker re-personalises the application). Directly threatened asset(s): D.APP_I_DATA, D.APP_C_DATA, and D.GP_REGISTRY.	
T.COM-EXPLOIT	Threat agent: Attacker Adverse action: An attacker remotely exploits the communication channels established between a third party and the TOE in order to modify or disclose confidential data. Directly threatened asset(s): All assets are threatened.	
T.BRUTE-FORCE-SCP	Threat agent: Attacker Adverse action: APDU commands/API methods can be repeatedly transmitted/invoked to search the entire space of secret values such as cryptographic keys and attempt their brute force extraction. Directly threatened asset(s): All assets are threatened.	
From package 'Ciphered Load File Data Block (CLFDB)'		
T.CLFDB-DISC	Threat agent: Attacker Adverse action: The attacker discloses a Ciphered Load File Data Block when it is transmitted to the SE for decryption prior to installation.	

	Directly threatened asset(s): All assets are threatened.
	Note: This threat refines T.COM-EXPLOIT to address the CLFDB.
From package 'Cardholder V	/erification Method (CVM)'
	Threat agent: Attacker
T.CVM-IMPERSONATE	Adverse action: An attacker could try to impersonate the Cardholder for disclosing or guessing the PIN stored in the CVM, in order to access the services the SE offers.
	Directly threatened asset(s): D.CVM_PIN
	Threat agent: Attacker
T.CVM-UPDATE	Adverse action: An attacker could try executing an application that tries to modify (reset/update) the CVM management data (Retry Limit, retry Counter, CVM value and state).
	Directly threatened asset(s): D.CVM_MGMT_STATE
T.BRUTE-FORCE-CVM	Threat agent: Attacker Adverse action: APDU commands/API methods could be repeatedly transmitted/invoked to attempt the brute force extraction of secrets such as PINs.
	Directly threatened asset(s): D.CVM_PIN, D.CVM_MGMT_STATE
From package 'Delegated M	anagement (DM)'
	Threat agent: Attacker
T.RECEIPT	Adverse action: The attacker may generate fake receipts in order to hide or falsify completion proofs of card management operations.
	Directly threatened asset(s): D.RECEIPT-GENERATION-KEY, D.CONFIRMATION-DATA
	Threat agent: Attacker
T.TOKEN	Adverse action: The attacker may try to impersonate the Card Manager in order to gain access to the card and perform illegitimate card management operations.
	Directly threatened asset(s): D.TOKEN-VERIFICATION-KEY
From PP-Module 'Amendme	nt H: Executable Load File Upgrade (ELFU)'
	Threat agent: Attacker
T.ELF-UNAUTHORISED	Adverse action: An attacker tries to load an ELF without authorisation.
	Directly threatened asset(s): T D.OLD_ELF, D.NEW_ELF, D.ELF_AID
	Threat agent: Attacker
T.ELF-VERSION	Adverse action: An attacker tries to modify the application version in order to prevent the loading of a new ELF.
	Directly threatened asset(s): T D.OLD_ELF, D.NEW_ELF, D.ELF_AID
	Threat agent: Attacker
T.ELF-DATA-ACCESS	Adverse action: An attacker tries to access confidential application instance data.
	Directly threatened asset(s): D.ELF_APP_INS
T.ELF-DATA-INTEGRITY	Threat agent: Attacker
	Adverse action: An attacker tries to change application instance data.

	Directly threatened asset(s): D.ELF_APP_INS
T.ELF-SESSION	Threat agent: Attacker Adverse action: An attacker tries to perturb the Session Status to recognize an incomplete upgrade as being complete. Directly threatened asset(s): D.ELF_SESSION_ST
T.ELF-ILL-COMMAND	Threat agent: Attacker Adverse action: An attacker tries to execute forbidden commands during the ELF upgrade session. Directly threatened asset(s): All ELFU PP-Module assets are threatened.
T.ELF-RES-DATA	Threat agent: Attacker Adverse action: An attacker tries to reallocate TOE resources from a user or process to another for gaining unauthorised access to ELF data. Directly threatened asset(s): All ELFU PP-Module assets are threatened.
From PP-Module 'OS Update	9'
T.UNAUTHORISED-TOE- CODE-UPDATE	Threat agent: Attacker Adverse action: An attacker loads malicious additional code in order to compromise the security features of the TOE. Directly threatened asset(s): D.OS-UPDATE_ADDITIONALCODE, D.JCS_CODE, D.JCS_DATA.
T.FAKE-SGNVER-KEY	Threat agent: Attacker Adverse action: An attacker modifies the signature verification key used by the TOE to verify the signature of the additional code. Hence, the attacker is able to sign and successfully load malicious additional code inside the TOE. Directly threatened asset(s): D.OS-UPDATE_SGNVER-KEY, D.OS UPDATE_ADDITIONALCODE.
T.WRONG-UPDATE- STATE	<ul> <li>Threat agent: Attacker</li> <li>Adverse action: An attacker prevents the OS Update operation to be performed atomically, resulting in an inconsistency between the resulting TOE code and the identification data: <ul> <li>The additional code is not loaded within the TOE, but the identification data is updated to mention that the additional code is present.</li> <li>The additional code is loaded within the TOE, but the identification data is not updated to indicate the change.</li> </ul> </li> <li>Directly threatened asset(s): D.OS-UPDATE-CODE-ID.</li> </ul>
T.INTEG-OS-UPDATE- LOAD	Threat agent: Attacker Adverse action: The attacker modifies (part of) the additional code when it is transmitted to the TOE for installation. Directly threatened asset(s): D.OS-UPDATE_ADDITIONALCODE, D.JCS_CODE, D.JCS_DATA.
T.CONFID-OS-UPDATE- LOAD	Threat agent: Attacker Adverse action: The attacker discloses (part of) the additional code when it is transmitted to the TOE for installation. Directly threatened asset(s): D.OS-UPDATE_ADDITIONALCODE, D.JCS_CODE, D.JCS_DATA.

#### 6.3.2. [PP-JCS] Protection Profile

According to [PP-GP], the threats listed in [PP-JCS] shall also be considered for the present evaluation. The following table gathers elements extracted from [PP-JCS] which will be referred to in some of the threats mentioned in this section.

#.CONFID-APPLI-DATA	Application data must be protected against unauthorized disclosure. This concerns logical attacks at runtime in order to gain read access to other application's data.
#.CONFID-JCS-CODE	Java Card System code must be protected against unauthorized disclosure. Knowledge of the Java Card System code may allow bypassing the TSF. This concerns logical attacks at runtime in order to gain a read access to executable code, typically by executing an application that tries to read the memory area where a piece of Java Card System code is stored.
#.CONFID-JCS-DATA	Java Card System data must be protected against unauthorized disclosure. This concerns logical attacks at runtime in order to gain a read access to Java Card System data. Java Card System data includes the data managed by the Java Card RE, the Java Card VM and the internal data of Java Card platform API classes as well.
#.INTEG-APPLI-CODE	Application code must be protected against unauthorized modification. This concerns logical attacks at runtime in order to gain write access to the memory zone where executable code is stored. In post-issuance application loading, this threat also concerns the modification of application code in transit to the card.
#.INTEG-APPLI-DATA	Application data must be protected against unauthorized modification. This concerns logical attacks at runtime in order to gain unauthorized write access to application data. In post-issuance application loading, this threat also concerns the modification of application data contained in a CAP file in transit to the card. For instance, a CAP file contains the values to be used for initializing the static fields of the CAP file.
#.INTEG-JCS-CODE	Java Card System code must be protected against unauthorized modification. This concerns logical attacks at runtime in order to gain write access to executable code.
#.INTEG-JCS-DATA	Java Card System data must be protected against unauthorized modification. This concerns logical attacks at runtime in order to gain write access to Java Card System data. Java Card System data includes the data managed by the Java Card RE, the Java Card VM and the internal data of Java Card API classes as well.
#.EXE-APPLI-CODE	Application (byte)code must be protected against unauthorized execution. This concerns (1) invoking a method outside the scope of the accessibility rules provided by the access modifiers of the Java programming language ([JAVASPEC], §6.6); (2) jumping inside a method fragment or interpreting the contents of a data memory area as if it was executable code; (3) unauthorized execution of a remote method from the CAD (if the TOE provides JCRMI functionality).
#.EXE-JCS-CODE	Java Card System bytecode must be protected against unauthorized execution. Java Card System bytecode includes any code of the Java Card RE or API. This concerns (1) invoking a method outside the scope of the accessibility rules provided by the access modifiers of the Java programming language ([JAVASPEC], §6.6); (2) jumping inside a method fragment or interpreting the contents of a data memory area as if it was executable code. Note that execute access to native code of the Java Card System and applications is the concern of #.NATIVE.
#.FIREWALL	The Firewall shall ensure controlled sharing of class instances, and isolation of their data and code between CAP files (that is, controlled execution contexts) as well as between CAP files and the JCRE context. An applet shall not read, write, compare a piece of data belonging to an applet that is not in the same context, or execute one of the methods of an applet in another context without its authorization.
#.NATIVE	Because the execution of native code is outside of the JCS TSF scope, it must be secured so as to not provide ways to bypass the TSFs of the JCS. Loading of native code, which is as well outside those TSFs, is submitted to the same requirements. Should native software be privileged in this respect, exceptions to the policies must include a rationale for the new security framework they introduce.
#.VERIFICATION	Bytecode must be verified prior to being executed. Bytecode verification includes (1) how well-formed CAP file is and the verification of the typing constraints on the bytecode, (2) binary compatibility with installed CAP files and the assurance that the export files used to check the CAP file correspond to those that will be present on the card when loading occurs.
#.INSTALL	(1) The TOE must be able to return to a safe and consistent state when the installation of a CAP file or an applet fails or be cancelled (whatever the reasons). (2) Installing an applet must have no effect on the code and data of already installed applets. The installation procedure should not be used to bypass the TSFs. In short, it is an atomic

	operation, free of harmful effects on the state of the other applets. (3) The procedure of loading and installing a CAP file shall ensure its integrity and authenticity. In case of Extended CAP files, installation of a CAP shall ensure installation of all the packages in the CAP file.
#.SID	(1) Users and subjects of the TOE must be identified. (2) The identity of sensitive users and subjects associated with administrative and privileged roles must be particularly protected; this concerns the Java Card RE, the applets registered on the card, and especially the default applet and the currently selected applet (and all other active applets in Java Card System 2.2.x). A change of identity, especially standing for an administrative role (like an applet impersonating the Java Card RE), is a severe violation of the Security Functional Requirements (SFR). Selection controls the access to any data exchange between the TOE and the CAD and therefore, must be protected as well. The loading of a CAP file or any exchange of data through the APDU buffer (which can be accessed by any applet) can lead to disclosure of keys, application code or data, and so on.
#.OBJ-DELETION	(1) Deallocation of objects should not introduce security holes in the form of references pointing to memory zones that are not longer in use, or have been reused for other purposes. Deletion of collection of objects should not be maliciously used to circumvent the TSFs. (2) Erasure, if deemed successful, shall ensure that the deleted class instance is no longer accessible.
#.DELETION	(1) Deletion of installed applets (or CAP files) should not introduce security holes in the form of broken references to garbage collected code or data, nor should they alter integrity or confidentiality of remaining applets. The deletion procedure should not be maliciously used to bypass the TSFs. (2) Erasure, if deemed successful, shall ensure that any data owned by the deleted applet is no longer accessible (shared objects shall either prevent deletion or be made inaccessible). A deleted applet cannot be selected or receive APDU commands. CAP file deletion shall make the code of the CAP file is no longer available for execution. In case of Extended CAP files, deletion of a CAP shall ensure that code and data for all the packages in the CAP file is no longer available for execution. (3) Power failure or other failures during the process shall be taken into account in the implementation so as to preserve the SFRs. This does not mandate, however, the process to be atomic. For instance, an interrupted deletion may result in the loss of user data, as long as it does not violate the SFRs.
#.RESOURCES	The TOE controls the availability of resources for the applications in order to prevent unauthorized denial of service or malfunction of the TSFs. This concerns both execution (dynamic memory allocation) and installation (static memory allocation) of applications and CAP files.
#.INTEG-APPLI-DATA- PHYS	Integrity-sensitive application data must be protected against unauthorized modification by physical attacks.

The following threats are derived from the here-above security aspects:

T.CONFID-APPLI- DATA	The attacker executes an application to disclose data belonging to another application. See #.CONFID-APPLI-DATA for details. Directly threatened asset(s): D.APP_C_DATA, D.PIN and D.APP_KEYs.		
T.CONFID-JCS-	The attacker executes an application to disclose the Java Card System code. See #.CONFID-JCS-CODE for details.		
CODE	Directly threatened asset(s): D.JCS_CODE.		
T.CONFID-JCS- DATA	The attacker executes an application to disclose data belonging to the Java Card System. See #.CONFID-JCS-DATA for details.		
	Directly threatened asset(s): D.API_DATA, D.SEC_DATA, D.JCS_DATA and D.CRYPTO.		
T.INTEG-APPLI- CODE	The attacker executes an application to alter (part of) its own code or another application's code. See #.INTEG-APPLI-CODE for details.		
	Directly threatened asset(s): D.APP_CODE.		
T.INTEG-APPLI- CODE.LOAD	The attacker modifies (part of) its own or another application code when an application CAP file is transmitted to the card for installation. See #.INTEG-APPLI-CODE for details.		
	Directly threatened asset(s): D.APP_CODE.		
T.INTEG-APPLI- DATA	The attacker executes an application to alter (part of) another application's data. See #.INTEG-APPLI-DATA for details.		

	Directly threatened asset(s): D.APP_I_DATA, D.PIN, and D.APP_KEYs.		
T.INTEG-APPLI- DATA.LOAD	The attacker modifies (part of) the initialization data contained in an application CAP file when the CAP file is transmitted to the card for installation. See #.INTEG-APPLI-DATA for details.		
	Directly threatened asset(s): D.APP_I_DATA and D_APP_KEY.		
T.INTEG-JCS- CODE	The attacker executes an application to alter (part of) the Java Card System code. See #.INTEG-JCS-CODE for details.		
	Directly threatened asset(s): D.JCS_CODE.		
T.INTEG-JCS-DATA	The attacker executes an application to alter (part of) Java Card System or API data. See #.INTEG-JCS-DATA for details.		
	Directly threatened asset(s): D.API_DATA, D.SEC_DATA, D.JCS_DATA and D.CRYPTO.		

Other attacks are in general related to one of the above, and aimed at disclosing or modifying on-card information. Nevertheless, they vary greatly on the employed means and threatened assets, and are thus covered by quite different objectives in the sequel. That is why a more detailed list is given hereafter.

T.SID.1	An applet impersonates another application, or even the Java Card RE, in order to gain illegal access to some resources of the card or with respect to the end user or the terminal. See #.SID for details. Directly threatened asset(s): D.SEC_DATA (other assets may be jeopardized should this attack succeed, for instance, if the identity of the JCRE is usurped), D.PIN and D.APP_KEYs.			
T.SID.2	The attacker modifies the TOE's attribution of a privileged role (e.g. default applet and currently selected applet), which allows illegal impersonation of this role. See #.SID for further details. Directly threatened asset(s): D.SEC_DATA (any other asset may be jeopardized should this attack succeed, depending on whose identity was forged).			
T.EXE-CODE.1	An applet performs an unauthorized execution of a method. See #.EXE-JCS-CODE and #.EXE-APPLI-CODE for details. Directly threatened asset(s): D.APP_CODE.			
T.EXE-CODE.2	An applet performs an execution of a method fragment or arbitrary data. See #.EXE-JCS-CODE and #.EXE-APPLI-CODE for details. Directly threatened asset(s): D.APP_CODE.			
T.NATIVE	An applet executes a native method to bypass a TOE Security Function such as the firewall. See #.NATIVE for details. Directly threatened asset(s): D.JCS_DATA.			
T.RESOURCES	An attacker prevents correct operation of the Java Card System through consumption of some resources of the card: RAM or NVRAM. See #.RESOURCES for details. Directly threatened asset(s): D.JCS_DATA.			
T.DELETION	The attacker deletes an applet or a CAP file already in use on the card, or uses the deletion functions to pave the way for further attacks (putting the TOE in an insecure state). See #.DELETION for details).			
	Directly threatened asset(s): D.SEC_DATA and D.APP_CODE. Note: T.DELETION is a sub-threat of the T.UNAUTHORISED-CARD-MGMT threat mentioned in [PP-GP] and listed in section 6.3.1.			
T.INSTALLThe attacker fraudulently installs post-issuance of an applet on the card concerns either the installation of an unverified applet or an attempt to inc malfunction in the TOE through the installation process. See #.INSTALL for de Directly threatened asset(s): D.SEC_DATA (any other asset may be jeopa should this attack succeed, depending on the virulence of the installed applica				

	Note: T.INSTALL is a sub-threat of the T.UNAUTHORISED-CARD-MGMT threat mentioned in [PP-GP] and listed in section 6.3.1.		
T.OBJ-DELETION	The attacker keeps a reference to a garbage collected object in order to force the TOE to execute an unavailable method, to make it to crash, or to gain access to a memory containing data that is now being used by another application. See #.OBJ-DELETION for further details.		
	Directly threatened asset(s): D.APP_C_DATA, D.APP_I_DATA and D.APP_KEYs.		
	The attacker discloses or modifies the design of the TOE, its sensitive data or application code by physical (opposed to logical) tampering means. This threat includes IC failure analysis, electrical probing, unexpected tearing, and DPA. That also includes the modification of the runtime execution of Java Card System or SCP software through alteration of the intended execution order of (set of) instructions through physical tampering techniques.		
	This threatens all the identified assets.		
T.PHYSICAL Application note: as sensitive array and sensitive result are supported this threat also covers the following sub-threat exploiting specifical assets below:			
	<ul> <li>The attacker performs a physical manipulation to alter (part of) an application's integrity-sensitive data. See #.INTEG-APPLI-DATA-PHYS for details.</li> </ul>		
	<ul> <li>Directly threatened asset(s): D.APP_I_DATA, D.PIN, and D.APP_KEYs.</li> </ul>		

#### 6.4. ORGANISATIONAL SECURITY POLICIES

#### 6.4.1. [PP-GP] Protection Profile

The following OSP are listed in [PP-GP] and shall be considered for the present evaluation.

From core part		
OSP.AID-MANAGEMENT	When loading an application that uses shareable object interface, to make its services available to other applications, the VA shall verify that the AID of the application being loaded does not impersonate the AID known by another application on the card for the use of shareable services.	
	Application code, validated or certified depending on the application, is loaded onto the SE Platform using any kind of CCM servers (e.g. OTA or other kinds of servers used to perform card content management) and protocols with contactless or contact (e.g. USB) connectivity.	
OSP.LOADING	If needed, the Issuer can pre authorize content loading operation through delegated management privilege to an individual on-card representative of APs. In that case the application code is loaded in the APSD.	
	Once loaded, the application is personalized using the appropriate SD keys.	
OSP.SERVERS	A security policy shall be employed by the Issuer to ensure the security of the applications stored on its CCM servers (e.g. OTA or other kinds of servers used to perform card content management).	
OSP.APSD-KEYS	The APSD keys personalization can rely either on the key escrow if the APSD has been created before the usage phase of the SE card, or on the CA if the APSD has been created during the usage phase.	
	In the first case, the APSD keys are generated and stored in a secure way by the personalizer. Then, these keys are transmitted to the AP, via	

	the key escrow.
	-
	In the second case, one of the following must occur:
	- The APSD keys are generated and stored in a secure way
	by the APSD, then securely transmitted to the AP using the
	CASD.
	- Or the APSD keys are created by the AP and securely
	transferred to the APSD using the CASD.
	The security of the ISD keys shall be ensured by a well-defined security
	policy that covers generation, storage, distribution, destruction, and
OSP.ISD-KEYS	recovery. This policy is enforced by the Issuer in collaboration with the
	personaliser.
	The personaliser shall enforce a policy ensuring that generated keys
OSP.KEY-GENERATION	cannot be accessed in plaintext.
	The CASD keys shall be securely generated and stored in the SE card
OSP.CASD-KEYS	during the personalization process. These keys are not modifiable after
	card issuance.
OSP.KEY-CHANGE	The AP shall change its initial keys before any operation on its APSD.
	SDs can be dynamically created, deleted, and blocked during usage
OSP.SECURITY-DOMAINS	phase, i.e. post issuance.
	The applications intending to be used with the TOE shall follow the
OSP.APPLICATIONS	TOE's security guidance and recommendations.
<u> </u>	The personaliser is in charge of the TOE personalization process, which
	ensures the security of the keys loaded in the SE:
	- Issuer Security Domain keys (ISD keys)
OSP.PERSONALISER	<ul> <li>Application Provider Security Domains keys (APSD keys)</li> </ul>
	<ul> <li>Controlling Authority Security Domain keys (CASD keys)</li> </ul>
	Application note: this OSP replaces A.PERSONALISER from [PP-GP],
	as personalization (phase 6 of the TOE life-cycle) is in the scope of the
	present evaluation.
	The key escrow is a trusted actor in charge of the secure storage of the
	initial APSD keys generated by the TOE personaliser during the initial
	personalization.
OSP.KEY-ESCROW	Application note: this OSP replaces A.KEY-ESCROW from [PP-GP], as
	personalization (phase 6 of the TOE life-cycle) is in the scope of the
	present evaluation.
From package 'Ciphered Load Fi	
From package Ciphered Load Fi	
	The Load File Data Block must be encrypted securely by a trusted SD
OSP.CLFDB-ENC-PR	provider.
	Application Note: See [GPCS] section C.6.
From package 'Delegated Manag	
	The Token must be generated securely by a trusted entity according to
OSP.TOKEN-GEN	the signature algorithms defined in GlobalPlatform specifications.
	Application Note: See [GPCS] sections B.1, B.2, B.3, B.4, and C.4.
	The Receipt must be verified securely by a trusted entity according to
OSP.RECEIPT-VER	the methods defined in GlobalPlatform specifications.
	Application Note: See [GPCS] sections B.1, B.2, B.3, B.4, and C.5.
From packages (DAD Verification	' and 'Mandated DAP Verification'
From packages DAP vernication	
OSP.DAP BLOCK GEN	The DAP Block must be generated securely by a trusted entity that
	verifies the content of the Load File Data Block linked to the hash.
From PP-Module 'Amendment A:	Confidential Card Content Management (CCCM)'
OSP.CCCM	APs not required to share the Secure Channel keys with the Issuer
	should use one of the CCCM Models.
From PP-Module 'Amendment H:	Executable Load File Upgrade (ELFU)'
	The TOE shall provide the possibility to perform the deletion operation of
	the Application instances and ELF(s) in one transaction, so that either a
OSP.ELF_DELE_OP	full operation or no operation can occur (atomic and irreversible
	operation).
Erom DD Madule (OC Lie date)	
From PP-Module 'OS Update' OSP.ATOMIC_ACTIVATION	Additional code has to be loaded and installed on the Initial TOE through

	an atomic activation to create the Updated TOE.
	Each additional code shall be identified with unique Identification Data. During such atomic activation, identification Data of the Initial TOE have to be updated to clearly identify the Updated TOE.
	In case of interruption or incident during activation, the TOE shall remain in its initial state or fail secure.
OSP.TOE_IDENTIFICATION	Identification Data of the resulting Updated TOE shall identify the Initial TOE and the activated additional code. Identification Data shall be protected in integrity.
	The additional code has to be signed with a cryptographic key according to relevant standards, and the generated signature is associated with the additional code.
OSP.ADDITIONAL_CODE_SIG NING	The additional code signature must be verified during loading to assure its authenticity and integrity and to assure that loading is authorized on the TOE.
	The cryptographic key used to sign the additional code shall be of sufficient quality and its generation shall be appropriately secured to ensure the authenticity, integrity, and confidentiality of the key.
OSP.ADDITIONAL_CODE_EN	The additional code has to be encrypted according to the relevant standard in order to ensure its confidentiality when it is transmitted to the TOE for loading and installation.
CRYPTION	The encryption key shall be of sufficient quality and its generation shall be appropriately secured to ensure the confidentiality, authenticity, and integrity of the key.

#### 6.4.2. [PP-JCS] Protection Profile

According to [PP-GP], the OSP listed in [PP-JCS] shall also be considered for the present evaluation.

	This policy shall ensure the consistency between the export files used in the
	verification and those used for installing the verified file. The policy must also
	ensure that no modification of the file is performed in between its verification and
	the signing by the verification authority. See #.VERIFICATION for details.
OSP.VERIFICATION	If the application development guidance provided by the platform developer
	contains recommendations related to the isolation property of the platform, this
	policy shall also ensure that the verification authority checks that these
	recommendations are applied in the application code.

#### 6.5. SECURE USAGE ASSUMPTIONS

#### 6.5.1. [PP-GP] Protection Profile

The following assumptions are listed in [PP-GP] and shall be considered for the present evaluation.

From core part	
A.ISSUER	This is the entity that owns the SE and is ultimately responsible for the behavior of the SE.
A.ADMIN	These administrators of the CCM servers (e.g. OTA or other kinds of servers) used to perform card content management are trusted actors. They are trained to use and administrate those servers securely. They have the means and the equipment to perform their tasks. They are aware of the sensitivity of the assets they manage and the responsibilities associated with the administration of CCM servers.
	Administrators obey the security policies and constitute, by this assumption, no source of an inside attack.

A.APPS-PROVIDER	The AP is a trusted actor that provides applications. APs are responsible for their APSD keys.			
A.VERIFICATION- AUTHORITY	The VA is a trusted actor with the capability to check and validate the digital signature of an application.			
A.CONTROLLING- AUTHORITY	The CA is a trusted actor different from the issuer responsible for the CASD keys and associated services.			
A.PRODUCTION	Security procedures are used after TOE Delivery up to delivery to the end consumer to maintain the confidentiality and integrity of the TOE and its data (to prevent any possible copy, modification, retention, theft, or unauthorised use).			
A.SCP-SUPP	The operational environment supports and uses the SCPs offered by the TOE.			
A.KEYS-PROT	The keys stored outside the TOE and applied for secure communication and authentication between the SE and the external entities are confidentiality and integrity protected in their storage environment. This covers D.APSD_KEYS and D.ISD_KEYS.			
From PP-Module 'OS U	pdate'			
	For additional code loaded pre-issuance, it is assumed that evaluated technical and/or audited organisational measures have been implemented to ensure that the additional code:			
	1. has been issued by the genuine OS Developer			
A.OS-UPDATE-	2. has not been altered since it was issued by the genuine OS Developer.			
EVIDENCE	For additional code loaded post-issuance, it is assumed that the OS Developer provides digital evidence to the TOE in order to prove the following:			
	1. he is the genuine developer of the additional code and			
	<ol><li>the additional code has not been modified since it was issued by the genuine OS Developer.</li></ol>			
A.SECURE_ACODE_	It is assumed that:			
MANAGEMENT	<ul> <li>The Key management process related to the OS Update capability takes place in a secure and audited environment.</li> </ul>			
	<ul> <li>The cryptographic keys used by the cryptographic operations are of strong quality and appropriately secured to ensure confidentiality, authenticity, and integrity of those keys.</li> </ul>			

#### 6.5.2. [PP-JCS] Protection Profile

The following assumptions from [PP-JCS] shall also be considered for the present evaluation.

A.CAP_FILE	CAP Files loaded post-issuance do not contain native methods. The Java Card specification explicitly "does not include support for native methods" ([JCVM305], §3.3) outside the API.
A.VERIFICA TION	All the bytecodes are verified at least once, before the loading, before the installation or before the execution, depending on the card capabilities, in order to ensure that each bytecode is valid at execution time.

#### 6.6. <u>COMPOSITION TASKS – SECURITY PROBLEM DEFINITION PART</u>

#### 6.6.1. <u>Statement of Compatibility – Threats part</u>

The following table (see next page) lists the relevant threats of the security target [ST\_IC], and provides the link to the threats on the composite-product, showing that there is no contradiction between the two.

IC relevant threat label	IC relevant threat title	IC relevant threat content	Link to the composite- product threats
T.Leak-Inherent	Inherent Information Leakage	An attacker may exploit information which is leaked from the TOE during usage of the Security IC in order to disclose confidential User Data as part of the assets.	T.PHYSICAL
T.Phys-Probing	Physical Probing	An attacker may perform physical probing of the TOE in order (i) to disclose user data while stored in protected memory areas, (ii) to disclose/reconstruct the user data while processed or (iii) to disclose other critical information about the operation of the TOE to enable attacks disclosing or manipulating the user data of the Composite TOE or the Security IC Embedded Software.	T.PHYSICAL
T.Malfunction	Malfunction due to Environmental Stress	An attacker may cause a malfunction of TSF or of the Security IC Embedded Software by applying environmental stress in order to (i) modify security services of the TOE or (ii) modify functions of the Security IC Embedded Software (iii) deactivate or affect security mechanisms of the TOE to enable attacks disclosing or manipulating the user data of the Composite TOE or the Security IC Embedded Software. This may be achieved by operating the Security IC outside the normal operating conditions.	T.PHYSICAL
T.Phys-Manipulation	Physical Manipulation	An attacker may physically modify the Security IC in order to (i) modify user data of the Composite TOE, (ii) modify the Security IC Embedded Software, (iii) modify or deactivate security services of the TOE, or (iv) modify security mechanisms of the TOE to enable attacks disclosing or manipulating the user data of the Composite TOE or the Security IC Embedded Software.	T.PHYSICAL
T.Leak-Forced	Forced Information Leakage	An attacker may exploit information which is leaked from the TOE during usage of the Security IC in order to disclose confidential user data of the Composite TOE as part of the assets even if the information leakage is not inherent but caused by the attacker.	T.PHYSICAL
T.Abuse-Func	Abuse of Functionality	An attacker may use functions of the TOE which may not be used after TOE Delivery in order to (i) disclose or manipulate user data of the Composite TOE, (ii) manipulate (explore, bypass, deactivate or change) security services of the TOE or (iii) manipulate (explore, bypass, deactivate or change) functions of the Security IC Embedded Software or (iv) enable an attack disclosing or manipulating the user data of the Composite TOE or the Security IC Embedded Software.	T.LIFE-CYCLE
T.RND	Deficiency of Random Numbers	An attacker may predict or obtain information about random numbers generated by the TOE security service for instance because of a lack of entropy of the random numbers provided.	Analysis of the composite-product threats does not reveal any contradiction with this IC threat.
T.Masquerade_TOE	Masquerade the TOE	An attacker may threaten the property being a genuine TOE by producing an IC which is not a genuine TOE but wrongly identifying itself as genuine TOE sample.	Analysis of the composite-product threats does not reveal any

IC relevant threat label	IC relevant threat title	IC relevant threat content	Link to the composite- product threats
			contradiction with this IC threat.
T.Open_Samples_Diffusion	Diffusion of open samples	An attacker may get access to open samples of the TOE and use them to gain information about the TSF (loader, memory management unit, ROM code). He may also use the open samples to characterize the behavior of the IC and its security functionalities (for example: characterization of side channel profiles, perturbation cartography). The execution of a dedicated security features (for example: execution of a DES computation without countermeasures or by deactivating countermeasures) through the loading of an adequate code would allow this kind of characterization and the execution of enhanced attacks on the IC.	T.PHYSICAL
	Memory Access Violation	Parts of the Smartcard Embedded Software may cause security violations by accidentally or deliberately accessing restricted data (which may include code). Any restrictions are defined by the security policy of the specific application context and must be implemented by the Smartcard Embedded Software.	T.CONFID-APPLI-DATA
			T.CONFID-JCS-DATA
			T.INTEG-APPLI-DATA
T.Mem-Access			T.INTEG-JCS-DATA
			T.SID.1
			T.SID.2
			T.EXE-CODE.1

## 6.6.2. <u>Statement of compatibility – OSPs part</u>

The following table lists the relevant OSPs of the security target [ST\_IC], and provides the link to the OSPs related to the composite-product, showing that there is no contradiction between the two.

IC OSP label	IC OSP content	Link to the composite product
P.Process-TOE	Identification during TOE Development and Production: an accurate identification must be established for the TOE. This requires that each instantiation of the TOE carries this unique identification.	No contradiction with the present evaluation; the chip traceability information participates to the composite TOE identification.
P.Lim_Block_Loader	Limiting and Blocking the Loader Functionality: the composite manufacturer uses the Loader for loading of Security IC Embedded Software, user data of the Composite Product or IC Dedicated Support Software in charge of the IC Manufacturer. He limits the capability and blocks the availability of the Loader in order to protect stored data from disclosure and manipulation.	As mentioned in section 4.5, the 5G PK 5.2.2 software is loaded during phase 6 of the composite TOE life cycle. Then the Loader is irreversibly deactivated.
P.Ctlr_loader	Controlled usage to Loader Functionality: authorized user controls the usage of the loader functionality in order to protect stored and loader user data from disclosure and manipulation.	As mentioned in section 4.5, the 5G PK 5.2.2 software is loaded during phase 6 of the composite TOE life cycle. Access to the Loader is done in a secured environment, under Thales authority, and is conditioned by a successful authentication.

## 6.6.3. <u>Statement of compatibility – Assumptions part</u>

The following table (see next page) lists the relevant assumptions of the security target [ST\_IC], and provides the link to the assumptions related to the composite-product, showing that there is no contradiction between the two.

IC assumption label	IC assumption title	IC assumption content	IrPA	CfPA	SgPA	Link to the composite product
A.Process-Sec-IC	Protection during Packaging, Finishing and Personalization	It is assumed that security procedures are used after delivery of the TOE by the TOE Manufacturer up to delivery to the end-consumer to maintain confidentiality and integrity of the TOE and of its manufacturing and test data (to prevent any possible copy, modification, retention, theft or unauthorized use).		x	x	<ul> <li>During phases 4, 5 and 6: CfPA Fulfilled by the ALC composite-SARs</li> <li>During phase 7: SgPA A.PRODUCTION.</li> </ul>
A.Resp-Appl	Treatment of user data of the Composite TOE	All user data of the Composite TOE are owned by Security IC Embedded Software. Therefore, it must be assumed that security relevant user data of the Composite TOE (especially cryptographic keys) are treated by the Security IC Embedded Software as defined for its specific application context.		x		O.KEY-MNGT O.PIN-MNGT

# 7. Security objectives

## 7.1. SECURITY OBJECTIVES FOR THE TOE

# 7.1.1. [PP-GP] Protection Profile

The following TOE security objectives are listed in [PP-GP] and shall be considered for the present evaluation.

From core part	
	The TOE shall provide the card manager as defined in [GPCS].
	The card manager shall control the access to card management functions such as the installation, update, or deletion of applets. It shall also implement the Issuer's policy on the card.
O.CARD- MANAGEMENT	The card manager is an application with specific rights (e.g. ISD), which is responsible for the administration of the SE. Typically, the card manager shall be in charge of the life cycle of the whole card, as well as that of the installed applications (applets). The card manager shall prevent card content management operations (loading, installation, deletion) from being carried out, for instance, at invalid states of the card or by unauthorised actors. It shall also enforce security policies established by the Issuer.
O.DOMAIN-RIGHTS	The Issuer shall not access or change personalised APSD keys, which belong exclusively to the AP. Modification of an SD key set is restricted to the AP owning the SD.
O.APPLI-AUTH	The card manager shall enforce the application security policies established by the Issuer. The enforcement shall be implemented by requiring application authentication during application loading on the card.
O.SECURITY- DOMAINS	SDs can be dynamically created, deleted, and blocked during the end use phase.
O.COMM-AUTH	The TOE shall authenticate the origin of the card management requests received by the card, and authenticate itself to the remote actor.
O.COMM-INTEGRITY	The TOE shall verify the integrity of the (card management) requests that the card receives.
O.COMM- CONFIDENTIALITY	The TOE shall be able to process card management requests containing encrypted data.
O.NO-KEY-REUSE	The TOE shall ensure that session keys can be used only once.
O.PRIVILEGES- MANAGEMENT	The TOE shall provide Privileges assignment and management functionalities for the on-card entities ISD, SSD, and Applications. The TOE shall control the access to the Privileges assignment and management functions.
O.LC-MANAGEMENT	The TOE shall provide a state machine that enforces the TOE's life cycle, keeps track of the TOE's current state, and controls that the operations required by the users are consistent with the current life cycle state of the TOE. The TOE shall provide Life Cycle (LC) management functionalities for the Card, ELFs, SDs, and Applications.

From package 'Ciphered	Load File Data Block (CLFDB)'
O.CLFDB-DECIPHER	If the SD to be associated with the Executable Load File has the Ciphered Load File Data Block privilege, then the card shall support encryption schemes as defined by GlobalPlatform specifications and the SD shall be able to decipher the Ciphered Load File Data Blocks.
	Application Note: See [GPCS] section C.6.
From package 'Cardholde	er Verification Method (CVM)'
O.GLOBAL-CVM	The TOE shall restrict the modification of the security attributes of the CVM only to defined privileged applications appointed by the Card Manager. Any SD allowed to perform CVM can grant the CVM privilege to an Application.
O.CVM-BLOCK	If the maximum number of attempts has been reached, further Cardholder authentication attempts are blocked. The blocking can be removed by special action of the Card Manager or a privileged user.
O.CVM-MGMT	<ul> <li>The TOE shall provide means to securely manage CVM objects. Secure management of CVM objects includes:</li> <li>Atomic update of PIN code and of the try counter,</li> <li>No rollback of the number of unsuccessful authentication attempts,</li> <li>Protection of confidentiality of the PIN value,</li> <li>Protection of the PIN comparison process against observation.</li> </ul>
From package 'Delegated	Management (DM)'
O.RECEIPT	The TOE shall generate non-repudiable receipts of the completion of card management operations. The generation of the receipt shall be performed by an SD with 'Receipt Generation' Privilege.
O.TOKEN	The TOE shall verify tokens during the processing of card management operations. The verification of the token shall be performed by an SD with 'Token Verification' Privilege.
From PP-Module 'Amend	ment A: Confidential Card Content Management (CCCM)'
O.CCCM	<ul> <li>The TOE shall address the Confidential Card Content Management requirements defined in [Amd A]. These requirements are: <ul> <li>Secure personalisation of APSD by the CA using one of the following scenarios: Pull Model, Push Model, Key Agreement Model, or Key Agreement Model with no Secure Channel</li> <li>Confidential loading of initial Secure Channel Key Sets</li> <li>Confidential loading of applications by an AP</li> </ul> </li> </ul>
From PP-Module 'Amend	ment H: Executable Load File Upgrade (ELFU)'
O.ELF_AUTHORISED	Only authorised entities shall be able to load ELFs.
O.ELF_INTEGRITY	The ELF integrity shall be preserved during the loading process – (confidentiality maintained if required).
O.ELF_APP_DATA	The application instance data shall be securely stored when saved. The OPEN shall maintain the integrity & consistency of Registry data.
O.ELF_SESSION	The session status shall be consistent throughout the upgrade process. Forbidden commands shall be rejected during the upgrade process.
O.ELF_DELE_IRR	The TOE must be able to provide an atomic and irreversible deletion operation of

	the Application instances and ELF(s).	
O.ELF_DATA_PRO	The TOE must ensure that any ELF information contained in a protected resource is not inappropriately disclosed when the resource is reallocated.	
From PP-Module 'OS Upo	date'	
	The TOE shall check an evidence of authenticity and integrity of the additional code to be loaded.	
O.SECURE_LOAD_AC ODE	The TOE enforces that only an allowed version of the additional code can be loaded. The TOE shall forbid the loading of an additional code not intended to be assembled with the TOE.	
	During the loading of the additional code, the TOE shall remain secure.	
O.SECURE_AC_ACTIV ATION	Activation of the additional code and update of the Identification Data shall be performed at the same time in an atomic way. All the operations needed for the code to be able to operate as in the Updated TOE shall be completed before activation.	
	If the atomic activation is successful, then the resulting product is the Updated TOE, otherwise (in case of interruption or incident which prevents the forming of the Updated TOE), the TOE shall preserve a secure state.	
	The TOE provides means to store Identification Data in its non-volatile memory and guarantees the integrity of these data.	
O.TOE_IDENTIFICATI ON	After atomic activation of the additional code, the Identification Data of the Updated TOE allows identifications of both the Initial TOE and additional code.	
	The user must be able to uniquely identify Initial TOE and additional code(s) which are embedded in the Updated TOE.	
	The TOE shall decrypt the additional code prior installation.	
O.CONFID-OS- UPDATE.LOAD	<i>Application Note</i> : Confidentiality protection must be enforced when the additional code is transmitted to the TOE for loading (See OE.OS-UPDATE-ENCRYPTION later in this table). Confidentiality protection can be achieved either through direct encryption of the additional code, or by means of a trusted path ensuring the confidentiality of the communication to the TOE.	

# 7.1.2. [PP-JCS] Protection Profile

The following TOE security objectives from [PP-JCS] shall also be considered for the present evaluation.

From core part	
O.SID	The TOE shall uniquely identify every subject (applet, or CAP file) before granting it access to any service.
O.FIREWALL	The TOE shall ensure controlled sharing of data containers owned by applets of different CAP files or the JCRE and between applets and the TSFs. See #.FIREWALL for details.
O.GLOBAL_ARRAY S_CONFID	The TOE shall ensure that the APDU buffer that is shared by all applications is always cleared upon applet selection.
	The TOE shall ensure that the global byte array used for the invocation of the install method of the selected applet is always cleared after the return from the install method.
O.GLOBAL_ARRAY S_INTEG	The TOE shall ensure that no application can store a reference to the APDU buffer, a global byte array created by the user through makeGlobalArray method and the byte array used for invocation of the install method of the selected applet.

O.ARRAY_VIEWS_	The TOE shall ensure that no application can read elements of an array view not having array view security attribute ATTR_READABLE_VIEW.
CONFID	The TOE shall ensure that an application can only read the elements of the array view within the bounds of the array view.
O.ARRAY_VIEWS_I	The TOE shall ensure that no application can write to an array view not having array view security attribute ATTR_WRITABLE_VIEW.
NTEG	The TOE shall ensure that an application can only write within the bounds of the array view.
O.NATIVE	The only means that the Java Card VM shall provide for an application to execute native code is the invocation of a method of the Java Card API, or any additional API. See #.NATIVE for details.
O.OPERATE	The TOE must ensure continued correct operation of its security functions. See #.OPERATE for details.
O.REALLOCATION	The TOE shall ensure that the re-allocation of a memory block for the runtime areas of the Java Card VM does not disclose any information that was previously stored in that block.
O.RESOURCES	The TOE shall control the availability of resources for the applications. See #.RESOURCES for details.
O.ALARM	The TOE shall provide appropriate feedback information upon detection of a potential security violation. See #.ALARM for details.
O.CIPHER	The TOE shall provide a means to cipher sensitive data for applications in a secure way. In particular, the TOE must support cryptographic algorithms consistent with cryptographic usage policies and standards. See #.CIPHER for details.
	The TOE shall ensure the cryptographic quality of random number generation. For instance random numbers shall not be predictable and shall have sufficient entropy.
O.RNG	The TOE shall ensure that no information about the produced random numbers is available to an attacker since they might be used for instance to generate cryptographic keys.
O.KEY-MNGT	The TOE shall provide a means to securely manage cryptographic keys. This concerns the correct generation, distribution, access and destruction of cryptographic keys. See #.KEY-MNGT.
	The TOE shall provide a means to securely manage PIN objects (including the PIN try limit, PIN try counter and states). If the PIN try limit is reached, no further PIN authentication must be allowed. See #.PIN-MNGT for details.
O.PIN-MNGT	Application Note: PIN objects may play key roles in the security architecture of client applications. The way they are stored and managed in the memory of the smart card must be carefully considered, and this applies to the whole object rather than the sole value of the PIN. For instance, the try limit and the try counter's value are as sensitive as that of the PIN and the TOE must restrict their modification only to authorized applications such as the card manager.
O.TRANSACTION	The TOE must provide a means to execute a set of operations atomically. See #.TRANSACTION for details.
O.OBJ-DELETION	The TOE shall ensure the object deletion shall not break references to objects. See #.OBJ-DELETION for further details.
O.DELETION	The TOE shall ensure that both applet and CAP file deletion perform as expected. See #.DELETION for details.
	The TOE shall ensure that the loading of a CAP file into the card is safe.
O.LOAD	Besides, for code loaded post-issuance, the TOE shall verify the integrity and authenticity evidences generated during the verification of the application CAP file by the verification authority. This verification by the TOE shall occur during the loading or later during the install process.
	Application Note: Usurpation of identity resulting from a malicious installation of an applet on the card may also be the result of perturbing the communication channel linking the CAD and the card. Even if the CAD is placed in a secure environment, the

i	attacker may try to capture, duplicate, permute or modify the CAP files sent to the card. He may also try to send one of its own applications as if it came from the card issuer. Thus, this objective is intended to ensure the integrity and authenticity of
	loaded CAP files.
-	The TOE shall ensure that the installation of an applet performs as expected (See #.INSTALL for details).
	Besides, for code loaded post-issuance, the TOE shall verify the integrity and authenticity evidences generated during the verification of the application CAP file by the verification authority. If not performed during the loading process, this verification by the TOE shall occur during the install process.
O.SCP.IC	The SCP shall provide all IC security features against physical attacks. This security objective refers to the point (7) of the security aspect #.SCP: It is required that the IC is designed in accordance with a well-defined set of policies and Standards (likely specified in another protection profile), and will be tamper resistant to actually prevent an attacker from extracting or altering security data (like cryptographic keys) by using commonly employed techniques (physical probing and sophisticated analysis of the chip). This especially matters to the management (storage and operation) of cryptographic keys.
	If there is a loss of power, or if the smart card is withdrawn from the CAD while an operation is in progress, the SCP must allow the TOE to eventually complete the interrupted operation successfully, or recover to a consistent and secure state.
	This security objective refers to the security aspect #.SCP (1): The smart card platform must be secure with respect to the SFRs. Then after a power loss or sudden card removal prior to completion of some communication protocol, the SCP will allow the TOE on the next power up to either complete the interrupted operation or revert to a secure state.
O.SCP-SUPPORT	<ul> <li>The SCP shall support the TSFs of the TOE. This security objective refers to the security aspects 2, 3, 4 and 5 of #.SCP:</li> <li>(2) It does not allow the TSFs to be bypassed or altered and does not allow access to other low-level functions than those made available by packages of the API. That includes the protection of its private data and code (against disclosure or modification) from the Java Card System.</li> <li>(3) It provides secure low-level cryptographic processing to the Java Card System.</li> <li>(4) It supports the needs for any update to a single persistent object or class field to be atomic, and possibly a low-level transaction mechanism.</li> <li>(5) It allows the Java Card System to store data in "persistent technology memory" or in volatile memory, depending on its needs (for instance, transient objects must not be stored in non-volatile memory). The memory model is structured and allows for low-level control accesses (segmentation fault detection).</li> </ul>
	backage
O.SENSITIVE_ARR AYS_INTEG	The TOE shall ensure that only the currently selected applications may have a write access to the integrity-sensitive array object (javacard.framework.SensitiveArrays) created by that application. Any unauthorized modification through physical attacks to that integrity-sensitive array must be detected by the TOE and notified to the application.
	package
U.SENSITIVE_RES	The TOE shall ensure that the sensitive results (javacardx.security.SensitiveResults) of sensitive operations executed by applications through the Java Card API are protected in integrity specifically against physical attacks.

# 7.2. SECURITY OBJECTIVES FOR THE OPERATIONAL ENVIRONMENT

## 7.2.1. [PP-GP] Protection Profile

The following security objectives for the operational environment are listed in [PP-GP] and shall be considered for the present evaluation.

From core part	
OE.ISSUER	The Issuer shall be a trusted actor responsible for the behaviour of the SE.
	The administrators of the CCM servers (e.g. OTA or other kinds of servers) shall be trusted actors. They shall be trained to use and administrate those servers. They have the means and the equipment to perform their tasks.
OE.ADMIN	They must be aware of the sensitivity of the assets they manage and the responsibilities associated with the administration of CCM servers. Administrators obey the security policies and constitute, by this OE, no
	source of an inside attack.
OE.APPS-PROVIDER	The AP shall be a trusted actor that provides applications. The AP must be responsible for the APSD keys.
OE.VERIFICATION- AUTHORITY	The VA shall be a trusted actor with the capability to check and validate the digital signature attached to an application.
OE.KEY-ESCROW	The key escrow shall be a trusted actor in charge of the secure storage of the AP initial keys generated by the personaliser.
OE.PERSONALISER	The personaliser shall be a trusted actor in charge of the personalisation process. The personaliser shall ensure the security of the keys managed and loaded into the card: - Issuer Security Domain keys (ISD keys) - Application Provider Security Domain keys (APSD keys) - Controlling Authority Security Domain keys (CASD keys).
OE.CONTROLLING- AUTHORITY	The CA shall be a trusted actor responsible for securing the creation and personalisation of APSD keys. The CA must be responsible for the CASD keys.
OE.SCP-SUPP	Secure Communication Protocols shall be supported and used by the operational environment.
OE.KEYS-PROT	During the TOE's use, the terminal in interaction with the TOE shall ensure the protection (integrity and confidentiality) of the applied keys by operational means and/or procedures.
OE.PRODUCTION	Security procedures shall be used after TOE Delivery up to delivery to the end consumer to maintain confidentiality and integrity of the TOE and of its data (to prevent any possible copy, modification, retention, theft, or unauthorised use).
OE.APPLICATIONS	Developers and Validators shall comply with the security guidance and ensure that the rules are enforced.
OE.AID-MANAGEMENT	The VA shall verify that the AID of the application being loaded does not impersonate the AID known by another application on the card for the use of shareable services.
OE.LOADING	Application code, validated or certified depending on the application, is loaded onto the SE Platform using any kind of CCM servers (e.g. OTA or other kinds of servers used to perform card content management) and protocols with contactless or contact (e.g. USB) connectivity.
OE.SERVERS	The Issuer must enforce a policy to ensure the security of the applications stored on its CCM servers (e.g. OTA or other kinds of servers used to perform card content management).
OE.AP-KEYS	The SD-key-personaliser, the AP, and the key escrow must enforce a security policy securing the transmissions.
OE.ISD-KEYS	The security of the ISD keys must be ensured in the environment of the TOE.
OE.KEY-GENERATION	The personaliser must ensure that the generated keys cannot be accessed by unauthorised users.
OE.CA-KEYS	The CASD keys must be securely generated prior to storage in the SE card.
OE.KEY-CHANGE	The AP must change the initial keys of APSD before any operation on it.
From package 'Ciphered Load	
OE.CLFDB-ENC-PR	The Load File Data Block shall be encrypted securely by a trusted SD provider. Application Note: See [GPCS] section C.6.
From package 'Delegated Mar	
OE.TOKEN-GEN	The Token shall be generated securely by a trusted entity according to the

	signature algorithms defined in GlobalPlatform specifications. Application Note: See [GPCS] sections B.1, B.2, B.3, B.4, and C.4.
OE.RECEIPT-VER	The Receipt shall be verified securely by a trusted entity according to the methods defined in GlobalPlatform specifications. Application Note: See [GPCS] sections B.1, B.2, B.3, B.4, and C.5.
From packages 'DAP Verificatio	n' and 'Mandated DAP Verification'
OE.DAP_BLOCK_GEN	The DAP Block shall be generated securely by a trusted entity that verifies the content of the Load File Data Block linked to the hash.
From PP-Module 'OS Update'	
OE.OS-UPDATE-EVIDENCE	For additional code loaded pre issuance, evaluated technical measures implemented by the TOE or audited organisational measures must ensure that the additional code (1) has been issued by the genuine OS Developer and (2) has not been altered since it was issued by the genuine OS Developer.
	For additional code loaded post issuance, the OS Developer shall provide digital evidence to the TOE that (1) he is the genuine developer of the additional code and (2) the additional code has not been modified since it was issued by the genuine OS Developer.
OE.OS-UPDATE- ENCRYPTION	For additional code loaded post issuance, the OS Developer shall encrypt the additional code so that its confidentiality is ensured when it is transmitted to the TOE for loading and installation.
OE.SECURE_ACODE_MANA GEMENT	Key management processes related to the OS Update capability shall take place in a secure and audited environment. The key generation processes shall guarantee that cryptographic keys are of sufficient quality and appropriately secured to ensure confidentiality, authenticity, and integrity of the keys.

## 7.2.2. [PP-JCS] Protection Profile

The following security objectives for the operational environment are listed in [PP-JCS] and shall also be considered for the present evaluation.

OE.CAP_FILE	No CAP file loaded post-issuance shall contain native methods.
OE.VERIFICATION	All the bytecodes shall be verified at least once, before the loading, before the installation or before the execution, depending on the card capabilities, in order to ensure that each bytecode is valid at execution time. See #.VERIFICATION for details.
	Additionally, the applet shall follow all the recommendations, if any, mandated in the platform guidance for maintaining the isolation property of the platform.
	Application Note: constraints to maintain the isolation property of the platform are provided by the platform developer in application development guidance. The constraints apply to all application code loaded in the platform.
	For application code loaded pre-issuance, evaluated technical measures implemented by the TOE or audited organizational measures must ensure that loaded application has not been changed since the code verifications required in OE.VERIFICATION.
OE.CODE- EVIDENCE	For application code loaded post-issuance and verified off-card according to the requirements of OE.VERIFICATION, the verification authority shall provide digital evidence to the TOE that the application code has not been modified after the code verification and that he is the actor who performed code verification.
	For application code loaded post-issuance and partially or entirely verified on-card, technical measures must ensure that the verification required in OE.VERIFICATION are performed. On-card bytecode verifier is out of the scope of this Protection Profile.
	Application Note: for application code loaded post-issuance and verified off-card, the integrity and authenticity evidence can be achieved by electronic signature of the application code, after code verification, by the actor who performed verification.

# 7.3. SECURITY OBJECTIVES RATIONALE

# 7.3.1. <u>Threats, OSPs and Assumptions coverage – Mapping tables</u>

Threat	Security objectives	
	O.CARD-MANAGEMENT, O.COMM-AUTH,	
	O.COMM-INTEGRITY, O.COMM-CONFIDENTIALITY, O.APPLI-	
T.UNAUTHORISED-CARD-MGMT	AUTH, O.PRIVILEGES-MANAGEMENT,	
	O.LC-MANAGEMENT, O.DOMAIN-RIGHTS, O.CCCM	
T.LIFE-CYCLE	O.CARD-MANAGEMENT, O.DOMAIN-RIGHTS	
	O.COMM-AUTH, O.COMM-INTEGRITY,	
T.COM-EXPLOIT		
	O.COMM-CONFIDENTIALITY, O.CCCM	
T.BRUTE-FORCE-SCP	O.NO-KEY-REUSE	
T.CLFDB-DISC	O.CLFDB-DECIPHER	
T.CVM-IMPERSONATE	O.GLOBAL-CVM, O.CVM-BLOCK, O.CVM-MGMT	
T.CVM-UPDATE	O.CVM-BLOCK, O.CVM-MGMT	
T.BRUTE-FORCE-CVM	O.CVM-BLOCK, O.CVM-MGMT	
T.RECEIPT	O.RECEIPT	
T.TOKEN	O.TOKEN	
T.ELF-UNAUTHORISED	O.ELF_AUTHORISED, O.CARD-MANAGEMENT, O.DOMAIN- RIGHTS, O.COMM-AUTH	
	O.ELF_INTEGRITY, O.COMM-CONFIDENTIALITY, O.COMM-	
T.ELF-VERSION	INTEGRITY	
T.ELF-DATA-ACCESS	O.ELF_APP_DATA	
T.ELF-DATA-INTEGRITY	O.ELF APP DATA	
T.ELF-SESSION	O.ELF SESSION	
T.ELF-ILL-COMMAND	O.ELF SESSION	
T.ELF-RES-DATA	O.ELF DATA PRO	
T.UNAUTHORISED-TOE-CODE- UPDATE	O.SECURE_LOAD_ACODE	
T.FAKE-SGNVER-KEY	O.SECURE LOAD ACODE	
T.WRONG-UPDATE-STATE	O.SECURE_AC_ACTIVATION, O.TOE_IDENTIFICATION	
T.INTEG-OS-UPDATE-LOAD	O.SECURE LOAD ACODE	
T.CONFID-OS-UPDATE-LOAD	O.SECORE_LOAD_ACODE O.CONFID-OS-UPDATE.LOAD	
T.CONFID-05-UPDATE-LOAD		
	O.SCP.RECOVERY, O.SCP-SUPPORT, O.CARD-	
	MANAGEMENT, OE. VERIFICATION, O.SID, O.OPERATE,	
T.CONFID-APPLI-DATA	O.FIREWALL, O.GLOBAL_ARRAYS_CONFID,	
	O.ARRAY_VIEWS_CONFID, O.ALARM, O.TRANSACTION,	
	O.CIPHER, O.RNG, O.PIN-MNGT, O.KEY-MNGT,	
	O.REALLOCATION	
T.CONFID-JCS-CODE	OE.VERIFICATION, O.CARD-MANAGEMENT, O.NATIVE	
	O.SCP.RECOVERY, O.SCP-SUPPORT, O.CARD-	
T.CONFID-JCS-DATA	MANAGEMENT, OE.VERIFICATION, O.SID, O.OPERATE,	
	O.FIREWALL, O.ALARM	
T.INTEG-APPLI-CODE	O.CARD-MANAGEMENT, OE.VERIFICATION, O.NATIVE,	
	OE.CODE-EVIDENCE	
T.INTEG-APPLI-CODE.LOAD	O.LOAD, O.CARD-MANAGEMENT, OE.CODE-EVIDENCE	
	O.SCP.RECOVERY, O.SCP-SUPPORT, O.CARD-	
	MANAGEMENT, OE.VERIFICATION, O.SID, O.OPERATE,	
T.INTEG-APPLI-DATA	O.FIREWALL, O.GLOBAL_ARRAYS_INTEG,	
	O.ARRAY_VIEWS_INTEG, O.ALARM, O.TRANSACTION,	
	O.CIPHER, O.RNG, O.PIN-MNGT, O.KEY-MNGT,	
	O.REALLOCATION, OE.CODE-EVIDENCE	
T.INTEG-APPLI-DATA.LOAD	O.LOAD, O.CARD-MANAGEMENT, OE.CODE-EVIDENCE	
	O.CARD-MANAGEMENT, OE.VERIFICATION, O.NATIVE,	
T.INTEG-JCS-CODE	OE.CODE-EVIDENCE	
T.INTEG-JCS-DATA	O.SCP.RECOVERY, O.SCP-SUPPORT, O.CARD-	

	MANAGEMENT, OE.VERIFICATION, O.SID, O.OPERATE, O.FIREWALL, O.ALARM, OE.CODE-EVIDENCE	
T.SID.1	O.CARD-MANAGEMENT, O.FIREWALL, O.GLOBAL_ARRAYS_CONFID, O.GLOBAL_ARRAYS_INTEG, O.INSTALL, O.SID	
T.SID.2 O.SCP.RECOVERY, O.SCP-SUPPORT, O.SID, O.OPERA O.FIREWALL, O.INSTALL		
T.EXE-CODE.1	OE.VERIFICATION, O.FIREWALL	
T.EXE-CODE.2 OE.VERIFICATION		
T.NATIVE OE.VERIFICATION, OE.CAP_FILE , O.NATIVE		
T.RESOURCES	O.INSTALL, O.OPERATE, O.RESOURCES, O.SCP.RECOVERY, O.SCP-SUPPORT	
T.DELETION	O.DELETION, O.CARD-MANAGEMENT	
T.INSTALL	O.INSTALL, O.LOAD, O.CARD-MANAGEMENT	
T.OBJ-DELETION	O.OBJ-DELETION	
T.PHYSICAL	O.SCP.IC, O.SENSITIVE_ARRAYS_INTEG, O.SENSITIVE_RESULTS_INTEG	

### Table 3: Threats coverage by security objectives – Mapping table

OSP	Security objectives
OSP.AID-MANAGEMENT	OE.AID-MANAGEMENT
OSP.LOADING	OE.LOADING
OSP.SERVERS	OE.SERVERS
OSP.APSD-KEYS	OE.AP-KEYS
OSP.ISD-KEYS	OE.ISD-KEYS
OSP.KEY-GENERATION	OE.KEY-GENERATION
OSP.CASD-KEYS	OE.CA-KEYS
OSP.KEY-CHANGE	OE.KEY-CHANGE
OSP.SECURITY-DOMAINS	O.SECURITY-DOMAINS
OSP.APPLICATIONS	OE.APPLICATIONS
OSP.KEY-ESCROW	OE.KEY-ESCROW
OSP.PERSONALISER	OE.PERSONALISER
OSP.CLFDB-ENC-PR	OE.CLFDB-ENC-PR
OSP.TOKEN-GEN	OE.TOKEN-GEN
OSP.RECEIPT-VER	OE.RECEIPT-VER
OSP.DAP_BLOCK_GEN	OE.DAP_BLOCK_GEN
OSP.CCCM	O.CCCM
OSP.ELF_DELE_OP	O.ELF_DELE_IRR
OSP.ATOMIC_ACTIVATION	O.SECURE_AC_ACTIVATION
OSP.TOE_IDENTIFICATION	O.TOE_IDENTIFICATION
OSP.ADDITIONAL_CODE_SIGNING	O.SECURE_LOAD_ACODE
OSP.ADDITIONAL_CODE_ENCRYPT	O.CONFID-OS-UPDATE.LOAD,
ION	OE.OS-UPDATE-ENCRYPTION
OSP.VERIFICATION	OE.VERIFICATION, O.LOAD, OE.CODE-EVIDENCE

Table 4: OSP coverage by security objectives – Mapping table

Assumption	Security objectives
A.ISSUER	OE.ISSUER
A.ADMIN	OE.ADMIN
A.APPS-PROVIDER	OE.APPS-PROVIDER
A.VERIFICATION-AUTHORITY	OE.VERIFICATION-AUTHORITY
A.CONTROLLING-AUTHORITY	OE.CONTROLLING-AUTHORITY
A.PRODUCTION	OE.PRODUCTION
A.SCP-SUPP	OE.SCP-SUPP
A.KEYS-PROT	OE.KEYS-PROT

A.OS-UPDATE-EVIDENCE	OE.OS-UPDATE-EVIDENCE
A.SECURE_ACODE_MANAGEMENT	OE.SECURE_ACODE_MANAGEMENT
A.CAP_FILE	OE.CAP_FILE
A.VERIFICATION	OE.VERIFICATION, OE.CODE-EVIDENCE

### Table 5: Assumptions coverage by security objectives – Mapping table

## 7.3.2. <u>Threats coverage – Rationale</u>

#### T.UNAUTHORISED-CARD-MGMT is covered by:

- O.CARD-MANAGEMENT controls the access to card management functions such as the loading, installation, extradition, or deletion of applets.
- O.COMM-AUTH prevents unauthorized users from initiating a malicious card management operation.
- O.COMM-INTEGRITY protects the integrity of the card management data while it is in transit to the card.
- O.COMM-CONFIDENTIALITY prevents disclosure of encrypted data transiting to the card.
- O.APPLI-AUTH requires that each application be authenticated before loading.
- O.DOMAIN-RIGHTS restricts the modification of an AP security domain key set to the AP owning it.
- O.PRIVILEGES-MANAGEMENT enforces the Privileges assignment and management functionalities for the on-card entities ISD, SSD, and Applications.
- O.LC-MANAGEMENT enforces the Life Cycle management for the Card, ELFs, SDs, and Applications.
- O.CCCM requires secure personalization and confidential loading of secret keys and applications.

**T.LIFE-CYCLE** is covered by:

- O.CARD-MANAGEMENT controls the access to the card management functions of loading, installation, extradition, and deletion of applets. Attacks for modification or exploitation of the current life cycle of applications are thus rendered impractical.
- O.DOMAIN-RIGHTS restricts the use of an AP security domain key set and thereby restricts the management of applications to the affected SD and to the AP owning the key set.

**T.COM-EXPLOIT** is covered by:

- O.COMM-AUTH prevents unauthorized users from initiating a malicious card management operation.
- O.COMM-INTEGRITY protects the integrity of the card management data while it is in transit to the card.
- O.COMM-CONFIDENTIALITY prevents disclosure of encrypted data transiting to the card.
- O.CCCM requires secure personalization and confidential loading of secret keys and applications.

**T.BRUTE-FORCE-SCP** is covered by O.NO-KEY-REUSE which ensures that session keys can be used only once.

**T.CLFDB-DISC** is covered by O.CLFDB-DECIPHER which protects the Ciphered Load File Data Block when it is transmitted to the SE for decryption prior to installation.

T.CVM-IMPERSONATE is covered by:

- O.GLOBAL-CVM restricts the modification of the security attributes of the CVM only to defined privileged applications appointed by the Card Manager.
- O.CVM-BLOCK blocks the global PIN used to authenticate the Cardholder if the maximum number of attempts has been reached.
- O.CVM-MGMT securely manages CVM objects.

### **T.CVM-UPDATE** is covered by:

- O.CVM-BLOCK
- O.CVM-MGMT

T.BRUTE-FORCE-CVM is covered by:

- O.CVM-BLOCK blocks the global PIN used to authenticate the Cardholder if the maximum number of attempts has been reached.
- O.CVM-MGMT securely manages CVM objects.

**T.RECEIPT** is covered by O.RECEIPT which generates non repudiable receipts of the completion of card management operations.

**T.TOKEN** is covered by O.TOKEN which verifies tokens during the processing of card management operations.

**T.ELF-UNAUTHORISED** is covered by:

- O.ELF\_AUTHORISED ensures that only authorized entities are able to load ELFs.
- O.CARD-MANAGEMENT controls the access to card management functions such as the loading, installation, extradition, or deletion of applets.
- O.DOMAIN-RIGHTS restricts the use of an AP security domain key set and therewith the management of applications to the affected SD and to the AP owning the key set.
- O.COMM-AUTH prevents unauthorized users from initiating a malicious card management operation.

**T.ELF-VERSION** is covered by:

- O.ELF\_INTEGRITY preserves the ELF integrity and confidentiality (if required) during the loading process.
- O.COMM-CONFIDENTIALITY prevents disclosure of encrypted data transiting to the card.
- O.COMM-INTEGRITY protects the integrity of the card management data while it is in transit to the card.

**T.ELF-DATA-ACCESS** is covered by O.ELF\_APP\_DATA which maintains the integrity & consistency of Registry data.

**T.ELF-DATA-INTEGRITY** is covered by O.ELF\_APP\_DATA which maintains the integrity & consistency of Registry data.

**T.ELF-SESSION** is covered by O.ELF\_SESSION which ensures that the upgrade process is performed securely.

**T.ELF-ILL-COMMAND** is covered by O.ELF\_SESSION which ensures that the upgrade process is performed securely.

**T.ELF-RES-DATA** is covered by O.ELF\_DATA\_PRO which protects ELF information when the resource is reallocated.

**T.UNAUTHORISED-TOE-CODE-UPDATE** is covered by O.SECURE\_LOAD\_ACODE which ensures that only an allowed version of the additional code can be loaded.

**T.FAKE-SGNVER-KEY** is covered by O.SECURE\_LOAD\_ACODE which ensures that only an allowed version of the additional code can be loaded.

#### T.WRONG-UPDATE-STATE is covered by:

- O.SECURE\_AC\_ACTIVATION ensures that the activation of the additional code and update of the Identification Data are performed at the same time in an atomic way.
- O.TOE\_IDENTIFICATION guarantees the integrity of the stored Identification Data in its nonvolatile memory.

**T.INTEG-OS-UPDATE-LOAD** is covered by O.SECURE\_LOAD\_ACODE which ensures that only an allowed version of the additional code can be loaded.

**T.CONFID-OS-UPDATE-LOAD** is covered by O.CONFID-OS-UPDATE.LOAD which performs the decryption of the additional code prior installation.

T.CONFID-APPLI-DATA is countered by the security objective for the operational environment regarding bytecode verification (OE.VERIFICATION). It is also covered by the isolation commitments stated in the (O.FIREWALL) objective. It relies in its turn on the correct identification of applets stated in (O.SID). Moreover, as the firewall is dynamically enforced, it shall never stop operating, as stated in the (O.OPERATE) objective. As the firewall is a software tool automating critical controls, the objective O.ALARM asks for it to provide clear warning and error messages, so that the appropriate countermeasure can be taken. The objectives O.CARD-MANAGEMENT and OE.VERIFICATION contribute to cover this threat by controlling the access to card management functions and by checking the bytecode, respectively. The objectives O.SCP.RECOVERY and O.SCP-SUPPORT are intended to support the O.OPERATE and O.ALARM objectives of the TOE, so they are indirectly related to the threats that these latter objectives contribute to counter. As applets may need to share some data or communicate with the CAD, cryptographic functions are required to actually protect the exchanged information (O.CIPHER, O.RNG). Remark that even if the TOE shall provide access to the appropriate TSFs, it is still the responsibility of the applets to use them. Keys, PIN's are particular cases of an application's sensitive data (the Java Card System may possess keys as well) that ask for appropriate management (O.KEY-MNGT, O.PIN-MNGT, O.TRANSACTION). If the PIN class of the Java Card API is used, the objective (O.FIREWALL) shall contribute in covering this threat by controlling the sharing of the global PIN between the applets. Other application data that is sent to the applet as clear text arrives to the APDU buffer, which is a resource shared by all applications. The disclosure of such data is prevented by the security objective O.GLOBAL\_ARRAYS\_CONFID. An applet might share data buffer with another applet using array views without the array view security attribute ATTR\_READABLE\_VIEW. The disclosure of data of the applet creating the array view is prevented by the security object O.ARRAY\_VIEWS\_CONFID. Finally, any attempt to read a piece of information that was previously used by an application but has been logically deleted is countered by the O.REALLOCATION objective. That objective states that any information that was formerly stored in a memory block shall be cleared before the block is reused.

**T.CONFID-JCS-CODE** is countered by the list of properties described in the (#.VERIFICATION) security aspect. Bytecode verification ensures that each of the instructions used on the Java Card platform is used for its intended purpose and in the intended scope of accessibility. As none of those instructions enables reading a piece of code, no Java Card applet can therefore be executed to disclose a piece of code. Native applications are also harmless because of the objective O.NATIVE, so no application can be run to disclose a piece of code. The (#.VERIFICATION) security aspect is addressed in this PP by the objective for the environment OE.VERIFICATION. The objectives O.CARD-MANAGEMENT and OE.VERIFICATION contribute to cover this threat by controlling the access to card management functions and by checking the bytecode, respectively.

**T.CONFID-JCS-DATA** is covered by bytecode verification (OE.VERIFICATION) and the isolation commitments stated in the (O.FIREWALL) security objective. This latter objective also relies in its turn on the correct identification of applets stated in (O.SID). Moreover, as the firewall is dynamically enforced, it shall never stop operating, as stated in the (O.OPERATE) objective. As the firewall is a software tool automating critical controls, the objective O.ALARM asks for it to provide clear warning and error messages, so that the appropriate counter-measure can be taken. The objectives O.CARD-MANAGEMENT and OE.VERIFICATION contribute to cover this threat by controlling the access to card management functions and by checking the bytecode, respectively. The objectives O.SCP.RECOVERY and O.SCP-SUPPORT are intended to support the O.OPERATE and O.ALARM objectives of the TOE, so they are indirectly related to the threats that these latter objectives contribute to counter.

**T.INTEG-APPLI-CODE** is countered by the list of properties described in the (#.VERIFICATION) security aspect. Bytecode verification ensures that each of the instructions used on the Java Card platform is used for its intended purpose and in the intended scope of accessibility. As none of these instructions enables modifying a piece of code, no Java Card applet can therefore be executed to modify a piece of code. Native applications are also harmless because of the objective O.NATIVE, so no application can run to modify a piece of code. The (#.VERIFICATION) security aspect is addressed in this configuration by the objective for the environment OE.VERIFICATION. The objectives O.CARD-MANAGEMENT and OE.VERIFICATION contribute to cover this threat by controlling the access to card management functions and by checking the bytecode, respectively. The objective OE.CODE-EVIDENCE contributes to cover this threat by ensuring that integrity and authenticity evidences exist for the application code loaded into the platform.

**T.INTEG-APPLI-CODE.LOAD** is countered by the security objective O.LOAD which ensures that the loading of CAP files is done securely and thus preserves the integrity of CAP files' code. The objective OE.CODE-EVIDENCE contributes to cover this threat by ensuring that the application code loaded into the platform has not been changed after code verification, which ensures code integrity and authenticity. By controlling the access to card management functions such as the installation, update or deletion of applets the objective O.CARD-MANAGEMENT contributes to cover this threat.

T.INTEG-APPLI-DATA is countered by bytecode verification (OE.VERIFICATION) and the isolation commitments stated in the (O.FIREWALL) objective. This latter objective also relies in its turn on the correct identification of applets stated in (O.SID). Moreover, as the firewall is dynamically enforced, it shall never stop operating, as stated in the (O.OPERATE) objective. As the firewall is a software tool automating critical controls, the objective O.ALARM asks for it to provide clear warning and error messages, so that the appropriate counter-measure can be taken. The objectives O.CARD-MANAGEMENT and OE.VERIFICATION contribute to cover this threat by controlling the access to card management functions and by checking the bytecode, respectively. The objective OE.CODE-EVIDENCE contributes to cover this threat by ensuring that the application code loaded into the platform has not been changed after code verification, which ensures code integrity and authenticity. The objectives O.SCP.RECOVERY and O.SCP-SUPPORT are intended to support the O.OPERATE and O.ALARM objectives of the TOE, so they are indirectly related to the threats that these latter objectives contribute to counter. Concerning the confidentiality and integrity of application sensitive data, as applets may need to share some data or communicate with the CAD, cryptographic functions are required to actually protect the exchanged information (O.CIPHER, O.RNG). Remark that even if the TOE shall provide access to the appropriate TSFs, it is still the responsibility of the applets to use them. Keys and PIN's are particular cases of an application's sensitive data (the Java Card System may possess keys as well) that ask for appropriate management (O.KEY-MNGT, O.PIN-MNGT, O.TRANSACTION). If the PIN class of the Java Card API is used, the objective (O.FIREWALL) is also concerned. Other application data that is sent to the applet as clear text arrives to the APDU buffer, which is a resource shared by all applications. The integrity of the information stored in that buffer is ensured by the objective O.GLOBAL\_ARRAYS\_INTEG. An applet might share data buffer with another applet using array views without the array view security attribute ATTR\_WRITABLE\_VIEW. The integrity of data of the applet creating the array view is ensured by the security objective O.ARRAY\_VIEWS\_INTEG. Finally, any attempt to read a piece of information that was previously used by an application but has been logically deleted is countered by the O.REALLOCATION objective. That objective states that any information that was formerly stored in a memory block shall be cleared before the block is reused.

**T.INTEG-APPLI-DATA.LOAD** is countered by the security objective O.LOAD which ensures that the loading of CAP files is done securely and thus preserves the integrity of applications data. The objective OE.CODE-EVIDENCE contributes to cover this threat by ensuring that the application code loaded into the platform has not been changed after code verification, which ensures code integrity and authenticity. By controlling the access to card management functions such as the installation, update or deletion of applets the objective O.CARD-MANAGEMENT contributes to cover this threat.

**T.INTEG-JCS-CODE** is countered by the list of properties described in the (#.VERIFICATION) security aspect. Bytecode verification ensures that each of the instructions used on the Java Card platform is used for its intended purpose and in the intended scope of accessibility. As none of these instructions enables modifying a piece of code, no Java Card applet can therefore be executed to modify a piece of code. Native applications are also harmless because of the objective O.NATIVE, so no application can be run to modify a piece of code. The (#.VERIFICATION) security aspect is addressed in this configuration by the objective for the environment OE.VERIFICATION. The objectives O.CARD-MANAGEMENT and OE.VERIFICATION contribute to cover this threat by controlling the access to card management functions and by checking the bytecode, respectively. The objective OE.CODE-EVIDENCE contributes to cover this threat by ensuring that the application code loaded into the platform has not been changed after code verification, which ensures code integrity and authenticity.

**T.INTEG-JCS-DATA** is countered by bytecode verification (OE.VERIFICATION) and the isolation commitments stated in the (O.FIREWALL) objective. This latter objective also relies in its turn on the correct identification of applets stated in (O.SID). Moreover, as the firewall is dynamically enforced, it shall never stop operating, as stated in the (O.OPERATE) objective. As the firewall is a software tool automating critical controls, the objective O.ALARM asks for it to provide clear warning and error

messages, so that the appropriate counter-measure can be taken. The objectives O.CARD-MANAGEMENT and OE.VERIFICATION contribute to cover this threat by controlling the access to card management functions and by checking the bytecode, respectively. The objective OE.CODE-EVIDENCE contributes to cover this threat by ensuring that the application code loaded into the platform has not been changed after code verification, which ensures code integrity and authenticity. The objectives O.SCP.RECOVERY and O.SCP-SUPPORT are intended to support the O.OPERATE and O.ALARM objectives of the TOE, so they are indirectly related to the threats that these latter objectives contribute to counter.

As impersonation is usually the result of successfully disclosing and modifying some assets, **T.SID.1** is mainly countered by the objectives concerning the isolation of application data (like PINs), ensured by the (O.FIREWALL). Uniqueness of subject-identity (O.SID) also participates to face this threat. It should be noticed that the AIDs, which are used for applet identification, are TSF data. In this configuration, usurpation of identity resulting from a malicious installation of an applet on the card is covered by the objective O.INSTALL. The installation parameters of an applet (like its name) are loaded into a global array that is also shared by all the applications. The disclosure of those parameters (which could be used to impersonate the applet) is countered by the objectives O.GLOBAL\_ARRAYS\_CONFID and O.GLOBAL\_ARRAYS\_INTEG. The objective O.CARD-MANAGEMENT contributes, by preventing usurpation of identity resulting from a malicious installation of an applet on the card, to counter this threat.

**T.SID.2** is covered by integrity of TSF data, subject-identification (O.SID), the firewall (O.FIREWALL) and its good working order (O.OPERATE). The objective O.INSTALL contributes to counter this threat by ensuring that installing an applet has no effect on the state of other applets and thus can't change the TOE's attribution of privileged roles. The objectives O.SCP.RECOVERY and O.SCP-SUPPORT are intended to support the O.OPERATE objective of the TOE, so they are indirectly related to the threats that this latter objective contributes to counter.

**T.EXE-CODE.1** coverage: unauthorized execution of a method is prevented by the objective OE.VERIFICATION. This threat particularly concerns the point (8) of the security aspect #.VERIFICATION (access modifiers and scope of accessibility for classes, fields and methods). The O.FIREWALL objective is also concerned, because it prevents the execution of non-shareable methods of a class instance by any subject apart from the class instance owner.

**T.EXE-CODE.2** coverage: unauthorized execution of a method fragment or arbitrary data is prevented by the objective OE.VERIFICATION. This threat particularly concerns those points of the security aspect related to control flow confinement and the validity of the method references used in the bytecodes.

**T.NATIVE** is countered by O.NATIVE which ensures that a Java Card applet can only access native methods indirectly that is, through an API. OE.CAP\_FILE also covers this threat by ensuring that no CAP files containing native code shall be loaded in post-issuance. In addition to this, the bytecode verifier also prevents the program counter of an applet to jump into a piece of native code by confining the control flow to the currently executed method (OE.VERIFICATION).

**T.RESOURCES** is directly countered by objectives on resource-management (O.RESOURCES) for runtime purposes and good working order (O.OPERATE) in a general manner. Consumption of resources during installation and other card management operations are covered, in case of failure, by O.INSTALL. It should be noticed that, for what relates to CPU usage, the Java Card platform is single-threaded and it is possible for an ill-formed application (either native or not) to monopolize the CPU. However, a smart card can be physically interrupted (card removal or hardware reset) and most CADs implement a timeout policy that prevent them from being blocked should a card fails to answer. That point is out of scope of this Protection Profile, though. Finally, the objectives O.SCP.RECOVERY and O.SCP-SUPPORT are intended to support the O.OPERATE and O.RESOURCES objectives of the TOE, so they are indirectly related to the threats that these latter objectives contribute to counter.

**T.DELETION** is covered by is covered by the O.DELETION security objective which ensures that both applet and CAP file deletion perform as expected. The objective O.CARD-MANAGEMENT controls the access to card management functions and thus contributes to cover this threat.

**T.INSTALL** is covered by the security objective O.INSTALL which ensures that the installation of an applet performs as expected and the security objectives O.LOAD which ensures that the loading of a CAP file into the card is safe. The objective O.CARD-MANAGEMENT controls the access to card management functions and thus contributes to cover this threat.

**T.OBJ-DELETION** is covered by the O.OBJ-DELETION security objective which ensures that object deletion shall not break references to objects.

**T.PHYSICAL** is covered by O.SCP.IC, as physical protections rely on the underlying platform. It is also partially covered by O.SENSITIVE\_ARRAYS\_INTEG which requires the TOE to detect and notify the application if any unauthorized modification of the integrity-sensitive array object through physical attacks occurred, and by O.SENSITIVE\_RESULTS\_INTEG which ensures that sensitive results are protected against unauthorized modification by physical attacks.

### 7.3.3. <u>OSP coverage – Rationale</u>

**OSP.AID-MANAGEMENT** is directly enforced by the security objective for the operational environment of the TOE OE.AID-MANAGEMENT.

**OSP.LOADING** is enforced by the security objective for the operational environment of the TOE OE.LOADING.

**OSP.SERVERS** is enforced by the security objective for the operational environment of the TOE OE.SERVERS.

**OSP.APSD-KEYS** is enforced by the security objective for the operational environment of the TOE OE.AP-KEYS.

**OSP.ISD-KEYS** is enforced by the security objective for the operational environment of the TOE OE.ISD-KEYS.

**OSP.KEY-GENERATION** is enforced by the security objective for the operational environment of the TOE OE.KEY-GENERATION.

**OSP.CASD-KEYS** is enforced by the security objective for the operational environment of the TOE OE.CA-KEYS.

**OSP.KEY-CHANGE** is enforced by the security objective for the operational environment of the TOE OE.KEY-CHANGE.

**OSP.SECURITY-DOMAINS** is enforced by the security objective for the TOE O.SECURITY-DOMAINS.

**OSP.APPLICATIONS** is enforced by the security objective for the operational environment of the TOE OE.APPLICATIONS.

**OSP.KEY-ESCROW** is enforced by OE.KEY-ESCROW.

**OSP.PERSONALISER** is enforced by OE.PERSONALISER.

**OSP.CLFDB-ENC-PR** is enforced by the security objective for the operational environment of the TOE OE.CLFDB-ENC-PR.

**OSP.TOKEN-GEN** is enforced by the security objective for the operational environment of the TOE OE.TOKEN-GEN.

**OSP.RECEIPT-VER** is enforced by the security objective for the operational environment of the TOE OE.RECEIPT-VER.

**OSP.DAP\_BLOCK\_GEN** is enforced by the security objective for the operational environment of the TOE OE.DAP\_BLOCK\_GEN.

**OSP.CCCM** is enforced by O.CCCM which requires secure personalization and confidential loading of secret keys and applications.

**OSP.ELF\_DELE\_OP** is covered by O.ELF\_DELE\_IRR which provides an atomic and irreversible deletion operation of the Application instances and ELF(s).

**OSP.ATOMIC\_ACTIVATION** is covered by O.SECURE\_AC\_ACTIVATION which ensures that the activation of the additional code and update of the Identification Data are performed at the same time in an atomic way.

**OSP.TOE\_IDENTIFICATION** is covered by O.TOE\_IDENTIFICATION which guarantees the integrity of the stored Identification Data in its non-volatile memory.

**OSP.ADDITIONAL\_CODE\_SIGNING** is covered by O.SECURE\_LOAD\_ACODE ensures that only an allowed version of the additional code can be loaded.

#### **OSP.ADDITIONAL\_CODE\_ENCRYPTION** is covered by:

- O.CONFID-OS-UPDATE.LOAD performs the decryption of the additional code prior installation.
- OE.OS-UPDATE-ENCRYPTION requires confidentiality protection measures on the additional code loaded when it is transmitted to the TOE for loading and installation.

**OSP.VERIFICATION** is upheld by the security objective of the environment OE.VERIFICATION which guarantees that all the bytecodes shall be verified at least once, before the loading, before the installation or before the execution in order to ensure that each bytecode is valid at execution time. This policy is also upheld by the security objective of the environment OE.CODE-EVIDENCE which ensures that evidences exist that the application code has been verified and not changed after verification, and by the security objective for the TOE O.LOAD which shall ensure that the loading of a CAP file into the card is safe.

### 7.3.4. <u>Assumptions coverage – Rationale</u>

A.ISSUER is directly upheld by OE.ISSUER.

**A.ADMIN** is directly upheld by OE.ADMIN.

**A.APPS-PROVIDER** is directly upheld by OE.APPS-PROVIDER.

A.VERIFICATION-AUTHORITY is directly upheld by OE.VERIFICATION-AUTHORITY.

A.CONTROLLING-AUTHORITY is directly upheld by OE.CONTROLLING-AUTHORITY.

**A.PRODUCTION** is directly upheld by OE.PRODUCTION.

A.SCP-SUPP is directly upheld by OE.SCP-SUPP.

**A.KEYS-PROT** is directly upheld by OE.KEYS-PROT.

**A.OS-UPDATE-EVIDENCE** is covered by OE.OS-UPDATE-EVIDENCE which requires integrity protection measures on the additional code loaded.

**A.SECURE\_ACODE\_MANAGEMENT** is covered by OE.SECURE\_ACODE\_MANAGEMENT ensures that a key management process related to the OS Update capability is in place in a secure and audited environment.

**A.CAP\_FILE** is upheld by the security objective for the operational environment OE.CAP\_FILE which ensures that no CAP file loaded post-issuance shall contain native methods.

**A.VERIFICATION** is upheld by the security objective on the operational environment OE.VERIFICATION which guarantees that all the bytecodes shall be verified at least once, before the loading, before the installation or before the execution in order to ensure that each bytecode is valid at execution time. This assumption is also upheld by the security objective of the environment OE.CODE-EVIDENCE which ensures that evidences exist that the application code has been verified and not changed after verification.

## 7.4. COMPOSITION TASKS – OBJECTIVES PART

## 7.4.1. <u>Statement of compatibility – TOE Objectives part</u>

The following table (see next page) lists the relevant TOE security objectives of the security target [ST\_IC], and provides the link to the composite-product TOE security objectives, showing that there is no contradiction between the two sets of objectives.

Label of the chip TOE security objective	Title of the chip TOE security objective	Content of the chip TOE security objective	Linked Composite- product TOE security objectives	
O.Leak-Inherent O.Leak-Inherent		The TOE must provide protection against disclosure of confidential data stored and/or processed in the Security IC - By measurement and analysis of the shape and amplitude of signals (for example on the power, clock, or I/O lines) and	O.SCP-SUPPORT	
	Leakage	- By measurement and analysis of the time between events found by measuring signals (for instance on the power, clock, or I/O lines).	O.SCP.IC	
		The TOE must provide protection against disclosure/reconstruction of user data while stored in protected memory areas and processed or against the disclosure of other critical information about the operation of the TOE. This includes protection against		
O.Phys-Probing	Protection against Physical Probing	<ul> <li>measuring through galvanic contacts which is direct physical probing on the chips surface except on pads being bonded (using standard tools for measuring voltage and current) or</li> </ul>	O.SCP-SUPPORT O.SCP.IC	
		- measuring not using galvanic contacts but other types of physical interaction between charges (using tools used in solid-state physics research and IC failure analysis)		
		with a prior reverse-engineering to understand the design and its properties and functions.		
		The TOE must ensure its correct operation.		
O.Malfunction	Protection against Malfunctions	The TOE must indicate or prevent its operation outside the normal operating conditions where reliability and secure operation has not been proven or tested. This is to prevent malfunctions. Examples of environmental conditions are voltage, clock frequency, temperature, or external energy fields.	O.OPERATE	
		The TOE must provide protection against manipulation of the TOE (including its software and TSF data), the Security IC Embedded Software and the user data of the Composite TOE. This includes protection against		
O.Phys-Manipulation	Protection against Physical Manipulation	- Reverse-engineering (understanding the design and its properties and functions),	O.SCP-SUPPORT	
		- Manipulation of the hardware and any data, as well as	O.SCP.IC	
		- Undetected manipulation of memory contents.		
		The Security IC must be protected against disclosure of confidential data processed in the Security IC (using methods as described under O.Leak-Inherent) even if the information leakage is not inherent but caused by the attacker		
O.Leak-Forced	Protection against Forced Information Leakage	Forced and/or		O.SCP-SUPPORT
		- By a physical manipulation (refer to "Protection against Physical Manipulation (O.Phys-Manipulation)".	O.SCP.IC	
		If this is not the case, signals which normally do not contain significant information about secrets could become an information channel for a leakage attack.		

Page 57/214

Label of the chip TOE security objective	Title of the chip TOE security objective	Content of the chip TOE security objective	Linked Composite- product TOE security objectives
O.Abuse-Func	Protection against Abuse of Functionality	The TOE must prevent that functions of the TOE which may not be used after TOE Delivery can be abused in order to (i) disclose critical user data of the Composite TOE, (ii) manipulate critical user data of the Composite TOE, (iii) manipulate Security IC Embedded Software or (iv) bypass, deactivate, change or explore security features or security services of the TOE. Details depend, for instance, on the capabilities of the Test Features provided by the IC Dedicated Test Software which are not specified here.	O.SCP-SUPPORT
O.Identification	TOE Identification	The TOE must provide means to store Initialization Data and Pre-personalization Data in its non-volatile memory. The Initialization Data (or parts of them) are used for TOE identification.	No direct link to the composite-product TOE objectives, however chip traceability information stored in NVM is used by the TOE to answer identification CC requirements.
O.RND	Random Numbers	The TOE will ensure the cryptographic quality of random number generation. For instance random numbers shall not be predictable and shall have a sufficient entropy. The TOE will ensure that no information about the produced random numbers is available to an attacker since they might be used for instance to generate cryptographic keys.	O.RNG
O.Cap_Avail_Loader	Capability and availability of the Loader	The TSF provides limited capability of the Loader functionality and irreversible termination of the Loader in order to protect stored user data from disclosure and manipulation.	O.LC-MANAGEMENT O.SCP-SUPPORT
O.Authentication	Authentication to external entities	The TOE shall be able to authenticate itself to external entities. The Initialization Data (or parts of them) are used for TOE authentication verification data.	This IC security objective supports the loading of the 5G PK 5.2.2 software during phase 6 (under Thales authority).
O.Ctrl_Auth_Loader	Access control and authenticity for the loader	The TSF provides trusted communication channel with authorized user, supports authentication of the user data to be loaded and access control for usage of the Loader functionality.	This IC security objective supports the loading of the 5G PK 5.2.2 software during phase 6 (under Thales authority).
O.Prot_TSF_Confide ntiality	Protection of the confidentiality of the TSF	The TOE must provide protection against disclosure of confidential operations of the Security IC (loader, memory management unit) through the use of a dedicated code loaded on open samples.	No direct link to the composite TOE security objectives, nevertheless it supports the IC global robustness and thus participates to the composite TOE resistance to attacks.

Label of the chip	Title of the chip		Linked Composite-
TOE security	TOE security		product TOE security
objective	objective		objectives
O.Mem-Access	Area based Memory Access Control	The TOE must provide the Smartcard Embedded Software with the capability to define restricted access memory areas. The TOE must then enforce the partitioning of such memory areas so that access of software to memory areas is controlled as required, for example, in a multi-application environment.	O.SCP-SUPPORT

### 7.4.2. <u>Statement of compatibility – ENV Objectives part</u>

The following table lists the relevant ENV security objectives of the security target [ST\_IC], and provides the link to the composite-product, showing that they have been taken into account and that no contradiction has been introduced.

IC ENV security objective label	IC ENV security objective title	IC ENV security objective content	Link to the composite-product
Treatment of user data of		Security relevant user data of the Composite TOE (especially cryptographic keys) are treated by the Security IC Embedded Software as required by the security needs of the specific application context.	Covered by TOE Security Objectives: O.COMM-AUTH, O.COMM-INTEGRITY
OE.Resp-Appl	the Composite TOE	For example the Security IC Embedded Software will not disclose security relevant user data of the Composite TOE to unauthorized users	O.COMM-CONFIDENTIALITY
		or processes when communicating with a terminal.	O.KEY-MNGT, O.PIN-MNGT
OE.Process-Sec-IC	Protection during composite product manufacturing	Security procedures shall be used after TOE Delivery up to delivery to the end-consumer to maintain confidentiality and integrity of the TOE and of its manufacturing and test data (to prevent any possible copy, modification, retention, theft or unauthorized use). This means that Phases after TOE Delivery up to the end of Phase 6 must be protected appropriately.	<ul> <li>During phases 4, 5 and 6: covered by the ALC composite-SARs</li> <li>During phase 7, covered by OE.PRODUCTION.</li> </ul>
OE.Lim_Block_Loader	Limitation of capability and blocking the loader	must be protected appropriately. The Composite Product Manufacturer will protect the Loader functionality against misuse, limit the capability of the Loader and terminate irreversibly the Loader after intended usage of the Loader.	Fulfilled by Thales. As mentioned in section 4.5, the 5G PK 5.2.2 software is loaded during phase 6 of the composite TOE life cycle. Then the Loader is irreversibly deactivated.
OE.TOE_Auth	External entities authenticating of the TOE	The operational environment shall support the authentication verification mechanism and know authentication reference data of the TOE.	Fulfilled by Thales as a pre-requisite to the 5G PK 5.2.2 software loading during phase 6 of the composite TOE life cycle.
OE.Loader_Usage	Secure communication and usage of the loader	The authorized user must fulfil the access conditions required by the Loader.	Fulfilled by Thales during the 5G PK 5.2.2 software loading in phase 6 of the composite TOE life cycle.

Page 59/214

# 8. Extended components definition

## 8.1. EXTENDED COMPONENT FCS\_RNG.1

## 8.1.1. <u>Description</u>

To define the IT security functional requirements of the TOE an additional family (FCS\_RNG) of the Class FCS (cryptographic support) is defined here. This family describes the functional requirements for random number generation used for cryptographic purposes.

This family also defines quality requirements for the generation of random numbers which are intended to be used for cryptographic purposes.

### 8.1.2. <u>Definition</u>

Hierarchical to: No other components. Dependencies: No dependencies. Management: No management activities are foreseen. Audit: No actions are defined to be auditable.

### FCS\_RNG.1 Random Number Generation

**FCS\_RNG.1.1** The TSF shall provide a [selection: physical, non-physical true, deterministic, hybrid, hybrid deterministic] random number generator [selection: DRG.2, DRG.3, DRG.4, PTG.2, PTG.3, NTG.1] [AIS20] [AIS31] that implements: [assignment: list of security capabilities].

**FCS\_RNG.1.2** The TSF shall provide random numbers that meet [assignment: a defined quality metric].

# 9. Security requirements

## 9.1. SECURITY FUNCTIONAL REQUIREMENTS

### 9.1.1. Typographical conventions

The following conventions are used in the definitions of the SFRs:

- Selections and assignments that have already been made in the [PP-GP] and [PP-JCS] Protection Profiles are **in bold**, and the original text on which the selection or assignment has been made is not reminded.
- Selections and assignments made in this ST are <u>in bold and underlined</u>, and the PP original text on which the selection or assignment has been made is indicated in a footnote.
- Iteration operations on SFR components are denoted by showing a slash "/" and the iteration indicator after the SFR component identifier.

## 9.1.2. [PP-GP] Protection Profile

### **GlobalPlatform Card Management - Security Functional Requirements**

Application note: patch management is an extension of the card management defined in GlobalPlatform since a patch is managed as a JavaCard Package, loaded as a standard executable load file and registered with specific attributes handled with GemActivate.

### ELF loading

### FDP\_IFC.2/GP-ELF Complete information flow control

#### FDP\_IFC.2.1/GP-ELF The TSF shall enforce the ELF Loading information flow control SFP on - Subjects: S.SD, S.CAD, S.OPEN

- Information: APDU commands INSTALL and LOAD, GlobalPlatform APIs for loading and installing ELF

and all operations that cause that information to flow to and from subjects covered by the SFP.

**FDP\_IFC.2.2/GP-ELF** The TSF shall ensure that all operations that cause any information in the TOE to flow to and from any subject in the TOE are covered by an information flow control SFP.

Application Note:

- This SFR replaces FDP\_IFC.2/CM of [PP-JCS].
- The subject S.SD can be the ISD, an APSD, or the CASD.
- GlobalPlatform's card content management APDU commands and API methods are described in [GPCS] Chapter 11 and Appendix A.1, respectively.

### FDP\_IFF.1/GP-ELF Complete information flow control

**FDP\_IFF.1.1/GP-ELF** The TSF shall enforce the **ELF Loading information flow control SFP** based on the following types of subject and information security attributes:

- Subjects: S.SD, S.OPEN
- Information: APDU commands INSTALL and LOAD, GlobalPlatform APIs for loading and installing ELF

- <u>Security attributes:</u> <u>Card Life Cycle state, ELF signature verification status, ELF</u> <u>AID, SD privileges, Secure Channel Security Level<sup>2</sup></u>.

**FDP\_IFF.1.2/GP-ELF** The TSF shall permit an information flow between a controlled subject and controlled information via a controlled operation if the following rules hold:

- S.SD implements one or more Secure Channel Protocols, namely <u>SCP02, SCP03,</u> <u>SCP11, SCP80, SCP81</u><sup>3</sup>, each with a complete Secure Channel Key Set.
- S.SD has all of the cryptographic keys required by its privileges (e.g. CLFDB, DAP, DM).
- On receipt of INSTALL or LOAD commands, S.OPEN checks that the card Life Cycle State is not CARD\_LOCKED or TERMINATED.
- S.OPEN accepts an ELF only if its integrity and authenticity has been verified.
- S.OPEN accepts an ELF only if its AID is not already registered by the TSF<sup>4</sup>

FDP\_IFF.1.3/GP-ELF The TSF shall enforce the <u>none<sup>5</sup></u>.

**FDP\_IFF.1.4/GP-ELF** The TSF shall explicitly authorize an information flow based on the following rules: <u>none<sup>6</sup></u>.

**FDP\_IFF.1.5/GP-ELF** The TSF shall explicitly deny an information flow based on the following rules:

- S.OPEN fails to verify the integrity and request verification of the authenticity for ELFs
- S.OPEN fails to verify the Card Life Cycle state
- S.OPEN fails to verify the SD privileges.
- S.SD fails to verify the security level applied to protect INSTALL or LOAD commands.
- S.SD fails to set the security level (integrity and/or confidentiality), to apply to the next incoming command and/or next outgoing response.
- S.SD fails to unwrap INSTALL or LOAD commands.
- The ELF AID is already registered within the card<sup>7</sup>

Application Note:

- This SFR refines and replaces FDP\_IFF.1/CM of [PP-JCS].
- APDUs belonging to the policy ELF Loading information flow control SFP are described in the following references:
  - For INSTALL, see [GPCS] section 11.5.
  - For LOAD, see [GPCS] section 11.6.
- The INSTALL and LOAD commands must only be issued within a Secure Channel Session; the levels of security for these commands depend on the security level defined in the EXTERNAL AUTHENTICATE command.
- The Minimum Security Level of INSTALL and LOAD is 'AUTHENTICATED' as defined in [GPCS] section 10.6.
- For more details about the rules to be applied to each role of INSTALL command, refer to [GPCS] sections 9.3 and 3.4.

#### FDP\_ITC.2/GP-ELF Import of user data with security attributes

**FDP\_ITC.2.1/GP-ELF** The TSF shall enforce the **ELF Loading information flow control SFP** when importing user data, controlled under the SFP, from outside of the TOE.

<sup>&</sup>lt;sup>2</sup> [assignment: list of subjects and information controlled under the indicated SFP, and for each, the security attributes]

<sup>&</sup>lt;sup>3</sup> [selection: SCP02, SCP03, SCP10, SCP11, SCP21, SCP22, SCP80, SCP81]

<sup>&</sup>lt;sup>4</sup> [assignment: for each operation, the security attribute-based relationship that must hold between subject and information security attributes]

<sup>&</sup>lt;sup>5</sup> [assignment: additional information flow control SFP rules]

<sup>&</sup>lt;sup>6</sup> [assignment: rules, based on security attributes, that explicitly authorize information flows]

<sup>&</sup>lt;sup>7</sup> [assignment: rules, based on security attributes, that explicitly deny information flows]

**FDP\_ITC.2.2/GP-ELF** The TSF shall use the security attributes associated with the imported user data.

**FDP\_ITC.2.3/GP-ELF** The TSF shall ensure that the protocol used provides for the unambiguous association between the security attributes and the user data received.

**FDP\_ITC.2.4/GP-ELF** The TSF shall ensure that interpretation of the security attributes of the imported user data is as intended by the source of the user data.

**FDP\_ITC.2.5/GP-ELF** The TSF shall enforce the following rules when importing user data controlled under the SFP from outside the TOE:

- Referring to Java Card rules defined in [JCVM305] and [JCRE305]: ELF loading is allowed only if, for each dependent ELF, its AID attribute is equal to a resident ELF AID attribute, and the major (minor) Version attribute associated with the dependent ELF is less than or equal to the major (minor) Version attribute associated with the resident ELF.
- <u>None</u><sup>8</sup>

Application Note:

- This SFR corresponds to FDP\_ITC.2/Installer of [PP-JCS].
- Java Card rules are defined in [JCVM305] sections 4.4 and 4.5 and [JCRE305] section 11.
- The TSF shall use the INSTALL data format and the LOAD data format when interpreting the user data from outside the TOE.

Data & Key Loading

#### FDP\_IFC.2/GP-KL Complete information flow control

**FDP\_IFC.2.1/GP-KL** The TSF shall enforce the **Data & Key Loading information flow control SFP** on

- Subjects: S.SD, S.CAD, S.OPEN, Application
- Information: GlobalPlatform APDU commands STORE DATA and PUT KEY, GlobalPlatform APIs for loading and storing data and keys

and all operations that cause that information to flow to and from subjects covered by the SFP.

**FDP\_IFC.2.2/GP-KL** The TSF shall ensure that all operations that cause any information in the TOE to flow to and from any subject in the TOE are covered by an information flow control SFP.

Application Note:

- GlobalPlatform's card content management APDU commands and API methods are described in [GPCS] Chapter 11 and Appendix A.1, respectively.
- The subject S.SD can be the ISD, an APSD, or the CASD.

#### FDP\_IFF.1/GP-KL Complete information flow control

**FDP\_IFF.1.1/GP-KL** The TSF shall enforce the **Data & Key Loading information flow control SFP** based on the following types of subject and information security attributes:

- Subjects: S.SD, S.OPEN
- GlobalPlatform APDU commands STORE DATA and PUT KEY, GlobalPlatform APIs for loading and storing data and keys
- <u>Security attributes: card Life Cycle State, Application and SD Life Cycle states,</u> <u>Secure Channel Security Level, SD and Application privileges<sup>9</sup></u>.

<sup>&</sup>lt;sup>8</sup> [assignment: additional importation control rules]

<sup>&</sup>lt;sup>9</sup> [assignment: list of subjects and information controlled under the indicated SFP, and for each, the security attributes]

**FDP\_IFF.1.2/GP-KL** The TSF shall permit an information flow between a controlled subject and controlled information via a controlled operation if the following rules hold:

- S.SD implements one or more Secure Channel Protocols, namely <u>SCP02, SCP03,</u> <u>SCP11, SCP80, SCP81<sup>10</sup>, each equipped with a complete Secure Channel Key Set.</u>
- S.SD has all of the cryptographic keys required by its privileges (e.g. CLFDB, DAP, DM).
- An Application accepts a message only if it comes from the S.SD it belongs to.
- On receipt of a request to forward STORE DATA or PUT KEY commands to an Application, S.OPEN checks that the card Life Cycle State is not CARD\_LOCKED or TERMINATED.
- On receipt of a request to forward STORE DATA or PUT KEY commands to an Application, the S.OPEN checks that the requesting S.SD has no restrictions for personalization.
- S.SD unwraps STORE DATA or PUT KEY according to the Current Security Level of the current Secure Channel Session and prior to the command forwarding to the targeted Application or SD.
- <u>S.OPEN verifies that the targeted application implements a personalization</u> interface<sup>11</sup>

**FDP\_IFF.1.3/GP-KL** The TSF shall enforce the <u>none<sup>12</sup></u>.

**FDP\_IFF.1.4/GP-KL** The TSF shall explicitly authorize an information flow based on the following rules: <u>none<sup>13</sup></u>.

**FDP\_IFF.1.5/GP-KL** The TSF shall explicitly deny an information flow based on the following rules:

- S.OPEN fails to verify the Card Life Cycle, Application and SD Life Cycle states.
- S.OPEN fails to verify the privileges belonging to an SD or an Application.
- S.SD fails to unwrap STORE DATA or PUT KEY.
- S.SD fails to verify the security level applied to protect APDU commands.
- S.SD fails to set the security level (integrity and/or confidentiality), to apply to the next incoming command and/or next outgoing response.
- <u>S.OPEN fails to verify that the targeted application implements a personalization</u> interface.<sup>14</sup>

Application Note:

- APDUs belonging to the Data & Key Loading information flow control SFP are described in the following references:
  - For PUT KEY, see [GPCS] section 11.8.
  - For STORE DATA, see [GPCS] section 11.11.
- The PUT KEY and STORE DATA commands must only be issued within a Secure Channel Session; the levels of security for these commands depend on the security level defined in the EXTERNAL AUTHENTICATE command.
- The Minimum Security Level of PUT KEY and STORE DATA is 'AUTHENTICATED' as defined in [GPCS] section 10.6.
- For more details about Key Access Conditions, Data and Key Management, refer to [GPCS] sections 7.5.2 and 7.6.

#### FDP\_ITC.2/GP-KL Import of user data with security attributes

**FDP\_ITC.2.1/GP-KL** The TSF shall enforce the **Data & Key Loading information flow control SFP** when importing user data, controlled under the SFP, from outside of the TOE.

<sup>&</sup>lt;sup>10</sup> [selection: SCP02, SCP03, SCP10, SCP11, SCP21, SCP22, SCP80, SCP81]

<sup>&</sup>lt;sup>11</sup> [assignment: for each operation, the security attribute-based relationship that must hold between subject and information security attributes]

<sup>&</sup>lt;sup>12</sup> [assignment: additional information flow control SFP rules]

<sup>&</sup>lt;sup>13</sup> [assignment: rules, based on security attributes, that explicitly authorize information flows]

<sup>&</sup>lt;sup>14</sup> [assignment: rules, based on security attributes, that explicitly deny information flows]

**FDP\_ITC.2.2/GP-KL** The TSF shall use the security attributes associated with the imported user data.

**FDP\_ITC.2.3/GP-KL** The TSF shall ensure that the protocol used provides for the unambiguous association between the security attributes and the user data received.

**FDP\_ITC.2.4/GP-KL** The TSF shall ensure that interpretation of the security attributes of the imported user data is as intended by the source of the user data.

**FDP\_ITC.2.5/GP-KL** The TSF shall enforce the following rules when importing user data controlled under the SFP from outside the TOE:

- The algorithms and key sizes of the imported keys shall be supported by the SE
- <u>The Key Identifier (Key ID) of the imported keys shall be in an allowed range as</u> <u>specified in section 4 of [CIC]</u><sup>15</sup>

Application Note:

- The algorithms and key sizes of the imported keys shall be supported by the Card as specified in [GPCS] Appendices B and C.
- PUT KEY and STORE DATA are described in [GPCS] sections 11.8 and 11.11.

Life Cycle Management

#### FMT\_MTD.1/GP-LC Management of TSF Data

**FMT\_MTD.1.1/GP-LC** The TSF shall restrict the ability to <u>change\_default, query</u><sup>16</sup> the <u>TSF data</u> <u>listed in table 6</u><sup>17</sup> to <u>the authorized identified roles mentioned in table 6</u><sup>18</sup>.

Operations (APDUs or APIs)	List of TSF Data: (Life Cycle State and Transitions)	Authorised Identified Roles	
	Card Life Cycle State information	ISD on behalf of the Issuer	
Query (GET STATUS)	Application or SSD Life Cycle State information	ISD on behalf of the Issuer, AP owning the corresponding SSD or Application	
	Executable Load Files Life Cycle State information	ISD on behalf of the Issuer, AP owning the corresponding ELF	
	Executable Load Files and Executable Modules Life Cycle State information	ISD on behalf of the Issuer, AP owning the corresponding ELF and Modules	
	Card Life Cycle State information and transitions as defined in [GPCS]	ISD on behalf of the Issuer	
Change_default (SET STATUS)	Application or SSD Life Cycle State information and transitions as defined in [GPCS]	AP owning the corresponding SSD or Application	
	SD and its associated Applications Life Cycle State information	AP owning the corresponding SSD and its Applications	

#### Table 6: Life Cycle Management Operations, Data, and Roles

<sup>&</sup>lt;sup>15</sup> [assignment: additional importation control rules]

<sup>&</sup>lt;sup>16</sup> [selection: change\_default, query, modify, delete, clear, [assignment: other operations]]

<sup>&</sup>lt;sup>17</sup> [assignment: list of TSF data]

<sup>&</sup>lt;sup>18</sup> [assignment: the authorized identified roles]

Application Note: Refer to the following sections in [GPCS] for additional details about Life Cycle:

- Card Life Cycle states and transitions are described in [GPCS] section 5.1.
- The Executable Load File/ Executable Module Life Cycle is described in [GPCS] section 5.2.
- Application and Security Domain Life Cycle states and transitions are described in [GPCS] section 5.3.
- Authorised commands per Card Life Cycle state are detailed in [GPCS] Table 11-1.
- The GET STATUS APDU command used to query Life Cycle state information of an ISD, Executable Load File, Executable Module, Application, or SD is described in [GPCS] section 11.4.
- The SET STATUS APDU command used to change the Life Cycle state information of an ISD, Supplementary SD, or Application is described in [GPCS] section 11.10.
- The minimum security level for SET STATUS and GET STATUS is 'AUTHENTICATED' as defined in [GPCS] section 10.6.

**Privileges Management** 

#### FMT\_MTD.1/GP-PR Management of TSF Data

**FMT\_MTD.1.1/GP-PR** The TSF shall restrict the ability to <u>modify</u><sup>19</sup> the <u>TSF data listed in table 7</u><sup>20</sup> to <u>the authorized identified roles mentioned in table 7</u><sup>21</sup>.

Operations (APDUs or APIs)	List of TSF Data: Privileges	Authorised Identified Roles
Modify (INSTALL [for registry update])	Privileges of an Application or SSD	SD processing the command shall be an ancestor SD with the AM privilege, or an SD with DM privilege under an ancestor SD with AM privilege
	Privileges of ISD	Only ISD

### Table 7: Privileges Management Operations, Data, and Roles

Application Note: The 'Privileges Management' requirements cover all Privileges Assignment, Management, and Transition as defined in [CIC] section 3.1.1 and [GPCS] section 6.6.

### Secure Communication

The purpose of an SCP is to authenticate the on-card and off-card entities and to protect the data exchanged between them with regard to Authenticity, Integrity, and/or Confidentiality.

The Secure Communication requirements cover all the SCPs defined by GlobalPlatform which are supported by the TOE:

- The symmetric key Secure Channel Protocol '02' defined in [GPCS], using 3DES cryptography
- The symmetric key Secure Channel Protocol '03' defined in [Amd D] includes services similar to SCP02; however, it uses AES rather than DES cryptography.
- The asymmetric key Secure Channel Protocol '11' defined in [Amd F] offers authentication services using an ECC-based Public Key Infrastructure (PKI) and secure messaging protection of commands and responses based on SCP03.
- The Secure Channel Protocol '80' supports the Over-The-Air security scheme defined in [TS 102 225], [TS 102 226].

<sup>&</sup>lt;sup>19</sup> [selection: change\_default, query, modify, delete, clear, [assignment: other operations]]

<sup>&</sup>lt;sup>20</sup> [assignment: list of TSF data]

<sup>&</sup>lt;sup>21</sup> [assignment: the authorized identified roles]

- The Secure Channel Protocol '81' defined in [Amd B] supports an Over-The-Air security scheme based on the usage of both HTTP and Pre Shared Key TLS protocols.

APDU commands belonging to SCPs are defined in the following references:

- SCP02: [GPCS] Annex E
- SCP03: [Amd D] section 7
- SCP11: [Amd F] section 6
- SCP80: [TS 102 225] and [TS 102 226]
- SCP81: [Amd B]

The following references give details about the rules to be applied to SCPs:

- Rules that apply to all Secure Channel Protocols as defined in [GPCS] Chapter 10.
- Rules for handling Security Levels in [GPCS] section 10.6
- SCP02 protocol rules as defined in [GPCS] section E.1.6
- SCP03 protocol rules as defined in [Amd D] section 5.6
- SCP11 protocol rules as defined in [Amd F] section 4.8
- SCP80 protocol rules as defined in [TS 102 225] and [TS 102 226]
- SCP81 protocol rules as defined in [Amd B] section 3.

#### FCS\_CKM.1/GP-SCP Cryptographic key generation

**FCS\_CKM.1.1/GP-SCP** The TSF shall generate cryptographic keys in accordance with a specified cryptographic key generation algorithm <u>as listed in table 8</u><sup>22</sup> and specified cryptographic key sizes <u>as listed in table 8</u><sup>23</sup> that meet the following: <u>the standards listed in table 8</u><sup>24</sup>.

SCP protocol	Cryptographic algorithm	Cryptographic key sizes	Standard
SCP02	TDES 2-keys	112 bits	[GPCS] section E.4.1
SCP03	AES	128, 192, 256 bits	[Amd D] section 6.2.1
SCP11	AES	128, 192, 256 bits	[Amd F] section 5.2
SCP81	TDES 3-keys	168 bits	[Amd B] section 3.3.2
SCP81	AES	128 bits	[Amd B] section 3.3.2

### Table 8: Session key generation covering the supported SCPs

Application note: this SFR deals with the generation of the session keys which are used by the SCPs supported by the TOE.

### FCS\_COP.1/GP-SCP Cryptographic operation

FCS\_COP.1.1/GP-SCPThe TSF shall performthe cryptographic operations listed in table $\underline{9}^{25}$  in accordance with a specified cryptographic algorithmas listed in table  $\underline{9}^{26}$  and cryptographic keysizes as listed in table  $\underline{9}^{27}$  that meet the following: the standards listed in table  $\underline{9}^{28}$ .

<sup>&</sup>lt;sup>22</sup> [assignment: cryptographic key generation algorithm]

<sup>&</sup>lt;sup>23</sup> [assignment: cryptographic key sizes]

<sup>&</sup>lt;sup>24</sup> [assignment: list of standards]

<sup>&</sup>lt;sup>25</sup> [assignment: list of cryptographic operations]

<sup>&</sup>lt;sup>26</sup> [assignment: cryptographic algorithm]

<sup>&</sup>lt;sup>27</sup> [assignment: cryptographic key sizes]

<sup>&</sup>lt;sup>28</sup> [assignment: list of standards]

SCP Protocol	Operation	Algorithm	Key Sizes	Standards
SCP02	MAC Generation/ Verification	HMAC, CMAC using TDES	112 bits	FIPS 198
SCP02	Symmetric Encryption/ Decryption	TDES in CBC mode	112 bits	NIST 800 67 NIST 800 38A
SCP02	Key Derivation	HMAC-based KDF, CMAC-based KDF using TDES	112 bits	NIST 800 108 FIPS 198
SCP03, SCP11	Symmetric Encryption/ Decryption	AES in CBC mode	128, 192, or 256 bits	FIPS 197 NIST 800 38A
SCP03	MAC Generation/ Verification	CMAC AES	128, 192, or 256 bits	NIST 800 38B
SCP03	Key Derivation	CMAC-based KDF using AES	128, 192, or 256 bits	NIST 800 108 NIST 800 38B
SCP02, SCP03, SCP11	Hash Computing	SHA-256, SHA-384, SHA-512	-	ISO 10118 3 FIPS 180 4
SCP80	Secure communication channel with OTA Server	TDES or AES	TDES: 112 bits AES: 128, 192, or 256 bits	TS 102 225 TS 102 226
SCP81	Secure communication channel with the Remote Administration Server	TLS_PSK_WITH_3DES_EDE_CBC_ SHA TLS_PSK_WITH_AES_128_CBC_S HA TLS_PSK_WITH_NULL_SHA TLS_PSK_WITH_AES_128_CBC_S HA256 TLS_PSK_WITH_NULL_SHA256		[Amd B] section 3.3.2

### Table 9: Cryptographic Operations covering the supported SCPs

## **Trusted Framework**

FTP\_TRP.1/GP-TF Trusted Path

**FTP\_TRP.1.1/GP-TF** The TSF shall provide a communication path between itself and **the Target Application and the Receiving SD** that is logically distinct from other communication paths and provides assured identification of its end points and protection of the communicated data from **modification and disclosure**<sup>29</sup>.

<sup>29</sup> [selection: modification, disclosure, [assignment: other types of integrity or confidentiality violation]]

**FTP\_TRP.1.2/GP-TF** The TSF shall permit **the Receiving SD with the Trusted Path privilege, the Trusted Framework, and the Target Application** to initiate communication via the trusted path.

**FTP\_TRP.1.3/GP-TF** The TSF shall require the use of the trusted path for **Application** personalization: the GlobalPlatform Trusted Framework for inter-application communication forwards the unwrapped command (STORE DATA) to the Target Application indicated by the Receiving SD through its GlobalPlatform Application interface.

### GlobalPlatform Card Management: Common SFRs

#### FMT\_MSA.1/GP Management of security attributes

**FMT\_MSA.1.1/GP** The TSF shall enforce the **ELF Loading information flow control SFP and Data & Key Loading information flow control SFP** to restrict the ability to <u>perform the operations</u> <u>listed in tables 10 to 14 acting on<sup>30</sup> the security attributes <u>mentioned in tables 10 to 14<sup>31</sup></u> to <u>the</u> <u>authorized identified roles mentioned in tables 10 to 14<sup>32</sup></u>.</u>

Operations (APDUs or APIs)	Security Attributes: Card Life Cycle State	Authorised Identified Roles with Privileges
DELETE Executable Load File	OP_READY, INITIALIZED, or SECURED	ISD, AM SD, DM SD
DELETE Executable Load File and related Application(s)	OP_READY, INITIALIZED, or SECURED	ISD, AM SD, DM SD
DELETE Application	OP_READY, INITIALIZED, or SECURED	ISD, AM SD, DM SD
DELETE Key	OP_READY, INITIALIZED, or SECURED	ISD, AM SD, DM SD, SD
INSTALL	OP_READY, INITIALIZED, or SECURED	ISD, AM SD, DM SD
INSTALL [for personalisation]	OP_READY, INITIALIZED, or SECURED	ISD, AM SD, DM SD, SD
LOAD	OP_READY, INITIALIZED, or SECURED	ISD, AM SD, DM SD
PUT KEY	OP_READY, INITIALIZED, or SECURED	ISD, AM SD, DM SD, SD
SELECT	OP_READY, INITIALIZED, SECURED, or CARD_LOCKED (If an SD does have the Final Application privilege)	ISD, AM SD, DM SD, SD with Final Application privilege
SET STATUS	OP_READY, INITIALIZED, SECURED, or CARD_LOCKED	ISD, AM SD, DM SD, SD
STORE DATA	OP_READY, INITIALIZED, or SECURED	ISD, AM SD, DM SD, SD
GET DATA	OP_READY, INITIALIZED, SECURED, CARD_LOCKED, or TERMINATED	ISD, AM SD, DM SD, SD
GET STATUS	OP_READY, INITIALIZED, SECURED, or CARD_LOCKED	ISD, AM SD, DM SD, SD

#### Table 10: GlobalPlatform Common Operations, Security Attributes, and Roles

© Copyright Thales

<sup>&</sup>lt;sup>30</sup> [selection: change\_default, query, modify, delete, [assignment: other operations]]

<sup>&</sup>lt;sup>31</sup> [assignment: list of security attributes]

<sup>&</sup>lt;sup>32</sup> [assignment: the authorized identified roles]

Operations: SCP11 Commands	Used by	Security Attributes: Card Life Cycle State	Security Attributes: Minimum Security Level	Authorised Identified Roles with Privileges
GET DATA (ECKA Certificate)	SCP11a SCP11b SCP11c		None	
PERFORM SECURITY OPERATION	SCP11a SCP11c		None	
MUTUAL AUTHENTICATE	SCP11a SCP11c	OP_READY, INITIALIZED,	AUTHENTICATED or ANY_AUTHENTICATED	ISD, AM SD, DM
INTERNAL AUTHENTICATE	SCP11b	SECURED, or CARD_LOCKED	AUTHENTICATED or ANY_AUTHENTICATED	SD, SD
STORE DATA (ECKA Certificate)	SCP11a SCP11b SCP11c		None	
STORE DATA (Whitelist)	SCP11a SCP11c		None	
VERIFY PIN	SCP11b		None	

Table 11: SCP11 Operations, Security Attributes, and Roles

Operations: SCP02 Commands	Security Attributes: Card Life Cycle State	Security Attributes: Minimum Security Level	Authorised Identified Roles with Privileges
INITIALIZE UPDATE	OP_READY,	None	
EXTERNAL AUTHENTICATE	INITIALIZED, SECURED, or CARD_LOCKED	C-MAC	ISD, AM SD, DM SD, SD

Table 12: SCP02 Operations, Security Attributes, and Roles

Operations: SCP80 Command	Security Attributes: Card Life Cycle State	Security Attributes: Minimum Security Level	Authorised Identified Roles with Privileges
Remote File Management Commands			
SELECT, UPDATE BINARY, UPDATE RECORD, SEARCH RECORD, INCREASE, VERIFY PIN, CHANGE PIN, DISABLE PIN, ENABLE PIN, UNBLOCK PIN, DEACTIVATE FILE, ACTIVATE FILE, READ BINARY, READ RECORD, CREATE FILE, DELETE FILE, RESIZE FILE, SET DATA, RETRIEVE DATA	See [TS 102 225] and [TS 102 226]	See [TS 102 225] and [TS 102 226]	See [TS 102 225] and [TS 102 226]
Remote Applet Management Commands			
DELETE, SET STATUS, INSTALL, LOAD, PUT KEY, GET STATUS, GET DATA, STORE DATA	See [TS 102 225] and [TS 102 226]	See [TS 102 225] and [TS 102 226]	See [TS 102 225] and [TS 102 226]

Table 13: SCP80 Operations, Security Attributes, and Roles

Operations: SCP81 Command	Security Attributes: Card Life Cycle State	Security Attributes: Minimum Security Level	Authorised Identified Roles with Privileges
PUT KEY	OP_READY, INITIALIZED, SECURED	None	ISD, AM SD, DM SD, SD
STORE DATA	OP_READY, INITIALIZED, SECURED	None	ISD, AM SD, DM SD, SD
GET DATA	OP_READY, INITIALIZED, SECURED, CARD_LOCKED, or TERMINATED	None	ISD, AM SD, DM SD, SD

### Table 14: SCP81 Operations, Security Attributes, and Roles

### Legend for tables 9 to 13:

ISD: Issuer Security Domain

AM SD: Security Domain with Authorized Management privilege DM SD: Security Domain with Delegated Management privilege SD: Other Security Domain

Application Note:

- This SFR refines and replaces FMT\_MSA.1/CM of [PP-JCS]. It is extended to cover Data and Key loading Policy.
- The authorized identified roles could be off-card or on-card entities as defined in FMT\_SMR.1/GP.

#### FMT\_MSA.3/GP Security attribute initialization

**FMT\_MSA.3.1/GP** The TSF shall enforce the **ELF Loading information flow control SFP and Data & Key Loading information flow control SFP** to provide **restrictive** default values for security attributes that are used to enforce the SFP.

**FMT\_MSA.3.2/GP** The TSF shall allow the <u>None</u><sup>33</sup> to specify alternative initial values to override the default values when an object or information is created.

Application Note:

- This SFR refines and replaces FMT\_MSA.3/CM of [PP-JCS]. It is extended to cover the Data and Key loading Policy.
- The authorized identified roles could be off-card or on-card entities as defined in FMT\_SMR.1/GP.

#### FMT\_SMR.1/GP Security roles

**FMT\_SMR.1.1/GP** The TSF shall maintain the roles:

- On-card: S.OPEN, S.SD (e.g. ISD, APSD, CASD), Application

- Off-card: Issuer, Users (e.g. VA, AP, CA) owning SDs

**FMT\_SMR.1.2/GP** The TSF shall be able to associate users with roles.

Application Note: this SFR refines and replaces FMT\_SMR.1/Installer and FMT\_SMR.1/CM of [PP-JCS], applied to roles involved in card content management operations.

#### FMT\_SMF.1/GP Specification of Management Functions

**FMT\_SMF.1.1/GP** The TSF shall be capable of performing the following management functions **specified in [GPCS]:** 

- Card and Application Security Management as defined in [GPCS]: Life Cycle, Privileges, Application/SD Locking and Unlocking, Card Locking and Unlocking, Card Termination, Application Status interrogation, Card Status Interrogation, command dispatch, Operational Velocity Checking.
- Management functions (Secure Channel Initiation/Operation/Termination) related to SCPs as defined in [GPCS].

Application Note:

- This SFR refines and replaces FMT\_SMF.1/CM of [PP-JCS].
- Management functions related to SCPs are defined in [GPCS] Chapter 10.

#### FPT\_RCV.3/GP Automated recovery without undue loss

**FPT\_RCV.3.1/GP** When automated recovery from <u>none, see application note below</u><sup>34</sup> is not possible, the TSF shall enter a maintenance mode where the ability to return to a secure state is provided.

**FPT\_RCV.3.2/GP** For detection of a potential loss of integrity during the transmission of an Executable Load File to the card, abortion of the installation process of an Executable Load File, or any fatal error occurred during the linking of an Executable Load File to the Executable Files already installed on the card<sup>35</sup> the TSF shall ensure the return of the TOE to a secure state using automated procedures.

**FPT\_RCV.3.3/GP** The functions provided by the TSF to recover from failure or service discontinuity shall ensure that the secure initial state is restored without exceeding <u>the loss of the</u>

<sup>&</sup>lt;sup>33</sup> [assignment: authorized identified roles]

<sup>&</sup>lt;sup>34</sup> [assignment: list of failures/service discontinuities during card content management operations]

<sup>&</sup>lt;sup>35</sup> [assignment: list of failures/service discontinuities during card content management operations]

**Executable Load File being loaded or installed**<sup>36</sup> for loss of TSF data or objects under the control of the TSF.

**FPT\_RCV.3.4/GP** The TSF shall provide the capability to determine the objects that were or were not capable of being recovered.

Application Note:

- This SFR refines and replaces FPT\_RCV.3/Installer of [PP-JCS], applied to card content management operations
- There is no maintenance mode implemented within the TOE. Recovery is always enforced automatically as stated in FPT\_RCV.3.2/GP

#### FPT\_FLS.1/GP Failure with preservation of secure state

**FPT\_FLS.1.1/GP** The TSF shall preserve a secure state when the following types of failures occur:

- S.OPEN fails to load/install an Executable Load File / Application instance.
- S.SD fails to load SD/Application data and keys.
- S.OPEN fails to verify/change the Card Life Cycle, Application and SD Life Cycle states.
- S.OPEN fails to verify the privileges belonging to an SD or an Application.
- S.SD fails to verify the security level applied to protect APDU commands.
- <u>None</u><sup>37</sup>

Application Note:

- This SFR extends FPT\_FLS.1/Installer of [PP-JCS] to include the failures that may occur during the loading of SD/Application keys and data.
- Refer to [JCRE305] section 11.1.5 and [GPCS] sections 11.5, 11.6, 11.8, and 11.11 for additional details.

### FPT\_TDC.1/GPInter-TSF basic TSF data consistency

**FPT\_TDC.1.1/GP** The TSF shall provide the capability to consistently interpret **ELFs**, **SD/Application data and keys, data used to implement a Secure Channel**, <u>None</u><sup>38</sup> when shared between the TSF and another trusted IT product.

**FPT\_TDC.1.2/GP** The TSF shall use **the list of interpretation rules to be applied by the TSF** when processing the INSTALL, LOAD, PUT KEY, and STORE DATA commands sent to the card, None<sup>39</sup> when interpreting the TSF data from another trusted IT product.

Application Note: the list of interpretation rules to be applied by the TSF when processing the INSTALL, LOAD, PUT KEY, and STORE DATA commands sent to the card are defined in [GPCS] sections 11.5, 11.6, 11.8, and 11.11.

#### FTP\_ITC.1/GP Inter-TSF trusted channel

**FTP\_ITC.1.1/GP** The TSF shall provide a communication channel between itself and another trusted IT product that is logically distinct from other communication channels and provides assured identification of its end points and protection of the channel data from modification or disclosure.

**FTP\_ITC.1.2/GP** The TSF shall permit **another trusted IT product** to initiate communication via the trusted channel.

**FTP\_ITC.1.3/GP** The TSF shall initiate communication via the trusted channel for:

- APDU commands sent to the card within a Secure Channel Session
  - When loading/installing a new ELF on the card

<sup>&</sup>lt;sup>36</sup> [assignment: quantification]

<sup>&</sup>lt;sup>37</sup> [assignment: list of additional types of failures]

<sup>&</sup>lt;sup>38</sup> [assignment: list of TSF data types]

<sup>&</sup>lt;sup>39</sup> [assignment: list of interpretation rules to be applied by the TSF]

- When transmitting and loading sensitive data to the card using STORE DATA or PUT KEY commands
- When deleting ELFs, Applications, or Keys
- <u>None</u>40

Application Note: this SFR corresponds to FTP\_ITC.1/CM of [PP-JCS], applied where APDU command and response integrity and/or confidentiality protection through a Secure Channel are required.

### FCO\_NRO.2/GP Enforced proof of origin

**FCO\_NRO.2.1/GP** The TSF shall enforce the generation of evidence of origin for transmitted **Executable Load Files, SD/Application data and keys**<sup>41</sup> at all times.

Refinement: the TSF shall be able to generate an evidence of origin at all times for 'Executable Load Files, SD/Application data and keys' received from the off-card entity (originator of transmitted data) that communicates with the card.

**FCO\_NRO.2.2/GP** The TSF shall be able to relate the <u>identity</u><sup>42</sup> of the originator of the information, and the <u>Executable Load Files, SD/Application data and keys</u><sup>43</sup> of the information to which the evidence applies.

Refinement: the TSF shall be able to load 'Executable Load Files, SD/Application data and keys' to the card with associated security attributes (the identity of the originator, the destination) such that the evidence of origin can be verified.

**FCO\_NRO.2.3/GP** The TSF shall provide a capability to verify the evidence of origin of information to the off card entity (recipient of the evidence of origin) who requested that verification given <u>at the time the ELF, SD/Application data and keys are received</u><sup>44</sup>.

Application Note:

- This SFR extends FCO\_NRO.2/CM of [PP-JCS] to cover the SD/Application data and keys transmitted and loaded to the card via STORE DATA and PUT KEY commands.

# FIA\_UID.1/GP Timing of identification

**FIA\_UID.1.1/GP** The TSF shall allow <u>SD selection, Application selection, initializing a</u> <u>Secure Channel with the card, requesting data that identifies the card or off-card entities</u><sup>45</sup> on behalf of the user to be performed before the user is identified.

**FIA\_UID.1.2/GP** The TSF shall require each user to be successfully identified before allowing any other TSF mediated actions on behalf of that user.

Application Note:

- This SFR refines and replaces FIA\_UID.1/CM of [PP-JCS].

# FDP\_UIT.1/GP Basic data exchange integrity

**FDP\_UIT.1.1/GP** The TSF shall enforce the **ELF Loading information flow control SFP and Data & Key Loading information flow control SFP** to <u>receive</u><sup>46</sup> user data in a manner protected from **modification**, deletion, insertion, replay errors.

<sup>&</sup>lt;sup>40</sup> [assignment: list of functions for which a trusted channel is required]

<sup>&</sup>lt;sup>41</sup> [assignment: list of information types]

<sup>&</sup>lt;sup>42</sup> [assignment: list of attributes]

<sup>&</sup>lt;sup>43</sup> [assignment: list of information fields]

<sup>&</sup>lt;sup>44</sup> [assignment: limitations on the evidence of origin]

<sup>&</sup>lt;sup>45</sup> [assignment: list of TSF-mediated actions]

<sup>&</sup>lt;sup>46</sup> [selection: transmit, receive]

**FDP\_UIT.1.2/GP** The TSF shall be able to determine on receipt of user data, whether **modification**, **deletion**, **insertion**, **replay** has occurred.

Application Note:

- This SFR extends FDP\_UIT.1/CM of [PP-JCS] to cover the integrity protection of SD/Application data and keys.
- This SFR applies where APDU command and response integrity protection is required (e.g. INSTALL, LOAD, STORE DATA and PUT KEY commands).

#### FDP\_ROL.1/GP Basic rollback

**FDP\_ROL.1.1/GP** The TSF shall enforce **ELF Loading information flow control SFP and Data** & Key Loading information flow control SFP to permit the rollback of the installation, loading, or removal operation on the executable files, application instances, SD/Application data and keys.

**FDP\_ROL.1.2/GP** The TSF shall permit operations to be rolled back within the **boundary limit**:

- Until the Executable File or application instance has been added to or removed from the applet's registry.
- Until SD/Application data or keys have been added to or removed from SD or Application.

FDP\_UCT.1/GP Basic data exchange confidentiality

**FDP\_UCT.1.1/GP** The TSF shall enforce the **ELF Loading information flow control SFP and Data & Key Loading information flow control SFP** to <u>receive</u><sup>47</sup> user data in a manner protected from unauthorized disclosure.

Application Note: this SFR applies where APDU command and response confidentiality protection is required. For example, the sensitive data (e.g. secret keys) shall always be transmitted as confidential data.

#### FPR\_UNO.1/GP Unobservability

**FPR\_UNO.1.1/GP** The TSF shall ensure that **SDs and Applications** are unable to observe the operation: **keys or data import (PUT KEY or STORE DATA), encryption, decryption, signature generation and verification,** <u>none</u><sup>48</sup> on **keys and data** by **the OPEN or any other SD or Application**.

FIA\_UAU.1/GP Timing of authentication

**FIA\_UAU.1.1/GP** The TSF shall allow **the TSF mediated actions listed in FIA\_UID.1/GP** on behalf of the user to be performed before the user is authenticated.

**FIA\_UAU.1.2/GP** The TSF shall require each user to be successfully authenticated before allowing any other TSF-mediated actions on behalf of that user.

#### FIA\_UAU.4/GP Single-use authentication mechanisms

**FIA\_UAU.4.1/GP** The TSF shall prevent reuse of authentication data related to the authentication mechanism used to open a secure communication channel with the card.

# FIA\_AFL.1/GP Authentication failure handling

**FIA\_AFL.1.1/GP** The TSF shall detect when  $\underline{1}^{49}$  unsuccessful authentication attempt occur related to **the authentication of the origin of a card management operation command**.

<sup>49</sup> [selection: [assignment: positive integer number], an administrator configurable positive integer

<sup>&</sup>lt;sup>47</sup> [selection: transmit, receive]

<sup>&</sup>lt;sup>48</sup> [assignment: list of operations]

FIA\_AFL.1.2/GP When the defined number of unsuccessful authentication attempts has been met or surpassed, the TSF shall close the Secure Channel.

### FMT\_MTD.3/GP Secure TSF Data

**FMT\_MTD.3.1/GP** The TSF shall ensure that only secure values are accepted for Life Cycle states, Security Levels and Privileges in the GlobalPlatform Registry.

Package 'Ciphered Load File Data Block (CLFDB)' - Security Functional Requirements

### FCS\_COP.1/GP-CLFDB Cryptographic operation

**FCS\_COP.1.1/GP-CLFDB** The TSF shall perform **Decryption of Ciphered Load File Data Blocks** in accordance with a specified cryptographic algorithm <u>as mentioned in table 15</u><sup>50</sup> and cryptographic key sizes <u>as mentioned in table 15</u><sup>51</sup> that meet the following: <u>standards mentioned in table 15</u><sup>52</sup>.

Algorithm	Key sizes	Standards
TDES with CBC mode	112 bits	[ISO 9797 1]
AES with CBC mode with a null ICV	128, 192, or 256 bits	[FIPS 197]

### Table 15: Algorithms used to decrypt CLFDB

Application note: See [GPCS] section C.6.

# Package 'Global Services (GS)' - Security Functional Requirements

# FDP\_ACC.1/GP-GS Subset access control

FDP\_ACC.1.1/GP-GS The TSF shall enforce the GlobalPlatform Services access control policy on the following list of subjects, objects and operations:

- Subject: S.OPEN, Applications with 'Global Service' privilege, other Applications.
- Objects:
  - Global Service Privilege
  - o Service name
  - GlobalPlatform Registry
  - **AID**
- Operation controlled by the policy:
  - Registration of a Global Service with a unique service name
  - o Deregistration of a Global Service with a unique service name
  - Access of a uniquely registered Global Service or a specific Global Services Application

within [assignment: range of acceptable values]]

<sup>&</sup>lt;sup>50</sup> [assignment: cryptographic algorithm]

<sup>&</sup>lt;sup>51</sup> [assignment: cryptographic key sizes]

<sup>&</sup>lt;sup>52</sup> [assignment: list of standards]

# FDP\_ACF.1/GP-GS Security attribute based access control

**FDP\_ACF.1.1/GP-GS** The TSF shall enforce the **GlobalPlatform Services access control policy** to objects based on the following **Security Attributes:** 

- Global Service privilege: Assigned or Not assigned
- Service name: Recorded or Not recorded for an on-card entity (as provided in the INSTALL command)
- Service name: Registered or Not registered in the GlobalPlatform Registry
- AID: Associated or Not associated

**FDP\_ACF.1.2/GP-GS** The TSF shall enforce the following rules to determine if an operation among controlled subjects and controlled objects is allowed:

- Registering/Deregistering Global Services:
  - S.OPEN is responsible for ensuring the uniqueness of each service name registered by Global Services Applications.
  - On receipt of unique service registration or deregistration request, S.OPEN checks that the requesting on-card entity has the 'Global Service' privilege.
  - On receipt of unique service registration request, S.OPEN checks that the requested service name is not registered in the GlobalPlatform Registry for another on-card entity.
  - On receipt of service deregistration request, S.OPEN checks that the requested service name is registered in GlobalPlatform Registry entry of the requesting on-card entity.
  - Application Accessing rules to Global Services: On receipt of service access request,
    - If the request indicates a specific service name without any associated AID, S.OPEN checks that the requested service name matches exactly with (one of) the service name(s) uniquely registered, or belongs to the same service family uniquely registered.
    - If the request indicates a specific AID, S.OPEN checks that the on-card entity identified in the request has the 'Global Service' privilege, and that the requested service name matches exactly with (one of) the service name(s) recorded for that on-card entity, or belongs to (one of) the same service family(ies) recorded for that on-card entity.
    - S.OPEN identifies the corresponding Global Services Application.
    - S.OPEN obtains the GlobalPlatform Service interface of the corresponding Global Services Application and forwards it to the requesting on-card entity.
  - None<sup>53</sup>

**FDP\_ACF.1.3/GP-GS** The TSF shall explicitly authorize access of subjects to objects based on the following additional rules: <u>None</u><sup>54</sup>.

**FDP\_ACF.1.4/GP-GS** The TSF shall explicitly deny access of subjects to objects based on the following additional rules: <u>None</u><sup>55</sup>.

Application Note: Global Services Applications are described in [GPCS] section 8.1.

<sup>&</sup>lt;sup>53</sup> [assignment: rules governing access among controlled subjects and controlled objects using controlled operations on controlled objects]

<sup>&</sup>lt;sup>54</sup> [assignment: rules, based on security attributes, that explicitly authorize access of subjects to objects]

<sup>&</sup>lt;sup>55</sup> [assignment: rules, based on security attributes, that explicitly deny access of subjects to objects]

# FMT\_MSA.1/GP-GS Management of security attributes

**FMT\_MSA.1.1/GP-GS** The TSF shall enforce the **GlobalPlatform Services access control policy** to restrict the ability to <u>**query, modify**</u><sup>56</sup> the security attributes **defined in FDP\_ACF.1.1/GP-GS** to the **S.OPEN**.

### FMT\_MSA.3/GP-GS Security attribute initialization

**FMT\_MSA.3.1/GP-GS** The TSF shall enforce the **GlobalPlatform Services access control policy** to provide **restrictive** default values for security attributes that are used to enforce the SFP.

**FMT\_MSA.3.2/GP-GS** The TSF shall allow the **S.OPEN** to specify alternative initial values to override the default values when an object or information is created.

### FMT\_SMR.1/GP-GS Security roles

FMT\_SMR.1.1/GP-GS The TSF shall maintain the roles S.OPEN, Global Services Application.

FMT\_SMR.1.2/GP-GS The TSF shall be able to associate users with roles.

FMT\_SMF.1/GP-GS Specification of Management Functions

**FMT\_SMF.1.1/GP-GS** The TSF shall be capable of performing the following management functions:

Management of Global Services Applications (Registering, Deregistering, Accessing)
 <u>none<sup>57</sup></u>

Application Note: Global Services Applications are described in [GPCS] section 8.1.

# Package 'Cardholder Verification Method (CVM)' - Security Functional Requirements

FIA\_AFL.1/GP-CVM Authentication failure handling

**FIA\_AFL.1.1/GP-CVM** The TSF shall detect when <u>an administrator configurable positive integer</u> <u>within the [1-255]</u><sup>58</sup> unsuccessful authentication attempts occur related to **user authentication using CVM**.

**FIA\_AFL.1.2/GP-CVM** When the defined number of unsuccessful authentication attempts has been <u>met</u><sup>59</sup>, the TSF shall <u>block the usage of the Global PIN</u><sup>60</sup>.

# FPR\_UNO.1/GP-CVM Unobservability

**FPR\_UNO.1.1/GP-CVM** The TSF shall ensure that <u>all users and subjects</u><sup>61</sup> are unable to observe the operation comparison on Global PIN by <u>S.OPEN</u><sup>62</sup>.

<sup>&</sup>lt;sup>56</sup> [selection: change\_default, query, modify, delete, [assignment: other operations]]

<sup>&</sup>lt;sup>57</sup> [assignment: list of management functions to be provided by the TSF]

<sup>&</sup>lt;sup>58</sup> [selection: [assignment: positive integer number], an administrator configurable positive integer within [assignment: range of acceptable values]]

<sup>&</sup>lt;sup>59</sup> [selection: met, surpassed]

<sup>60 [</sup>assignment: list of actions]

<sup>&</sup>lt;sup>61</sup> [assignment: list of users and/or subjects]

<sup>62 [</sup>assignment: list of protected users and/or subjects]

Package 'Delegated Management (DM)' - Security Functional Requirements

#### FCO\_NRR.1/GP-RECEIPT Selective proof of receipt

**FCO\_NRR.1.1/GP-RECEIPT** The TSF shall be able to generate evidence of receipt for received card management operation requests at the request of the originator.

**FCO\_NRR.1.2/GP-RECEIPT** The TSF shall be able to relate the **Confirmation Data** of the recipient of the information, and the parameters of **the card management operation request** of the information to which the evidence applies.

**FCO\_NRR.1.3/GP-RECEIPT** The TSF shall provide a capability to verify the evidence of receipt of information to **recipient** given **none**.

Application Note:

- The confirmation data are described in [GPCS] section 11.1.6.
- The parameters of the card management operation request are described in [GPCS] section C.5.

FCO\_NRO.2/GP-TOKEN Enforced proof of origin

**FCO\_NRO.2.1/GP-TOKEN** The TSF shall enforce the generation of evidence of origin for transmitted <u>'ELF with Token Verification', as mentioned in the refinement below</u><sup>63</sup> at all times.

Refinement: The TSF shall be able to generate an evidence of origin at all times for 'ELF with Token Verification' received from the off-card entity (originator of transmitted data) that communicates with the card.

**FCO\_NRO.2.2/GP-TOKEN** The TSF shall be able to relate the <u>token present in the card</u> <u>management operation request, as mentioned in the refinement below</u><sup>64</sup> of the originator of the information, and the <u>'ELF with Token Verification', as mentioned in the refinement below</u><sup>65</sup> of the information to which the evidence applies.

Refinement: the TSF shall be able to load 'ELF with Token Verification' to the card with associated security attributes (token present in the card management operation request) such that the authenticity of transmitted data can be verified.

**FCO\_NRO.2.3/GP-TOKEN** The TSF shall provide a capability to verify the evidence of origin of information to the off-card entity (recipient of the evidence of origin) requesting that verification given at the time the ELF with Token is received.

Application Note: the parameters of the card management operation request are described in [GPCS] section C.4.

#### FCS\_COP.1/GP-TOKEN Cryptographic operation

**FCS\_COP.1.1/GP-TOKEN** The TSF shall perform the verification of the Token signature attached to card management commands in accordance with a specified cryptographic algorithm

<sup>&</sup>lt;sup>63</sup> [assignment: list of information types]

<sup>&</sup>lt;sup>64</sup> [assignment: list of attributes]

<sup>&</sup>lt;sup>65</sup> [assignment: list of information fields]

<u>as mentioned in table 16</u><sup>66</sup> and cryptographic key sizes <u>as mentioned in table 16</u><sup>67</sup> that meet the following: <u>standards mentioned in table 16</u><sup>68</sup>.

Algorithm	Key sizes	Recommended Standards
TDES	112 bits	[GPCS] section B.1.2.2, Annex C.4 'Tokens'
AES	128, 192, or 256 bits	[GPCS] section B.2.2, Annex C.4 'Tokens'
RSA	1024 or 2048 bits	[GPCS] section B.3.1.1 or B3.2.1, Annex C.4 'Tokens'
ECC	256, 384, or 512 bits	[GPCS] section B.4.3, Annex C.4 'Tokens'

# Table 16: Algorithms Used to Verify the Token Signature

# FCS\_COP.1/GP-RECEIPT Cryptographic operation

**FCS\_COP.1.1/GP-RECEIPT** The TSF shall perform the generation of the Receipt signature attached to responses to card management commands in accordance with a specified cryptographic algorithm <u>as mentioned in table 17</u><sup>69</sup> and cryptographic key sizes <u>as mentioned in table 17</u><sup>70</sup> that meet the following: <u>standards mentioned in table 17</u><sup>71</sup>.

Algorithm	Key sizes	Recommended Standards
TDES	112 bits	[GPCS] section B.1.2.2, Annex C.5 'Receipts'
AES	128, 192, or 256 bits	[GPCS] section B.2.2, Annex C.5 'Receipts'
RSA	1024 or 2048 bits	[GPCS] section B.3.1.1 or B3.2.1, Annex C.5 'Receipts'
ECC	256, 384, or 512 bits	[GPCS] section B.4.3, Annex C.5 'Receipts'

# Table 17: Algorithms Used to Generate the Receipt Signature

Packages 'DAP Verification' & 'Mandated DAP Verification' - Security Functional Requirements

FCS\_COP.1/GP-DAP\_SHA Cryptographic operation

FCS\_COP.1.1/GP-DAP\_SHA The TSF shall perform computation of a hash value for DAP Verification in accordance with a specified cryptographic algorithm <u>SHA-1, SHA-256, SHA-384, or</u> <u>SHA-512</u><sup>72</sup> and cryptographic key sizes <u>SHA-1, SHA-256, SHA-384, or SHA-512 hash lengths</u><sup>73</sup> that meet the following: [NIST 800 57]<sup>74</sup>.

Application Note: refer to the description in [GPCS] section C.3 for more details.

<sup>&</sup>lt;sup>66</sup> [assignment: cryptographic algorithm]

<sup>&</sup>lt;sup>67</sup> [assignment: cryptographic key sizes]

<sup>&</sup>lt;sup>68</sup> [assignment: list of standards]

<sup>&</sup>lt;sup>69</sup> [assignment: cryptographic algorithm]

<sup>&</sup>lt;sup>70</sup> [assignment: cryptographic key sizes]

<sup>&</sup>lt;sup>71</sup> [assignment: list of standards]

<sup>&</sup>lt;sup>72</sup> [assignment: cryptographic algorithm]

<sup>&</sup>lt;sup>73</sup> [assignment: cryptographic key sizes]

<sup>&</sup>lt;sup>74</sup> [assignment: list of standards]

# FCS\_COP.1/GP-DAP\_VER Cryptographic operation

**FCS\_COP.1.1/GP-DAP\_VER** The TSF shall perform **verification of the DAP signature attached to Load Files** in accordance with a specified cryptographic algorithm <u>as mentioned in table 18</u><sup>75</sup> and cryptographic key sizes <u>as mentioned in table 18</u><sup>76</sup> that meet the following: <u>standards mentioned in table 18</u><sup>77</sup>.

Algorithm	Key sizes	Recommended Standards
TDES	112 bits	[ISO 9797-1]
AES	128, 192, or 256 bits	[NIST 800-38B]
RSA	1024 or 2048 bits	[PKCS#1]
ECC	256, 384, or 512 bits	[ANSI X9.62]

# Table 18: Algorithms Used to Verify the DAP Signature

Application Note: refer to the description in [GPCS] section C.3 for more details.

# FCO\_NRO.2/GP-DAP Enforced proof of origin

**FCO\_NRO.2.1/GP-DAP** The TSF shall enforce the generation of evidence of origin for transmitted <u>'ELF with DAP', as mentioned in the refinement below</u><sup>78</sup> at all times.

Refinement: the TSF shall be able to generate an evidence of origin at all times for 'ELF with DAP' received from the off-card entity (originator of transmitted data) that communicates with the card.

**FCO\_NRO.2.2/GP-DAP** The TSF shall be able to relate the <u>Load File Data Block Signature</u>, <u>as mentioned in the refinement below</u><sup>79</sup> of the originator of the information, and the <u>'ELF with</u> <u>DAP'</u>, <u>as mentioned in the refinement below</u><sup>80</sup> of the information to which the evidence applies.

Refinement: the TSF shall be able to load 'ELF with DAP' to the card with associated security attributes (Load File Data Block Signature) such that the integrity and authenticity of transmitted data can be verified.

FCO\_NRO.2.3/GP-DAP The TSF shall provide a capability to verify the evidence of origin of information to the off-card entity (recipient of the evidence of origin) who requested that verification given at the time the ELF with DAP is received.

Application Note: this SFR addresses the DAP verification as defined in [GPCS] sections 9.2.1, 11.6.2.3, and C.3.

<sup>&</sup>lt;sup>75</sup> [assignment: cryptographic algorithm]

<sup>&</sup>lt;sup>76</sup> [assignment: cryptographic key sizes]

<sup>&</sup>lt;sup>77</sup> [assignment: list of standards]

<sup>78 [</sup>assignment: list of information types]

<sup>&</sup>lt;sup>79</sup> [assignment: list of attributes]

<sup>&</sup>lt;sup>80</sup> [assignment: list of information fields]

PP-Module Amendment A: 'Confidential Card Content Management (CCCM)' - Security Functional Requirements

### FCS\_CKM.1/GP-CCCM Cryptographic key generation

**FCS\_CKM.1.1/GP-CCCM** The TSF shall generate cryptographic keys in accordance with a specified cryptographic key generation algorithm <u>TDES or AES<sup>81</sup></u> and specified cryptographic key sizes <u>112 bits for TDES, 128 or 256 bits for AES<sup>82</sup></u> that meet the following: <u>[Amd A]<sup>83</sup></u>.

Application Note: this SFR addresses the on-card generation of RGK under the Pull Mode (see [Amd A] section 3.2.1). This key is used on-card and off-card to derive the three APSD Secure Channel keys.

### FCS\_COP.1/GP-CCCM Cryptographic operation

**FCS\_COP.1.1/GP-CCCM** The TSF shall perform <u>the cryptographic operations listed in table</u> <u>19</u><sup>84</sup> in accordance with a specified cryptographic algorithm <u>as mentioned in table 19</u><sup>85</sup> and cryptographic key sizes <u>as mentioned in table 19</u><sup>86</sup> that meet the following: <u>standards mentioned in</u> <u>table 19</u><sup>87</sup>.

Personalisation Models	Operation	Algorithm	Length	Recommended Standards
Pull Model (Asymmetric and Symmetric Key Modes)	Derivation of the three APSD Secure Channel keys (K <sub>ENC</sub> , K <sub>MAC</sub> , and K <sub>DEK</sub> ) from the on-card generated key (RGK)	TDES or AES	112 bits for TDES 128 or 256 bits for AES	[GPCS] section B.1 for TDES [GPCS] section B.2 for AES
Pull Model (Asymmetric Key Mode)	Verification of the AP certificate by the CASD	RSA	1024 to 2048 bits	[GPCS] section B.3
Pull Model (Asymmetric Key Mode)	Encryption of the RGK by the AP Public Key	RSA	1024 to 2048 bits	[GPCS] section B.3
Pull Model (Asymmetric Key Mode)	Signature of the RGS with the CASD Private Key	RSA	1024 to 2048 bits	[GPCS] section B.3
Pull Model (Symmetric Key Mode)	Decryption of the AP Secret Encryption Key using the CASD Symmetric Encryption Key	TDES	112 bits	[GPCS] section B.1

<sup>87</sup> [assignment: list of standards]

<sup>&</sup>lt;sup>81</sup> [assignment: cryptographic key generation algorithm]

<sup>&</sup>lt;sup>82</sup> [assignment: cryptographic key sizes]

<sup>&</sup>lt;sup>83</sup> [assignment: list of standards]

<sup>&</sup>lt;sup>84</sup> [assignment: list of cryptographic operations]

<sup>&</sup>lt;sup>85</sup> [assignment: cryptographic algorithm]

<sup>&</sup>lt;sup>86</sup> [assignment: cryptographic key sizes]

Personalisation Models	Operation	Algorithm	Length	Recommended Standards
Pull Model (Symmetric Key Mode)	Signature Verification of the AP Secret Encryption Key by the CASD Symmetric Signature Key	TDES	112 bits	[GPCS] section B.1
Pull Model (Symmetric Key Mode)	Encryption of the RGK by the AP Secret Encryption Key	TDES	112 bits	[GPCS] section B.1
Pull Model (Symmetric Key Mode)	Signature of the RGK with the CASD Signature Key	TDES	112 bits	[GPCS] section B.1
Push Model with AP certificate	Verification of the AP Certificate by the CASD using its public key	RSA	1024 to 2048 bits	[GPCS] section B.3
Push Model with AP certificate	Signature verification of the APSD keys by the APSD using the public key extracted from the AP certificate	RSA	1024 to 2048 bits	[GPCS] section B.3
Push Model with or without AP certificate	Decryption of the APSD keys using the CASD private key	RSA	1024 to 2048 bits	[GPCS] section B.3
Push Model without AP certificate	Decryption of the APSD keys using the temporary APSD Secure Channel keys	RSA	1024 to 2048 bits	[GPCS] section B.3
Push Model without AP certificate	Signature verification of the APSD keys by the temporary APSD Secure Channel keys	RSA	1024 to 2048 bits	[GPCS] section B.3
Key agreement Model	Key Agreement (Cofactor) One-Pass Diffie-Hellman, C(1e, 1s, ECC CDH) scheme	ECC	256, 384, 512, or 521 bits	NIST 800 56A and [GPCS] section B.4
Key agreement Model	Signature generation of the CASD certificate	ECDSA	256, 384, 512, or 521 bits	[GPCS] section B.4
All	Signature by the CASD of the client Application payload	ECDSA	256, 384, 512, or 521 bits	RFC 5758

Table 19: Cryptographic Operations Involved in Implementation of Personalization Models

Application Note: the personalization models may all be enabled concurrently, except for the symmetric and asymmetric variants of the Pull Mode which are mutually exclusive.

### FDP\_IFC.2/GP-CCCM

#### **Complete information flow control**

FDP\_IFC.2.1/GP-CCCMThe TSF shall enforce the Confidential Personalization of SecureChannel Keys information flow control SFP on:

- Subjects: S.SD, S.CAD, S.OPEN, Application
- Information: GlobalPlatform APDU commands STORE DATA and PUT KEY, GlobalPlatform APIs for Confidential Personalization (Personalization and Authority interfaces)

and all operations that cause that information to flow to and from subjects covered by the SFP.

**FDP\_IFC.2.2/GP-CCCM** The TSF shall ensure that all operations that cause any information in the TOE to flow to and from any subject in the TOE are covered by an information flow control SFP.

Application Note:

- Scenario #4 (Key Agreement Model without Secure Channel) is not supported by the TOE. Therefore, the APDU command 'INITIALIZE SECURITY' has been removed from the assignment made in [PP-GP].
- PUT KEY and STORE DATA commands are described in [GPCS] sections 11.8 and 11.11 respectively.
- APIs for confidential personalization are described in [Amd A] section 4.
- The subject S.SD can be the ISD, an APSD, or the CASD.

#### FDP\_IFF.1/GP-CCCM

# Complete information flow control

**FDP\_IFF.1.1/GP-CCCM** The TSF shall enforce the **Confidential Personalization of Secure Channel Keys information flow control SFP** based on the following types of subject and information security attributes:

- Security Attributes: Status of CASD (installed, personalized, associated with ISD)
- <u>none</u><sup>88</sup>

**FDP\_IFF.1.2/GP-CCCM** The TSF shall permit an information flow between a controlled subject and controlled information via a controlled operation if the following rules hold:

- There is a single instance of CASD that is installed, personalised, and associated with ISD.
- The confidential personalisation of APSD is performed using one of the scenarios #1, #2A, #2B, #3, as defined in [Amd A].
- The confidential personalisation of APSD is performed by using the CASD cryptographic functions.
- <u>none</u><sup>89</sup>

**FDP\_IFF.1.3/GP-CCCM** The TSF shall enforce the <u>none</u><sup>90</sup>.

**FDP\_IFF.1.4/GP-CCCM** The TSF shall explicitly authorize an information flow based on the following rules: <u>none<sup>91</sup></u>.

<sup>&</sup>lt;sup>88</sup> [assignment: list of subjects and information controlled under the indicated SFP, and for each, the security attributes]

<sup>&</sup>lt;sup>89</sup> [assignment: for each operation, the security attribute-based relationship that must hold between subject and information security attributes]

<sup>&</sup>lt;sup>90</sup> [assignment: additional information flow control SFP rules]

<sup>&</sup>lt;sup>91</sup> [assignment: rules, based on security attributes, that explicitly authorize information flows]

**FDP\_IFF.1.5/GP-CCCM** The TSF shall explicitly deny an information flow based on the following rules:

- S.SD fails to unwrap STORE DATA, or PUT KEY.
- S.SD fails to verify the security level applied to protect APDU commands.
- S.SD fails to set the security level (integrity and/or confidentiality), to apply to the next incoming command and/or next outgoing response.
- CASD is not installed.
- CASD is not personalized to enable the personalization of APSD.
- CASD is not associated with the ISD.
- <u>none<sup>92</sup></u>

Application Note: Personalization Models and scenarios are described in [Amd A] section 3.2.

- For the Pull Model (Scenario #1), see [Amd A] section 3.2.1.
- For the Push Model (Scenario #2), see [Amd A] section 3.2.2.
- For the Key Agreement Model (Scenario #3), see [Amd A] section 3.2.3.
- Scenario #4 (Key Agreement Model without Secure Channel) is not supported by the TOE. Therefore, references to this scenario have been removed from the assignments made in [PP-GP].

# FMT\_MSA.1/GP-CCCM Management of security attributes

**FMT\_MSA.1.1/GP-CCCM** The TSF shall enforce the **Confidential Personalization of Secure Channel Keys information flow control SFP** to restrict the ability to <u>modify and query during</u> <u>personalization (phase 6), only query during end-usage (phase 7)</u><sup>93</sup> the security attributes defined in FDP\_IFF.1.1/GP-CCCM to the <u>S.OPEN</u><sup>94</sup>.

#### FMT\_MSA.3/GP-CCCM

Security attribute initialization

**FMT\_MSA.3.1/GP-CCCM** The TSF shall enforce the **Confidential Personalization of Secure Channel Keys information flow control SFP** to provide **restrictive** default values for security attributes that are used to enforce the SFP.

**FMT\_MSA.3.2/GP-CCCM** The TSF shall allow the <u>none<sup>95</sup></u> to specify alternative initial values to override the default values when an object or information is created.

# FTP\_ITC.1/GP-CCCM Inter-TSF trusted channel

**FTP\_ITC.1.1/GP-CCCM** The TSF shall provide a communication channel between itself and another trusted IT product that is logically distinct from other communication channels and provides assured identification of its end points and protection of the channel data from modification or disclosure.

**FTP\_ITC.1.2/GP-CCCM** The TSF shall permit **another trusted IT product** to initiate communication via the trusted channel.

**FTP\_ITC.1.3/GP-CCCM** The TSF shall initiate communication via the trusted channel for:

- Confidential personalization of Secure Channel Keys (setup of initial keys and update of existing keys) as defined in [Amd A]

<sup>&</sup>lt;sup>92</sup> [assignment: rules, based on security attributes, that explicitly deny information flows]

<sup>&</sup>lt;sup>93</sup> [selection: change\_default, query, modify, delete, [assignment: other operations]]

<sup>&</sup>lt;sup>94</sup> [assignment: the authorized identified roles]

<sup>&</sup>lt;sup>95</sup> [assignment: the authorized identified roles]

- Secure personalization of APSD by the CA through the CASD as defined in [Amd A]
- Confidential loading of applications by an AP as defined in [Amd A]
- <u>none</u><sup>96</sup>

Application note: Confidential personalization of Secure Channel Keys (setup of initial keys and update of existing keys) is defined in [Amd A] section 3.2 and [GPCS] sections 11.8 and 11.11.

PP-Module 'Amendment H: Executable Load File Upgrade (ELFU)' - Security Functional Requirements

# FDP\_ACC.1/GP-ELFU Subset access control

**FDP\_ACC.1.1/GP-ELFU** The TSF shall enforce the **ELF Upgrade Access Control Policy** on **the following list of subjects, objects and operations**:

- Subjects: S.OPEN, ELF Provider, S.SD
- Objects: Application instance data, ELF, ELF Registry data, ELF session data
- Operation controlled by the policy: APDUs 'MANAGE ELF UPGRADE', INSTALL [for load] and LOAD, and Upgrade API methods.

Application Note:

- The APDU 'MANAGE ELF UPGRADE' is defined in [Amd H] section 4.1.
- The INSTALL [for load], LOAD commands, and Upgrade API methods are defined in [Amd H] Annex A.

# FDP\_ACF.1/GP-ELFU Security attribute based access control

FDP\_ACF.1.1/GP-ELFU The TSF shall enforce the ELF Upgrade Access Control Policy to objects based on the following Security Attributes: AIDs, ELF session status, ELF versions (old or new).

**FDP\_ACF.1.2/GP-ELFU** The TSF shall enforce the following rules to determine if an operation among controlled subjects and controlled objects is allowed:

- Only a single ELF Upgrade Session is processed at a time. No new ELF Upgrade Session may be started until the previous one (if any) has been completed or aborted.
- The MANAGE ELF UPGRADE [start] command is rejected with an error and the ELF Upgrade Process is aborted if any of the conditions defined in [Amd H] are satisfied.
- S.OPEN allows an ELF upgrade session to be initiated if no other ELF upgrade session is running.
- <u>S.OPEN allows an ELF upgrade session to be initiated if processing S.SD has</u> <u>authorized management privilege or delegate management privilege<sup>97</sup></u>

**FDP\_ACF.1.3/GP-ELFU** The TSF shall explicitly authorize access of subjects to objects based on the following additional rules: <u>none</u><sup>98</sup>.

**FDP\_ACF.1.4/GP-ELFU** The TSF shall explicitly deny access of subjects to objects based on the following additional rules: <u>none</u><sup>99</sup>.

<sup>&</sup>lt;sup>96</sup> [assignment: list of functions for which a trusted channel is required]

<sup>&</sup>lt;sup>97</sup> [assignment: rules governing access among controlled subjects and controlled objects using controlled operations on controlled objects]

<sup>&</sup>lt;sup>98</sup> [assignment: rules, based on security attributes, that explicitly authorize access of subjects to objects]

Application Note:

- AIDs, ELF session status are given in [Amd H] Table 4-8.
- Rules to be applied when starting the Upgrade session are described in [Amd H] section 3.2.1.
- Rules to be applied during the Saving phase are described in [Amd H] section 3.2.2.
- Rules to be applied during the Loading phase are described in [Amd H] section 3.2.3.
- Rules to be applied during the Restore phase are described in [Amd H] section 3.2.4.
- Card Content Management Operations described in [Amd H] section 3.4 shall always be rejected during an ELF Upgrade Session.

# FDP\_ROL.1/GP-ELFU Basic rollback

**FDP\_ROL.1.1/GP-ELFU** The TSF shall enforce **ELF Upgrade Access Control Policy** to permit the rollback of the **deletion** on the **Application instances and ELF(s)**.

FDP\_ROL.1.2/GP-ELFUThe TSF shall permit operations to be rolled back within the boundarylimit:

- If the deletion of the application instances and ELF(s) (atomic and irreversible operation) was started and then interrupted and/or disturbed by for example unexpected power-down, it shall automatically restart and complete at next power-up.
- If the interruption occurred during the Deletion Sequence and the latter did not complete automatically (i.e. the irreversible deletion operation did not start already), the Deletion Sequence shall restart.

# FMT\_MSA.1/GP-ELFU Management of security attributes

**FMT\_MSA.1.1/GP-ELFU** The TSF shall enforce the **ELF Upgrade Access Control Policy** to restrict the ability to **set and maintain** the security attributes **defined in FDP\_ACF.1.1/GP-ELFU** to the **S.OPEN**.

# FMT\_MSA.3/GP-ELFU Security attribute initialization

**FMT\_MSA.3.1/GP-ELFU** The TSF shall enforce the **ELF Upgrade Access Control Policy** to provide **restrictive** default values for security attributes that are used to enforce the SFP.

**FMT\_MSA.3.2/GP-ELFU** The TSF shall allow the **S.OPEN** to specify alternative initial values to override the default values when an object or information is created.

# FMT\_SMF.1/GP-ELFU Specification of Management Functions

**FMT\_SMF.1.1/GP-ELFU** The TSF shall be capable of performing the following management functions:

- The Saving, Loading, Restore phases of the Executable Load File Process

- Management of the ELF upgrade session status
- Card management during the ELF upgrade session
- <u>None</u><sup>100</sup>

<sup>99</sup> [assignment: rules, based on security attributes, that explicitly deny access of subjects to objects]
 <sup>100</sup> [assignment: list of management functions to be provided by the TSF]

### FPT\_FLS.1/GP-ELFU

#### Failure with preservation of secure state

**FPT\_FLS.1.1/GP-ELFU** The TSF shall preserve a secure state when the following types of failures occur:

- The required minimum amount of memory is not available at the time the command MANAGE ELF UPGRADE is received,
- A fatal error occurs using the new ELF version during the Restore Phase
- The ELF Upgrade Recovery Procedure fails,
- The installation of an Application instance fails,
- An interruption occurred during the Installation, Saving, Restore, or Consolidation Sequences,
- <u>none<sup>101</sup>.</u>

**PP-Module 'OS Update' - Security Functional Requirements** 

### FDP\_ACC.1/OS-UPDATE Subset access control

**FDP\_ACC.1.1/OS-UPDATE** The TSF shall enforce the **OS Update Access Control Policy** on **the following list of subjects, objects, and operations**:

- Subjects: S.OS-DEVELOPER is the representative of the OS Developer within the TOE, being responsible for signature verification and decryption of the additional code, before Loading, Installation and Activation are authorized.
- Objects: additional code and associated cryptographic signature
- Operations: loading, installation, and activation of additional code

FDP\_ACF.1.1/OS-UPDATE Security attribute based access control

**FDP\_ACF.1.1/OS-UPDATE** The TSF shall enforce the **OS Update Access Control Policy** to objects based on the following Security Attributes:

- The additional code cryptographic signature verification status
- The Identification Data verification status (between the Initial TOE and the additional code)

**FDP\_ACF.1.2/OS-UPDATE** The TSF shall enforce the following rules to determine if an operation among controlled subjects and controlled objects is allowed:

- The verification of the additional code cryptographic signature (using D.OS-UPDATE\_SGNVER-KEY) by S.OS-DEVELOPER is successful.
- The decryption of the additional code prior installation (using D.OS-UPDATE\_DEC-KEY) by S.OS-DEVELOPER is successful.
- The comparison between the identification data of both the Initial TOE and the additional code demonstrates that the OS Update operation can be performed.
- <u>none</u><sup>102</sup>

**FDP\_ACF.1.3/OS-UPDATE** The TSF shall explicitly authorize access of subjects to objects based on the following additional rules: <u>none</u><sup>103</sup>.

<sup>&</sup>lt;sup>101</sup> [assignment: list of types of failures in the TSF]

<sup>&</sup>lt;sup>102</sup> [assignment: rules governing access among controlled subjects and controlled objects using controlled operations on controlled objects]

<sup>&</sup>lt;sup>103</sup> [assignment: rules, based on security attributes, that explicitly authorize access of subjects to objects]

**FDP\_ACF.1.4/OS-UPDATE** The TSF shall explicitly deny access of subjects to objects based on the following additional rules: <u>none</u><sup>104</sup>.

Application Note:

- Identification data verification is necessary to ensure that the received additional code is actually targeting the TOE and that its version is compatible with the TOE version.
- Confidentiality protection must be enforced when the additional code is transmitted to the TOE for loading (See OE.OS-UPDATE-ENCRYPTION). Confidentiality protection is achieved through direct encryption of the additional code.

FMT\_MSA.3/OS-UPDATE Security attribute initialization

**FMT\_MSA.3.1/OS-UPDATE** The TSF shall enforce the **OS Update Access Control Policy** to provide **restrictive** default values for security attributes that are used to enforce the SFP.

**FMT\_MSA.3.2/OS-UPDATE** The TSF shall allow the **OS Developer** to specify alternative initial values to override the default values when an object or information is created.

Application Note: the additional code signature verification status must be set to "Fail" by default. This prevents installation of any additional code until the additional code signature is successfully verified by the TOE.

FMT\_SMR.1/OS-UPDATE Security roles

**FMT\_SMR.1.1/OS-UPDATE** The TSF shall maintain the roles **OS Developer, Issuer**.

**FMT\_SMR.1.2/OS-UPDATE** The TSF shall be able to associate users with roles.

FMT\_SMF.1/OS-UPDATE Specification of Management Functions

**FMT\_SMF.1.1/OS-UPDATE** The TSF shall be capable of performing the following management functions: **activation of additional code**.

Application Note: once verified and installed, additional code needs to be activated to become effective.

# FIA\_ATD.1/OS-UPDATE User attribute definition

**FIA\_ATD.1.1/OS-UPDATE** The TSF shall maintain the following list of security attributes belonging to individual users: **additional code ID for each activated additional code**.

Refinement: "Individual users" stands for additional code.

# FTP\_TRP.1/OS-UPDATE Trusted Path

**FTP\_TRP.1.1/OS-UPDATE** The TSF shall provide a communication path between itself and **remote** that is logically distinct from other communication paths and provides assured identification of its end points and protection of the communicated data from <u>none</u><sup>105</sup>.

 <sup>&</sup>lt;sup>104</sup> [assignment: rules, based on security attributes, that explicitly deny access of subjects to objects]
 <sup>105</sup> [selection: disclosure, none]

**FTP\_TRP.1.2/OS-UPDATE** The TSF shall permit **remote users** to initiate communication via the trusted path.

**FTP\_TRP.1.3/OS-UPDATE** The TSF shall require the use of the trusted path for **the transfer of the additional code to the TOE**.

Application Note: during the transmission of the additional code to the TOE for loading, the confidentiality is ensured through direct encryption of the additional code, hence the 'none' selection in FTP\_TRP.1.1/OS-UPDATE.

#### FCS\_COP.1/OS-UPDATE-DEC Cryptographic operation

FCS\_COP.1.1/OS-UPDATE-DECThe TSF shall perform Decryption of the additional codeprior installation in accordance with a specified cryptographic algorithm AES in CBC mode with null $IV^{106}$  and cryptographic key sizes 128 bits 107 that meet the following: FIPS 197 108.

### FCS\_COP.1/OS-UPDATE-VER Cryptographic operation

**FCS\_COP.1.1/OS-UPDATE-VER** The TSF shall perform **digital signature verification of the additional code to be loaded** in accordance with a specified cryptographic algorithm <u>AES-CMAC<sup>109</sup></u> and cryptographic key sizes <u>128 bits<sup>110</sup></u> that meet the following: <u>FIPS 197 and SP800-38B<sup>111</sup></u>.

FPT\_FLS.1/OS-UPDATE Failure with preservation of secure state

**FPT\_FLS.1.1/OS-UPDATE** The TSF shall preserve a secure state when the following types of failures occur: **interruption or incident which prevents the forming of the Updated TOE**.

Application Note:

- The OS Update operation must either be successful or fail securely. There are 3 steps in an OS Update operation:
  - step 1: loading
  - step 2: activation
  - step 3: update of TOE identification data

Steps 2 and 3 are performed atomically, so that the TOE active code and identification data always remain consistent.

- If a failure (interruption or incident) occurs during step 1 (loading), then the TOE remains in its initial state (no update, neither of code nor of the TOE identification data).
- If a failure (interruption or incident) occurs during the atomic sequence step 2 / step 3 (activation / update of TOE identification data), then the enforced behavior depends on the nature of the update:
  - For java code updates, the TOE remains in its initial state and the OS Update operation is aborted.
  - For native code updates, the TOE does some retries to complete the atomic sequence step 2 / step 3 (activation / update of TOE identification data) until it is successful.
  - In any case, only two possible secure states are possible at any given time:

<sup>&</sup>lt;sup>106</sup> [assignment: cryptographic algorithm]

<sup>&</sup>lt;sup>107</sup> [assignment: cryptographic key sizes]

<sup>&</sup>lt;sup>108</sup> [assignment: list of standards]

<sup>&</sup>lt;sup>109</sup> [assignment: cryptographic algorithm]

<sup>&</sup>lt;sup>110</sup> [assignment: cryptographic key sizes]

<sup>&</sup>lt;sup>111</sup> [assignment: list of standards]

- Either activation is not done and the TOE identification data is not updated (i.e. initial state)
- Or the atomic sequence completes successfully, i.e. the OS update is activated and the TOE identification data is updated accordingly.

# 9.1.3. [PP-JCS] Protection Profile

This section states the security functional requirements for the Java Card System - Open configuration. For readability, requirements are arranged into groups. All the groups defined in the table below come from [PP-JCS].

Group	Name	Description
CoreG_LC	Core with Logical Channels	The CoreG_LC contains the requirements concerning the runtime environment of the Java Card System implementing logical channels. This includes the firewall policy and the requirements related to the Java Card API. Logical channels are a Java Card specification version 2.2 feature.
ADELG	Applet deletion	The ADELG contains the security requirements for erasing installed applets from the card, a feature introduced in Java Card specification version 2.2.
ODELG	Object deletion	The ODELG contains the security requirements for the object deletion capability. This provides a safe memory recovering mechanism. This is a Java Card specification version 2.2 feature.

Subjects are active components of the TOE that (essentially) act on the behalf of users. The users of the TOE include people or institutions (like the applet developer, the card issuer, the verification authority), hardware (like the CAD where the card is inserted or the PCD) and software components (like the application packages installed on the card). Some of the users may just be aliases for other users. For instance, the verification authority in charge of the bytecode verification of the applications may be just an alias for the card issuer.

Subjects (prefixed with an "S") are described in the following table:

Subject	Description
S.ADEL	The applet deletion manager which also acts on behalf of the card issuer. It may be an applet ([JCRE305], §11), but its role asks anyway for a specific treatment from the security viewpoint.
S.APPLET	Any applet instance.
S.BCV	The bytecode verifier (BCV), which acts on behalf of the verification authority who is in charge of the bytecode verification of the CAP files.
S.CAD	The CAD represents off-card entity that communicates with the S.INSTALLER. If the TOE provides JCRMI functionality, CAD can request RMI services by issuing commands to the card.
S.INSTALLER	The installer is the on-card entity which acts on behalf of the card issuer. This subject is involved in the loading of CAP files and installation of applets.
S.JCRE	The runtime environment under which Java programs in a smart card are executed.
S.JCVM	The bytecode interpreter that enforces the firewall at runtime.
S.LOCAL	Operand stack of a JCVM frame, or local variable of a JCVM frame containing an object or an array of references.
S.MEMBER	Any object's field, static field or array position.
S.CAP_FILE	A CAP file may contain multiple Java language packages. A package is a namespace within the Java programming language that may contain classes and interfaces. A CAP file may contain packages that define either user library, or one or several applets. A COMPACT CAP file as specified in Java Card Specifications version 3.1 or CAP files compliant to previous versions of Java Card Specification, MUST contain only a single package representing a library or one or more applets.

Objects (prefixed with an "O") are described in the following table:

Object	Description
O.APPLET	Any installed applet, its code and data.
O.CODE_CAP_FILE	The code of a CAP file, including all linking information. On the Java Card platform, a CAP file is the installation unit.
O.JAVAOBJECT	Java class instance or array. It should be noticed that KEYS, PIN, arrays and applet instances are specific objects in the Java programming language.

Information (prefixed with an "I") is described in the following table:

Information	Description
I.APDU	Any APDU sent to or from the card through the communication channel.
I.DATA	JCVM Reference Data: objectref addresses of APDU buffer, JCRE-owned instances of APDU class and byte array for install method.

Security attributes linked to these subjects, objects and information are described in the following table with their values:

Security attribute	Description / Value
Active Applets	The set of the active applets' AIDs. An active applet is an applet that is selected on
Active Applets	at least one of the logical channels.
Applet Selection Status	"Selected" or "Deselected".
Applet's version number	The version number of an applet indicated in the export file.
CAP File AID	The AID of a CAP file.
Context	CAP file AID or "Java Card RE".
Currently Active Context	CAP file AID or "Java Card RE".
Dependent peekege AID	Allows the retrieval of the package AID and Applet's version number ([JCVM305],
Dependent package AID	§4.5.2).
LC Selection Status	Multiselectable, Non-multiselectable or "None".
LifeTime	CLEAR_ON_DESELECT or PERSISTENT (*).
	The Owner of an object is either the applet instance that created the object or the
Owner	CAP file (library) where it has been defined (these latter objects can only be arrays
Owner	that initialize static fields of the CAP file). The owner of a remote object is the applet
	instance that created the object.
Package AID	The AID of each package indicated in the export file.
Registered Applets	The set of AID of the applet instances registered on the card.
Resident CAP files	The set of AIDs of the CAP files already loaded on the card.
Resident packages	The set of AIDs of the packages already loaded on the card.
Selected Applet Context	CAP file AID or "None".
Sharing	Standard, SIO, Array View, Java Card RE entry point or global array.
Static References	Static fields of a CAP file may contain references to objects. The Static References
	attribute records those references.

(\*) Transient objects of type CLEAR\_ON\_RESET behave like persistent objects in that they can be accessed only when the Currently Active Context is the object's context.

Operations (prefixed with "OP") are described in the following table. Each operation has parameters given between brackets, among which there is the "accessed object", the first one, when applicable. Parameters may be seen as security attributes that are under the control of the subject performing the operation.

Operation	Description
OP.ARRAY_ACCESS (O.JAVAOBJECT, field)	Read/Write an array component.
OP.ARRAY_LENGTH (O.JAVAOBJECT, field)	Get length of an array component.
OP.ARRAY_T_ALOAD(O.JAVAOB JECT, field)	Read from an array component.
OP.ARRAY_T_ASTORE(O.JAVAO BJECT, field)	Write to an array component.
OP.ARRAY_AASTORE(O.JAVAOB JECT, field)	Store into reference array component.
OP.CREATE(Sharing, LifeTime) (*)	Creation of an object (new, makeTransient or createArrayView call).
OP.DELETE_APPLET(O.APPLET,. )	Delete an installed applet and its objects, either logically or physically.
OP.DELETE_CAP_FILE(O.CODE_ CAP_FILE,)	Delete a CAP file, either logically or physically.
OP.DELETE_CAP_FILE_APPLET( O.CODE_CAP_FILE,)	Delete a CAP file and its installed applets, either logically or physically.
OP.INSTANCE_FIELD(O.JAVAOB	Read/Write a field of an instance of a class in the Java programming

JECT, field)	language.
OP.INVK_VIRTUAL(O.JAVAOBJE CT, method, arg1,)	Invoke a virtual method (either on a class instance or an array object).
OP.INVK_INTERFACE(O.JAVAOB JECT, method, arg1,)	Invoke an interface method.
OP.JAVA()	Any access in the sense of [JCRE305], §6.2.8. It stands for one of the operations OP.ARRAY_ACCESS, OP.INSTANCE_FIELD, OP.INVK_VIRTUAL, OP.INVK_INTERFACE, OP.THROW, OP.TYPE_ACCESS, OP.ARRAY_LENGTH
OP.PUT(S1,S2,I)	Transfer a piece of information I from S1 to S2.
OP.THROW(O.JAVAOBJECT)	Throwing of an object (athrow, see [JCRE305], §6.2.8.7).
OP.TYPE_ACCESS (O.JAVAOBJECT, class)	Invoke checkcast or instance of on an object in order to access to classes (standard or shareable interfaces objects).

(\*) For this operation, there is no accessed object. This rule enforces that shareable transient objects are not allowed. For instance, during the creation of an object, the JavaCardClass attribute's value is chosen by the creator.

### CoreG\_LC Security Functional Requirements

This group is focused on the main security policy of the Java Card System, known as the firewall.

### **Firewall Policy**

FDP\_ACC.2/FIREWALL Complete access control

**FDP\_ACC.2.1/FIREWALL** The TSF shall enforce the **FIREWALL access control SFP** on **S.CAP\_FILE, S.JCRE, S.JCVM, O.JAVAOBJECT** and all operations among subjects and objects covered by the SFP.

Refinement: the operations involved in the policy are: OP.CREATE, OP.INVK\_INTERFACE, OP.INVK\_VIRTUAL, OP.JAVA, OP.THROW, OP.TYPE\_ACCESS, OP.ARRAY\_LENGTH, OP.ARRAY\_T\_ALOAD, OP.ARRAY\_T\_ASTORE, OP.ARRAY\_AASTORE.

**FDP\_ACC.2.2/FIREWALL** The TSF shall ensure that all operations between any subject controlled by the TSF and any object controlled by the TSF are covered by an access control SFP.

Application note: It should be noticed that accessing array's components of a static array, and more generally fields and methods of static objects, is an access to the corresponding O.JAVAOBJECT.

#### FDP\_ACF.1/FIREWALL

Security attribute based access control

**FDP\_ACF.1.1/FIREWALL** The TSF shall enforce the **FIREWALL access control SFP** to objects based on the following:

Subject / Object	Security attributes
S.CAP_FILE	LC Selection Status
S.JCVM	Active Applets, Currently Active Context
S.JCRE	Selected Applet Context
O.JAVAOBJECT	Sharing, Context, LifeTime

**FDP\_ACF.1.2/FIREWALL** The TSF shall enforce the following rules to determine if an operation among controlled subjects and controlled objects is allowed:

- R.JAVA.1 ([JCRE305], §6.2.8): S.CAP\_FILE may freely perform OP.INVK\_VIRTUAL, OP.INVK\_INTERFACE, OP.THROW or OP.TYPE\_ACCESS upon any O.JAVAOBJECT whose Sharing attribute has value "JCRE entry point" or "global array".
- R.JAVA.2 ([JCRE305], §6.2.8): S.CAP\_FILE may freely perform OP.ARRAY\_ACCESS, OP.INSTANCE\_FIELD, OP.INVK\_VIRTUAL, OP.INVK\_INTERFACE or OP.THROW upon

any O.JAVAOBJECT whose Sharing attribute has value "Standard" and whose Lifetime attribute has value "PERSISTENT" only if O.JAVAOBJECT's Context attribute has the same value as the active context.

- R.JAVA.3 ([JCRE305], §6.2.8.10): S.CAP\_FILE may perform OP.TYPE\_ACCESS upon an O.JAVAOBJECT with Context attribute different from the currently active context, whose Sharing attribute has value "SIO" only if O.JAVAOBJECT is being cast into (checkcast) or is being verified as being an instance of (instanceof) an interface that extends the Shareable interface.
- R.JAVA.4 ([JCRE305], §6.2.8.6): S.CAP\_FILE may perform OP.INVK\_INTERFACE upon an O.JAVAOBJECT with Context attribute different from the currently active context, whose Sharing attribute has the value "SIO", and whose Context attribute has the value "CAP File AID ", only if the invoked interface method extends the Shareable interface and one of the following conditions applies:
  - a) The value of the attribute Selection Status of the CAP file whose AID is "CAP File AID" is "Multiselectable",
  - b) The value of the attribute Selection Status of the CAP file whose AID is "CAP File AID " is "Non-multiselectable", and either "CAP File AID" is the value of the currently selected applet or otherwise "CAP File AID" does not occur in the attribute Active Applets.
- R.JAVA.5: S.CAP\_FILE may perform OP.CREATE upon O.JAVAOBJECT only if the value of the Sharing parameter is "Standard" or "SIO".
- R.JAVA.6 ([JCRE305], §6.2.8): S.CAP\_FILE may freely perform OP.ARRAY\_ACCESS or OP.ARRAY\_LENGTH upon any O.JAVAOBJECT whose Sharing attribute has value "global array".

**FDP\_ACF.1.3/FIREWALL** The TSF shall explicitly authorize access of subjects to objects based on the following additional rules:

- 1) The subject S.JCRE can freely perform OP.JAVA(") and OP.CREATE, with the exception given in FDP\_ACF.1.4/FIREWALL, provided it is the Currently Active Context.
- 2) The only means that the subject S.JCVM shall provide for an application to execute native code is the invocation of a Java Card API method (through OP.INVK\_INTERFACE or OP.INVK\_VIRTUAL).

**FDP\_ACF.1.4/FIREWALL** The TSF shall explicitly deny access of subjects to objects based on the following additional rules:

- Any subject with OP.JAVA upon an O.JAVAOBJECT whose LifeTime attribute has value "CLEAR\_ON\_DESELECT" if O.JAVAOBJECT's Context attribute is not the same as the Selected Applet Context.
- Any subject attempting to create an object by the means of OP.CREATE and a "CLEAR\_ON\_DESELECT" LifeTime parameter if the active context is not the same as the Selected Applet Context.
- 3) S.CAP\_FILE performing OP.ARRAY\_AASTORE of the reference of an O.JAVAOBJECT whose sharing attribute has value "global array" or "Temporary".
- 4) S.CAP\_FILE performing OP.PUTFIELD or OP.PUTSTATIC of the reference of an O.JAVAOBJECT whose sharing attribute has value "global array" or "Temporary".
- 5) R.JAVA.7 ([JCRE305], §6.2.8.2): S.CAP\_FILE performing OP.ARRAY\_T\_ASTORE into an array view without ATTR\_WRITABLE\_VIEW access attribute.
- 6) R.JAVA.8 ([JCRE305], §6.2.8.2):S.CAP\_FILE performing OP.ARRAY\_T\_ALOAD into an array view without ATTR\_READABLE\_VIEW access attribute.

Application note, FDP\_ACF.1.4/FIREWALL:

The deletion of applets may render some O.JAVAOBJECT inaccessible, and the Java Card RE may be in charge of this aspect. This can be done, for instance, by ensuring that references to objects belonging to a deleted application are considered as a null reference. Such a mechanism is implementation-dependent.

In the case of an array type, fields are components of the array ([JVM], §2.14, §2.7.7), as well as the length; the only methods of an array object are those inherited from the Object class.

The Sharing attribute defines five categories of objects:

- Standard ones, whose both fields and methods are under the firewall policy,
- Shareable interface Objects (SIO), which provide a secure mechanism for inter-applet communication,
- JCRE entry points (Temporary or Permanent), who have freely accessible methods but protected fields,
- Global arrays, having both unprotected fields (including components; refer to JavaCardClass discussion above) and methods.
- Array Views, having fields/elements access controlled by access control attributes, ATTR\_READABLE\_VIEW and ATTR\_WRITABLE\_VIEW and methods.

When a new object is created, it is associated with the Currently Active Context. But the object is owned by the applet instance within the Currently Active Context when the object is instantiated ([JCRE305], §6.1.3). An object is owned by an applet instance, by the JCRE or by the library where it has been defined (these latter objects can only be arrays that initialize static fields of CAP files).

([JCRE305], Glossary) Selected Applet Context. The Java Card RE keeps track of the currently selected Java Card applet. Upon receiving a SELECT command with this applet's AID, the Java Card RE makes this applet the Selected Applet Context. The Java Card RE sends all APDU commands to the Selected Applet Context.

While the expression "Selected Applet Context" refers to a specific installed applet, the relevant aspect to the policy is the context (CAP file AID) of the selected applet. In this policy, the "Selected Applet Context" is the AID of the selected CAP file.

([JCRE305], §6.1.2.1) At any point in time, there is only one active context within the Java Card VM (this is called the Currently Active Context).

It should be noticed that the invocation of static methods (or access to a static field) is not considered by this policy, as there are no firewall rules. They have no effect on the active context as well and the "acting CAP File" is not the one to which the static method belongs to in this case.

It should be noticed that the Java Card platform, version 2.2.x and version 3.x.x Classic Edition, introduces the possibility for an applet instance to be selected on multiple logical channels at the same time, or accepting other applets belonging to the same CAP file being selected simultaneously. These applets are referred to as multiselectable applets. Applets that belong to a same CAP file are either all multiselectable or not ([JCVM305], §2.2.5). Therefore, the selection mode can be regarded as an attribute of CAP files. No selection mode is defined for a library CAP file.

An applet instance will be considered an active applet instance if it is currently selected in at least one logical channel. An applet instance is the currently selected applet instance only if it is processing the current command. There can only be one currently selected applet instance at a given time. ([JCRE305], §4).

# FDP\_IFC.1/JCVM Subset information flow control

**FDP\_IFC.1.1/JCVM** The TSF shall enforce the **JCVM information flow control SFP** on **S.JCVM**, **S.LOCAL**, **S.MEMBER**, **I.DATA and OP.PUT(S1, S2, I)**.

Application note: it should be noticed that references of temporary Java Card RE entry points, which cannot be stored in class variables, instance variables or array components, are transferred from the internal memory of the Java Card RE (TSF data) to some stack through specific APIs (Java Card RE owned exceptions) or Java Card RE invoked methods (such as the process (APDU apdu)); these are causes of OP.PUT(S1,S2,I) operations as well.

# FDP\_IFF.1/JCVM Simple security attributes

**FDP\_IFF.1.1/JCVM** The TSF shall enforce the **JCVM information flow control SFP** based on the following types of subject and information security attributes:

Subjects	Security attributes
S.JCVM	Currently Active Context

**FDP\_IFF.1.2/JCVM** The TSF shall permit an information flow between a controlled subject and controlled information via a controlled operation if the following rules hold:

- An operation OP.PUT (S1, S.MEMBER, I.DATA) is allowed if and only if the Currently Active Context is "Java Card RE";
- Other OP.PUT operations are allowed regardless of the Currently Active Context's value.

**FDP\_IFF.1.3/JCVM** The TSF shall enforce the **No additional rules**<sup>112</sup>.

**FDP\_IFF.1.4/JCVM** The TSF shall explicitly authorize an information flow based on the following rules: <u>No additional rules<sup>113</sup></u>.

**FDP\_IFF.1.5/JCVM** The TSF shall explicitly deny an information flow based on the following rules: **No additional rules**<sup>114</sup>.

Application note:

The storage of temporary Java Card RE-owned objects references is runtime-enforced ([JCRE305], §6.2.8.1-3).

It should be noticed that this policy essentially applies to the execution of bytecode. Native methods, the Java Card RE itself and possibly some API methods can be granted specific rights or limitations through the FDP\_IFF.1.3/JCVM to FDP\_IFF.1.5/JCVM elements. The way the Java Card virtual machine manages the transfer of values on the stack and local variables (returned values, uncaught exceptions) from and to internal registers is implementation-dependent. For instance, a returned reference, depending on the implementation of the stack frame, may transit through an internal register prior to being pushed on the stack of the invoker. The returned bytecode would cause more than one OP.PUT operation under this scheme.

FDP\_RIP.1/OBJECTS Subset residual information protection

**FDP\_RIP.1.1/OBJECTS** The TSF shall ensure that any previous information content of a resource is made unavailable upon the **allocation of the resource to** the following objects: **class instances and arrays**.

Application note: the semantics of the Java programming language requires for any object field and array position to be initialized with default values when the resource is allocated [JVM], §2.5.1.

# FMT\_MSA.1/JCRE Management of security attributes

**FMT\_MSA.1.1/JCRE** The TSF shall enforce the **FIREWALL access control SFP** to restrict the ability to **modify** the security attributes **Selected Applet Context** to **the Java Card RE**.

Application note: the modification of the Selected Applet Context should be performed in accordance with the rules given in [JCRE305], §4 and [JCVM305], §3.4.

<sup>&</sup>lt;sup>112</sup> [assignment: additional information flow control SFP rules]

<sup>&</sup>lt;sup>113</sup> [assignment: rules, based on security attributes, that explicitly authorize information flows]

<sup>&</sup>lt;sup>114</sup> [assignment: rules, based on security attributes, that explicitly deny information flows]

### FMT\_MSA.1/JCVM Management of security attributes

**FMT\_MSA.1.1/JCVM** The TSF shall enforce the **FIREWALL access control SFP and the JCVM information flow control SFP** to restrict the ability to **modify** the security attributes **Currently Active Context and Active Applets** to **the Java Card VM (S.JCVM)**.

Application note: the modification of the Currently Active Context should be performed in accordance with the rules given in [JCRE305], §4 and [JCVM305], §3.4.

#### FMT\_MSA.2/FIREWALL\_JCVM Secure security attributes

**FMT\_MSA.2.1/FIREWALL\_JCVM** The TSF shall ensure that only secure values are accepted for all the security attributes of subjects and objects defined in the FIREWALL access control SFP and the JCVM information flow control SFP.

Application note: the following rules are given as examples only. For instance, the last two rules are motivated by the fact that the Java Card API defines only transient arrays factory methods. Future versions may allow the creation of transient objects belonging to arbitrary classes; such evolution will naturally change the range of "secure values" for this component.

- The Context attribute of an O.JAVAOBJECT must correspond to that of an installed applet or be "Java Card RE".
- An O.JAVAOBJECT whose Sharing attribute is a Java Card RE entry point or a global array necessarily has "Java Card RE" as the value for its Context security attribute.
- Any O.JAVAOBJECT whose Sharing attribute value is not "Standard" has a PERSISTENT-LifeTime attribute's value.
- Any O.JAVAOBJECT whose LifeTime attribute value is not PERSISTENT has an array type as JavaCardClass attribute's value.

#### FMT\_MSA.3/FIREWALL Static attribute initialization

**FMT\_MSA.3.1/FIREWALL** The TSF shall enforce the **FIREWALL access control SFP** to provide **restrictive** default values for security attributes that are used to enforce the SFP.

**FMT\_MSA.3.2/FIREWALL** [Editorially Refined] The TSF shall not allow any role to specify alternative initial values to override the default values when an object or information is created.

#### Application note, FMT\_MSA.3.1/FIREWALL:

Objects' security attributes of the access control policy are created and initialized at the creation of the object or the subject. Afterwards, these attributes are no longer mutable (FMT\_MSA.1/JCRE). At the creation of an object (OP.CREATE), the newly created object, assuming that the FIREWALL access control SFP permits the operation, gets its Lifetime and Sharing attributes from the parameters of the operation; on the contrary, its Context attribute has a default value, which is its creator's Context attribute and AID respectively ([JCRE305], §6.1.3). There is one default value for the Selected Applet Context that is the default applet identifier's Context, and one default value for the Currently Active Context that is "Java Card RE".

The knowledge of which reference corresponds to a temporary entry point object or a global array and which does not is solely available to the Java Card RE (and the Java Card virtual machine).

#### Application note, FMT\_MSA.3.2/FIREWALL:

The intent is that none of the identified roles has privileges with regard to the default values of the security attributes. It should be noticed that creation of objects is an operation controlled by the FIREWALL access control SFP. The operation shall fail anyway if the created object would have had security attributes whose value violates FMT\_MSA.2.1/FIREWALL\_JCVM.

#### FMT\_MSA.3/JCVM Static attribute initialization

**FMT\_MSA.3.1/JCVM** The TSF shall enforce the **JCVM information flow control SFP** to provide **restrictive** default values for security attributes that are used to enforce the SFP.

**FMT\_MSA.3.2/JCVM** [Editorially Refined] The TSF shall not allow any role to specify alternative initial values to override the default values when an object or information is created.

FMT\_SMF.1 Specification of Management Functions

**FMT\_SMF.1.1** The TSF shall be capable of performing the following management functions: **modify** the Currently Active Context, the Selected Applet Context and the Active Applets.

#### FMT\_SMR.1 Security roles

**FMT\_SMR.1.1** The TSF shall maintain the roles:

- Java Card RE (JCRE),
- Java Card VM (JCVM).

**FMT\_SMR.1.2** The TSF shall be able to associate users with roles.

#### **Application Programming Interface**

The following SFRs are related to the Java Card API.

The whole set of cryptographic algorithms is generally not implemented because of limited memory resources and/or limitations due to exportation. Therefore, the following requirements only apply to the implemented subset.

It should be noticed that the execution of the additional native code is not within the TSF. Nevertheless, access to API native methods from the Java Card System is controlled by TSF because there is no difference between native and interpreted methods in their interface or invocation mechanism.

# FCS\_CKM.1/TDES Cryptographic key generation

**FCS\_CKM.1.1/TDES** The TSF shall generate cryptographic keys in accordance with a specified cryptographic key generation algorithm <u>TDES Key generation</u><sup>115</sup> and specified cryptographic key sizes <u>112 bits for TDES 2 keys, 168 bits for TDES 3 keys</u><sup>116</sup> that meet the following: <u>none (random numbers generation)</u><sup>117</sup>.

Application note: the keys are generated and diversified in accordance with [JCAPI305] in class KeyBuilder (buildKey method).

# FCS\_CKM.1/AES Cryptographic key generation

**FCS\_CKM.1.1/AES** The TSF shall generate cryptographic keys in accordance with a specified cryptographic key generation algorithm <u>AES Key generation</u><sup>118</sup> and specified cryptographic key sizes <u>128, 192 and 256 bits</u><sup>119</sup> that meet the following: <u>none (random numbers generation)</u><sup>120</sup>.

<sup>&</sup>lt;sup>115</sup> [assignment: cryptographic key generation algorithm]

<sup>&</sup>lt;sup>116</sup> [assignment: cryptographic key sizes]

<sup>&</sup>lt;sup>117</sup> [assignment: list of standards]

<sup>&</sup>lt;sup>118</sup> [assignment: cryptographic key generation algorithm]

<sup>&</sup>lt;sup>119</sup> [assignment: cryptographic key sizes]

<sup>&</sup>lt;sup>120</sup> [assignment: list of standards]

Application note: the keys are generated and diversified in accordance with [JCAPI305] in class KeyBuilder (buildKey method).

#### FCS\_CKM.1/RSA Cryptographic key generation

**FCS\_CKM.1.1/RSA** The TSF shall generate cryptographic keys in accordance with a specified cryptographic key generation algorithm <u>RSA Standard and RSA CRT Key Pair Generation</u><sup>121</sup> and specified cryptographic key sizes <u>1024 to 2048 bits by steps of 32 bits</u><sup>122</sup> that meet the following: <u>see application note</u><sup>123</sup>.

Application note: the keys are generated and diversified in accordance with [JCAPI305] in classes KeyBuilder (buildKey method) and KeyPair (genKeyPair method).

FCS\_CKM.1/ECDSA Cryptographic key generation

**FCS\_CKM.1.1/ECDSA** The TSF shall generate cryptographic keys in accordance with a specified cryptographic key generation algorithm <u>ECDSA Key Pair Generation</u><sup>124</sup> and specified cryptographic key sizes <u>P ranging from 160 to 521 bits</u><sup>125</sup> that meet the following: <u>see application note</u><sup>126</sup>.

Application note:

- The keys are generated and diversified in accordance with [JCAPI305] in classes KeyBuilder (buildKey method) and KeyPair (genKeyPair method).
- The TOE implements elliptic curve cryptography over GF(p), supporting the following [JCAPI305] key types:

[JCAPI305] class	Supported parameters
javacard.security.KeyBuilder	TYPE_EC_FP_PRIVATE LENGTH_EC_FP_160 TYPE_EC_FP_PRIVATE LENGTH_EC_FP_192 TYPE_EC_FP_PRIVATE LENGTH_EC_FP_224 TYPE_EC_FP_PRIVATE LENGTH_EC_FP_256 TYPE_EC_FP_PRIVATE LENGTH_EC_FP_384 TYPE_EC_FP_PRIVATE LENGTH_EC_FP_521 TYPE_EC_FP_PRIVATE_TRANSIENT_RESET TYPE_EC_FP_PRIVATE_TRANSIENT_DESELECT
javacard.security.KeyPair	ALG_EC_FP LENGTH_EC_FP_160 ALG_EC_FP LENGTH_EC_FP_192 ALG_EC_FP LENGTH_EC_FP_224 ALG_EC_FP LENGTH_EC_FP_256 ALG_EC_FP LENGTH_EC_FP_384 ALG_EC_FP LENGTH_EC_FP_521

# FCS\_CKM.1/HMAC Cryptographic key generation

**FCS\_CKM.1.1/HMAC** The TSF shall generate cryptographic keys in accordance with a specified cryptographic key generation algorithm <u>HMAC Key generation<sup>127</sup></u> and specified cryptographic key sizes <u>see application note<sup>128</sup></u> that meet the following: [JCAPI305] standard<sup>129</sup>.

<sup>&</sup>lt;sup>121</sup> [assignment: cryptographic key generation algorithm]

<sup>&</sup>lt;sup>122</sup> [assignment: cryptographic key sizes]

<sup>&</sup>lt;sup>123</sup> [assignment: list of standards]

<sup>&</sup>lt;sup>124</sup> [assignment: cryptographic key generation algorithm]

<sup>&</sup>lt;sup>125</sup> [assignment: cryptographic key sizes]

<sup>&</sup>lt;sup>126</sup> [assignment: list of standards]

<sup>&</sup>lt;sup>127</sup> [assignment: cryptographic key generation algorithm]

<sup>&</sup>lt;sup>128</sup> [assignment: cryptographic key sizes]

<sup>&</sup>lt;sup>129</sup> [assignment: list of standards]

# Application note

In accordance with [JCAPI305], the keys are generated and diversified in class KeyBuilder (buildKey method). The following [JCAPI305] parameters are supported:

[JCAPI305] class	Supported parameters	
javacard.security.KeyBuilder	TYPE_HMAC_TRANSIENT_RESET TYPE_HMAC_TRANSIENT_DESELECT TYPE_HMAC_LENGTH_HMAC_SHA_1_BLOCK_64 TYPE_HMAC_LENGTH_HMAC_SHA_256_BLOCK_64 TYPE_HMAC_LENGTH_HMAC_SHA_384_BLOCK_64 TYPE_HMAC_LENGTH_HMAC_SHA_512_BLOCK_64	

As mentioned in [JCAPI305] the key can be of any length, but it is strongly recommended that the key is not shorter than the byte length of the hash output used in the HMAC implementation. Keys with length greater than the hash block length are first hashed with the hash algorithm used for the HMAC implementation. As required, the implementation also supports an HMAC key length equal to the length of the supported hash algorithm block size.

# FCS\_CKM.4 Cryptographic key destruction

**FCS\_CKM.4.1** The TSF shall destroy cryptographic keys in accordance with a specified cryptographic key destruction method <u>see application note<sup>130</sup></u> that meets the following: [JCAPI305] <u>standard<sup>131</sup></u>.

Application note: the keys are reset as specified in [JCAPI305] Key class, with the method clearKey(). Any access to a cleared key for ciphering or signing shall throw an exception.

# FCS\_COP.1/TDES\_CIPHER Cryptographic operation

FCS\_COP.1.1/TDES\_CIPHER The TSF shall perform <u>encryption and decryption of applet</u> <u>instance's data<sup>132</sup></u> in accordance with a specified cryptographic algorithm <u>Triple DES 2 Keys or</u> <u>Triple DES 3 Keys with cipher modes mentioned in the application note below<sup>133</sup></u> and cryptographic key sizes <u>112 bits for TDES 2 Keys, 168 bits for TDES 3 Keys<sup>134</sup></u> that meet the following: <u>FIPS PUB 46-3, FIPS PUB 81, ISO/IEC 9797-1, PKCS#5<sup>135</sup></u>.

Application note: the following TDES ciphers from [JCAPI305] are implemented:

Mode	Field name in [JCAPI305] Cipher class
CBC	ALG_DES_CBC_NOPAD
CBC	ALG_DES_CBC_ISO9797_M1
CBC	ALG_DES_CBC_ISO9797_M2
CBC	ALG_DES_CBC_PKCS5
ECB	ALG_DES_ECB_NOPAD
ECB	ALG_DES_ECB_ISO9797_M1
ECB	ALG_DES_ECB_ISO9797_M2
ECB	ALG_DES_ECB_PKCS5

FCS\_COP.1/TDES\_MAC Cryptographic operation

**FCS\_COP.1.1/TDES\_MAC** The TSF shall perform <u>MAC computation of applet instance's</u> <u>data</u><sup>136</sup> in accordance with a specified cryptographic algorithm <u>MAC algorithms mentioned in the</u>

<sup>&</sup>lt;sup>130</sup> [assignment: cryptographic key destruction method]

<sup>&</sup>lt;sup>131</sup> [assignment: list of standards]

<sup>&</sup>lt;sup>132</sup> [assignment: list of cryptographic operations]

<sup>&</sup>lt;sup>133</sup> [assignment: cryptographic algorithm]

<sup>&</sup>lt;sup>134</sup> [assignment: cryptographic key sizes]

<sup>&</sup>lt;sup>135</sup> [assignment: list of standards]

<sup>&</sup>lt;sup>136</sup> [assignment: list of cryptographic operations]

application note below<sup>137</sup> and cryptographic key sizes <u>112 bits for TDES 2 Keys</u>, <u>168 bits for</u> <u>TDES 3 Keys</u><sup>138</sup> that meet the following: <u>FIPS PUB 46-3</u>, <u>FIPS PUB 81</u>, <u>ISO/IEC 9797-1</u>, <u>PKCS#5<sup>139</sup></u>.

MAC length	MAC algorithm	Field name in [JCAPI305] Signature class
4 bytes	ISO9797-1 MAC algorithm 3	ALG_DES_MAC4_ISO9797_1_M1_ALG3
4 bytes	ISO9797-1 MAC algorithm 3	ALG_DES_MAC4_ISO9797_1_M2_ALG3
4 bytes	3DES in outer CBC mode	ALG_DES_MAC4_ISO9797_M1
4 bytes	3DES in outer CBC mode	ALG_DES_MAC4_ISO9797_M2
4 bytes	3DES in outer CBC mode	SIG_CIPHER_DES_MAC4
4 bytes	3DES in outer CBC mode	ALG_DES_MAC4_PKCS5
4 bytes	3DES in outer CBC mode	ALG_DES_MAC4_NOPAD
8 bytes	ISO9797-1 MAC algorithm 3	ALG_DES_MAC8_ISO9797_1_M1_ALG3
8 bytes	ISO9797-1 MAC algorithm 3	ALG_DES_MAC8_ISO9797_1_M2_ALG3
8 bytes	3DES in outer CBC mode	ALG_DES_MAC8_ISO9797_M1
8 bytes	3DES in outer CBC mode	ALG_DES_MAC8_ISO9797_M2
8 bytes	3DES in outer CBC mode	SIG_CIPHER_DES_MAC8
8 bytes	3DES in outer CBC mode	ALG_DES_MAC8_PKCS5
8 bytes	3DES in outer CBC mode	ALG_DES_MAC8_NOPAD

Application note: the following TDES MACs from [JCAPI305] are implemented:

# FCS\_COP.1/AES\_CIPHER Cryptographic operation

FCS\_COP.1.1/AES\_CIPHER The TSF shall perform <u>encryption and decryption of applet</u> <u>instance's data<sup>140</sup></u> in accordance with a specified cryptographic algorithm <u>AES with cipher modes</u> <u>mentioned in the application note below</u><sup>141</sup> and cryptographic key sizes <u>128, 192 and 256 bits</u><sup>142</sup> that meet the following: <u>FIPS PUB 197, NIST SP800-38A, NIST SP800-38D, ISO/IEC 9797-1,</u> <u>PKCS#5</u><sup>143</sup>.

Application note: the following AES ciphers from [JCAPI305] are implemented:

Mode	Field name in [JCAPI305] Cipher class
CBC	ALG_AES_BLOCK_128_CBC_NOPAD
CBC	ALG_AES_CBC_ISO9797_M1
CBC	ALG_AES_CBC_ISO9797_M2
CBC	ALG_AES_CBC_PKCS5
ECB	ALG_AES_BLOCK_128_ECB_NOPAD
ECB	ALG_AES_ECB_ISO9797_M1
ECB	ALG_AES_ECB_ISO9797_M2
ECB	ALG_AES_ECB_PKCS5
CTR	ALG_AES_CTR
Mode	Field name in [JCAPI305] AEADCipher class
Counter with CBC-MAC	ALG_AES_CCM
Counter with CBC-MAC	CIPHER_AES_CCM
Galois/Counter Mode (GCM)	ALG_AES_GCM
Galois/Counter Mode (GCM)	CIPHER_AES_GCM

<sup>138</sup> [assignment: cryptographic key sizes]

- <sup>141</sup> [assignment: cryptographic algorithm]
- <sup>142</sup> [assignment: cryptographic key sizes]
- <sup>143</sup> [assignment: list of standards]

<sup>&</sup>lt;sup>137</sup> [assignment: cryptographic algorithm]

<sup>&</sup>lt;sup>139</sup> [assignment: list of standards]

<sup>&</sup>lt;sup>140</sup> [assignment: list of cryptographic operations]

### FCS\_COP.1/AES\_MAC Cryptographic operation

FCS\_COP.1.1/AES\_MAC The TSF shall perform <u>MAC computation of applet instance's</u> <u>data</u><sup>144</sup> in accordance with a specified cryptographic algorithm <u>MAC algorithms mentioned in the</u> <u>application note below</u><sup>145</sup> and cryptographic key sizes <u>128, 192 and 256 bits</u><sup>146</sup> that meet the following: <u>FIPS PUB 197, NIST SP800-38A</u><sup>147</sup>.

Application note: the following AES MACs from [JCAPI305] are implemented:

MAC length	MAC algorithm	Field name in [JCAPI305] Signature class
16 bytes	AES in CBC mode, block size 128 bits	ALG_AES_MAC_128_NOPAD
16 bytes	AES in CBC mode, block size 128 bits	SIG_CIPHER_AES_MAC128
16 bytes	AES in CBC mode, block size 128 bits	SIG_CIPHER_AES_CMAC128
16 bytes	AES in CBC mode, block size 128 bits	ALG_AES_CMAC_128
24 bytes	AES in CBC mode, block size 192 bits	ALG_AES_MAC_192_NOPAD
32 bytes	AES in CBC mode, block size 256 bits	ALG_AES_MAC_256_NOPAD

FCS\_COP.1/RSA\_SIGN

Cryptographic operation

FCS\_COP.1.1/RSA\_SIGN The TSF shall perform <u>signature generation and signature</u> <u>verification of applet instance's data<sup>148</sup></u> in accordance with a specified cryptographic algorithm <u>RSA</u> <u>Standard and RSA CRT with hash algorithms and padding schemes mentioned in the</u> <u>application note below<sup>149</sup></u> and cryptographic key sizes <u>1024 to 2048 bits by steps of 32 bits</u>, and <u>3072 bits<sup>150</sup></u> that meet the following: <u>PKCS#1, PKCS#1-PSS (IEEE 1363-2000), ISO/IEC 9796-2 and</u> <u>RFC2409<sup>151</sup></u>.

Application note: the following RSA signatures from [JCAPI305] are implemented:

Hash algorithm	Padding scheme	Field name in [JCAPI305] Signature class
MD5	PKCS#1	ALG_RSA_MD5_PKCS1
MD5	PKCS#1-PSS scheme (IEEE 1363-2000)	ALG_RSA_MD5_PKCS1_PSS
MD5	RFC2409	ALG_RSA_MD5_RFC2409
RIPE MD-160	ISO 9796-2	ALG_RSA_RIPEMD160_ISO9796
RIPE MD-160	PKCS#1	ALG_RSA_RIPEMD160_PKCS1
RIPE MD-160	PKCS#1-PSS scheme (IEEE 1363-2000)	ALG_RSA_RIPEMD160_PKCS1_PSS
RIPE MD-160	ISO 9796-2	ALG_RSA_RIPEMD160_ISO9796_MR
SHA224	PKCS#1	ALG_RSA_SHA_224_PKCS1
SHA224	PKCS#1-PSS scheme (IEEE 1363-2000)	ALG_RSA_SHA_224_PKCS1_PSS
SHA256	PKCS#1	ALG_RSA_SHA_256_PKCS1
SHA256	PKCS#1-PSS scheme (IEEE 1363-2000)	ALG_RSA_SHA_256_PKCS1_PSS
SHA384	PKCS#1	ALG_RSA_SHA_384_PKCS1
SHA384	PKCS#1-PSS scheme (IEEE 1363-2000)	ALG_RSA_SHA_384_PKCS1_PSS
SHA512	PKCS#1	ALG_RSA_SHA_512_PKCS1
SHA512	PKCS#1-PSS scheme (IEEE 1363-2000)	ALG_RSA_SHA_512_PKCS1_PSS
SHA1	ISO 9796-2	ALG_RSA_SHA_ISO9796
SHA1	ISO 9796-2	ALG_RSA_SHA_ISO9796_MR
SHA1	PKCS#1	ALG_RSA_SHA_PKCS1
SHA1	PKCS#1-PSS scheme (IEEE 1363-2000)	ALG_RSA_SHA_PKCS1_PSS
SHA1	RFC2409	ALG_RSA_SHA_RFC2409
-	-	SIG_CIPHER_RSA

<sup>144</sup> [assignment: list of cryptographic operations]

<sup>145</sup> [assignment: cryptographic algorithm]

<sup>146</sup> [assignment: cryptographic key sizes]

<sup>147</sup> [assignment: list of standards]

<sup>148</sup> [assignment: list of cryptographic operations]

<sup>149</sup> [assignment: cryptographic algorithm]

<sup>150</sup> [assignment: cryptographic key sizes]

<sup>151</sup> [assignment: list of standards]

# FCS\_COP.1/RSA\_CIPHER Cryptographic operation

FCS\_COP.1.1/RSA\_CIPHER The TSF shall perform <u>encryption and decryption of applet</u> <u>instance's data<sup>152</sup></u> in accordance with a specified cryptographic algorithm <u>RSA Standard and RSA</u> <u>CRT as mentioned in the application note below<sup>153</sup></u> and cryptographic key sizes <u>1024 to 2048 bits</u> <u>by steps of 32 bits, and 3072 bits<sup>154</sup></u> that meet the following: <u>PKCS#1, PKCS#1-OAEP scheme</u> (IEEE 1363-2000)<sup>155</sup>.

Application note: the following RSA ciphers from [JCAPI305] are implemented:

[JCAPI305] class Implemented algorithms	
Cipher	ALG_RSA_NOPAD
	ALG_RSA_PKCS1
	ALG_RSA_PKCS1_OAEP

# FCS\_COP.1/ECDSA\_SIGN Cryptographic operation

FCS\_COP.1.1/ECDSA\_SIGN The TSF shall perform <u>signature generation and signature</u> <u>verification of applet instance's data</u><sup>156</sup> in accordance with a specified cryptographic algorithm <u>ECDSA as mentioned in the application note below</u><sup>157</sup> and cryptographic key sizes <u>P ranging from</u> <u>160 to 521 bits</u><sup>158</sup> that meet the following: <u>FIPS PUB 186-4</u><sup>159</sup>.

Application note: the following ECDSA signatures from [JCAPI305] are implemented:

Hash algorithm	Field name in [JCAPI305] Signature class
SHA1	ALG_ECDSA_SHA
SHA224	ALG_ECDSA_SHA_224
SHA256	ALG_ECDSA_SHA_256
SHA384	ALG_ECDSA_SHA_384
SHA512	ALG_ECDSA_SHA_512
-	SIG_CIPHER_ECDSA
-	SIG_CIPHER_ECDSA_PLAIN

#### FCS\_COP.1/ECDH Cryptographic operation

**FCS\_COP.1.1/ECDH** The TSF shall perform <u>Secret Key Agreement</u><sup>160</sup> in accordance with a specified cryptographic algorithm <u>Elliptic Curve Diffie-Hellman (ECDH)</u><sup>161</sup> and cryptographic key sizes <u>P ranging from 160 to 521 bits</u><sup>162</sup> that meet the following: <u>IEEE P1363</u><sup>163</sup>.

Application note: the secret keys are derived using the KeyAgreement class (generateSecret method) of javacard.security. The following [JCAPI305] fields are supported:

<sup>&</sup>lt;sup>152</sup> [assignment: list of cryptographic operations]

<sup>&</sup>lt;sup>153</sup> [assignment: cryptographic algorithm]

<sup>&</sup>lt;sup>154</sup> [assignment: cryptographic key sizes]

<sup>&</sup>lt;sup>155</sup> [assignment: list of standards]

<sup>&</sup>lt;sup>156</sup> [assignment: list of cryptographic operations]

<sup>&</sup>lt;sup>157</sup> [assignment: cryptographic algorithm]

<sup>&</sup>lt;sup>158</sup> [assignment: cryptographic key sizes]

<sup>&</sup>lt;sup>159</sup> [assignment: list of standards]

<sup>&</sup>lt;sup>160</sup> [assignment: list of cryptographic operations]

<sup>&</sup>lt;sup>161</sup> [assignment: cryptographic algorithm]

<sup>&</sup>lt;sup>162</sup> [assignment: cryptographic key sizes]

<sup>&</sup>lt;sup>163</sup> [assignment: list of standards]

Field name in [JCAPI305] KeyAgreement class
ALG_EC_SVDP_DH
ALG_EC_SVDP_DH_KDF
ALG_EC_SVDP_DH_PLAIN
ALG_EC_SVDP_DH_PLAIN_XY
ALG_EC_SVDP_DHC
ALG_EC_SVDP_DHC_KDF
ALG_EC_SVDP_DHC_PLAIN

### FCS\_COP.1/DH Cryptographic operation

**FCS\_COP.1.1/ECDH** The TSF shall perform <u>Secret Key Agreement</u><sup>164</sup> in accordance with a specified cryptographic algorithm <u>Diffie-Hellman (DH)</u><sup>165</sup> and cryptographic key sizes <u>RSA key sizes</u> <u>from 1024 to 2048 bits by steps of 32 bits</u><sup>166</sup> that meet the following: <u>NIST SP 800-56Ar2</u><sup>167</sup>. Application note: the secret keys are derived using the [JCAPI305] KeyAgreement class (generateSecret method) of javacard.security, using the field ALG\_DH\_PLAIN.

# FCS\_COP.1/Hash Cryptographic operation

**FCS\_COP.1.1/Hash** The TSF shall perform <u>computation of a hash value for applet instance's</u> <u>data</u><sup>168</sup> in accordance with a specified cryptographic algorithm <u>see application note</u><sup>169</sup> and cryptographic key sizes <u>None</u><sup>170</sup> that meet the following: <u>see application note</u><sup>171</sup>. Application note: the following hash algorithms from [JCAPI305] are implemented:

Hash algorithm	Field name in [JCAPI305] MessageDigest class	Related Standard
MD5	ALG_MD5	-
RIPE MD-160	ALG_RIPEMD160	-
SHA1	ALG_SHA	FIPS 180-4
SHA-224	ALG_SHA_224	FIPS 180-4
SHA-256	ALG_SHA_256	FIPS 180-4
SHA-384	ALG_SHA_384	FIPS 180-4
SHA-512	ALG_SHA_512	FIPS 180-4
SHA3-224	ALG_SHA3_224	FIPS 202
SHA3-256	ALG_SHA3_256	FIPS 202
SHA3-384	ALG_SHA3_384	FIPS 202
SHA3-512	ALG_SHA3_512	FIPS 202

# FCS\_COP.1/HMAC Cryptographic operation

**FCS\_COP.1.1/HMAC** The TSF shall perform <u>computation of a HMAC value for applet instance's</u> <u>data<sup>172</sup></u> in accordance with a specified cryptographic algorithm <u>HMAC with hash algorithms</u> <u>mentioned in the application note below<sup>173</sup></u> and cryptographic key sizes <u>see application note<sup>174</sup></u> that meet the following: <u>rfc2104<sup>175</sup></u>.

<sup>&</sup>lt;sup>164</sup> [assignment: list of cryptographic operations]

<sup>&</sup>lt;sup>165</sup> [assignment: cryptographic algorithm]

<sup>&</sup>lt;sup>166</sup> [assignment: cryptographic key sizes]

<sup>&</sup>lt;sup>167</sup> [assignment: list of standards]

<sup>&</sup>lt;sup>168</sup> [assignment: list of cryptographic operations]

<sup>&</sup>lt;sup>169</sup> [assignment: cryptographic algorithm]

<sup>&</sup>lt;sup>170</sup> [assignment: cryptographic key sizes]

<sup>&</sup>lt;sup>171</sup> [assignment: list of standards]

<sup>&</sup>lt;sup>172</sup> [assignment: list of cryptographic operations]

<sup>&</sup>lt;sup>173</sup> [assignment: cryptographic algorithm]

<sup>&</sup>lt;sup>174</sup> [assignment: cryptographic key sizes]

<sup>&</sup>lt;sup>175</sup> [assignment: list of standards]

Hash algorithm used in HMAC computation	Field name in [JCAPI305] Signature class
MD5	ALG_HMAC_MD5
RIPE MD-160	ALG_HMAC_RIPEMD160
SHA1	ALG_HMAC_SHA1
SHA256	ALG_HMAC_SHA_256
SHA384	ALG_HMAC_SHA_384
SHA512	ALG_HMAC_SHA_512
-	SIG_CIPHER_HMAC

Application note: the following HMAC algorithms from [JCAPI305] are implemented:

As mentioned in [JCAPI305] the key can be of any length, but it is strongly recommended that the key is not shorter than the byte length of the hash output used in the HMAC implementation. Keys with length greater than the hash block length are first hashed with the hash algorithm used for the HMAC implementation. As required, the implementation also supports an HMAC key length equal to the length of the supported hash algorithm block size.

### FCS\_COP.1/CRC Cryptographic operation

**FCS\_COP.1.1/CRC** The TSF shall perform <u>Computation of checksum of applet instance's</u> <u>data</u><sup>176</sup> in accordance with a specified cryptographic algorithm <u>CRC16 or CRC32</u><sup>177</sup> and cryptographic key sizes <u>none</u><sup>178</sup> that meet the following: <u>ISO/IEC 3309</u><sup>179</sup>.

Application note: the related algorithms in [JCAPI305] are ALG\_ISO3309\_CRC16 and ALG\_ISO3309\_CRC32 (class Checksum of javacard.security).

#### FCS\_RNG.1 Random Number Generation

**FCS\_RNG.1.1** The TSF shall provide a <u>hybrid deterministic</u><sup>180</sup> random number generator <u>DRG.4</u><sup>181</sup> [AIS20] [AIS31] that implements: <u>enhanced backward secrecy & enhanced forward secrecy</u><sup>182</sup>.

FCS\_RNG.1.2 The TSF shall provide random numbers that meet [AIS31] test procedure A<sup>183</sup>.

# FDP\_RIP.1/ABORT Subset residual information protection

**FDP\_RIP.1.1/ABORT** The TSF shall ensure that any previous information content of a resource is made unavailable upon the **deallocation of the resource from** the following objects: **any reference to an object instance created during an aborted transaction**.

Application note: the events that provoke the de-allocation of a transient object are described in [JCRE305], §5.1.

#### FDP\_RIP.1/APDU Subset residual information protection

**FDP\_RIP.1.1/APDU** The TSF shall ensure that any previous information content of a resource is made unavailable upon the **allocation of the resource to** the following objects: **the APDU buffer**.

Application note: the allocation of a resource to the APDU buffer is typically performed as the result of a call to the process() method of an applet.

<sup>&</sup>lt;sup>176</sup> [assignment: list of cryptographic operations]

<sup>&</sup>lt;sup>177</sup> [assignment: cryptographic algorithm]

<sup>&</sup>lt;sup>178</sup> [assignment: cryptographic key sizes]

<sup>&</sup>lt;sup>179</sup> [assignment: list of standards]

<sup>&</sup>lt;sup>180</sup> [selection: physical, non-physical true, deterministic, hybrid, hybrid deterministic]

<sup>&</sup>lt;sup>181</sup> [selection: DRG.2, DRG.3, DRG.4, PTG.2, PTG.3, NTG.1]

<sup>&</sup>lt;sup>182</sup> [assignment: list of security capabilities]

<sup>&</sup>lt;sup>183</sup> [assignment: a defined quality metric]

#### FDP\_RIP.1/GlobalArray Subset residual information protection

**FDP\_RIP.1.1/GlobalArray (refined)** The TSF shall ensure that any previous information content of a resource is made unavailable upon **deallocation of the resource from** *the applet as a result of returning from the process method to* the following objects: **a user Global Array**.

Application note: An array resource is allocated when a call to the API method JCSystem.makeGlobalArray is performed. The Global Array is created as a transient JCRE Entry Point Object ensuring that reference to it cannot be retained by any application. On return from the method which called JCSystem.makeGlobalArray, the array is no longer available to any applet and is deleted and the memory in use by the array is cleared and reclaimed in the next object deletion cycle.

#### FDP\_RIP.1/bArray Subset residual information protection

**FDP\_RIP.1.1/bArray** The TSF shall ensure that any previous information content of a resource is made unavailable upon the **deallocation of the resource from** the following objects: **the bArray object**.

Application note: a resource is allocated to the bArray object when a call to an applet's install() method is performed. There is no conflict with FDP\_ROL.1 here because of the bounds on the rollback mechanism (FDP\_ROL.1.2/FIREWALL): the scope of the rollback does not extend outside the execution of the install() method, and the de-allocation occurs precisely right after the return of it.

#### FDP\_RIP.1/KEYS Subset residual information protection

**FDP\_RIP.1.1/KEYS** The TSF shall ensure that any previous information content of a resource is made unavailable upon the **deallocation of the resource from** the following objects: **the cryptographic buffer (D.CRYPTO)**.

Application note: the javacard.security & javacardx.crypto packages do provide secure interfaces to the cryptographic buffer in a transparent way. See javacard.security.KeyBuilder and Key interface of [JCAPI305].

### FDP\_RIP.1/TRANSIENT Subset residual information protection

**FDP\_RIP.1.1/TRANSIENT** The TSF shall ensure that any previous information content of a resource is made unavailable upon the **deallocation of the resource from** the following objects: **any transient object**.

Application note:

- The events that provoke the de-allocation of any transient object are described in [JCRE305], §5.1.
- The clearing of CLEAR\_ON\_DESELECT objects is not necessarily performed when the owner of the objects is deselected. In the presence of multiselectable applet instances, CLEAR\_ON\_DESELECT memory segments may be attached to applets that are active in different logical channels. Multiselectable applet instances within a same CAP file must share the transient memory segment if they are concurrently active ([JCRE305], §4.3).

### FDP\_ROL.1/FIREWALL Basic rollback

**FDP\_ROL.1.1/FIREWALL** The TSF shall enforce **the FIREWALL access control SFP and the JCVM information flow control SFP** to permit the rollback of the **operations OP.JAVA and OP.CREATE** on the **object O.JAVAOBJECT**.

**FDP\_ROL.1.2/FIREWALL** The TSF shall permit operations to be rolled back within the **scope of** a select(), deselect(), process(), install() or uninstall() call, notwithstanding the restrictions given in [JCRE305], §7.7, within the bounds of the Commit Capacity ([JCRE305], §7.8), and those described in [JCAPI305].

Application note: transactions are a service offered by the APIs to applets. It is also used by some APIs to guarantee the atomicity of some operation. This mechanism is either implemented in Java Card platform or relies on the transaction mechanism offered by the underlying platform. Some operations of the API are not conditionally updated, as documented in [JCAPI305] (see for instance, PIN-blocking, PIN-checking, update of Transient objects).

### Card Security Management

#### FAU\_ARP.1 Security alarms

**FAU\_ARP.1.1** The TSF shall take **one of the following actions: throw an exception, lock the card session, reinitialize the Java Card System and its data,** upon detection of a potential security violation.

Refinement: the "potential security violation" stands for one of the following events:

- CAP file inconsistency,
- typing error in the operands of a bytecode,
- applet life cycle inconsistency,
- card tearing (unexpected removal of the Card out of the CAD) and power failure,
- abort of a transaction in an unexpected context, (see abortTransaction(), [JCAPI305] and ([JCRE305], §7.6.2)
- violation of the Firewall or JCVM SFPs,
- unavailability of resources,
- array overflow,
- GlobalPlatform card state inconsistency<sup>184</sup>

Application note: in FAU\_ARP.1.1, the [assignment: list of other actions] is set to 'none', meaning that no other actions are defined in this SFR component.

#### FDP\_SDI.2/DATA Stored data integrity monitoring and action

**FDP\_SDI.2.1/DATA** The TSF shall monitor user data stored in containers controlled by the TSF for **integrity errors**<sup>185</sup> on all objects, based on the following attributes: **integrity check data**<sup>186</sup>.

**FDP\_SDI.2.2** Upon detection of a data integrity error, the TSF shall <u>mute the card and decrease the</u> <u>global fault detection counter. Once the global fault detection counter reaches 0, the card is</u> <u>put in degraded mode.</u><sup>187</sup>

Application note: the following data persistently stored by TOE have an integrity check data security attribute:

- Key (i.e. objects instance of classes implemented the interface Key)
- PIN (objects instance of class OwnerPin)
- Package
- GlobalPlatform card state (OP\_READY, SECURED, CARD\_LOCKED, TERMINATE)

#### FPR\_UNO.1 Unobservability

**FPR\_UNO.1.1** The TSF shall ensure that <u>any user</u><sup>188</sup> are unable to observe the operation <u>read</u>, <u>write, cryptographic operations</u><sup>189</sup> on <u>PIN, Key</u><sup>190</sup> by <u>any other user or subject</u><sup>191</sup>.

<sup>&</sup>lt;sup>184</sup> [assignment: list of other runtime errors]

<sup>&</sup>lt;sup>185</sup> [assignment: integrity errors]

<sup>&</sup>lt;sup>186</sup> [assignment: user data attributes]

<sup>&</sup>lt;sup>187</sup> [assignment: action to be taken]

<sup>&</sup>lt;sup>188</sup> [assignment: list of users and/or subjects]

<sup>&</sup>lt;sup>189</sup> [assignment: list of operations]

<sup>&</sup>lt;sup>190</sup> [assignment: list of objects]

<sup>&</sup>lt;sup>191</sup> [assignment: list of protected users and/or subjects]

### FPT\_FLS.1/JCS Failure with preservation of secure state

**FPT\_FLS.1.1/JCS** The TSF shall preserve a secure state when the following types of failures occur: **those associated to the potential security violations described in FAU\_ARP.1**.

Application note: the Java Card RE Context is the Current context when the Java Card VM begins running after a card reset ([JCRE305], §6.2.3) or after a proximity card (PICC) activation sequence ([JCRE305]). Behavior of the TOE on power loss and reset is described in [JCRE305], §3.6 and §7.1. Behavior of the TOE on RF signal loss is described in [JCRE305], §3.6.1.

#### FPT\_TDC.1 Inter-TSF basic TSF data consistency

**FPT\_TDC.1.1** The TSF shall provide the capability to consistently interpret **the CAP files**, **the bytecode and its data arguments** when shared between the TSF and another trusted IT product.

FPT\_TDC.1.2 The TSF shall use

- the rules defined in [JCVM305] specification,
- the API tokens defined in the export files of reference implementation,
- none<sup>192</sup>

When interpreting the TSF data from another trusted IT product.

Application note: concerning the interpretation of data between the TOE and the underlying Java Card platform, it is assumed that the TOE is developed consistently with the SCP functions, including memory management, I/O functions and cryptographic functions.

### AID management

FIA\_ATD.1/AID User attribute definition

**FIA\_ATD.1.1/AID** The TSF shall maintain the following list of security attributes belonging to individual users:

- CAP File AID,
- Package AID,
- Applet's version number,
- Registered applet AID,
- Applet Selection Status.

Refinement: "Individual users" stand for applets.

#### FIA\_UID.2/AID User identification before any action

**FIA\_UID.2.1/AID** The TSF shall require each user to be successfully identified before allowing any other TSF-mediated actions on behalf of that user.

Application note:

- By users here it must be understood the ones associated to the CAP files (or applets) that act as subjects of policies. In the Java Card System, every action is always performed by an identified user interpreted here as the currently selected applet or the CAP file that is the subject's owner. Means of identification are provided during the loading procedure of the CAP file and the registration of applet instances.
- The role Java Card RE defined in FMT\_SMR.1 is attached to an IT security function rather than to a "user" of the CC terminology. The Java Card RE does not "identify" itself to the TOE, but it is part of it.

<sup>&</sup>lt;sup>192</sup> [assignment: list of interpretation rules to be applied by the TSF]

### FIA\_USB.1/AID User-subject binding

**FIA\_USB.1.1/AID** The TSF shall associate the following user security attributes with subjects acting on the behalf of that user: **CAP file AID**.

**FIA\_USB.1.2/AID** The TSF shall enforce the following rules on the initial association of user security attributes with subjects acting on the behalf of users: <u>CAP file AID are defined with</u> associated value during loading and with context identifier<sup>193</sup>.

**FIA\_USB.1.3/AID** The TSF shall enforce the following rules governing changes to the user security attributes associated with subjects acting on the behalf of users: <u>None</u><sup>194</sup>.

Application note: the user is the applet and the subject is the S.CAP\_FILE. The subject security attribute "Context" shall hold the user security attribute "CAP file AID".

### FMT\_MTD.1/JCRE Management of TSF data

**FMT\_MTD.1.1/JCRE** The TSF shall restrict the ability to **modify** the **list of registered applets' AIDs** to **the JCRE**.

Application note:

- The installer and the Java Card RE manage other TSF data such as the applet life cycle or CAP files, but this management is implementation specific. Objects in the Java programming language may also try to query AIDs of installed applets through the lookupAID(...) API method.
- The installer, applet deletion manager or even the card manager may be granted the right to modify the list of registered applets' AIDs in specific implementations (possibly needed for installation and deletion; see #.DELETION and #.INSTALL).

#### FMT\_MTD.3/JCRE Secure TSF data

**FMT\_MTD.3.1/JCRE** The TSF shall ensure that only secure values are accepted for **the registered applets' AIDs**.

### ADELG Security Functional Requirements

This group consists of the SFRs related to the deletion of applets and/or CAP files, enforcing the applet deletion manager (ADEL) policy on security aspects outside the runtime. Deletion is a critical operation and therefore requires specific treatment.

Application note: patch deletion is an extension of applet/package deletion defined in GlobalPlatform as a patch is managed as a JavaCard Package and registered with specific attributes handled with GemActivate.

## FDP\_ACC.2/ADEL Complete access control

**FDP\_ACC.2.1/ADEL** The TSF shall enforce the **ADEL access control SFP** on **S.ADEL, S.JCRE, S.JCVM, O.JAVAOBJECT, O.APPLET and O.CODE\_CAP\_FILE** and all operations among subjects and objects covered by the SFP.

Refinement: the operations involved in the policy are: OP.DELETE\_APPLET, OP.DELETE\_CAP\_FILE, and OP.DELETE\_CAP\_FILE\_APPLET.

**FDP\_ACC.2.2/ADEL** The TSF shall ensure that all operations between any subject controlled by the TSF and any object controlled by the TSF are covered by an access control SFP.

<sup>&</sup>lt;sup>193</sup> [assignment: rules for the initial association of attributes]

<sup>&</sup>lt;sup>194</sup> [assignment: rules for the changing of attributes]

### FDP\_ACF.1/ADEL Security attribute based access control

**FDP\_ACF.1.1/ADEL** The TSF shall enforce the **ADEL access control SFP** to objects based on the following:

Subject / Object	Attributes
S.JCVM	Active Applets
S.JCRE	Selected Applet Context, Registered Applets, Resident CAP files
O.CODE_CAP_FILE	CAP file AID, AIDs of packages within a CAP file, Dependent package AID, Static References
O.APPLET	Applet Selection Status
O.JAVAOBJECT	Owner, Remote

**FDP\_ACF.1.2/ADEL** The TSF shall enforce the following rules to determine if an operation among controlled subjects and controlled objects is allowed:

- In the context of this policy, an object O is reachable if and only one of the following conditions hold:
  - 1) the owner of O is a registered applet instance A (O is reachable from A),
    - 2) a static field of a resident package P contains a reference to O (O is reachable from P),
    - 3) there exists a valid remote reference to O (O is remote reachable),
    - 4) there exists an object O' that is reachable according to either (1) or (2) or (3)
- above and O' contains a reference to O (the reachability status of O is that of O').
   The following access control rules determine when an operation among controlled subjects and objects is allowed by the policy:
  - > R.JAVA.14 ([JCRE305], §11.3.4.2, Applet Instance Deletion): S.ADEL may perform OP.DELETE\_APPLET upon an O.APPLET only if,
    - 1) S.ADEL is currently selected,
    - 2) there is no instance in the context of O.APPLET that is active in any logical channel and
    - 3) there is no O.JAVAOBJECT owned by O.APPLET such that either O.JAVAOBJECT is reachable from an applet instance distinct from O.APPLET, or O.JAVAOBJECT is reachable from a package P, or ([JCRE3], §8.5) O.JAVAOBJECT is remote reachable.
  - R.JAVA.15 ([JCRE305], §11.3.4.2.1, Multiple Applet Instance Deletion): S.ADEL may
    - perform OP.DELETE\_APPLET upon several O.APPLET only if,
      - 1) S.ADEL is currently selected,
      - 2) there is no instance of any of the O.APPLET being deleted that is active in any logical channel and
      - 3) there is no O.JAVAOBJECT owned by any of the O.APPLET being deleted such that either O.JAVAOBJECT is reachable from an applet instance distinct from any of those O.APPLET, or O.JAVAOBJECT is reachable from a CAP file P, or ([JCRE305], §8.5) O.JAVAOBJECT is remote reachable.
  - R.JAVA.16 ([JCRE305], §11.3.4.3, Applet/Library CAP file Deletion): S.ADEL may perform OP.DELETE\_CAP\_FILE upon an O.CODE\_CAP\_FILE only if,
    - 1) S.ADEL is currently selected,
    - 2) no reachable O.JAVAOBJECT, from a CAP file distinct from O.CODE\_CAP\_FILE that is an instance of a class that belongs to O.CODE\_CAP\_FILE, exists on the card and
    - 3) there is no resident package on the card that depends on O.CODE\_CAP\_FILE.
  - R.JAVA.17 ([JCRE305], §11.3.4.4, Applet CAP file and Contained Instances Deletion): S.ADEL may perform OP.DELETE\_CAP\_FILE\_APPLET upon an O.CODE\_CAP\_FILE only if,
    - 1) S.ADEL is currently selected,
    - 2) no reachable O.JAVAOBJECT, from a CAP file distinct from O.CODE\_CAP\_FILE, which is an instance of a class that belongs to O.CODE\_CAP\_FILE exists on the card,
    - 3) there is no CAP file loaded on the card that depends on O.CODE\_CAP\_FILE, and
    - 4) for every O.APPLET of those being deleted it holds that: (i) there is no instance in the context of O.APPLET that is active in any logical channel and (ii) there is no O.JAVAOBJECT owned by O.APPLET such that either O.JAVAOBJECT is reachable from an applet instance not being deleted, or O.JAVAOBJECT is reachable from a CAP file not being deleted, or ([JCRE305], §8.5) O.JAVAOBJECT is remote reachable.

**FDP\_ACF.1.3/ADEL** The TSF shall explicitly authorize access of subjects to objects based on the following additional rules: **none**.

**FDP\_ACF.1.4/ADEL** The TSF shall explicitly deny access of subjects to objects based on the following additional rules: **any subject but S.ADEL to O.CODE\_PKG or O.APPLET for the purpose of deleting them from the card**.

Application note, FDP\_ACF.1.2/ADEL:

- This policy introduces the notion of reachability, which provides a general means to describe objects that are referenced from a certain applet instance or CAP file.
- S.ADEL calls the "uninstall" method of the applet instance to be deleted, if implemented by the applet, to inform it of the deletion request. The order in which these calls and the dependencies checks are performed are out of the scope of this security target.

## FDP\_RIP.1/ADEL Subset residual information protection

**FDP\_RIP.1.1/ADEL** The TSF shall ensure that any previous information content of a resource is made unavailable upon the **deallocation of the resource from** the following objects: **applet instances and/or CAP files when one of the deletion operations in FDP\_ACC.2.1/ADEL is performed on them**.

Application note: deleted freed resources (both code and data) may be reused, depending on the way they were deleted (logically or physically). Requirements on de-allocation during applet/CAP file deletion are described in [JCRE305], §11.3.4.1, §11.3.4.2 and §11.3.4.3.

FMT\_MSA.1/ADEL Management of security attributes

**FMT\_MSA.1.1/ADEL** The TSF shall enforce the **ADEL access control SFP** to restrict the ability to **modify** the security attributes **Registered Applets and Resident CAP files** to **the Java Card RE**.

Application note: patch deletion is an extension of applet/package deletion defined in GlobalPlatform as a patch is managed as a JavaCard Package and registered with specific attributes.

## FMT\_MSA.3/ADEL Static attribute initialization

**FMT\_MSA.3.1/ADEL** The TSF shall enforce the **ADEL access control SFP** to provide **restrictive** default values for security attributes that are used to enforce the SFP.

**FMT\_MSA.3.2/ADEL** The TSF shall allow the **following role(s): none**, to specify alternative initial values to override the default values when an object or information is created.

Application note: patch deletion is an extension of applet/package deletion defined in GlobalPlatform as a patch is managed as a JavaCard Package and registered with specific attributes.

### FMT\_SMF.1/ADEL Specification of Management Functions

**FMT\_SMF.1.1/ADEL** The TSF shall be capable of performing the following management functions: modify the list of registered applets' AIDs and the Resident CAP files.

### FMT\_SMR.1/ADEL Security roles

**FMT\_SMR.1.1/ADEL** The TSF shall maintain the roles: **applet deletion manager**.

**FMT\_SMR.1.2/ADEL** The TSF shall be able to associate users with roles.

#### FPT\_FLS.1/ADEL Failure with preservation of secure state

**FPT\_FLS.1.1/ADEL** The TSF shall preserve a secure state when the following types of failures occur: the applet deletion manager fails to delete a CAP file/applet as described in [JCRE305], §11.3.4.

Application note:

- The TOE may provide additional feedback information to the card manager in case of a potential security violation (see FAU\_ARP.1).
- The CAP file/applet instance deletion must be atomic. The "secure state" referred to in the requirement must comply with Java Card specification ([JCRE305], §11.3.4.)

Application note: patch deletion is an extension of applet/package deletion defined in GP as a patch is managed as a JavaCard Package and registered with specific attributes.

#### **ODELG Security Functional Requirements**

The following requirements concern the object deletion mechanism. This mechanism is triggered by the applet that owns the deleted objects by invoking a specific API method.

### FDP\_RIP.1/ODEL Subset residual information protection

**FDP\_RIP.1.1/ODEL** The TSF shall ensure that any previous information content of a resource is made unavailable upon the **deallocation of the resource from** the following objects: **the objects owned by the context of an applet instance which triggered the execution of the method javacard.framework.JCSystem.requestObjectDeletion()**.

Application note:

- Freed data resources resulting from the invocation of the method javacard.framework.JCSystem.requestObjectDeletion() may be reused. Requirements on de-allocation after the invocation of the method are described in [JCAPI305].
- There is no conflict with FDP\_ROL.1 here because of the bounds on the rollback mechanism: the execution of requestObjectDeletion() is not in the scope of the rollback because it must be performed in between APDU command processing, and therefore no transaction can be in progress.

#### FPT\_FLS.1/ODEL Failure with preservation of secure state

**FPT\_FLS.1.1/ODEL** The TSF shall preserve a secure state when the following types of failures occur: the object deletion functions fail to delete all the unreferenced objects owned by the applet that requested the execution of the method.

Application note: the TOE may provide additional feedback information to the card manager in case of potential security violation (see FAU\_ARP.1).

#### SCP Security Functional Requirements

This section states the security functional requirements for the Smart Card Platform.

### **Operating System**

This section presents those requirements of the Smart Card Platform group that concern the Operating System. Due to the enlargement of the evaluation scope, the requirements related to OS are now assigned to the TOE and no more to the environment. Other internal security mechanisms are not addressed by SFR but ADV\_ARC activities.

### FPT\_RCV.3/OS Automated recovery without undue loss

**FPT\_RCV.3.1/OS** When automated recovery from <u>none, see application note below</u><sup>195</sup> is not possible, the TSF shall enter a maintenance mode where the ability to return to a secure state is provided.

**FPT\_RCV.3.2/OS** For <u>execution access to a memory zone reserved for TSF data, writing</u> <u>access to a memory zone reserved for TSF's code, and any segmentation fault performed by a</u> <u>Java Card applet</u><sup>196</sup> the TSF shall ensure the return of the TOE to a secure state using automated procedures.

**FPT\_RCV.3.3/OS** The functions provided by the TSF to recover from failure or service discontinuity shall ensure that the secure initial state is restored without exceeding

- <u>the contents of Java Card static fields, instance fields, and array positions that fall</u> under the scope of an open transaction;
- the Java Card objects that were allocated into the scope of an open transaction;
- the contents of Java Card transient objects;
- any possible Executable Load File being loaded when the failure occurred<sup>197</sup>

for loss of TSF data or objects under the control of the TSF.

**FPT\_RCV.3.4/OS** The TSF shall provide the capability to determine the objects that were or were not capable of being recovered.

Application note: there is no maintenance mode implemented within the TOE. Recovery is always enforced automatically as stated in FPT\_RCV.3.2/OS.

## FPT\_RCV.4/OS Function recovery

**FPT\_RCV.4.1/OS** The TSF shall ensure that <u>reading from and writing to static and objects'</u> <u>fields interrupted by power loss</u><sup>198</sup> have the property that the function either completes successfully, or for the indicated failure scenarios, recovers to a consistent and secure state.

## Security Functional Requirements from 'Sensitive Array' package

Package SensitiveArrays defines mechanism for creating and handling integrity-sensitive array objects.

### FDP\_SDI.2/ARRAY Stored data integrity monitoring and action

**FDP\_SDI.2.1/ARRAY** The TSF shall monitor user data stored in containers controlled by the TSF for **integrity errors** on all objects, based on the following attributes: **user data stored in arrays created by the makeIntegritySensitiveArray() method of the javacard.framework.SensitiveArrays class**.

**FDP\_SDI.2.2/ARRAY** Upon detection of a data integrity error, the TSF shall **throw an exception**.

### Security Functional Requirements from 'Sensitive Result' package

Package SensitiveResult defines mechanism for asserting results of sensitive functions.

<sup>&</sup>lt;sup>195</sup> [assignment: list of failures/service discontinuities during card content management operations]

<sup>&</sup>lt;sup>196</sup> [assignment: list of failures/service discontinuities during card content management operations]

<sup>&</sup>lt;sup>197</sup> [assignment: quantification]

<sup>&</sup>lt;sup>198</sup> [assignment: list of functions and failure scenarios]

# FDP\_SDI.2/RESULT Stored data integrity monitoring and action

**FDP\_SDI.2.1/RESULT** The TSF shall monitor user data stored in containers controlled by the TSF for **integrity errors** on all objects, based on the following attributes: **sensitive API result stored in the javacardx.security.SensitiveResult class**.

FDP\_SDI.2.2/RESULT Upon detection of a data integrity error, the TSF shall throw an exception.

Refinement: in addition of throwing an exception, the TSF will mute the card further if redundancy checking of data integrity detects an error.

# 9.2. SECURITY ASSURANCE REQUIREMENTS

This ST is based on the EAL4 assurance package augmented with the components AVA\_VAN.5 and ALC\_DVS.2.

## 9.3. SECURITY REQUIREMENTS RATIONALE

### 9.3.1. TOE security objectives coverage – Mapping table

Security Objective	SFRs	
O.CARD-MANAGEMENT	FPT_FLS.1/GP, FDP_ROL.1/GP, FCO_NRO.2/GP, FMT_SMR.1/GP, FMT_SMF.1/GP, FDP_ITC.2/GP-ELF, FDP_ITC.2/GP-KL, FPT_RCV.3/GP, FDP_IFC.2/GP-ELF, FDP_IFF.1/GP-ELF, FIA_UID.1/GP, FIA_AFL.1/GP, FIA_UAU.1/GP, FIA_UAU.4/GP, FDP_UIT.1/GP, FDP_UCT.1/GP, FTP_ITC.1/GP, FPR_UNO.1/GP, FPT_TDC.1/GP, FDP_IFC.2/GP-KL, FDP_IFF.1/GP-KL, FMT_MSA.1/GP, FMT_MSA.3/GP, FDP_ACC.1/GP-GS, FDP_ACF.1/GP-GS, FMT_MSA.1/GP-GS, FMT_MSA.3/GP-GS, FMT_SMF.1/GP-GS, FMT_SMR.1/GP-GS, FCS_COP.1/GP-DAP_SHA, FCS_COP.1/GP-DAP_VER, FCO_NRO.2/GP-DAP, FTP_TRP.1/GP-TF	
O.DOMAIN-RIGHTS	FMT_SMR.1/GP, FMT_SMF.1/GP, FCO_NRO.2/GP, FDP_IFC.2/GP- ELF, FDP_IFF.1/GP-ELF, FIA_UID.1/GP, FIA_AFL.1/GP, FIA_UAU.1/GP, FIA_UAU.4/GP, FTP_ITC.1/GP, FDP_IFC.2/GP-KL, FDP_IFF.1/GP-KL, FMT_MSA.1/GP, FMT_MSA.3/GP	
O.APPLI-AUTH O.APPLI-AUTH G.APPLI-AUTH G.APPLI-AUTH G.APPLI-AUTH G.APPLI-AUTH FOP_IFF.1/GP-ELF, FDP_ITC.1/GP, FMT_MSA.1/GP, FM FCS_COP.1/GP-DAP_SHA, FCS_COP.1/GP-DAP_VER, FCO_NRO.2/GP-DAP		
O.SECURITY-DOMAINS	FMT_SMR.1/GP, FMT_SMF.1/GP, FMT_MSA.1/GP, FMT_MSA.3/GP	
O.COMM-AUTH	FMT_SMR.1/GP, FMT_SMF.1/GP, FDP_IFC.2/GP-ELF, FDP_IFF.1/GP- ELF, FIA_UID.1/GP, FIA_UAU.1/GP, FIA_UAU.4/GP, FTP_ITC.1/GP, FCS_COP.1/GP-SCP, FDP_IFC.2/GP-KL, FDP_IFF.1/GP-KL, FMT_MSA.1/GP, FMT_MSA.3/GP	
O.COMM-INTEGRITY	FMT_SMR.1/GP, FMT_SMF.1/GP, FDP_IFC.2/GP-ELF, FDP_IFF.1/GP- ELF, FTP_ITC.1/GP, FCS_COP.1/GP-SCP, FDP_IFC.2/GP-KL, FDP_IFF.1/GP-KL, FMT_MSA.1/GP, FMT_MSA.3/GP	
O.COMM-CONFIDENTIALITY	FMT_SMR.1/GP, FMT_SMF.1/GP, FDP_IFC.2/GP-ELF, FDP_IFF.1/GP- ELF, FTP_ITC.1/GP, FCS_COP.1/GP-SCP, FDP_IFC.2/GP-KL, FDP_IFF.1/GP-KL, FMT_MSA.1/GP, FMT_MSA.3/GP	
O.NO-KEY-REUSE	FIA_AFL.1/GP, FIA_UAU.4/GP	
O.PRIVILEGES-MANAGEMENT	FMT_SMR.1/GP, FMT_SMF.1/GP, FMT_MTD.1/GP-PR, FMT_MTD.3/GP	
O.LC-MANAGEMENT	FMT_MTD.1/GP-LC, FMT_MTD.3/GP, FMT_SMF.1/GP, FMT_SMR.1/GP, FMT_MSA.1/GP, FMT_MSA.3/GP	

© Copyright Thales

O.CLFDB-DECIPHER	FCS_COP.1/GP-CLFDB	
O.GLOBAL-CVM	FPR_UNO.1/GP-CVM	
O.CVM-BLOCK	FIA AFL.1.1/GP-CVM	
O.CVM-MGMT	FIA_AFL.1.1/GP-CVM, FPR_UNO.1/GP-CVM	
O.RECEIPT	FCO_NRR.1/GP-RECEIPT, FCS_COP.1/GP-RECEIPT	
O.TOKEN	FCO_NRO.2/GP-TOKEN, FCS_COP.1/GP-TOKEN	
	FCS_CKM.1/GP-CCCM, FCS_COP.1/GP-CCCM, FDP_IFF.1/GP-	
O.CCCM	CCCM, FMT_MSA.1/GP-CCCM, FMT_MSA.3/GP-CCCM,	
	FDP_IFC.2/GP-CCCM, FTP_ITC.1/GP-CCCM	
O.ELF_AUTHORISED	FMT_MSA.1/GP-ELFU, FMT_MSA.3/GP-ELFU, FMT_SMF.1/GP-ELFU,	
	FDP_ACC.1/GP-ELFU, FDP_ACF.1/GP-ELFU	
O.ELF_INTEGRITY	FIA_UID.1/GP, FDP_ACC.1/GP-ELFU, FDP_ACF.1/GP-ELFU	
O.ELF_APP_DATA	FPT_FLS.1/GP-ELFU	
O.ELF_SESSION	FMT_SMF.1/GP-ELFU, FIA_UID.1/GP	
O.ELF_DELE_IRR	FDP_ROL.1/GP-ELFU	
O.ELF DATA PRO	FDP RIP.1/ADEL	
	FDP_ACC.1/OS-UPDATE, FDP_ACF.1/OS-UPDATE, FMT_MSA.3/OS-	
O.SECURE_LOAD_ACODE	UPDATE, FMT_SMR.1/OS-UPDATE, FMT_SMF.1/OS-UPDATE,	
	FCS_COP.1/OS-UPDATE-VER	
	FDP_ACC.1/OS-UPDATE, FDP_ACF.1/OS-UPDATE, FMT_MSA.3/OS-	
O.SECURE_AC_ACTIVATION	UPDATE, FMT_SMR.1/OS-UPDATE, FMT_SMF.1/OS-UPDATE,	
	FPT_FLS.1/OS-UPDATE	
	FDP_ACC.1/OS-UPDATE, FDP_ACF.1/OS-UPDATE, FIA_ATD.1/OS-	
O.TOE_IDENTIFICATION	UPDATE, FMT_MSA.3/OS-UPDATE, FMT_SMR.1/OS-UPDATE,	
	FMT_SMF.1/OS-UPDATE	
	FDP_ACC.1/OS-UPDATE, FDP_ACF.1/OS-UPDATE, FMT_MSA.3/OS-	
O.CONFID-OS-UPDATE.LOAD	UPDATE, FMT_SMR.1/OS-UPDATE, FMT_SMF.1/OS-UPDATE,	
	FTP_TRP.1/OS-UPDATE, FCS_COP.1/OS-UPDATE-DEC	
	FDP_ITC.2/GP-ELF, FDP_ITC.2/GP-KL, FMT_SMR.1/GP,	
	FMT_SMF.1/GP, FMT_MSA.1/GP, FMT_MSA.3/GP, FIA_ATD.1/AID,	
	FMT_MSA.1/JCRE, FMT_MSA.1/JCVM, FMT_MSA.1/ADEL,	
O.SID	FMT_MSA.3/ADEL, FMT_MSA.3/FIREWALL, FMT_MSA.3/JCVM,	
	FMT_SMF.1/ADEL, FMT_MTD.1/JCRE, FMT_MTD.3/JCRE,	
	FIA_UID.2/AID, FIA_USB.1/AID	
	FMT_SMR.1/GP, FMT_SMF.1/GP, FDP_ITC.2/GP-ELF,	
	FDP_ITC.2/GP-KL, FMT_MSA.1/GP, FMT_MSA.3/GP,	
	FDP_ACC.2/FIREWALL, FDP_ACF.1/FIREWALL, FDP_IFF.1/JCVM,	
	FDP_IFC.1/JCVM, FMT_MTD.1/JCRE, FMT_MTD.3/JCRE,	
O.FIREWALL	FMT_SMR.1, FMT_SMF.1, FMT_SMR.1/ADEL, FMT_SMF.1/ADEL,	
	FMT_MSA.2/FIREWALL_JCVM, FMT_MSA.3/FIREWALL,	
	FMT_MSA.3/JCVM, FMT_MSA.1/ADEL, FMT_MSA.3/ADEL,	
	FMT_MSA.3/JCVM, FMT_MSA.1/ADEL, FMT_MSA.3/ADEL, FMT_MSA.1/JCRE, FMT_MSA.1/JCVM	
	FDP_RIP.1/APDU, FDP_RIP.1/GlobalArray, FDP_RIP.1/bArray,	
O.GLOBAL_ARRAYS_CONFID		
	FDP_IFF.1/JCVM, FDP_IFC.1/JCVM	
O.GLOBAL_ARRAYS_INTEG	FDP_IFF.1/JCVM, FDP_IFC.1/JCVM	
O.ARRAY_VIEWS_CONFID	FDP_IFF.1/JCVM, FDP_IFC.1/JCVM	
O.ARRAY_VIEWS_INTEG	FDP_IFF.1/JCVM, FDP_IFC.1/JCVM	
O.NATIVE	FDP_ACF.1/FIREWALL	
	FPT_FLS.1/GP, FPT_RCV.3/GP, FPT_TDC.1, FDP_ACC.2/FIREWALL,	
O.OPERATE	FDP_ACF.1/FIREWALL, FPT_FLS.1/ADEL, FPT_FLS.1/JCS,	
	FPT_FLS.1/ODEL, FAU_ARP.1, FDP_ROL.1/FIREWALL,	
	FIA_ATD.1/AID, FIA_USB.1/AID	
	FDP_RIP.1/APDU, FDP_RIP.1/GlobalArray, FDP_RIP.1/bArray,	
O.REALLOCATION	FDP_RIP.1/ABORT, FDP_RIP.1/KEYS, FDP_RIP.1/TRANSIENT,	
	FDP_RIP.1/ODEL, FDP_RIP.1/OBJECTS, FDP_RIP.1/ADEL	
	FPT_RCV.3/GP, FMT_SMR.1/GP, FMT_SMF.1/GP, FPT_FLS.1/GP,	
	FAU_ARP.1, FPT_FLS.1/ADEL, FPT_FLS.1/JCS, FPT_FLS.1/ODEL,	
O.RESOURCES	FDP_ROL.1/FIREWALL, FMT_MTD.1/JCRE, FMT_MTD.3/JCRE,	
	FMT_SMR.1, FMT_SMF.1, FMT_SMR.1/ADEL, FMT_SMF.1/ADEL	
L	T FINT_OWINT, FINT_OWIT. T, FINT_OWINT, TADEL, FINT_OWIF. TADEL	

	FPT_FLS.1/GP, FPT_FLS.1/JCS, FPT_FLS.1/ADEL, FPT_FLS.1/ODEL,	
O.ALARM	FAU_ARP.1	
	FCS CKM.1/GP-SCP, FCS COP.1/GP-SCP, FCS COP.1/GP-	
	DAP_SHA, FCS_COP.1/GP-DAP_VER, FCO_NRO.2/GP-DAP,	
	FCS CKM.1/TDES, FCS CKM.1/AES, FCS CKM.1/RSA,	
	FCS_CKM.1/ECDSA, FCS_CKM.1/HMAC, FCS_CKM.4,	
O.CIPHER	FCS_COP.1/TDES_CIPHER, FCS_COP.1/TDES_MAC,	
	FCS_COP.1/AES_CIPHER, FCS_COP.1/AES_MAC,	
	FCS_COP.1/RSA_SIGN, FCS_COP.1/RSA_CIPHER,	
	FCS COP.1/ECDSA SIGN, FCS COP.1/ECDH, FCS COP.1/Hash,	
	FCS_COP.1/HMAC, FCS_COP.1/DH, FCS_COP.1/CRC, FPR_UNO.1	
O.RNG	FCS_RNG.1	
	FPT_TDC.1/GP, FCS_CKM.1/GP-SCP, FCS_COP.1/GP-SCP,	
	FCS_CKM.1/TDES, FCS_CKM.1/AES, FCS_CKM.1/RSA,	
	FCS_CKM.1/ECDSA, FCS_CKM.1/HMAC, FCS_CKM.4,	
	FCS_COP.1/TDES_CIPHER, FCS_COP.1/TDES_MAC,	
	FCS_COP.1/AES_CIPHER, FCS_COP.1/AES_MAC,	
O.KEY-MNGT	FCS_COP.1/RSA_SIGN, FCS_COP.1/RSA_CIPHER,	
	FCS_COP.1/ECDSA_SIGN, FCS_COP.1/ECDH, FCS_COP.1/Hash,	
	FCS_COP.1/HMAC, FCS_COP.1/DH, FPR_UNO.1, FDP_RIP.1/ODEL,	
	FDP_RIP.1/OBJECTS, FDP_RIP.1/APDU, FDP_RIP.1/GlobalArray,	
	FDP_RIP.1/bArray, FDP_RIP.1/ABORT, FDP_RIP.1/KEYS,	
	FDP_RIP.1/ADEL, FDP_RIP.1/TRANSIENT.	
	FDP_RIP.1/ODEL, FDP_RIP.1/OBJECTS, FDP_RIP.1/APDU,	
	FDP_RIP.1/GlobalArray, FDP_RIP.1/bArray, FDP_RIP.1/ABORT,	
O.PIN-MNGT	FDP_RIP.1/KEYS, FDP_RIP.1/ADEL, FDP_RIP.1/TRANSIENT,	
	FPR_UNO.1, FDP_ROL.1/FIREWALL, FDP_SDI.2/DATA,	
	FDP_ACC.2/FIREWALL, FDP_ACF.1/FIREWALL	
	FDP_ROL.1/FIREWALL, FDP_RIP.1/ABORT, FDP_RIP.1/ODEL,	
O.TRANSACTION	FDP_RIP.1/APDU, FDP_RIP.1/GlobalArray, FDP_RIP.1/bArray,	
	FDP_RIP.1/KEYS, FDP_RIP.1/ADEL, FDP_RIP.1/TRANSIENT,	
	FDP_RIP.1/OBJECTS	
O.OBJ-DELETION	FDP_RIP.1/ODEL, FPT_FLS.1/ODEL	
,,,	FPT_RCV.3/GP, FDP_ACC.2/ADEL, FDP_ACF.1/ADEL,	
O.DELETION	FDP_RIP.1/ADEL, FPT_FLS.1/ADEL, FMT_MSA.1/ADEL,	
	FMT_MSA.3/ADEL, FMT_SMR.1/ADEL	
	FCO_NRO.2/GP, FDP_IFC.2/GP-ELF, FDP_IFF.1/GP-ELF,	
O.LOAD	FDP_UIT.1/GP, FIA_UID.1/GP, FTP_ITC.1/GP, FIA_UAU.1/GP,	
	FIA_UAU.4/GP, FCS_COP.1/GP-DAP_SHA, FCS_COP.1/GP-	
	DAP_VER, FCO_NRO.2/GP-DAP	
O.INSTALL	FDP_ITC.2/GP-ELF, FPT_FLS.1/GP, FPT_RCV.3/GP, FCS_COP.1/GP-	
	DAP_SHA, FCS_COP.1/GP-DAP_VER, FCO_NRO.2/GP-DAP	
O.SCP.IC	FPT_FLS.1/JCS	
O.SCP.RECOVERY	FPT_RCV.3/OS	
O.SCP-SUPPORT	FPT_RCV.4/OS	
O.SENSITIVE_ARRAYS_INTEG	FDP_SDI.2/ARRAY	
O.SENSITIVE_RESULTS_INTEG	FDP_SDI.2/RESULT	

Table 20: TOE Security Objectives coverage by SFRs – Mapping table

# 9.3.2. <u>TOE security objectives coverage – Rationale</u>

**O.CARD-MANAGEMENT** is fulfilled by the following SFRs:

- FDP\_UIT.1/GP ensures the integrity of card management operations.
- FDP\_UCT.1/GP ensures the confidentiality of card management operations.
- FDP\_ROL.1/GP ensures the rollback of the installation or removal operation on the executable files and application instances.
- FDP\_ITC.2/GP-ELF enforces the ELF loading information flow policy when importing ELFs.

- FDP\_ITC.2/GP-KL enforces the Data & Key information flow policy when importing keys and data.
- FPT\_FLS.1/GP requires the card to preserve a secure state when failures occur during loading/installing/deleting an Executable File / application instance.
- FDP\_IFC.2/GP-ELF, FDP\_IFF.1/GP-ELF, FDP\_IFC.2/GP-KL, FDP\_IFF.1/GP-KL enforce the information flow control policy for managing, authenticating, and protecting the Card management commands and responses between off-card and on-card entities.
- FIA\_UID.1/GP, FIA\_UAU.1/GP and FIA\_UAU.4/GP ensure appropriate identification and authentication mechanisms. In addition, these SFRs specify the actions being performed before the authentication of the origin of the received APDU commands takes place.
- FCO\_NRO.2/GP enforces the evidence of the origin during the loading of Executable Load Files, SD/Application data and keys.
- FPR\_UNO.1/GP enforces the invisibility of the imported keys and the encryption, decryption, signature generation and verification cryptographic mechanisms on SD/Application keys and data.
- FPT\_TDC.1/GP specifies requirements preventing any possible misinterpretation of the Security Domain keys used to implement a Secure Channel when those are loaded from the off-card entity.
- FTP\_ITC.1/GP requires a trusted channel for authenticating the card management commands and for securely protecting (authenticity, integrity, and/or confidentiality) the loading of ELF/data.
- FMT\_MSA.1/GP and FMT\_MSA.3/GP specify security attributes enabling to:
  - Ensure the authenticity, integrity, and/or confidentiality of card management commands;
  - Enforce the TOE Life cycle management and transitions.
- FMT\_SMF.1/GP enforces the card management operations (Loading, Installation, etc.), the privileges, the life cycle states and transition by defining the protective actions for the belonging commands.
- FMT\_SMR.1/GP maintains the roles S.OPEN, ISD, SSD, Application, and their associated Life Cycle states. In addition, it maintains the Application Provider, Controlling Authority roles and specifies the authorized roles enabled for sending and authenticating card management commands. These commands have to be protected with regard to integrity, authenticity, and confidentiality.
- FPT\_RCV.3/GP ensures safe recovery from failure.
- FIA\_AFL.1/GP supports the objective by bounding the number of signatures that the attacker may try to attach to a message to authenticate its origin.
- FDP\_ACC.1/GP-GS, FDP\_ACF.1/GP-GS enforce the GlobalPlatform Services access control policy for managing the registration, deregistration, and access of the Global Service.
- FMT\_MSA.1/GP-GS and FMT\_MSA.3/GP-GS specify security attributes that support management of the Global Service privilege, the service name and AID.
- FMT\_SMR.1/GP-GS maintains the roles S.OPEN, Global Services Application and their associated Life Cycle states.
- FMT\_SMF.1/GP-GS enforces the management of Global Services Applications (Registering, Deregistering, Accessing).
- FCS\_COP.1/GP-DAP\_SHA, FCS\_COP.1/GP-DAP\_VER, FCO\_NRO.2/GP-DAP ensure that ELFs received by the TOE have been generated by an authorized actor (integrity and authenticity evidence).
- FTP\_TRP.1/GP-TF ensures that a trusted path is enforced for application personalization through the GlobalPlatform Trusted Framework.

## **O.DOMAIN-RIGHTS** is fulfilled by the following SFRs:

- FDP\_IFC.2/GP-ELF, FDP\_IFF.1/GP-ELF, FDP\_IFC.2/GP-KL, FDP\_IFF.1/GP-KL enforce the ELF, data and keys loading information flow control policy for managing, authenticating and protecting the Card management commands and responses between off-card and on-card entities.
- FIA\_UID.1/GP, FIA\_UAU.1/GP and FIA\_UAU.4/GP ensure appropriate identification and authentication mechanisms. In addition, these SFRs specify the actions being performed before the authentication of the origin of the received APDU commands takes place.

- FTP\_ITC.1/GP requires a trusted channel for authenticating the card management commands and for securely protecting (authenticity, integrity, and/or confidentiality) the loading of ELF/data.
- FCO\_NRO.2/GP enforces the evidence of the origin during the loading of Executable Load Files, SD/Application data and keys.
  - FMT\_MSA.1/GP and FMT\_MSA.3/GP specify security attributes enabling to:
    - Ensure the authenticity, integrity, and/or confidentiality of card management commands;
    - Enforce the TOE Life cycle management and transitions.
- FMT\_SMF.1/GP enforces the card management operations (Loading, Installation, etc.), the privileges, the life cycle states and transition by defining the protective actions for the belonging commands.
- FMT\_SMR.1/GP maintains the roles S.OPEN, ISD, SSD, Application, and their associated Life Cycle states. In addition, it maintains the Application Provider, Controlling Authority roles and specifies the authorized roles enabled for sending and authenticating card management commands. These commands have to be protected with regard to integrity, authenticity, and confidentiality.

### **O.APPLI-AUTH** is fulfilled by the following SFRs:

- FDP\_IFC.2/GP-ELF, FDP\_IFF.1/GP-ELF enforce the ELF loading information flow control policy for managing, authenticating, and protecting the Card management commands.
- FDP\_ITC.2/GP-ELF enforces the ELF loading information flow policy when importing ELFs.
- FTP\_ITC.1/GP requires a trusted channel for authenticating the card management commands and for securely protecting (authenticity, integrity, and/or confidentiality) the loading of ELF/data.
- FMT\_MSA.1/GP and FMT\_MSA.3/GP specify security attributes enabling to:
  - Ensure the authenticity, integrity, and/or confidentiality of card management commands;
  - Enforce the TOE Life cycle management and transitions.
- FMT\_SMR.1/GP maintains the roles S.OPEN, ISD, SSD, Application, and their associated Life Cycle states. In addition, it maintains the Application Provider, Controlling Authority roles and specifies the authorized roles enabled for sending and authenticating card management commands. These commands have to be protected with regard to integrity, authenticity, and confidentiality.
- FCS\_COP.1/GP-DAP\_SHA, FCS\_COP.1/GP-DAP\_VER, FCO\_NRO.2/GP-DAP ensure that ELFs received by the TOE have been generated by an authorized actor (integrity and authenticity evidence).

## **O.SECURITY-DOMAINS** is fulfilled by the following SFRs:

- FMT\_SMF.1/GP enforces the card management operations (Loading, Installation, etc.), the privileges, the life cycle states and transition by defining the protective actions for the belonging commands.
- FMT\_SMR.1/GP maintains the roles S.OPEN, ISD, SSD, Application, and their associated Life Cycle states. In addition, it maintains the Application Provider, Controlling Authority roles and specifies the authorized roles enabled for sending and authenticating card management commands. These commands have to be protected with regard to integrity, authenticity, and confidentiality.
- FMT\_MSA.1/GP and FMT\_MSA.3/GP specify security attributes enabling to:
  - Ensure the authenticity, integrity, and/or confidentiality of card management commands;
  - Enforce the TOE Life cycle management and transitions.

### **O.COMM-AUTH** is fulfilled by the following SFRs:

- FTP\_ITC.1/GP requires a trusted channel for authenticating the card management commands and for securely protecting (authenticity, integrity, and/or confidentiality) the loading of ELF/data.
- FMT\_SMR.1/GP maintains the roles S.OPEN, ISD, SSD, Application, and their associated Life Cycle states. In addition, it maintains the Application Provider, Controlling Authority roles and specifies the authorized roles enabled for sending and authenticating card management

commands. These commands have to be protected with regard to integrity, authenticity and confidentiality.

- FDP\_IFC.2/GP-ELF, FDP\_IFF.1/GP-ELF, FDP\_IFC.2/GP-KL, FDP\_IFF.1/GP-KL enforce the ELF, data and keys loading information flow control policy for managing, authenticating, and protecting the Card management commands and responses between off-card and on-card entities.
- FMT\_MSA.1/GP and FMT\_MSA.3/GP specify security attributes enabling to:
  - Ensure the authenticity, integrity, and/or confidentiality of card management commands;
  - Enforce the TOE Life cycle management and transitions.
- FIA\_UID.1/GP, FIA\_UAU.1/GP and FIA\_UAU.4/GP ensure appropriate identification and authentication mechanisms. In addition, these SFRs specify the actions being performed before the authentication of the origin of the received APDU commands takes place.
- FCS\_COP.1/GP-SCP specifies the cryptographic operations and algorithms that shall be applied for the authorization of the card management commands.
- FMT\_SMF.1/GP enforces the card management operations (Loading, Installation, etc.), the privileges, the life cycle states and transition by defining the protective actions for the belonging commands.

### **O.COMM-INTEGRITY** is fulfilled by the following SFRs:

- FTP\_ITC.1/GP requires a trusted channel for authenticating the card management commands and for securely protecting (authenticity, integrity, and/or confidentiality) the loading of ELF/data.
- FMT\_SMF.1/GP enforces the card management operations (Loading, Installation, etc.), the privileges, the life cycle states and transition by defining the protective actions for the belonging commands.
- FMT\_SMR.1/GP maintains the roles S.OPEN, ISD, SSD, Application, and their associated Life Cycle states. In addition, it maintains the Application Provider, Controlling Authority roles and specifies the authorized roles enabled for sending and authenticating card management commands. These commands have to be protected with regard to integrity, authenticity, and confidentiality.
- FDP\_IFC.2/GP-ELF, FDP\_IFF.1/GP-ELF, FDP\_IFC.2/GP-KL, FDP\_IFF.1/GP-KL enforce the ELF, data and keys loading information flow control policy for managing, authenticating, and protecting the Card management commands and responses between off-card and on-card entities.
- FMT\_MSA.1/GP and FMT\_MSA.3/GP specify security attributes enabling to:
  - Ensure the authenticity, integrity, and/or confidentiality of card management commands;
  - Enforce the TOE Life cycle management and transitions.
- FCS\_COP.1/GP-SCP specifies the cryptographic operations and algorithms that shall be used to ensure the integrity of the card management commands.
- FMT\_SMF.1/GP enforces the card management operations (Loading, Installation, etc.), the privileges, the life cycle states and transition by defining the protective actions for the belonging commands.

### **O.COMM-CONFIDENTIALITY** is fulfilled by the following SFRs:

- FTP\_ITC.1/GP requires a trusted channel for authenticating the card management commands and for securely protecting (authenticity, integrity, and/or confidentiality) the loading of ELF/data.
- FMT\_SMF.1/GP enforces the card management operations (Loading, Installation, etc.), the privileges, the life cycle states and transition by defining the protective actions for the belonging commands.
- FMT\_SMR.1/GP maintains the roles S.OPEN, ISD, SSD, Application, and their associated Life Cycle states. In addition, it maintains the Application Provider, Controlling Authority roles and specifies the authorized roles enabled for sending and authenticating card management commands. These commands have to be protected with regard to integrity, authenticity, and confidentiality.
- FDP\_IFC.2/GP-ELF, FDP\_IFF.1/GP-ELF, FDP\_IFC.2/GP-KL, FDP\_IFF.1/GP-KL enforce the ELF, data and keys loading information flow control policy for managing, authenticating, and

protecting the Card management commands and responses between off-card and on-card entities.

- FMT\_MSA.1/GP and FMT\_MSA.3/GP specify security attributes enabling to:
  - Ensure the authenticity, integrity, and/or confidentiality of card management commands;
  - Enforce the TOE Life cycle management and transitions.
- FCS\_COP.1/GP-SCP specifies the cryptographic operations and algorithms that shall be used to ensure the confidentiality of the card management commands (decryption of the card management commands).

**O.NO-KEY-REUSE** is fulfilled by the following SFRs:

- FIA\_UAU.4/GP enforces the objective by requesting the TSF to prevent the reuse of authentication data related to the implementation of Secure Channels.
- FIA\_AFL.1/GP supports the objective by bounding the number of signatures that the attacker may try to attach to a message to authenticate its origin.

### **O.PRIVILEGES-MANAGEMENT** is fulfilled by the following SFRs:

- FMT\_MTD.1/GP-PR, FMT\_MTD.3/GP cover Privileges Assignment and Management functions.
- FMT\_SMF.1/GP enforces the card management operations (Loading, Installation, etc.), the privileges, the life cycle states and transition by defining the protective actions for the belonging commands.
- FMT\_SMR.1/GP maintains the roles S.OPEN, ISD, SSD, Application, and their associated Life Cycle states. In addition, it maintains the Application Provider, Controlling Authority roles and specifies the authorized roles enabled for sending and authenticating card management commands. These commands have to be protected with regard to integrity, authenticity and confidentiality.

### **O.LC-MANAGEMENT** is fulfilled by the following SFRs:

- FMT\_MTD.1/GP-LC, FMT\_MTD.3/GP cover Life Cycle Management functions and transitions.
- FMT\_SMF.1/GP enforces the card management operations (Loading, Installation, etc.), the privileges, the life cycle states and transition by defining the protective actions for the belonging commands.
- FMT\_SMR.1/GP maintains the roles S.OPEN, ISD, SSD, Application, and their associated Life Cycle states. In addition, it maintains the Application Provider, Controlling Authority roles and specifies the authorized roles enabled for sending and authenticating card management commands. These commands have to be protected with regard to integrity, authenticity, and confidentiality.
- FMT\_MSA.1/GP and FMT\_MSA.3/GP specify security attributes enabling to:
  - Ensure the authenticity, integrity, and/or confidentiality of card management commands;
  - Enforce the TOE Life cycle management and transitions.

**O.CLFDB-DECIPHER** is fulfilled by FCS\_COP.1/GP-CLFDB which specifies the cryptographic operations and algorithms that shall be used to decrypt the Ciphered Load File Data Block when it is received by the SE.

**O.GLOBAL-CVM** is fulfilled by FPR\_UNO.1/GP-CVM which ensures that unauthorized users are unable to observe the comparison on Global PIN.

**O.CVM-BLOCK** is fulfilled by FIA\_AFL.1.1/GP-CVM which detects the authentication failure attempts related to user authentication using CVM.

**O.CVM-MGMT** is fulfilled by the following SFRs:

- FPR\_UNO.1/GP-CVM ensures that unauthorized users are unable to observe the comparison on Global PIN.
- FIA\_AFL.1.1/GP-CVM detects the authentication failure attempts related to user authentication using CVM.

**O.RECEIPT** is fulfilled by the following SFRs:

- FCO\_NRR.1/GP-RECEIPT generates evidence of receipt for received card management operation requests.
- FCS\_COP.1/GP-RECEIPT ensures that the card management command has been successfully processed by computing the Receipt signature.

**O.TOKEN** is fulfilled by the following SFRs:

- FCO\_NRO.2/GP-TOKEN generates an evidence of origin for 'ELF with Token Verification' received from the off-card entity.
- FCS\_COP.1/GP-TOKEN ensures that the card management command is authorized by verifying the Token signature.

**O.CCCM** is fulfilled by the following SFRs:

- FCS\_CKM.1/GP-CCCM addresses the on-card generation of RGK under the Pull Mode.
- FCS\_COP.1/GP-CCCM specifies the cryptographic algorithms used to personalize the APSD.
- FDP\_IFC.2/GP-CCCM and FDP\_IFF.1/GP-CCCM enforce the information flow control policy for managing, authenticating, and protecting the Confidential Card management commands and responses between off-card and on-card entities.
- FMT\_MSA.1/GP-CCCM and FMT\_MSA.3/GP-CCCM specify security attributes protecting the confidentiality of card management commands, and enforcing the Confidential Personalization of Secure Channel Keys.
- FTP\_ITC.1/GP-CCCM requires a trusted channel for the confidential Personalization of Secure Channel Keys, APSD, and the confidential loading of applications by an Application Provider as defined in [Amd A].

**O.ELF\_AUTHORISED** is fulfilled by the following SFRs:

- Only the entity authenticated at the SD to which an ELF belongs can upgrade the ELF. That entity must have access rights to the security domain according to the ELF upgrade access control policy (FDP\_ACC.1/GP-ELFU, FDP\_ACF.1/GP-ELFU).
- FMT\_MSA.3/GP-ELFU enforces the access control policy by providing restrictive default values for security attributes defined in FDP\_ACF.1.1/GP-ELFU.
- FMT\_MSA.1/GP-ELFU enforces the access control policy by restricting the ability to set and maintain the security attributes defined in FDP\_ACF.1.1/GP-ELFU to the S.OPEN.
- FMT\_SMF.1/GP-ELFU contributes to this objective by specifying the management functions available to load an authorized ELF

**O.ELF\_INTEGRITY** is related to the integrity of the upgraded ELF being loaded onto the platform, which is protected by the Secure Channel protocol (FIA\_UID.1/GP) and the ELF upgrade access control policy (FDP\_ACC.1/GP-ELFU, FDP\_ACF.1/GP-ELFU).

**O.ELF\_APP\_DATA** is fulfilled by FPT\_FLS.1/GP-ELFU which contributes to this objective by preventing the use of corrupted application data.

**O.ELF\_SESSION** is fulfilled by the following SFRs:

- FMT\_SMF.1/GP-ELFU contributes to this Objective by defining the start & end of the ELF\_UPGRADE session.
- FIA\_UID.1/GP specifies the actions that can be performed before the origin of the APDU commands that the card receives has been authorized.

**O.ELF\_DELE\_IRR** is fulfilled by FDP\_ROL.1/GP-ELFU which contributes to this objective by preserving the completion of the deletion operation.

**O.ELF\_DATA\_PRO** is fulfilled by FDP\_RIP.1/ADEL which ensures that contents of resources are only available to subjects having explicitly granted access to these resources.

**O.SECURE\_LOAD\_ACODE** is fulfilled by the following SFRs:

- FDP\_ACC.1/OS-UPDATE and FDP\_ACF.1/OS-UPDATE enforce the OS Update Access Control Policy on the loading, installation, and activation of additional code.
- FMT\_MSA.3/OS-UPDATE specifies security attributes that support management of the loading, installation, and activation of additional code.

- FMT\_SMR.1/OS-UPDATE maintains the role of OS Developer, which is responsible for signature verification and decryption of additional code before Loading, Installation, and Activation.
- FMT\_SMF.1/OS-UPDATE manages the activation of additional code.
- FCS\_COP.1/OS-UPDATE-VER specifies the cryptographic algorithms used to perform digital signature verification of the additional code to be loaded.

### **O.SECURE\_AC\_ACTIVATION** is fulfilled by the following SFRs:

- FDP\_ACC.1/OS-UPDATE and FDP\_ACF.1/OS-UPDATE enforce the OS Update Access Control Policy on the loading, installation, and activation of additional code.
- FMT\_MSA.3/OS-UPDATE specifies security attributes that support management of the loading, installation, and activation of additional code.
- FMT\_SMR.1/OS-UPDATE maintains the role of OS Developer, which is responsible for signature verification and decryption of additional code before Loading, Installation, and Activation.
- FMT\_SMF.1/OS-UPDATE manages the activation of additional code.
- FPT\_FLS.1/OS-UPDATE ensures that the TOE remains in a secure state in case of interruption or incident which prevents the forming of the Updated TOE.

## **O.TOE\_IDENTIFICATION** is fulfilled by the following SFRs:

- FDP\_ACC.1/OS-UPDATE and FDP\_ACF.1/OS-UPDATE enforce the OS Update Access Control Policy on the loading, installation, and activation of additional code.
- FIA\_ATD.1/OS-UPDATE maintains the additional code ID for each activated additional code.
- FMT\_MSA.3/OS-UPDATE specifies security attributes that support management of the loading, installation, and activation of additional code.
- FMT\_SMR.1/OS-UPDATE maintains the role of OS Developer, which is responsible for signature verification and decryption of additional code before Loading, Installation, and Activation.
- FMT\_SMF.1/OS-UPDATE manages the activation of additional code.

### **O.CONFID-OS-UPDATE.LOAD** is fulfilled by the following SFRs:

- FDP\_ACC.1/OS-UPDATE and FDP\_ACF.1/OS-UPDATE enforce the OS Update Access Control Policy on the loading, installation, and activation of additional code.
- FMT\_MSA.3/OS-UPDATE specifies security attributes that support management of the loading, installation, and activation of additional code.
- FMT\_SMR.1/OS-UPDATE maintains the role of OS Developer, which is responsible for signature verification and decryption of additional code before Loading, Installation, and Activation.
- FMT\_SMF.1/OS-UPDATE manages the activation of additional code.
- FTP\_TRP.1/OS-UPDATE provides a trusted path during the transmission of the additional code to the TOE for loading.
- FCS\_COP.1/OS-UPDATE-DEC specifies the cryptographic algorithms used to decrypt the additional code prior to installation.

**O.SID** is fulfilled by the following SFRs:

- FDP\_ITC.2/GP-ELF enforces the ELF loading information flow policy when importing ELFs.
- FDP\_ITC.2/GP-KL enforces the Data & Key information flow policy when importing keys and data.
- FMT\_MSA.1/GP and FMT\_MSA.3/GP specify security attributes enabling to:
  - Ensure the authenticity, integrity, and/or confidentiality of card management commands;
    - Enforce the TOE Life cycle management and transitions.
- FMT\_SMF.1/GP enforces the card management operations (Loading, Installation, etc.), the privileges, the life cycle states and transition by defining the protective actions for the belonging commands.
- FMT\_SMR.1/GP maintains the roles S.OPEN, ISD, SSD, Application, and their associated Life Cycle states. In addition, it maintains the Application Provider, Controlling Authority roles and specifies the authorized roles enabled for sending and authenticating card management commands. These commands have to be protected with regard to integrity, authenticity, and confidentiality.

- As stated in [PP-JCS], subjects' identity is AID-based (applets, packages and CAP files), and is met by FIA\_ATD.1/AID, FMT\_MSA.1/JCRE, FMT\_MSA.1/JCVM, FMT\_MSA.1/ADEL, FMT\_MSA.3/ADEL, FMT\_MSA.3/FIREWALL, FMT\_MSA.3/JCVM, FMT\_SMF.1/ADEL, FMT\_MTD.1/JCRE and FMT\_MTD.3/JCRE.
- As stated in [PP-JCS], installation procedures ensure protection against forgery (the AID of an applet is under the control of the TSF) or re-use of identities (FIA\_UID.2/AID, FIA\_USB.1/AID).

**O.FIREWALL** is fulfilled by the following SFRs:

- FMT\_MSA.1/GP and FMT\_MSA.3/GP specify security attributes enabling to:
  - Ensure the authenticity, integrity, and/or confidentiality of card management commands;
  - Enforce the TOE Life cycle management and transitions.
- FMT\_SMF.1/GP enforces the card management operations (Loading, Installation, etc.), the privileges, the life cycle states and transition by defining the protective actions for the belonging commands.
- FMT\_SMR.1/GP maintains the roles S.OPEN, ISD, SSD, Application, and their associated Life Cycle states. In addition, it maintains the Application Provider, Controlling Authority roles and specifies the authorized roles enabled for sending and authenticating card management commands. These commands have to be protected with regard to integrity, authenticity and confidentiality.
- FDP\_ITC.2/GP-ELF enforces the ELF loading information flow policy when importing ELFs.
- FDP\_ITC.2/GP-KL enforces the Data & Key information flow policy when importing keys and data.
- As stated in [PP-JCS], this objective is also met by the FIREWALL access control policy FDP\_ACC.2/FIREWALL and FDP\_ACF.1/FIREWALL, the JCVM information flow control policy (FDP\_IFF.1/JCVM, FDP\_IFC.1/JCVM). The functional requirements of the class FMT (FMT\_MTD.1/JCRE, FMT\_MTD.3/JCRE, FMT\_SMR.1, FMT\_SMF.1, FMT\_SMR.1/ADEL, FMT\_SMF.1/ADEL, FMT\_MSA.2/FIREWALL\_JCVM, FMT\_MSA.3/FIREWALL, FMT\_MSA.3/JCVM, FMT\_MSA.1/ADEL, FMT\_MSA.3/ADEL, FMT\_MSA.1/JCRE, FMT\_MSA.1/JCVM) also indirectly contribute to meet this objective.

**O.GLOBAL\_ARRAYS\_CONFID** coverage: only arrays can be designated as global, and the only global arrays required in the Java Card API are the APDU buffer, the global byte array input parameter (bArray) to an applet's install method and the global arrays created by the JCSystem.makeGlobalArray(...) method. The clearing requirement of these arrays is met by FDP\_RIP.1/APDU, FDP\_RIP.1/GlobalArray and FDP\_RIP.1/bArray respectively. The JCVM information flow control policy (FDP\_IFF.1/JCVM, FDP\_IFC.1/JCVM) prevents an application from keeping a pointer to a shared buffer, which could be used to read its contents when the buffer is being used by another application.

**O.GLOBAL\_ARRAYS\_INTEG** is met by the JCVM information flow control policy (FDP\_IFF.1/JCVM, FDP\_IFC.1/JCVM), which prevents an application from keeping a pointer to the APDU buffer of the card, to the global byte array of the applet's install method or to the global arrays created by the JCSystem.makeGlobalArray(...) method. Such a pointer could be used to access and modify it when the buffer is being used by another application.

**O.ARRAY\_VIEWS\_CONFID** coverage: array views have security attributes of temporary objects where the JCVM information flow control policy (FDP\_IFF.1/JCVM, FDP\_IFC.1/JCVM) prevents an application from storing a reference to the array view. Furthermore, array views may not have ATTR\_READABLE\_VIEW security attribute which ensures that no application can read the contents of the array view.

**O.ARRAY\_VIEWS\_INTEG** coverage: array views have security attributes of temporary objects where the JCVM information flow control policy (FDP\_IFF.1/JCVM, FDP\_IFC.1/JCVM) prevents an application from storing a reference to the array view. Furthermore, array views may not have ATTR\_WRITABLE\_VIEW security attribute which ensures that no application can alter the contents of the array view.

**O.NATIVE** is covered by FDP\_ACF.1/FIREWALL: the only means to execute native code is the invocation of a Java Card API method. This objective mainly relies on the environmental objective OE.CAP\_FILE, which uphold the assumption A.CAP\_FILE.

**O.OPERATE** is fulfilled by the following SFRs:

- FPT\_FLS.1/GP requires the card to preserve a secure state when failures occur during loading/installing/deleting an Executable File / application instance
- FPT\_RCV.3/GP ensures safe recovery from failure
- As stated in [PP-JCS], the TOE is protected in various ways against applets' actions (FPT\_TDC.1, the FIREWALL access control policy FDP\_ACC.2/FIREWALL and FDP\_ACF.1/FIREWALL), and is able to detect and block various failures or security violations during usual working (FPT\_FLS.1/ADEL, FPT\_FLS.1/JCS, FPT\_FLS.1/ODEL, FAU\_ARP.1). Its security-critical parts and procedures are also protected: applets' installation may be cleanly aborted (FDP\_ROL.1/FIREWALL), communication with external users and their internal subjects is well-controlled (FIA\_ATD.1/AID, FIA\_USB.1/AID) to prevent alteration of TSF data (also protected by components of the FPT class).

**O.REALLOCATION** is satisfied by the following SFRs: FDP\_RIP.1/APDU, FDP\_RIP.1/GlobalArray, FDP\_RIP.1/bArray, FDP\_RIP.1/ABORT, FDP\_RIP.1/KEYS, FDP\_RIP.1/TRANSIENT,

FDP\_RIP.1/ODEL, FDP\_RIP.1/OBJECTS, FDP\_RIP.1/ADEL, which imposes that the contents of the re-allocated block shall always be cleared before delivering the block.

**O.RESOURCES** is fulfilled by the following SFRs:

- FPT\_RCV.3/GP ensures safe recovery from failure.
- FMT\_SMF.1/GP enforces the card management operations (Loading, Installation, etc.), the privileges, the life cycle states and transition by defining the protective actions for the corresponding commands.
- FMT\_SMR.1/GP maintains the roles S.OPEN, ISD, SSD, Application, and their associated Life Cycle states. In addition, it maintains the Application Provider and the Controlling Authority roles and specifies the authorized roles that are allowed to send and authenticate the card management commands. These commands have to be protected with regard to integrity, authenticity, and confidentiality.
- FPT\_FLS.1/GP requires the card to preserve a secure state when failures occur during loading/installing/deleting of an Executable File / application instance.
- As stated in [PP-JCS], the TSF detects stack/memory overflows during execution of applications (FAU\_ARP.1, FPT\_FLS.1/ADEL, FPT\_FLS.1/JCS, FPT\_FLS.1/ODEL). Failed installations are not to create memory leaks (FDP\_ROL.1/FIREWALL) as well. Memory management is controlled by the TSF (FMT\_MTD.1/JCRE, FMT\_MTD.3/JCRE, FMT\_SMR.1, FMT\_SMF.1, FMT\_SMR.1/ADEL and FMT\_SMF.1/ADEL).

**O.ALARM** is fulfilled by the following SFRs:

- FPT\_FLS.1/GP requires the card to preserve a secure state when failures occur during loading/installing/deleting an Executable File / application instance.
- As stated in [PP-JCS], O.ALARM is also met by FPT\_FLS.1/JCS, FPT\_FLS.1/ADEL, FPT\_FLS.1/ODEL which guarantee that a secure state is preserved by the TSF when failures occur, and FAU\_ARP.1 which defines TSF reaction upon detection of a potential security violation.

**O.CIPHER** is fulfilled by the following SFRs:

- FCS\_CKM.1/GP-SCP specifies the algorithm, key sizes, and standards used for the generation of session keys.
- FCS\_COP.1/GP-SCP specifies the cryptographic operations and algorithms that shall be used to establish a Secure Channel to protect the card management commands.
- FCS\_COP.1/GP-DAP\_SHA and FCS\_COP.1/GP-DAP\_VER ensure that the loaded Executable Application is legitimate by specifying the algorithm to be used in order to verify the DAP signature of the Verification Authority.
- FCO\_NRO.2/GP-DAP generates an evidence of origin for 'ELF with DAP' received from the off-card entity.
- As stated in PP-JCS], O.CIPHER is also covered by FCS\_CKM.1/TDES, FCS\_CKM.1/AES, FCS\_CKM.1/RSA, FCS\_CKM.1/ECDSA, FCS\_CKM.1/HMAC, FCS\_CKM.4,

FCS\_COP.1/TDES\_CIPHER, FCS\_COP.1/TDES\_MAC, FCS\_COP.1/AES\_CIPHER, FCS\_COP.1/AES\_MAC, FCS\_COP.1/RSA\_SIGN, FCS\_COP.1/RSA\_CIPHER, FCS\_COP.1/ECDSA\_SIGN, FCS\_COP.1/ECDH, FCS\_COP.1/Hash, FCS\_COP.1/HMAC, FCS\_COP.1/CRC and FCS\_COP.1/DH. The SFR FPR\_UNO.1 contributes in covering this security objective and controls the observation of the cryptographic operations which may be used to disclose the keys.

**O.RNG** is directly covered by FCS\_RNG.1 which ensures the cryptographic quality of random number generation.

**O.KEY-MNGT** is fulfilled by the following SFRs:

- FPT\_TDC.1/GP specifies requirements preventing any possible misinterpretation of the Security Domain keys used to implement a Secure Channel when those are loaded form the off-card entity.
- FCS\_CKM.1/GP-SCP specifies the algorithm, key sizes, and standards used for the generation of session keys.
- FCS\_COP.1/GP-SCP specifies the cryptographic operations and algorithms that shall be used to establish a Secure Channel to protect the card management commands.
- As stated in [PP-JCS], this objective is also covered by FCS\_CKM.1/TDES, FCS\_CKM.1/AES, FCS\_CKM.1/RSA, FCS\_CKM.1/ECDSA, FCS\_CKM.1/HMAC, FCS\_CKM.4, FCS\_COP.1/TDES\_CIPHER, FCS\_COP.1/TDES\_MAC, FCS\_COP.1/AES\_CIPHER, FCS\_COP.1/AES\_MAC, FCS\_COP.1/RSA\_SIGN, FCS\_COP.1/RSA\_CIPHER, FCS\_COP.1/ECDSA\_SIGN, FCS\_COP.1/ECDH, FCS\_COP.1/Hash, FCS\_COP.1/HMAC, FCS\_COP.1/DH, FPR\_UNO.1, FDP\_RIP.1/ODEL, FDP\_RIP.1/OBJECTS, FDP\_RIP.1/APDU, FDP\_RIP.1/GlobalArray, FDP\_RIP.1/bArray, FDP\_RIP.1/ABORT, FDP\_RIP.1/KEYS, FDP\_RIP.1/ADEL and FDP\_RIP.1/TRANSIENT.

**O.PIN-MNGT** is ensured by FDP\_RIP.1/ODEL, FDP\_RIP.1/OBJECTS, FDP\_RIP.1/APDU, FDP\_RIP.1/GlobalArray, FDP\_RIP.1/bArray, FDP\_RIP.1/ABORT, FDP\_RIP.1/KEYS, FDP\_RIP.1/ADEL, FDP\_RIP.1/TRANSIENT, FPR\_UNO.1, FDP\_ROL.1/FIREWALL and FDP\_SDI.2/DATA security functional requirements. The TSFs behind these are implemented by API classes. The firewall security functions FDP\_ACC.2/FIREWALL and FDP\_ACF.1/FIREWALL shall protect the access to private and internal data of the objects.

**O.TRANSACTION** is directly met by FDP\_ROL.1/FIREWALL, FDP\_RIP.1/ABORT, FDP\_RIP.1/ODEL, FDP\_RIP.1/APDU, FDP\_RIP.1/GlobalArray, FDP\_RIP.1/bArray, FDP\_RIP.1/KEYS, FDP\_RIP.1/ADEL, FDP\_RIP.1/TRANSIENT and FDP\_RIP.1/OBJECTS.

**O.OBJ-DELETION** specifies that deletion of objects is secure. The security objective is met by the security functional requirements FDP\_RIP.1/ODEL and FPT\_FLS.1/ODEL.

**O.DELETION** is fulfilled by the following SFRs:

- FPT\_RCV.3/GP ensures safe recovery from failure
- As stated in [PP-JCS], this security objective specifies that applet and CAP file deletion must be secure. The non-introduction of security holes is ensured by the ADEL access control policy (FDP\_ACC.2/ADEL, FDP\_ACF.1/ADEL). The integrity and confidentiality of data that does not belong to the deleted applet or CAP file is a by-product of this policy as well. Nonaccessibility of deleted data is met by FDP\_RIP.1/ADEL and the TSFs are protected against possible failures of the deletion procedures (FPT\_FLS.1/ADEL). The security functional requirements of the class FMT (FMT\_MSA.1/ADEL, FMT\_MSA.3/ADEL, FMT\_SMR.1/ADEL) included in the group ADELG also contribute to meet this objective.

**O.LOAD** is fulfilled by the following SFRs:

- FCO\_NRO.2/GP enforces the evidence of the origin during the loading of Executable Load Files, SD/Application data and keys.
- FDP\_IFC.2/GP-ELF and FDP\_IFF.1/GP-ELF enforce the ELF loading information flow control policy for managing, authenticating, and protecting the card management commands.
- FDP\_UIT.1/GP ensures the integrity of the card management operations.

- FIA UID.1/GP, FIA UAU.1/GP and FIA UAU.4/GP ensure appropriate identification and authentication mechanisms. In addition, these SFRs specify the actions being performed before the authentication of the origin of the received APDU commands takes place.
- FTP ITC.1/GP requires a trusted channel for authenticating the card management commands and for securely protecting (authenticity, integrity, and/or confidentiality) the loading of ELF/data.
- FCS COP.1/GP-DAP SHA and FCS COP.1/GP-DAP VER ensure that the loaded Executable Application is legitimate by specifying the algorithm to be used in order to verify the DAP signature of the Verification Authority.
- FCO\_NRO.2/GP-DAP generates an evidence of origin for 'ELF with DAP' received from the off-card entity.

**O.INSTALL** is fulfilled by the following SFRs:

- FDP\_ITC.2/GP-ELF enforces the ELF loading information flow policy when importing ELFs.
- FPT FLS.1/GP requires the card to preserve a secure state when failures occur during loading/installing/deleting an Executable File / application instance.
- FPT RCV.3/GP ensures safe recovery from failure.
- FCS COP.1/GP-DAP SHA and FCS COP.1/GP-DAP VER ensure that the loaded Executable Application is legitimate by specifying the algorithm to be used in order to verify the DAP signature of the Verification Authority.
- FCO NRO.2/GP-DAP generates an evidence of origin for 'ELF with DAP' received from the off-card entity.

**O.SCP.IC** coverage: the IC is a part of the TOE supporting TSFs of the upper layer of the TOE and more specially FPT FLS.1/JCS.

**O.SCP.RECOVERY** coverage: the SCP is a part of the TOE supporting TSFs of the upper layer of the TOE, especially for recovery operations as dealt with in FPT RCV.3/OS.

**O.SCP-SUPPORT** coverage: the SCP is a part of the TOE supporting TSFs of the upper layer of the TOE, especially for recovery operations as dealt with in FPT RCV.4/OS.

**O.SENSITIVE ARRAYS INTEG** is covered directly by FDP SDI.2/ARRAY which ensures that integrity errors related to the user data stored in sensitive arrays are detected by the TOE

**O.SENSITIVE RESULTS INTEG** is covered directly by FDP SDI.2/RESULT which ensures that integrity errors related to the sensitive API result are detected by the TOE.

9.3.3.	SFR dependency rationale	

Security Functional Requirement	CC dependencies	Satisfied dependencies
FDP_IFC.2/GP-ELF	(FDP_IFF.1)	FDP_IFF.1/GP-ELF
FDP_IFF.1/GP-ELF	(FDP_IFC.1) and (FMT_MSA.3)	FDP_IFC.2/GP-ELF FMT_MSA.3/GP
FDP_ITC.2/GP-ELF	(FDP_ACC.1 or FDP_IFC.1) and (FPT_TDC.1) and (FTP_ITC.1 or FTP_TRP.1)	FDP_IFC.2/GP-ELF FPT_TDC.1/GP FTP_ITC.1/GP
FDP_IFC.2/GP-KL	(FDP_IFF.1)	FDP_IFF.1/GP-KL
FDP_IFF.1/GP-KL	(FDP_IFC.1) and (FMT_MSA.3)	FDP_IFC.2/GP-KL FMT_MSA.3/GP
FDP_ITC.2/GP-KL	(FDP_ACC.1 or FDP_IFC.1) and (FPT_TDC.1) and (FTP_ITC.1 or FTP_TRP.1)	FDP_IFC.2/GP-KL FPT_TDC.1/GP FTP_ITC.1/GP
FMT_MTD.1/GP-LC	(FMT_SMF.1) and (FMT_SMR.1)	FMT_SMR.1/GP FMT_SMF.1/GP
FMT_MTD.1/GP-PR	(FMT_SMF.1) and (FMT_SMR.1)	FMT_SMR.1/GP FMT_SMF.1/GP
FCS_CKM.1/GP-SCP	(FCS_CKM.2 or FCS_COP.1) and (FCS_CKM.4)	FCS_COP.1/GP-SCP FCS_CKM.4
FCS_COP.1/GP-SCP	(FCS_CKM.1 or FDP_ITC.1 or FDP_ITC.2) and	FCS_CKM.1/GP-SCP

033

Security Functional Requirement	CC dependencies	Satisfied dependencies
Requirement		
	(FCS_CKM.4)	FCS_CKM.4
FTP_TRP.1/GP-TF	No dependencies	
		FDP_IFC.2/GP-ELF
FMT_MSA.1/GP	(FDP_ACC.1 or FDP_IFC.1) and (FMT_SMF.1)	FDP_IFC.2/GP-KL
	and (FMT_SMR.1)	FMT_SMR.1/GP
		FMT_SMF.1/GP
FMT_MSA.3/GP	(FMT_MSA.1) and (FMT_SMR.1)	FMT_MSA.1/GP
ENT OND 4/OD		FMT_SMR.1/GP
FMT_SMR.1/GP	(FIA_UID.1)	FIA_UID.1/GP
FMT_SMF.1/GP	No dependencies	
FPT_RCV.3/GP	(AGD_OPE.1)	AGD_OPE.1
FPT_FLS.1/GP	No dependencies	
FPT_TDC.1/GP	No dependencies	
FTP_ITC.1/GP	No dependencies	
FCO_NRO.2/GP	(FIA_UID.1)	FIA_UID.1/GP
FIA_UID.1/GP	No dependencies	
	(FDP_ACC.1 or FDP_IFC.1) and (FTP_ITC.1 or	FDP_IFC.2/GP-ELF
FDP_UIT.1/GP	FTP_TRP.1)	FDP_IFC.2/GP-KL
		FTP_ITC.1/GP
FDP_ROL.1/GP	(FDP_ACC.1 or FDP_IFC.1)	FDP_IFC.2/GP-ELF
		FDP_IFC.2/GP-KL
	(FTP_ITC.1 or FTP_TRP.1) and	FDP_IFC.2/GP-ELF
FDP_UCT.1/GP	(FDP_ACC.1 or FDP_IFC.1)	FDP_IFC.2/GP-KL
		FTP_ITC.1/GP
FPR_UNO.1/GP	No dependencies	
FIA_UAU.1/GP	(FIA_UID.1)	FIA_UID.1/GP
FIA_UAU.4/GP	No dependencies	
FIA AFL.1/GP	(FIA_UAU.1)	FIA_UAU.1/GP
		FMT_MTD.1/GP-PR
FMT_MTD.3/GP	(FMT_MTD.1)	FMT_MTD.1/GP-LC
	(FCS_CKM.1 or FDP_ITC.1 or FDP_ITC.2) and	FDP_ITC.2/GP-ELF
FCS_COP.1/GP-CLFDB	(FCS_CKM.4)	FCS_CKM.4
FDP_ACC.1/GP-GS	(FDP_ACF.1)	FDP_ACF.1/GP-GS
		FDP ACC.1/GP-GS
FDP_ACF.1/GP-GS	(FDP_ACC.1) and (FMT_MSA.3)	FMT_MSA.3/GP-GS
		FDP_ACC.1/GP-GS
FMT_MSA.1/GP-GS	(FDP_ACC.1 or FDP_IFC.1) and (FMT_SMF.1)	FMT_SMF.1/GP-GS
_	and (FMT_SMR.1)	FMT_SMR.1/GP-GS
		FMT_MSA.1/GP-GS
FMT_MSA.3/GP-GS	(FMT_MSA.1) and (FMT_SMR.1)	FMT_SMR.1/GP-GS
FMT_SMR.1/GP-GS	(FIA UID.1)	FIA_UID.1/GP
FMT_SMF.1/GP-GS	No dependencies	
FIA_AFL.1/GP-CVM	(FIA_UAU.1)	FIA_UAU.1/GP
FPR_UNO.1/GP-CVM	No dependencies	
FCO_NRR.1/GP-RECEIPT	(FIA_UID.1)	FIA_UID.1/GP
FCO_NRO.2/GP-TOKEN	(FIA_UID.1)	FIA_UID.1/GP
		FDP_ITC.2/GP-ELF
FCS_COP.1/GP-TOKEN	(FCS_CKM.1 or FDP_ITC.1 or FDP_ITC.2) and	FDP_ITC.2/GP-KL
	(FCS_CKM.4)	FCS_CKM.4
		FDP ITC.2/GP-ELF
FCS_COP.1/GP-RECEIPT	(FCS_CKM.1 or FDP_ITC.1 or FDP_ITC.2) and	FDP_ITC.2/GP-KL
FC3_COF.I/GF-RECEIFT	(FCS_CKM.4)	FCS_CKM.4
FCS_COP.1/GP-DAP_SHA	(FCS_CKM.1 or FDP_ITC.1 or FDP_ITC.2) and	FDP_ITC.2/GP-ELF
	(FCS_CKM.4)	FCS_CKM.4
FCS_COP.1/GP-DAP_VER	(FCS_CKM.1 or FDP_ITC.1 or FDP_ITC.2) and	FDP_ITC.2/GP-ELF
	(FCS_CKM.4)	FCS_CKM.4
FCO_NRO.2/GP-DAP	(FIA_UID.1)	FIA_UID.1/GP
FCS_CKM.1/GP-CCCM	(FCS_CKM.2 or FCS_COP.1) and	FCS_COP.1/GP-CCCM
	(FCS_CKM.4)	FCS_CKM.4
FCS_COP.1/GP-CCCM	(FCS_CKM.1 or FDP_ITC.1 or FDP_ITC.2) and	FCS_CKM.1/GP-CCCM
	(FCS_CKM.4)	FCS_CKM.4
FDP_IFC.2/GP-CCCM	(FDP_IFF.1)	FDP_IFF.1/GP-CCCM

Security Functional Requirement	CC dependencies	Satisfied dependencies
FDP_IFF.1/GP-CCCM	(FDP_IFC.1) and (FMT_MSA.3)	FDP_IFC.2/GP-CCCM FMT_MSA.3/GP
FMT_MSA.1/GP-CCCM	(FDP_ACC.1 or FDP_IFC.1) and (FMT_SMF.1) and (FMT_SMR.1)	FDP_IFC.2/GP-CCCM FMT_SMR.1/GP FMT_SMF.1/GP
FMT_MSA.3/GP-CCCM	(FMT_MSA.1) and (FMT_SMR.1)	FMT_MSA.1/GP-CCCM FMT_SMR.1/GP
FTP_ITC.1/GP-CCCM	No dependencies	
FDP_ACC.1/GP-ELFU	(FDP_ACF.1)	FDP_ACF.1/GP-ELFU FDP_ACC.1/GP-ELFU
FDP_ACF.1/GP-ELFU	(FDP_ACC.1) and (FMT_MSA.3)	FMT_MSA.3/GP-ELFU
FDP_ROL.1/GP-ELFU	(FDP_ACC.1 or FDP_IFC.1)	FDP_ACC.1/GP-ELFU FDP_ACC.1/GP-ELFU
FMT_MSA.1/GP-ELFU	(FDP_ACC.1 or FDP_IFC.1) and (FMT_SMF.1) and (FMT_SMR.1)	FMT_SMR.1/GP FMT_SMF.1/GP-ELFU
FMT_MSA.3/GP-ELFU	(FMT_MSA.1) and (FMT_SMR.1)	FMT_MSA.1/GP-ELFU FMT_SMR.1/GP
FMT_SMF.1/GP-ELFU	No dependencies	
FPT_FLS.1/GP-ELFU FDP_ACC.1/OS-UPDATE	No dependencies (FDP_ACF.1)	FDP_ACF.1/OS-UPDATE
		FDP_ACC.1/OS-UPDATE
FDP_ACF.1.1/OS-UPDATE	(FDP_ACC.1) and (FMT_MSA.3)	FMT_MSA.3/OS-UPDATE
FMT_MSA.3/OS-UPDATE	(FMT_MSA.1) and (FMT_SMR.1)	FMT_SMR.1/OS-UPDATE See rationale
FMT_SMR.1/OS-UPDATE	(FIA_UID.1)	FIA_UID.1/GP
FMT_SMF.1/OS-UPDATE FIA_ATD.1/OS-UPDATE	No dependencies No dependencies	
FTP_TRP.1/OS-UPDATE	No dependencies	
FCS_COP.1/OS-UPDATE-DEC	(FCS_CKM.1 or FDP_ITC.1 or FDP_ITC.2) and (FCS_CKM.4)	FDP_ITC.2/GP-ELF FCS_CKM.4
FCS_COP.1/OS-UPDATE-VER	(FCS_CKM.1 or FDP_ITC.1 or FDP_ITC.2) and (FCS_CKM.4)	FDP_ITC.2/GP-ELF FCS_CKM.4
FPT_FLS.1/OS-UPDATE	No dependencies	
FDP_ACC.2/FIREWALL	(FDP_ACF.1)	FDP_ACF.1/FIREWALL FDP_ACC.2/FIREWALL
FDP_ACF.1/FIREWALL	(FDP_ACC.1) and (FMT_MSA.3)	FMT_MSA.3/FIREWALL
FDP_IFC.1/JCVM	(FDP_IFF.1)	FDP_IFF.1/JCVM
FDP_IFF.1/JCVM	(FDP_IFC.1) and (FMT_MSA.3)	FDP_IFC.1/JCVM FMT_MSA.3/JCVM
FDP_RIP.1/OBJECTS	No dependencies	
FMT_MSA.1/JCRE	(FDP_ACC.1 or FDP_IFC.1) and (FMT_SMF.1) and (FMT_SMR.1)	FDP_ACC.2/FIREWALL FMT_SMR.1 See rationale
FMT_MSA.1/JCVM	(FDP_ACC.1 or FDP_IFC.1) and (FMT_SMF.1) and (FMT_SMR.1)	FDP_ACC.2/FIREWALL FDP_IFC.1/JCVM FMT_SMF.1 FMT_SMR.1
FMT_MSA.2/FIREWALL_JCVM	(FDP_ACC.1 or FDP_IFC.1) and (FMT_MSA.1) and (FMT_SMR.1)	FDP_ACC.2/FIREWALL FDP_IFC.1/JCVM FMT_MSA.1/JCRE FMT_MSA.1/JCVM FMT_SMR.1
FMT_MSA.3/FIREWALL	(FMT_MSA.1) and (FMT_SMR.1)	FMT_MSA.1/JCRE FMT_MSA.1/JCVM FMT_SMR.1
FMT_MSA.3/JCVM	(FMT_MSA.1) and (FMT_SMR.1)	FMT_MSA.1/JCVM FMT_SMR.1
FMT_SMF.1	No dependencies	
FMT_SMR.1	(FIA_UID.1)	FIA_UID.2/AID
FCS_CKM.1/TDES	(FCS_CKM.2 or FCS_COP.1) and (FCS_CKM.4)	FCS_COP.1/TDES_CIPHER FCS_COP.1/TDES_MAC FCS_CKM.4
FCS_CKM.1/AES	(FCS_CKM.2 or FCS_COP.1) and	FCS_COP.1/AES_CIPHER

Security Functional Requirement	CC dependencies	Satisfied dependencies
	(FCS_CKM.4)	FCS_COP.1/AES_MAC FCS_CKM.4
FCS_CKM.1/RSA	(FCS_CKM.2 or FCS_COP.1) and (FCS_CKM.4)	FCS_COP.1/RSA_SIGN FCS_COP.1/RSA_CIPHER FCS_CKM.4
FCS_CKM.1/ECDSA	(FCS_CKM.2 or FCS_COP.1) and (FCS_CKM.4)	FCS_COP.1/ECDSA_SIGN FCS_COP.1/ECDH FCS_CKM.4
FCS_CKM.1/HMAC	(FCS_CKM.2 or FCS_COP.1) and (FCS_CKM.4)	FCS_COP.1/HMAC FCS_CKM.4
FCS_CKM.4	(FCS_CKM.1 or FDP_ITC.1 or FDP_ITC.2)	FCS_CKM.1/TDES FCS_CKM.1/AES FCS_CKM.1/RSA FCS_CKM.1/ECDSA FCS_CKM.1/HMAC
FCS_COP.1/TDES_CIPHER	(FCS_CKM.1 or FDP_ITC.1 or FDP_ITC.2) and (FCS_CKM.4)	FCS_CKM.1/TDES FCS_CKM.4
FCS_COP.1/TDES_MAC	(FCS_CKM.1 or FDP_ITC.1 or FDP_ITC.2) and (FCS_CKM.4)	FCS_CKM.1/TDES FCS_CKM.4
FCS_COP.1/AES_CIPHER	(FCS_CKM.1 or FDP_ITC.1 or FDP_ITC.2) and (FCS_CKM.4)	FCS_CKM.1/AES FCS_CKM.4
FCS_COP.1/AES_MAC	(FCS_CKM.1 or FDP_ITC.1 or FDP_ITC.2) and (FCS_CKM.4)	FCS_CKM.1/AES FCS_CKM.4
FCS_COP.1/RSA_SIGN	(FCS_CKM.1 or FDP_ITC.1 or FDP_ITC.2) and (FCS_CKM.4)	FCS_CKM.1/RSA FCS_CKM.4
FCS_COP.1/RSA_CIPHER	(FCS_CKM.1 or FDP_ITC.1 or FDP_ITC.2) and (FCS_CKM.4) (FCS_CKM.1 or FDP_ITC.1 or FDP_ITC.2) and	FCS_CKM.1/RSA FCS_CKM.4 FCS_CKM.1/ECDSA
FCS_COP.1/ECDSA_SIGN	(FCS_CKM.1 of FDP_ITC.1 of FDP_ITC.2) and (FCS_CKM.4) (FCS_CKM.1 or FDP_ITC.1 or FDP_ITC.2) and	FCS_CKM.1/ECDSA FCS_CKM.4 FCS_CKM.1/ECDSA
FCS_COP.1/ECDH	(FCS_CKM.1 of FDP_ITC.1 of FDP_ITC.2) and (FCS_CKM.4) (FCS_CKM.1 or FDP_ITC.1 or FDP_ITC.2) and	FCS_CKM.4 FCS_CKM.1/RSA
FCS_COP.1/DH	(FCS_CKM.4) (FCS_CKM.1 or FDP_ITC.1 or FDP_ITC.2) and	FCS_CKM.4
FCS_COP.1/Hash	(FCS_CKM.4) (FCS_CKM.1 or FDP_ITC.1 or FDP_ITC.2) and	See rationale FCS_CKM.1/HMAC
FCS_COP.1/HMAC	(FCS_CKM.4) (FCS_CKM.1 or FDP_ITC.1 or FDP_ITC.2) and	FCS_CKM.4
FCS_COP.1/CRC	(FCS_CKM.4)	See rationale
FCS_RNG.1	No dependencies	
FDP_RIP.1/ABORT FDP_RIP.1/APDU	No dependencies	
FDP_RIP.1/GlobalArray	No dependencies No dependencies	
FDP_RIP.1/bArray	No dependencies	
FDP_RIP.1/KEYS	No dependencies	
FDP_RIP.1/TRANSIENT	No dependencies	
FDP_ROL.1/FIREWALL	(FDP_ACC.1 or FDP_IFC.1)	FDP_ACC.2/FIREWALL FDP_IFC.1/JCVM
FAU_ARP.1	(FAU_SAA.1)	See rationale
FDP_SDI.2/DATA	No dependencies	
FPR_UNO.1 FPT_FLS.1/JCS	No dependencies	
FPT_FLS.1/JCS FPT_TDC.1	No dependencies No dependencies	
FIA_ATD.1/AID	No dependencies	
FIA_UID.2/AID	No dependencies	
FIA_USB.1/AID	(FIA_ATD.1)	FIA_ATD.1/AID
FMT_MTD.1/JCRE	(FMT_SMF.1) and (FMT_SMR.1)	FMT_SMF.1 FMT_SMR.1
FMT_MTD.3/JCRE	(FMT_MTD.1)	FMT_MTD.1/JCRE
FDP_ACC.2/ADEL	(FDP_ACF.1)	FDP_ACF.1/ADEL
FDP_ACF.1/ADEL	(FDP_ACC.1) and (FMT_MSA.3)	FDP_ACC.2/ADEL FMT_MSA.3/ADEL
FDP_RIP.1/ADEL	No dependencies	

© Copyright Thales

Security Functional Requirement	CC dependencies	Satisfied dependencies
FMT_MSA.1/ADEL	(FDP_ACC.1 or FDP_IFC.1) and (FMT_SMF.1) and (FMT_SMR.1)	FDP_ACC.2/ADEL FMT_SMF.1/ADEL FMT_SMR.1/ADEL
FMT_MSA.3/ADEL	(FMT_MSA.1) and (FMT_SMR.1)	FMT_MSA.1/ADEL FMT_SMR.1/ADEL
FMT_SMF.1/ADEL	No dependencies	
FMT_SMR.1/ADEL	(FIA_UID.1)	See rationale
FPT_FLS.1/ADEL	No dependencies	
FDP_RIP.1/ODEL	No dependencies	
FPT_FLS.1/ODEL	No dependencies	
FPT_RCV.3/OS	(AGD_OPE.1)	AGD_OPE.1
FPT_RCV.4/OS	No dependencies	
FDP_SDI.2/ARRAY	No dependencies	
FDP_SDI.2/RESULT	No dependencies	

# Rationale for the exclusion of dependencies:

- The dependency FMT\_MSA.1 of FMT\_MSA.3/OS-UPDATE is unsupported. No history information has to be kept by the TOE.
- The dependency FMT\_SMF.1 of FMT\_MSA.1/JCRE is unsupported. The dependency between FMT\_MSA.1/JCRE and FMT\_SMF.1 is not satisfied because no management functions are required for the Java Card RE.
- The dependencies of FCS\_COP.1/Hash are unsupported Hash operation does not require any key.
- The dependencies of FCS\_COP.1/CRC are unsupported CRC operations do not require any key.
- The dependency FAU\_SAA.1 of FAU\_ARP.1 is unsupported The dependency of FAU\_ARP.1 on FAU\_SAA.1 assumes that a "potential security violation" generates an audit event. On the contrary, the events listed in FAU\_ARP.1 are self-contained (arithmetic exception, ill-formed bytecodes, access failure) and ask for a straightforward reaction of the TSFs on their occurrence at runtime. The JCVM or other components of the TOE detect these events during their usual working order. Thus, there is no mandatory audit recording in this ST.
- The dependency FIA\_UID.1 of FMT\_SMR.1/ADEL is unsupported This ST does not require the identification of the "deletion manager" since it can be considered as part of the TSF.

# 9.3.4. SAR – Evaluation Assurance Level Rationale

The EAL4 package and addition of ALC\_DVS.2 and AVA\_VAN.5 are required by [PP-GP].

# 9.3.5. <u>SAR – Dependency rationale</u>

Security Assurance Requirement	CC dependencies	Satisfied dependencies
ADV_ARC.1	(ADV_FSP.1) and (ADV_TDS.1)	ADV_FSP.4 ADV_TDS.3
ADV_FSP.4	(ADV_TDS.1)	ADV_TDS.3
ADV_TDS.3	(ADV_FSP.4)	ADV_FSP.4
ADV_IMP.1	(ADV_TDS.3) and (ALC_TAT.1)	ADV_TDS.3 ALC_TAT.1
AGD_OPE.1	(ADV_FSP.1)	ADV_FSP.4
AGD_PRE.1	No dependencies	
ALC_CMC.4	(ALC_CMS.1) and (ALC_DVS.1) and (ALC_LCD.1)	ALC_CMS.4

Security Assurance		Ostisfied day and an size
Requirement	CC dependencies	Satisfied dependencies
		ALC_DVS.2
		ALC_LCD.1
ALC_CMS.4	No dependencies	
ALC_DEL.1	No dependencies	
ALC_DVS.2	No dependencies	
ALC_LCD.1	No dependencies	
ALC_TAT.1	(ADV_IMP.1)	ADV_IMP.1
ASE_CCL.1	(ASE_ECD.1) and (ASE_INT.1) and (ASE_REQ.1)	ASE_ECD.1 ASE_INT.1 ASE_REQ.2
ASE_ECD.1	No dependencies	
ASE_INT.1	No dependencies	
ASE_OBJ.2	(ASE_SPD.1)	ASE_SPD.1
ASE_REQ.2	(ASE_ECD.1) and (ASE_OBJ.2)	ASE_ECD.1 ASE_OBJ.2
ASE_SPD.1	No dependencies	
ASE_TSS.1	(ADV_FSP.1) and (ASE_INT.1) and (ASE_REQ.1)	ADV_FSP.4 ASE_INT.1 ASE_REQ.2
ATE_COV.2	(ADV_FSP.2) and (ATE_FUN.1)	ADV_FSP.4 ATE_FUN.1
ATE_DPT.1	(ADV_ARC.1) and (ADV_TDS.2) and (ATE_FUN.1)	ADV_ARC.1 ADV_TDS.3 ATE_FUN.1
ATE_FUN.1	(ATE_COV.1)	ATE_COV.2
ATE_IND.2	(ADV_FSP.2) and (AGD_OPE.1) and (AGD_PRE.1) and (ATE_COV.1) and (ATE_FUN.1)	ADV_FSP.4 AGD_OPE.1 AGD_PRE.1 ATE_COV.2 ATE_FUN.1
AVA_VAN.5	(ADV_ARC.1) and (ADV_FSP.4) and (ADV_IMP.1) and (ADV_TDS.3) and (AGD_OPE.1) and (AGD_PRE.1) and (ATE_DPT.1)	ADV_ARC.1 ADV_FSP.4 ADV_IMP.1 ADV_TDS.3 AGD_OPE.1 AGD_PRE.1 ATE_DPT.1

The table here-above shows that all SAR dependencies are met.

# 9.4. <u>COMPOSITION TASKS – SFR PART</u>

The following table (see next page) lists the SFRs that are declared in the security target [ST\_IC], and separates them in relevant platform<sup>199</sup>-SFRs (RP\_SFR-SERV and RP\_SFR-MECH<sup>200</sup>) and irrelevant platform-SFRs (IP\_SFR), as requested in [CCDB]. The table also provides the link between the relevant platform-SFRs and the composite product SFRs.

<sup>&</sup>lt;sup>199</sup> Using the composition tasks terminology, the platform is the ORION\_CB\_03 chip.

<sup>&</sup>lt;sup>200</sup> RP\_SFR-SERV designates relevant IC SFRs used by the composite TOE to implement security services with associated TSFI. RP\_SFR-MECH designates relevant IC SFRs used by the composite TOE as mechanisms to provide global protection against attacks.

Platform-SFR	Platform-SFR content	Platform-SFR additional information	RP_SFR- SERV	RP_SFR -MECH	IP_SFR	Composite product SFRs
FRU_FLT.2	<b>Limited fault tolerance</b> : The TSF shall ensure the operation of all the TOE's capabilities when the following failures occur: exposure to operating conditions which are not detected according to the requirement Failure with preservation of secure state (FPT_FLS.1).	None		x		No direct link to composite TOE SFRs but provides global protection against attacks
FPT_FLS.1	<b>Failure with preservation of secure state</b> : The TSF shall preserve a secure state when the following types of failures occur: exposure to operating conditions which may not be tolerated according to the requirement Limited fault tolerance (FRU_FLT.2) and where therefore a malfunction could occur.	None		x		No direct link to composite TOE SFRs but provides global protection against attacks
FMT_LIM.1	The TSF shall be designed and implemented in a manner that limits their capabilities so that in conjunction with "Limited availability (FMT_LIM.2)" the following policy is enforced: Limited capability and availability Policy (TEST).	Limited capability and availability Policy (TEST) Deploying Test Features after TOE Delivery does not allow user data of the Composite TOE to be disclosed		x		No direct link to composite TOE SFRs but provides global protection against attacks
FMT_LIM.2	The TSF shall be designed and implemented in a manner that limits their availability so that in conjunction with "Limited capabilities (FMT_LIM.1)" the following policy is enforced: Limited capability and availability Policy (TEST).	or manipulated, TSF data to be disclosed or manipulated, software to be reconstructed and no substantial information about construction of TSF to be gathered which may enable other attacks.		x		No direct link to composite TOE SFRs but provides global protection against attacks
FAU_SAS.1	The TSF shall provide the test process before TOE Delivery with the capability to store the Initialization Data and/or Pre- personalization Data and/or supplements of the Security IC Embedded Software in the Non-Volatile Memory (FLASH).	None	x			No direct link to composite TOE SFRs but used for the composite-product identification.
FDP_SDC.1	The TSF shall ensure the confidentiality of the information of the user data while it is stored in the RAMs, part of NVM, ROM.	None		x		No direct link to composite TOE SFRs but provides global protection against attacks
FDP_SDI.2/RA M	The TSF shall monitor user data stored in containers controlled by the TSF for redundancy bits on all objects, based on the following attributes: RAM. Upon detection of a data integrity error, the TSF shall send an alarm to the Alarm Management within SEC Manager.	None		x		No direct link to composite TOE SFRs but provides global protection against attacks
FDP_SDI.2/NV M	The TSF shall monitor user data stored in container controlled by TSF for Anti Re-routing mechanism on all objects, based on	None		x		No direct link to composite TOE SFRs but provides global

Page 132/214

Platform-SFR	Platform-SFR content	Platform-SFR additional information	RP_SFR- SERV	RP_SFR -MECH	IP_SFR	Composite product SFRs
	the following attributes: NVM.					protection against attacks
	Upon detection of a data integrity error, the TSF shall send an alarm to the Alarm Management within SEC Manager.					
FDP_SDI.2/Re	The TSF shall monitor user data stored in containers controlled by the TSF for redundancy bits on all objects, based on the following attributes: Registers and Buses.	None		x		No direct link to composite TOE SFRs but provides global
gister&Bus	Upon detection of a data integrity error, the TSF shall send an alarm to the Alarm Management within SEC Manager.					protection against attacks
FPT_PHP.3	The TSF shall resist physical manipulation and physical probing to the TSF by responding automatically such that the SFRs are always enforced.	None		x		No direct link to composite TOE SFRs but provides global protection against attacks
FDP_IFC.1	The TSF shall enforce the Data Processing Policy on all confidential data when they are processed or transferred by the TOE or by the Security IC Embedded Software.	Data Processing Policy User data of the Composite TOE and TSF data shall not be	x			FPR_UNO.1
FDP_ITT.1	The TSF shall enforce the Data Processing Policy to prevent the disclosure of user data when it is transmitted between physically-separated parts of the TOE.	accessible from the TOE except when the Security IC Embedded Software decides to communicate	x			FPR_UNO.1
FPT_ITT.1	The TSF shall protect TSF data from disclosure when it is transmitted between separate parts of the TOE. The different memories, the CPU and other functional units of the TOE (e.g. a cryptographic co-processor) are seen as separated parts of the TOE.	the user data of the Composite TOE via an external interface. The protection shall be applied to confidential data only but without the distinction of attributes controlled by the Security IC Embedded Software.	х			FPR_UNO.1
FCS_RNG.1 /PTG.2	The TSF shall provide a physical random number generator that implements [] The TSF shall provide 32-bit numbers that meet []	None	x			FCS_RNG.1
FDP_ACC.1	The TSF shall enforce the Memory Access Control Policy (MPU) on all subjects (software), all objects (data including code stored in memories) and all operations defined in the Memory Access Control Policy.	None	x			FDP_ACC.2/FIREWALL
FDP_ACF.1	The TSF shall enforce the Memory Access Control Policy (MPU) to objects based on the following: the memory area where the software is executed from and/or the memory area where the access is performed to and/or the operation to be	None	x			FDP_ACF.1/FIREWALL

Page 133/214

Platform-SFR	Platform-SFR content	Platform-SFR additional information	RP_SFR- SERV	RP_SFR -MECH	IP_SFR	Composite product SFRs
	performed. The TSF shall enforce the following rules to determine if an operation among controlled subjects and controlled objects is allowed: evaluate the corresponding permission control information before, during or after the access so that accesses to be denied cannot be utilized by the subject attempting to perform the operation.					
FMT_MSA.1	The TSF shall enforce the Memory Access Control Policy (MPU) to restrict the ability to change_default, modify or delete the security attributes read, write, execute to a software in a privileged mode (the trusted Operating System.	None	x			FMT_MSA.1/JCRE FMT_MSA.1/JCVM
FMT_MSA.3	The TSF shall enforce the Memory Access Control Policy (MPU) to provide restrictive default values for security attributes that are used to enforce the SFP. The TSF shall allow the any subject (provided that the Memory Access Control Policy is enforced and the necessary access is therefore allowed) to specify alternative initial values to override the default values when an object or information is created.	None	x			FMT_MSA.3/FIREWALL FMT_MSA.3/JCVM
FMT_SMF.1	The TSF shall be capable of performing the following management functions: access to the control registers of the MPU.	None	x			FMT_SMF.1
FMT_LIM.1/Lo ader	The TSF shall be designed and implemented in a manner that limits its capabilities so that in conjunction with "Limited availability (FMT_LIM.2)" the following policy is enforced: Deploying Loader functionality after full loading of Embedded Software and locking of the Loader does not allow stored user data to be disclosed or manipulated by unauthorized user.	None		x		No direct link to composite TOE SFRs but provides global protection against attacks
FMT_LIM.2/Lo ader	The TSF shall be designed in a manner that limits its availability so that in conjunction with "Limited capabilities (FMT_LIM.1)" the following policy is enforced: The TSF prevents deploying the Loader functionality after full loading of Embedded Software and locking of the Loader.	None		x		No direct link to composite TOE SFRs but provides global protection against attacks
FIA_API.1	The TSF shall provide a mutual cryptographic authentication mechanism to prove the identity of the TOE, IC loader authorized people to an external entity.	None	x			No direct link to composite TOE SFRs, since the IC Loader is no more available after phase 6. However, this IC SFR is essential to protect the

Platform-SFR	Platform-SFR content	Platform-SFR additional information	RP_SFR- SERV	RP_SFR -MECH	IP_SFR	Composite product SFRs
						composite TOE during phases 4, 5 and 6 (covered by the ALC assurance classes).
FDP_UIT.1	The TSF shall enforce the Loader SFP to receive user data in a manner protected from modification, deletion, insertion errors. The TSF shall be able to determine on receipt of user data, whether modification, deletion, insertion has occurred.	None	x			No direct link to composite TOE SFRs, since the IC Loader is no more available after phase 6. However, this IC SFR is essential to protect the 5G PK 5.2.2 software loading during phase 6 (covered by the ALC assurance classes).
FDP_ACC.1/ Loader	The TSF shall enforce the Loader SFP on []	None	x			
FDP_ACF.1/ Loader	The TSF shall enforce the Loader SFP to objects based on the following: (1) the subjects Loader authorized persons with security attributes controlling the right address range access (2) the objects user data in Non Volatile Memory (Flash) with security attributes controlling the right address range access. The TSF shall enforce the following rules to determine if an operation among controlled subjects and controlled objects is allowed: the loading operation is allowed if and only if the subject has been successfully authenticated to the TSF by mutual authentication, and the load address of the object is located inside the address range dedicated for loading []	None	x			No direct link to composite TOE SFRs, since the IC Loader is no more available after phase 6. However, these two IC SFRs are essential to protect the composite TOE during phases 4, 5 and 6 (covered by the ALC assurance classes)
FTP_TRP.1	The TSF shall provide a communication path between itself and remote, local users that is logically distinct from other communication paths and provides assured identification of its end points and protection of the communicated data from modification. The TSF shall permit local users, remote users to initiate communication via the trusted path. The TSF shall require the use of the trusted path for initial user authentication.	None	x			No direct link to composite TOE SFRs, since the IC Loader is no more available after phase 6. However, this IC SFR is essential to protect the composite TOE during phases 4, 5 and 6 (covered by the ALC assurance classes).

# **10.** TOE summary specification

# 10.1. <u>5G PK 5.2.2 PLATFORM</u>

### GP.CardContentManagement

This security function provides the capability and a dedicated flow control for the loading, installation, extradition, registry update, selection and removal of card content and especially executable files and application instances. Such features are offered to the Card Issuer and its business partners, allowing the Card Issuer to delegate card content management to an Application Provider according to privileges assigned to the various security domains on the card. It supports Delegated management (DM), Authorized management (AM) and it can use DAP or Mandated DAP verification and generation of Reception token. It also checks that only the card management commands specified and allowed at each state of the smart card's life cycle are accepted, and ill-formed ones are rejected with an appropriate error response.

### GP.KeyLoading

This security function provides the capability and a dedicated flow control for the loading of keys and other sensitive data using the GlobalPlatform STORE DATA and PUT KEY APDUs, or by using GlobalPlatform APIs for loading and storing data and keys.

### GP.SecurityDomain

This security function provides security domain management, as SD creation, SD selection, SD privileges setting and SD deletion in SD hierarchy. It provides means to associate or extradite an application to a security domain in order to provide services (as secure channel) to the dedicated application without sharing the related keys stored in SD. It also provides Keyset Management in SD, with Key Set creation, Key set deletion, key importation, replacement, or deletion in Key Set.

Security Domains are privileged Applications as defined in [GPCS] § 7, holding cryptographic keys to be used to support Secure Channel Protocol operations and/or to authorize card content management functions. There are different types of security domain with dedicated privileges and associated operations: ISD Security domain, Supplementary Security domains, and Controlling Authority Security domains.

ISD Security domain as defined in [GPCS] §7.1.1, is the mandatory Security Domain, implicitly selected if the Application implicitly selectable on the same logical channel of the same card I/O interface is removed. It inherits of the Final Application privilege if the Application with that privilege is removed.

Supplementary Security Domains are privileged Applications with dedicated privileges:

- Token Verification Privilege as described in [GPCS] §9.1.3.1
- Authorized Management Privilege as described in [GPCS] §9.1.3.2
- Delegated Management Privilege as described in [GPCS] §9.1.3.3
- Global Delete Privilege as described in [GPCS] §9.1.3.4
- Global Lock Privilege as described in [GPCS] §9.1.3.5
- Receipt Generation Privilege as described in [GPCS] §9.1.3.6
- Ciphered Load File Data Block Privilege as described in [GPCS] §9.1.3.7

Controlling Authority Security Domain is a supplementary Security Domain dedicated to the Controlling Authority with dedicated privileges. It contains Security Domains cryptographic keys needed to confidentially personalize an initial set of Secure Channel Keys of an APSD.

### GP.SecureChannel

This security function provides a secure communication channel between a card and an off-card entity during an Application Session according to [GPCS], [Amd B], [Amd D], [Amd F], [TS 102.225] and [TS

102.226]. It provides an APDU flow control using the Command security level check according to Card Life cycle and type of APDU.

A Secure Channel Session is divided into three sequential phases:

- Secure Channel Initiation when the on-card Application and the off-card entity have exchanged sufficient information enabling them to perform the required cryptographic functions. The Secure Channel Session initiation always includes (at least) the authentication of the off-card entity by the on-card Application; performing also the setting of the Command security level used for the session.
- Secure Channel Operation when the on-card Application and the off-card entity exchange data within the cryptographic protection of the Secure Channel Session. The Secure Channel services offered may vary from one Secure Channel Protocol to the other;
- Secure Channel Termination when either the on-card Application or the off-card entity determines that no further communication is required or allowed via an established Secure Channel Session.

The following services are provided by the Secure Channel:

- Entity authentication in which the card or the off-card entity proves its authenticity to the other entity through a cryptographic exchange, based on session key generation and a dedicated flow control; For SCP80, envelope APDU shall contain secured packet structure defined in [TS 102.225] §5 and Anti-replay mechanism is proposed optionally using a counter defined in [TS 102.225] §5.1.4;
- Integrity and authentication in which the receiving entity (the card or off-card entity) ensures that the data being received from the sending entity (respectively the off-card entity or card) actually came from an authenticated entity in the correct sequence and has not been altered;
- Confidentiality in which data being transmitted from the sending entity (the off-card entity or card) to the receiving entity (respectively the card or off-card entity) is not viewable by an unauthenticated entity.

The following Secure Channel Protocols are supported by the TOE: SCP02, SCP03, SCP11, SCP80 and SCP81.

## **GP.GPRegistry**

This security function provides management and access to the GlobalPlatform Registry used for:

- Store card management information;
- Store relevant application management information (e.g., AID, associated Security Domain and Privileges);
- Support card resource management data;
- Store Application Life Cycle information;
- Store card Life Cycle information;
- Track any counters associated with logs.

The content of the GlobalPlatform Registry may be accessed by administrative commands or by applet using a dedicated GlobalPlatform API.

Only secure values are accepted for the information stored in the GlobalPlatform registry (including Life Cycle states, Security Levels and Privileges).

## GP.TrustedFramework

This security function provides a trusted path for inter-application communication, according to the Trusted Framework defined in [GPCS]. The trusted path provides assured identification of its end points and protection of the communicated data from modification and disclosure. Targeted use case is application personalization, where the GlobalPlatform Trusted Framework forwards the unwrapped command (STORE DATA) to the Target Application indicated by the Receiving SD through its GlobalPlatform Application interface.

## GP.CLFDB

This security function handles the decryption of Ciphered Load File Data Blocks according to [GPCS] section C.6. Decryption is done using either TDES (112 bits key length) with CBC mode, or AES with CBC mode with a null ICV (128, 192, or 256 bits key length).

### **GP.GlobalServices**

This security function implements the controls related to Global Services Applications, as described in [GPCS] section 8.1: access control, management and initialization of security attributes, roles.

### GP.CVM

This security function implements the controls related to the CVM services, as described in [GPCS] section 8.2. The Global PIN is blocked after a configured number of unsuccessful (and consecutive) PIN verification attempts is reached; this number is comprised between 1 and 255 and is set during card personalization (phase 6). The comparison between the PIN value provided by the cardholder and the reference PIN is done securely within the TOE (in particular, without any leakage that could allow an observer to gain information on the PIN value).

### GP.DelegatedManagement

The TOE implements the verification of DM tokens and generation of DM receipts as specified in [GPCS] sections C.4 and C.5. The following algorithms are supported for both operations:

- TDES (112 bits key length) according to [GPCS] section B.1.2.2
- AES (128, 192, or 256 bits key length) according to [GPCS] section B.2.2
- RSA (1024 or 2048 bits key length) according to [GPCS] section B.3.1.1 / B3.2.1
- ECC (256, 384, or 512 bits key length) according to [GPCS] section B.4.3.

### GP.DAP

The TOE implements the verification of DAP (and Mandated DAP) blocks as specified in [GPCS] sections C.2 and C.3. The following algorithms are supported:

- SHA-1, SHA-256, SHA-384, or SHA-512 for the hash computation
- TDES (112 bits key length), AES (128, 192, or 256 bits key length), RSA (1024 or 2048 bits key length) or ECC (256, 384, or 512 bits key length) for the DAP signature verification. This verification is done at the time an ELF with DAP is received.

### GP.CCCM

The TOE implements Confidential Card Content Management (CCCM) as specified in [Amd A] to enforce secure personalization of Secure Channel keys, secure personalization of APSD by the CA through the CASD and confidential loading of applications by an AP. The following personalization models are supported:

- Pull Model in symmetric key mode
- Pull Model in asymmetric key mode
- Push Model in asymmetric key mode
- Key agreement Model.

The related cryptographic operations, as well as supported algorithms, are described in the table below:

Personalisation Models	Operation	Algorithm	Length	Recommended Standards
Pull Model (Asymmetric and Symmetric Key Modes)	Derivation of the three APSD Secure Channel keys (K <sub>ENC</sub> , K <sub>MAC</sub> , and K <sub>DEK</sub> ) from the on-card generated key (RGK)	TDES or AES	112 bits for TDES 128 or 256 bits for AES	[GPCS] section B.1 for TDES [GPCS] section B.2 for AES

Personalisation Models	Operation	Algorithm	Length	Recommended Standards
Pull Model (Asymmetric Key Mode)	Verification of the AP certificate by the CASD	RSA	1024 to 2048 bits	[GPCS] section B.3
Pull Model (Asymmetric Key Mode)	Encryption of the RGK by the AP Public Key	RSA	1024 to 2048 bits	[GPCS] section B.3
Pull Model (Asymmetric Key Mode)	Signature of the RGS with the CASD Private Key	RSA	1024 to 2048 bits	[GPCS] section B.3
Pull Model (Symmetric Key Mode)	Decryption of the AP Secret Encryption Key using the CASD Symmetric Encryption Key	TDES	112 bits	[GPCS] section B.1
Pull Model (Symmetric Key Mode)	Signature Verification of the AP Secret Encryption Key by the CASD Symmetric Signature Key	TDES	112 bits	[GPCS] section B.1
Pull Model (Symmetric Key Mode)	Encryption of the RGK by the AP Secret Encryption Key	TDES	112 bits	[GPCS] section B.1
Pull Model (Symmetric Key Mode)	Signature of the RGK with the CASD Signature Key	TDES	112 bits	[GPCS] section B.1
Push Model with AP certificate	Verification of the AP Certificate by the CASD using its public key	RSA	1024 to 2048 bits	[GPCS] section B.3
Push Model with AP certificate	Signature verification of the APSD keys by the APSD using the public key extracted from the AP certificate	RSA	1024 to 2048 bits	[GPCS] section B.3
Push Model with or without AP certificate	Decryption of the APSD keys using the CASD private key	RSA	1024 to 2048 bits	[GPCS] section B.3
Push Model without AP certificate	Decryption of the APSD keys using the temporary APSD Secure Channel keys	RSA	1024 to 2048 bits	[GPCS] section B.3
Push Model without AP certificate	Signature verification of the APSD keys by the temporary APSD Secure Channel keys	RSA	1024 to 2048 bits	[GPCS] section B.3

Personalisation Models	Operation	Algorithm	Length	Recommended Standards
Key agreement Model	Key Agreement (Cofactor) One-Pass Diffie-Hellman, C(1e, 1s, ECC CDH) scheme	ECC	256, 384, 512, or 521 bits	NIST 800 56A and [GPCS] section B.4
Key agreement Model	Signature generation of the CASD certificate	ECDSA	256, 384, 512, or 521 bits	[GPCS] section B.4
All	Signature by the CASD of the client Application payload	ECDSA	256, 384, 512, or 521 bits	RFC 5758

This security function also enforces the RGK key generation under the Pull Mode (see [Amd A] section 3.2.1). This key is used on-card and off-card to derive the three APSD Secure Channel keys. The RGK can be generated as a TDES key (112 bits key length) or as an AES key (128 or 256 bits key length).

# GP.ELFU

The TOE implements the ELF Upgrade capability according to [Amd H]. Associated access control rules are enforced, as defined in [Amd H]. Management functions include the Saving, Loading, Restore phases of the Executable Load File Process, the management of the ELF upgrade session status and the card management during the ELF upgrade session. Rollback of deletion operations is supported under the following rules:

- If the deletion of the application instances and ELF(s) (atomic and irreversible operation) was started and then interrupted and/or disturbed by for example unexpected power-down, it shall automatically restart and complete at next power-up.
- If the interruption occurred during the Deletion Sequence and the latter did not complete automatically (i.e. the irreversible deletion operation did not start already), the Deletion Sequence shall restart.

A secure state is preserved when the following types of failures occur:

- The required minimum amount of memory is not available at the time the command MANAGE ELF UPGRADE is received
- A fatal error occurs using the new ELF version during the Restore Phase
- The ELF Upgrade Recovery Procedure fails
- The installation of an Application instance fails
- An interruption occurred during the Installation, Saving, Restore, or Consolidation Sequences.

## **GP.OS-UPDATE**

The TOE implements an OS Update capability by means of the GemActivate proprietary mechanism, allowing the 5G PK 5.2.2 Platform to be updated post-issuance (during phase 7 of the card life-cycle). OS updates are performed through the loading, installation and activation of related ELFs, fulfilling the same rules as for any other ELF. DAP verification (AES128 CMAC) is mandatory for ELFs containing OS updates, ensuring the authenticity and integrity protection of the code update, and the content of the ELF is directly encrypted (AES128 in CBC mode) with a dedicated encryption key, ensuring the confidentiality protection. Note that both the DAP signature verification key and the encryption key are GemActivate keys, meaning that OS updates can only be issued and decrypted by Thales. Verification of TOE identification data is also enforced before allowing any OS update. The whole OS update operation is done through an atomic process, ensuring the permanent consistency between the 5G PK 5.2.2 Platform active code and its identification data.

A secure state is preserved in case of failure during the OS update process. More precisely:

- There are 3 steps in an OS Update operation:
  - step 1: loading
  - o step 2: activation
  - step 3: update of TOE identification data

Steps 2 and 3 are performed atomically, so that the TOE active code and identification data always remain consistent.

- If a failure (interruption or incident) occurs during step 1 (loading), then the TOE remains in its initial state (no update, neither of code nor of the TOE identification data).
- If a failure (interruption or incident) occurs during the atomic sequence step 2 / step 3 (activation / update of TOE identification data), then the enforced behavior depends on the nature of the update:
  - For java code updates, the TOE remains in its initial state and the OS Update operation is aborted.
  - For native code updates, the TOE does some retries to complete the atomic sequence step 2 / step 3 (activation / update of TOE identification data) until it is successful.
  - o In any case, only two possible secure states are possible at any given time:
    - Either activation is not done and the TOE identification data is not updated (i.e. initial state)
    - Or the atomic sequence completes successfully, i.e. the OS update is activated and the TOE identification data is updated accordingly.

### JCS.APDUBuffer

The security function maintains a byte array buffer accessible from any applet context. This buffer is used to transfer incoming APDU header and data bytes as well as outgoing data according to [JCAPI305]. The APDU class API is designed to be transport protocol independent T=0, T=1, T=CL (as defined in ISO 7816-3).

Application note: ADPU buffer is a JCRE temporary entry point object where no associated reference can be stored in a variable or an array component.

### JCS.ByteCodeExecution

This security function handles applet bytecode execution according to the rules defined in [JCVM305]. The JCVM execution may be summarized in JCVM interpreter start-up, bytecode execution and JCVM interpreter loop. The applet bytecode execution consists in:

- fetching the next bytecode to execute according to the applet's code flow control,
- decoding the next bytecode,
- executing the fetched bytecode.

The JCVM manages several types of objects, such as persistent objects, transient objects, persistent arrays (boolean, byte, short, int or reference), transient arrays (boolean, byte, short, int or reference) and static field images. For each type of object, different types of control are performed.

### JCS.Firewall

This security function enforces a Firewall access control policy and a JCVM information flow control policy at runtime. It defines how accessing the following items: Static Class Fields, Array Objects, Class Instance Object Fields, Class Instance Object Methods, Standard Interface Methods, Shareable Interfaces, Array Object Methods.

Based on security attributes (Sharing, Context, Lifetime), it performs access control to object fields between objects and throws security exception when access is denied. Thus, it enforces applet isolation located in different packages and controls the access to global data containers shared by all applet instances.

The JCRE shall allocate and manage a context for each Java API package containing applets. The JCRE maintains for its own context a special system privilege so that it can perform operations that are denied to contexts of applets.

## JCS.Package

This security function manages packages. A package is a structural item defined for naming, loading, storing, execution context definition. There are rules for package identification, for structure check and access rules definition. If inconsistent items are found during checks, an error message is sent.

# JCS.CryptoAPI

This security function offers the following cryptographic services to applets through the JavaCard API:

- Generation of random numbers as defined in [JCAPI305] to be used for key values or challenges during external exchanges. The Random Number Generator (RNG) is hybrid deterministic and conformant to [AIS31] DRG.4, providing enhanced backward secrecy & enhanced forward secrecy. It passes [AIS31] test procedure A.
- Computation of checksum CRC16 and CRC32 conformant with ISO3309, as defined in [JCAPI305] Checksum class. Both ALG\_ISO3309\_CRC16 and ALG\_ISO3309\_CRC32 are supported.
- Encryption and decryption using TDES algorithm as defined in [JCAPI305] Cipher class. The following algorithms are supported: ALG\_DES\_CBC\_NOPAD, ALG\_DES\_CBC\_ISO9797\_M1 ALG\_DES\_CBC\_ISO9797\_M2, ALG\_DES\_CBC\_PKCS5, ALG\_DES\_ECB\_NOPAD, ALG\_DES\_ECB\_ISO9797\_M1, ALG\_DES\_ECB\_ISO9797\_M2 and ALG\_DES\_ECB\_PKCS5. Both TDES 2-keys (112 bits key length) and TDES 3-keys (168 bits key length) are supported.
- Generation of 4-byte or 8-byte MAC using TDES algorithm as defined in [JCAPI305] Signature class. The following algorithms are supported: ALG\_DES\_MAC4\_ISO9797\_1\_M1\_ALG3, ALG\_DES\_MAC4\_ISO9797\_1\_M2\_ALG3, ALG\_DES\_MAC4\_ISO9797\_M1, ALG\_DES\_MAC4\_ISO9797\_M2, SIG\_CIPHER\_DES\_MAC4, ALG\_DES\_MAC4\_PKCS5, ALG\_DES\_MAC4\_NOPAD, ALG\_DES\_MAC8\_ISO9797\_1\_M1\_ALG3, ALG\_DES\_MAC8\_ISO9797\_1\_M2\_ALG3, ALG\_DES\_MAC8\_ISO9797\_M1, ALG\_DES\_MAC8\_ISO9797\_M2, SIG\_CIPHER\_DES\_MAC8\_ISO9797\_M1, ALG\_DES\_MAC8\_ISO9797\_M2, SIG\_CIPHER\_DES\_MAC8, ALG\_DES\_MAC8\_PKCS5 and ALG\_DES\_MAC8\_NOPAD. Both TDES 2-keys (112 bits key length) and TDES 3-keys (168 bits key length) are supported.
- Encryption and decryption using AES (128, 192 or 256 bits key) algorithm as defined in [JCAPI305] Cipher and AEADCipher classes. The following algorithms are supported: ALG\_AES\_BLOCK\_128\_CBC\_NOPAD, ALG\_AES\_CBC\_ISO9797\_M1, ALG\_AES\_CBC\_ISO9797\_M2, ALG\_AES\_CBC\_PKCS5, ALG\_AES\_BLOCK\_128\_ECB\_NOPAD, ALG\_AES\_ECB\_ISO9797\_M1, ALG\_AES\_ECB\_ISO9797\_M2, ALG\_AES\_ECB\_PKCS5, ALG\_AES\_CTR, ALG\_AES\_CCM, CIPHER\_AES\_CCM, ALG\_AES\_GCM and CIPHER\_AES\_GCM.
- Generation of 16-byte, 24-byte or 32-byte MAC using AES algorithm (128, 192 or 256 bits key) in CBC mode as defined in [JCAPI305] Signature class. The following algorithms are supported: ALG\_AES\_MAC\_128\_NOPAD, SIG\_CIPHER\_AES\_MAC128, SIG\_CIPHER\_AES\_CMAC128, ALG\_AES\_CMAC\_128, ALG\_AES\_MAC\_192\_NOPAD and ALG\_AES\_MAC\_256\_NOPAD.
- Data hash computation as defined in [JCAPI305] MessageDigest class. The following algorithms are supported: ALG\_MD5, ALG\_RIPEMD160, ALG\_SHA, ALG\_SHA\_224, ALG\_SHA\_256, ALG\_SHA\_384, ALG\_SHA\_512, ALG\_SHA3\_224, ALG\_SHA3\_256, ALG\_SHA3\_384 and ALG\_SHA3\_512.
- HMAC computation as defined in [JCAPI305] Signature class. The following algorithms are supported: ALG\_HMAC\_MD5, ALG\_HMAC\_RIPEMD160, ALG\_HMAC\_SHA1, ALG\_HMAC\_SHA\_256, ALG\_HMAC\_SHA\_384 and ALG\_HMAC\_SHA\_512.
- Encryption and decryption using RSA with Standard or CRT modes, as defined in [JCAPI305]
   Cipher class. The following algorithms are supported: ALG\_RSA\_NOPAD, ALG\_RSA\_PKCS1

and ALG\_RSA\_PKCS1\_OAEP. All key lengths from 1024 to 2048 bits (by steps of 32 bits) and 3072 bits are supported.

 Generation and verification of RSA signatures in Standard or CRT modes, as defined in [JCAPI305] Signature class. The following algorithms are supported: ALG\_RSA\_MD5\_PKCS1, ALG\_RSA\_MD5\_PKCS1\_PSS, ALG\_RSA\_MD5\_RFC2409, ALG\_RSA\_RIPEMD160\_ISO9796, ALG\_RSA\_RIPEMD160\_PKCS1, ALG\_RSA\_RIPEMD160\_PKCS1\_PSS, ALG\_RSA\_RIPEMD160\_ISO9796\_MR, ALG\_RSA\_SHA\_224\_PKCS1, ALG\_RSA\_SHA\_224\_PKCS1\_PSS, ALG\_RSA\_SHA\_256\_PKCS1, ALG\_RSA\_SHA\_256\_PKCS1\_PSS, ALG\_RSA\_SHA\_384\_PKCS1, ALG\_RSA\_SHA\_384\_PKCS1\_PSS, ALG\_RSA\_SHA\_512\_PKCS1, ALG\_RSA\_SHA\_384\_PKCS1\_PSS, ALG\_RSA\_SHA\_512\_PKCS1, ALG\_RSA\_SHA\_512\_PKCS1\_PSS, ALG\_RSA\_SHA\_ISO9796, ALG\_RSA\_SHA\_ISO9796\_MR, ALG\_RSA\_SHA\_PKCS1, ALG\_RSA\_SHA\_ISO9796, ALG\_RSA\_SHA\_ISO9796\_MR, ALG\_RSA\_SHA\_PKCS1, ALG\_RSA\_SHA\_PKCS1\_PSS and ALG\_RSA\_SHA\_RFC2409. All key lengths from 1024 to 2048 bits (by steps of 32 bits) and 3072 bits are supported.

- Generation and verification of ECDSA signatures as defined in [JCAPI305] Signature class. The following algorithms are supported: ALG\_ECDSA\_SHA, ALG\_ECDSA\_SHA\_224, ALG\_ECDSA\_SHA\_256, ALG\_ECDSA\_SHA\_384 and ALG\_ECDSA\_SHA\_512. Elliptic curve cryptography over GF(p) is considered here, with P ranging from 160 to 521 bits.
- Secret key agreement according to the ECDH algorithm, as defined in [JCAPI305] KeyAgreement class. The following algorithms are supported: ALG\_EC\_SVDP\_DH, ALG\_EC\_SVDP\_DH\_KDF, ALG\_EC\_SVDP\_DH\_PLAIN, ALG\_EC\_SVDP\_DH\_PLAIN\_XY, ALG\_EC\_SVDP\_DHC, ALG\_EC\_SVDP\_DHC\_KDF and ALG\_EC\_SVDP\_DHC\_PLAIN. Elliptic curve cryptography over GF(p) is considered here, with P ranging from 160 to 521 bits.
- Secret key agreement according to the DH algorithm (ALG\_DH\_PLAIN), as defined in [JCAPI305] KeyAgreement class. RSA key sizes ranging from 1024 to 2048 bits (by steps of 32 bits) are supported.

These operations are performed in a way to avoid revealing the key values. If the applet specifies an algorithm that the platform does not support, the JCRE refuses to perform the cryptographic operation and generates an exception.

## JCS.KeyManagement

This security function enforces key management for the different associated operations: key building and generation, key importation, key exportation, key masking and key destruction using the standard API defined in [JCAPI305].

- Key generation implemented through KeyBuilder and/or KeyPair classes : TDES key generation (112 or 168 bits), AES key generation (128, 192 or 256 bits), RSA Standard and RSA CRT Key Pair Generation (1024 to 2048 bits by steps of 32 bits), ECDSA Key Pair Generation (P ranging from 160 to 521 bits) and HMAC Key generation.
- Key importation and exportation is done using method protecting confidentiality and integrity of key.
- Key masking protects the confidentiality of cryptographic keys from being read out from the memory. It ensures the service of accessing and modifying them.
- Key destruction (implemented through the method clearKey() of the Key class) disables the use of a key both logically and physically. Reuse is only possible after erase.

## JCS.OwnerPIN

This security function provides to applets a means to perform user identification and authentication with the OwnerPin class conformant to [JCAPI305].

It offers to create a PIN and store it securely in the persistent memory. It allows access to PIN value only to perform a secure comparison between a PIN stored in the persistent memory and a data received as parameter.

A method returns a positive result if a valid Pin has been presented during current session. If the PIN is not blocked and the comparison is successful, the validated flag is set to and the try counter is set to its maximum, otherwise the authentication fails and the associated try counter is decremented. When the validated flag is set, it is assumed that the user is authenticated.

When the try counter reaches zero, the PIN is blocked and the authentication is no more possible until the PIN is unblocked.

## JCS.EraseResidualData

This security function ensures that sensitive data are locked upon the following operations as defined in [JCRE305]:

- Deletion of package and/or applications,
- Deletion of objects.

They are erased when space needs to be reused for allocation of new objects.

This security function also ensures that the sensitive temporary buffers (transient object, bArray object, Global Array object, APDU buffer, Cryptographic buffer) are securely cleared after their usage with respect to their life-cycle and interface as defined in [JCRE305], transient object at reset or allocation and persistent object are erased at allocation for new object.

## JCS.OutOfLifeDataUndisclosure

This security function ensures that sensitive data are locked until postponed erasure on the following operations: Deletion of persistent and transient objects according to [JCRE305].

## JCS.RunTimeExecution

This security function provides a secure run time environment conformant to [JCRE305] and deals with:

- Instance registration or deletion,
- Application selection,
- Applet opcode execution,
- JCAPI methods execution,
- Logical channel management,
- APDU flow control, dispatch and buffer management,
- JCRE memory and context management,
- JCRE reference deletion,
- JCRE access rights,
- JCRE throw exception,
- JCRE security reaction.

## JCS.Exception

This security function manages throwing of an instance of Exception class in the following cases:

- a SecurityException when an illegal access to an object is detected,
- a SystemException with an error code describing the error condition,
- a CryptoException in case of algorithm error or illegal use,
- any exception decided by the applet or the JCRE handled as temporary JCRE entry point object with associated JCAPI. It also offers a means to applet to handle exception and to JCRE to handle uncaught exception by applets.

## JCS.SensitiveArray

The TOE implements the 'SensitiveArrays' optional Javacard package. This security function ensures the integrity protection of the user data stored in arrays created by the makeIntegritySensitiveArray() method of the javacard.framework.SensitiveArrays class. An exception is thrown upon detection of an integrity error.

#### JCS.SensitiveResult

The TOE implements the 'SensitiveResult' optional Javacard package. This security function ensures the integrity protection of the sensitive API result stored in the javacardx.security.SensitiveResult class. An exception is thrown upon detection of an integrity error, additionally the TSF will mute the card further if redundancy checking of data integrity detects an error.

#### **OS.MemoryManagement**

This security function allocates memory areas and performs access control on them to avoid unauthorized access. It manages circular writing to avoid instable memory state. It enforces memory recovery in case of error detection. It offers (when required) confidentiality services for data storage: Ciphering / Deciphering of Data in RAM or in FLASH, Scrambling / Unscrambling of Data in RAM or in FLASH.

#### **OS.Atomicity**

This security function performs write operations atomically on complex type or object in order to avoid incomplete update. Prior to be written, data is stored in an atomic back-up area. In case on writing interrupt, the only two possible values are: initial value if writing is not started or final value if writing is started. At next start-up, the atomic back-up area is check to finalize interrupted writing.

Security Functional	Coverage by TSS Security Function(s)	
Requirement		
FDP_IFC.2/GP-ELF	This SFR is covered by GP.CardContentManagement managing flow control for	
	loading and installing application instances.	
FDP_IFF.1/GP-ELF	This SFR is covered by GP.CardContentManagement managing flow control for	
	loading and installing application instances.	
	This SFR is covered by JCS.Package checking the binary compatibility of	
FDP_ITC.2/GP-ELF	dependent packages using their version numbers and AIDs prior to installation	
	operations.	
FDP_IFC.2/GP-KL	This SFR is covered by GP.KeyLoading, GP.SecurityDomain and	
	GP.SecureChannel.	
FDP_IFF.1/GP-KL	This SFR is covered by GP.KeyLoading, GP.SecurityDomain and	
	GP.SecureChannel.	
FDP_ITC.2/GP-KL	This SFR is covered by GP.KeyLoading.	
FMT_MTD.1/GP-LC	This SFR is covered by GP.CardContentManagement, GP.SecurityDomain and	
	GP.GPRegistry.	
FMT_MTD.1/GP-PR	This SFR is covered by GP.CardContentManagement, GP.SecurityDomain and	
GP.GPRegistry.		
FCS_CKM.1/GP-SCP	This SFR is covered by GP.SecureChannel.	
FCS_COP.1/GP-SCP	This SFR is covered by GP.SecureChannel. This SFR is enforced by GP.TrustedFramework.	
FTP_TRP.1/GP-TF		
FMT_MSA.1/GP	This SFR is covered by GP.SecureChannel providing an APDU flow control using	
the Command security level check according to Card Life cycle and typ		
FMT_MSA.3/GP         This SFR is covered by GP.SecureChannel providing setting of the default va           This SFR is covered by JCS.RunTimeExecution and GP.SecurityD		
FMT_SMR.1/GP	managing the roles: S.OPEN, issuer, application provider, verification authority and controlling authority.	
FMT_SMF.1/GP	This SFR is covered by GP.SecurityDomain and GP.SecureChannel.	
	This SFR is addressed by JCS.RunTimeExecution, OS.MemoryManagement,	
FPT_RCV.3/GP	GP.GPRegistry and GP.CardContentManagement covering the applet instance	
	erasure when applet instance registration operation fails.	
	This SFR is addressed by JCS.Package, JCS.RunTimeExecution and	
FPT_FLS.1/GP	GP.CardContentManagement covering the applet instance registration operations	
	and associated error handling.	
	This SFR is addressed by GP.CardContentManagement, GP.SecureChannel and	
FPT_TDC.1/GP	GP.KeyLoading.	
FTP_ITC.1/GP	This SFR is addressed by GP.SecureChannel.	
FCO_NRO.2/GP	This SFR is covered by GP.SecureChannel managing the secure channel protocol	

### 10.2. TSS RATIONALE

Security Functional Requirement	Coverage by TSS Security Function(s)
	where several checks are performed prior ELF or Key loading: * mutual
	authentication between the external entity (Issuer or Application provider) and the selected security Domain, including creation of a session key, * by the verification
	of a (chained) MAC that the Issuer or Application provider attaches to each file or
	data block sent, * by the erase of the session key at the end of the session.
	This SFR is covered by JCS.RunTimeExecution and GP.SecurityDomain
FIA_UID.1/GP	controlling accessible action prior identification and action when SD or application associated to SD are selected.
	This SFR is covered by GP.SecureChannel providing a session key generation. It
FDP_UIT.1/GP	ensures that the whole package or data has been correctly received.
FDP_ROL.1/GP	This SFR is addressed by GP.CardContentManagement, GP.KeyLoading and
	OS.Atomicity. This SFR is covered by GP.SecureChannel which provides confidentiality
FDP_UCT.1/GP	protection for sensitive data (such as secret keys).
FPR_UNO.1/GP	This SFR is covered by JCS.RunTimeExecution and JCS.CryptoAPI.
FIA_UAU.1/GP	This SFR is covered by JCS.RunTimeExecution and GP.SecurityDomain (as for
	FIA_UID.1/GP).
FIA_UAU.4/GP	This SFR is covered by GP.SecureChannel.
FIA_AFL.1/GP	This SFR is covered by GP.SecureChannel.
FMT_MTD.3/GP FCS_COP.1/GP-CLFDB	This SFR is covered by GP.GPRegistry. This SFR is covered by GP.CLFDB.
FDP_ACC.1/GP-GS	This SFR is addressed by GP.GlobalServices.
FDP_ACF.1/GP-GS	This SFR is addressed by GP.GlobalServices.
FMT_MSA.1/GP-GS	This SFR is addressed by GP.GlobalServices.
FMT_MSA.3/GP-GS	This SFR is addressed by GP.GlobalServices.
FMT_SMR.1/GP-GS	This SFR is addressed by GP.GlobalServices.
FMT_SMF.1/GP-GS	This SFR is addressed by GP.GlobalServices.
FIA_AFL.1/GP-CVM	This SFR is addressed by GP.CVM.
FPR_UNO.1/GP-CVM	This SFR is addressed by GP.CVM.
FCO_NRR.1/GP-RECEIPT	This SFR is addressed by GP.DelegatedManagement.
FCO_NRO.2/GP-TOKEN FCS_COP.1/GP-TOKEN	This SFR is addressed by GP.DelegatedManagement.
FCS_COP.1/GP-RECEIPT	This SFR is addressed by GP.DelegatedManagement. This SFR is addressed by GP.DelegatedManagement.
FCS_COP.1/GP-DAP_SHA	This SFR is addressed by GP.DAP.
FCS_COP.1/GP-DAP_VER	This SFR is addressed by GP.DAP.
FCO_NRO.2/GP-DAP	This SFR is addressed by GP.DAP.
FCS_CKM.1/GP-CCCM	This SFR is addressed by GP.CCCM.
FCS_COP.1/GP-CCCM	This SFR is addressed by GP.CCCM.
FDP_IFC.2/GP-CCCM	This SFR is addressed by GP.CCCM.
FDP_IFF.1/GP-CCCM	This SFR is addressed by GP.CCCM.
FMT_MSA.1/GP-CCCM FMT_MSA.3/GP-CCCM	This SFR is addressed by GP.CCCM.
FTP_ITC.1/GP-CCCM	This SFR is addressed by GP.CCCM. This SFR is addressed by GP.CCCM.
FDP_ACC.1/GP-ELFU	This SFR is addressed by GP.ELFU.
FDP_ACF.1/GP-ELFU	This SFR is addressed by GP.ELFU.
FDP_ROL.1/GP-ELFU	This SFR is addressed by GP.ELFU.
FMT_MSA.1/GP-ELFU	This SFR is addressed by GP.ELFU.
FMT_MSA.3/GP-ELFU	This SFR is addressed by GP.ELFU.
FMT_SMF.1/GP-ELFU	This SFR is addressed by GP.ELFU.
FPT_FLS.1/GP-ELFU	This SFR is addressed by GP.ELFU.
FDP_ACC.1/OS-UPDATE	This SFR is addressed by GP.OS-UPDATE.
FDP_ACF.1.1/OS-UPDATE FMT_MSA.3/OS-UPDATE	This SFR is addressed by GP.OS-UPDATE. This SFR is addressed by GP.OS-UPDATE.
FMT_SMR.1/OS-UPDATE	This SFR is addressed by GP.OS-OFDATE.
FMT_SMF.1/OS-UPDATE	This SFR is addressed by GP.OS-UPDATE.
FIA_ATD.1/OS-UPDATE	This SFR is addressed by GP.OS-UPDATE.
FTP_TRP.1/OS-UPDATE	This SFR is addressed by GP.OS-UPDATE.
FCS_COP.1/OS-UPDATE-DEC	This SFR is addressed by GP.OS-UPDATE.
FCS_COP.1/OS-UPDATE-VER	This SFR is addressed by GP.OS-UPDATE.
FPT_FLS.1/OS-UPDATE	This SFR is addressed by GP.OS-UPDATE.
FDP_ACC.2/FIREWALL	This SFR is covered by JCS.Firewall.
FDP_ACF.1/FIREWALL	This SFR is covered by JCS.Firewall.

Security Functional	Coverage by TSS Security Function(s)	
Requirement	This SFR is covered by JCS. Firewall and JCS. APDUBuffer controlling	
FDP_IFC.1/JCVM	unauthorized access or invalid storage of reference.	
FDP_IFF.1/JCVM	This SFR is covered by JCS.Firewall.	
FDP_RIP.1/OBJECTS	This SFR is covered by JCS.OutOfLifeDataUndisclosure (to avoid access to data prior erase) and JCS.EraseResidualData (to erase data).	
FMT_MSA.1/JCRE	This SFR is covered by JCS.RunTimeExecution covering context switch and application selection.	
FMT_MSA.1/JCVM	This SFR is covered by JCS.ByteCodeExecution requiring context switch for specific code execution and JCS.RunTimeExecution covering context switch and modification of the Currently Active Context according to given rules.	
FMT_MSA.2/FIREWALL_JCVM	This SFR is addressed by JCS.RunTimeExecution covering object sharing.	
FMT_MSA.3/FIREWALL FMT_MSA.3/JCVM	This SFR is addressed by JCS.RunTimeExecution covering object sharing. This SFR is addressed by JCS.RunTimeExecution covering object sharing.	
FMT_SMF.1	This SFR is addressed by JCS.RunTimeExecution covering object shalling. This SFR is addressed by JCS.RunTimeExecution covering context management and instance registration.	
FMT_SMR.1	This SFR is addressed by JCS.RunTimeExecution covering JCVM and JCRE roles.	
FCS_CKM.1/TDES	This SFR is addressed by JCS.KeyManagement covering key generation.	
FCS_CKM.1/AES	This SFR is addressed by JCS.KeyManagement covering key generation.	
FCS_CKM.1/RSA	This SFR is addressed by JCS.KeyManagement covering key generation.	
FCS_CKM.1/ECDSA	This SFR is addressed by JCS.KeyManagement covering key generation.	
FCS_CKM.1/HMAC	This SFR is addressed by JCS.KeyManagement covering key generation.	
FCS_CKM.4	This SFR is addressed by JCS.KeyManagement covering key deletion.	
FCS_COP.1/TDES_CIPHER	This SFR is covered by JCS.CryptoAPI dealing with the cryptographic services provided to applets through the Javacard API.	
FCS_COP.1/TDES_MAC	This SFR is covered by JCS.CryptoAPI dealing with the cryptographic services provided to applets through the Javacard API.	
FCS_COP.1/AES_CIPHER	This SFR is covered by JCS.CryptoAPI dealing with the cryptographic services provided to applets through the Javacard API.	
FCS_COP.1/AES_MAC	This SFR is covered by JCS.CryptoAPI dealing with the cryptographic services provided to applets through the Javacard API.	
FCS_COP.1/RSA_SIGN	This SFR is covered by JCS.CryptoAPI dealing with the cryptographic services provided to applets through the Javacard API.	
FCS_COP.1/RSA_CIPHER	This SFR is covered by JCS.CryptoAPI dealing with the cryptographic services provided to applets through the Javacard API.	
FCS_COP.1/ECDSA_SIGN	This SFR is covered by JCS.CryptoAPI dealing with the cryptographic services provided to applets through the Javacard API.	
FCS_COP.1/ECDH	This SFR is covered by JCS.CryptoAPI dealing with the cryptographic services provided to applets through the Javacard API.	
FCS_COP.1/DH	This SFR is covered by JCS.CryptoAPI dealing with the cryptographic services provided to applets through the Javacard API.	
FCS_COP.1/Hash	This SFR is covered by JCS.CryptoAPI dealing with the cryptographic services provided to applets through the Javacard API.	
FCS_COP.1/HMAC	This SFR is covered by JCS.CryptoAPI dealing with the cryptographic services provided to applets through the Javacard API.	
FCS_COP.1/CRC	This SFR is covered by JCS.CryptoAPI dealing with the cryptographic services provided to applets through the Javacard API.	
FCS_RNG.1	This SFR is covered by JCS.CryptoAPI providing AIS31 DRG.4 random number generation to applets.	
FDP_RIP.1/ABORT	This SFR is addressed by JCS.EraseResidualData covering data erasure.	
FDP_RIP.1/APDU	This SFR is addressed by JCS.EraseResidualData covering data erasure.	
FDP_RIP.1/GlobalArray	This SFR is addressed by JCS.EraseResidualData covering data erasure.	
FDP_RIP.1/bArray	This SFR is addressed by JCS.OutOfLifeDataUndisclosure and JCS.EraseResidualData covering data erasure.	
FDP_RIP.1/KEYS	This SFR is addressed by JCS.EraseResidualData covering data erasure.	
FDP_RIP.1/TRANSIENT	This SFR is covered by JCS.OutOfLifeDataUndisclosure managing the access control to transient object to be erased prior the erasure of the content in memory.	
FDP_ROL.1/FIREWALL	This SFR is addressed by JCS.RunTimeExecution covering transaction rollback during specific operations.	
FAU_ARP.1	This SFR is addressed by JCS.RunTimeExecution, JCS.Exception, JCS.Firewall, and OS.MemoryManagement covering exception handling with different specific operations.	
FDP_SDI.2/DATA	This SFR is addressed by JCS.OwnerPIN, JCS.KeyManagement, OS.Atomicity	

Security Functional Requirement	Coverage by TSS Security Function(s)	
	and OS.MemoryManagement covering integrity handling with specific operations.	
FPR_UNO.1	This SFR is addressed by JCS.OwnerPIN, JCS.KeyManagement, JCS.CryptoAPI and OS.MemoryManagement covering data handling with specific operations avoiding observation.	
FPT_FLS.1/JCS	This SFR is covered by JCS.Exception, JCS.ByteCodeExecution, JCS.RunTimeExecution, and OS.Atomicity preserving a secure state when unexpected events occur during specific operations.	
FPT_TDC.1	This SFR is covered by JCS.Package enforcing export check, CAP file translation and link specific operations.	
FIA_ATD.1/AID	This SFR is covered by JCS.RunTimeExecution and GP.GPRegistry controlling applet registration and uninstallation.	
FIA_UID.2/AID	This SFR is covered by GP.GPRegistry and JCS.RunTimeExecution managing user identity (package AID) during applet selection and identify associated context provided.	
FIA_USB.1/AID	This SFR is covered by GP.GPRegistry and JCS.RunTimeExecution managing registration of each applet and associated package during its installation with its AID.	
FMT_MTD.1/JCRE	This SFR is covered by JCS.RunTimeExecution offering services for applet registration and uninstallation managing associated access rights.	
FMT_MTD.3/JCRE	This SFR is fully covered by JCS.RunTimeExecution managing presence and legacy of AID with ISO rules.	
FDP_ACC.2/ADEL	This SFR is covered by GP.CardContentManagement, GP.GPRegistry and JCS.RunTimeExecution checking rules for applet instance uninstallation and deletion dependency rules.	
FDP_ACF.1/ADEL	This SFR is covered by GP.CardContentManagement, GP.GPRegistry and JCS.RunTimeExecution checking rules for applet instance uninstallation and deletion dependency rules.	
FDP_RIP.1/ADEL	This SFR is covered by GP.CardContentManagement and JCS.OutOfLifeDataUndisclosure by checking operations to avoid access to freed resources prior to its reuse.	
FMT_MSA.1/ADEL         This SFR is covered by GP.GPRegistry, GP.CardContentManag           JCS.RunTimeExecution responsible of checking rules concerning apple         implicit and explicit selection rules prior to authorize deletion operation.		
FMT_MSA.3/ADEL	This SFR is covered by JCS.RunTimeExecution and GP.CardContentManagement dealing with Security Attributes initialization, providing secure, restrictive default values for the security attributes of subject and objects involved in applet deletion.	
FMT_SMF.1/ADEL	This SFR is covered by GP.CardContentManagement, GP.SecurityDomain and JCS.RunTimeExecution.	
FMT_SMR.1/ADEL	This SFR is covered by GP.SecurityDomain maintaining the ISD and SDD roles responsible of applet deletion. This SFR is also covered by JCS.RunTimeExecution maintaining the JCRE role for applet uninstallation	
FPT_FLS.1/ADEL	This SFR is covered by GP.GPRegistry, JCS.RunTimeExecution and OS.Atomicity preserving a secure state when unexpected events occur during package or instance deletion, managing the transaction part of the deletion operation by either rolling back, or completing it.	
FDP_RIP.1/ODEL	This SFR is covered by JCS.EraseResidualData and OS.MemoryManagement ensuring that the content of deleted objects is erased upon the deletion and by JCS.OutOfLifeDataUndisclosure making unavailable for disclosure upon further reallocation of the freed space.	
FPT_FLS.1/ODEL	This SFR is covered by JCS.RunTimeExecution and OS.MemoryManagement performing memory management to release no more used memory on unreferenced objects and preserves a secure state when unexpected events occur during object deletion.	
FPT_RCV.3/OS	This SFR is covered by OS.Atomicity.	
FPT_RCV.4/OS	This SFR is covered by OS.MemoryManagement.	
FDP_SDI.2/ARRAY	This SFR is covered by JCS.SensitiveArray.	
FDP_SDI.2/RESULT	This SFR is covered by JCS.SensitiveResult.	

# Annex A: ORION\_CB\_03 Security Target Lite [ST\_IC]

The next pages are an exact copy of the ORION\_CB\_03 Security Target Lite [ST\_IC], added here for the purpose of international recognition (CCRA and SOGIS).

# **Security Target Lite**

## for ORION

# (Microcontroller ORION\_CB\_03 and ORION\_DB\_03)

# References

- [1] ISO/IEC 7816-3. Identification cards integrated circuit cards. Part 3: Cards with contacts Electrical interface and transmission protocols.
- [2] Common Criteria for Information Technology Security Evaluation Part 1: Introduction and General Model; Version 3.1 Revision 4 Sep. 2012, CCMB-2012-09-001
- [3] Common Criteria for Information Technology Security Evaluation Part 2: Security Functional Requirements; Version 3.1 Revision 4 Sep. 2012, CCMB-2012-09-002
- [4] Common Criteria for Information Technology Security Evaluation Part 3: Security Assurance Requirements; Version 3.1 Revision 4 Sep. 2012, CCMB-2012-09-003
- [5] Common Methodology for Information Technology Security Evaluation (CEM), Evaluation Methodology; September 2012, Version 3.1, Revision 4, CCMB-2012-09-004
- [6] Security IC Platform Protection Profile; January 2014, Version 1.0, BSI-PP-0084
- [7] Joint Interpretation Library: Application of Attack Potential to Smartcards, January 2013, Version 2.9
- [8] Supporting Document, Mandatory Technical Document: The Application of CC to Integrated Circuits, March 2009, Version 3.0, Revision 1, CCDB-2009-03-002
- [9] Supporting Document Guidance: Smartcard Evaluation, February 2010, Version 2.0, CCDB-2010-03-001
- [10] Supporting Document Guidance Security Architecture requirements (ADV\_ARC) for smart cards and similar devices, April 2012, Version 2.0, CCDB-2012-04-003
- [11] Joint Interpretation Library: Application of Attack Potential to Smartcards, January 2013, Version 2.9
- [12] Supporting Document Mandatory Technical Document: Application of Attack Potential to Smartcards April 2012, Version 2.8, CCDB-2012-04-002

- [13] Supporting Document: Composite product evaluation for Smart Cards and similar devices, April 2012, Version 1.2, CCDB-2012-04-001
- [14] Joint Interpretation Library: Minimum Site Security Requirements (For trial use), 2013
- [15] Orion User Manual, version 1.2, April 11, 2017.
- [16] CPU Embedded Application Binary Interface (EABI), version 0.6, March 2013.
- [17] CPU Instruction Set Architecture, version 1.1b, 29 January 2019.
- [18] Security Guidance, version 0.26, March 1, 2019.
- [19] PP0084: Interpretations, reference: PP0084, version 03, 01/06/2016 from ANSSI.
- [20] Smartcard Integrated Circuit Platform Augmentations, version 1.00, March 8, 2002, developed by Atmel, Hitachi Europe, Infineon Technologies, and Philips Semiconductors.
- [21] Supporting Document Guidance ETR template for composite evaluation of Smart Cards and similar devices, September 2007, Version 1.0, Revision 1, CCDB-2007-09-002.
- [22] Orion Loader User Manual, version 1.7, January 16, 2017.
- [23] Guidance Secure Delivery, version 1.0, December 12, 2016.
- [24] Orion Assembly Instructions, version 0.2, November 13, 2015.
- [25] Security Target for ORION (Microcontroller ORION\_CB\_03 and ORION\_DB\_03), version 3.0, April 27, 2021.

# Acronyms

- CC Common Criteria
- EAL Evaluation Assurance Level
- EC Elliptic Curve
- ECC Error Correcting Code
- DRNG Digital Random Number Generator
- IC Integrated circuit
- Loader Loader to load SW in the IC
- MPU Memory Protection Unit
- PEOS Product Engineering Operating System
- PKI Public Key Infrastructure
- PP Protection Profile

PTRNGPseudo True Random Number Generator

- RNG Random Number Generator
- SAR Security Assurance Requirement
- SF Security Function
- SFR Security Functional Requirement
- ST Security Target
- SWP Single Wire Protocol
- TOE Target Of Evaluation
- TSF TOE Security Functionality

# 1 ST Introduction

This chapter ST introduction contains the following sections:

ST Reference (1.1)

TOE Overview (1.2)

### 1.1 ST REFERENCE

Title:	Security Target Lite for ORION	
Reference:	ORION_ST_Lite	
Version Number:	1.5	
Date:	30/04/2021	
Provided by:	THALES DIS Design Services SAS (INVIA), Arteparc – Bât D, Route de la côte d'Azur, 13590 Meyreuil, France	
Evaluator:	CEA LETI, Grenoble	
Evaluation Scheme:	France - Agence Nationale de la Sécurité des Systèmes d'Information (ANSSI)	

### 1.2 TOE OVERVIEW

### 1.2.1 <u>TOE Identification</u>

The Target of Evaluation (TOE) is a Secure Microcontroller (Secure IC) with a Dedicated Support Software.

The TOE is identified as below:

TOE reference	ORION_v2	
Commercial Name	ORION, HYDRA, ORION 1M, C	RION 1M2, ORION 1M4,
	ORIONM2M	
Product Name	ORION_CB_03	ORION_DB_03
Hardware Revision	С	D
Platform ROM Firmware Revision	В	В
Platform FLASH Firmware	03	
Revision		
BIOS	Version 2.0	
Loader	Version 2.0	
Crypto Support Library	None	
Guidance	User Manual [15]	
	CPU Embedded Application Bir	nary Interface [16]
	CPU Instruction Set Architectur	e [17]
	Security Guidance [18]	
	Orion Loader – User Manual [22	2]
	• Guidance – Secure Delivery [23	3]
	Orion – Assembly Instructions [	24]

The security needs for the TOE can be summarized as being able to:

- Maintain the integrity and the confidentiality of the sensitive content of the TOE memories as required by the end application(s)
- Maintain the correct execution of the software residing on the TOE.

### 1.2.2 <u>TOE Main security features</u>

The main security features of the ORION integrated circuit are:

- the active shield;
- the security sensors;
- memories and bus encryption mechanisms;
- data integrity mechanisms;
- the random number generator (PTRNG).
- the HW Cryptographic Accelerator (providing acceleration instructions to support implementation of cryptographic algorithms TDES and AES);
- the PKI Engine (providing acceleration instructions to support implementation of cryptographic algorithms RSA, ECDSA and ECDH).

### Note that the secure crypto lib is not part of the TOE.

### 1.2.3 TOE Definition

The TOE comprises:

- Hardware Secure Chip see description below
- Associated IC Dedicated Support Software
  - Bootloader to start the product
    - Loader to load SW in the IC by the customer
- TOE Guidance Documentation

More detail is given at the end of this section.

Figure 6 provides an overview of the ORION product.

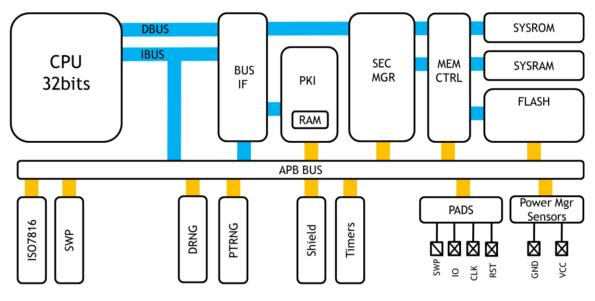


Figure 6 : Block Diagram of the TOE

• Operating condition

Voltage	1.62 Volt < VCC < 5.5 Volt
Temperature rev D	-40°C up to +105°C
Temperature rev C	-25°C up to +85°C

### Table 21 : ORION operating conditions

- CPU: CPU Secure 32-bit
- Memories

Memory	
ROM	
RAM	
NVM (Flash)	

### Table 22 : Memory Size

- MPU
  - Access rights control, with interruption request if bad access
- Interfaces
  - Compliant with:

ISO7816-3 [1] (contact)	
ETSI TS 102 613 (SWP) (contactless)	

### Table 23 : ORION Interface

- ISO7816-3 and SWP can communicate in the same time
- Crypto-coprocessors
  - PKI Engine for RSA, ECDSA and ECDH
  - HW Cryptographic Accelerator for DES/TDES and AES
  - 16/32 bits CRC
  - 2 Random Number Generator: one is designed to be FIPS140-2 compliant (DRNG) and second one is AIS31-PTG.2 compliant (PTRNG)
- Internal clocks and power consumption
  - Standby mode for power saving
- Resets
  - Internal Power on reset
  - Only software and alarm can generate a system reset
- Environment Control

- Active shield protection
- Environment Sensors Monitoring
- Data Integrity and redundancy mechanism
- Timers
  - Two system timers
  - Two external clocks timers (ISO7816-3 and ETSI TS 102 613)
- ESD Robustness

The ROM of the TOE contain a Dedicated Software allowing to configure the product and start the product (boot/start-up) – the Bootloader –, and including a Dedicated Software which provides a very reduced set of commands for final test (the Product Engineering Operating System for final test, called "PEOS"), not intended for the Security IC Embedded Software usage, and not available in User configuration. As it is not available in User Mode, the PEOS is not included in the TOE.

The System ROM and NVM of the TOE contain a Dedicated Support Software called Loader, enabling to securely and efficiently download the Security IC Embedded Software (ES) into the NVM. It also allows the evaluator to load software into the TOE for test purpose. The Loader is available in User configuration but is erased after usage.

The cryptographic library is out of the scope of TOE at this stage.

### 1.2.4 TOE Life Cycle

This Security Target is fully conformant to the claimed (BSI-PP-0084), the full details of the Security IC life cycle is shown in the PP. This Security Target gives a short summary of the information given in the PP. Information is also given within this Security Target to expand on the applicable phases of the life cycle of the TOE.

Open samples are provided to customer with Loader in.

The complex development and manufacturing processes of a Composite Product can be separated into seven distinct phases. The phases 2 and 3 of the Composite Product life cycle cover the IC development and production:

- IC Development (Phase 2):

- IC design,
- IC Dedicated Software development,
- the IC Manufacturing (Phase 3):
  - Integration and photomask fabrication,
  - IC production,
  - IC testing,
  - Initialisation, and
  - Pre-personalisation

In addition, five important stages have to be considered in the Composite Product life cycle:

- Security IC Embedded Software Development (Phase 1),

- the Composite Product IC packaging (Phase 4),
- the Composite Product finishing process, preparation and shipping to the personalisation line for the Composite Product (Composite Product Integration Phase 5),
- the Composite Product personalisation and testing stage where the user data of the Composite TOE is loaded into the Security IC's memory (Personalisation Phase 6),
- the Composite Product usage by its issuers and consumers (Operational Usage Phase 7) which may include loading and other management of applications in the field.

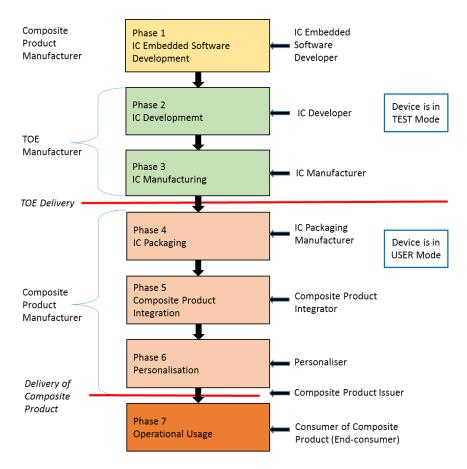


Figure 7 : ORION Life Cycle

The Security IC Embedded Software is developed outside the TOE development in Phase 1. The TOE is developed in Phase 2 and produced in Phase 3. The TOE is delivered in form of wafers or sawn wafers (dice).

In the following the term "TOE Delivery" (refer to Figure 2) is uniquely used to indicate that after Phase 3 (or before Phase 4) the TOE is delivered in form of wafers or sawn wafers (dice).

In the following the term "TOE Manufacturer" (refer to Figure 2) which includes the following roles:

- the IC Developer (Phase 2) and

- the IC Manufacturer (Phase 3)

Hence the "TOE Manufacturer" comprise all roles beginning with Phase 2 and before "TOE Delivery". Starting with "TOE Delivery" another party takes over the control of the TOE.

In the following, the term "Composite Product Manufacturer" which includes all roles (outside TOE development and manufacturing) except the End-consumer as user of the Composite Product (refer to Figure 2) which are the following:

- Security IC Embedded Software development (Phase 1)
- the IC Packaging Manufacturer (Phase 4)
- the Composite Product Manufacturer (Phase 5) and
- the Personalizer (Phase 6).

During Phase 2 and Phase 3, the following sites are involved:

Function	Company	
Phase 2: IC Development		
IC Design	INVIA Arteparc – Bâtiment D, Route de la côte d'Azur 13590 Meyreuil FRANCE	
IC dedicated software development & test	INVIA Arteparc – Bâtiment D, Route de la côte d'Azur 13590 Meyreuil FRANCE	
Validation	MU-Electronics 49 rue Jabal Tazekka, 1er étage, Agdal, 10000 Rabat MOROCCO	
Loader	<b>Gemalto</b> La Vigie, Avenue du Jujubier, Z.I. Athelia IV 13705 La Ciotat Cedex FRANCE	

Phas	e 3: IC Manufacturing
Wafer fab / Warehouse	UMCFab12iNo.3, Pasir Ris Drive 12, Singapore 519528SINGAPORE
Data Prep & Mask Shop	PDMCMasksManufacturing(1A)1stFloor, N°2, Li-Hsin Rd, Science Park, Hsinchu30078TAÏWANMasksManufacturing(1B)N°13, Tongshan Rd, Daya District, Taichung
	42879 TAÏWAN <b>Masks Manufacturing (1D)</b> (contain only the server room of the whole PDMC company) N°6, Li-Hsin 7th Rd, Science Park, Hsinchu 30078 TAÏWAN
Testing	<b>UTAC</b> 5 Serangoon North Avenue 5, Singapore 554916 SINGAPORE

Table 24 : List of sites

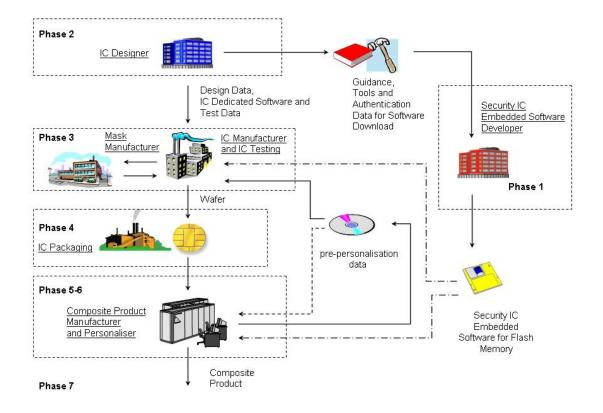


Figure 8 : Secure IC Life-Cycle

### 1.2.5 Modes of Operation and Life Cycles Phases

The TOE has three distinct modes of operation: boot mode, test mode, user mode.

Test mode is done in a secure environment during manufacturing and testing (Phase 3) and User mode is the operational mode after delivery (after phase 3 from chip point of view).

- Boot Mode This mode is the first entry mode used at each start-up.
- <u>Test mode</u> This mode is designed to allow test engineer to access to test feature of the TOE (Phase 3). This mode is disabled before delivery (at the end of phase 3) and not accessible in operational Mode.
- <u>User Mode</u> This is the mode of operation that the end Secure IC user is intended to be used. The mode is available via the life cycle of the TOE (after phase 3). It is not possible to come back to test mode at this stage.

The Bootloader, including PEOS (not included in the TOE) and Loader, is in the product in Phase 3. Loader will allow to load (in sense of Loader Package 1 and Package 2 Lite of the BSI-CC-PP-0084-2014 [6] and ANSSI interpretation [19]) the Operating system in Phase 5. Loader is used in operational mode and then blocked irreversibly in Phase 5.

### 1.2.6 <u>TOE Interfaces</u>

In User Mode, the TOE has the following interfaces:

- <u>Physical interface</u> of the TOE with the external environment: the entire chip surface. This interface is taken into account as it contains sensors in order to prevent physical attacks.
- <u>Electrical interfaces</u> of the TOE with the external environment: the pads (the contacted lines I/O, RST, CLK and the power supply lines VCC and GND), as well as the contactless interface (SWP). The communication meets the ISO 7816-3 and ETSI TS 102 613 standards.
- <u>Software interfaces</u> of the TOE with the hardware: registers and CPU instructions.
- <u>Loader interfaces</u>: commands to load the Operating System in phase 5. After the loading, Loader is blocked irreversibly.

### 1.2.7 <u>TOE Intended Usage</u>

The Secure IC is a platform dedicated to mobile applications running a Customer Operating System (COS).

The Secure IC will be used in a variety of secure applications, including embedded system, authentication, identification, ciphering system.

# 2 Conformance Claims

This chapter contains the following sections:

CC Conformance Claim (2.1)

PP Claim (2.2)

Package Claim (2.3)

PP Claim Rationale (2.4)

### 2.1 CC CONFORMANCE CLAIM

This Security Target claims to be conformant to the Common Criteria version 3.1.

Furthermore it claims to be **CC Part 2 extended** and **CC Part 3 conformant**. The extended Security Functional Requirements are defined in chapter 5.

This Security IC Security Target has been built with the Common Criteria for Information Technology Security Evaluation; Version 3.1 Revision 4

which comprises

[2] Common Criteria for Information Technology Security Evaluation, Part 1: Introduction and General Model; September 2012, Version 3.1, Revision 4, CCMB-2012-09-001,

[3] Common Criteria for Information Technology Security Evaluation, Part 2: Security Functional Requirements; September 2012, Version 3.1, Revision 4, CCMB-2012-09-002

[4] Common Criteria for Information Technology Security Evaluation, Part 3: Security Assurance Requirements; September 2012, Version 3.1, Revision 4, CCMB-2012-09-003

The

[5] Common Methodology for Information Technology Security Evaluation (CEM), Evaluation Methodology; September 2012, Version 3.1, Revision 4, CCMB-2012-09-004

has been taken into account.

### 2.2 PP CLAIM

This Security Target is in strict conformance to

[6] Security IC Platform Protection Profile; January 2014, Version 1.0, BSI-CC-PP-0084-2014

with additional packages from the BSI-CC-PP-0084-2014 [6] :

- Package "Authentication of the Security IC".
- Package "Loader dedicated for usage in secured environment only" (Package 1).

This security target is also compliant to a part of the Package "Loader dedicated for usage by authorized users only" (Package 2) contained in the BSI-CC-PP-0084-2014 [6] and named "Package 2

Lite" (Package 2 without confidentiality requirement) in the ANSSI interpretation of the BSI-CC-PP-0084-2014 [19]:

- P.Ctrl\_Loader Controlled usage to Loader Functionality.
- O.Ctrl\_Auth\_Loader Access control and authenticity for the Loader.
- OE.Loader\_Usage Secure communication and usage of the Loader.
- FDP\_UIT.1 Data exchange integrity.
- FDP\_ACC.1/Loader Subset access control Loader.
- FDP\_ACF.1/Loader Security attribute based access control Loader.

This Security Target take into account the ANSSI interpretation of the BSI-CC-PP-0084-2014 [19].

To be compliant with the ANSSI interpretation of the BSI-CC-PP-0084-2014 [19], the following SFR is added in this security target:

- FTP\_TRP.1 Trusted path.

This ST does not claim conformance to any other PP.

### 2.3 PACKAGE CLAIM

The assurance level for this Security Target is EAL5 augmented with AVA\_VAN.5 and ALC\_DVS.2

### 2.4 **PP CLAIMS RATIONALE**

This security target claims strict conformance only to one PP, the "Security IC Platform Protection Profile" BSI-CC-PP-0084-2014 [6].

The Evaluation Assurance Level (EAL) of the Protection Profile BSI-CC-PP-0084-2014 [6] is EAL4 augmented with ALC\_DVS.2 and AVA\_VAN.5. The Assurance Level required for this TOE is EAL5 augmented with ALC\_DVS.2 and AVA\_VAN.5 for the TOE. It is to be noted that the following assurance components are added to the assurance level required by the BSI-CC-PP-0084-2014 [6]: ADV\_FSP.5, ADV\_INT.2, ADV\_TDS.4, ALC\_CMS.5, ALC\_TAT.2 and ATE\_DPT.3.

The TOE is an integrated circuit as defined in the protection profile BSI-CC-PP-0084-2014 [6]. So the TOE is consistent with the TOE type of the protection profile BSI-CC-PP-0084-2014 [6].

The security problem definition of this security target is consistent with the statement of the security problem definition in the protection profile BSI-CC-PP-0084-2014 [6], as the security target claims strict conformance to the protection profile BSI-CC-PP-0084-2014 [6]. Additional threats, organisational security policies and assumptions are introduced in this ST, according to the additional packages contained in the protection profile [6], to the ANSSI Interpretation [19] and to [20]:

- Package "Authentication of the Security IC":
  - T.Masquerade\_TOE Masquerade the TOE.
- Package "Loader dedicated for usage in secured environment only" (Package 1):
  - P.Lim\_Block\_Loader Limiting and Blocking the Loader Functionality.
- Part of Package "Loader dedicated for usage by authorized users only" (Package 2 Lite):
  - P.Ctrl\_Loader Controlled usage to Loader Functionality.

- Additional threats (from [19] and [20]):
  - T.Open\_Samples\_Diffusion Diffusion of open samples.
  - T.Mem-Access Memory Access Violation.

The security objectives of this security target are consistent with the statement of the security objectives in the protection profile BSI-CC-PP-0084-2014 [6], as the security target claims strict conformance to the protection profile BSI-CC-PP-0084-2014 [6]. Additional security objectives are added in this ST, according to the additional packages contained in the protection profile [6], to the ANSSI Interpretation [19] and to [20]:

- Package "Authentication of the Security IC":
  - O.Authentication Authentication of external entities.
  - OE.TOE\_Auth External entities authenticating of the TOE.
- Package "Loader dedicated for usage in secured environment only" (Package 1):
  - o O.Cap\_Avail\_Loader Capability and availability of the Loader.
  - OE.Lim\_Block\_Loader Limitation of capability and blocking the Loader.
- Part of Package "Loader dedicated for usage by authorized users only" (Package 2 Lite):
  - o O.Ctrl\_Auth\_Loader Access control and authenticity for the Loader.
  - OE.Loader\_Usage Secure communication and usage of the Loader.
- Additional security objectives (from [19] and [20]):
  - O.Prot\_TSF\_Confidentiality Protection of the confidentiality of the TSF.
  - O.Mem-Access Area based Memory Access Control.

The security requirements of this security target are consistent with the statement of the security requirements in the protection profile BSI-CC-PP-0084-2014 [6], as the security target claims strict conformance to the protection profile BSI-CC-PP-0084-2014 [6]. Additional security requirements are added in this ST:

- Package "Authentication of the Security IC" (from the protection profile BSI-CC-PP-0084-2014 [6]):
  - FIA\_API.1 Authentication Proof of Identity.
- Package "Loader dedicated for usage in secured environment only" (Package 1) (from the protection profile BSI-CC-PP-0084-2014 [6]):
  - FMT\_LIM.1/Loader Limited capabilities Loader.
  - FMT\_LIM.2/Loader Limited availability Loader.
- Package 2 Lite "Loader dedicated for usage by authorized users only" (Package 2 without confidentiality requirements) (from the protection profile BSI-CC-PP-0084-2014 [6] and the ANSSI Interpretation [19]):
  - FDP\_UIT.1 Data exchange integrity.
  - FDP\_ACC.1/Loader Subset access control Loader.
  - FDP\_ACF.1/Loader Security attribute based access control Loader.
  - FTP\_TRP.1 Trusted path.
- Security Functional Requirement for Memory Access Control:
  - FDP\_ACC.1 Subset access control.
  - FDP\_ACF.1 Security Attribute based access control.
  - FMT\_MSA.1 Management of security attributes.

Page 164/214

0	FMT_MSA.3	Static attribute initialisation.
0	FMT_SMF.1	Specification of Management Functions.

• FMT\_SMF.1

© Copyright Thales

# **3** Security Problem Definition

This chapter contains the following sections:

Description of Assets (3.1)

Threats (3.2)

Organisational Security Policies (3.3)

Assumptions (3.4)

### 3.1 DESCRIPTION OF ASSETS

The assets (related to standard functionality) to be protected are

- the user data of the Composite TOE,
- the Security IC Embedded Software, stored and in operation,
- the security services provided by the TOE for the Security IC Embedded Software.

The user (consumer) of the TOE places value upon the assets related to high-level security concerns:

- SC1 integrity of user data of the Composite TOE,
- SC2 confidentiality of user data of the Composite TOE being stored in the TOE's protected memory areas,
- SC3 correct operation of the security services provided by the TOE for the Security IC Embedded Software.

Note the Security IC Embedded Software is user data and shall be protected while being executed/processed and while being stored in the TOE's protected memories.

The Security IC may not distinguish between user data which is public knowledge or kept confidential. Therefore the security IC shall protect the user data of the Composite TOE in integrity and in confidentiality if stored in protected memory areas, unless the Security IC Embedded Software chooses to disclose or modify it.

In particular integrity of the Security IC Embedded Software means that it is correctly being executed which includes the correct operation of the TOE's functionality. Parts of the Security IC Embedded Software which do not contain secret data or security critical source code, may not require protection from being disclosed. Other parts of the Security IC Embedded Software may need to be kept confidential since specific implementation details may assist an attacker.

The Protection Profile requires the TOE to provide at least one security service: the generation of random numbers by means of a physical Random Number Generator. The Security Target may require additional security services as described in these packages or define TOE specific security services. It is essential that the TOE ensures the correct operation of all security services provided by the TOE for the Security IC Embedded Software.

According to the Protection Profile there is the following high-level security concern related to security service:

SC4 deficiency of random numbers.

To be able to protect these assets (SC1 to SC4) the TOE shall self-protect its TSF. Critical information about the TSF shall be protected by the development environment and the operational environment. Critical information may include:

- logical design data, physical design data, IC Dedicated Software, and configuration data,
- Initialisation Data and Pre-personalisation Data, specific development aids, test and characterisation related data, material for software development support, and photomasks.

Such information and the ability to perform manipulations assist in threatening the above assets.

Note that there are many ways to manipulate or disclose the user data of the Composite TOE: (i) An attacker may manipulate the Security IC Embedded Software or the TOE. (ii) An attacker may cause malfunctions of the TOE or abuse Test Features provided by the TOE. Such attacks usually require design information of the TOE to be obtained. They pertain to all information about (i) the circuitry of the IC (hardware including the physical memories), (ii) the IC Dedicated Software with the parts IC Dedicated Test Software (if any) and IC Dedicated Support Software (if any), and (iii) the configuration data for the TSF. The knowledge of this information may enable or support attacks on the assets. Therefore the TOE Manufacturer must ensure that the development and production of the TOE (refer to Section 1.2.3) is secure so that no restricted, sensitive, critical or very critical information is unintentionally made available for attacks in the operational phase of the TOE (cf. [7] for details on assessment of knowledge of the TOE in the vulnerability analysis).

The TOE Manufacturer must apply protection to support the security of the TOE. This not only pertains to the TOE but also to all information and material exchanged with the developer of the Security IC Embedded Software. This covers the Security IC Embedded Software itself if provided by the developer of the Security IC Embedded Software or any authentication data required to enable the download of software. This includes the delivery (exchange) procedures for Phase 1 and the Phases after TOE Delivery as far as they can be controlled by the TOE Manufacturer. These aspects enforce the usage of the supporting documents and the refinements of SAR defined in the protection profile.

The information and material produced and/or processed by the TOE Manufacturer in the TOE development and production environment (Phases 2 up to TOE Delivery) can be grouped as follows:

- logical design data,
- physical design data,
- IC Dedicated Software, Initialisation Data and Pre-personalisation Data,
- Security IC Embedded Software, provided by the Security IC Embedded Software developer and implemented by the IC manufacturer,
- specific development aids,
- test and characterisation related data,
- material for software development support, and
- photomasks and products in any form

as long as they are generated, stored, or processed by the TOE Manufacturer.

### 3.2 THREATS

The threats are directed against the assets and/or the security functions of the TOE. An overview on attacks is given in PP [6] section 3.2.

The high-level security concerns are refined below by defining threats as required by the Common Criteria (refer to Figure 9). Note that manipulation of the TOE is only a means to threaten user data and is not a success for the attacker in itself.

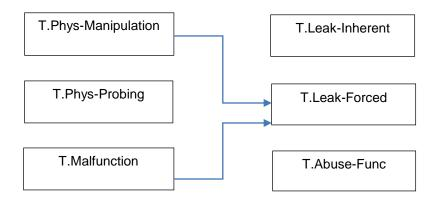


Figure 9: Standards Threats

The high-level security concern related to security service is refined below by defining threats as required by the Common Criteria (refer to Figure 10).

T.RND T.Masquerade_TOE	T.Open_Samples_Diffusion	T.Mem-Access
------------------------	--------------------------	--------------

Figure 10: Threats related to security services

The threats to security are defined and described in PP [6] section 3.2.

T.Phys-Manipulation	Physical manipulation	
T.Phys-Probing	Physical Probing	
T.Malfunction	Malfunction due to Environmental	
T.Leak-Inherent	Inherent Information Leakage	
T.leak-Forced	Forced Information Leakage	
T.Abuse-Func	Abuse of Functionality	
T.RND	Deficiency of Random Numbers	
T.Masquerade_TOE	Masquerade the TOE	
T.Open_Samples_Diffusion	Diffusion of open samples	
T.Mem-Access	Memory Access Violation	

### Table 25 : Threats

### **Standard Threats**

T.Leak-Inherent Inherent Information Leakage

An attacker may exploit information which is leaked from the TOE during usage of the Security IC in order to disclose confidential user data as part of the assets.

**T.Phys-Probing** 

Physical Probing

An attacker may perform physical probing of the TOE in order (i) to disclose user data while stored in protected memory areas, (ii) to disclose/reconstruct the user data while processed or (iii) to disclose other critical information about the operation of the TOE to enable attacks disclosing or manipulating the user data of the Composite TOE or the Security IC Embedded Software.

T.Malfunction Malfunction due to Environmental Stress

An attacker may cause a malfunction of TSF or of the Security IC Embedded Software by applying environmental stress in order to (i) modify security services of the TOE or (ii) modify functions of the Security IC Embedded Software (iii) deactivate or affect security mechanisms of the TOE to enable attacks disclosing or manipulating the user data of the Composite TOE or the Security IC Embedded Software. This may be achieved by operating the Security IC outside the normal operating conditions.

T.Phys-Manipulation Physical Manipulation

An attacker may physically modify the Security IC in order to (i) modify user data of the Composite TOE, (ii) modify the Security IC Embedded Software, (iii) modify or deactivate security services of the TOE, or (iv) modify security mechanisms of the TOE to enable attacks disclosing or manipulating the user data of the Composite TOE or the Security IC Embedded Software.

T.Leak-Forced Forced Information Leakage

An attacker may exploit information which is leaked from the TOE during usage of the Security IC in order to disclose confidential user data of the Composite TOE as part of the assets even if the information leakage is not inherent but caused by the attacker.

T.Abuse-Func Abuse of Functionality

An attacker may use functions of the TOE which may not be used after TOE Delivery in order to (i) disclose or manipulate user data of the Composite TOE, (ii) manipulate (explore, bypass, deactivate or change) security services of the TOE or (iii) manipulate (explore, bypass, deactivate or change) functions of the Security IC Embedded Software or (iv) enable an attack disclosing or manipulating the user data of the Composite TOE or the Security IC Embedded Software.

#### Threats related to security services

T.RND Deficiency of Random Numbers

An attacker may predict or obtain information about random numbers generated by the TOE security service for instance because of a lack of entropy of the random numbers provided.

#### Package "Authentication of the Security IC"

T.Masquerade\_TOE Masquerade the TOE

An attacker may threaten the property being a genuine TOE by producing an IC which is not a genuine TOE but wrongly identifying itself as genuine TOE sample.

### Additional threats (provided by [19] and [20])

T.Open\_Samples\_Diffusion Diffusion of open samples

An attacker may get access to open samples of the TOE and use them to gain information about the TSF (loader, memory management unit, ROM code...). He may also use the open samples to characterize the behavior of the IC and its security functionalities (for example: characterization of side channel profiles, perturbation cartography...). The execution of a dedicated security features (for example: execution of a DES computation without countermeasures or by de-activating countermeasures) through the loading of an adequate code would allow this kind of characterization and the execution of enhanced attacks on the IC.

#### T.Mem-Access Memory Access Violation

Parts of the Smartcard Embedded Software may cause security violations by accidentally or deliberately accessing restricted data (which may include code). Any restrictions are defined by the security policy of the specific application context and must be implemented by the Smartcard Embedded Software.

### 3.3 ORGANISATIONAL SECURITY POLICIES

#### Core PP

The IC Developer / Manufacturer must apply the policy "Identification during TOE Development and Production (P.Process-TOE)" as specified below.

P.Process-TOE Identification during TOE Development and Production

An accurate identification must be established for the TOE. This requires that each instantiation of the TOE carries this unique identification.

The accurate identification is introduced at the end of the production test in phase 3. Therefore the production environment must support this unique identification.

#### Package 1: Loader dedicated for usage in secured environment only

The organisational security policy "Limiting and Blocking the Loader Functionality (P.Lim\_Block\_Loader)" applies to Loader dedicated for usage in secured environment.

P.Lim\_Block\_Loader Limiting and Blocking the Loader Functionality

The composite manufacturer uses the Loader for loading of Security IC Embedded Software, user data of the Composite Product or IC Dedicated Support Software in charge of the IC Manufacturer. He limits the capability and blocks the availability of the Loader in order to protect stored data from disclosure and manipulation.

#### Package 2 Lite: Loader dedicated for usage by authorized users only

The organisational security policy "Controlled usage to Loader Functionality (P.Ctlr\_Loader)" applies to Loader dedicated for usage by authorized users only.

P.Ctlr\_loader Controlled usage to Loader Functionality

Authorized user controls the usage of the loader functionality in order to protect stored and loader user data from disclosure and manipulation.

### 3.4 ASSUMPTIONS

The TOE assumptions on the operational environment are defined and described in PP [6] section 3.4.

A.Process-Sec-IC	Protection during Packaging, Finishing and Personalisation	
A.Resp-Appl	Treatment of user data of the Composite TOE	

#### Table 26 : Assumptions

#### Core PP

Before being delivered to the consumer the TOE is packaged. Many attacks require the TOE to be removed from the carrier. Though this extra step adds difficulties for the attacker no specific assumptions are made here regarding the package.

Appropriate "Protection during Packaging, Finishing and Personalisation (A.Process-Sec-IC)" must be ensured after TOE Delivery up to the end of Phase 6, as well as during the delivery to Phase 7 as specified below.

A.Process-Sec-IC Protection during Packaging, Finishing and Personalisation

It is assumed that security procedures are used after delivery of the TOE by the TOE Manufacturer up to delivery to the end-consumer to maintain confidentiality and integrity of the TOE and of its manufacturing and test data (to prevent any possible copy, modification, retention, theft or unauthorised use).

The information and material produced and/or processed by the Security IC Embedded Software Developer in Phase 1 and by the Composite Product Manufacturer can be grouped as follows:

- the Security IC Embedded Software including specifications, implementation and related documentation,

- Pre-personalisation Data and Personalisation Data including specifications of formats and memory areas, test related data,

- the user data of the Composite TOE and related documentation, and

- material for software development support

as long as they are not under the control of the TOE Manufacturer. Details must be defined in the Protection Profile or Security Target for the evaluation of the Security IC Embedded Software and/or Security IC.

The developer of the Security IC Embedded Software must ensure the appropriate usage of Security IC while developing this software in Phase 1 as described in the (i) TOE guidance documents (refer to the Common Criteria assurance class AGD) such as the hardware data sheet, and the hardware application notes, and (ii) findings of the TOE evaluation reports relevant for the Security IC Embedded Software as documented in the certification report.

Note that particular requirements for the Security IC Embedded Software are often not clear before considering a specific attack scenario during vulnerability analysis of the Security IC (AVA\_VAN). A summary of such results is provided in the document "ETR for composite evaluation" (ETR-COMP), see [21]. This document will be provided for the evaluation of the composite product (see [13]). The ETR-COMP may also include guidance for additional tests being required for the combination of hardware and software. The TOE evaluation must be completed before evaluation of the Security IC Embedded Software can be completed. The TOE evaluation can be conducted before and independently from the evaluation of the Security IC Embedded Software.

The Security IC Embedded Software must ensure the appropriate "Treatment of user data of the Composite TOE (A.Resp-Appl)" as specified below.

A.Resp-Appl Treatment of user data of the Composite TOE

All user data of the Composite TOE are owned by Security IC Embedded Software. Therefore, it must be assumed that security relevant user data of the Composite TOE (especially cryptographic keys) are treated by the Security IC Embedded Software as defined for its specific application context.

The application context specifies how the user data of the Composite TOE shall be handled and protected. The evaluation of the Security IC according to this Security Target is conducted on generalized application context. The concrete requirements for the Security IC Embedded Software shall be defined in the Protection Profile respective Security Target for the Security IC Embedded Software. The Security IC cannot prevent any compromise or modification of user data of the Composite TOE by malicious Security IC Embedded Software.

# 4 Security Objectives

This chapter Security Objectives contains the following sections:

Security Objectives for the TOE (4.1)

Security Objectives for the Security IC Embedded Software (4.2)

Security Objectives for the operational Environment (4.3)

Security Objectives Rationale (4.4)

The full details of the Security Objectives are listed in PP-BSI-0084 [6].

### 4.1 SECURITY OBJECTIVES FOR THE TOE

The user have the following standard high-level security goals related to the assets:

- SG1 maintain the integrity of user data (when being executed/processed and when being stored in the TOE's memories) as well as
- SG2 maintain the confidentiality of user data (when being processed and when being stored in the TOE's protected memories).
- SG3 maintain the correct operation of the security services provided by the TOE for the Security IC Embedded Software.

Note, the Security IC may not distinguish between user data which are public known or kept confidential. Therefore the security IC shall protect the user data in integrity and in confidentiality if stored in protected memory areas, unless the Security IC Embedded Software chooses to disclose or modify it. Parts of the Security IC Embedded Software which do not contain secret data or security critical source code, may not require protection from being disclosed. Other parts of the Security IC Embedded Software may need kept confidential since specific implementation details may assist an attacker.

These standard high-level security goals in the context of the security problem definition build the starting point for the definition of security objectives as required by the Common Criteria (refer to Figure 11 Standard Security Objectives). Note that the integrity of the TOE is a means to reach these objectives.

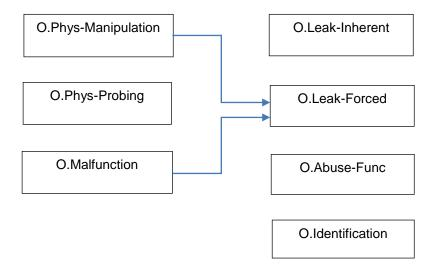
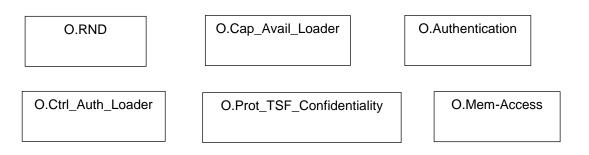


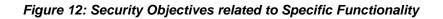
Figure 11: Standard Security Objectives

According to the Protection Profile there is the following high-level security goal related to specific functionality:

SG4 provide true random numbers.

The additional high-level security considerations are refined below by defining security objectives as required by the Common Criteria.





The security objectives of the TOE are:

O.Leak-Inherent	Protection against Inherent Information Leakage	
O.Phys-Probing	Protection against Physical Probing	
O.Malfunction	Protection against Malfunctions	
O.Phys-Manipulation	Protection against Physical Manipulation	
O.Leak-Forced	Protection against Forced Information Leakage	
O.Abuse-Func	Protection against Abuse of Functionality	
O.Identification	TOE Identification	
O.RND	Random Numbers	
O.Cap_Avail_Loader	Capability and availability of the Loader	
O.Authentication	Authentication to external entities	
O.Ctrl_Auth_Loader	Access control and authenticity for the loader	
0.Prot_TSF_Confidentiality	Protection of the confidentiality of the TSF	
O.Mem-Access	Area based Memory Access Control	

### Table 27 : Objectives for the TOE

## Standard Security Objectives

O.Leak-Inherent	Protection against Inherent Information Leakage	
	The TOE must provide protection against disclosure of confidential data stored and/or processed in the Security IC	
	- by measurement and analysis of the shape and amplitude of signals (for example on the power, clock, or I/O lines) and	
	- by measurement and analysis of the time between events found by measuring signals (for instance on the power, clock, or I/O lines).	
O.Phys-Probing	Protection against Physical Probing	
	The TOE must provide protection against disclosure/reconstruction of user data while stored in protected memory areas and processed or against the disclosure of other critical information about the operation of the TOE.	
	This includes protection against	
	- measuring through galvanic contacts which is direct physical probing on the chips surface except on pads being bonded (using standard tools for measuring voltage and current) or	
	- measuring not using galvanic contacts but other types of physical interaction between charges (using tools used in solid-state physics research and IC failure analysis)	
	with a prior reverse-engineering to understand the design and its properties and functions.	
	The TOE must be designed and fabricated so that it requires a high combination of complex equipment, knowledge, skill, and time to be able to derive detailed design information or other information which could be used to compromise security through such a physical attack.	
O.Malfunction	Protection against Malfunctions	
	The TOE must ensure its correct operation.	
	The TOE must indicate or prevent its operation outside the normal operating conditions where reliability and secure operation has not been proven or tested. This is to prevent malfunctions. Examples of environmental conditions are voltage, clock frequency, temperature, or external energy fields.	
O.Phys-Manipulation	Protection against Physical Manipulation	
	The TOE must provide protection against manipulation of the TOE (including its software and TSF data), the Security IC Embedded Software and the user data of the Composite TOE. This includes protection against	

- reverse-engineering (understanding the design and its properties and functions),

- manipulation of the hardware and any data, as well as
- undetected manipulation of memory contents.
- O.Leak-Forced Protection against Forced Information Leakage

The Security IC must be protected against disclosure of confidential data processed in the Security IC (using methods as described under O.Leak-Inherent) even if the information leakage is not inherent but caused by the attacker

- by forcing a malfunction (refer to "Protection against Malfunction due to Environmental Stress (O.Malfunction)" and/or

- by a physical manipulation (refer to "Protection against Physical Manipulation (O.Phys-Manipulation)".

If this is not the case, signals which normally do not contain significant information about secrets could become an information channel for a leakage attack.

O.Abuse-Func Protection against Abuse of Functionality

The TOE must prevent that functions of the TOE which may not be used after TOE Delivery can be abused in order to (i) disclose critical user data of the Composite TOE, (ii) manipulate critical user data of the Composite TOE, (iii) manipulate Security IC Embedded Software or (iv) bypass, deactivate, change or explore security features or security services of the TOE. Details depend, for instance, on the capabilities of the Test Features provided by the IC Dedicated Test Software which are not specified here.

O.Identification TOE Identification

The TOE must provide means to store Initialisation Data and Prepersonalisation Data in its non-volatile memory. The Initialisation Data (or parts of them) are used for TOE identification.

#### Security Objectives related to Specific Functionality (referring to SG4)

O.RND Random Numbers

The TOE will ensure the cryptographic quality of random number generation. For instance random numbers shall not be predictable and shall have a sufficient entropy.

The TOE will ensure that no information about the produced random numbers is available to an attacker since they might be used for instance to generate cryptographic keys.

#### Package 1: Loader dedicated for usage in secured environment only

The TOE shall provide "Capability and availability of the Loader O.Cap\_Avail\_Loader)" as specified below.

O.Cap\_Avail\_Loader Capability and availability of the Loader

The TSF provides limited capability of the Loader functionality and irreversible termination of the Loader in order to protect stored user data from disclosure and manipulation.

### Package "Authentication of the Security IC"

The TOE shall provide "Authentication to external entities (O.Authentication)" as specified below.

O.Authentication Authentication to external entities

The TOE shall be able to authenticate itself to external entities. The Initialisation Data (or parts of them) are used for TOE authentication verification data.

### Package 2 Lite: Loader dedicated for usage by authorized users only

The TOE shall provide "Access control and authenticity for the Loader (O.Ctrl\_Auth\_Loader)" as specified below.

O.Ctrl\_Auth\_Loader Access control and authenticity for the loader

The TSF provides trusted communication channel with authorized user, supports authentication of the user data to be loaded and access control for usage of the Loader functionality.

### Additional security objective for the TOE (provided by [19] and [20]):

The TOE shall provide "Protection of the confidentiality of the TSF (O.Prot\_TSF\_Confidentiality)" as specified below:

O.Prot\_TSF\_Confidentiality Protection of the confidentiality of the TSF

The TOE must provide protection against disclosure of confidential operations of the Security IC (loader, memory management unit...) through the use of a dedicated code loaded on open samples.

The TOE shall provide "Area based Memory Access Control (O.Mem-Access)" as specified below:

O.Mem-Access Area based Memory Access Control

The TOE must provide the Smartcard Embedded Software with the capability to define restricted access memory areas. The TOE must then enforce the partitioning of such memory areas so that access of software to memory areas is controlled as required, for example, in a multi-application environment.

### 4.2 SECURITY OBJECTIVE FOR THE SECURITY IC EMBEDDED SOFTWARE

The development of the Security IC Embedded Software is outside the development and manufacturing of the TOE (cf. section 1.2.4). The Security IC Embedded Software defines the operational use of the TOE. This section describes the security objective for the Security IC Embedded Software.

Note, in order to ensure that the TOE is used in a secure manner the Security IC Embedded Software shall be designed so that the requirements from the following documents are met: (i) hardware data sheet for the TOE, (ii) data sheet of the IC Dedicated Software of the TOE, (iii) TOE application notes, other guidance documents, and (iv) findings of the TOE evaluation reports relevant for the Security IC Embedded Software as referenced in the certification report.

### Core PP

The Security IC Embedded Software shall provide "Treatment of user data of the Composite TOE (OE.Resp-Appl)" as specified below.

OE.Resp-Appl Treatment of user data of the Composite TOE

Security relevant user data of the Composite TOE (especially cryptographic keys) are treated by the Security IC Embedded Software as required by the security needs of the specific application context.

For example the Security IC Embedded Software will not disclose security relevant user data of the Composite TOE to unauthorised users or processes when communicating with a terminal.

### 4.3 SECURITY OBJECTIVES FOR THE OPERATIONAL ENVIRONMENT

#### TOE Delivery up to the end of Phase 6

Appropriate "Protection during Packaging, Finishing and Personalisation (OE.Process-Sec-IC)" must be ensured after TOE Delivery up to the end of Phases 6, as well as during the delivery to Phase 7 as specified below.

OE.Process-Sec-IC Protection during composite product manufacturing Security procedures shall be used after TOE Delivery up to delivery to the end-consumer to maintain confidentiality and integrity of the TOE and of its manufacturing and test data (to prevent any possible copy, modification, retention, theft or unauthorised use).

This means that Phases after TOE Delivery up to the end of Phase 6 (refer to Section 1.2.4) must be protected appropriately. For a preliminary list of assets to be protected refer to paragraph 96 (page 29) of PP [6].

### Package 1: Loader dedicated for usage in secured environment only

The operational environment of the TOE shall provide "Limitation of capability and blocking the Loader (OE.Lim\_Block\_Loader)" as specified below.

OE.Lim\_Block\_Loader Limitation of capability and blocking the loader

The Composite Product Manufacturer will protect the Loader functionality against misuse, limit the capability of the Loader and terminate irreversibly the Loader after intended usage of the Loader.

### Package "Authentication of the Security IC"

The operational environment shall provide "External entities authenticating of the TOE OE.TOE\_Auth)".

OE.TOE\_Auth External entities authenticating of the TOE

The operational environment shall support the authentication verification mechanism and know authentication reference data of the TOE.

#### Package 2 Lite: Loader dedicated for usage by authorized users only

The operational environment of the TOE shall provide "Secure communication and usage of the Loader (OE.Loader\_Usage)" as specified below.

OE.Loader\_Usage Secure communication and usage of the loader

The authorized user must fulfil the access conditions required by the Loader.

### 4.4 SECURITY OBJECTIVES RATIONALE

Table 8 below gives an overview, how the assumptions, threats, and organisational security policies are addressed by the objectives. The text following after the table justifies this in detail.

Assumption, Threat or	Security Objective	Notes
Organisational Security Policy		
A.Resp-Appl	OE.Resp-Appl	
P.Process-TOE	O.identification	Phase 2 – 3
		optional Phase 4
A.Process-Sec-IC	OE.Process-Sec-IC	Phase 5 – 6
		optional Phase 4
T.Leak-Inherent	O.Leak-Inherent	
T.Phys-Probing	O.Phys-Probing	
T.Malfunction	O.Malfunction	
T.Phys-Manipulation	O.Phys-Manipulation	
T.Leak-Forced	O.Leak-Forced	

T.Abuse-Func	O.Abuse-Func	
	O.Cap_Avail_Loader	
T.RND	O.RND	
T.Open_Samples_Diffusion	O.Prot_TSF_Confidentiality	
	O.Leak-Inherent	
	O.Leak-Forced	
P.Lim_Block_Loader	O.Cap_Avail_Loader	Phase 3 to phase 5.
	OE.Lim_Block_Loader	
T.Masquerade_TOE	O.Authentication	
	OE.TOE.Auth	
P.Ctlr_loader	O.Ctrl_Auth_Loader	Phase 3 to phase 5.
	OE.Loader_Usage	
T.Mem-Access	O.Mem-Access	

### Table 28 : Security Objective versus Assumptions, Threats or Policy

### Core PP

The justification related to the assumption "Treatment of user data of the Composite TOE (**A.Resp-AppI**)" is as follows:

Since OE.Resp-Appl requires the Security IC Embedded Software to implement measures as assumed in A.Resp-Appl, the assumption is covered by the objective.

The justification related to the organisational security policy "Protection during TOE Development and Production (**P.Process-TOE**)" is as follows:

O.Identification requires that the TOE has to support the possibility of a unique identification. The unique identification can be stored on the TOE. Since the unique identification is generated by the production environment the production environment must support the integrity of the generated unique identification. The technical and organisational security measures that ensure the security of the development environment and production environment are evaluated based on the assurance measures that are part of the evaluation. For a list of material produced and processed by the TOE Manufacturer refer to section 3.1 page 165 (paragraph 69, page 21 in the PP [6]). All listed items and the associated development and production environments are subject of the evaluation. Therefore, the organisational security policy P.Process-TOE is covered by this objective, as far as organisational measures are concerned.

The justification related to the assumption "Protection during Packaging, Finishing and Personalisation (**A.Process-Sec-IC**)" is as follows:

Since OE.Process-Sec-IC requires the Composite Product Manufacturer to implement those measures assumed in A.Process-Sec-IC, the assumption is covered by this objective.

The justification related to the threats "Inherent Information Leakage (**T.Leak-Inherent**)", "Physical Probing (**T.Phys-Probing**)", "Malfunction due to Environmental Stress (**T.Malfunction**)", "Physical Manipulation (**T.Phys-Manipulation**)", "Forced Information Leakage (**T.Leak-Forced**)", "Abuse of Functionality (**T.Abuse-Func**)" and "Deficiency of Random Numbers (**T.RND**)" is as follows:

For all threats the corresponding objectives (refer to Table 28) are stated in a way, which directly corresponds to the description of the threat (refer to Section 3.2). It is

clear from the description of each objective (refer to Section 4.1), that the corresponding threat is removed if the objective is valid. More specifically, in every case the ability to use the attack method successfully is countered, if the objective holds.

Package "Authentication of the Security IC"

The threat "Masquerade the TOE (**T.Masquerade\_TOE**)" is directly covered by the TOE security objective "Authentication to external entities (O.Authentication)" describing the proving part of the authentication and the security objective for the operational environment of the TOE "External entities authenticating of the TOE (OE.TOE\_Auth)" the verifying part of the authentication.

### Package 1: Loader dedicated for usage in secured environment only

The organisational security policy Limitation of capability and blocking the Loader (**P.Lim\_Block\_Loader**) is directly implemented by the security objective for the TOE "Capability and availability of the Loader (O.Cap\_Avail\_Loader)" and the security objective for the TOE environment "Limitation of capability and blocking the Loader (OE.Lim\_Block\_Loader)".

The TOE security objective "Capability and availability of the Loader" (O.Cap\_Avail\_Loader)" mitigates also the threat "Abuse of Functionality "(**T.Abuse-Func**) if attacker tries to misuse the Loader functionality in order to manipulate security services of the TOE provided or depending on IC Dedicated Support Software or user data of the TOE as IC Embedded Software, TSF data or user data of the smartcard product.

### Additional threats (provided by [19] and [20]):

The threat "Diffusion of open samples" (**T.Open\_Samples\_Diffusion**) is directly covered by the TOE security objective "Protection of the confidentiality of the TSF" (O.Prot\_TSF\_Confidentiality) based on the self-protection of the TOE and the authentication mechanism of the Loader.

Additionally, **T.Open\_Samples\_Diffusion** threat is countered by "Protection against Inherent Information Leakage" (O.Leak-Inherent) and "Protection against Forced Information Leakage" (O.Leak-Forced) from the PP.

The TOE security objective "Area based Memory Access Control" (O.Mem-Access) counters the threats "Memory Access Violation" (**T.Mem-Access**). According to O.Mem-Access the TOE must enforce the partitioning of memory areas so that access of software to memory areas is controlled. Any restrictions are to be defined by the Smartcard Embedded Software. Thereby security violations caused by accidental or deliberate access to restricted data (which may include code) can be prevented. The threat T.Mem-Access is therefore removed if the objective is met.

The TOE shall provide access control functions as a means to be used by the Smartcard Embedded Software. This is further emphasised by the clarification of "Treatment of User Data (OE.Resp-Appl)" which reminds that the Smartcard Embedded Software must not undermine the restrictions.

#### Package 2 Lite: Loader dedicated for usage by authorized users only

The organisational security policy "Controlled usage to Loader Functionality" (**P.Ctlr\_Loader**) is directly implemented by the security objective for the TOE "Access control and authenticity for the Loader (O.Ctrl\_Auth\_Loader)" and the security objective for the TOE environment "Secure communication and usage of the Loader (OE.Loader\_Usage)".

## **5** Extended Components Definitions

#### 5.1 DEFINITION OF THE FAMILY FCS\_RNG

To define the IT security functional requirements of the TOE an additional family (FCS\_RNG) of the Class FCS (cryptographic support) is defined here. This family describes the functional requirements for random number generation used for cryptographic purposes.

#### FCS\_RNG Generation of random numbers

Family behaviour

This family defines quality requirements for the generation of random numbers which are intended to be used for cryptographic purposes.

Component levelling:

FCS_RNG Generation of random numbers	 1	

- FCS\_RNG.1 Generation of random numbers requires that random numbers meet a defined quality metric.
- Management: FCS\_RNG.1

There are no management activities foreseen.

Audit: FCS\_RNG.1

There are no actions defined to be auditable.

#### FCS\_RNG.1 Random number generation

Hierarchical to: No other components.

Dependencies: No dependencies.

- FCS\_RNG.1.1 The TSF shall provide a [selection: *physical, non-physical true, deterministic, hybrid physical, hybrid deterministic*] random number generator that implements: [assignment: *list of security capabilities*].
- FCS\_RNG.1.2 The TSF shall provide [selection: *bits, octets of bits, numbers* [assignment: format of *the numbers*]] that meet [assignment: *a defined quality metric*].

#### 5.2 DEFINITION OF THE FAMILY FMT\_LIM

To define the IT security functional requirements of the TOE an additional family (FMT\_LIM) of the Class FMT (Security Management) is defined here. This family describes the functional requirements for the Test Features of the TOE. The new functional requirements were defined in the class FMT because this class addresses the management of functions of the TSF. The examples of the technical mechanism used in the TOE (refer to Section 6.1) appropriate to address the specific issues of

preventing the abuse of functions by limiting the capabilities of the functions and by limiting their availability.


The family "Limited capabilities and availability (FMT\_LIM)" is specified as follows.

#### FMT\_LIM Limited capabilities and availability

Family behaviour

This family defines requirements that limit the capabilities and availability of functions in a combined manner. Note that FDP\_ACF restricts the access to functions whereas the component Limited Capability of this family requires the functions themselves to be designed in a specific manner.

Component levelling:



- FMT\_LIM.1 Limited capabilities requires that the TSF is built to provide only the capabilities (perform action, gather information) necessary for its genuine purpose.
- FMT\_LIM.2 Limited availability requires that the TSF restrict the use of functions (refer to Limited capabilities (FMT\_LIM.1)). This can be achieved, for instance, by removing or by disabling functions in a specific phase of the TOE's life-cycle.
- Management: FMT\_LIM.1, FMT\_LIM.2

There are no management activities foreseen.

Audit: FMT\_LIM.1, FMT\_LIM.2

There are no actions defined to be auditable.

The TOE Functional Requirement "Limited capabilities (FMT\_LIM.1)" is specified as follows.

#### FMT\_LIM.1 Limited capabilities

Hierarchical to: No other components.

Dependencies: FMT\_LIM.2 Limited availability.

FMT\_LIM.1.1 The TSF shall be designed and implemented in a manner that limits its capabilities so that in conjunction with "Limited availability (FMT\_LIM.2)" the following policy is enforced [assignment: *Limited capability policy*].

The TOE Functional Requirement "Limited availability (FMT\_LIM.2)" is specified as follows.

#### FMT\_LIM.2 Limited availability

Hierarchical to: No other components.

Dependencies: FMT\_LIM.1 Limited capabilities.

FMT\_LIM.2.1 The TSF shall be designed in a manner that limits its availability so that in conjunction with "Limited capabilities (FMT\_LIM.1)" the following policy is enforced [assignment: *Limited availability policy*].

#### 5.3 DEFINITION OF THE FAMILY FAU\_SAS

To define the security functional requirements of the TOE an additional family (FAU\_SAS) of the Class FAU (Security Audit) is defined here. This family describes the functional requirements for the storage of audit data. It has a more general approach than FAU\_GEN, because it does not necessarily require the data to be generated by the TOE itself and because it does not give specific details of the content of the audit records.

The family "Audit data storage (FAU\_SAS)" is specified as follows.

#### FAU\_SAS Audit data storage

Family behaviour

This family defines functional requirements for the storage of audit data.

Component levelling

	FAU_SAS Audit data storage		1
--	----------------------------	--	---

FAU\_SAS.1 Requires the TOE to provide the possibility to store audit data.

Management: FAU\_SAS.1

There are no management activities foreseen.

Audit: FAU\_SAS.1

There are no actions defined to be auditable.

#### FAU\_SAS.1 Audit storage

Hierarchical to: No other components.

Dependencies: No dependencies.

FAU\_SAS.1.1 The TSF shall provide [assignment: *list of subjects*] with the capability to store [assignment: *list of audit information*] in the [assignment: *type of persistent memory*].

#### 5.4 DEFINITION OF THE FAMILY FDP\_SDC

To define the security functional requirements of the TOE an additional family (FDP\_SDC.1) of the Class FDP (User data protection) is defined here.

The family "Stored data confidentiality (FDP\_SDC)" is specified as follows.

#### FDP\_SDC Stored data confidentiality

Family behaviour

This family provides requirements that address protection of user data confidentiality while these data are stored within memory areas protected by the TSF. The TSF provides access to the data in the memory through the specified interfaces only and prevents compromise of their information bypassing these interfaces. It complements the family Stored data integrity (FDP\_SDI) which protects the user data from integrity errors while being stored in the memory.

Component levelling

FDP\_SDC Stored data confidentiality 1

- FDP\_SDC.1 Requires the TOE to protect the confidentiality of information of the user data in specified memory areas.
- Management: FDP\_SDC.1

There are no management activities foreseen.

Audit: FDP\_SDC.1

There are no actions defined to be auditable.

#### FDP\_SDC.1 Stored data confidentiality

Hierarchical to: No other components.

Dependencies: No dependencies.

FDP\_SDC.1.1 The TSF shall ensure the confidentiality of the information of the user data while it is stored in the [assignment: *memory area*].

#### 5.5 DEFINITION OF THE FAMILY FIA\_API

To describe the IT security functional requirements of the TOE a functional family FIA\_API (Authentication Proof of Identity) of the Class FIA (Identification and authentication) is defined here. This family describes the functional requirements for the proof of the claimed identity by the TOE and enables the authentication verification by an external entity. The other families of the class FIA address the verification of the identity of an external entity by the TOE.

The other families of the Class FIA describe only the authentication verification of users' identity performed by the TOE and do not describe the functionality of the user to prove their identity. The

following paragraph defines the family FIA\_API in the style of the Common Criteria part 2 (cf. [3], chapter "Extended components definition (APE\_ECD)") from a TOE point of view.

#### FIA\_API Authentication Proof of Identity

Family behavior:

This family defines functions provided by the TOE to prove its identity and to be verified by an external entity in the TOE IT environment.

Component levelling:

FIA\_API Authentication Proof of Identity 1

FIA\_API.1 Authentication Proof of Identity, provides proof of the identity of the TOE, an object or an authorized user or role to an external entity.

Management: FIA\_API.1

The following actions could be considered for the management functions in FMT: Management of authentication information used to prove the claimed identity.

Audit: FIA\_API.1

There are no actions defined to be auditable.

#### FIA\_API.1 Authentication Proof of Identity

- Hierarchical to: No other components.
- Dependencies: No dependencies.
- FIA\_API.1.1 The TSF shall provide a [assignment: *authentication mechanism*] to prove the identity of the [selection: *TOE, [assignment: object, authorized user or role*]] to an external entity.

## 6 IT Security Requirements

This chapter IT Security Requirements contains the following sections:

Security Functional Requirements for the TOE (6.1)

Security Assurance Requirements for the TOE (6.2)

Security Requirements Rationale (6.3)

- Rationale for the security functional requirements (6.3.1)
- Dependencies of security functional requirements (6.3.2)
- Rationale for the Assurance Requirements (6.3.3)
- Security Requirements are Internally Consistent (6.3.4)

#### 6.1 SECURITY FUNCTIONAL REQUIREMENTS FOR THE TOE

#### 6.1.1 <u>Convention</u>

In order to define the Security Functional Requirements Part 2 of the Common Criteria was used. However, some Security Functional Requirements have been refined. The refinements are described below the associated SFR.

The **refinement** operation is used to add detail to a requirement, and, thus, further restricts a requirement. When an interpretation refinement is given, an extra paragraph starting with "Refinement" is given.

The **selection** operation is used to select one or more options provided by the CC in stating a requirement. Selections having been made by the BSI-CC-PP-0084-2014 author are denoted as <u>underlined</u> text. Selections fill in by this ST author appear are denoted as underlined and <u>italicised</u> text, like this.

The **assignment** operation is used to assign a specific value to an unspecified parameter, such as the length of a password. Assignments having been made by the BSI-CC-PP-0084-2014 author are denoted as <u>underlined</u> text. Assignments fill in by this ST author are denoted as underlined and <u>italicised</u> text, like this.

The **iteration** operation is used when a component is repeated with varying operations. Iteration is denoted by showing a slash "/", and the iteration indicator after the component identifier.

The security functional requirements (SFR) for the TOE are defined and described in the PP [6] section 6.1 and in the following description.

#### 6.1.2 <u>Malfunction</u>

The TOE shall meet the requirement "Limited fault tolerance (FRU\_FLT.2)" as specified below.

FRU_FLT.2	Limited fault tolerance
Hierarchical to:	FRU_FLT.1 Degraded fault tolerance
Dependencies:	FPT_FLS.1 Failure with preservation of secure state.
FRU_FLT.2.1	The TSF shall ensure the operation of all the TOE's capabilities when the following failures occur: <u>exposure to operating conditions which are not</u> <u>detected according to the requirement Failure with preservation of secure state (FPT FLS.1)</u> .
Refinement:	The term "failure" above means "circumstances". The TOE prevents failures for the "circumstances" defined above.

The TOE shall meet the requirement "Failure with preservation of secure state (FPT\_FLS.1)" as specified below.

FPT_FLS.1	Failure with preservation of secure state
Hierarchical to:	No other components.
Dependencies:	No dependencies.
FPT_FLS.1.1	The TSF shall preserve a secure state when the following types of failures occur: <u>exposure to operating conditions which may not be tolerated according</u> to the requirement Limited fault tolerance (FRU_FLT.2) and where therefore a malfunction could occur.
Refinement:	The term "failure" above also covers "circumstances". The TOE prevents failures for the "circumstances" defined above.

#### 6.1.3 Abuse of Functionality

The TOE shall meet the requirement "Limited capabilities (FMT\_LIM.1)" as specified below (Common Criteria Part 2 extended).

- FMT\_LIM.1Limited capabilitiesHierarchical to:No other components.Dependencies:FMT\_LIM.2 Limited availability.FMT\_LIM.1.1The TSF shall be designed a<br/>capabilities on that in conjugat
  - MT\_LIM.1.1 The TSF shall be designed and implemented in a manner that limits their capabilities so that in conjunction with "Limited availability (FMT\_LIM.2)" the following policy is enforced: <u>Deploying Test Features after TOE Delivery does</u> not allow user data of the Composite TOE to be disclosed or manipulated, <u>TSF data to be disclosed or manipulated</u>, software to be reconstructed and no

substantial information about construction of TSF to be gathered which may enable other attacks.

The TOE shall meet the requirement "Limited availability (FMT\_LIM.2)" as specified below (Common Criteria Part 2 extended).

FMT_LIM.2 Li	mited availability
--------------	--------------------

- Hierarchical to: No other components.
- Dependencies: FMT\_LIM.1 Limited capabilities.
- FMT\_LIM.2.1 The TSF shall be designed and implemented in a manner that limits their availability so that in conjunction with "Limited capabilities (FMT\_LIM.1)" the following policy is enforced: Deploying Test Features after TOE Delivery does not allow user data of the Composite TOE to be disclosed or manipulated, TSF data to be disclosed or manipulated, software to be reconstructed and no substantial information about construction of TSF to be gathered which may enable other attacks.

The TOE shall meet the requirement "Audit storage (FAU\_SAS.1)" as specified below (Common Criteria Part 2 extended).

- Hierarchical to: No other components.
- Dependencies: No dependencies.
- FAU\_SAS.1.1 The TSF shall provide <u>the test process before TOE Delivery</u> with the capability to store <u>the Initialization Data and/or Pre-personalization Data and/or</u> <u>supplements of the Security IC Embedded Software</u> in the <u>Non-Volatile</u> <u>Memory (FLASH).</u>

#### 6.1.4 Physical Manipulation and Probing

The TOE shall meet the requirement "Stored data confidentiality (FDP\_SDC.1)" as specified below.

FDP\_SDC.1Stored data confidentialityHierarchical to:No other components.Dependencies:No dependencies.FDP\_SDC.1.1The TSF shall ensure the confidentiality of the information of the user data<br/>while it is stored in the <u>RAMs, part of NVM, ROM.</u>

The TOE shall meet the requirement "Stored data integrity monitoring and action (FDP\_SDI.2)" as specified below.

FDP_SDI.2/RAM	Stored data integrity monitoring and action – RAM
Hierarchical to:	FDP_SDI.1 Stored data integrity monitoring
Dependencies:	No dependencies.
FDP_SDI.2.1/RAM	The TSF shall monitor user data stored in containers controlled by the TSF for <u>redundancy bits</u> on all objects, based on the following attributes: <u>RAM.</u>
FDP_SDI.2.2/RAM	Upon detection of a data integrity error, the TSF shall <u>send an alarm to the</u> <u>Alarm Management within SEC Manager</u> .
FDP_SDI.2/NVM	Stored data integrity monitoring and action – NVM
FDP_SDI.2/NVM Hierarchical to:	Stored data integrity monitoring and action – NVM FDP_SDI.1 Stored data integrity monitoring
Hierarchical to:	FDP_SDI.1 Stored data integrity monitoring
Hierarchical to: Dependencies:	<ul><li>FDP_SDI.1 Stored data integrity monitoring</li><li>No dependencies.</li><li>The TSF shall monitor user data stored in container controlled by TSF for <u>Anti</u></li></ul>

#### FDP\_SDI.2/Register&Bus Stored data integrity monitoring and action – Register&Bus

Hierarchical to: FDP\_SDI.1 Stored data integrity monitoring

Dependencies: No dependencies.

FDP\_SDI.2.1/Register&Bus The TSF shall monitor user data stored in containers controlled by the TSF for <u>redundancy bits</u> on all objects, based on the following attributes: <u>Registers and Buses.</u>

FDP\_SDI.2.2/Register&Bus Upon detection of a data integrity error, the TSF shall <u>send an alarm to</u> <u>the Alarm Management within SEC Manager</u>.

The TOE shall meet the requirement "Resistance to physical attack (FPT\_PHP.3)" as specified below.

## FPT\_PHP.3 Resistance to physical attack

- Hierarchical to: No other components.
- Dependencies: No dependencies.
- FPT\_PHP.3.1 The TSF shall <u>resist physical manipulation and physical probing</u> to the <u>TSF</u> by responding automatically such that the SFRs are always enforced.

Refinement: The TSF will implement appropriate mechanisms to continuously counter physical manipulation and physical probing. Due to the nature

of these attacks (especially manipulation) the TSF can by no means detect attacks on all of its elements. Therefore, permanent protection against these attacks is required ensuring that security functional requirements are enforced. Hence, "automatic response" means here (i) assuming that there might be an attack at any time and (ii) countermeasures are provided at any time.

#### 6.1.5 Leakage

The TOE shall meet the requirement "Basic internal transfer protection (FDP\_ITT.1)" as specified below.

FDP_ITT.1	Basic internal transfer protection
Hierarchical to:	No other components.
Dependencies:	[FDP_ACC.1 Subset access control, or FDP_IFC.1 Subset information flow control]
FDP_ITT.1.1	The TSF shall enforce the <u>Data Processing Policy</u> to prevent the <u>disclosure</u> of user data when it is transmitted between physically-separated parts of the TOE.
Refinement:	The different memories, the CPU and other functional units of the TOE (e.g. a cryptographic co-processor) are seen as physically-separated parts of the TOE.

The TOE shall meet the requirement "Basic internal TSF data transfer protection (FPT\_ITT.1)" as specified below.

FPT_ITT.1	Basic internal TSF data transfer protection
Hierarchical to:	No other components.
Dependencies:	No dependencies.
FPT_ITT.1.1	The TSF shall protect TSF data from disclosure when it is transmitted between

separate parts of the TOE.

Refinement: The different memories, the CPU and other functional units of the TOE (e.g. a cryptographic co-processor) are seen as separated parts of the TOE.

This requirement is equivalent to FDP\_ITT.1 above but refers to TSF data instead of user data. Therefore, it should be understood as to refer to the same *Data Processing Policy* defined under FDP\_IFC.1 below.

The TOE shall meet the requirement "Subset information flow control (FDP\_IFC.1)" as specified below:

FDP_IFC.1	Subset information flow control
Hierarchical to:	No other components.
Dependencies:	FDP_IFF.1 Simple security attributes
FDP_IFC.1.1	The TSF shall enforce the <u>Data Processing Policy</u> on <u>all confidential data</u> when they are processed or transferred by the TOE or by the Security IC <u>Embedded Software</u> .

The following Security Function Policy (SFP) Data Processing Policy is defined for the requirement "Subset information flow control (FDP\_IFC.1)":

"User data of the Composite TOE and TSF data shall not be accessible from the TOE except when the Security IC Embedded Software decides to communicate the user data of the Composite TOE via an external interface. The protection shall be applied to confidential data only but without the distinction of attributes controlled by the Security IC Embedded Software."

#### 6.1.6 Random Numbers

The TOE shall meet the requirement "Quality metric for random numbers (FCS\_RNG.1)" as specified below (Common Criteria Part 2 extended).

FCS_RNG.1 /PTG.2	Random number generation – PTG.2
------------------	----------------------------------

- Hierarchical to: No other components.
- Dependencies: No dependencies.
- FCS\_RNG.1.1/PTG.2 The TSF shall provide a *physical* random number generator that implements:
  - (PTG.2.1) <u>A total failure test detects a total failure of entropy source immediately when</u> <u>the RNG has started. When a total failure is detected, no random numbers will</u> <u>be output.</u>
  - (PTG.2.2) If a total failure of the entropy source occurs while the RNG is being operated, the RNG prevents the output of any internal random number that depends on some raw random numbers that have been generated after the total failure of the entropy source.
  - (PTG.2.3) The online test shall detect non-tolerable statistical defects of the raw random number sequence (i) immediately when the RNG has started, and (ii) while the RNG is being operated. The TSF must not output any random numbers before the power-up online test has finished successfully or when a defect has been detected.
  - (PTG.2.4) <u>The online test procedure shall be effective to detect non-tolerable</u> weaknesses of the random numbers soon.

(PTG.2.5) <u>The online test procedure checks the quality of the raw random number</u> <u>sequence. It is triggered *continuously*. The online test is suitable for detecting</u> <u>non-tolerable statistical defects of the statistical properties of the raw random</u> <u>numbers within an acceptable period of time</u>.

FCS\_RNG.1.2 /PTG.2 The TSF shall provide <u>32-bit numbers</u> that meet

- (PTG.2.6) <u>Test procedure A does not distinguish the internal random numbers from</u> <u>output sequences of an ideal RNG.</u>
- (PTG.2.7) The average Shannon entropy per internal random bit exceeds 0.997.

#### 6.1.7 Loader – Package 1

The TOE Functional Requirement "Limited capabilities – Loader (FMT\_LIM.1/Loader)" is specified as follows.

#### FMT\_LIM.1/Loader Limited capabilities – Loader

- Hierarchical to: No other components.
- Dependencies: FMT\_LIM.2 Limited availability.
- FMT\_LIM.1.1/Loader The TSF shall be designed and implemented in a manner that limits its capabilities so that in conjunction with "Limited availability (FMT\_LIM.2)" the following policy is enforced: <u>Deploying Loader functionality after full loading of</u> <u>Embedded Software and locking of the Loader</u> does not allow stored user data to be disclosed or manipulated by unauthorized user.

The TOE Functional Requirement "Limited availability – Loader (FMT\_LIM.2/Loader)" is specified as follows.

FMT_LIM.2/Loader	Limited availability - Loader
------------------	-------------------------------

- Hierarchical to: No other components.
- Dependencies: FMT\_LIM.1 Limited capabilities.
- FMT\_LIM.2.1/Loader The TSF shall be designed in a manner that limits its availability so that in conjunction with "Limited capabilities (FMT\_LIM.1)" the following policy is enforced: The TSF prevents deploying the Loader functionality after *full loading of Embedded Software and locking of the Loader.*

#### 6.1.8 Authentication Proof of Identity

The TOE shall meet the requirement "Authentication Proof of Identity (FIA\_API.1)" as specified below.

FIA_API.1	Authentication Proof of Identity
Hierarchical to:	No other components.
Dependencies:	No dependencies.
FIA_API.1.1	The TSF shall provide a <u>mutual cryptographic authentication mechanism</u> to prove the identity of the <u>TOE</u> , <u>IC loader authorized people</u> to an external entity.

#### 6.1.9 Loader Package 2 Lite

The TOE Functional Requirement "Data exchange integrity (FDP\_UIT.1)" is specified as follows.

FDP\_UIT.1Data exchange integrityHierarchical to:No other components.Dependencies:[FTP\_ITC.1 Inter-TSF trusted channel, or FTP\_TRP.1 Trusted path]<br/>[FDP\_ACC.1 Subset access control, or FDP\_IFC.1 Subset information flow<br/>control]FDP\_UIT.1.1The TSF shall enforce the Loader SFP to receive user data in a manner<br/>protected from modification, deletion, insertion errors.FDP\_UIT.1.2The TSF shall be able to determine on receipt of user data, whether<br/>modification, deletion, insertion has occurred.

The TOE Functional Requirement "Subset access control - Loader (FDP\_ACC.1/Loader)" is specified as follows.

FDP_ACC.1/ Loader	Subset access control - Loader
Hierarchical to:	No other components.
Dependencies:	FDP_ACF.1 Security attribute based access control.
FDP_ACC.1.1/ Loader	The TSF shall enforce the Loader SFP on

(1) the subjects Loader authorized persons,

- (2) the objects user data in Non Volatile Memory (Flash),
- (3) the operation deployment of Loader

The TOE Functional Requirement "Security attribute based access control – Loader (FDP\_ACF.1/Loader)" is specified as follows.

#### FDP\_ACF.1/ Loader Security attribute based access control – Loader

- Hierarchical to: No other components.
- Dependencies: FMT\_MSA.3 Static attribute initialisation
- FDP\_ACF.1.1/Loader The TSF shall enforce the Loader SFP to objects based on the following:

(1) <u>the subjects</u> <u>Loader authorized persons</u> with security attributes <u>controlling</u> <u>the right address range access</u>

(2) the objects user data in <u>Non Volatile Memory (Flash)</u> with security attributes <u>controlling the right address range access</u>

- FDP\_ACF.1.2/ Loader The TSF shall enforce the following rules to determine if an operation among controlled subjects and controlled objects is allowed<u>: the loading operation is allowed if and only if the subject has been successfully authenticated to the TSF by mutual authentication, and the load address of the object is located inside the address range dedicated for loading.</u>
- FDP\_ACF.1.3/ Loader The TSF shall explicitly authorise access of subjects to objects based on the following additional rules: <u>none</u>
- FDP\_ACF.1.4/Loader The TSF shall explicitly deny access of subjects to objects based on the following additional rules: <u>blocking of the Loader</u>.

#### 6.1.10 Trusted path

The TOE Functional Requirement "Trusted path" (FTP\_TRP.1) is specified as follows.

- FTP\_TRP.1 Trusted path
- Hierarchical to: No other components.
- Dependencies: No dependencies.
- FTP\_TRP.1.1 The TSF shall provide a communication path between itself and <u>remote</u>, <u>local</u> users that is logically distinct from other communication paths and provides assured identification of its end points and protection of the communicated data from <u>modification</u>.
- FTP\_TRP.1.2 The TSF shall permit *local users, remote users* to initiate communication via the trusted path.
- FTP\_TRP.1.3 The TSF shall require the use of the trusted path for *initial user authentication*.

#### 6.1.11 Memory Access Control

The TOE Functional Requirement "Subset access control" (FDP\_ACC.1) is specified as follows.

FDP_ACC.1	Subset access control
Hierarchical to:	No other components.
Dependencies:	FDP_ACF.1 Security attribute based access control
FDP_ACC.1.1	The TSF shall enforce the <u>Memory Access Control Policy (MPU)</u> on <u>all</u> <u>subjects (software), all objects (data including code stored in memories) and</u> <u>all operations defined in the Memory Access Control Policy</u> .

The TOE Functional Requirement "Security attribute based access control" (FDP\_ACF.1) is specified as follows.

FDP_ACF.1	Security attribute based	access control		
Hierarchical to:	No other components.			
Dependencies:	FDP_ACC.1 FMT_MSA.3 Static attribu	Subset te initialisation	access	control
FDP_ACF.1.1	The TSF shall enforce the based on the following: <u>a from and/or the memory operation to be performed</u>	the memory area wh area where the acce	nere the software is e	xecuted
FDP_ACF.1.2	The TSF shall enforce the controlled subjects and corresponding permission access so that accesses attempting to perform the	l controlled objects n control information s to be denied cann	s is allowed: <u>evalua</u> <u>before, during or a</u>	ate the fter the
FDP_ACF.1.3	The TSF shall explicitly an following additional rules:		bjects to objects based	d on the
FDP_ACF.1.4	The TSF shall explicitly following additional rules:		ects to objects based	on the

The TOE Functional Requirement "Static attribute initialisation" (FMT\_MSA.3) is specified as follows.

FMT_MSA.3	Static attribute initialisation
Hierarchical to:	No other components.
Dependencies:	FMT_MSA.1Managementofsecurityattributes,FMT_SMR.1Security roles
FMT_MSA.3.1	The TSF shall enforce the <u>Memory Access Control Policy (MPU)</u> to provide <u>restrictive</u> default values for security attributes that are used to enforce the SFP.
FMT_MSA.3.2	The TSF shall allow the <u>any subject (provided that the Memory Access</u> <u>Control Policy is enforced and the necessary access is therefore allowed</u> ) to specify alternative initial values to override the default values when an object or information is created.

The TOE Functional Requirement "Management of security attributes" (FMT\_MSA.1) is specified as follows.

FMT_MSA.1	Management of security attributes
Hierarchical to:	No other components.
Dependencies:	[FDP_ACC.1 Subset access control, or FDP_IFC.1 Subset information flow control], FMT_SMR.1 Security roles, FMT_SMF.1 Specification of Management Functions
FMT_MSA.1.1	The TSF shall enforce the <u>Memory Access Control Policy (MPU)</u> to restrict the ability to <u>change_default, modify or delete</u> the security attributes <u>read,</u> <u>write, execute</u> to <u>a software in a privileged mode (the trusted Operating</u>

System).

The TOE Functional Requirement "Specification of Management Functions" (FMT\_SMF.1) is specified as follows.

FMT_SMF.1	Specification of Management Functions							
Hierarchical to:	No other components.							
Dependencies:	No dependencies.							
FMT_SMF.1.1	The TSF shall be capable of performing the following management functions: <i>access to the control registers of the MPU</i> .							

#### 6.2 SECURITY ASSURANCE REQUIREMENTS FOR THE TOE

The Security Assurance Requirements for the TOE and its development and operating environment are those taken from EAL5 and augmented by the following components ALC\_DVS.2 and AVA\_VAN.5.

Class	Family						
	ADV_ARC.1	Security architecture description					
ADV	ADV_FSP.5	Complete semi-formal functional specification with additional error information					
Development	ADV_IMP.1	Implementation representation of the TSF					
	ADV_INT.2	Well-structured internals					
	ADV_TDS.4	Semiformal modular design					
AGD	AGD_OPE.1	Operational user guidance					
Guidance documents	AGD_PRE.1	Preparative procedures					
	ALC_CMC.4	Production support, acceptance procedures and automation					
	ALC_CMS.5	Development tools CM coverage					
ALC	ALC_DEL.1	Delivery procedures					
Life-cycle support	ALC_DVS.2	Sufficiency of security measures					
	ALC_LCD.1	Developer defined life-cycle model					
	ALC_TAT.2	Compliance with implementation standards					
	ASE_INT.1	Security target introduction					
	ASE_CCL.1	Conformance claims					
ASE	ASE_SPD.1	Security problem definition					
Security Target	ASE_OBJ.2	Security objectives					
Evaluation	ASE_ECD.1	Extended components definition					
	ASE_REQ.2	Derived security requirements					
	ASE_TSS.1	TOE summary specification					
	ATE_COV.2	Analysis of coverage					
ATE	ATE_DPT.3	Analysis of coverage					
Tests	ATE_FUN.1	Functional testing					
	ATE_IND.2	Independent testing – sample					
AVA Vulnerability assessment	AVA_VAN.5	Advanced methodical vulnerability analysis					

The Protection Profile BSI-CC-PP-0084-2014 [5] gives refinements of the TOE Assurance Requirements. Refer to the BSI-CC-PP-0084-2014 [5] for more details.

#### 6.3 SECURITY REQUIREMENTS RATIONALE

6.3.1 Rationale for the security functional requirements

Table 29 below gives an overview, how the security functional requirements are combined to meet the security objectives. The detailed justification follows after the table.

O.Leak-Inherent       - FDP_ITT.1 "Basic internal TsP data transfer protection"         - PFT_ITT.1 "Basic internal TSP data transfer protection"       - FDP_ITT.1 "Basic internal TSP data transfer protection"         O.Phys-Probing       - FDP_SDC.1 "Stored data confidentiality"         - FPT_FLN1       - FPT_PPH 3 "Resistance to physical attack"         O.Malfunction       - FRU FLT.2 "Limited fault tolerance         - PFT_FLS.1 "Failure with preservation of secure state"         O.Phys-Manipulation       - FDP_SDL2/RAM "Stored data integrity monitoring and action - RAM"         - FDP_SDL2/RAM "Stored data integrity monitoring and action - Register&Bus"       - FPT_PHP.3' Resistance to physical attack"         O.Leak-Forced       All requirements listed for O.Leak-Inherent       - FDP_ITT.1, PD_ITT.1, FDP_IPL_ITT.1, FDP_IPL_IT.1, FDP_IPC.1         O.Leak-Forced       All requirements listed for O.Leak-Inherent, - PDP_SN-SManipulation + FRU_FLI.2, FPT_FLS.1, PPT_PHP.3       - FMT_LIM.2'Limited availability"         O.Abuse-Func       - FMT_LIM.1'Limited availability"       plus those for O.Leak-Inherent, O.Phys-Probing, O.Malfunction, O.Phys-Manipulation, O.Leak-Forced       - FMT_LIM.2'Limited availability"         O.Identification       - FAU_SAS.1 "Audit storage"       - COLak-Inherent, O.Phys-Probing, O.Malfunction, O.Phys-Manipulation, O.Leak-Forced         - FDP_ITT.1, FPT_ITT.1, FDP_IFC.1, FPT_PHP.3, FRU_FLT.2, FPT_FLS.1       - Colace/-Inherent, O.Phys-Probing, O.Malfunction, O.Phys-Manipulation, O.Leak-Forced	Objective	TOE Security Functional and Assurance Requirements
- FPT_ITT.1 "Basic internal TSF data transfer protection"         - FDP_IFC.1 "Subset information flow control"         O.Phys-Probing       - FPT_PHP.3 "Resistance to physical attack"         O.Malfunction       - FRU_FL1.2 "Limited fault tolerance         - FPT_FLS.1 "Failure with preservation of secure state"         O.Phys-Manipulation       - FPD_SDI.2/RAM "Stored data integrity monitoring and action - RAM"         - FDP_SDI.2/Register&Bus "Stored data integrity monitoring and action - RAM"         - FDP_SDI.2/Register&Bus "Stored data integrity monitoring and action - RAM"         - FDP_SDI.2/Register&Bus "Stored data integrity monitoring and action - RAM"         - FDP_SDI.2/Register&Bus "Stored data integrity monitoring and action - RAM"         - FDP_SDI.2/Register&Bus "Stored data integrity monitoring and action - RAM"         - FDP_SDI.2/Register&Bus "Stored data integrity monitoring and action - RAM"         - FDP_SDI.2/Register&Bus "Stored data integrity monitoring and action - RAM"         - FDP_SDI.2/Register&Bus "Stored data integrity monitoring and action - RAM"         - FDP_SDI.2/Register&Bus "Stored data integrity monitoring and action - RAM"         - FDP_SDI.2/Register&Bus "Stored data integrity monitoring and action - RAM"         - FDP_SDI.1 "AUTHOR data availability"         - FDP_SDI.1.1, FPT_ITL1, FPT_PTP.4         - FDP_ITL1, FPT_ITL1, FPT_ITL1, FPT_PTP.4         - FDP_ITL1, FPT_ITL1, FPT_ITL2, FPT_FPL3, FRU_FL2, FPT_FL5.1		
- FDP_IFC.1*Subset information flow control"           O.Phys-Probing         - FDP_SDC.1 "Stored data confidentiality"           - PFT FHP.3*Resistance to physical attack"           O.Malfunction         - FRU_FLT.2*Limited fault tolerance           - FPT FLS.1**Failure with preservation of secure state"           O.Phys-Manipulation         - FDP_SDI.2/RAM "Stored data integrity monitoring and action - RAM"           - FDP_SDI.2/RAM         "Stored data integrity monitoring and action - RAM"           - FDP_SDI.2/Register&Bus         "Stored data integrity monitoring and action - RAM"           - FDP_SDI.2/Register&Bus         "Stored data integrity monitoring and action - RAM"           - FDP_SDI.2/Register&Bus         "Stored data integrity monitoring and action - RAM"           - FDP_SDI.2/Register&Bus         "Stored data integrity monitoring and action - RAM"           - FDP_SDI.2/Register&Bus         "Stored data integrity monitoring and action - RAM"           - FDP_SDI.2/Register&Bus         "Stored data integrity monitoring and action - RAM"           - FDP_SDI.2/REGISTER         - FDP_SDI.2/REGISTER           O.Leak-Forced         All requirements listed for O.Leak-Inherent           - FDP_ITT.1, FPT_ITT.1, FDP_IFC.1         plus those for O.Leak-Inherent, O.Phys-Probing, O.Malfunction, O.Phys-Manipulation, O.Leak-Forced           - FDP_ITT.1, FPT_ITT.1, FDP_IFC.1, FPT_PHP.3, FRU_FLT.2, FPT_FLS.1           O.Identification		
O.Phys-Probing       - FDP_SDC.1 "Stored data confidentiality"         O.Malfunction       - FRU_FLT.2 "Limited fault tolerance         - PPT_FLS.1 "Failure with preservation of secure state"         O.Phys-Manipulation       - FDP_SDL2/RAM "Stored data integrity monitoring and action - RAM"         - FDP_SDL2/RAM "Stored data integrity monitoring and action - RAM"       - FDP_SDL2/Register&Bus "Stored data integrity monitoring and action - Register&Bus"         O.Leak-Forced       All requirements listed for O.Leak-Inherent         - FDP_TT.1, FPT_ITT.1, FDP_IFC.1         plus those listed for O.Malfunction and O.Phys-Manipulation         - FRU_FL.2, FDT_FLS.1, FPT_PHP.3         O.Abuse-Func       - FMT_LIM.1 "Limited capabilities"         - FMT_LIM.2 'Limited availability"         plus those for O.Leak-Inherent, O.Phys-Probing, O.Malfunction, O.Phys-Manipulation, O.Leak-Forced         O.RND       - FAU_SAS.1 "Audit storage"         O.RND       - FAU_SAS.1 "Audit storage"         O.RND       - FAU_SAS.1 "Audit storage"         O.Authentication       - FIA_ARC.1/DFG.2 "Quality metric for random numbers"         plus those for O.Leak-Inherent, O.Phys-Probing, O.Malfunction, O.Phys-Manipulation, O.Leak-Forced         - FDP_ITT.1, FPT_ITT.1, FDP_IFC.1, FPT_PHP.3, FRU_FLT.2, FPT_FLS.1         O.Identification       - FAU_SAC.1/Loader "Limited capabilities"         - FDP_ITT.1, FPT_ITT.1, FDP_IFC.1, FPT_		
O.Malfunction       - FRU_FLT_2 * Limited fault tolerance         O.Phys-Manipulation       - FDP_SDI_2/RAM "Stored data integrity monitoring and action - RAM"         - FDP_SDI_2/RAM "Stored data integrity monitoring and action - RAM"       - FDP_SDI_2/Register&Bus "Stored data integrity monitoring and action - Register&Bus"         - FDP_SDI_2/Register&Bus"       - FDP_SDI_2/Register&Bus"         - FDP_SDI_2/Register&Bus"       - FDP_SDI_2/Register&Bus"         - FDP_SDI_2/Register&Bus"       - FDP_SDI_2/REGISTER         0.Leak-Forced       All requirements listed for O.Leak-Inherent - FDP_TIT.1, FPT_ITT.1, FDP_IFC.1 plus those listed for O.Leak-Inherent         0.Abuse-Func       - FMT_LIM.1*Limited capabilities" - FMT_LIM.2*Limited availability" plus those for O.Leak-Inherent, O.Phys-Probing, O.Malfunction, O.Phys-Manipulation, O.Leak-Forced         0.RND       - FCS_RRG.1/PTC.2*Quality metric for random numbers" plus those for O.Leak-Inherent, O.Phys-Probing, O.Malfunction, O.Phys-Manipulation, O.Leak-Forced         0.RND       - FCS_RRG.1/PTC.2*Quality metric for random numbers" plus those for O.Leak-Inherent, O.Phys-Probing, O.Malfunction, O.Phys-Manipulation, O.Leak-Forced         0.RND       - FCF_ILM.1/Loader "Limited capabilities" - FMT_LIM.2/Loader "Limited capabilities" - FMT_ELS.1         0.Authentication       - FIA API.1*Authentication Proof of Identity'         0.Cath_Auth_Loader       - FOP_ACC.1/Loader "Subset access control - Loader" - FDP_ACC.1/Loader "Subset access control - Loader" - FDP_ACC.1/Loader "Subset access control - Loader" - FD	O.Phys-Probing	
- FPT_FLS.1 "Failure with preservation of secure state"         O.Phys-Manipulation       - FDP_SDI.2/RAM "Stored data integrity monitoring and action - RAM"         - FDP_SDI.2/RAM "Stored data integrity monitoring and action - RAM"       - FDP_SDI.2/Register&Bus "Stored data integrity monitoring and action - Register&Bus"         - FDP_SDI.2/Register&Bus "Stored data integrity monitoring and action - Register&Bus"       - FDP_STPLP3: "Resistance to physical attack"         O.Leak-Forced       All requirements listed for O.Leak-Inherent - FDP_ITT.1, FPT_ITT.1, FDP_IFC.1 plus those listed for O.Malfunction and O.Phys-Manipulation - FRU_FLT.2, FPT_FLS.1, FPT_PHP.3         O.Abuse-Func       - FMT_LIM.2 "Limited availability" plus those for O.Leak-Inherent, O.Phys-Probing, O.Malfunction, O.Phys-Manipulation, O.Leak-Forced - FDP_ITT.1, FPT_ITT.1, FDP_IFC.1, FPT_PHP.3, FRU_FLT.2, FPT_FLS.1         O.Identification       - FAU_SAS.1 "Audit storage"         O.RND       - FCS_RNG.1/PTG.2 "Quality metric for random numbers" plus those for O.Leak-Inherent, O.Phys-Probing, O.Malfunction, O.Phys-Manipulation, O.Leak-Forced - FDP_ITT.1, FPT_ITT.1, FDP_IFC.1, FPT_PHP.3, FRU_FLT.2, FPT_FLS.1         O.Cap_Avail_Loader       - FMT_LIM.1/Loader "Limited capabilities" - FMT_LIM.2/Loader "Limited availability"         O.Authentication       - FIAP_1T*.uthmetincation Proof of Identity"         O.Ctrl_Auth_Loader       - FIP_ACF.1/Loader "Subset access control - Loader" - FDP_ACF.1/Loader "Subset access control - Loader" - FDP_ACF.1/Loader "Subset access control - Loader" - FDP_ACF.1/Loader "Subset access control - Loader"	, ,	- FPT_PHP.3 "Resistance to physical attack"
O.Phys-Manipulation       - FDP_SDI.2/RAM "Stored data integrity monitoring and action - RAM"         - FDP_SDI.2/NVM       "Stored data integrity monitoring and action - NVM"         - FDP_SDI.2/RAM "Stored data integrity monitoring and action - Register&Bus"         - FDP_SDI.2/Register&Bus "Stored data integrity monitoring and action - Register&Bus"         - FPT PHP.3 "Resistance to physical attack"         O.Leak-Forced       All requirements listed for O.Leak-Inherent - FDP_ITT.1, FPT_IEL31, FPT_PHP.3         O.Abuse-Func       - FMT_LIM.1 "Limited capabilities" - FMT_LIM.2 "Limited availability" plus those for O.Leak-Inherent, O.Phys-Probing, O.Malfunction, O.Phys-Manipulation, O.Leak-Forced - FDP_ITT.1, FPT_ITT.1, FDP_IFC.1, FPT_PHP.3, FRU_FLT.2, FPT_FLS.1         O.Identification       - FAU_SAS.1 "Audit storage"         O.RND       - FCS_RNG.1/PTG.2 "Quality metric for random numbers" plus those for O.Leak-Inherent, O.Phys-Probing, O.Malfunction, O.Phys-Manipulation, O.Leak-Forced - FDP_ITT.1, FPT_ITT.1, FDP_IFC.1, FPT_PHP.3, FRU_FLT.2, FPT_FLS.1         O.Cap_Avail_Loader       - FMT_LIM.1/Loader "Limited availability"         O.Cap_Avail_Loader       - FIM_PALIT.1, FPT_ITT.1, FDP_IFC.1, FPT_PHP.3, FRU_FLT.2, FPT_FLS.1         O.Ctrl_Auth_Loader       - FIM_PALIT.2, FPT_ITT.1, FDP_IFC.1, FPT_PHP.3, FRU_FLT.2, FPT_FLS.1         O.Cap_Avail_Loader       - FMT_LIM.1/Loader "Limited availability"         O.Cap_Avail_Loader       - FMT_LIM.1/Loader "Limited availability"         O.Cap_Avail_Loader       - FIM_PL	O.Malfunction	- FRU_FLT.2 "Limited fault tolerance
RAM"       - FDP_SDI.2/NVM "Stored data integrity monitoring and action - NVM"         - FDP_SDI.2/Register&Bus "Stored data integrity monitoring and action - Register&Bus"       - FDP_SDI.2/Register&Bus "Stored data integrity monitoring and action - Register&Bus"         0.Leak-Forced       All requirements listed for O.Leak-Inherent         - FDP_ITT.1, FPI_ITT.1, FDP_IFC.1         plus those listed for O.Malfunction and O.Phys-Manipulation         - FRU_FLZ_, FPT_FLS.1, FPT_PHP.3         O.Abuse-Func       - FMT_LIM.1 "Limited capabilities"         - FMT_LIM.2 "Limited availability"         plus those for O.Leak-Inherent, O.Phys-Probing, O.Malfunction, O.Phys-Manipulation, O.Leak-Inherent, O.Phys-Probing, O.Malfunction, O.Phys-Manipulation, O.Leak-Inherent, O.Phys-Probing, O.Malfunction, O.Phys-Manipulation, O.Leak-Forced         - FDP_ITT.1, FPT_ITT.1, FDP_IFC.1, FPT_PHP.3, FRU_FLT.2, FPT_FLS.1         O.Identification       - FAU SAS.1 "Audit storage"         O.RND       - FCS_RNG.1/PTG.2 "Quality metric for random numbers"         plus those for O.Leak-Inherent, O.Phys-Probing, O.Malfunction, O.Phys-Manipulation, O.Leak-Forced         - FDP_ITT.1, FPT_ITT.1, FDP_IFC.1, FPT_PHP.3, FRU_FLT.2, FPT_FLS.1         O.Cap_Avail_Loader       - FMT_LIM.1/Loader "Limited availability"         O.Leak-Inherent, O.Phys-Strobing, O.Malfunction, O.Phys-Manipulation, O.Leak-Forced       - FDP_LT2.1, FPT_TT.1, FDP_IFC.1, FPT_PHP.3, FRU_FLT.2, FPT_FLS.1         O.Cap_Avail_Loader       - FMT_LIM.1/Loader "		
- FDP_SDI.2/NVM "Stored data integrity monitoring and action – NVM"         - FDP_SDI.2/Register&Bus "Stored data integrity monitoring and action – Register&Bus"         - FPT_PHP.3 "Resistance to physical attack"         O.Leak-Forced       All requirements listed for O.Leak-Inherent         - FDP_ITT.1, FPT_ITT.1, FDP_IFC.1         plus those listed for O.Malfunction and O.Phys-Manipulation         - FRU_FLT.2, FPT_FLS.1, FPT_PHP.3         O.Abuse-Func       - FMT_LIM.1 "Limited capabilities"         - FMT_LIM.2 "Limited availability"         plus those for O.Leak-Inherent, O.Phys-Probing, O.Malfunction, O.Phys-Manipulation, O.Leak-Forced         - FDP_TT.1, FPT_ITT.1, FDP_IFC.1, FPT_PHP.3, FRU_FLT.2, FPT_FLS.1         O.Identification       - FAU_SAS.1 "Audit storage"         O.RND       - FCS_RNG.1/PTG.2 "Quality metric for random numbers" plus those for O.Leak-Inherent, O.Phys-Probing, O.Malfunction, O.Phys-Manipulation, O.Leak-Forced         - FDP_ITT.1, FPT_ITT.1, FDP_IFC.1, FPT_PHP.3, FRU_FLT.2, FPT_FLS.1         O.Cap_Avail_Loader       - FMT_LIM.1/Loader "Limited capabilities"         - FDT_LIN.2/Loader "Limited availability - Loader"         O.Authentication       - FIA API.1 "Authentication Proof of Identity"         O.Ctr[_Auth_Loader       - FDP_ACC.1/Loader "Subset access control - Loader"         - FDP_ACC.1/Loader "Subset access control - Loader"       - FDP_ACF.1/Loader "Subset access control - Loader"         <	O.Phys-Manipulation	
NVM"         - FDP_SDI.2/Register&Bus "Stored data integrity monitoring and action – Register&Bus"           - FPT_PHP.3 "Resistance to physical attack"           O.Leak-Forced         All requirements listed for O.Leak-Inherent           - FPU_FLT.1, FPT_ITT.1, PDP_IFC.1           plus those listed for O.Maffunction and O.Phys-Manipulation           - FRU_FLT.2, FPT_FLS.1, FPT_PHP.3           O.Abuse-Func         - FMT_LIM.1 "Limited capabilities"           - FMT_LIM.2 "Limited availability"           plus those for O.Leak-Inherent, O.Phys-Probing, O.Malfunction, O.Phys-Manipulation, O.Leak-Forced           - FDP_ITT.1, FPT_ITT.1, FDP_IFC.1, FPT_PHP.3, FRU_FLT.2, FPT_FLS.1           O.Identification         - FAU_SAS.1 "Audit storage"           O.RND         - FCS_RNG.1/PTG.2 "Quality metric for random numbers" plus those for O.Leak-Inherent, O.Phys-Probing, O.Malfunction, O.Phys-Manipulation, O.Leak-Forced           - FDP_ITT.1, FPT_ITT.1, FDP_IFC.1, FPT_PHP.3, FRU_FLT.2, FPT_FLS.1           O.Cap_Avail_Loader         - FMT_LIM.1/Loader "Limited capabilities"           - FMT_LIM.2/Loader "Limited capabilities"         - FMT_LIM.2/Loader "Limited availability - Loader"           O.Authentication         - FIA_API.1 "Authentication Proof of Identity"           O.Cap_Avail_Loader         - FMT_LIM.2/Loader "Subset access control - Loader"           - FDP_ACC.1/Loader "Subset access control - Loader"         - FDP_ACC.1/Loader "Subset access control - Loader"		
- FDP_SDI.2/Register&Bus "Stored data integrity monitoring and action – Register&Bus"         0.Leak-Forced       All requirements listed for O.Leak-Inherent         - FDP_ITT.1, FPT_ITT.1, FDP_IFC.1         plus those listed for O.Malfunction and O.Phys-Manipulation         - FRT_LIM.2*Limited availability"         O.Abuse-Func       - FMT_LIM.1*Limited acapabilities"         - FMT_LIM.2*Limited availability"         plus those for O.Leak-Inherent, O.Phys-Probing, O.Malfunction, O.Phys-Manipulation, O.Leak-Forced         - FDP_ITT.1, FPT_ITT.1, FDP_IFC.1, FPT_PHP.3, FRU_FLT.2, FPT_FLS.1         O.Abuse-Func       - FAU_SAS.1*Audit storage"         O.Identification       - FAU_SAS.1*Audit storage"         O.RND       - FCS_RNG.1/PTG.2 "Quality metric for random numbers" plus those for O.Leak-Inherent, O.Phys-Probing, O.Malfunction, O.Phys-Manipulation, O.Leak-Forced         - FDP_ITT.1, FPT_ITT.1, FDP_IFC.1, FPT_PHP.3, FRU_FLT.2, FPT_FLS.1         O.Cap_Avail_Loader       - FMT_LIM.2/Loader "Limited availabilities"         - FMT_LIM.2*Lixoader "Limited acapabilities"         - FDP_UTT.1, FPT_ITT.1, FDP_IFC.1, FPT_PHP.3, FRU_FLT.2, FPT_FLS.1         O.Cap_Avail_Loader       - FIA_API.1 "Authentication Proof of Identity"         O.Cap_Avail_Loader       - FMT_LIM.2*Lixoader "Limited availabilities"         - FPT_TRP.1<*Tube path*		
action – Register&Bus"         - FPT_PHP.3 "Resistance to physical attack"         O.Leak-Forced       All requirements listed for O.Leak-Inherent         - FDP_ITT.1, FPT_ITT.1, FDP_IFC.1         plus those listed for O.Malfunction and O.Phys-Manipulation         - FRM_FLIN.2, "Ent_IS.1, FPT_PHP.3         O.Abuse-Func       - FMT_LIM.1 "Limited capabilities"         - FMT_LIM.2, "Limited availability"         plus those for O.Leak-Inherent, O.Phys-Probing, O.Malfunction, O.Phys-Manipulation, O.Leak-Forced         - FDP_ITT.1, FPT_ITT.1, FDP_IFC.1, FPT_PHP.3, FRU_FLT.2, FPT_FLS.1         O.Identification       - FAU_SAS.1 "Audit storage"         O.RND       - FCS_RNG.1/PTG.2 "Quality metric for random numbers" plus those for O.Leak-Inherent, O.Phys-Probing, O.Malfunction, O.Phys-Manipulation, O.Leak-Forced         - FDP_ITT.1, FPT_ITT.1, FDP_IFC.1, FPT_PHP.3, FRU_FLT.2, FPT_FLS.1         O.Cap_Avail_Loader       - FMT_LIM.1/Loader "Limited capabilities"         - FMT_LIM.1/Loader "Limited capabilities"         - FMT_LIM.2/Loader "Limited capabilities"         - FDP_ACF.1/Loader "Scurity Attribute based access control - Loader"         - FDP_ACF.1/Loader "Scurity Attribute based access control - Loader"         - FDP_ACF.1/Loader "Subset access control - Loader"         - FDP_ACF.1/Loader "Subset access control - Loader"         - FDP_ACF.1/Loader "Subset access control - Loader"         - FDP_ACF.1/Lo		
- FPT_PHP.3 "Resistance to physical attack"         O.Leak-Forced       All requirements listed for O.Leak-Inherent         - FOP_ITT.1, FPT_ITT.1, FDP_IPC.1         plus those listed for O.Malfunction and O.Phys-Manipulation         - FRU_FLT.2, FPT_FLS.1, FPT_PHP.3         O.Abuse-Func       - FMT_LIM.1"Limited capabilities"         - FMT_LIM.2 "Limited availability"         plus those for O.Leak-Inherent, O.Phys-Probing, O.Malfunction, O.Phys-Manipulation, O.Leak-Inherent, O.Phys-Probing, O.Malfunction, O.Phys-Manipulation, O.Leak-Forced         - FDP_ITT.1, FPT_ITT.1, FDP_IFC.1, FPT_PHP.3, FRU_FLT.2, FPT_FLS.1         O.Identification       - FAU_SAS.1 "Audit storage"         O.RND       - FCS_RNG.1/PTG.2 "Quality metric for random numbers" plus those for O.Leak-Inherent, O.Phys-Probing, O.Malfunction, O.Phys-Manipulation, O.Leak-Forced         - FDP_ITT.1, FPT_ITT.1, FDP_IFC.1, FPT_PHP.3, FRU_FLT.2, FPT_FLS.1         O.Cap_Avail_Loader       - FMT_LIM.1/Loader "Limited capabilities"         - FMT_LIM.1/Loader "Limited capabilities"         - FMT_LIM.1/Loader "Limited capabilities"         - FDP_ACF.1/Loader "Security Attribute based access control – Loader"         - FDP_ACF.1/Loader "Security Attribute based access control – Loader"         - FDP_ACF.1/Loader "Security Attribute based access control – Loader"         - FDP_ACF.1/Loader "Security Attribute based access control – Loader"         - FDP_ACC.1. "Subset access control"		
O.Leak-Forced       All requirements listed for O.Leak-Inherent         -FDP_ITT.1, FPT_ITT.1, FDP_IFC.1         plus those listed for O.Maffunction and O.Phys-Manipulation         -FRU_FLT.2, FPT_FLS.1, FPT_PHP.3         O.Abuse-Func       -FMT_LIM.1 "Limited capabilities"         -FMT_LIM.2 "Limited availability"         plus those for O.Leak-Inherent, O.Phys-Probing, O.Malfunction, O.Phys-Manipulation, O.Leak-Forced         - FDP_ITT.1, FPT_ITT.1, FDP_IFC.1, FPT_PHP.3, FRU_FLT.2, FPT_FLS.1         O.Identification       - FAU_SAS.1 "Audit storage"         O.RND       - FCS_RNG.1/PTG.2 "Quality metric for random numbers"         plus those for O.Leak-Inherent, O.Phys-Probing, O.Malfunction, O.Phys-Manipulation, O.Leak-Forced         - FDP_ITT.1, FPT_ITT.1, FDP_IFC.1, FPT_PHP.3, FRU_FLT.2, FPT_FLS.1         O.Cap_Avail_Loader       - FMT_LIM.1/Loader "Limited capabilities"         - FDP_ITT.1, FPT_ITT.1, FDP_IFC.1, FPT_PHP.3, FRU_FLT.2, FPT_FLS.1         O.Cap_Avail_Loader       - FMT_LIM.1/Loader "Limited capabilities"         - FDP_ITT.1, FPT_ITT.1, FDP_IFC.1, FPT_PHP.3, FRU_FLT.2, FPT_FLS.1         O.Cathentication       - FIA_API.1 "Authentication Proof of Identity"         O.Catr_Auvin_Loader       - FDP_UIT.1 "Data exchange integrity"         - FDP_ACC.1/Loader "Subset access control - Loader"       - FDP_ACC.1/Loader "Subset access control - Loader"         - FDP_ACC.1/Loader "Subset access control - Loader"<		
- FDP_ITT.1, FPT_ITT.1, FDP_IFC.1         plus those listed for O.Malfunction and O.Phys-Manipulation         - FRU_FLT.2, FPT_FLS.1, FPT_PHP.3         O.Abuse-Func       - FMT_LIM.1 "Limited capabilities"         - FMT_LIM.2 "Limited capabilities"         - FMT_LIM.2 "Limited capabilities"         - FMT_LIM.2 "Limited capabilities"         - FDP_ITT.1, FPT_ITT.1, FDP_FOR.4, FORCED         O.Abuse-Func         - FMT_LIM.2 "Limited capabilities"         - FMT_LIM.2 "Limited capabilities"         - FDP_ITT.1, FPT_ITT.1, FDP_IFC.1, FPT_PHP.3, FRU_FLT.2, FPT_FLS.1         O.Identification       - FAU_SAS.1 "Audit storage"         O.RND       - FCS_RNG.1/PTG.2 "Quality metric for random numbers"         plus those for O.Leak-Inherent, O.Phys-Probing, O.Malfunction, O.Phys-Manipulation, O.Leak-Forced         - FDP_ITT.1, FPT_ITT.1, FDP_IFC.1, FPT_PHP.3, FRU_FLT.2, FPT_FLS.1         O.Cap_Avail_Loader       - FMT_LIM.1/Loader "Limited capabilities"         - FMT_LIM.1/Loader "Limited capabilities"         - FMT_LIM.2/Loader "Limited valiability - Loader"         O.Ctrl_Auth_Loader       - FIA_API.1 "Authentication Proof of Identity"         O.Prot_TSF_Confidentiality       - FDP_ACC.1/Loader "Security Attribute based access control - Loader"         - FDP_ACF.1/Loader "Subset access control - Loader"       - FDP_ACF.1/Loader "Subset access control"         O.Mem-Ac	O Look Forced	
plus those listed for O.Malfunction and O.Phys-Manipulation           - FRU_ELT.2, FPT_FLS.1, FPT_PHP.3           O.Abuse-Func         - FMT_LIM.1 "Limited availability"           plus those for O.Leak-Inherent, O.Phys-Probing, O.Malfunction, O.Phys-Manipulation, O.Leak-Forced         - FDP_ITT.1, FPT_ITT.1, FDP_IFC.1, FPT_PHP.3, FRU_FLT.2, FPT_FLS.1           O.Identification         - FAU_SAS.1 "Audit storage"         - GRNG.1/PTG.2 "Quality metric for random numbers"           O.Identification         - FAU_SAS.1 "Audit storage"         - GRNG.1/PTG.2 "Quality metric for random numbers"           O.RND         - FCS_RNG.1/PTG.2 "Quality metric for random numbers"         - Dius those for O.Leak-Inherent, O.Phys-Probing, O.Malfunction, O.Phys-Manipulation, O.Leak-Forced           O.Cap_Avail_Loader         - FMT_LIM.1/Loader "Limited availability:         - Loader"           O.Authentication         - FIA_PPI_1TT.1, FPT_ITT.1, FDP_IFC.1, FPT_PHP.3, FRU_FLT.2, FPT_FLS.1           O.Cap_Avail_Loader         - FMT_LIM.1/Loader "Limited availability:         - Loader"           O.Authentication         - FIA_PPI_1 "Turt.1, TDP_IFC.1, FPT_PHP.3, FRU_FL2, FPT_FLS.1           O.Ctrl_Auth_Loader         - FMT_LIM.1/Loader "Limited availability:         - Loader"           - FDP_ITT.1, FPT_ITT.1, FDP_IFC.1, FPT_PHP.3, FRU_FL2, FPT_FLS.1         - FDP_ACC.1/Loader "Subset access control - Loader"           - FDP_ITT.1, FPT_ITT.1, TDP_IFC.1, FPT_PHP.3, FRU_FL2, FPT_FLS.1         - FDP_ACC.1/Loader "Security	O.Leak-Foiced	
- FRU_FLT.2, FPT_FLS.1, FPT_PHP.3         O.Abuse-Func       - FMT_LIM.1 "Limited capabilities"         - FMT_LIM.2 "Limited availability"         plus those for O.Leak-Inherent, O.Phys-Probing, O.Malfunction, O.Phys-Manipulation, O.Leak-Forced         - FDP_ITT.1, FPT_ITT.1, FDP_IFC.1, FPT_PHP.3, FRU_FLT.2, FPT_FLS.1         O.Identification       - FAU_SAS.1 "Audit storage"         O.RND       - FCS_RNG.1/PTG.2 "Quality metric for random numbers" plus those for O.Leak-Inherent, O.Phys-Probing, O.Malfunction, O.Phys-Manipulation, O.Leak-Forced         - FDP_ITT.1, FPT_ITT.1, FDP_IFC.1, FPT_PHP.3, FRU_FLT.2, FPT_FLS.1         O.Cap_Avail_Loader       - FMT_LIM.1/Loader "Limited capabilities" - FMT_LIM.2/Loader "Limited availability - Loader"         O.Authentication       - FIA_PP.1 "Authentication Proof of Identity"         O.Ctrl_Auth_Loader       - FDP_OUTI.1 "Data exchange integrity" - FDP_ACC.1/Loader "Subset access control - Loader" - FDP_ACF.1/Loader "Subset access control" - FDP_ACF.1/Loader "Security Attribute based access control - Loader" - FDP_ACF.1/Loader "Subset access control" - FDP_ACF.1/Loader "Security Attribute based access control - Loader" - FDP_ACF.1 "Security Attribute based access control - Loader" - FDP_ACF.1 "Security Attribute based access control - Loader" - FDP_ACF.1 "Security Attribute based access control - FDP_ACF.1 "Security Attribute based access control - FDP_ACF.1/Loader "Subset access control" - FDP_ACF.1 "Security Attribute based a		
O.Abuse-Func       - FMT_LIM.1 "Limited capabilities" - FMT_LIM.2 "Limited availability" plus those for O.Leak-Inherent, O.Phys-Probing, O.Malfunction, O.Phys-Manipulation, O.Leak-Forced - FDP_ITT.1, FPT_ITT.1, FDP_IFC.1, FPT_PHP.3, FRU_FLT.2, FPT_FLS.1         O.RND       - FCS_RNG.1/PTG.2 "Quality metric for random numbers" plus those for O.Leak-Inherent, O.Phys-Probing, O.Malfunction, O.Phys-Manipulation, O.Leak-Forced - FDP_ITT.1, FPT_ITT.1, FDP_IFC.1, FPT_PHP.3, FRU_FLT.2, FPT_FLS.1         O.Cap_Avail_Loader       - FMT_LIM.1/Loader "Limited capabilities" - FMT_LIM.1/Loader "Limited availability" - Loader"         O.Authentication       - FIA API.1 "Authentication Proof of Identity"         O.Ctrl_Auth_Loader       - FDP_UTT.1 'Data exchange integrity" - FDP_ACC.1/Loader "Subset access control – Loader" - FDP_ACC.1/Loader "Subset access control – Loader" - FDP_ACF.1/Loader "Subset access control – Loader" - FDP_ACF.1.1 "Subset access control – Loader" - FDP_ACF.1.1 "Subset access control – Loader" - FDP_ACF.1 "Subset access control – Loader" - FDP_ACF.1 "Subset access control" - FMT_MSA.3 "Static attribute based access control" - FMT_MSA.1 "Management of security Attributes" - FMT_SMF.1 "Specification of Management Functions"         OE.Lim=Block-Loader       Not Applicable.         OE.Lim=Block-Loader       Not Applicable.		
- FMT_LIM.2 "Limited availability"         plus those for O.Leak-Inherent, O.Phys-Probing, O.Malfunction, O.Phys-Manipulation, O.Leak-Forced         - FDP_ITT.1, FPT_ITT.1, FDP_IFC.1, FPT_PHP.3, FRU_FLT.2, FPT_FLS.1         O.Identification       - FAU_SAS.1 "Audit storage"         O.RND       - FCS_RNG.1/PTG.2 "Quality metric for random numbers"         plus those for O.Leak-Inherent, O.Phys-Probing, O.Malfunction, O.Phys-Manipulation, O.Leak-Forced       - FDP_ITT.1, FPT_ITT.1, FDP_IFC.1, FPT_PHP.3, FRU_FLT.2, FPT_FLS.1         O.Cap_Avail_Loader       - FIMT_LIM.1/Loader "Limited capabilities"       - FMT_LIM.2/Loader "Limited availability - Loader"         O.Authentication       - FIA_API.1 "Authentication Proof of Identity"       - Coader"         O.Ctrl_Auth_Loader       - FDP_ACC.1/Loader "Subset access control - Loader"       - FDP_ACF.1/Loader "Subset access control - Loader"         - FTP_TRP.1 "Trusted path"       - FDP_ACF.1/Loader "Subset access control - Loader"       - FDP_ACF.1/Loader "Subset access control - Loader"         - FDP_ACC.1 "Loader "Subset access control - Loader"       - FDP_ACF.1/Loader "Security Attribute based access control - Loader"         - FDP_ACC.1 "Subset access control"       - FDP_ACF.1 "Security Attribute based access control"         - FDP_ACC.1 "Subset access control"       - FDP_ACF.1 "Security Attribute based access control"         - FDP_ACF.1 "Security Attribute based access control"       - FDP_ACF.1 "Security Attribute based access control"	O.Abuse-Func	
O.Phys-Manipulation, O.Leak-Forced           - FDP_ITT.1, FPT_ITT.1, FDP_IFC.1, FPT_PHP.3, FRU_FLT.2, FPT_FLS.1           O.Identification         - FAU_SAS.1 "Audit storage"           O.RND         - FCS_RNG.1/PTG.2 "Quality metric for random numbers" plus those for O.Leak-Inherent, O.Phys-Probing, O.Malfunction, O.Phys-Manipulation, O.Leak-Forced           - FDP_ITT.1, FPT_ITT.1, FDP_IFC.1, FPT_PHP.3, FRU_FLT.2, FPT_FLS.1           O.Cap_Avail_Loader         - FMT_LIM.1/Loader "Limited capabilities"           - FMT_LIM.2/Loader         - FMT_LIM.2/Loader "Limited availability - Loader"           O.Authentication         - FIA_API.1 "Authentication Proof of Identity"           O.Ctrl_Auth_Loader         - FDP_UIT.1 "Data exchange integrity"           - FDP_ACC.1/Loader "Subset access control - Loader"         - FDP_ACC.1/Loader "Subset access control - Loader"           - FTP_TRP.1 "Trusted path"         - FDP_ACC.1/Loader "Subset access control - Loader"           - FDP_ACC.1/Loader "Subset access control - Loader"         - FDP_ACC.1/Loader "Security Attribute based access control - Loader"           - FDP_ACC.1 "Subset access control"         - FDP_ACC.1 "Subset access control"           - FMT_MSA.3 "Static attribute initialisation"         - FMT_MSA.3 "Static attribute initialisation"           - FMT_MSA.1 "Management of security attributes"         - FMT_MSA.1 "Management of security attributes"           - FMT_SMF.1 "Specification of Management Functions"         OE.Proces-Sec-IC		
-       FDP_ITT.1, FPT_ITT.1, FDP_IFC.1, FPT_PHP.3, FRU_FLT.2, FPT_FLS.1         O.Identification       - FAU_SAS.1 "Audit storage"         O.RND       - FCS_RNG.1/PTG.2 "Quality metric for random numbers" plus those for O.Leak-Inherent, O.Phys-Probing, O.Malfunction, O.Phys-Manipulation, O.Leak-Forced         -       - FDP_ITT.1, FPT_ITT.1, FDP_IFC.1, FPT_PHP.3, FRU_FLT.2, FPT_FLS.1         O.Cap_Avail_Loader       - FMT_LIM.1/Loader "Limited capabilities"        FMT_LIM.2/Loader       - FMT_LIM.2/Loader "Limited vailability - Loader"         O.Authentication       - FIA_PI.1 "Authentication Proof of Identity"         O.Ctrl_Auth_Loader       - FDP_UIT.1 "Data exchange integrity"         - FDP_ACC.1/Loader "Subset access control – Loader"       - FDP_ACC.1/Loader "Subset access control – Loader"         - FTD_TRP.1 "Trusted path"       - FDP_ACC.1/Loader "Subset access control – Loader"         - FDP_ACC.1/Loader "Subset access control – Loader"       - FDP_ACF.1/Loader "Subset access control – Loader"         0.Prot_TSF_Confidentiality       - FDP_ACC.1 "Subset access control – Loader"         - FDP_ACF.1/Loader "Subset access control – Loader"       - FDP_ACF.1/Loader "Subset access control – Loader"         - FDP_ACF.1/Loader "Subset access control – Loader"       - FDP_ACF.1/Loader "Subset access control – Loader"         0.Mem-Access       - FDP_ACF.1 "Subset access control"       - FDP_ACF.1/Loader "Subset access control"         0.Mem-Access		
FPT_FLS.1           O.Identification         - FAU_SAS.1 "Audit storage"           O.RND         - FCS_RNG.1/PTG.2 "Quality metric for random numbers" plus those for O.Leak-Inherent, O.Phys-Probing, O.Malfunction, O.Phys-Manipulation, O.Leak-Forced           - FDP_ITT.1, FPT_ITT.1, FDP_IFC.1, FPT_PHP.3, FRU_FLT.2, FPT_FLS.1           O.Cap_Avail_Loader         - FMT_LIM.1/Loader "Limited capabilities" - FMT_LIM.2/Loader "Limited availability - Loader"           O.Authentication         - FIA_API.1 "Authentication Proof of Identity"           O.Ctrl_Auth_Loader         - FDP_UIT.1 "Data exchange integrity" - FDP_ACC.1/Loader "Subset access control – Loader" - FDP_ACF.1/Loader "Subset access control – Loader" - FDP_ACF.1. "Subset access control" - FMT_MSA.3 "Static attribute based access control – Loader"           O.Mem-Access         - FDP_ACF.1 "Security Attribute based access control" - FMT_MSA.3 "Static attribute initialisation" - FMT_MSA.1 "Management of security attributes" - FMT_SMF.1 "Specification of Management Functions"           OE.Resp-Appl         Not Applicable.           OE.Lim-Block-Loader         Not Applicable.           OE.Lim-Block-L		O.Phys-Manipulation, O.Leak-Forced
O.Identification       - FAU_SAS.1 "Audit storage"         O.RND       - FCS_RNG.1/PTG.2 "Quality metric for random numbers" plus those for O.Leak-Inherent, O.Phys-Probing, O.Malfunction, O.Phys-Manipulation, O.Leak-Forced         - FDP_ITT.1, FPT_ITT.1, FDP_IFC.1, FPT_PHP.3, FRU_FLT.2, FPT_FLS.1         O.Cap_Avail_Loader       - FMT_LIM.1/Loader "Limited capabilities" - FMT_LIM.2/Loader "Limited availability - Loader"         O.Authentication       - FIA_API.1 "Authentication Proof of Identity"         O.Ctrl_Auth_Loader       - FDP_UIT.1 "Data exchange integrity" - FDP_ACC.1/Loader "Subset access control – Loader" - FDP_ACC.1/Loader "Subset access control – Loader" - FDP_ACF.1/Loader "Subset access control – Loader" - FDP_ACF.1 "Subset access control" - FMT_MSA.3 "Static attribute based access control" - FMT_MSA.1 "Management of security attributes" - FMT_SMF.1 "Specification of Management Functions"         OE.Resp-Appl       Not Applicable.         OE.Lim-Block-Loader       Not Applicable.         OE.Lim-Block-Loader       Not Applicable.		
O.RND       - FCS_RNG.1/PTG.2 "Quality metric for random numbers" plus those for O.Leak-Inherent, O.Phys-Probing, O.Malfunction, O.Phys-Manipulation, O.Leak-Forced         - FDP_ITT.1, FPT_ITT.1, FDP_IFC.1, FPT_PHP.3, FRU_FLT.2, FPT_FLS.1         O.Cap_Avail_Loader       - FMT_LIM.1/Loader "Limited capabilities" - FMT_LIM.2/Loader "Limited availability - Loader"         O.Authentication       - FIA_API.1 "Authentication Proof of Identity"         O.Ctrl_Auth_Loader       - FDP_UIT.1 "Data exchange integrity" - FDP_ACC.1/Loader "Subset access control – Loader" - FDP_ACC.1/Loader "Subset access control – Loader" - FDP_ACF.1/Loader "Subset access control – Loader" - FDP_ACF.1/Loader "Subset access control – Loader" - FDP_ACF.1/Loader "Subset access control – Loader" - FDP_ACC.1/Loader "Subset access control – Loader" - FDP_ACC.1/Loader "Subset access control – Loader" - FDP_ACC.1/Loader "Subset access control – Loader" - FDP_ACC.1 "Subset access control – Loader" - FDP_ACC.1 "Subset access control – Loader" - FDP_ACC.1 "Subset access control" - FDP_ACF.1/Loader "Security Attribute based access control – Loader"         O.Mem-Access       - FDP_ACC.1 "Subset access control" - FDP_ACF.1 "Security Attribute based access control" - FMT_MSA.3 "Static attribute initialisation" - FMT_MSA.1 "Management of security attributes" - FMT_SMF.1 "Specification of Management Functions"         OE.Resp-Appl       Not Applicable.         OE.Lim-Block-Loader       Not Applicable.         OE.Lim-Block-Loader       Not Applicable.		
plus those for O.Leak-Inherent, O.Phys-Probing, O.Malfunction, O.Phys-Manipulation, O.Leak-Forced- FDP_ITT.1, FPT_ITT.1, FDP_IFC.1, FPT_PHP.3, FRU_FLT.2, FPT_FLS.1O.Cap_Avail_Loader- FMT_LIM.1/Loader "Limited capabilities" - FMT_LIM.2/Loader "Limited availability - Loader"O.Authentication- FIA_API.1 "Authentication Proof of Identity"O.Ctrl_Auth_Loader- FDP_UIT.1 "Data exchange integrity" - FDP_ACC.1/Loader "Subset access control – Loader" - FDP_ACF.1/Loader "Subset access control – Loader" - FDP_ACF.1/Loader "Subset access control – Loader" - FDP_ACF.1/Loader "Security Attribute based access control – Loader"O.Prot_TSF_Confidentiality- FDP_ACC.1/Loader "Subset access control – Loader" - FDP_ACF.1/Loader "Security Attribute based access control – Loader"O.Mem-Access- FDP_ACC.1 "Subset access control" - FDP_ACF.1 "Security Attribute based access control – Loader"O.Mem-Access- FDP_ACC.1 "Subset access control" - FDP_ACF.1 "Security Attribute based access control" - FMT_MSA.3 "Static attribute initialisation" - FMT_MSA.1 "Management of security attributes" - FMT_SMF.1 "Specification of Management Functions"OE.Resp-ApplNot Applicable.OE.Lim-Block-LoaderNot Applicable.OE.Lim-Block-LoaderNot Applicable.		
O.Phys-Manipulation, O.Leak-Forced         FDP_ITT.1, FPT_ITT.1, FDP_IFC.1, FPT_PHP.3, FRU_FLT.2, FPT_FLS.1         O.Cap_Avail_Loader       - FMT_LIM.1/Loader "Limited capabilities"         - FMT_LIM.2/Loader       - FMT_LIM.2/Loader "Limited availability - Loader"         O.Authentication       - FIA_API.1 "Authentication Proof of Identity"         O.Ctrl_Auth_Loader       - FDP_UIT.1 "Data exchange integrity"         - FDP_ACC.1/Loader "Subset access control – Loader"       - FDP_ACF.1/Loader "Security Attribute based access control – Loader"         O.Prot_TSF_Confidentiality       - FDP_ACC.1/Loader "Subset access control – Loader"         - FDP_ACC.1/Loader "Subset access control – Loader"       - FDP_ACF.1/Loader "Security Attribute based access control – Loader"         O.Mem-Access       - FDP_ACC.1 "Subset access control"       - EOP_ACF.1 "Security Attribute based access control"         - FMT_MSA.3 "Static attribute initialisation"       - FMT_MSA.3 "Static attribute initialisation"         - FMT_MSA.1 "Management of security attributes"       - FMT_SMF.1 "Specification of Management Functions"         OE.Resp-Appl       Not Applicable.       OE.Lim-Block-Loader         OE.Lim-Block-Loader       Not Applicable.       OE.Lim-Block-Loader	O.RND	
-       FDP_ITT.1, FPT_ITT.1, FDP_IFC.1, FPT_PHP.3, FRU_FLT.2, FPT_FLS.1         O.Cap_Avail_Loader       - FMT_LIM.1/Loader "Limited capabilities"         FMT_LIM.2/Loader "Limited availability - Loader"         O.Authentication       - FIA_API.1 "Authentication Proof of Identity"         O.Ctrl_Auth_Loader       - FDP_UIT.1 "Data exchange integrity"         FDP_ACC.1/Loader "Subset access control – Loader"       - FDP_ACC.1/Loader "Subset access control – Loader"         FTP_TRP.1 "Trusted path"       - FDP_ACC.1/Loader "Subset access control – Loader"         O.Prot_TSF_Confidentiality       - FDP_ACC.1/Loader "Subset access control – Loader"         O.Mem-Access       - FDP_ACC.1 "Subset access control"         - FDP_ACF.1/Loader "Subset access control"       - Loader"         O.Mem-Access       - FDP_ACC.1 "Subset access control"         - FDP_ACF.1/Loader "Subset access control"       - FDP_ACF.1/Loader "Security Attribute based access control – Loader"         O.Mem-Access       - FDP_ACC.1 "Subset access control"         - FDP_ACF.1 "Security Attribute initialisation"       - FMT_MSA.3 "Static attribute initialisation"         - FMT_SMF.1 "Specification of Management Functions"       - FMT_SMF.1 "Specification of Management Functions"         OE.Resp-Appl       Not Applicable.       - FMT_SMF.1 "Specification of Management Functions"         OE.Lim-Block-Loader       Not Applicable.       - FOE_Au		
FPT_FLS.1         O.Cap_Avail_Loader       - FMT_LIM.1/Loader "Limited capabilities"         - FMT_LIM.2/Loader "Limited availability - Loader"         O.Authentication       - FIA_API.1 "Authentication Proof of Identity"         O.Ctrl_Auth_Loader       - FDP_UIT.1 "Data exchange integrity"         - FDP_ACC.1/Loader "Subset access control – Loader"       - FDP_ACF.1/Loader "Subset access control – Loader"         - FTP_TRP.1 "Trusted path"       - FDP_ACF.1/Loader "Subset access control – Loader"         O.Prot_TSF_Confidentiality       - FDP_ACF.1/Loader "Subset access control – Loader"         - FDP_ACF.1/Loader "Subset access control – Loader"       - FDP_ACF.1/Loader "Subset access control – Loader"         O.Prot_TSF_Confidentiality       - FDP_ACF.1/Loader "Subset access control – Loader"         - FDP_ACF.1 "Subset access control"       - FDP_ACF.1 "Subset access control"         - FDP_ACF.1 "Subset access control"       - Loader"         - FDP_ACF.1 "Subset access control"       - FDP_ACF.1 "Subset access control"         - FDP_ACF.1 "Subset access control"       - FMT_MSA.3 "Static attribute initialisation"         - FMT_MSA.1 "Management of security attributes"       - FMT_SMF.1 "Specification of Management Functions"         OE.Resp-Appl       Not Applicable.       OE.Lim-Block-Loader         OE.Lim-Block-Loader       Not Applicable.       OE.TOE_Auth		
O.Cap_Avail_Loader       - FMT_LIM.1/Loader "Limited capabilities"         O.Authentication       - FIA_API.1 "Authentication Proof of Identity"         O.Ctrl_Auth_Loader       - FDP_UIT.1 "Data exchange integrity"         - FDP_ACC.1/Loader "Subset access control – Loader"         - FDP_ACF.1/Loader "Security Attribute based access control – Loader"         - FTP_TRP.1 "Trusted path"         O.Prot_TSF_Confidentiality         - FDP_ACC.1/Loader "Subset access control – Loader"         - FDP_ACF.1/Loader "Security Attribute based access control – Loader"         - FDP_ACC.1/Loader "Security Attribute based access control – Loader"         - FDP_ACC.1/Loader "Security Attribute based access control – Loader"         - FDP_ACC.1/Loader "Security Attribute based access control – Loader"         - FDP_ACF.1/Loader "Subset access control – Loader"         - FDP_ACC.1 "Subset access control"         - FDP_ACF.1 "Security Attribute based access control – Loader"         - FDP_ACF.1 "Subset access control"         - FDP_ACF.1 "Security Attribute based access control"         - FDP_ACF.1 "Security Attribute based access control"         - FMT_MSA.3 "Static attribute initialisation"         - FMT_MSA.1 "Management of security attributes"         - FMT_SMF.1 "Specification of Management Functions"         OE.Resp-Appl       Not Applicable.         OE.Lim-Block-Loader       Not Applicab		
- FMT_LIM.2/Loader "Limited availability - Loader"         O.Authentication       - FIA_API.1 "Authentication Proof of Identity"         O.Ctrl_Auth_Loader       - FDP_UIT.1 "Data exchange integrity"         - FDP_ACC.1/Loader "Subset access control – Loader"       - FDP_ACF.1/Loader "Security Attribute based access control – Loader"         - FTP_TRP.1 "Trusted path"       - FDP_ACC.1/Loader "Subset access control – Loader"         0.Prot_TSF_Confidentiality       - FDP_ACC.1/Loader "Subset access control – Loader"         - FDP_ACC.1/Loader "Subset access control – Loader"       - FDP_ACC.1/Loader "Subset access control – Loader"         0.Mem-Access       - FDP_ACC.1 "Subset access control"         - FDP_ACF.1       * Security Attribute based access control – Loader"         - FDP_ACF.1       * Security Attribute based access control – Loader"         0.Mem-Access       - FDP_ACF.1 "Security Attribute based access control – Loader"         - FDP_ACF.1       * Security Attribute based access control – Loader"         - FMT_MSA.3       * Static attribute initialisation"         - FMT_MSA.1       * Management of security attributes"         - FMT_SMF.1       * Specification of Management Functions"         OE.Resp-Appl       Not Applicable.         OE.Lim-Block-Loader       Not Applicable.         OE.TOE_Auth       Not Applicable.	O Cap. Avail Loader	
O.Authentication- FIA_API.1 "Authentication Proof of Identity"O.Ctrl_Auth_Loader- FDP_UIT.1 "Data exchange integrity" - FDP_ACC.1/Loader "Subset access control – Loader" - FDP_ACF.1/Loader "Security Attribute based access control – Loader" - FTP_TRP.1 "Trusted path"O.Prot_TSF_Confidentiality- FDP_ACC.1/Loader "Subset access control – Loader" - FDP_ACF.1/Loader "Subset access control – Loader" - FDP_ACF.1/Loader "Subset access control – Loader" - FDP_ACF.1/Loader "Subset access control – Loader"O.Mem-Access- FDP_ACC.1/Loader "Subset access control" - FDP_ACF.1/Loader "Subset access control" - FDP_ACF.1 "Subset access control" - FDP_ACF.1 "Subset access control" - FDP_ACF.1 "Subset access control" - FMT_MSA.3 "Static attribute initialisation" - FMT_MSA.1 "Management of security attributes" - FMT_SMF.1 "Specification of Management Functions"OE.Resp-ApplNot Applicable.OE.Lim-Block-LoaderNot Applicable.OE.TOE_AuthNot Applicable.		
O.Ctrl_Auth_Loader       - FDP_UIT.1 "Data exchange integrity"         - FDP_ACC.1/Loader "Subset access control – Loader"         - FDP_ACF.1/Loader "Security Attribute based access control – Loader"         - FTP_TRP.1 "Trusted path"         O.Prot_TSF_Confidentiality         - FDP_ACC.1/Loader "Subset access control – Loader"         - FDP_ACF.1/Loader "Security Attribute based access control – Loader"         O.Mem-Access       - FDP_ACC.1 "Subset access control"         - FDP_ACF.1 "Security Attribute based access control"         - FDP_ACF.1 "Security Attribute based access control"         - FMT_MSA.3 "Static attribute initialisation"         - FMT_SMF.1 "Specification of Management Functions"         OE.Resp-Appl       Not Applicable.         OE.Process-Sec-IC       Not Applicable.         OE.Lim-Block-Loader       Not Applicable.         OE.TOE_Auth       Not Applicable.	O.Authentication	
- FDP_ACC.1/Loader "Subset access control – Loader"         - FDP_ACF.1/Loader "Security Attribute based access control – Loader"         - FTP_TRP.1 "Trusted path"         O.Prot_TSF_Confidentiality         - FDP_ACC.1/Loader "Subset access control – Loader"         - FDP_ACF.1/Loader "Subset access control – Loader"         - FDP_ACC.1/Loader "Subset access control – Loader"         - FDP_ACC.1 "Subset access control – Loader"         - FDP_ACC.1 "Subset access control"         - FDP_ACC.1 "Subset access control"         - FDP_ACF.1 "Security Attribute based access control"         - FDP_ACF.1 "Security Attribute based access control"         - FMT_MSA.3 "Static attribute initialisation"         - FMT_MSA.1 "Management of security attributes"         - FMT_SMF.1 "Specification of Management Functions"         OE.Resp-Appl       Not Applicable.         OE.Lim-Block-Loader       Not Applicable.         OE.TOE_Auth       Not Applicable.		- FIA_API.1 "Authentication Proof of Identity"
- FDP_ACF.1/Loader "Security Attribute based access control –         Loader"         - FTP_TRP.1 "Trusted path"         O.Prot_TSF_Confidentiality         - FDP_ACC.1/Loader "Subset access control – Loader"         - FDP_ACF.1/Loader "Subset access control – Loader"         - FDP_ACF.1/Loader "Subset access control – Loader"         O.Mem-Access       - FDP_ACC.1 "Subset access control"         - FDP_ACF.1 "Security Attribute based access control"         - FDP_ACF.1 "Subset access control"         - FMT_MSA.3 "Static attribute initialisation"         - FMT_MSA.1 "Management of security attributes"         - FMT_SMF.1 "Specification of Management Functions"         OE.Resp-Appl       Not Applicable.         OE.Process-Sec-IC       Not Applicable.         OE.Lim-Block-Loader       Not Applicable.         OE.TOE_Auth       Not Applicable.		
- FTP_TRP.1 "Trusted path"O.Prot_TSF_Confidentiality- FDP_ACC.1/Loader "Subset access control – Loader"- FDP_ACF.1/Loader "Security Attribute based access control – Loader"O.Mem-Access- FDP_ACC.1 "Subset access control" - FDP_ACF.1 "Security Attribute based access control" - FDP_ACF.1 "Security Attribute based access control" - FMT_MSA.3 "Static attribute initialisation" - FMT_MSA.1 "Management of security attributes" - FMT_SMF.1 "Specification of Management Functions"OE.Resp-ApplNot Applicable.OE.Process-Sec-ICNot Applicable.OE.Lim-Block-LoaderNot Applicable.OE.TOE_AuthNot Applicable.		- FDP_UIT.1 "Data exchange integrity"
O.Prot_TSF_Confidentiality       - FDP_ACC.1/Loader "Subset access control – Loader"         - FDP_ACF.1/Loader "Security Attribute based access control – Loader"         O.Mem-Access       - FDP_ACC.1 "Subset access control"         - FDP_ACF.1 "Security Attribute based access control"         - FDP_ACF.1 "Subset access control"         - FDP_ACF.1 "Security Attribute based access control"         - FDP_ACF.1 "Security Attribute based access control"         - FMT_MSA.3 "Static attribute initialisation"         - FMT_MSA.1 "Management of security attributes"         - FMT_SMF.1 "Specification of Management Functions"         OE.Resp-Appl       Not Applicable.         OE.Process-Sec-IC       Not Applicable.         OE.Lim-Block-Loader       Not Applicable.         OE.TOE_Auth       Not Applicable.		- FDP_UIT.1 "Data exchange integrity" - FDP_ACC.1/Loader "Subset access control – Loader"
- FDP_ACF.1/Loader "Security Attribute based access control – Loader"         O.Mem-Access       - FDP_ACC.1 "Subset access control"         - FDP_ACF.1 "Security Attribute based access control"         - FDP_ACF.1 "Security Attribute based access control"         - FMT_MSA.3 "Static attribute initialisation"         - FMT_MSA.1 "Management of security attributes"         - FMT_SMF.1 "Specification of Management Functions"         OE.Resp-Appl       Not Applicable.         OE.Process-Sec-IC       Not Applicable.         OE.Lim-Block-Loader       Not Applicable.         OE.TOE_Auth       Not Applicable.		<ul> <li>FDP_UIT.1 "Data exchange integrity"</li> <li>FDP_ACC.1/Loader "Subset access control – Loader"</li> <li>FDP_ACF.1/Loader "Security Attribute based access control –</li> </ul>
Loader"         O.Mem-Access       - FDP_ACC.1 "Subset access control"         - FDP_ACF.1 "Security Attribute based access control"         - FMT_MSA.3 "Static attribute initialisation"         - FMT_MSA.1 "Management of security attributes"         - FMT_SMF.1 "Specification of Management Functions"         OE.Resp-Appl       Not Applicable.         OE.Process-Sec-IC       Not Applicable.         OE.Lim-Block-Loader       Not Applicable.         OE.TOE_Auth       Not Applicable.	O.Ctrl_Auth_Loader	<ul> <li>FDP_UIT.1 "Data exchange integrity"</li> <li>FDP_ACC.1/Loader "Subset access control – Loader"</li> <li>FDP_ACF.1/Loader "Security Attribute based access control – Loader"</li> <li>FTP_TRP.1 "Trusted path"</li> </ul>
O.Mem-Access       - FDP_ACC.1 "Subset access control"         - FDP_ACF.1 "Security Attribute based access control"         - FMT_MSA.3 "Static attribute initialisation"         - FMT_MSA.1 "Management of security attributes"         - FMT_SMF.1 "Specification of Management Functions"         OE.Resp-Appl       Not Applicable.         OE.Lim-Block-Loader       Not Applicable.         OE.TOE_Auth       Not Applicable.	O.Ctrl_Auth_Loader	<ul> <li>FDP_UIT.1 "Data exchange integrity"</li> <li>FDP_ACC.1/Loader "Subset access control – Loader"</li> <li>FDP_ACF.1/Loader "Security Attribute based access control – Loader"</li> <li>FTP_TRP.1 "Trusted path"</li> <li>FDP_ACC.1/Loader "Subset access control – Loader"</li> </ul>
- FDP_ACF.1 "Security Attribute based access control"         - FMT_MSA.3 "Static attribute initialisation"         - FMT_MSA.1 "Management of security attributes"         - FMT_SMF.1 "Specification of Management Functions"         OE.Resp-Appl       Not Applicable.         OE.Process-Sec-IC       Not Applicable.         OE.Lim-Block-Loader       Not Applicable.         OE.TOE_Auth       Not Applicable.	O.Ctrl_Auth_Loader	<ul> <li>FDP_UIT.1 "Data exchange integrity"</li> <li>FDP_ACC.1/Loader "Subset access control – Loader"</li> <li>FDP_ACF.1/Loader "Security Attribute based access control – Loader"</li> <li>FTP_TRP.1 "Trusted path"</li> <li>FDP_ACC.1/Loader "Subset access control – Loader"</li> <li>FDP_ACF.1/Loader "Security Attribute based access control –</li> </ul>
- FMT_MSA.3 "Static attribute initialisation"         - FMT_MSA.1 "Management of security attributes"         - FMT_SMF.1 "Specification of Management Functions"         OE.Resp-Appl       Not Applicable.         OE.Process-Sec-IC       Not Applicable.         OE.Lim-Block-Loader       Not Applicable.         OE.TOE_Auth       Not Applicable.	O.Ctrl_Auth_Loader O.Prot_TSF_Confidentiality	<ul> <li>FDP_UIT.1 "Data exchange integrity"</li> <li>FDP_ACC.1/Loader "Subset access control – Loader"</li> <li>FDP_ACF.1/Loader "Security Attribute based access control – Loader"</li> <li>FTP_TRP.1 "Trusted path"</li> <li>FDP_ACC.1/Loader "Subset access control – Loader"</li> <li>FDP_ACF.1/Loader "Security Attribute based access control – Loader"</li> </ul>
- FMT_MSA.1 "Management of security attributes"         - FMT_SMF.1 "Specification of Management Functions"         OE.Resp-Appl       Not Applicable.         OE.Process-Sec-IC       Not Applicable.         OE.Lim-Block-Loader       Not Applicable.         OE.TOE_Auth       Not Applicable.	O.Ctrl_Auth_Loader O.Prot_TSF_Confidentiality	<ul> <li>FDP_UIT.1 "Data exchange integrity"</li> <li>FDP_ACC.1/Loader "Subset access control – Loader"</li> <li>FDP_ACF.1/Loader "Security Attribute based access control – Loader"</li> <li>FTP_TRP.1 "Trusted path"</li> <li>FDP_ACC.1/Loader "Subset access control – Loader"</li> <li>FDP_ACF.1/Loader "Security Attribute based access control – Loader"</li> <li>FDP_ACF.1/Loader "Security Attribute based access control – Loader"</li> <li>FDP_ACC.1/Loader "Subset access control – Loader"</li> <li>FDP_ACC.1/Loader "Subset access control – Loader"</li> <li>FDP_ACC.1/Loader "Subset access control – Loader"</li> </ul>
- FMT_SMF.1 "Specification of Management Functions"         OE.Resp-Appl       Not Applicable.         OE.Process-Sec-IC       Not Applicable.         OE.Lim-Block-Loader       Not Applicable.         OE.TOE_Auth       Not Applicable.	O.Ctrl_Auth_Loader O.Prot_TSF_Confidentiality	<ul> <li>FDP_UIT.1 "Data exchange integrity"</li> <li>FDP_ACC.1/Loader "Subset access control – Loader"</li> <li>FDP_ACF.1/Loader "Security Attribute based access control – Loader"</li> <li>FTP_TRP.1 "Trusted path"</li> <li>FDP_ACC.1/Loader "Subset access control – Loader"</li> <li>FDP_ACF.1/Loader "Security Attribute based access control – Loader"</li> <li>FDP_ACC.1 "Subset access control"</li> <li>FDP_ACF.1 "Security Attribute based access control"</li> </ul>
OE.Resp-Appl     Not Applicable.       OE.Process-Sec-IC     Not Applicable.       OE.Lim-Block-Loader     Not Applicable.       OE.TOE_Auth     Not Applicable.	O.Ctrl_Auth_Loader O.Prot_TSF_Confidentiality	<ul> <li>FDP_UIT.1 "Data exchange integrity"</li> <li>FDP_ACC.1/Loader "Subset access control – Loader"</li> <li>FDP_ACF.1/Loader "Security Attribute based access control – Loader"</li> <li>FTP_TRP.1 "Trusted path"</li> <li>FDP_ACC.1/Loader "Subset access control – Loader"</li> <li>FDP_ACF.1/Loader "Security Attribute based access control – Loader"</li> <li>FDP_ACC.1 "Subset access control"</li> <li>FDP_ACF.1 "Security Attribute based access control"</li> <li>FMT_MSA.3 "Static attribute initialisation"</li> </ul>
OE.Process-Sec-IC     Not Applicable.       OE.Lim-Block-Loader     Not Applicable.       OE.TOE_Auth     Not Applicable.	O.Ctrl_Auth_Loader O.Prot_TSF_Confidentiality	<ul> <li>FDP_UIT.1 "Data exchange integrity"</li> <li>FDP_ACC.1/Loader "Subset access control – Loader"</li> <li>FDP_ACF.1/Loader "Security Attribute based access control – Loader"</li> <li>FTP_TRP.1 "Trusted path"</li> <li>FDP_ACC.1/Loader "Subset access control – Loader"</li> <li>FDP_ACF.1/Loader "Security Attribute based access control – Loader"</li> <li>FDP_ACF.1/Loader "Security Attribute based access control – Loader"</li> <li>FDP_ACF.1/Loader "Security Attribute based access control – Loader"</li> <li>FDP_ACF.1 "Subset access control"</li> <li>FDP_ACC.1 "Subset access control"</li> <li>FDP_ACF.1 "Security Attribute based access control"</li> <li>FMT_MSA.3 "Static attribute initialisation"</li> <li>FMT_MSA.1 "Management of security attributes"</li> </ul>
OE.Lim-Block-Loader         Not Applicable.           OE.TOE_Auth         Not Applicable.	O.Ctrl_Auth_Loader O.Prot_TSF_Confidentiality O.Mem-Access	<ul> <li>FDP_UIT.1 "Data exchange integrity"</li> <li>FDP_ACC.1/Loader "Subset access control – Loader"</li> <li>FDP_ACF.1/Loader "Security Attribute based access control – Loader"</li> <li>FTP_TRP.1 "Trusted path"</li> <li>FDP_ACC.1/Loader "Subset access control – Loader"</li> <li>FDP_ACF.1/Loader "Security Attribute based access control – Loader"</li> <li>FDP_ACF.1/Loader "Security Attribute based access control – Loader"</li> <li>FDP_ACF.1/Loader "Security Attribute based access control – Loader"</li> <li>FDP_ACF.1 "Subset access control"</li> <li>FDP_ACC.1 "Subset access control"</li> <li>FDP_ACF.1 "Security Attribute based access control"</li> <li>FMT_MSA.3 "Static attribute initialisation"</li> <li>FMT_MSA.1 "Management of security attributes"</li> <li>FMT_SMF.1 "Specification of Management Functions"</li> </ul>
OE.TOE_Auth Not Applicable.	O.Ctrl_Auth_Loader O.Prot_TSF_Confidentiality O.Mem-Access OE.Resp-Appl	<ul> <li>FDP_UIT.1 "Data exchange integrity"</li> <li>FDP_ACC.1/Loader "Subset access control – Loader"</li> <li>FDP_ACF.1/Loader "Security Attribute based access control – Loader"</li> <li>FTP_TRP.1 "Trusted path"</li> <li>FDP_ACC.1/Loader "Subset access control – Loader"</li> <li>FDP_ACF.1/Loader "Security Attribute based access control – Loader"</li> <li>FDP_ACF.1/Loader "Security Attribute based access control – Loader"</li> <li>FDP_ACF.1/Loader "Security Attribute based access control – Loader"</li> <li>FDP_ACF.1 "Subset access control"</li> <li>FDP_ACF.1 "Security Attribute based access control"</li> <li>FMT_MSA.3 "Static attribute initialisation"</li> <li>FMT_MSA.1 "Management of security attributes"</li> <li>FMT_SMF.1 "Specification of Management Functions"</li> </ul>
	O.Ctrl_Auth_Loader O.Prot_TSF_Confidentiality O.Mem-Access OE.Resp-Appl OE.Process-Sec-IC	<ul> <li>FDP_UIT.1 "Data exchange integrity"</li> <li>FDP_ACC.1/Loader "Subset access control – Loader"</li> <li>FDP_ACF.1/Loader "Security Attribute based access control – Loader"</li> <li>FTP_TRP.1 "Trusted path"</li> <li>FDP_ACC.1/Loader "Subset access control – Loader"</li> <li>FDP_ACF.1/Loader "Security Attribute based access control – Loader"</li> <li>FDP_ACF.1/Loader "Security Attribute based access control – Loader"</li> <li>FDP_ACC.1 "Subset access control"</li> <li>FDP_ACF.1 "Security Attribute based access control"</li> <li>FDP_ACF.1 "Security Attribute based access control"</li> <li>FDP_ACF.1 "Security Attribute based access control"</li> <li>FMT_MSA.3 "Static attribute initialisation"</li> <li>FMT_MSA.1 "Management of security attributes"</li> <li>FMT_SMF.1 "Specification of Management Functions"</li> <li>Not Applicable.</li> </ul>
	O.Ctrl_Auth_Loader O.Prot_TSF_Confidentiality O.Mem-Access OE.Resp-Appl OE.Process-Sec-IC OE.Lim-Block-Loader	<ul> <li>FDP_UIT.1 "Data exchange integrity"</li> <li>FDP_ACC.1/Loader "Subset access control – Loader"</li> <li>FDP_ACF.1/Loader "Security Attribute based access control – Loader"</li> <li>FTP_TRP.1 "Trusted path"</li> <li>FDP_ACC.1/Loader "Subset access control – Loader"</li> <li>FDP_ACF.1/Loader "Security Attribute based access control – Loader"</li> <li>FDP_ACF.1/Loader "Security Attribute based access control – Loader"</li> <li>FDP_ACC.1 "Subset access control"</li> <li>FDP_ACF.1 "Security Attribute based access control"</li> <li>FDP_ACF.1 "Security Attribute based access control"</li> <li>FMT_MSA.3 "Static attribute initialisation"</li> <li>FMT_MSA.1 "Management of security attributes"</li> <li>FMT_SMF.1 "Specification of Management Functions"</li> <li>Not Applicable.</li> <li>Not Applicable.</li> </ul>

Table 29 : Security Requirements versus Security Objectives

#### Core PP

The justification related to the security objective "Protection against Inherent Information Leakage (**O.Leak-Inherent**)" is as follows:

The refinements of the security functional requirements **FPT\_ITT.1** and **FDP\_ITT.1** together with the policy statement in **FDP\_IFC.1** explicitly require the prevention of disclosure of secret data (TSF data as well as user data) when transmitted between separate parts of the TOE or while being processed. This includes that attackers cannot reveal such data by measurements of emanations, power consumption or other behaviour of the TOE while data are transmitted between or processed by TOE parts.

It is possible that the TOE needs additional support by the Security IC Embedded Software (e.g. timing attacks are possible if the processing time of algorithms implemented in the software depends on the content of secret). This support must be addressed in the Guidance Documentation. Together with this FPT\_ITT.1, FDP\_ITT.1 and FDP\_IFC.1 are suitable to meet the objective.

The justification related to the security objective "Protection against Physical Probing (**O.Phys-Probing**)" is as follows:

The SFR **FDP\_SDC.1** requires the TSF to protect the confidentiality of the information of the user data stored in specified memory areas and prevent its compromise by physical attacks bypassing the specified interfaces for memory access. The scenario of physical probing as described for this objective is explicitly included in the assignment chosen for the physical tampering scenarios in **FPT\_PHP.3**. Therefore, it is clear that this security functional requirement supports the objective.

It is possible that the TOE needs additional support by the Security IC Embedded Software (e.g. to send data over certain buses only with appropriate precautions). This support must be addressed in the Guidance Documentation. Together with this **FPT\_PHP.3** is suitable to meet the objective.

The justification related to the security objective "Protection against Malfunctions (**O.Malfunction**)" is as follows:

The definition of this objective shows that it covers a situation, where malfunction of the TOE might be caused by the operating conditions of the TOE (while direct manipulation of the TOE is covered O.Phys-Manipulation). There are two possibilities in this situation: Either the operating conditions are inside the tolerated range or at least one of them is outside of this range. The second case is covered by **FPT\_FLS.1**, because it states that a secure state is preserved in this case. The first case is covered by **FRU\_FLT.2** because it states that the TOE operates correctly under normal (tolerated) conditions. The functions implementing **FRU\_FLT.2** and **FPT\_FLS.1** must work independently so that their operation cannot affected by the Security IC Embedded Software (refer to the refinement). Therefore, there is no possible instance of conditions under O.Malfunction, which is not covered.

The justification related to the security objective "Protection against Physical Manipulation (**O.Phys-Manipulation**)" is as follows:

The SFR **FDP\_SDI.2/RAM**, **FDP\_SDI.2/NVM** and **FDP\_SDI.2/Register&Bus** require the TSF to detect the integrity errors of the stored user data and react in case of detected errors. The scenario of physical manipulation as described for this objective is explicitly included in the assignment chosen for the physical tampering scenarios in **FPT\_PHP.3**. Therefore, it is clear that this security functional requirement supports the objective.

The justification related to the security objective "Protection against Forced Information Leakage (**O.Leak-Forced**)" is as follows:

This objective is directed against attacks, where an attacker wants to force an information leakage, which would not occur under normal conditions. In order to achieve this the attacker has to combine a first attack step, which modifies the behaviour of the TOE (either by exposing it to extreme operating conditions or by directly manipulating it) with a second attack step measuring and analysing some output produced by the TOE. The first step is prevented by the same mechanisms which support **O.Malfunction** and **O.Phys-Manipulation**, respectively. The requirements covering **O.Leak-Inherent** also support O.Leak-Forced because they prevent the attacker from being successful if he tries the second step directly.

The justification related to the security objective "Protection against Abuse of Functionality (**O.Abuse-Func**)" is as follows:

This objective states that abuse of functions (especially provided by the IC Dedicated Test Software, for instance in order to read secret data) must not be possible in Phase 7 of the life-cycle. There are two possibilities to achieve this: (i) They cannot be used by an attacker (i. e. its availability is limited) or (ii) using them would not be of relevant use for an attacker (i. e. its capabilities are limited) since the functions are designed in a specific way. The first possibility is specified by **FMT\_LIM.2** and the second one by **FMT\_LIM.1**. Since these requirements are combined to support the policy, which is suitable to fulfil O.Abuse-Func, both security functional requirements together are suitable to meet the objective.

# Other security functional requirements which prevent attackers from circumventing the functions implementing these two security functional requirements (for instance by manipulating the hardware) also support the objective. The relevant objectives are also listed in Table 9.

It was chosen to define **FMT\_LIM.1** and **FMT\_LIM.2** explicitly (not using Part 2 of the Common Criteria) for the following reason: Though taking components from the Common Criteria catalogue makes it easier to recognise functions, any selection from Part 2 of the Common Criteria would have made it harder for the reader to understand the special situation meant here. As a consequence, the statement of explicit security functional requirements was chosen to provide more clarity.

The justification related to the security objective "TOE Identification (**O.Identification**)" is as follows:

Obviously the operations for **FAU\_SAS.1** are chosen in a way that they require the TOE to provide the functionality needed for O.Identification. The Initialisation Data (or parts of them) are used for TOE identification. The technical capability of the TOE to store Initialisation Data and/or Pre-personalisation Data is provided according to FAU\_SAS.1.

It was chosen to define **FAU\_SAS.1** explicitly (not using a given security functional requirement from Part 2 of the Common Criteria) for the following reason: The security functional requirement FAU\_GEN.1 in Part 2 of the CC requires the TOE to generate the audit data and gives details on the content of the audit records (for instance data and time). The possibility to use the functions in order to store security relevant data which are generated outside of the TOE, is not covered by the family FAU\_GEN or by other families in Part 2. Moreover, the TOE cannot add time information to the records, because it has no real time clock. Therefore, the new family FAU\_SAS was defined for this situation.

The justification related to the security objective "Random Numbers (**O.RND**)" is as follows:

**FCS\_RNG.1/PTG.2** requires the TOE to provide random numbers of good quality. To specify the exact metric is left to the individual Security Target for a specific TOE.

Other security functional requirements, which prevent physical manipulation and malfunction of the TOE (see the corresponding objectives listed in the table) support this objective because they prevent attackers from manipulating or otherwise affecting the random number generator.

Random numbers are often used by the Security IC Embedded Software to generate cryptographic keys for internal use. Therefore, the TOE must prevent the unauthorised disclosure of random numbers. Other security functional requirements which prevent inherent leakage attacks, probing and forced leakage attacks ensure the confidentiality of the random numbers provided by the TOE.

Depending on the functionality of specific TOEs the Security IC Embedded Software will have to support the objective by providing runtime-tests of the random number generator. Together, these requirements allow the TOE to provide cryptographically good random numbers and to ensure that no information about the produced random numbers is available to an attacker.

It was chosen to define **FCS\_RNG.1** explicitly, because Part 2 of the Common Criteria do not contain generic security functional requirements for Random Number generation. (Note, that there are security functional requirements in Part 2 of the Common Criteria, which refer to random numbers. However, they define requirements only for the authentication context, which is only one of the possible applications of random numbers.)

#### Package "Authentication of the Security IC"

The justification related to the security objective "Authentication to external entities (**O.Authentication**)" is as follows:

The security objective "Authentication to external entities (O.Authentication) is directly covered by the SFR **FIA\_API.1**.

#### Package 1: Loader dedicated for usage in secured environment only

The security objective "Capability and availability of the Loader (**O.Cap\_Avail\_Loader**) is directly covered by the SFR **FMT\_LIM.1/Loader** and **FMT\_LIM.2/Loader**.

#### Package 2 Lite: Loader dedicated for usage by authorized users only (Part)

The security objective Access control and authenticity for the Loader (**O.Ctrl\_Auth\_Loader**) is covered by the SFR as follows:

- The SFR **FDP\_ACC.1/Loader** defines the subjects, objects and operations of the Loader SFP enforced by the SFR **FDP\_UIT.1** and **FDP\_ACF.1/Loader**.
- The SFR **FDP\_UIT.1** requires the TSF to verify the integrity of the received user data.
- The SFR **FDP\_ACF.1/Loader** requires the TSF to implement access control for the Loader functionality.
- The SFR **FTP\_TRP.1** requires the TSF to establish a communication path with assured identification of its end points and protection of the communication data from modification.

#### Additional security objectives for the TOE (provided by [19] and [20])

The security objective "Protection of the confidentiality of the TSF" (**O.Prot\_TSF\_Confidentiality**) is directly covered by the SFR **FDP\_ACC.1/Loader** and **FDP\_ACF.1/Loader** which requires the TSF to implement access control for the Loader functionality. The user must be successfully authenticated before having access to the TOE.

The justification related to the security objective "Area based Memory Access Control (**O.Mem-Access**)" is as follows:

The security functional requirement "Subset access control (**FDP\_ACC.1**)" with the related Security Function Policy (SFP) "Memory Access Control Policy" exactly require to implement an area based memory access control as demanded by O.Mem-Access. Therefore, FDP\_ACC.1 with its SFP is suitable to meet the security objective.

Nevertheless, the developer of the Smartcard Embedded Software must ensure that the additional functions are used as specified and that the User Data processed by these functions are protected as defined for the application context.

The security functional requirement "Security Attribute based access control (**FDP\_ACF.1**) with the related Security Function Policy (SFP) "Memory Access Control Policy" addresses security attributes usage and characteristics of policies. It describes the rules for the function that implements the Security Function Policy (SFP) as identified in FDP\_ACC.1. Therefore, FDP\_ACF.1 with its SFP is suitable to meet the security objective.

The security functional requirement "Static attribute initialisation (**FMT\_MSA.3**)" requires that the TOE provides default values for security attributes. Since the TOE is a hardware platform these default values are generated by the reset procedure. Therefore FMT\_MSA.3 is suitable to meet the security objective O.Mem-Access.

The security functional requirement "Management of security attributes **(FMT\_MSA.1)**" requires that the ability to change the security attributes is restricted to privileged subject(s). It ensures that the access control required by O.Mem-Access can be realized using the functions provided by the TOE. Therefore FMT\_MSA.1 is suitable to meet the security objective O.Mem-Access.

Finally, the security functional requirement "Specification of Management Functions (**FMT\_SMF.1**)" is used for the specification of the management functions to be provided by the TOE as required by O.Mem\_Access. Therefore, FMT\_SMF.1 is suitable to meet the security objective O.Mem-Access.

#### 6.3.2 <u>Dependencies of security functional requirements</u>

Table 30 below lists the security functional requirements defined in this Security Target, their dependencies and whether they are satisfied by other security requirements defined in this Security Target. The text following the table discusses the remaining cases.

Security	Functional	Dependencies	Fulfilled	by	security
Requirement			requirements	s in this S	Т
FRU_FLT.2		FPT_FLS.1	Yes		
FPT_FLS.1		None	No depender	псу	
FMT_LIM.1		FMT_LIM.2	Yes		
FMT_LIM.2		FMT_LIM.1	Yes		

Security Functional	Dependencies	Fulfilled by security			
Requirement		requirements in this ST			
FAU_SAS.1	None	No dependency			
FPT_PHP.3	None	No dependency			
FDP_ITT.1	[FDP_ACC.1 or FDP_IFC.1]	Yes (FDP_IFC.1)			
FDP_IFC.1	FDP_IFF.1	See discussion below			
FPT_ITT.1	None	No dependency			
FDP_SDC.1	None	No dependency			
FDP_SDI.2/RAM	None	No dependency			
FDP_SDI.2/NVM	None	No dependency			
FDP_SDI.2/Register&Bus	None	No dependency			
FCS_RNG.1/PTG.2	None	No dependency			
FMT_LIM.1/Loader	FMT_LIM.2	Yes (FMT_LIM.2/Loader)			
FMT_LIM.2/Loader	FMT_LIM.1	Yes (FMT_LIM.2/Loader))			
FIA_API.1	None	No dependency			
FDP_UIT.1	[FTP_ITC.1 or FTP_TRP.1]	Yes (FTP_TRP.1)			
	[FDP_ACC.1 or FDP_IFC.1]	Yes (FDP_ACC.1/Loader)			
FDP_ACC.1/Loader	FDP_ACF.1	Yes (FDP_ACF.1/Loader)			
FDP_ACF.1/Loader	FMT_MSA.3	See discussion below			
FTP_TRP.1	None	No dependency			
FDP_ACC.1	FDP_ACF.1	Yes.			
FDP_ACF.1	FDP_ACC.1	Yes.			
	FMT_MSA.3	Yes.			
FMT_MSA.1	[FDP_ACC.1 or FDP_ITC.1]	FDP_ACC.1.			
	FMT_SMR.1	See discussion bellow.			
	FMT_SMF.1	Yes.			
FMT_MSA.3	FMT_MSA.1	Yes.			
	FMT_SMR.1	See discussion bellow.			
FMT_SMF.1	None	No dependency.			

Table 30 : Dependencies of Security Functional Requirements

Part 2 of the Common Criteria defines the dependency of **FDP\_IFC.1** (information flow control policy statement) on FDP\_IFF.1 (Simple security attributes). The specification of FDP\_IFF.1 would not capture the nature of the security functional requirement nor add any detail. As stated in the Data Processing Policy referred to in FDP\_IFC.1 there are no attributes necessary. The security functional requirement for the TOE is sufficiently described using FDP\_ITT.1 and its Data Processing Policy (FDP\_IFC.1).

As Table 30 shows, all other dependencies of functional requirements are fulfilled by security requirements defined in this Security Target.

The discussion in Section 6.3.1 has shown, how the security functional requirements support each other in meeting the security objectives of this Security Target. In particular the security functional requirements providing resistance of the hardware against manipulations (e. g. FPT\_PHP.3) support all other more specific security functional requirements (e. g. FCS\_RNG.1) because they prevent an attacker from disabling or circumventing the latter.

The dependency of **FDP\_ACF.1/Loader** on FMT\_MSA.3 isn't necessary because the security attributes used to enforce the Loader SFP are fixed by the IC manufacturer and no new objects under control of the Loader SFP are created.

The dependency FMT\_SMR.1 introduced by the two components **FMT\_MSA.1** and **FMT\_MSA.3** is considered to be satisfied because the access control specified for the intended TOE is not role-based but enforced for each subject. Therefore, there is no need to identify roles in form of a security functional requirement FMT\_SMR.1.

#### 6.3.3 Rationale for the Assurance Requirements

The assurance level EAL5 and the augmentation with the requirements ALC\_DVS.2, and AVA\_VAN.5 were chosen in order to meet assurance expectations explained in the following paragraphs.

#### EAL5

An assurance level of EAL5 with the augmentations AVA\_VAN.5 and ALC\_DVS.2 are required for this type of TOE since it is intended to defend against sophisticated attacks.

This evaluation assurance package was selected to permit a developer to gain maximum assurance from positive security engineering based on good commercial practices. In order to provide a meaningful level of assurance that the TOE provides an adequate level of defence against such attacks, the evaluators should have access to the low level design and source code.

#### ALC\_DVS.2 Sufficiency of security measures

Development security is concerned with physical, procedural, personnel and other technical measures that may be used in the development environment to protect the TOE.

In the particular case of a Security IC the TOE is developed and produced within a complex and distributed industrial process which must especially be protected. Details about the implementation, (e.g. from design, test and development tools as well as Initialisation Data) may make such attacks easier. Therefore, in the case of a Security IC, maintaining the confidentiality of the design is very important.

This assurance component is a higher hierarchical component to EAL5 (which only requires ALC\_DVS.1). ALC\_DVS.2 has no dependencies.

#### AVA\_VAN.5 Advanced methodical vulnerability analysis

Due to the intended use of the TOE, it must be shown to be highly resistant to penetration attacks. This assurance requirement is achieved by the AVA\_VAN.5 component.

Independent vulnerability analysis is based on highly detailed technical information. The main intent of the evaluator analysis is to determine that the TOE is resistant to penetration attacks performed by an attacker possessing high attack potential.

AVA\_VAN.5 has dependencies to ADV\_ARC.1 "Security architecture description", ADV\_FSP.4 "Complete functional specification", ADV\_IMP.1 "Implementation representation of the TSF", ADV\_TDS.3 "Basic modular design", AGD\_OPE.1 "Operational user guidance", AGD\_PRE.1 "Preparative procedures" and ATE\_DPT.1 "Testing: basic design".

All these dependencies are satisfied by EAL5.

It has to be assumed that attackers with high attack potential try to attack Security ICs like smart cards used for digital signature applications or payment systems. Therefore, specifically AVA\_VAN.5 was chosen in order to assure that even these attackers cannot successfully attack the TOE.

Note that detailed refinements for assurance requirements are given in Section 6.2.1 of PP [6].

#### 6.3.4 Security Requirements are Internally Consistent

The discussion of security functional requirements and assurance components in the preceding sections has shown that consistency are given for both groups of requirements. The arguments given for the fact that the assurance components are adequate for the functionality of the TOE also shows that the security functional requirements and assurance requirements support each other and that there are no inconsistencies between these groups.

The security functional requirements FDP\_SDC.1 and FDP\_SDI.2/RAM, FDP\_SDI.2/NVM and FDP\_SDI.2/Register&Bus address the protection of user data in the specified memory areas against compromise and manipulation. The security functional requirement FPT\_PHP.3 makes it harder to manipulate data. This protects the primary assets identified in Section 3.1 and other security features or functionality which use these data.

Though a manipulation of the TOE (refer to FPT\_PHP.3) is not of great value for an attacker in itself, it can be an important step in order to threaten the primary assets identified in Section 3.1. Therefore, the security functional requirement FPT\_PHP.3 is not only required to meet the security objective O.Phys-Manipulation. Instead it protects other security features or functions of both the TOE and the Security IC Embedded Software from being bypassed, deactivated or changed. In particular this may pertain to the security features or functions being specified using FDP\_ITT.1, FPT\_ITT.1, FPT\_FLS.1, FMT\_LIM.2, FCS\_RNG.1/PTG.2, and those implemented in the Security IC Embedded Software.

A malfunction of TSF (refer to FRU\_FLT.2 and FPT\_FLS.1) can be an important step in order to threaten the primary assets identified in Section 3.1. Therefore, the security functional requirements FRU\_FLT.2 and FPT\_FLS.1 are not only required to meet the security objective O.Malfunction. Instead they protect other security features or functions of both the TOE and the Security IC Embedded Software from being bypassed, deactivated or changed. In particular this pertains to the security features or functions being specified using FDP\_ITT.1, FPT\_ITT.1, FMT\_LIM.1, FMT\_LIM.2, FCS\_RNG.1/PTG.2, and those implemented in the Security IC Embedded Software.

In a forced leakage attack the methods described in "Malfunction due to Environmental Stress" (refer to T.Malfunction) and/or "Physical Manipulation" (refer to T.Phys-Manipulation) are used to cause leakage from signals which normally do not contain significant information about secrets. Therefore, in order to avert the disclosure of primary assets identified in Section 3.1 it is important that the security functional requirements averting leakage (FDP\_ITT.1, FPT\_ITT.1) and those against malfunction (FRU\_FLT.2 and FPT\_FLS.1) and physical manipulation (FPT\_PHP.3) are effective and bind well. The security features and functions against malfunction ensure correct operation of other security functions (refer to above) and help to avert forced leakage themselves in other attack scenarios. The security features and functions against physical manipulation make it harder to manipulate the other security functions (refer to above).

Physical probing (refer to FPT\_PHP.3) shall directly avert the disclosure of primary assets identified in Section 3.1. In addition, physical probing can be an important step in other attack scenarios if the corresponding security features or functions use secret data. For instance the security functional requirement FMT\_LIM.2 may use passwords. Therefore, the security functional requirement FPT\_PHP.3 (against probing) help to protect other security features or functions including those being implemented in the Security IC Embedded Software. Details depend on the implementation.

Leakage (refer to FDP\_ITT.1, FPT\_ITT.1) shall directly avert the disclosure of primary assets identified in Section 3.1. In addition, inherent leakage and forced leakage (refer to above) can be an important step in other attack scenarios if the corresponding security features or functions use secret

data. For instance the security functional requirement FMT\_LIM.2 may use passwords. Therefore, the security functional requirements FDP\_ITT.1 and FPT\_ITT.1 help to protect other security features or functions implemented in the Security IC Embedded Software (FDP\_ITT.1) or provided by the TOE (FPT\_ITT.1). Details depend on the implementation.

The user data of the Composite TOE are treated as required to meet the requirements defined for the specific application context (refer to Treatment of user data of the Composite TOE (A.Resp-Appl)). However, the TOE may implement additional functions. This can be a risk if their interface cannot completely be controlled by the Security IC Embedded Software. Therefore, the security functional requirements FMT\_LIM.1 and FMT\_LIM.2 are very important. They ensure that appropriate control is applied to the interface of these functions (limited availability) and that these functions, if being usable, provide limited capabilities only.

The combination of the security functional requirements FMT\_LIM.1 and FMT\_LIM.2 ensures that (especially after TOE Delivery) these additional functions cannot be abused by an attacker to (i) disclose or manipulate user data of the Composite TOE, (ii) to manipulate (explore, bypass, deactivate or change) security features or services of the TOE or of the Security IC Embedded Software or (iii) to enable other attacks on the assets. Hereby the binding between these two security functional requirements is very important.

The security functional requirement Limited Capabilities (FMT\_LIM.1) must close gaps which could be left by the control being applied to the function's interface (Limited Availability (FMT\_LIM.2)). Note that the security feature or services which limits the availability can be bypassed, deactivated or changed by physical manipulation or a malfunction caused by an attacker. Therefore, if Limited Availability (FMT\_LIM.2) is vulnerable, it is important to limit the capabilities of the functions in order to limit the possible benefit for an attacker.

The security functional requirement Limited Availability (FMT\_LIM.2) must close gaps which could result from the fact that the function's kernel in principle would allow to perform attacks. The TOE must limit the availability of functions which potentially provide the capability to disclose or manipulate user data of the Composite TOE, to manipulate security features or services of the TOE or of the Security IC Embedded Software or to enable other attacks on the assets. Therefore, if an attacker could benefit from using such functions, it is important to limit their availability so that an attacker is not able to use them.

No perfect solution to limit the capabilities (FMT\_LIM.1) is required if the limited availability (FMT\_LIM.2) alone can prevent the abuse of functions. No perfect solution to limit the availability (FMT\_LIM.2) is required if the limited capabilities (FMT\_LIM.1) alone can prevent the abuse of functions. Therefore, it is correct that both requirements are defined in a way that they together provide sufficient security.

It is important to avert malfunctions of TSF and of security functions implemented in the Security IC Embedded Software (refer to above). There are two security functional requirements which ensure that malfunctions cannot be caused by exposing the TOE to environmental stress. First it must be ensured that the TOE operates correctly within some limits (Limited fault tolerance (FRU\_FLT.2)). Second the TOE must prevent its operation outside these limits (Failure with preservation of secure state (FPT\_FLS.1)). Both security functional requirements together prevent malfunctions. The two functional requirements must define the "limits". Otherwise there could be some range of operating conditions which is not covered so that malfunctions may occur. Consequently, the security functional requirements Limited fault tolerance (FRU\_FLT.2) and Failure with preservation of secure state (FPT\_FLS.1) are defined in a way that they together provide sufficient security.

## 7 TOE Summary Specification

#### 7.1 DESCRIPTION OF TSF FEATURES

The product overview is given in section 1.2. In the following the Security Mechanism are described and the relation to the security functional requirements is shown. The TOE is equipped with following Security Features to meet the security functional requirements:

#### 7.1.1 SF\_PMODE: Product Mode

The TSF implements several mode during the life cycle of the product.

• <u>Product mode</u> Mechanism to manage the different step of the product life cycle. At each step, register, data and memories access are limited or not. This allows to restrict access at person using the product in each step from manufacturing step to final user. In addition, it is not possible to come back to test mode after the deployment of the product.

#### 7.1.2 <u>SF\_IDENT: Identification</u>

The TSF implements unique identification of the product.

- <u>Unique Id</u>
   A unique identification of the product is stored in the One-Time-Programmable Memory (part of NVM Flash).
- <u>Authentication</u> Mechanism of identification by authentication of the TOE based on cryptographic authentication. This prevent masquerade and improve the security during transport.

#### 7.1.3 SF\_CONF&INT: Confidentiality & Integrity

The TSF implements protection to keep confidentiality and integrity of data in register, memory and bus such as:

- <u>Bus Encryption</u> Mechanism to mask the data on the bus. This guarantees the confidentiality of these data moving on the bus. This prevents leakage of these data.
- <u>Register Masking</u> Mechanism to add confidentiality on the data in the register. This prevents leakage of these data.
- Memory & bus & register Integrity

Mechanism to add integrity on the memory and integrity from the memory to register. This prevents to modify the value of the data in RAM, in the bus and in the register. This guaranties a correct execution of the data.

• <u>Memories Encryption</u> Mechanism to encrypt memories content. This brings confidentiality of the data stored in memories. This prevents to directly know the value of the data in case of reverse, probing and extraction.

#### 7.1.4 SF\_SCRA: Scrambling

The TSF implements protections against localization of the data in the product such as:

• <u>Address Scrambling</u> Mechanism to scramble the addresses. CPU address is translated in physical address via a translation mechanism. This brings complexity to localize data in the memories.

#### 7.1.5 SF\_EXEC: Correct Execution

The TSF implements protection against the un-correct execution of the code such as:

- <u>Anti Re-routing</u> Mechanism to detect code re-routing. Alarm is sent in case of detection. See SF\_ALARM.
- <u>Illegal opcode</u>
   Mechanism to detect illegal opcode execution. This prevents rerouting of the product. Alarm is sent in case of detection. See SF\_ALARM.
- <u>MPU</u>
   Mechanism to define access permission on different memory areas.
   Each areas can have an attribute read, write, execution. This prevents
   access to illegal memory area during operating condition and protect
   these memory areas.

#### 7.1.6 SF\_EM: Environment Control

The TSF implements protection against tentative of modification of the product and disturbing of environment such as:

- <u>Active Shield:</u> Active mechanism to detect tentative of physical intrusion in the product (FIB...). If tentative of physical manipulation or physical probing are carried out on the product, active shield shall detect that. This prevents to modify the product and reverse it.
- <u>Environment Sensors Monitoring</u> Mechanism to control the correct operating conditions.

If the operating environment is not in the range expected by the chip manufacturer, the appropriate embedded analog sensors shall detect external perturbations and the out of range operating conditions. This prevents to put the circuit in an uncontrolled state.

#### 7.1.7 SF ALARM: Alarm Management

The TSF implements mechanisms to send alarm such as:

• <u>Alarm management</u> Mechanism to configure alarm, either IT or HW reset. Certain Alarms are hardcoded, other can have a chosen behaviour.

#### 7.1.8 SF\_RANDOM: Randomization

The TSF implements mechanisms brought randomization of the execution such as:

<u>Randomized Synchronization</u>
 Mechanism to generate randomization in the synchronization
 of the system. This mechanism makes the execution timing
 unpredictable to add complexity to synchronize attacks and to
 observe side channel leakage.

#### 7.1.9 SF\_RNG: Random Number Generator

The TSF implements mechanisms providing random number such as:

• <u>RNG Generator</u> Mechanism to generate random number. Production of random number is controlled and the quality of the random value is evaluated. Random number (PTRNG) is used for key generation or for security measure. It is compliant AIS31. A second internal DRNG will be used as well.

#### 7.1.10 SF\_DE: Design

The TSF implements mechanism to protect the design of the product such as:

• <u>Layout</u> Mechanism added in the layout. Certain net are not routed in the Top, redundancy is added for certain signal. This adds complexity in the reverse engineering.

#### 7.1.11 <u>SF\_LOAD: Loader</u>

The TSF implements mechanism to load secure code in the product such as:

• <u>Secure Loading</u> Mechanism to allow loading in the product in a secure way and mechanism to block the loading mechanism.

#### 7.1.12 <u>SF\_CRYPTO: Cryptographic Services</u>

The TSF implements cryptographic services in the product such as:

- <u>HW Cryptographic Accelerator</u> The TOE contains a cryptographic accelerator that supports the following cryptographic operations: TDES, AES.
- <u>PKI Engine</u> The TOE contains a PKI engine that supports the following cryptographic operations: RSA, ECDSA, ECDH.

#### 7.1.13 SF\_NORMAL\_EXEC: Control of Operating Conditions

The TSF implements mechanisms to control the correct operating conditions of the product such as:

<u>Control of Operating Conditions</u>: Mechanisms to ensure the correct operating conditions of the product and to prevent any malfunction using the following mechanisms:

- filters on clock and on supply voltage;

- integrity check of sensitive data on boot.

The sensors triggering occurs before the sensors functionality limits.

## 7.2 RATIONALE FOR TSF

The justification and overview of the mapping between security functional requirements (SFR) and the TOE's security functionality (SF) is given in section above.

SFR / SF													ш
			<u>–</u>										SF_NORMAL_EXE C
	ш	۱.	SF_CONF&INT				Σ	MO				10	1AL_
	SF_PMODE	SF_IDENT	NF	SF_SCRA	EXEC	~	SF_ALARM	SF_RANDOM	ŋ		SF_LOAD	SF_CRYPTO	DRN
	đ		Ŭ	S	Ê	SF_EM	AL	R I	SF_RNG	SF_DE		5 U	Ž
	R	R	R	R	SF	R	R	R	SF	R	R	R	
FRU_FLT.2					Х								Х
FPT_FLS.1					Х	Х	Х						Х
FMT_LIM.1	Х												
FMT_LIM.2	Х												
FAU_SAS.1	Х	Х											
FPT_PHP.3			Х	Х		Х				Х			
FDP_ITT.1			Х	Х						Х			
FDP_IFC.1			Х	Х	Х			Х					
FPT_ITT.1			Х	Х						Х			
FDP_SDC.1	Х		Х	Х	Х	Х							
FDP_SDI.2/RAM			Х				Х						
FDP_SDI.2/NVM			Х				Х						
FDP_SDI.2/Register&Bus			Х				Х						
FCS_RNG.1/PTG.2									Х				
FMT_LIM.1/Loader											Х		
FMT_LIM.2/Loader											Х		
FIA_API.1		Х											
FDP_UIT.1											Х		
FDP_ACC.1/Loader		Х									Х		
FDP_ACF.1/Loader		Х									Х		
FTP_TRP.1											Х		
FDP_ACC.1	Х				Х								
FDP_ACF.1	Х				Х			I	I				
FMT_MSA.1					Х			I	I				
FMT_MSA.3					Х								
FMT_SMF.1					Х								

Table 31: Mapping SFR & SF

## 8 Glossary

Application Data	All data managed by the Security IC Embedded Software in the application context. Application data comprise all data in the final Security IC.
Authentication reference data	Data used to verify the claimed identity in an authentication procedure.
Authentication verification data	Data used to prove the claimed identity in an authentication procedure.
Composite Product Integrator	Role installing or finalising the IC Embedded Software and the applications on platform transforming the TOE into the unpersonalised Composite Product after TOE delivery.
	The TOE Manufacturer may implement IC Embedded Software delivered by the Security IC Embedded Software Developer before TOE delivery (e.g. if the IC Embedded Software is implemented in ROM or is stored in the non- volatile memory as service provided by the IC Manufacturer or IC Packaging Manufacturer).
Composite Product Manufacturer	The Composite Product Manufacturer has the following roles (i) the Security IC Embedded Software Developer (Phase 1), (ii) the Composite Product Integrator (Phase 5) and (iii) the Personaliser (Phase 6). If the TOE is delivered after Phase 3 in form of wafers or sawn wafers (dice) he has the role of the IC Packaging Manufacturer (Phase 4) in addition. The customer of the TOE Manufacturer who receives the TOE during TOE Delivery. The Composite Product Manufacturer includes the Security IC Embedded Software developer and all roles after TOE Delivery up to Phase 6 (refer to Figure 2 on page _11 and Section _7.1.1 of the PP).
End-consumer	User of the Composite Product in Phase 7.
IC Dedicated Software	IC proprietary software embedded in a Security IC (also known as IC firmware) and developed by the IC Developer. Such software is required for testing purpose (IC Dedicated Test Software) but may provide additional services to facilitate usage of the hardware and/or to provide additional services (IC Dedicated Support Soft-ware).
IC Dedicated Test Software	That part of the IC Dedicated Software (refer to above) which is used to test the TOE before TOE Delivery but which does not provide any functionality thereafter.
IC Dedicated Support Software	That part of the IC Dedicated Software (refer to above) which provides functions after TOE Delivery. The usage of parts of the IC Dedicated Software might be restricted to certain phases.

Initialisation Data	Initialisation Data defined by the TOE Manufacturer to identify the TOE and to keep track of the Security IC's production and further life-cycle phases are considered as belonging to the TSF data. These data are for instance used for traceability and for TOE identification (identification data). If "Package Authentication of the Security IC" is used the Initialisation data contain the confidential authentication verification data of the IC. If the "Package 2: Loader dedicated for usage by authorized users only" may contain the authentication verification data or key material for the trusted channel between the TOE and the authorized users using the Loader.
Integrated Circuit (IC)	Electronic component(s) designed to perform processing and/or memory functions.
Pre-personalisation Data	Any data supplied by the Card Manufacturer that is injected into the non-volatile memory by the Integrated Circuits manufacturer (Phase 3). These data are for instance used for traceability and/or to secure shipment between phases. If "Package 2: Loader dedicated for usage by authorized users only" is used the Pre-personalisation Data may contain the authentication reference data or key material for the trusted channel between the TOE and the authorized users using the Loader.
Security IC	(as used in this Security Target) Composition of the TOE, the Security IC Embedded Software, user data of the Composite TOE and the package (the Security IC carrier).
Security IC Embedded Software	Software embedded in a Security IC and normally not being developed by the IC Designer. The Security IC Embedded Software is designed in Phase 1 and embedded into the Security IC in Phase 3 or in later phases of the Security IC product life-cycle.
	Some part of that software may actually implement a Security IC application others may provide standard services. Nevertheless, this distinction doesn't matter here so that the Security IC Embedded Software can be considered as being application dependent whereas the IC Dedicated Software is definitely not.
Security IC Product	Composite product which includes the Security Integrated Circuit (i.e. the TOE) and the Embedded Software and is evaluated as composite target of evaluation in the sense of the Supporting Document
Secured Environment	Operational environment maintains the confidentiality and integrity of the TOE as addressed by OE.Process-Sec-IC and the confidentiality and integrity of the IC Embedded Software, TSF data or user data associated with the smartcard product by security procedures of the smartcard product manufacturer, personaliser and other actors before delivery to the smartcard end-user depending on the smartcard life-cycle.

Test Features	All features and functions (implemented by the IC Dedicated Test Software and/or hardware) which are designed to be used before TOE Delivery only and delivered as part of the TOE.
TOE Delivery	The period when the TOE is delivered which is (refer to Figure 2 on page _11) either (i) after Phase 3 (or before Phase 4) if the TOE is delivered in form of wafers or sawn wafers (dice) or (ii) after Phase 4 (or before Phase 5) if the TOE is delivered in form of packaged products.
TOE Manufacturer	The TOE Manufacturer must ensure that all requirements for the TOE (as defined in Section _1.2.2) and its development and production environment are fulfilled (refer to Figure 2 on page _11).
	The TOE Manufacturer has the following roles: (i) IC Developer (Phase 2) and (ii) IC Manufacturer (Phase 3). If the TOE is delivered after Phase 4 in form of packaged products, he has the role of the (iii) IC Packaging Manufacturer (Phase 4) in addition.
TSF data	Data for the operation of the TOE upon which the enforcement of the SFR relies. They are created by and for the TOE, that might affect the operation of the TOE. This includes information about the TOE's configuration, if any is coded in non-volatile non-programmable memories (ROM), in non- volatile programmable memories (for instance EEPROM or flash memory), in specific circuitry or a combination thereof.
User data of the Composite TOE	All data managed by the Smartcard Embedded Software in the application context.
User data of the TOE	Data for the user of the TOE, that does not affect the operation of the TSF. From the point of view of TOE defined in this ST the user data comprises the Security IC Embedded Software and the user data of the Composite TOE.

#### END OF DOCUMENT