

# SECURITY TARGET LITE FOR IDEAL PASS V2.0.1 BAC APPLICATION

Reference: 2016\_2000023039



Security target Lite for Ref.: 2016\_2000023039
IDealPass v2.0.1 BAC Application Page: 2/102

Date	Version	Revision
01/12/2016	1.0	Document creation



Ref.: 2016\_2000023039

Page: **3/102** 

# **Table of contents**

4 4	C-		^
1.1		URITY TARGET LITE AND TOE REFERENCE	
1.2		IERAL OVERVIEW OF THE TARGET OF EVALUATION (TOE)	
1.2		TOE type	8
1.2		Usage and major security features of the TOE	
1.2	_	TOE Boundary	
1.2	.4	Product architecture	
1.2		TOE life cycle	
2.1	Con	IFORMANCE WITH THE COMMON CRITERIA	17
2.2	Con	IFORMANCE WITH AN ASSURANCE PACKAGE	17
2.3	Con	IFORMANCE WITH A PROTECTION PROFILE	17
2.3		Protection Profile reference	
2.3	.2	Protection Profile Claims rationale	
2.4		IFORMANCE WITH THE CC SUPPORTING DOCUMENTS	
2.4		Application of Attack Potential to Smartcards	
2.4		Composite product evaluation for Smartcards and similar devices	
3.1		ETS	
3.2		rs / Subjects	
3.3		EATS	
3.4		GANISATIONAL SECURITY POLICIES	
3.5		UMPTIONS	
		URITY OBJECTIVES FOR THE TOE	
4.1			
4.2		URITY OBJECTIVES FOR THE OPERATIONAL ENVIRONMENT	
4.3		URITY OBJECTIVES RATIONALE	
4.3		Threats	
4.3		Organisational Security Policies	
4.3		Assumptions	
4.3		SPD and Security Objectives	
5.1		INITION OF THE FAMILY FAU_SAS	
5.2		INITION OF THE FAMILY FCS_RND	
5.3		INITION OF THE FAMILY FMT_LIM	
5.4		INITION OF THE FAMILY FPT_EMS	
5.5		INITION OF THE FAMILY FIA_API	
6.1	SEC	URITY FUNCTIONAL REQUIREMENTS	45
6.2	SEC	URITY ASSURANCE REQUIREMENTS	57
6.3	SEC	URITY REQUIREMENTS RATIONALE	57
6.3		Objectives	
6.3		Rationale tables of Security Objectives and SFRs	61
6.3		Dependencies	
6.3		Rationale for the Security Assurance Requirements	
7.1		E SUMMARY SPECIFICATION	
7.1		Chip security functionalities	
7.1		Low level security functionalities	
7.1		Operating system security functionalities	
7.1. 7.1.		Application security functionalities	
7.1		Application security runctionalities	
7.2		SFRs and TSS - Rationale	/5
7.2		Association tables of SFRs and TSS	
8.1		ARATION OF THE PLATFORM-TSF	
8.2		TEMENT OF COMPATIBILITY FOR THE SECURITY ASSURANCE REQUIREMENTS	
8.3		TEMENT OF COMPATIBILITY FOR THE SECURITY ENVIRONMENT AND THE OBJECTIVES	
<i>8.3</i> .		Objectives	
8.3		Threats	
8.3	.3	Organisational security policies	86



<b>Security target</b>	Lite for
IDealPass v2.0.	1 BAC Application

Ref.: 2016\_2000023039

Page: **4/102** 

8.3.	4 Assumptions	86
	ACRONYMS	
	CONVENTIONS USED.	
	DEFINITIONS	
	REFERENCE DOCUMENTS	
	APPLICABLE DOCUMENTS	



Security target Lite for Ref.: 2016\_2000023039
IDealPass v2.0.1 BAC Application Page: 5/102

# **Table of figures**

Figure 1:	Architecture of the IDeal Pass V2.0.1	12
Figure 2:	TOE life cycle	13



Ref.: 2016\_2000023039

Page: **6/102** 

# **Table of tables**

Table 1 - Threats and Security Objectives - Coverage	35
Table 2 - Security Objectives and Threats - Coverage	
Table 3 - OSPs and Security Objectives - Coverage	
Table 4 - Security Objectives and OSPs - Coverage	
Table 5 - Assumptions and Security Objectives for the Operational Environment -	
Coverage	37
Table 6 - Security Objectives for the Operational Environment and Assumptions -	
Coverage	38
Table 7 - Security Objectives and SFRs - Coverage	61
Table 8 - SFRs and Security Objectives	63
Table 9 - SFRs dependencies	66
Table 10 - SARs dependencies	69
Table 11 - SFRs and TSS - Coverage	



Ref.: 2016\_2000023039

Page: **7/102** 



Ref.: 2016\_2000023039

Page: **8/102** 

# 1 Introduction

# 1.1 Security Target Lite and TOE reference

ST Lite reference:

Title: Security Target Lite for IDeal PASS V2.0.1 BAC application

Version : 1.0

Security target Lite identifier: 2016\_2000023039

**TOE** reference :

Chip identifier: Infineon M7892 B11 with optional RSA2048/4096 v1.02.013,

EC v1.02.013, SHA-2 v1.01 and Toolbox v1.02.013 libraries

and with specific IC dedicated software (firmware)

Masked chip reference :  $IDealPass\_v2.0.1N\_M7892\_1\_0\_0$ 

Crypto library Toolbox v1.02.013

Chip Component Assurance EAL6+, augmented with ALC\_FLR.1

Level

TOE Identifier IDEALPASSV201SAC/EAC NTePASSPORT/1.0.0

Administration guidance: 2016\_2000017817 - Preparative Procedures

User guidance : 2016\_2000017816 - Operational User Guidance

**CC** compliance :

Version: 3.1

Assurance level: EAL 4 augmented with ALC\_DVS.2 ADV\_FSP.5, ADV\_INT.2,

ADV TDS.4, ALC CMS.5, ALC DVS.2, ALC TAT.2, ATE DPT.3

Chip and cryptolibrary certificate: M7892: BSI-DSZ-CC-0782-V2-2015

reference

Protection Profile BSI-CC-PP-0055, Version 1.10 [R5]

# 1.2 General overview of the Target of Evaluation (TOE)

### 1.2.1 TOE type

The *Target of Evaluation* (TOE) is a contact/contactless chip programmed according to the *Logical Data Structure* (LDS) [R9] (i.e. the MRTD's chip) and providing the advanced security methods Basic Access Control (BAC) as defined in the Technical reports of "ICAO Doc 9303" [R9]. The MRTD's chip allows the authenticity of the *travel document* and the identity of its holder to be checked during a border control, with the support of an inspection system.

The MRTD's chips are intended to be inserted into the cover page of traditional passport booklets. They can be integrated into modules, inlay or datapage. The final product can be a passport, a plastic card etc...



Security target Lite for	Ref.: 2016_2000023039
IDealPass v2.0.1 BAC Application	Page: <b>9/102</b>

The Chip Authentication prevents data traces described in [R9] informative appendix 7, A7.3.3. The Chip Authentication is provided by the following steps:

- the inspection system communicates by means of secure messaging established by Basic Access Control,
- the inspection system reads and verifies by means of the Passive Authentication the authenticity of the MRTD's Chip Authentication Public Key using the Document Security Object,
- the inspection system generates an ephemeral key pair, (iv) the TOE and the inspection system agree on two session keys for secure messaging in ENC\_MAC mode according to the Diffie-Hellman Primitive and
- the inspection system verifies by means of received message authentication codes whether the MRTD's chip was able or not to run this protocol properly (i.e. the TOE proves to be in possession of the Chip Authentication Private Key corresponding to the Chip Authentication Public Key used for derivation of the session keys).

The Chip Authentication requires collaboration of the TOE and the TOE environment.

### 1.2.2 Usage and major security features of the TOE

A State or Organization issues MRTDs to be used by the holder for international travel. The traveler presents a MRTD to the inspection system to prove his or her identity. The MRTD in context of this protection profile contains (i) visual (eye readable) biographical data and portrait of the holder, (ii) a separate data summary (MRZ data) for visual and machine reading using OCR methods in the Machine readable zone (MRZ) and (iii) data elements on the MRTD's chip according to LDS for contactless machine reading. The authentication of the traveler is based on (i) the possession of a valid MRTD personalized for a holder with the claimed identity as given on the biographical data page and (ii) optional biometrics using the reference data stored in the TOE description MRTD.

The issuing State or Organization ensures the authenticity of the data of genuine MRTD's. The receiving State trusts a genuine MRTD of an issuing State or Organization.

For this Security Target the MRTD is viewed as unit of

- (a) the physical MRTD as travel document in form of paper, plastic and chip. It presents visual readable data including (but not limited to) personal data of the MRTD holder
  - (1) the biographical data on the biographical data page of the passport book,
  - (2) the printed data in the Machine-Readable Zone (MRZ) and
  - (3) the printed portrait.



Ref.: 2016\_2000023039

Page: 10/102

(b) the logical MRTD as data of the MRTD holder stored according to the Logical Data Structure [6] as specified by ICAO on the contactless integrated circuit. It presents contactless readable data including (but not limited to) personal data of the MRTD holder

- (1) the digital Machine Readable Zone Data (digital MRZ data, EF.DG1),
- (2) the digitized portraits (EF.DG2),
- (3) the optional biometric reference data of finger(s) (EF.DG3) or iris image(s) (EF.DG4) or both
- (4) the other data according to LDS (EF.DG5 to EF.DG16) and
- (5) the Document security object.

The issuing State or Organization implements security features of the MRTD to maintain the authenticity and integrity of the MRTD and their data. The MRTD as the passport book and the MRTD's chip is uniquely identified by the Document Number.

The physical MRTD is protected by physical security measures (e.g. watermark on paper, security printing), logical (e.g. authentication keys of the MRTD's chip) and organizational security measures (e.g. control of materials, personalization procedures) [6]. These security measures include the binding of the MRTD's chip to the passport book.

The logical MRTD is protected in authenticity and integrity by a digital signature created by the document signer acting for the issuing State or Organization and the security features of the MRTD's chip.

The ICAO defines the baseline security methods Passive Authentication and the optional advanced security methods Basic Access Control to the logical MRTD, Active Authentication of the MRTD's chip, Extended Access Control to and the Data Encryption of additional sensitive biometrics as optional security measure in the 'ICAO Doc 9303' [6]. The Passive Authentication Mechanism and the Data Encryption are performed completely and independently on the TOE by the TOE environment.

This Security Target addresses the protection of the logical MRTD (i) in integrity by writeonly-once access control and by physical means, and (ii) in confidentiality by the Basic Access Control Mechanism. This Security Target addresses the Active Authentication.

The Basic Access Control is a security feature which is mandatory supported by the TOE. The inspection system (i) reads optically the MRTD, (ii) authenticates itself as inspection system by means of Document Basic Access Keys. After successful authentication of the inspection system the MRTD's chip provides read access to the logical MRTD by means of private communication(secure messaging) with this inspection system [R9], normative appendix 5.



Security target Lite for	Ref.: 2016_2000023039
IDealPass v2.0.1 BAC Application	Page: <b>11/102</b>

### 1.2.3 TOE Boundary

The Target Of Evaluation (TOE) is the contact/contactless integrated circuit chip of machine readable travel documents (MRTD's chip) programmed according to the Logical Data Structure (LDS) [R9] and providing Basic Access Control according to the ICAO Doc 9303 [R9].

Only the BAC feature is covered by this ST. The EAC feature is covered by another ST.

The TOE boundary encompasses:

- The ICAO application
- The Active Authentication mechanism according to the ICAO document [R9]
- The Operating System
- The Infineon embedded crypto library: Toolbox v1.02.013
- The Infineon chip: Infineon M7892 B11 with optional RSA2048/4096 v1.02.013, EC v1.02.013,
   SHA-2 v1.01 and Toolbox v1.02.013 libraries and with specific IC dedicated software (firmware)

The TOE does not allow any additional applets loading during its operational use.

#### 1.2.4 Product architecture

The Product is embedding two applications:

- NSD (Native Security Domain) Application insures card security during application personalization. This application is not accessible once in Operational Use phase and is not in the scope of the TOE.
- The ICAO application, which is compliant with [R9]. The ICAO application may be instantiated several times.

The product does not allow any additional applets loading during its operational use.



Security target Lite for Ref.: 2016\_2000023039
IDealPass v2.0.1 BAC Application Page: 12/102

The architecture of the IDeal Pass V2.0.1 is given in Figure 1.

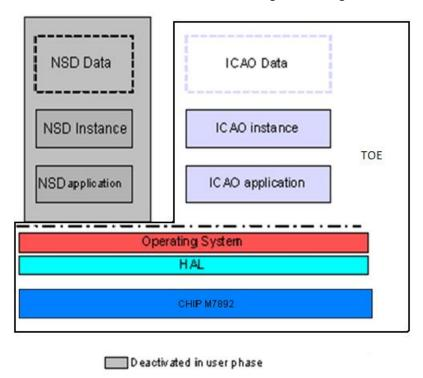


Figure 1: Architecture of the IDeal Pass V2.0.1



Security target Lite for	Ref.: 2016_2000023039
IDealPass v2.0.1 BAC Application	Page: <b>13/102</b>

# 1.2.5 TOE life cycle

The product's life cycle is organised as follows:

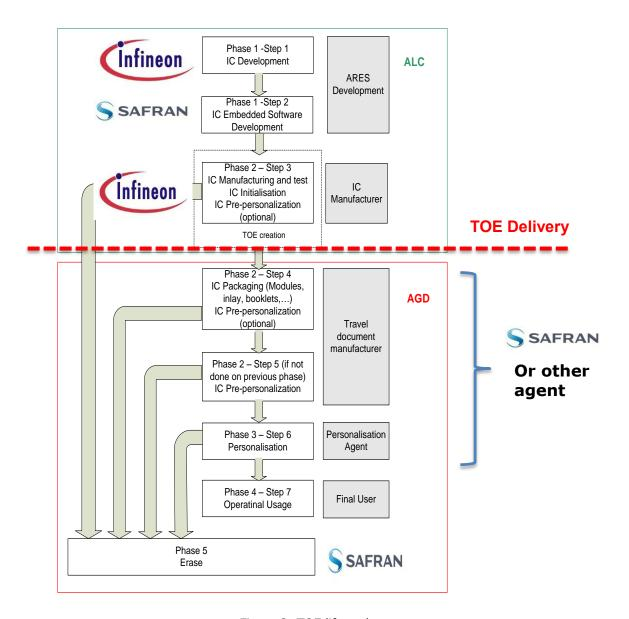


Figure 2: TOE life cycle

The table below presents the TOE role:

Roles	Actors
IC Developer	Infineon
IC Manufacturer	Infineon
TOE Developer	Safran Identity & Security (OSNY-France – Development)
	Safran Identity & Security (NOIDA-India – Qualification/Testing only)



Security target Lite for	Ref.: 2016_2000023039
IDealPass v2.0.1 BAC Application	Page: <b>14/102</b>

Roles	Actors	
Travel Document Manufacturer	Safran Identity & Security	
	Or another agent	
Personalization Agent Safran Identity & Security		
	Or another agent	

The table below presents the Actors following TOE life cycle steps in accordance with the standard smart card life cyce and the Protection Profile lifecycle phases, the TOE delivery point and the coverage:

Step/Phase	Actors	Sites	Covered by
Phase 1-Step 1	Infineon	Dresden	ALC (IC certification)
Phase 1-Step 2	Safran Identity &	Osny (development) and	ALC R&D site
	Security	Noida (Qualification/Testing)	ALC Qualification site
Phase 2-Step 3	Infineon	Dresden	ALC (IC certification)
TOE Delivery			
Phase 2-Step 4	Travel Document		AGD_PRE
	Manufacturer		
Phase 2-Step 5	Travel Document		AGD_PRE
	Manufacturer		
Phase 3-Step 6	Personalizer		AGD_PRE
Phase 4-Step 7	End User		AGD_OPE

The TOE life cycle is described in the following table:



Ref.: 2016\_2000023039 Page: **15/102** 

Phase number	Phase name	Description / Authority
1	Development	(Step1) The TOE is developed in phase 1. The IC developer develops the integrated circuit, the IC Dedicated Software and the guidance documentation associated with these TOE components.  (Step2) The software developer uses the guidance documentation for the integrated circuit and the guidance documentation for relevant parts of the IC Dedicated Software and develops the IC Embedded Software (operating system), the MRTD application and the guidance documentation associated with these TOE components.  The Safran Identity & Security ePassport code is securely delivered directly from the software developer (Safran Identity & Security) to the IC manufacturer (Infineon).
2	Manufacturing	(Step3) In a first step the TOE integrated circuit is produced containing the MRTD's chip Dedicated Software and the parts of the MRTD's chip Embedded Software. The IC manufacturer writes the IC Identification Data onto the chip to control the IC as MRTD material during the IC manufacturing and the delivery process to the MRTD manufacturer.  The ePassport application code will be integrated in the FLASH memory by the IC manufacturer.  (Step 4) is performed by the Personalization Agent and includes but is not limited to the creation of  (i) the digital MRZ data (EF.DG1),  (ii) the digitized portrait (EF.DG2),  (iii) the Document security object.  The signing of the Document security object by the Document Signer [R9] finalizes the personalization of the genuine MRTD for the MRTD holder. The personalized MRTD (together with appropriate guidance for TOE use if necessary) is handed over to the MRTD holder for operational use.  This Security Target distinguishes between the Personalization Agent as entity known to the TOE and the Document Signer as entity in the TOE IT environment signing the Document security object as described in [R9]. This approach allows but does not enforce the separation of these roles.
3	Personalization agent	(Step6) The personalization of the MRTD includes  (i) the survey of the MRTD holder's biographical data,  (ii) the enrolment of the MRTD holder biometric reference data (i.e. the digitized portraits and the optional biometric reference data),  (iii) the printing of the visual readable data onto the physical MRTD,  (iv) (iv) the writing of the TOE User Data and TSF Data into the logical MRTD and  (v) configuration of the TSF if necessary.
4	Operational Use	(Step 7) The TOE is used as MRTD's chip by the traveller and the inspection systems in the "Operational Use" phase. The user data can be read according to the security policy of the Issuing State or Organization and can be used according to the security policy of the Issuing State but they can never be modified.



Security target Lite for Ref.: 2016\_2000023039
IDealPass v2.0.1 BAC Application Page: 16/102

Phase number	Phase name	Description / Authority
5	Erase	The erase function is included into the TOE. The access to this function is granted only and only if Mutal Authentication with Key set n°1 is successful. After the erase all TOE data (Sensitive and non sensitive) are Erased. Infineon Bootloader will be re-activated. The erase function is not accessible after Phase 3 (Operational Usage)



Security target Lite for Ref.: 2016\_2000023039
IDealPass v2.0.1 BAC Application Page: 17/102

### 2 Conformance claims

#### 2.1 Conformance with the Common Criteria

This Security Target claims conformance to:

- Part 1 of the Common Criteria, Version 3.1, Release 4 (see [R1])
- Part 2 of the Common Criteria, Version 3.1, Release 4 (see [R2]),
- Part 3 of the Common Criteria, Version 3.1, Release 4 (see [R3]),

#### as follows

- Part 2 extended,
- Part 3 conformant.

# 2.2 Conformance with an assurance package

The level of assurance targeted by this Security Target is EAL4, augmented by the following component defined in CC part 3 [R3]:

- ADV\_FSP.5,
- ADV\_INT.2,
- ADV\_TDS.4,
- ALC\_CMS.5,
- ALC\_DVS.2,
- ALC\_TAT.2,
- ATE DPT.3

# 2.3 Conformance with a protection profile

#### 2.3.1 Protection Profile reference

This Security Target claims strict conformance to the Protection Profile MRTD BAC [R5].

#### 2.3.2 Protection Profile Claims rationale

The TOE type defined in this security target is the same than the one defined in the PP MRTD BAC [R5]: an contact/contactless chip with embedded software, and the MRTD application conformant to ICAO [R9].

The security problem definition, the security objectives, and the security requirements of this ST contain those of the claimed PP MRTD BAC [R5].



Security target Lite for	Ref.: 2016_2000023039
IDealPass v2.0.1 BAC Application	Page: <b>18/102</b>

The following elements have been added for the optional Active Authentication mechanism according to [R9]:

- Objectives for the TOE:
  - OT.Chip\_Auth\_Proof
- SFRs:
  - FCS COP.1/AA SIGN
  - FIA\_API.1/AAP

There are additional SAR augmentations performed in this security target comparing to the PP [R5]. These augmentations are described in the chapter 2.2 .All PP requirements have been shown to be satisfied in the extended set of requirements whose completeness, consistency and soundness has been argued in the rationale sections of the present document.

# 2.4 Conformance with the CC supporting documents

This security target address a smartcard TOE and therefore, the associated evaluation shall be performed in compliance with all CC mandatory supporting documents related to smartcard evaluations:

# 2.4.1 Application of Attack Potential to Smartcards

This document [R11] shall be used instead of the CEM [R4] when calculating the attack potential of the successful attack performed during AVA\_VAN analysis. This document impacts only the vulnerability analysis performed by the ITSEF, and is not detailed here.

# 2.4.2 Composite product evaluation for Smartcards and similar devices

This document [R12] shall be used in addition to the CC part 3 [R3] and to the CEM [R4]. This document specifies the additional information to be provided by a developer, and the additional checks to be performed by the ITSEF when performing a "composite evaluation". This is the case for the current TOE as the underlying IC M7892 B11 is already evaluated and certified under the reference BSI-DSZ-CC-0782-V2-2015. Therefore, the following additional assurance requirements apply for this TOE:

- ASE\_COMP.1 for the security target;
- ALC COMP.1 for the life cycle support;
- ADV\_COMP.1 for the development activity;
- ATE\_COMP.1 for the tests activity;
- AVA\_COMP.1 for the vulnerability assessment.



Security target Lite for Ref.: 2016\_2000023039
IDealPass v2.0.1 BAC Application Page: 19/102

The "Statement of compatibility" required by ASE\_COMP additional requirements can be found in this security target, chapter 8.



Security target Lite for	Ref.: 2016_2000023039
IDealPass v2.0.1 BAC Application	Page: <b>20/102</b>

# 3 Security problem definition

### 3.1 Assets

The logical MRTD data consists of the EF.COM, EF.DG1 to EF.DG16 (with different security needs) and the Document Security Object EF.SOD according to LDS [R9]. These data are user data of the TOE. The EF.COM lists the existing elementary files (EF) with the user data. The EF.DG1 to EF.DG13 and EF.DG 16 contain personal data of the MRTD holder. The Chip Authentication Public Key (EF.DG 14) is used by the inspection system for the Chip Authentication. The EF.SOD is used by the inspection system for Passive Authentication of the logical MRTD.

Due to interoperability reasons as the "ICAO Doc 9303" [R9] the TOE described in this security target specifies only the BAC mechanisms with resistance against enhanced basic attack potential granting access to

Logical MRTD standard User Data (i.e. Personal Data) of the MRTD holder (EF.DG1, EF.DG2, EF.DG5 to EF.DG13, EF.DG16),

Chip Authentication Public Key in EF.DG14,

Active Authentication Public Key in EF.DG15,

Document Security Object (SOD) in EF.SOD,

Common data in EF.COM. The TOE prevents read access to sensitive User Data

Sensitive biometric reference data (EF.DG3, EF.DG4).

#### Authenticity of the MRTD's chip

The authenticity of the MRTD's chip personalized by the issuing State or Organization for the MRTD holder is used by the traveler to prove his possession of a genuine MRTD.

# 3.2 Users / Subjects

The following individuals and IT systems have access to the TOE:

#### Manufacturer

"Manufacturer" is the generic term for the IC Manufacturer producing the integrated circuit as well as for the MRTD Manufacturer completing the IC to the MRTD's chip. The Manufacturer is the default user of the TOE during the Phase 2 Manufacturing (step 3 to step 5). In this Security Target, the TOE does not distinguish between the users "IC Manufacturer" and the "MRTD Manufacturer" using this role Manufacturer.

#### **Personalization Agent**

The agent is acting on behalf of the issuing State or Organization to personalize the MRTD for the holder by:

establishing the identity of the holder for the biographic data in the MRTD,



Security target Lite for	Ref.: 2016_2000023039
IDealPass v2.0.1 BAC Application	Page: <b>21/102</b>

enrolling the biometric reference data of the MRTD holder i.e. the portrait, the encoded finger image(s) and/or the encoded iris image(s),

writing these data on the physical and logical MRTD for the holder as defined for global, international and national interoperability,

writing the initial TSF data and

signing the Document Security Object defined in [R9].

#### **Terminal**

A terminal is any technical system communicating with the TOE through its contactless interface.

#### Inspection system (IS)

A technical system used by the border control officer of the receiving State: examining an MRTD presented by the traveler and verifying its authenticity, verifying the traveler as the MRTD holder.

#### The Basic Inspection System (BIS):

contains a terminal for the contactless communication with the MRTD's chip, implements the terminals part of the Basic Access Control Mechanism,

gets the authorization to read the logical MRTD under the Basic Access Control by optically reading the MRTD or other parts of the passport book providing this information.

The **General Inspection System** (GIS) is a Basic Inspection System which implements additionally the Chip Authentication Mechanism.

The **Extended Inspection System** (EIS) in addition to the General Inspection System:

implements the Terminal Authentication Protocol,

is authorized by the issuing State or Organization through the Document Verifier of the receiving State to read the sensitive biometric reference data. The security attributes of the EIS are defined by the Inspection System Certificates

#### Application note:

This security target does not distinguish between the BIS, GIS and EIS because the Chip Authentication Mechanism and the Extended Access Control is outside the scope.

#### **MRTD Holder**

The rightful holder of the MRTD for whom the issuing State or Organization personalized the MRTD.

#### **Traveler**

Person presenting the MRTD to the inspection system and claiming the identity of the MRTD holder.

#### **Attacker**

A threat agent trying:



Security target Lite for	Ref.: 2016_2000023039
IDealPass v2.0.1 BAC Application	Page: <b>22/102</b>

to identify and to trace the movement of the MRTD's chip remotely (i.e. without knowing or optically reading the printed MRZ data),

to read or to manipulate the logical MRTD without authorization, or

to forge a genuine MRTD.

#### Application note:

An impostor is attacking the inspection system as TOE IT environment independent on using a genuine, counterfeit or forged MRTD. Therefore the impostor may use results of successful attacks against the TOE but the attack itself is not relevant for the TOE.

#### 3.3 Threats

#### T.Chip\_ID

An attacker trying to trace the movement of the MRTD by identifying remotely the MRTD's chip by establishing or listening to communications through the contactless communication interface. The attacker cannot read and does not know the MRZ data printed on the MRTD data page in advance. The targetted asset is the Anonymity of user.

#### **T.Skimming**

An attacker imitates the inspection system to read the logical MRTD or parts of it via the contactless communication channel of the TOE. The attacker cannot read and does not know the MRZ data printed on the MRTD data page in advance. The targetted asset is the confidentiality of logical MRTD data.

#### T. Eavesdropping

An attacker is listening to the communication between the MRTD's chip and an inspection system to gain the logical MRTD or parts of it. The inspection system uses the MRZ data printed on the MRTD data page but the attacker does not know these data in advance.

Note in case of T.Skimming the attacker is establishing a communication with the MRTD's chip not knowing the MRZ data printed on the MRTD data page and without a help of the inspection system which knows these data. In case of T.Eavesdropping the attacker uses the communication of the inspection system.

The targetted asset is confidentiality of logical MRTD data.

### **T.Forgery**

An attacker alters fraudulently the complete stored logical MRTD or any part of it including its security related data in order to deceive on an inspection system by means of the changed MRTD holder's identity or biometric reference data.

This threat comprises several attack scenarios of MRTD forgery. The attacker may alter the biographical data on the biographical data page of the passport book, in the printed MRZ and in the digital MRZ to claim another identity of the traveler. The attacker may alter the printed portrait and the digitized portrait to overcome the visual inspection of the inspection officer and the automated biometric authentication mechanism by face recognition. The attacker may alter



Security target Lite for	Ref.: 2016_2000023039
IDealPass v2.0.1 BAC Application	Page: <b>23/102</b>

the biometric reference data to defeat automated biometric authentication mechanism of the inspection system. The attacker may combine data groups of different logical MRTDs to create a new forged MRTD, e.g. the attacker writes the digitized portrait and optional biometric reference finger data read from the logical MRTD of a traveler into another MRTD's chip leaving their digital MRZ unchanged to claim the identity of the holder this MRTD. The attacker may also copy the complete unchanged logical MRTD to another contactless chip.

The targetted asset is the authenticity of logical MRTD data.

#### T.Abuse-Func

An attacker may use functions of the TOE which shall not be used in "TOE operational Use" phase in order

to manipulate User Data,

to manipulate (explore, bypass, deactivate or change) security features or functions of the TOE or

to disclose or to manipulate TSF Data.

This threat addresses the misuse of the functions for the initialization and the personalization in the operational state after delivery to MRTD holder.

The targetted asset is confidentiality and authenticity of logical MRTD and TSF data, correctness of TSF.

### T.Information\_Leakage

An attacker may exploit information which is leaked from the TOE during its usage in order to disclose confidential TSF data. The information leakage may be inherent in the normal operation or caused by the attacker.

Leakage may occur through emanations, variations in power consumption, I/O characteristics, clock frequency, or by changes in processing time requirements. This leakage may be interpreted as a covert channel transmission but is more closely related to measurement of operating parameters which may be derived either from measurements of the contactless interface (emanation) or direct measurements (by contact to the chip still available even for a contactless chip) and can then be related to the specific operation being performed. Examples are the Differential Electromagnetic Analysis (DEMA) and the Differential Power Analysis (DPA). Moreover the attacker may try actively to enforce information leakage by fault injection (e.g. Differential Fault Analysis).

The targetted asset is confidentiality of logical MRTD and TSF data.

#### **T.Phys-Tamper**

An attacker may perform physical probing of the MRTD's chip in order to disclose TSF Data, or

to disclose/reconstruct the MRTD's chip Embedded Software.

An attacker may physically modify the MRTD's chip in order to modify security features or functions of the MRTD's chip, modify security functions of the MRTD's chip Embedded Software, modify User Data or,



Security target Lite for	Ref.: 2016_2000023039
IDealPass v2.0.1 BAC Application	Page: <b>24/102</b>

to modify TSF data.

The physical tampering may be focused directly on the disclosure or manipulation of TOE User Data (e.g. the biometric reference data for the inspection system) or TSF Data (e.g. authentication key of the MRTD's chip) or indirectly by preparation of the TOE to following attack methods by modification of security features (e.g. to enable information leakage through power analysis). Physical tampering requires direct interaction with the MRTD's chip internals. Techniques commonly employed in IC failure analysis and IC reverse engineering efforts may be used. Before that, the hardware security mechanisms and layout characteristics need to be identified. Determination of software design including treatment of User Data and TSF Data may also be a pre-requisite. The modification may result in the deactivation of a security function. Changes of circuitry or data can be permanent or temporary.

The targetted asset is confidentiality and authenticity of logical MRTD and TSF data, correctness of TSF

#### T.Malfunction

An attacker may cause a malfunction of TSF or of the MRTD's chip Embedded Software by applying environmental stress in order to

deactivate or modify security features or functions of the TOE or

circumvent, deactivate or modify security functions of the MRTD's chip Embedded Software.

This may be achieved e.g. by operating the MRTD's chip outside the normal operating conditions, exploiting errors in the MRTD's chip Embedded Software or misusing administration function. To exploit these vulnerabilities an attacker needs information about the functional operation.

The targetted asset is confidentiality and authenticity of logical MRTD and TSF data, correctness of TSF.

# 3.4 Organisational Security Policies

The TOE shall comply with the following Organizational Security Policies (OSP) as security rules, procedures, practices, or guidelines imposed by an organization upon its operations.

#### P.Manufact

The Initialization Data are written by the IC Manufacturer to identify the IC uniquely. The MRTD Manufacturer writes the Pre-personalization Data which contains at least the Personalization Agent Key.

#### **P.Personalization**

The issuing State or Organization guarantees the correctness of the biographical data, the printed portrait and the digitized portrait, the biometric reference data and other data of the logical MRTD with respect to the MRTD holder. The personalization of the MRTD for the holder is performed by an agent authorized by the issuing State or Organization only.



Security target Lite for	Ref.: 2016_2000023039
IDealPass v2.0.1 BAC Application	Page: <b>25/102</b>

### P.Personal\_Data

The biographical data and their summary printed in the MRZ and stored on the MRTD's chip (EF.DG1), the printed portrait and the digitized portrait (EF.DG2), the biometric reference data of finger(s) (EF.DG3), the biometric reference data of iris image(s) (EF.DG4) and data according to LDS (EF.DG5 to EF.DG13, EF.DG16) stored on the MRTD's chip are personal data of the MRTD holder. These data groups are intended to be used only with agreement of the MRTD holder by inspection systems to which the MRTD is presented. The MRTD's chip shall provide the possibility for the Basic Access Control to allow read access to these data only for terminals successfully authenticated based on knowledge of the Document Basic Access Keys as defined in [R9].

### Application note:

The organizational security policy P.Personal\_Data is drawn from the ICAO "ICAO Doc 9303" [R9]. Note that the Document Basic Access Key is defined by the TOE environment and loaded to the TOE by the Personalization Agent

# 3.5 Assumptions

The assumptions describe the security aspects of the environment in which the TOE will be used or is intended to be used.

#### A.MRTD\_Manufact

It is assumed that appropriate functionality testing of the MRTD is used. It is assumed that security procedures are used during all manufacturing and test operations to maintain confidentiality and integrity of the MRTD and of its manufacturing and test data (to prevent any possible copy, modification, retention, theft or unauthorized use).

#### A.MRTD\_Delivery

Procedures shall guarantee the control of the TOE delivery and storage process and conformance to its objectives:

Procedures shall ensure protection of TOE material/information under delivery and storage.

Procedures shall ensure that corrective actions are taken in case of improper operation in the delivery process and storage.

Procedures shall ensure that people dealing with the procedure for delivery have got the required skill.

#### A.Pers\_Agent

The Personalization Agent ensures the correctness of

the logical MRTD with respect to the MRTD holder,

the Document Basic Access Keys,

the Chip Authentication Public Key (EF.DG14) if stored on the MRTD's chip,

the Document Signer Public Key Certificate (if stored on the MRTD's chip).



Security target Lite for	Ref.: 2016_2000023039
IDealPass v2.0.1 BAC Application	Page: <b>26/102</b>

The Personalization Agent signs the Document Security Object. The Personalization Agent bears the Personalization Agent Authentication to authenticate himself to the TOE by symmetric cryptographic mechanisms.

### A.Insp\_Sys

The Inspection System is used by the border control officer of the receiving State

Examining an MRTD presented by the traveler and verifying its authenticity and verifying the traveler as MRTD holder.

The Basic Inspection System for global interoperability

includes the Country Signing CA Public Key and the Document Signer Public Key of each issuing State or Organization, and

implements the terminal part of the Basic Access Control [R9].

The Basic Inspection System reads the logical MRTD under Basic Access Control and performs the Passive Authentication to verify the logical MRTD.

#### Application note:

According to [R9] the support of the Passive Authentication mechanism is mandatory whereas the Basic Access Control is optional. This ST does not address Primary Inspection Systems therefore the BAC is mandatory within this ST.

### A.BAC-Keys

The Document Basic Access Control Keys being generated and imported by the issuing State or Organization have to provide sufficient cryptographic strength. As a consequence of the "ICAO Doc 9303" [R9], the Document Basic Access Control Keys are derived from a defined subset of the individual printed MRZ data. It has to be ensured that these data provide sufficient entropy to withstand any attack based on the decision that the inspection system has to derive Document Access Keys from the printed MRZ data with enhanced basic attack potential.

#### Application note:

When assessing the MRZ data resp. the BAC keys entropy potential dependencies between these data (especially single items of the MRZ) have to be considered and taken into account. E.g. there might be a direct dependency between the Document Number when chosen consecutively and the issuing date.



Security target Lite for Ref.: 2016\_2000023039
IDealPass v2.0.1 BAC Application Page: 27/102

# 4 Security Objectives

# 4.1 Security Objectives for the TOE

This section describes the security objectives for the TOE addressing the aspects of identified threats to be countered by the TOE and organizational security policies to be met by the TOE.

#### OT.AC\_Pers

The TOE must ensure that the logical MRTD data in EF.DG1 to EF.DG16, the Document security object according to LDS [R9] and the TSF data can be written by authorized Personalization Agents only. The logical MRTD data in EF.DG1 to EF.DG16 and the TSF data may be written only during and cannot be changed after its personalization. The Document security object can be updated by authorized Personalization Agents if data in the data groups EF.DG 3 to EF.DG16 are added.

Application note:

The OT.AC\_Pers implies that

the data of the LDS groups written during personalization for MRTD holder (at least EF.DG1 and EF.DG2) can not be changed by write access after personalization,

the Personalization Agents may:

add (fill) data into the LDS data groups not written yet, and

update and sign the Document Security Object accordingly. The support for adding data in the "Operational Use" phase is optional.

#### OT.Data\_Int

The TOE must ensure the integrity of the logical MRTD stored on the MRTD's chip against physical manipulation and unauthorized writing. The TOE must ensure that the inspection system is able to detect any modification of the transmitted logical MRTD data.

#### OT. Data\_Conf

The TOE must ensure the confidentiality of the logical MRTD data groups EF.DG1 to EF.DG16. Read access to EF.DG1 to EF.DG16 is granted to terminals successfully authenticated as Personalization Agent. Read access to EF.DG1, EF.DG2 and EF.DG5 to EF.DG16 is granted to terminals successfully authenticated as Basic Inspection System. The Basic Inspection System shall authenticate itself by means of the Basic Access Control based on knowledge of the Document Basic Access Key. The TOE must ensure the confidentiality of the logical MRTD data during their transmission to the Basic Inspection System.

#### Application note:

The traveler grants the authorization for reading the personal data in EF.DG1, EF.DG2 and EF.DG5 to EF.DG16 to the inspection system by presenting the MRTD. The MRTD's chip shall provide read access to these data for terminals successfully authenticated by means of the Basic Access Control based on knowledge of the Document Basic Access Keys. The security objective



Security target Lite for	Ref.: 2016_2000023039
IDealPass v2.0.1 BAC Application	Page: <b>28/102</b>

OT.Data\_Conf requires the TOE to ensure the strength of the security function Basic Access Control Authentication. The Document Basic Access Keys are derived from the MRZ data defined by the TOE environment and are loaded into the TOE by the Personalization Agent. Therefore the sufficient quality of these keys has to result from the MRZ data's entropy. Any attack based on decision of the "ICAO Doc 9303" [R9] that the inspection system derives Document Basic Access is ensured by OE.BAC-Keys. Note that the authorization for reading the biometric data in EF.DG3 and EF.DG4 is only granted after successful Enhanced Access Control not covered by this security target. Thus the read access must be prevented even in case of a successful BAC Authentication.

#### **OT.Identification**

The TOE must provide means to store IC Identification and Pre-Personalization Data in its non-volatile memory. The IC Identification Data must provide a unique identification of the IC during Phase 2 "Manufacturing" and Phase 3 "Personalization of the MRTD". The storage of the Pre-Personalization data includes writing of the Personalization Agent Authentication key(s).). In Phase 4 "Operational Use" the TOE shall identify itself only to a successful authenticated Basic Inspection System or Personalization Agent.

#### Application note:

The TOE security objective OT.Identification addresses security features of the TOE to support the life cycle security in the manufacturing and personalization phases. The IC Identification Data are used for TOE identification in Phase 2 "Manufacturing" and for traceability and/or to secure shipment of the TOE from Phase 2 "Manufacturing" into the Phase 3 "Personalization of the MRTD". The OT.Identification addresses security features of the TOE to be used by the TOE manufacturing. In the Phase 4 "Operational Use" the TOE is identified by the Document Number as part of the printed and digital MRZ. The OT.Identification forbids the output of any other IC (e.g. integrated circuit card serial number ICCSN) or MRTD identifier through the contactless interface before successful authentication as Basic Inspection System or as Personalization Agent.

The following TOE security objectives address the protection provided by the MRTD's chip independent of the TOE environment.

#### **OT.Prot Abuse-Func**

After delivery of the TOE to the MRTD Holder, the TOE must prevent the abuse of test and support functions that may be maliciously used to

disclose critical User Data,

manipulate critical User Data of the IC Embedded Software,

manipulate Soft-coded IC Embedded Software or

bypass, deactivate, change or explore security features or functions of the TOE.

Details of the relevant attack scenarios depend, for instance, on the capabilities of the Test Features provided by the IC Dedicated Test Software which are not specified here.



Security target Lite for	Ref.: 2016_2000023039
IDealPass v2.0.1 BAC Application	Page: <b>29/102</b>

### OT.Prot\_Inf\_Leak

The TOE must provide protection against disclosure of confidential TSF data stored and/or processed in the MRTD's chip

by measurement and analysis of the shape and amplitude of signals or the time between events found by measuring signals on the electromagnetic field, power consumption, clock, or I/O lines and

by forcing a malfunction of the TOE and/or

by a physical manipulation of the TOE.

#### Application note:

This objective pertains to measurements with subsequent complex signal processing due to normal operation of the TOE or operations enforced by an attacker. Details correspond to an analysis of attack scenarios which is not given here.

#### OT.Prot\_Phys-Tamper

The TOE must provide protection of the confidentiality and integrity of the User Data, the TSF Data, and the MRTD's chip Embedded Software. This includes protection against attacks with enhanced basic attack potential by means of

measuring through galvanic contacts which is direct physical probing on the chips surface except on pads being bonded (using standard tools for measuring voltage and current) or

measuring not using galvanic contacts but other types of physical interaction between charges (using tools used in solid-state physics research and IC failure analysis)

manipulation of the hardware and its security features, as well as

controlled manipulation of memory contents (User Data, TSF Data)

with a prior

reverse-engineering to understand the design and its properties and functions.

#### OT.Prot\_Malfunction

The TOE must ensure its correct operation. The TOE must prevent its operation outside the normal operating conditions where reliability and secure operation has not been proven or tested. This is to prevent errors. The environmental conditions may include external energy (esp. electromagnetic) fields, voltage (on any contacts), clock frequency, or temperature.

#### Application note:

A malfunction of the TOE may also be caused using a direct interaction with elements on the chip surface. This is considered as being a manipulation (refer to the objective OT.Prot\_Phys-Tamper) provided that detailed knowledge about the TOE's internals.

### **Additional Security Objective for AA**



Security target Lite for	Ref.: 2016_2000023039
IDealPass v2.0.1 BAC Application	Page: <b>30/102</b>

### OT.Chip\_Auth\_Proof

The TOE must support the Basic and General Inspection Systems, to verify the identity and authenticity of the MRTD's chip as issued by the identified issuing State or Organization by means of the Active Authentication as defined in [R9]. The authenticity prove provided by MRTD's chip shall be protected against attacks with high attack potential.

# 4.2 Security objectives for the Operational Environment

### **OE.MRTD\_Manufact**

Appropriate functionality testing of the TOE shall be used in step 4 to 6.

During all manufacturing and test operations, security procedures shall be used through phases 4, 5 and 6 to maintain confidentiality and integrity of the TOE and its manufacturing and test data.

#### **OE.MRTD\_ Delivery**

Procedures shall ensure protection of TOE material/information under delivery including the following objectives:

non-disclosure of any security relevant information,

identification of the element under delivery,

meet confidentiality rules (confidentiality level, transmittal form, reception acknowledgment),

physical protection to prevent external damage,

secure storage and handling procedures (including rejected TOE's),

traceability of TOE during delivery including the following parameters:

origin and shipment details,

reception, reception acknowledgement,

location material/information.

Procedures shall ensure that corrective actions are taken in case of improper operation in the delivery process (including if applicable any non-conformance to the confidentiality convention) and highlight all non-conformance to this process.

Procedures shall ensure that people (shipping department, carrier, reception department) dealing with the procedure for delivery have got the required skill, training and knowledge to meet the procedure requirements and be able to act fully in accordance with the above expectations.

#### **OE.Personalization**

The issuing State or Organization

establish the correct identity of the holder and create biographical data for the MRTD, enroll the biometric reference data of the MRTD holder i.e. the portrait, the encoded finger image(s) and/or the encoded iris image(s) and

personalize the MRTD for the holder together with the defined physical and logical security measures to protect the confidentiality and integrity of these data.



Security target Lite for Ref.: 2016\_2000023039
IDealPass v2.0.1 BAC Application Page: 31/102

### OE.Pass\_Auth\_Sign

The issuing State or Organization must

generate a cryptographic secure Country Signing CA Key Pair,

ensure the secrecy of the Country Signing CA Private Key and sign Document Signer Certificates in a secure operational environment, and

distribute the Certificate of the Country Signing CA Public Key to receiving States and Organizations maintaining its authenticity and integrity.

The issuing State or Organization must

generate a cryptographic secure Document Signer Key Pair and ensure the secrecy of the Document Signer Private Keys,

sign Document Security Objects of genuine MRTD in a secure operational environment only and

distribute the Certificate of the Document Signer Public Key to receiving States and Organizations.

The digital signature in the Document Security Object EF.SOD relates to all data in the data in EF.DG1 to EF.DG16 if stored in the LDS according to [R9].

### **OE.BAC-Keys**

The Document Basic Access Control Keys being generated and imported by the issuing State or Organization have to provide sufficient cryptographic strength. As a consequence of the "ICAO Doc 9303" [R9] the Document Basic Access Control Keys are derived from a defined subset of the individual printed MRZ data. It has to be ensured that these data provide sufficient entropy to withstand any attack based on the decision that the inspection system has to derive Document Basic Access Keys from the printed MRZ data with enhanced basic attack potential.

#### OE.Exam\_MRTD

The inspection system of the receiving State or Organization must examine the MRTD presented by the traveler to verify its authenticity by means of the physical security measures and to detect any manipulation of the physical MRTD. The Basic Inspection System for global interoperability

includes the Country Signing Public Key and the Document Signer Public Key of each issuing State or Organization, and

implements the terminal part of the Basic Access Control [R9].

#### OE.Passive\_Auth\_Verif

The border control officer of the receiving State uses the inspection system to verify the traveler as MRTD holder. The inspection systems must have successfully verified the signature of Document Security Objects and the integrity data elements of the logical MRTD before they are used. The receiving States and Organizations must manage the Country Signing CA Public Key and the Document Signer Public Key maintaining their authenticity and availability in all inspection systems.



Security target Lite for	Ref.: 2016_2000023039
IDealPass v2.0.1 BAC Application	Page: <b>32/102</b>

### OE.Prot\_Logical\_MRTD

The inspection system of the receiving State or Organization ensures the confidentiality and integrity of the data read from the logical MRTD. The receiving State examining the logical MRTD being under Basic Access Control will use inspection systems which implement the terminal part of the Basic Access Control and use the secure messaging with fresh generated keys for the protection of the transmitted data (i.e. Basic Inspection Systems).

# 4.3 Security Objectives Rationale

#### 4.3.1 Threats

- T.Chip\_ID The threat T.Chip\_ID "Identification of MRTD's chip" addresses the trace of the MRTD movement by identifying remotely the MRTD's chip through the contactless communication interface. This threat is countered as described by the security objective OT.Identification by Basic Access Control using sufficiently strong derived keys as required by the security objective for the environment OE.BAC-Keys.
- **T.Skimming** The threat **T.Skimming** "Skimming digital MRZ data or the digital portrait" is countered by the security objective **OT. Data\_Conf** "Confidentiality of personal data" through Basic Access Control using sufficiently strong derived keys as required by the security objective for the environment **OE.BAC-Keys**.
- **T. Eavesdropping** This threat **T. Eavesdropping** is countered by the security objective **OT. Data\_Conf** "Confidentiality of personal data" through Basic Access Control using sufficiently strong derived keys.
- **T.Forgery** The threat **T.Forgery** "Forgery of data on MRTD's chip" addresses the fraudulent alteration of the complete stored logical MRTD or any part of it. The security objective OT.AC\_Pers "Access Control for Personalization of logical MRTD" requires the TOE to limit the write access for the logical MRTD to the trustworthy Personalization Agent (cf. OE.Personalization). The TOE will protect the integrity of the stored logical MRTD according the security objective OT.Data\_Int "Integrity of personal data" and OT.Prot\_Phys-Tamper "Protection against Physical Tampering". The TOE will protect the identity and authenticity of the MRTD's chip as issued by the identified issuing state or organisation by means of the chip according the security objective OT.chip auth Proof. The examination of the presented MRTD passport book according to **OE.Exam\_MRTD** "Examination of the MRTD passport book" shall ensure that passport book does not contain a sensitive contactless chip which may present the complete unchanged logical MRTD. The TOE environment will detect partly forged logical MRTD data by means of digital signature which will be created according to **OE.Pass\_Auth\_Sign** "Authentication of logical MRTD



Security target Lite for	Ref.: 2016_2000023039
IDealPass v2.0.1 BAC Application	Page: <b>33/102</b>

by Signature" and verified by the inspection system according to **OE.Passive\_Auth\_Verif** "Verification by Passive Authentication".

- **T.Abuse-Func** The threat **T.Abuse Func** "Abuse of Functionality" addresses attacks using the MRTD's chip as production material for the MRTD and misuse of the functions for personalization in the operational state after delivery to MRTD holder to disclose or to manipulate the logical MRTD. This threat is countered by **OT.Prot\_Abuse-Func** "Protection against Abuse of Functionality". Additionally this objective is supported by the security objective for the TOE environment: **OE.Personalization** "Personalization of logical MRTD" ensuring that the TOE security functions for the initialization and the personalization are disabled and the security functions for the operational state after delivery to MRTD holder are enabled according to the intended use of the TOE.
- **T.Information\_Leakage** The threats **T.Information\_Leakage** "Information Leakage from MRTD's chip" is typical for integrated circuits like smart cards under direct attack with high attack potential.this threat is countered by the directly related security objectif **OT.Prot\_Inf\_Leak** "Protection against Information Leakage".
- **T.Phys-Tamper** The threat **T.Phys-Tamper** "Physical Tampering" is typical for integrated circuits like smart cards under direct attack with high attack potential. The protection of the TOE against this threat is addressed by the directly related security objectif **OT.Prot\_Phys-Tamper** "Protection against Physical Tampering".
- **T.Malfunction** The threat **T.Malfunction** "Malfunction due to Environmental Stress" is typical for integrated circuits like smart cards under direct attack with high attack potential. The protection of the TOE against this threat is addressed by the directly related security objectif **OT.Prot\_Malfunction** "Protection against Malfunctions".

### 4.3.2 Organisational Security Policies

- **P.Manufact** The OSP **P.Manufact** "Manufacturing of the MRTD's chip" requires a unique identification of the IC by means of the Initialization Data and the writing of the Prepersonalization Data as being fulfilled by **OT.Identification**.
- **P.Personalization** The OSP **P.Personalization** "Personalization of the MRTD by issuing State or Organization only" addresses the:
  - the enrolment of the logical MRTD by the Personalization Agent as described in the security objective for the TOE environment **OE.Personalization** "Personalization of logical MRTD", and

the access control for the user data and TSF data as described by the security objective **OT.AC\_Pers** "Access Control for Personalization of logical MRTD".

Note the manufacturer equips the TOE with the Personalization Agent Authentication key(s) according to **OT.Identification** "Identification and



Security target Lite for	Ref.: 2016_2000023039
IDealPass v2.0.1 BAC Application	Page: <b>34/102</b>

Authentication of the TOE". The security objective **OT.AC\_Pers** limits the management of TSF data and the management of TSF to the Personalization Agent.

- P.Personal\_Data The OSP P.Personal\_Data "Personal data protection policy"
  requires the TOE:
  - to support the protection of the confidentiality of the logical MRTD by means of the Basic Access Control and
  - enforce the access control for reading as decided by the issuing State or Organization. This policy is implemented by the security objectives **OT.Data\_Int** "Integrity of personal data" describing the unconditional protection of the integrity of the stored data and during transmission. The security objective **OT. Data\_Conf** "Confidentiality of personal data" describes the protection of the confidentiality.

### 4.3.3 Assumptions

- **A.MRTD\_Manufact** The assumption **A.MRTD\_Manufact** "MRTD manufacturing on step 4 to 6" is covered by the security objective for the TOE environment **OE.MRTD\_Manufact** "Protection of the MRTD Manufacturing" that requires to use security procedures during all manufacturing steps.
- **A.MRTD\_Delivery** The assumption **A.MRTD\_ Delivery** "MRTD delivery during step 4 to 6" is covered by the security objective for the TOE environment **OE.MRTD\_ Delivery** "Protection of the MRTD delivery" that requires to use security procedures during delivery steps of the MRTD.
- **A.Pers\_Agent** The assumption **A.Pers\_Agent** "Personalization of the MRTD's chip" is covered by the security objective for the TOE environment **OE.Personalization** "Personalization of logical MRTD" including the enrolment, the protection with digital signature and the storage of the MRTD holder personal data.
- **A.Insp\_Sys** The examination of the MRTD passport book addressed by the assumption **A.Insp\_Sys** "Inspection Systems for global interoperability" is covered by the security objectives for the TOE environment **OE.Exam\_MRTD** "Examination of the MRTD passport book". The security objectives for the TOE environment **OE.Prot\_Logical\_MRTD** "Protection of data from the logical MRTD" will require the Basic Inspection System to implement the Basic Access Control and to protect the logical MRTD data during the transmission and the internal handling.
- **A.BAC-Keys** The assumption **A.BAC-Keys** "Cryptographic quality of Basic Access Control Keys" is directly covered by the security objective for the TOE environment **OE.BAC-Keys** "Cryptographic quality of Basic Access Control



Security target Lite for	Ref.: 2016_2000023039
IDealPass v2.0.1 BAC Application	Page: <b>35/102</b>

Keys" ensuring the sufficient key quality to be provided by the issuing State or Organization.

# 4.3.4 SPD and Security Objectives

Threats	Security Objectives	Rationale
T.Chip ID	OT.Identification, OE.BAC-Keys	Section 4.3.1
T.Skimming	OE.BAC-Keys, OT. Data Conf	Section 4.3.1
T. Eavesdropping	OT. Data Conf	Section 4.3.1
<u>T.Forgery</u>	OT.AC Pers, OT.Data Int, OT.Prot Phys- Tamper, OE.Pass Auth Sign, OE.Exam MRTD, OE.Passive Auth Verif, OT.Chip_Auth_Proof	Section 4.3.1
T.Abuse-Func	OT.Prot Abuse-Func, OE.Personalization	Section 4.3.1
T.Information Leakage	OT.Prot Inf Leak	Section 4.3.1
T.Phys-Tamper	OT.Prot Phys-Tamper	Section 4.3.1
T.Malfunction	OT.Prot Malfunction	Section 4.3.1

**Table 1 - Threats and Security Objectives - Coverage** 



Security target Lite for	Ref.: 2016_2000023039
IDealPass v2.0.1 BAC Application	Page: <b>36/102</b>

Security Objectives	Threats	Rationale
OT.AC Pers	T.Forgery	
OT.Data Int	T.Forgery	
OT. Data Conf	T.Skimming, T. Eavesdropping	
OT.Identification	T.Chip ID	
OT.Prot Abuse-Func	T.Abuse-Func	
OT.Prot Inf Leak	T.Information Leakage	
OT.Prot Phys-Tamper	T.Forgery, T.Phys-Tamper	
OT.Prot Malfunction	T.Malfunction	
OT.Chip Auth Proof	T.Forgery	
OE.MRTD Manufact		
OE.MRTD Delivery		
OE.Personalization	T.Abuse-Func	
OE.Pass Auth Sign	T.Forgery	
OE.BAC-Keys	T.Chip ID, T.Skimming	
OE.Exam MRTD	T.Forgery	
OE.Passive Auth Verif	T.Forgery	
OE.Prot Logical MRTD		

**Table 2 - Security Objectives and Threats - Coverage** 

Organisational Security Policies	Security Objectives	Rationale
P.Manufact	OT.Identification	Section 4.3.2
P.Personalization	OT.AC Pers, OT.Identification, OE.Personalization	Section 4.3.2
P.Personal Data	OT.Data Int, OT. Data Conf	Section 4.3.2

**Table 3 - OSPs and Security Objectives - Coverage** 



Security target Lite for	Ref.: 2016_2000023039
IDealPass v2.0.1 BAC Application	Page: <b>37/102</b>

Security Objectives	Organisational Security Policies	Rationale
OT.AC Pers	P.Personalization	
OT.Data Int	P.Personal Data	
OT. Data Conf	P.Personal Data	
OT.Identification	P.Manufact, P.Personalization	
OT.Prot Abuse-Func		
OT.Prot Inf Leak		
OT.Prot Phys-Tamper		
OT.Prot Malfunction		
OT.Chip Auth Proof		
OE.MRTD Manufact		
OE.MRTD Delivery		
OE.Personalization	P.Personalization	
OE.Pass Auth Sign		
OE.BAC-Keys		
OE.Exam MRTD		
OE.Passive Auth Verif		
OE.Prot Logical MRTD		

## **Table 4 - Security Objectives and OSPs - Coverage**

Assumptions	Security objectives for the Operational Environment	Rationale
A.MRTD Manufact	OE.MRTD Manufact	Section 4.3.3
A.MRTD Delivery	OE.MRTD Delivery	Section 4.3.3
A.Pers Agent	OE.Personalization	Section 4.3.3
A.Insp Sys	OE.Exam MRTD, OE.Prot Logical MRTD	Section 4.3.3
A.BAC-Keys	OE.BAC-Keys	Section 4.3.3

Table 5 - Assumptions and Security Objectives for the Operational Environment - Coverage



Security target Lite for	Ref.: 2016_2000023039
IDealPass v2.0.1 BAC Application	Page: <b>38/102</b>

Security objectives for the Operational Environment	Assumptions	Rationale
OE.MRTD Manufact	A.MRTD Manufact	
OE.MRTD Delivery	A.MRTD Delivery	
OE.Personalization	A.Pers Agent	
OE.Pass Auth Sign		
OE.BAC-Keys	A.BAC-Keys	
OE.Exam MRTD	A.Insp Sys	
OE.Passive Auth Verif		
OE.Prot Logical MRTD	A.Insp Sys	

Table 6 - Security Objectives for the Operational Environment and Assumptions - Coverage



Security target Lite for Ref.: 2016\_2000023039
IDealPass v2.0.1 BAC Application Page: 39/102

# 5 Extended requirements

# **5.1 Definition of the Family FAU\_SAS**

To define the security functional requirements of the TOE a sensitive family (FAU\_SAS) of the Class FAU (Security Audit) is defined here. This family describes the functional requirements for the storage of audit data. It has a more general approach than FAU\_GEN, because it does not necessarily require the data to be generated by the TOE itself and because it does not give specific details of the content of the *audit records*.

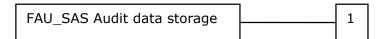
The family "Audit data storage (FAU\_SAS)" is specified as follows.

#### FAU\_SAS Audit data storage

Family behaviour

This family defines functional requirements for the storage of audit data.

Component levelling



FAU\_SAS.1 Requires the TOE to provide the possibility to store audit data.

Management: FAU\_SAS.1

There are no management activities foreseen.

Audit: FAU\_SAS.1

There are no actions defined to be auditable.

**FAU\_SAS.1** Audit storage

Hierarchical to: No other components.

Dependencies: No dependencies.

FAU\_SAS.1.1 The TSF shall provide [assignment: authorized users] with the capability to store

[assignment: list of audit information] in the audit records.



Security target Lite for Ref.: 2016\_2000023039
IDealPass v2.0.1 BAC Application Page: 40/102

## 5.2 Definition of the Family FCS\_RND

To define the IT security functional requirements of the TOE an additional family (FCS\_RND) of the Class FCS (cryptographic support) is defined here. This family describes the functional requirements for random number generation used for cryptographic purposes. The component FCS\_RND is not limited to generation of cryptographic keys unlike the component FCS\_CKM.1. The similar component FIA\_SOS.2 is intended for non-cryptographic use.

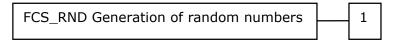
The family "Generation of random numbers (FCS RND)" is specified as follows.

#### FCS\_RND Generation of random numbers

Family behaviour

This family defines quality requirements for the generation of random numbers which are intended to be use for cryptographic purposes.

Component leveling:



FCS\_RND.1 Generation of random numbers requires that random numbers meet

a defined quality metric.

Management: FCS\_RND.1

There are no management activities foreseen.

Audit: FCS\_RND.1

There are no actions defined to be auditable.

**FCS\_RND.1** Quality metric for random numbers ration

Hierarchical to: No other components.

Dependencies: No dependencies.

FCS\_RND.1.1 The TSF shall provide a mechanism to generate random numbers that meet

[assignment: a defined quality metric].

# 5.3 Definition of the Family FMT\_LIM

The family FMT\_LIM describes the functional requirements for the Test Features of the TOE. The new functional requirements were defined in the class FMT because this class addresses the management of functions of the TSF. The examples of the technical



Security target Lite for	Ref.: 2016_2000023039
IDealPass v2.0.1 BAC Application	Page: <b>41/102</b>

mechanism used in the TOE show that no other class is appropriate to address the specific issues of preventing the abuse of functions by limiting the capabilities of the functions and by limiting their availability.

The family "Limited capabilities and availability (FMT\_LIM)" is specified as follows.

#### FMT LIM Limited capabilities and availability

#### Family behaviour

This family defines requirements that limit the capabilities and availability of functions in a combined manner. Note that FDP\_ACF restricts the access to functions whereas the Limited capability of this family requires the functions themselves to be designed in a specific manner.

#### Component levelling



FMT\_LIM.1 Limited capabilities requires that the TSF is built to provide only the capabilities

(perform action, gather information) necessary for its genuine purpose.

FMT\_LIM.2 Limited availability requires that the TSF restrict the use of functions (refer to

Limited capabilities (FMT\_LIM.1)). This can be achieved, for instance, by removing or by disabling functions in a specific phase of the TOE's life-cycle.

Management: FMT\_LIM.1, FMT\_LIM.2

There are no management activities foreseen.

Audit: FMT LIM.1, FMT LIM.2

There are no actions defined to be auditable.

To define the IT security functional requirements of the TOE a sensitive family (FMT\_LIM) of the Class FMT (Security Management) is defined here. This family describes the functional requirements for the Test Features of the TOE. The new functional requirements were defined in the class FMT because this class addresses the management of functions of the TSF. The examples of the technical mechanism used in the TOE show that no other class is appropriate to address the specific issues of preventing the abuse of functions by limiting the capabilities of the functions and by limiting their availability



Security target Lite for Ref.: 2016\_2000023039
IDealPass v2.0.1 BAC Application Page: 42/102

The TOE Functional Requirement "Limited capabilities (FMT\_LIM.1)" is specified as follows.

**FMT\_LIM.1** Limited capabilities.

Hierarchical to: No other components.

Dependencies: FMT\_LIM.2 Limited availability.

FMT\_LIM.1.1 The TSF shall be designed and implemented in a manner that limits its

capabilities so that in conjunction with "Limited availability (FMT\_LIM.2)" the following policy is enforced [assignment: Limited capability and availability

policy].

The TOE Functional Requirement "Limited availability (FMT\_LIM.2)" is specified as follows.

**FMT LIM.2** Limited availability.

Hierarchical to: No other components.

Dependencies: FMT\_LIM.1 Limited capabilities.

FMT\_LIM.2.1 The TSF shall be designed in a manner that limits its availability so that in

conjunction with "Limited capabilities (FMT LIM.1)" the following policy is

enforced [assignment: Limited capability and availability policy].

**Application note 1**: The functional requirements FMT\_LIM.1 and FMT\_LIM.2 assume that there are two types of mechanisms (limited capabilities and limited availability) which together shall provide protection in order to enforce the policy. This also allows that

 the TSF is provided without restrictions in the product in its user environment but its capabilities are so limited that the policy is enforced

or conversely

 the TSF is designed with test and support functionality that is removed from, or disabled in, the product prior to the Operational Use Phase.

The combination of both requirements shall enforce the policy.

# 5.4 Definition of the Family FPT\_EMS

The sensitive family FPT\_EMS (TOE Emanation) of the Class FPT (Protection of the TSF) is defined here to describe the IT security functional requirement of the TOE. The TOE shall prevent attacks against the TOE and other secret data where the attack is based on external observable physical phenomena of the TOE. Examples of such attacks are evaluation of TOE's electromagnetic radiation, simple power analysis



Security target Lite for Ref.: 2016\_2000023039
IDealPass v2.0.1 BAC Application Page: 43/102

(SPA), differential power analysis (DPA), timing attacks, etc. This family describes the functional requirements for the limitation of intelligible emanations which are not directly addressed by any other component of CC part 2 [R2].

The family "TOE Emanation (FPT\_EMS)" is specified as follows.

#### **FPT EMS TOE emanation**

Family behaviour

This family defines requirements to mitigate intelligible emanations.

Component leveling



FPT\_EMS.1 TOE emanation has two constituents:

FPT\_EMS.1.1 Limit of Emissions requires to not emit intelligible emissions enabling access to

TSF data or user data.

FPT EMS.1.2 Interface Emanation requires to not emit interface emanation enabling access

to TSF data or user data.

Management: FPT\_EMS.1

There are no management activities foreseen.

Audit: FPT\_EMS.1

There are no actions defined to be auditable.

**FPT\_EMS.1** TOE emanation

Hierarchical to: No other components.

Dependencies: No dependencies.

FPT\_EMS.1.1 The TOE shall not emit [assignment: types of emissions] in excess of

[assignment: specified limits] enabling access to [assignment: list of types of

TSF data] and [assignment: list of types of user data].

FPT\_EMS.1.2 The TSF shall ensure [assignment: type of users] are unable to use the following

interface [assignment: type of connection] to gain access to [assignment: list of

types of TSF data] and [assignment: list of types of user data].



Security target Lite for Ref.: 2016\_2000023039
IDealPass v2.0.1 BAC Application Page: 44/102

## 5.5 Definition of the Family FIA\_API

To describe the security functional requirements of the TOE a sensitive family (FIA\_API) of the class FIA (Identification and Authentication) is defined here. This family describes the functional requirements for the proof of the claimed identity for the authentication verification by an external entity where the other families of the class FIA address the verification of the identity of an external entity.

The family "TOE Emanation (FPT\_EMS)" is specified as follows.

#### **FIA API Authentication Proof of Identity**

Family behaviour

This family defines functions provided by the TOE to prove their identity and to be verified by an external entity in the TOE IT environment.

Component leveling



FIA\_API.1 Authentication Proof of Identity

Management: FIA\_API.1

The following actions should be considered for the management functions in FMT: Management of authentication information used to prove the claimed

identity.

Audit: There are no actions defined to be auditable.

FIA\_API.1 Authentication Proof of Identity

Hierarchical to: No other components.

Dependencies: No dependencies.

FIA\_API.1.1 The TSF shall provide a [assignment: authentication mechanism] to prove the

identity of the [assignment: authorized used or role].



Security target Lite for Ref.: 2016\_2000023039
IDealPass v2.0.1 BAC Application Page: 45/102

# **6 Security Functional Requirements**

## **6.1 Security Functional Requirements**

This section identifies the security functional requirements for the TOE. Some refinement/selection/assignment operations in the SFRs are determined in the PP MRTD BAC [R5], some are let with unspecified values. Assignments made by the PP MRTD BAC [R5] authors are marked as bold text, while assignments made by the ST author are marked as bold text and in italics. The iteration operation is used when a component is repeated with varying operations. Iteration is denoted by showing a slash "/", and the iteration indicator after the component identifier.

#### FCS\_CKM.1 Cryptographic key generation

**FCS\_CKM.1.1** The TSF shall generate cryptographic keys in accordance with a specified cryptographic key generation algorithm **Document Basic Access Key Derivation Algorithm** and specified cryptographic key sizes **112 bit** that meet the following: [R9], **normative appendix 5**.

#### FCS\_CKM.4 Cryptographic key destruction

**FCS\_CKM.4.1** The TSF shall destroy cryptographic keys in accordance with a specified cryptographic key destruction method **Overwriting with random data** that meets the following: **none**.

Application note:

The TOE shall destroy the Triple-DES encryption key and the Retail-MAC message authentication keys for secure messaging

#### FCS\_COP.1/SHA Cryptographic operation

FCS\_COP.1.1/SHA The TSF shall perform hashing in accordance with a specified cryptographic algorithm SHA-1, SHA224, SHA-256,SHA 384 and SHA 512 and cryptographic key sizes none that meet the following: FIPS 180-2.

Application note:



Security target Lite for	Ref.: 2016_2000023039
IDealPass v2.0.1 BAC Application	Page: <b>46/102</b>

This SFR requires the TOE to implement the hash function SHA-1 for the cryptographic primitive of the Basic Access Control Authentication Mechanism (see also FIA\_UAU.4) according to [R9].

#### FCS\_COP.1/ENC Cryptographic operation

# FCS\_COP.1.1/ENC The TSF shall perform secure messaging (BAC) - encryption and decryption

in accordance with a specified cryptographic algorithm **Triple-DES CBC** and cryptographic key sizes **112 bits** that meet the following: **46-3** [**R14**] and [R9], normative appendix **5**, **A5.3**.

#### Application note:

This SFR requires the TOE to implement the cryptographic primitive for secure messaging with encryption of the transmitted data. The keys are agreed between the TOE and the terminal as part of the Basic Access Control Authentication Mechanism according to the FCS\_CKM.1 and FIA UAU.4.

#### FCS\_COP.1/AUTH Cryptographic operation

# FCS\_COP.1.1/AUTH The TSF shall perform symmetric authentication - encryption and decryption

in accordance with a specified cryptographic algorithm **Triple-DES in CBC mode** and cryptographic key sizes **112 bits** that meet the following: **FIPS 46-3** [R14].

#### Application note:

This SFR requires the TOE to implement the cryptographic primitive for authentication attempt of a terminal as Personalization Agent by means of the symmetric authentication mechanism (cf. FIA\_UAU.4).

#### FCS\_COP.1/MAC Cryptographic operation

# FCS\_COP.1.1/MAC The TSF shall perform secure messaging - message authentication code

in accordance with a specified cryptographic algorithm Retail MAC and cryptographic key sizes 112 bits that meet the following: ISO 9797 (MAC algorithm 3, block cipher DES, Sequence Message Counter, padding mode 2).



Security target Lite for	Ref.: 2016_2000023039
IDealPass v2.0.1 BAC Application	Page: <b>47/102</b>

#### Application note:

This SFR requires the TOE to implement the cryptographic primitive for secure messaging with encryption and message authentication code over the transmitted data. The key is agreed between the TSF by the Basic Access Control Authentication Mechanism according to the FCS CKM.1 and FIA UAU.4.

#### FIA\_UID.1 Timing of identification

#### FIA\_UID.1.1 The TSF shall allow

- (1) to read the Initialization Data in Phase 2 "Manufacturing",
- (2) to read the random identifier in Phase 3 "Personalization of the MRTD",
- (3) to read the random identifier in Phase 4 "Operational Use" on behalf of the user to be performed before the user is identified.
- **FIA\_UID.1.2** The TSF shall require each user to be successfully identified before allowing any other TSF-mediated actions on behalf of that user.

#### Application note:

The IC manufacturer and the MRTD manufacturer write the Initialization Data and/or Prepersonalization Data in the audit records of the IC during the Phase 2 "Manufacturing". The audit records can be written only in the Phase 2 Manufacturing of the TOE. At this time the Manufacturer is the only user role available for the TOE. The MRTD manufacturer may create the user role Personalization Agent for transition from Phase 2 to Phase 3 "Personalization of the MRTD". The users in role Personalization Agent identify themselves by means of selecting the authentication key. After personalization in the Phase 3 (i.e. writing the digital MRZ and the Document Basic Access Keys) the user role Basic Inspection System is created by writing the Document Basic Access Keys. The Basic Inspection System is identified as default user after power up or reset of the TOE i.e. the TOE will use the Document Basic Access Key to authenticate the user as Basic Inspection System.

In the "Operational Use" phase the MRTD must not allow anybody to read the ICCSN, the MRTD identifier or any other unique identification before the user is authenticated as Basic Inspection System (cf. T.Chip\_ID). Note that the terminal and the MRTD's chip use a (randomly chosen) identifier for the communication channel to allow the terminal to communicate with more then one RFID. If this identifier is randomly selected it will not violate the OT.Identification.



Security target Lite for	Ref.: 2016_2000023039
IDealPass v2.0.1 BAC Application	Page: <b>48/102</b>

#### FIA\_UAU.1 Timing of authentication

#### FIA UAU.1.1 The TSF shall allow

- (1) to read the Initialization Data in Phase 2 "Manufacturing",
- (2) to read the random identifier in Phase 3 "Personalization of the MRTD",
- (3) identify themselves by selection of the authentication key on behalf of the user to be performed before the user is authenticated.
- **FIA\_UAU.1.2** The TSF shall require each user to be successfully authenticated before allowing any other TSF-mediated actions on behalf of that user.

#### Application note:

The Basic Inspection System and the Personalization Agent authenticate themselves. The TOE shall meet the requirements of "Single-use authentication mechanisms (FIA\_UAU.4)" as specified below (Common Criteria Part 2).

#### FIA\_UAU.4 Single-use authentication mechanisms

FIA UAU.4.1 The TSF shall prevent reuse of authentication data related to

- (1) Basic Access Control Authentication Mechanism,
- (2) Authentication Mechanism based on Triple-DES.

#### Application note:

The authentication mechanisms may use either a challenge freshly and randomly generated by the TOE to prevent reuse of a response generated by a terminal in a successful authentication attempt. However, the authentication of Personalisation Agent may rely on other mechanisms ensuring protection against replay attacks, such as the use of an internal counter as a diversifier.

The Basic Access Control Mechanism is a mutual device authentication mechanism defined in [R9]. In the first step the terminal authenticates itself to the MRTD's chip and the MRTD's chip authenticates to the terminal in the second step. In this second step the MRTD's chip provides the terminal with a challenge-response-pair which allows a unique identification of the MRTD's chip with some probability depending on the entropy of the Document Basic Access Keys. Therefore the TOE shall stop further communications if the terminal is not successfully authenticated in the first step of the protocol to fulfill the security objective OT.Identification and to prevent T.Chip\_ID. The TOE shall meet the requirement "Multiple authentication mechanisms (FIA\_UAU.5)" as specified below (Common Criteria Part 2).



Security target Lite for	Ref.: 2016_2000023039
IDealPass v2.0.1 BAC Application	Page: <b>49/102</b>

#### FIA\_UAU.5 Multiple authentication mechanisms

FIA\_UAU.5.1 The TSF shall provide

- (1) Basic Access Control Authentication Mechanism,
- (2) Symmetric Authentication Mechanism based on Triple-DES to support user authentication.
- **FIA\_UAU.5.2** The TSF shall authenticate any user's claimed identity according to the
  - (1) The TOE accepts the authentication attempt as Personalization Agent by the Symmetric Authentication Mechanism with the Personalization Agent Key during personalization phase of the product's life cycle (phase 3),
  - (2) the TOE accepts the authentication attempt as Basic Inspection System only by means of the Basic Access Control Authentication Mechanism with the Document Basic Access Keys.

#### Application note:

In case the "Common Criteria Protection Profile Machine Readable Travel Document with "ICAO Application", Extended Access Control" [R6] should also be fulfilled the Personalization Agent should not be authenticated by using the BAC or the symmetric authentication mechanism as they base on the two-key Triple-DES. The authentication of the personalization agent is only possible during phase 3 of the life-cycle, using symetric authentication mechanism. This can be considered as a refinement of the SFR FIA\_UAU.5 of the PP. However, this refinement is more restrictive than the PP, increase the level off security and therefore, do not impact the conformity to the PP.

The Basic Access Control Mechanism includes the secure messaging for all commands exchanged after successful authentication of the inspection system. The Personalization Agent may use Symmetric Authentication Mechanism without secure messaging mechanism as well if the personalization environment prevents eavesdropping to the communication between TOE and personalization terminal. The Basic Inspection System may use the Basic Access Control Authentication Mechanism with the Document Basic Access Keys. The TOE shall meet the requirement "Re-authenticating (FIA\_UAU.6)" as specified below (Common Criteria Part 2).

#### FIA\_UAU.6 Re-authenticating

FIA\_UAU.6.1 The TSF shall re-authenticate the user under the conditions each command sent to the TOE during a BAC mechanism based communication after successful authentication of the terminal with Basic Access Control Authentication Mechanism.

Application note:



Security target Lite for	Ref.: 2016_2000023039
IDealPass v2.0.1 BAC Application	Page: <b>50/102</b>

The Basic Access Control Mechanism specified in [R9] includes the secure messaging for all commands exchanged after successful authentication of the Inspection System. The TOE checks by secure messaging in MAC\_ENC mode each command based on Retail-MAC whether it was sent by the successfully authenticated terminal (see FCS\_COP.1/MAC for further details). The TOE does not execute any command with incorrect message authentication code. Therefore the TOE re-authenticates the user for each received command and accepts only those commands received from the previously authenticated BAC user.

Note that in case the TOE should also fulfill [R6] the BAC communication might be followed by a Chip Authentication mechanism establishing a new secure messaging that is distinct from the BAC based communication. In this case the condition in FIA\_UAU.6 above should not contradict to the option that commands are sent to the TOE that are no longer meeting the BAC communication but are protected by a more secure communication channel established after a more advanced authentication process. The TOE shall meet the requirement « Authentication failure handling (FIA\_AFL.1) » as specified below (Common Criteria Part 2).

#### FIA\_AFL.1 Authentication failure handling

- **FIA\_AFL.1.1** The TSF shall detect when **3** unsuccessful authentication attempts occur related to **Failure of a TDES based Authentication attempt**.
- **FIA\_AFL.1.2** When the defined number of unsuccessful authentication attempts has been **met**, the TSF shall **consecutively increase the reaction time of the TOE before a new authentication attempt**

#### FDP\_ACC.1 Subset access control

FDP\_ACC.1.1 The TSF shall enforce the Basic Access Control SFP on terminals gaining write, read and modification access to data in the EF.COM, EF.SOD, EF.DG1 to EF.DG16 of the logical MRTD.

#### FDP\_ACF.1 Security attribute based access control

**FDP\_ACF.1.1** The TSF shall enforce the **Basic Access Control SFP** to objects based on the following:

**Subjects:** 

Personalization Agent,
Basic Inspection System

Terminal,

Objects:

data EF.DG1 to EF.DG16 of the logical MRTD,



Security target Lite for Ref.: 2016\_2000023039

IDealPass v2.0.1 BAC Application Page: 51/102

Data in EF.COM,
Data in EF.SOD.
Security attributes:
Authentication status of terminals.

- **FDP\_ACF.1.2** The TSF shall enforce the following rules to determine if an operation among controlled subjects and controlled objects is allowed:
  - (1) the successfully authenticated Personalization Agent is allowed to write and to read the data of the EF.COM, EF.SOD, EF.DG1 to EF.DG16 of the logical MRTD,
  - (2) the successfully authenticated Basic Inspection System is allowed to read the data in EF.COM, EF.SOD, EF.DG1, EF.DG2 and EF.DG5 to EF.DG16 of the logical MRTD and perform Active Authentication.
- **FDP\_ACF.1.3** The TSF shall explicitly authorise access of subjects to objects based on the following additional rules: **none**.
- **FDP\_ACF.1.4** The TSF shall explicitly deny access of subjects to objects based on the following additional rules:
  - (1) Any terminal is not allowed to modify any of the EF.DG1 to EF.DG16 of the logical MRTD,
  - (2) Any terminal is not allowed to read any of the EF.DG1 to EF.DG16 of the logical MRTD,
  - (3) The Basic Inspection System is not allowed to read the data in EF.DG3 and EF.DG4.

#### Application note:

The inspection system needs special authentication and authorization for read access to DG3 and DG4 not defined in this security target (cf. [R6] for details).

#### FDP\_UCT.1 Basic data exchange confidentiality

**FDP\_UCT.1.1** The TSF shall enforce the **Basic Access Control SFP** to **transmit** and **receive** user data in a manner protected from unauthorised disclosure.



Security target Lite for	Ref.: 2016_2000023039
IDealPass v2.0.1 BAC Application	Page: <b>52/102</b>

#### FDP\_UIT.1 Data exchange integrity

**FDP\_UIT.1.1** The TSF shall enforce the **Basic Access Control SFP** to **transmit** and **receive** user data in a manner protected from **modification**, **deletion**, **insertion and replay** errors.

**FDP\_UIT.1.2** The TSF shall be able to determine on receipt of user data, whether **modification, deletion, insertion and replay** has occurred.

#### **FMT\_SMF.1** Specification of Management Functions

**FMT\_SMF.1.1** The TSF shall be capable of performing the following management functions:

- (1) Initialization,
- (2) Personalization,
- (3) Configuration.

Application note:

The configuration capabilities of the TOE are available during the pre-personalization (initialization) and personalization phases.

#### **FMT SMR.1 Security roles**

**FMT\_SMR.1.1** The TSF shall maintain the roles

- (1) Manufacturer,
- (2) Personalization Agent,
- (3) Basic Inspection System.

FMT\_SMR.1.2 The TSF shall be able to associate users with roles.

Application note:

The SFR FMT\_LIM.1 and FMT\_LIM.2 address the management of the TSF and TSF data to prevent misuse of test features of the TOE over the life cycle phases. The TOE shall meet the requirement "Limited capabilities (FMT\_LIM.1)" as specified below (Common Criteria Part 2 extended).



Security target Lite for	Ref.: 2016_2000023039
IDealPass v2.0.1 BAC Application	Page: <b>53/102</b>

#### FMT\_LIM.1 Limited capabilities

**FMT\_LIM.1.1** The TSF shall be designed in a manner that limits their capabilities so that in conjunction with 'Limited availability (FMT\_LIM.2)' the following policy is enforced **Deploying Test Features after TOE Delivery does not allow:** 

- (1) User Data to be disclosed or manipulated,
- (2) TSF data to be disclosed or manipulated,
- (3) Software to be reconstructed and
- (4) Substantial information about construction of TSF to be gathered which may enable other attacks

#### FMT\_LIM.2 Limited availability

**FMT\_LIM.2.1** The TSF shall be designed in a manner that limits their availability so that in conjunction with 'Limited capabilities (FMT\_LIM.1)' the following policy is enforced **Deploying Test Features after TOE Delivery does not allow,** 

- (1) User Data to be disclosed or manipulated,
- (2) TSF data to be disclosed or manipulated
- (3) software to be reconstructed and
- (4) substantial information about construction of TSF to be gathered which may enable other attacks

Application note:

The formulation of "Deploying Test Features" in FMT\_LIM.2.1 might be a little bit misleading since the addressed features are no longer available (e.g. by disabling or removing the respective functionality). Nevertheless the combination of FMT\_LIM.1 and FMT\_LIM.2 is introduced provide an optional approach to enforce the same policy.

#### FMT\_MTD.1/INI\_ENA Management of TSF data

FMT\_MTD.1.1/INI\_ENA The TSF shall restrict the ability to write the Initialization Data and Pre-Personalization Data to the Manufacturer.

#### FMT\_MTD.1/INI\_DIS Management of TSF data

**FMT\_MTD.1.1/INI\_DIS** The TSF shall restrict the ability to **disable read access** for users to the Initialization Data to the Personalization Agent.

Application note:



Security target Lite for	Ref.: 2016_2000023039
IDealPass v2.0.1 BAC Application	Page: <b>54/102</b>

According to P.Manufact the IC Manufacturer and the MRTD Manufacturer are the default users assumed by the TOE in the role Manufacturer during the Phase 2 "Manufacturing" but the TOE is not requested to distinguish between these users within the role Manufacturer. The TOE may restrict the ability to write the Initialization Data and the Pre-personalization Data by

allowing to write these data only once and

blocking the role Manufacturer at the end of the Phase 2. The IC Manufacturer may write the Initialization Data which includes but are not limited to the IC Identifier as required by FAU\_SAS.1. The Initialization Data provides a unique identification of the IC which is used to trace the IC in the Phase 2 and 3 "personalization" but is not needed and may be misused in the Phase 4 "Operational Use". Therefore the external read access shall be blocked. The MRTD Manufacturer will write the Pre-personalization Data.

#### FMT MTD.1/KEY WRITE Management of TSF data

FMT\_MTD.1.1/KEY\_WRITE The TSF shall restrict the ability to write the Document Basic Access Keys

Active Authenticate Keys to the Personalization Agent.

Application note:

According to P.Manufact the IC Manufacturer and the MRTD Manufacturer are the default users assumed by the TOE in the role Manufacturer during the Phase 2 "Manufacturing" but the TOE is not requested to distinguish between these users within the role Manufacturer. The TOE may restrict the ability to write the Initialization Data and the Pre-personalization Data by

allowing to write these data only once and

blocking the role Manufacturer at the end of the Phase 2. The IC Manufacturer may write the Initialization Data which includes but are not limited to the IC Identifier as required by FAU\_SAS.1. The Initialization Data provides a unique identification of the IC which is used to trace the IC in the Phase 2 and 3 "personalization" but is not needed and may be misused in the Phase 4 "Operational Use". Therefore the external read access shall be blocked. The MRTD Manufacturer will write the Pre-personalization Data.

#### FMT\_MTD.1/KEY\_READ Management of TSF data

FMT\_MTD.1.1/KEY\_READ The TSF shall restrict the ability to read the

- (1) Document Basic Access Keys,
- (2) Personalization Agent Keys,
- (3) Active Authenticate Keys to none.

Application note:



Security target Lite for	Ref.: 2016_2000023039
IDealPass v2.0.1 BAC Application	Page: <b>55/102</b>

The Personalization Agent generates, stores and ensures the correctness of the Document Basic Access Keys.

#### **FPT\_EMS.1 TOE Emanation**

- FPT\_EMS.1.1 The TOE shall not emit side channel in excess of limits of the state of the art enabling access to Personalization Agent Authentication Keys and Active Authentication Private Keys and none
- **FPT\_EMS.1.2** The TSF shall ensure **any unauthorized users** are unable to use the following interface **smart card circuit contacts** to gain access to **Personalization Agent Authentication Keys** and **none**.

#### **FPT FLS.1 Failure with preservation of secure state**

- **FPT\_FLS.1.1** The TSF shall preserve a secure state when the following types of failures occur:
  - (1) Exposure to out-of-range operating conditions where therefore a malfunction could occur,
  - (2) Failure detected by TSF according to FPT\_TST.1.

#### **FPT\_PHP.3** Resistance to physical attack

**FPT\_PHP.3.1** The TSF shall resist **physical manipulation and physical probing** to the **TSF** by responding automatically such that the SFRs are always enforced.

#### Application note:

The TOE will implement appropriate measures to continuously counter physical manipulation and physical probing. Due to the nature of these attacks (especially manipulation) the TOE can by no means detect attacks on all of its elements. Therefore, permanent protection against these attacks is required ensuring that the TSP could not be violated at any time. Hence, "automatic response" means here

assuming that there might be an attack at any time and countermeasures are provided at any time.



Security target Lite for	Ref.: 2016_2000023039
IDealPass v2.0.1 BAC Application	Page: <b>56/102</b>

#### FPT\_TST.1 TSF testing

- **FPT\_TST.1.1** The TSF shall run a suite of self tests **during initial start-up** to demonstrate the correct operation of **TSF data**.
- **FPT\_TST.1.2** The TSF shall provide authorised users with the capability to verify the integrity of **TSF data**.
- **FPT\_TST.1.3** The TSF shall provide authorised users with the capability to verify the integrity of **stored TSF executable code**.

#### Application note:

the FPT\_TST.1 requirement describes requirement for the Personalization and Operational Use phases. Self-tests during the Manufacturing phase are described in the chip security target and have been evaluated during the chip evaluation.

#### FAU\_SAS.1 Audit storage

**FAU\_SAS.1.1** The TSF shall provide **the Manufacturer** with the capability to store **the IC Identification Data** in the audit records.

#### Application note:

The Manufacturer role is the default user identity assumed by the TOE in the Phase 2 Manufacturing. The IC manufacturer and the MRTD manufacturer in the Manufacturer role write the Initialization Data and/or Pre-personalization Data as TSF Data of the TOE. The audit records are write-only-once data of the MRTD's chip (see FMT\_MTD.1/INI\_DIS).

#### FCS\_RND.1 Quality metric for random numbers

**FCS\_RND.1.1** The TSF shall provide a mechanism to generate random numbers with a reprocessing algorithmic that meet **AIS31 Class P2 quality metric**.

#### Application note:

This SFR requires the TOE to generate random numbers used for the authentication protocols as required by FIA\_UAU.4.



Security target Lite for	Ref.: 2016_2000023039
IDealPass v2.0.1 BAC Application	Page: <b>57/102</b>

#### Additional SFRs for AA

#### FIA\_API.1/AAP Authentication Proof of Identity

**FIA\_API.1.1/AAP** The TSF shall provide a **Active Authentication Protocol according to** R9 to prove the identity of the **TOE**.

#### FCS\_COP.1/AA\_SIGN Cryptographic operation

FCS\_COP.1.1/AA\_SIGN The TSF shall perform:

- digital signature generation in accordance with a specified cryptographic algorithm ECDSA and cryptographic key sizes 192, 224, 256, 320, 384, 512, and 521 bits for ECDSA that meet the following: ISO15946-2 specified in [R13] for ECDSA in combination with SHA1, SHA224, SHA 256, SHA384 and SHA512
- digital signature generation in accordance with a specified cryptographic algorithm RSA and cryptographic key sizes 1536, 1792, 2048, 2560 and 3072 bits for RSA and 1536 that meet the following: ISO15946-2 specified in [R12] for RSA in combination with SHA1, SHA224, SHA 256, SHA384 and SHA512

#### Application note:

This SFR has been added to this ST in order to support the signing of challenges generated by the Inspection System as part of the optional Active Authentication protocol specified in [R9].

# **6.2 Security Assurance Requirements**

The security assurance requirement level is EAL4 augmented with ALC\_DVS.2, ADV\_FSP.5, ADV\_INT.2, ADV\_TDS.4, ALC\_CMS.5, ALC\_TAT.2 and ATE\_DPT.3.

# **6.3 Security Requirements Rationale**

#### 6.3.1 Objectives

#### **6.3.1.1** Security Objectives for the TOE

**OT.AC\_Pers** The security objective **OT.AC\_Pers** "Access Control for Personalization of logical MRTD" addresses the access control of the writing the logical MRTD. The write access to the logical MRTD data are defined by the SFR FDP\_ACC.1 and FDP\_ACF.1 as follows: only the successfully authenticated



Security target Lite for	Ref.: 2016_2000023039
IDealPass v2.0.1 BAC Application	Page: <b>58/102</b>

Personalization Agent is allowed to write the data of the groups EF.DG1 to EF.DG16 of the logical MRTD only once.

The authentication of the terminal as Personalization Agent shall be performed by TSF according to SRF FIA\_UAU.4 and FIA\_UAU.5. The Personalization Agent can be authenticated either by using the BAC mechanism (FCS\_CKM.1, FCS\_COP.1/SHA, FCS\_RND.1 (for key generation), and FCS\_COP.1/ENC as well as FCS\_COP.1/MAC) with the personalization key or for reasons of interoperability with the [R6] by using the symmetric authentication mechanism (FCS\_COP.1/AUTH). In case of using the BAC mechanism the SFR FIA\_UAU.6 describes the re-authentication and FDP\_UCT.1 and FDP\_UIT.1 the protection of the transmitted data by means of secure messaging implemented by the cryptographic functions according to FCS\_CKM.1, FCS\_COP.1/SHA, FCS\_RND.1 (for key generation), and FCS\_COP.1/ENC as well as FCS\_COP.1/MAC for the ENC\_MAC\_Mode.

The SFR FMT\_SMR.1 lists the roles (including Personalization Agent) and the SFR FMT\_SMF.1 lists the TSF management functions (including Personalization) Document Basic Access Keys according SFR settina the to the FMT MTD.1/KEY WRITE authentication reference The SFR as data. FMT\_MTD.1/KEY\_READ prevents read access to the secret key of the Personalization Agent Keys and ensure together with the SFR FCS\_CKM.4, FPT EMS.1, FPT FLS.1 and FPT PHP.3 the confidentially of these keys.

OT.Data\_Int The security objective OT.Data\_Int "Integrity of personal data" requires the TOE to protect the integrity of the logical MRTD stored on the MRTD's chip against physical manipulation and unauthorized writing. The write access to the logical MRTD data is defined by the SFR FDP\_ACC.1 and FDP\_ACF.1 in the same way: only the Personalization Agent is allowed to write the data of the groups EF.DG1 to EF.DG16 of the logical MRTD (FDP\_ACF.1.2, rule 1) and terminals are not allowed to modify any of the data groups EF.DG1 to EF.DG16 of the logical MRTD (cf. FDP\_ACF.1.4). The SFR FMT\_SMR.1 lists the roles (including Personalization Agent) and the SFR FMT\_SMF.1 lists the TSF management functions (including Personalization). The authentication of the terminal as Personalization Agent shall be performed by TSF according to SRF FIA\_UAU.4, FIA\_UAU.5 and FIA\_UAU.6 using either FCS\_COP.1/ENC and FCS\_COP.1/MAC or FCS\_COP.1/AUTH.

The security objective **OT.Data\_Int** "Integrity of personal data" requires the TOE to ensure that the inspection system is able to detect any modification of the transmitted logical MRTD data by means of the BAC mechanism. The SFR FIA\_UAU.6, FDP\_UCT.1 and FDP\_UIT.1 requires the protection of the transmitted data by means of secure messaging implemented by the cryptographic functions according to FCS\_CKM.1, FCS\_COP.1/SHA, FCS\_RND.1 (for key generation), and FCS\_COP.1/ENC and FCS\_COP.1/MAC for the ENC\_MAC\_Mode. The SFR FMT\_MTD.1/KEY\_WRITE requires the Personalization Agent to establish the Document Basic Access Keys in a way that they cannot be read by anyone in accordance to FMT\_MTD.1/KEY\_READ.

**OT. Data\_Conf** The security objective **OT.Data\_Conf** "Confidentiality of personal data" requires the TOE to ensure the confidentiality of the logical MRTD data



Security target Lite for Ref.: 2016\_2000023039
IDealPass v2.0.1 BAC Application Page: 59/102

groups EF.DG1 to EF.DG16. The SFR FIA\_UID.1 and FIA\_UAU.1 allow only those actions before identification respective authentication which do not violate OT.Data\_Conf. The read access to the logical MRTD data is defined by the FDP\_ACC.1 and FDP\_ACF.1.2: the successful authenticated Personalization Agent is allowed to read the data of the logical MRTD (EF.DG1 to EF.DG16). FIA\_AFL.1 will block the authentication key after 32 failed authentications to prevent from a brute force attack. The successful authenticated Basic Inspection System is allowed to read the data of the logical MRTD (EF.DG1, EF.DG2 and EF.DG5 to EF.DG16). The SFR FMT\_SMR.1 lists the roles (including Personalization Agent and Basic Inspection System) and the SFR FMT\_SMF.1 lists the TSF management functions (including Personalization for the key management for the Document Basic Access Keys).

The SFR FIA\_UAU.4 prevents reuse of authentication data to strengthen the authentication of the user. The SFR FIA\_UAU.5 enforces the TOE to accept the authentication attempt as Basic Inspection System only by means of the Basic Access Control Authentication Mechanism with the Document Basic Access Keys. Moreover, the SFR FIA\_UAU.6 requests secure messaging after successful authentication of the terminal with Basic Access Control Authentication Mechanism which includes the protection of the transmitted data ENC\_MAC\_Mode by means of the cryptographic functions according to FCS\_COP.1/ENC and FCS\_COP.1/MAC (cf. the SFR FDP\_UCT.1 and FDP\_UIT.1). (for key generation), and FCS\_COP.1/ENC and FCS\_COP.1/MAC for the ENC MAC Mode. The SFR FCS CKM.1, FCS CKM.4, FCS COP.1/SHA and FCS RND.1 establish the key management for the secure messaging keys. The FMT\_MTD.1/KEY\_WRITE addresses the key management FMT\_MTD.1/KEY\_READ prevents reading of the Document Basic Access Keys.

Note, neither the security objective OT.Data\_Conf nor the SFR FIA\_UAU.5 requires the Personalization Agent to use the Basic Access Control Authentication Mechanism or secure messaging.

**OT.Identification** The security objective **OT.Identification** "Identification and Authentication of the TOE" address the storage of the IC Identification Data uniquely identifying the MRTD's chip in its non-volatile memory. This will be ensured by TSF according to SFR FAU\_SAS.1.

Furthermore, the TOE shall identify itself only to a successful authenticated Basic Inspection System in Phase 4 "Operational Use". The SFR FMT\_MTD.1/INI\_ENA allows only the Manufacturer to write Initialization Data and Pre-personalization Data (including the Personalization Agent key). The SFR FMT\_MTD.1/INI\_DIS allows the Personalization Agent to disable Initialization Data if their usage in the phase 4 "Operational Use" violates the security objective OT.Identification. FIA\_AFL.1 will block the authentication key after 32 failed authentications to prevent from a brute force attack. The SFR FIA\_UID.1 and FIA\_UAU.1 do not allow reading of any data uniquely identifying the MRTD's chip before successful authentication of the Basic Inspection Terminal and will stop communication after unsuccessful authentication attempt.

**OT.Prot\_Abuse-Func** The security objective **OT.Prot\_Abuse** Func "Protection against Abuse of Functionality" is ensured by the SFR FMT\_LIM.1 and FMT\_LIM.2



Security target Lite for	Ref.: 2016_2000023039
IDealPass v2.0.1 BAC Application	Page: <b>60/102</b>

which prevent misuse of test functionality of the TOE or other which may not be used after TOE Delivery.

- **OT.Prot\_Inf\_Leak** The security objective **OT.Prot\_Inf\_Leak** "Protection against Information Leakage" requires the TOE to protect confidential TSF data stored and/or processed in the MRTD's chip against disclosure:
  - by measurement and analysis of the shape and amplitude of signals or the time between events found by measuring signals on the electromagnetic field, power consumption, clock, or I/O lines, which is addressed by the SFR FPT EMS.1,
  - by forcing a malfunction of the TOE, which is addressed by the SFR FPT\_FLS.1 and FPT\_TST.1, and/or
  - by a physical manipulation of the TOE, which is addressed by the SFR FPT\_PHP.3.
- **OT.Prot\_Phys-Tamper** The security objective **OT.Prot\_Phys-Tamper** "Protection against Physical Tampering" is covered by the SFR FPT\_PHP.3.
- **OT.Prot\_Malfunction** The security objective **OT.Prot\_Malfunction** "Protection against Malfunctions" is covered by
  - the SFR FPT\_TST.1 which requires self tests to demonstrate the correct operation and tests of authorized users to verify the integrity of TSF data and TSF code, and
  - the SFR FPT\_FLS.1 which requires a secure state in case of detected failure or operating conditions possibly causing a malfunction.
- **OT.Chip\_Auth\_Proof** The security objective "OT.Chip\_Auth\_Proof" is ensured by Active Authentication defined by FCS\_COP.1/AA\_SIGN, FIA\_API.1/AAP and by



Security target Lite for	Ref.: 2016_2000023039
IDealPass v2.0.1 BAC Application	Page: <b>61/102</b>

FCS\_COP.1/SHA, FMT\_MTD.1/KEY\_WRITE and FMT\_MTD.1/KEY\_READ for the generation of the RSA and ECDSA Signature.

## 6.3.2 Rationale tables of Security Objectives and SFRs

Security Objectives	Security Functional Requirements	Rationale
OT.AC Pers	FCS CKM.1, FCS CKM.4, FCS COP.1/SHA, FCS COP.1/ENC, FCS COP.1/AUTH, FCS COP.1/MAC, FIA UAU.4, FIA UAU.5, FIA UAU.6, FDP ACC.1, FDP ACF.1, FDP UCT.1, FDP UIT.1, FMT SMF.1, FMT SMR.1, FMT MTD.1/KEY WRITE, FMT MTD.1/KEY READ, FPT FLS.1, FPT PHP.3, FCS RND.1, FPT EMS.1	Section 6.3.1.1
OT.Data Int	FCS CKM.1, FCS COP.1/SHA, FCS COP.1/ENC, FCS COP.1/AUTH, FCS COP.1/MAC, FIA UAU.4, FIA UAU.5, FIA UAU.6, FDP ACC.1, FDP ACF.1, FDP UCT.1, FDP UIT.1, FMT SMF.1, FMT SMR.1, FMT MTD.1/KEY WRITE, FMT MTD.1/KEY READ, FCS RND.1	Section 6.3.1.1
OT. Data Conf	FCS CKM.1, FCS CKM.4, FCS COP.1/SHA, FCS COP.1/ENC, FCS COP.1/MAC, FIA UID.1, FIA AFL.1, FIA UAU.1, FIA UAU.4, FIA UAU.5, FIA UAU.6, FDP ACC.1, FDP ACF.1, FDP UCT.1, FDP UIT.1, FMT SMF.1, FMT SMR.1, FMT MTD.1/KEY WRITE, FMT MTD.1/KEY READ, FCS RND.1	Section 6.3.1.1
OT.Identification	FIA UID.1, FIA AFL.1, FIA UAU.1, FMT MTD.1/INI ENA, FMT MTD.1/INI DIS, FAU SAS.1	Section 6.3.1.1
OT.Prot Abuse- Func	FMT_LIM.1, FMT_LIM.2	Section 6.3.1.1
OT.Prot Inf Leak	FPT FLS.1, FPT PHP.3, FPT TST.1, FPT EMS.1	Section 6.3.1.1
OT.Prot Phys- Tamper	FPT_PHP.3	Section 6.3.1.1
OT.Prot Malfunction	FPT_FLS.1, FPT_TST.1	Section 6.3.1.1
OT.Chip Auth Proof	FCS COP.1/SHA, FMT MTD.1/KEY WRITE, FMT MTD.1/KEY READ, FCS COP.1/AA SIGN, FIA API.1/AAP	Section 6.3.1.1

**Table 7 - Security Objectives and SFRs - Coverage** 



Security target Lite for Ref.: 2016\_2000023039
IDealPass v2.0.1 BAC Application Page: 62/102

Security Functional Requirements	Security Objectives	Rationale
FCS CKM.1	OT.AC Pers, OT.Data Int, OT. Data Conf	
FCS CKM.4	OT.AC Pers, OT. Data Conf	
FCS COP.1/SHA	OT.AC Pers, OT.Data Int, OT. Data Conf, OT.Chip Auth Proof	
FCS COP.1/ENC	OT.AC Pers, OT.Data Int, OT. Data Conf	
FCS COP.1/AUTH	OT.AC Pers, OT.Data Int	
FCS COP.1/MAC	OT.AC Pers, OT.Data Int, OT. Data Conf	
FIA UID.1	OT. Data Conf, OT.Identification	
FIA UAU.1	OT. Data Conf, OT.Identification	
FIA UAU.4	OT.AC Pers, OT.Data Int, OT. Data Conf	
FIA UAU.5	OT.AC Pers, OT.Data Int, OT. Data Conf	
FIA UAU.6	OT.AC Pers, OT.Data Int, OT. Data Conf	
FIA AFL.1	OT. Data Conf, OT.Identification	
FIA API.1/AAP	OT.Chip Auth Proof	
FDP ACC.1	OT.AC Pers, OT.Data Int, OT. Data Conf	
FDP ACF.1	OT.AC Pers, OT.Data Int, OT. Data Conf	
FDP_UCT.1	OT.AC Pers, OT.Data Int, OT. Data Conf	
FDP_UIT.1	OT.AC Pers, OT.Data Int, OT. Data Conf	
FMT_SMF.1	OT.AC Pers, OT.Data Int, OT. Data Conf	
FMT SMR.1	OT.AC Pers, OT.Data Int, OT. Data Conf	
FMT_LIM.1	OT.Prot Abuse-Func	
FMT_LIM.2	OT.Prot Abuse-Func	
FMT MTD.1/INI ENA	OT.Identification	



Security target Lite for	Ref.: 2016_2000023039
IDealPass v2.0.1 BAC Application	Page: <b>63/102</b>

Security Functional Requirements	Security Objectives	Rationale
FMT MTD.1/INI DIS	OT.Identification	
FMT MTD.1/KEY WRITE	OT.AC Pers, OT.Data Int, OT. Data Conf, OT.Chip Auth Proof	
FMT MTD.1/KEY READ	OT.AC Pers, OT.Data Int, OT. Data Conf, OT.Chip Auth Proof	
FPT_EMS.1	OT.AC Pers, OT.Prot Inf Leak	
FPT_FLS.1	OT.AC Pers, OT.Prot Inf Leak, OT.Prot Malfunction	
FPT_PHP.3	OT.AC Pers, OT.Prot Inf Leak, OT.Prot Phys-Tamper	
FPT_TST.1	OT.Prot Inf Leak, OT.Prot Malfunction	
FAU SAS.1	OT.Identification	
FCS RND.1	OT.AC Pers, OT.Data Int, OT. Data Conf	
FCS COP.1/AA SIGN	OT.Chip Auth Proof	

**Table 8 - SFRs and Security Objectives** 



Security target Lite for Ref.: 2016\_2000023039
IDealPass v2.0.1 BAC Application Page: 64/102

# 6.3.3 Dependencies

## **6.3.3.1** SFRs dependencies



Security target Lite for Ref.: 2016\_2000023039
IDealPass v2.0.1 BAC Application Page: 65/102

Requirements	CC Dependencies	Satisfied Dependencies
FCS_CKM.1	(FCS_CKM.2 or FCS_COP.1) and (FCS_CKM.4)	FCS CKM.4, FCS COP.1/SHA, FCS COP.1/ENC, FCS COP.1/AUTH, FCS COP.1/MAC
FCS_CKM.4	(FCS_CKM.1 or FDP_ITC.1 or FDP_ITC.2)	FCS CKM.1
FCS COP.1/SHA	(FCS_CKM.1 or FDP_ITC.1 or FDP_ITC.2) and (FCS_CKM.4)	FCS CKM.1, FCS CKM.4
FCS COP.1/ENC	(FCS_CKM.1 or FDP_ITC.1 or FDP_ITC.2) and (FCS_CKM.4)	FCS CKM.1, FCS CKM.4
FCS COP.1/AUTH	(FCS_CKM.1 or FDP_ITC.1 or FDP_ITC.2) and (FCS_CKM.4)	
FCS COP.1/MAC	(FCS_CKM.1 or FDP_ITC.1 or FDP_ITC.2) and (FCS_CKM.4)	FCS CKM.1, FCS CKM.4
FIA UID.1	No dependencies	
FIA UAU.1	(FIA_UID.1)	FIA UID.1
FIA UAU.4	No dependencies	
FIA UAU.5	No dependencies	
FIA UAU.6	No dependencies	
FIA AFL.1	(FIA_UAU.1)	FIA UAU.1
FIA API.1/AAP	No dependencies	
FDP ACC.1	(FDP_ACF.1)	FDP ACF.1
FDP ACF.1	(FDP_ACC.1) and (FMT_MSA.3)	FDP ACC.1
FDP_UCT.1	(FDP_ACC.1 or FDP_IFC.1) and (FTP_ITC.1 or FTP_TRP.1)	FDP ACC.1



Security target Lite for	Ref.: 2016_2000023039
IDealPass v2.0.1 BAC Application	Page: <b>66/102</b>

Requirements	CC Dependencies	Satisfied Dependencies
FDP_UIT.1	(FDP_ACC.1 or FDP_IFC.1) and (FTP_ITC.1 or FTP_TRP.1)	FDP ACC.1
FMT_SMF.1	No dependencies	
FMT_SMR.1	(FIA_UID.1)	FIA UID.1
FMT_LIM.1	(FMT_LIM.1)	FMT_LIM.1
FMT_LIM.2	(FMT_LIM.1)	FMT_LIM.1
FMT MTD.1/INI ENA	(FMT_SMF.1) and (FMT_SMR.1)	FMT SMF.1, FMT SMR.1
FMT MTD.1/INI DIS	(FMT_SMF.1) and (FMT_SMR.1)	FMT SMF.1, FMT SMR.1
FMT MTD.1/KEY WRITE	(FMT_SMF.1) and (FMT_SMR.1)	FMT SMF.1, FMT SMR.1
FMT MTD.1/KEY READ	(FMT_SMF.1) and (FMT_SMR.1)	FMT SMF.1, FMT SMR.1
FPT EMS.1	No dependencies	
FPT_FLS.1	No dependencies	
FPT_PHP.3	No dependencies	
FPT_TST.1	No dependencies	
FAU SAS.1	No dependencies	
FCS RND.1	No dependencies	
FCS COP.1/AA SIGN	(FCS_CKM.1 or FDP_ITC.1 or FDP_ITC.2) and (FCS_CKM.4)	FCS CKM.1, FCS CKM.4

**Table 9 - SFRs dependencies** 



Security target Lite for Ref.: 2016\_2000023039
IDealPass v2.0.1 BAC Application Page: 67/102

#### Rationale for the exclusion of dependencies

- The dependency FCS\_CKM.1 or FDP\_ITC.1 or FDP\_ITC.2 of FCS\_COP.1/AUTH is unsupported. The SFR FCS\_COP.1/AUTH uses the symmetric Personalization Key permanently stored during the Pre-Personalization process (cf. FMT\_MTD.1/INI\_ENA) by the manufacturer. Thus there is neither the necessity to generate or import a key during the addressed TOE lifecycle by the means of FCS CKM.1 or FDP ITC.
- The dependency FCS\_CKM.4 of FCS\_COP.1/AUTH is unsupported. Since the key is permanently stored within the TOE there is no need for FCS\_CKM.4, too.
- The dependency FMT\_MSA.3 of FDP\_ACF.1 is unsupported. The access control TSF according to FDP\_ACF.1 uses security attributes which are defined during the personalization and are fixed over the whole life time of the TOE. No management of these security attribute (i.e. SFR FMT\_MSA.1 and FMT\_MSA.2) is necessary here.
- The dependency FTP\_ITC.1 or FTP\_TRP.1 of FDP\_UCT.1 is unsupported. The SFR FDP\_UCT.1 requires the use secure messaging between the MRTD and the BIS. There is no need for sensitive SFR FTP\_ITC.1, e.g. to require this communication channel to be logically distinct from other communication channels since there is only one channel.
- The dependency FTP\_ITC.1 or FTP\_TRP.1 of FDP\_UIT.1 is unsupported. The FDP\_UIT.1 requires the use secure messaging between the MRTD and the BIS. There is no need for sensitive SFR FTP\_ITC.1, e.g. to require this communication channel to be logically distinct from other communication channels since there is only one channel.

#### 6.3.3.2 SARs dependencies



Security target Lite for Ref.: 2016\_2000023039
IDealPass v2.0.1 BAC Application Page: 68/102

Requirements	CC Dependencies	Satisfied Dependencies
ALC_DVS.2	No dependencies	
ADV FSP.5	(ADV IMP.1) and (ADV TDS.1)	ADV IMP.1, ADV TDS.4
ADV INT.2		ADV IMP.1, ADV TDS.4, ALC TAT.2
ADV TDS.4	(ADV_FSP.5)	ADV FSP.5
ALC CMS.5	No dependencies	
ALC TAT.2	(ADV_IMP.1)	ADV_IMP.1
ATE DPT.3	(ADV_ARC.1) and (ADV_TDS.4) and (ATE_FUN.1)	ADV ARC.1, ADV TDS.4, ATE FUN.1
ADV ARC.1	(ADV_FSP.1) and (ADV_TDS.1)	ADV FSP.5, ADV TDS.4
ADV IMP.1	(ADV_TDS.3) and (ALC_TAT.1)	ADV TDS.4, ALC TAT.2
AGD OPE.1	(ADV_FSP.1)	ADV FSP.5
AGD PRE.1	No dependencies	
ALC CMC.4	(ALC_CMS.1) and (ALC_DVS.1) and (ALC_LCD.1)	ALC DVS.2, ALC LCD.1, ALC CMS.5
ALC DEL.1	No dependencies	
ALC LCD.1	No dependencies	
ASE CCL.1	(ASE_ECD.1) and (ASE_INT.1) and (ASE_REQ.1)	ASE ECD.1, ASE INT.1, ASE REQ.2
ASE ECD.1	No dependencies	
ASE INT.1	No dependencies	
ASE OBJ.2	(ASE_SPD.1)	ASE SPD.1
ASE REQ.2	(ASE_ECD.1) and (ASE_OBJ.2)	ASE ECD.1, ASE OBJ.2
ASE SPD.1	No dependencies	
ASE TSS.1	(ADV_FSP.1) and (ASE_INT.1) and (ASE_REQ.1)	ASE INT.1, ASE REQ.2, ADV FSP.5
ATE COV.2	(ADV_FSP.2) and (ATE_FUN.1)	ATE FUN.1, ADV FSP.5
ATE FUN.1	(ATE_COV.1)	ATE COV.2
ATE IND.2	(ADV_FSP.2) and (AGD_OPE.1) and (AGD_PRE.1) and (ATE_COV.1) and (ATE_FUN.1)	
AVA VAN.3	(ADV_ARC.1) and (ADV_FSP.4) and (ADV_IMP.1) and (ADV_TDS.3) and (AGD_OPE.1) and (AGD_PRE.1) and (ATE_DPT.1)	



Security target Lite for Ref.: 2016\_2000023039
IDealPass v2.0.1 BAC Application Page: 69/102

#### Table 10 - SARs dependencies

### 6.3.4 Rationale for the Security Assurance Requirements

The assurance evaluation level is directly drawn from the Protection Profile for MRTD [R5] and the rationale is directly available in the associated document ([R5]). There is no refinement performed on security assurance requirements. The rational is the following: The EAL4 was chosen to permit a developer to gain maximum assurance from positive security engineering based on good commercial development practices which, though rigorous, do not require substantial specialist knowledge, skills, and other resources. EAL4 is the highest level at which it is likely to be economically feasible to retrofit to an existing product line. EAL4 is applicable in those circumstances where developers or users require a moderate to high level of independently assured security in conventional commodity TOEs and are prepared to incur sensitive security specific engineering costs. The selection of the component ALC\_DVS.2 provides a higher assurance of the security of the MRTD's development and manufacturing especially for the secure handling of the MRTD's material. The component ALC\_DVS.2 augmented to EAL4 has no dependencies to other security requirements. The components augmented to EAL4 are due to the EAL 5 level of the EAC security target.

#### 6.3.4.1 ALC\_DVS.2 Sufficiency of security measures

The selection of the component ALC\_DVS.2 provides a higher assurance of the security of the MRTD's development and manufacturing especially for the secure handling of the MRTD's material. The component ALC\_DVS.2 augmented to EAL4 has no dependencies to other security requirements.

# 6.3.4.2 ADV\_FSP.5 Complete semi-formal functional specification with additional error information

The selection of the component ADV\_FSP.5 provides a complete semiformal functional specification of the TOE with additional error information. This component describes all direct error messages that result from an invocation of an external interface of the TOE and all error messages that does not result form an invocation of an external interface of the TOE.

#### **6.3.4.3 ADV\_INT.2** Well-structured internals

This component is a part of ADV\_TDS.4 and chosen to provide to the developer a low-level description of the design in detail in terms of the function they provide aiming to create an implementation of the TSF from the description.

#### 6.3.4.4 ADV\_TDS.4 Semiformal modular design

The selection of the component ADV\_TDS.4 provides a semiformal modular design of the TOE, supported by informal and explanatory text.



Security target Lite for	Ref.: 2016_2000023039
IDealPass v2.0.1 BAC Application	Page: <b>70/102</b>

### 6.3.4.5 ALC\_CMS.5 Development tools CM coverage

This component was chosen to provide a configuration list for the TOE, including the TOE itself, the SARs, the implementation representation, security flaw reports and resolution status, and the development tools and related information.

#### 6.3.4.6 ALC\_TAT.2 Compliance with implementation standards

This component was chosen to provide the documentation identifying each development tool being used for the TOE, the selected implementation dependent options of each development tool and the implementation standards that are being applied by the developer.

#### 6.3.4.7 ATE\_DPT.3 Testing: modular design

This component was chosen to demonstrate that all TSF modules in the design have been tested.



Security target Lite for Ref.: 2016\_2000023039

IDealPass v2.0.1 BAC Application Page: 71/102

# 7 TOE Summary Specification

## 7.1 TOE Summary Specification

### 7.1.1 Chip security functionalities

#### TSF\_DPM

The chip identification data (O.Identification) is stored in a in the not changeable configuration page area and non-volatile memory. In the same area further TOE configuration data is stored. In addition, user initialization data can be stored in the non-volatile memory during the production phase as well. During the production phase (phase 3 and 4) or after the delivery to the customer (phase 5 or phase 6), the TOE provides the possibility to download, after a successful authentication process, a user specific encryption key and user code and data into the empty (erased) Infineon® SOLID FLASH memory area as specified by the associated control information of the Flash Loader software. The integrity of the loaded data is checked with a signature process. The data to be loaded may be transferred optionally in encrypted form. After finishing the load operation, the Flash Loader can be permanently deactivated, so that no further load operation with the Flash Loader is possible. During operation within a phase the accesses to memories are granted by the MMU controlled access rights and related privilege level. In addition, during each start-up of the TOE the address ranges and access rights are initialized by the STS with predefined values. During the testing phase in production within the secure environment the entire Infineon® SOLID FLASH is deleted.

#### TSF PS

All contents of all memories of the TOE are encrypted on chip to protect against data analysis on stored data as well as on internally transmitted data. In addition the data transferred over the busses, the SFRs and the peripheral devices (CRC, RNG and Timer) are encrypted as well. The memory content and bus encryption is done by the MED using a complex key management and by the memories Infineon® SOLID FLASH, RAM, CACHE and the bus are entirely encrypted. Note that the FLASH contains the firmware only and no user data. Therefore, no data in plain are handled anywhere on the TOE and thus also the two CPUs compute entirely masked. The symmetric cryptographic co-processor is entirely masked as well. The user can define his own key for an Infineon® SOLID FLASH area to protect his data. This user individually chosen key is then delivered by the operating system and included in the dynamic Infineon® SOLID FLASH encryption. The user specified Infineon® SOLID FLASH area is then encrypted with his key and another component.

#### TSF\_PMA

The TOE is equipped with an error detection code (EDC) which covers the memory system of RAM, FLASH and Infineon® SOLID FLASH and includes also the MED, MMU and the bus system. Thus introduced failures are detected and



Security target Lite for	Ref.: 2016_2000023039
IDealPass v2.0.1 BAC Application	Page: <b>72/102</b>

in certain errors are also automatically corrected. In order to prevent accidental bit faults during production in the FLASH, over the data stored in FLASH an EDC value is calculated. If a user tears the card resulting in a power off situation during an Infineon® SOLID FLASH programming operation or if other perturbation is applied, no data or content loss occurs and the TOE restarts power on.

#### TSF\_PLA

The memory access control of the TOE uses a memory management unit (MMU) to control the access to the available physical memory by using virtual memory addresses and to segregate the code and data to a privilege level model. The MMU controls the address permissions of the privileged levels and gives the software the possibility to define different access rights. The address permissions of the privilege levels are controlled by the MMU. In case of an access violation the MMU will trigger a reset and then a trap service routine can react on the access violation. The policy of setting up the MMU and specifying the memory ranges, to a certain extend, for the privilege levels with the exception of the IFX level - is defined from the user software (OS).

#### TSF\_CS

The TOE is equipped with several hardware accelerators and software modules to support the standard symmetric and asymmetric cryptographic operations. This security function is introduced to include the cryptographic operation in the scope of the evaluation as the cryptographic function respectively mathematic algorithm itself is not used from the TOE security policy. On the other hand these functions are of special interest for the use of the hardware as platform for the software. The components are a co-processor supporting the DES and AES algorithms and a combination of a co-processor and software modules to support RSA cryptography, RSA key generation, ECDSA signature generation and verification, ECDH key agreement and EC public key calculation and public key testing.

## 7.1.2 Low level security functionalities

#### TSF\_EXECUTION\_ENVIRONMENT

This security functionality provides a secure execution environment based on the secure operation of CPU that controls the execution flow, detects and reacts to potential security violations. After start-up, this function calls TSF\_BOOT\_AT\_POWER\_UP and waits for a terminal command.

## 7.1.3 Operating system security functionalities

#### TSF\_MEMORY\_MANAGEMENT

This security functionality manages the persistent and volatile memories of the product according to the capacities of the underlying security IC, so as to control access to sensitive content protected by the TOE. TSF\_MEMORY\_MANAGEMENT manages the access to objects (files, directories, data and secrets) stored in



Security target Lite for	Ref.: 2016_2000023039
IDealPass v2.0.1 BAC Application	Page: <b>73/102</b>

FLASH. Access for read or write to RAM and FLASH is impossible from the outside, refer to TSF\_IO\_MANAGEMENT for more information.

Moreover, this security functionality uses TSF\_CRYPTO\_OPERATION to perform cryptographic operations in order to verify the integrity.

# TSF\_BOOT\_AT\_POWER\_UP

This security functionality manages the initialization of the TOE that happens after each reset warm or cold. This security feature performs the following operations:

Test of the following items:

FLASH memory segment

RAM memory

Random Number Generator

Crypto-processor

ATR issuing

Initialization of all modules and applications initialization.

# TSF\_LIFE\_CYCLE\_MANAGEMENT

This security functionality manages the life cycle of the product and provides a secure transition mechanism between states. The various phases to be recognized are pre-personalization, personalization, usage and end of life. The management of the life cycle is performed by writing information in the One-Time Programmable (OTP) memory. The life cycle of the product is composed of 7 phases, more information is available in the dedicated paragraph 3.2 At the end of the fabrication phase, after a test phase, chip test mode is inhibited in a non-reversible way: the data (system or user) are completely under the control of the card operating system. This is true for read, write or modify operations. Tests done during fabrication phase can not be used anymore.

## TSF\_CPLC

This security functionality manages the CPLC area. The CPLC area contains Manufacturing data, pre-personalization data and Personalization data. Manufacturing data are written by the Manufacturer during the Manufacturing phase and contain identification data such as founder ID, chip ID and operating system ID. Pre-Personalization data are written by the Manufacturer and also contains identification data such as the module ID. The CPLC area is a write-only-once area and write access is subject to Manufacturer or Personalization Agent authentication. Read access to the CPLC area is allowed during Personalization phase. During Operational Use phase, the CPLC area read access is only possible after BAC authentication.

## TSF\_MONITORING

This Security Functionality monitors all the events generated by the security IC physical detectors:

Bad CPU usage



Security target Lite for Ref.: 2016\_2000023039
IDealPass v2.0.1 BAC Application Page: 74/102

integrity loss in FLASH, OTP or RAM,

code signature alarm,

fault injection attempt,

watchdog timeout,

access attempt to unavailable or reserved memory areas,

MPU errors,

clock and voltage supply operating changes by the environment,

TOE physical integrity abuse.

Executable code integrity is controlled during its execution through the addition of code redundancies and specific tests. Code consistency is then ensured.

# TSF\_IO\_MANAGEMENT

This security functionality manages Input/Output interfaces by way of contact and contactless. Two protocols are used to communicate:

T=0 protocol, asynchronous, character-oriented half-duplex transmission protocol

T=CL, specific to the contactless, asynchronous, block-oriented half-duplex transmission protocol

A buffer is used for inputs and outputs. It is a reserved memory zone for the communication. Other memories can not be accessed. During a cryp- tographic operation, the access to this buffer is blocked, once the operation is finished, the integrity of the buffer is verified by a CRC.

#### TSF\_ALEA

This security functionality provides random numbers. The random number generation is in conformance to the quality requirements of the french national schemes:

A random number generator compliant with the French Scheme ANSSI requirements for RNG

A random generator of n bytes.

The chip security functionality is compliant with the AIS31 standard. Conforming to the French Scheme ANSSI requirement for RNG, post-treatment is effectued on the RNG chip output, directly by the chip. The RNG chip output provided by the chip s submitted to a posttreatment in order to provide a random number of n bytes.

# 7.1.4 Application security functionalities

## TSF\_KEY\_MANAGEMENT

This security functionality provides secure generation, destruction, replacement and storage of cryptographic keys (KEY, PIN) according to the specification of the product. Each secret is identified by a unique identifier and only manipulated with the help of this identifier by the cryptographic module.

Each secret is associated to a ratification counter. The management of these lasts is made by read/write control of the management of the maximum number of attempts.



Security target Lite for	Ref.: 2016_2000023039
IDealPass v2.0.1 BAC Application	Page: <b>75/102</b>

## TSF\_BAC\_AUTH

This security functionality manages the authentication of the Inspection system to the TOE, based on the Document Basic Access Keys. TSF\_BAC\_AUTH performs the Basic Access Control mechanism, as described in [R9], in order to authenticate the Inspection System. TSF\_BAC\_AUTH calls TSF\_CRYPTO\_OPERATION in order to perform the related cryptographic operations.

#### TSF\_SYM\_AUTH

This security functionality manages the authentication of a user to the TOE, based on the TDES or AES keys related to this user, during the personalization phase. TSF\_SYM\_AUTH performs an authentication mechanism based on TDES or AES. TSF\_SYM\_AUTH calls TSF\_CRYPTO\_OPERATION in order to perform the related cryptographic operations.

# TSF\_CRYPTO\_OPERATION

This security functionality performs high level cryptographic operations:

Encryption/decryption;

Integrity verification;

Secret decryption;

Authentication cryptogram creation/verification;

Key derivation;

Hash value calculation.

#### **TSF ACTIVE AUTH**

This security function manages the capability of the TOE to authenticate itself to the terminal using the Active Authentication Protocol as defined in R9. TSF\_ACTIVE\_AUTH calls TSF\_CRYPTO\_OPERATION in order to perform the related cryptographic operations

# 7.2 SFRs and TSS

## 7.2.1 SFRs and TSS - Rationale

#### 7.2.1.1 Security Functional Requirements

**FCS\_CKM.1** is met by TSF\_CRYPTO\_OPERATION, which performs, as described in [R9], normative appendix 5 Document Basic Access Key Derivation Algorithm to generate session keys of 112 bits. FCS\_CKM.1 is also met by TSF\_KEY\_MANAGEMENT, which ensures the protection of the keys during generation.

**FCS\_CKM.4** is met by TSF\_KEY\_MANAGEMENT and by TSF\_MEMORY\_MANAGEMENT, as TSF\_KEY\_MANAGEMENT manages the secure



Security target Lite for	Ref.: 2016_2000023039
IDealPass v2.0.1 BAC Application	Page: <b>76/102</b>

destruction of secret by calling TSF\_MEMORY\_MANAGEMENT, and TSF\_MEMORY\_MANAGEMENT manages E<sup>2</sup>PROM erasure.

- **FCS\_COP.1/SHA** is met by TSF\_CS, TSF\_CRYPTO\_OPERATION, which performs the SHA-1, SHA-224 and SHA-256 ,**SHA 384 and SHA 512** algorithms in conformance with [R16] to calculate a hash value, as required by FCS\_COP.1/SHA.
- **FCS\_COP.1/ENC** is met by TSF\_CS, TSF\_CRYPTO\_OPERATION, which performs TDES encryption and decryption, in conformance with FIPS 46-3 [R14]] and [R9] normative appendix 5, A5.3, in order to achieve secure messaging confidentiality, as required by FCS\_COP.1/ENC.
- **FCS\_COP.1/AUTH** is met by TSF\_CS, TSF\_CRYPTO\_OPERATION and TSF\_SYM\_AUTH, which performs symmetric authentication encryption and decryption, in order to achieve the authentication of the user during personalization phase, as required by FCS\_COP.1/AUTH.
- **FCS\_COP.1/MAC** is met by TSF\_CS, TSF\_CRYPTO\_OPERATION, which performs Retail MAC in conformance with ISO 9797 (MAC algorithm 3, block cipher DES, Sequence Message Counter, padding mode 2) in order to achieve secure messaging integrity, as required by FCS\_COP.1/MAC.
- **FIA\_UID.1** is met by TSF\_BOOT\_AT\_POWER\_UP, which manage the initialization of the communication with the card and by TSF\_LIFE\_CYCLE\_MANAGEMENT, which manages the card life cycle, and TSF\_CPLC, which manages the CPLC area where the initialization and pre-personalization data are stored.
- **FIA\_UAU.1** is met by TSF\_BOOT\_AT\_POWER\_UP and TSF\_EXECUTION\_ENVIRONMENT, which manage the initialization of the communication with the card, by TSF\_CPLC, which manages the area where the initialization and pre-personalization data are stored and by TSF\_BAC\_AUTH and TSF\_SYM\_AUTHwhich manage user authentication (and thus key selection).
- **FIA\_UAU.4** is met TSF\_BAC\_AUTH and TSF\_SYM\_AUTH, TSF\_CRYPTO\_OPERATION and TSF\_ALEA which ensure that each authentication of a user is performed using a random challenge, which prevents reuse of the authentication data.
- **FIA\_UAU.5** is met by TSF\_BAC\_AUTH, TSF\_SYM\_AUTH and TSF\_CRYPTO\_OPERATION, which support all the authentication mechanisms required by FIA\_UAU.5, and by TSF\_EXECUTION\_ENVIRONMENT which ensures that only commands consistent with the security state of the card are accepted.
- **FIA\_UAU.6** is met by TSF\_CRYPTO\_OPERATION, which provide the reauthentication mechanism by means of the secure messaging, and by



Security target Lite for	Ref.: 2016_2000023039
IDealPass v2.0.1 BAC Application	Page: <b>77/102</b>

TSF\_EXECUTION\_ENVIRONMENT which ensures that only commands consistent with the security state of the card are accepted.

- **FIA\_AFL.1** is met by TSF\_KEY\_MANAGEMENT, which ensures, when a counter is related to an authentication key, that the counter is incremented in case of authentication failure, that the counter is reinitialized in case of authentication success and that the authentication key is blocked in case of 32 successive authentication attempts.
- **FIA\_API.1/AAP** is met by TSF\_ACTIVE\_AUTH, which supports TOE authentication to the terminal using the Active Authentication Protocol as defined in R9. FIA\_API.1/AAP is met by TSF\_CRYPTO\_OPERATION which supports the SFR by providing cryptographic features.

Class FDP User Data Protection

- **FDP\_ACC.1** is met by TSF\_PLA, TSF\_IO\_MANAGEMENT, which ensures that all the access conditions, such as user authentication or secure messaging, are fulfilled before authorizing access to an object, and by TSF\_EXECUTION\_ENVIRONMENT, which verify that each received command security status is consistent with the security status of the TOE.
- **FDP\_ACF.1** is met by TSF\_PLA, TSF\_IO\_MANAGEMENT, which ensures that all the access conditions, such as user authentication or secure messaging, are fulfilled before authorizing access to an object, and by TSF\_EXECUTION\_ENVIRONMENT, which verify that each received command security status is consistent with the security status of the TOE.
- **FDP\_UCT.1** is met by TSF\_BAC\_AUTH and TSF\_CRYPTO\_OPERATION, which ensures that a secure messaging in integrity and confidentiality is established after BAC Authentication, therefore enabling to protect transmitted and received data from disclosure and by TSF\_EXECUTION\_ENVIRONMENT, which verifies the security status of the received command, and will therefore detect if secure messaging is interrupted.
- **FDP\_UIT.1** is met by TSF\_BAC\_AUTH and TSF\_CRYPTO\_OPERATION, which ensures that a secure messaging in integrity and confidentiality is established after BAC Authentication, therefore enabling to protect transmitted and received data from modification and by TSF\_EXECUTION\_ENVIRONMENT, which verifies the security status of the received command, and will therefore detects if secure messaging is interrupted.
- **FMT\_SMF.1** is met by TSF\_LIFE\_CYCLE\_MANAGEMENT, which manages a life cycle that includes a pre-personalization (initialization) and a personalization phase, and by TSF\_PLA, TSF\_EXECUTION\_ENVIRONMENT, which ensures that



Security target Lite for	Ref.: 2016_2000023039
IDealPass v2.0.1 BAC Application	Page: <b>78/102</b>

only the AIP application is selectable in pre-personalization (initialization) and personalization phases.

- **FMT\_SMR.1** is met by TSF\_BAC\_AUTH and TSF\_SYM\_AUTH, which provide user authentication mechanism and by TSF\_KEY\_MANAGEMENT, which manages the identification number of the secret, therefore allowing the TOE to maintain different user roles.
- **FMT\_LIM.1** is met by TSF\_PS, TSF\_EXECUTION\_ENVIRONMENT and TSF\_BOOT\_AT\_POWER\_UP as those security functions provide test features of the TOE after TOE delivery, which do not allow disclosure or unauthorized manipulation of TSF data, user data, software or any other substantial information.
- **FMT\_LIM.2** is met by TSF\_PS, TSF\_EXECUTION\_ENVIRONMENT and TSF\_BOOT\_AT\_POWER\_UP as those security functions provide test features of the TOE after TOE delivery, which do not allow disclosure or unauthorized manipulation of TSF data, user data, software or any other substantial information.
- **FMT\_MTD.1/INI\_ENA** is met by TSF\_CPLC, which manages the area where the initialization and pre-personalization data are written.
- **FMT\_MTD.1/INI\_DIS** is met by TSF\_CPLC, which manages the area where initialization and pre-personalization data are written and also ensures that no access to those data is allowed during Operational Use phase before BAC authentication, by TSF\_LIFE\_CYCLE\_MANAGEMENT, which manages the area where the life cycle phase is written, and by TSF\_SYM\_AUTH, which ensures that the Personalization Agent is authenticated during the personalization phase: when the Personalization Agent switches the card from Personalization phase to Operational Use phase, he will disable free external access to the CPLC area.
- **FMT\_MTD.1/KEY\_WRITE** is met by TSF\_IO\_MANAGEMENT which ensures that all the access conditions, such as user authentication, are fulfilled before authorizing access to an object, and by TSF\_SYM\_AUTH, which ensures that the personalization Agent is authenticated.
- **FMT\_MTD.1/KEY\_READ** is met by TSF\_IO\_MANAGEMENT which ensures that all the access conditions to an object, such as never for instance, are respected. FMT\_MTD.1/KEY\_READ is also supported by TSF\_KEY\_MANAGEMENT which ensures that operations on secret keys do not allow any read access to those keys.
- **FPT\_EMS.1** is met by TSF\_PMA, TSF\_EXECUTION\_ENVIRONMENT which provides interruption in order to avoid information leakage trough observation of emanation. FPT\_EMS.1 is also met by TSF\_CRYPTO\_OPERATION and



Security target Lite for	Ref.: 2016_2000023039
IDealPass v2.0.1 BAC Application	Page: <b>79/102</b>

TSF\_KEY\_MANAGEMENT which ensure secure execution of cryptographic operations on keys such as the Personalization Agent Authentication Key.

- **FPT\_FLS.1** is met by TSF\_DPM and TSF\_MONITORING which ensure that a secure state of the TOE (whether by reset or card termination) is maintained whenever a default or an anomaly is detected. FPT\_FLS.1 is also met by TSF\_EXECUTION\_ENVIRONMENT which ensures the detection of a tampering attempt, of a default or of an anomaly.
- **FPT\_PHP.3** is met by TSF\_EXECUTION\_ENVIRONMENT, TSF\_MONITORING, TSF\_DPM and TSF\_PMA which monitor the TOE and react when a security event is detected, therefore protecting the TOE from probing or physical manipulation.
- **FPT\_TST.1** is met by TSF\_BOOT\_AT\_POWER\_UP which automatically performs testing of critical elements of the TOE at power-up. FPT\_TST.1 is also met by TSF\_EXECUTION\_ENVIRONMENT which tests the integrity of accessed objects.
- **FAU\_SAS.1** is met by TSF\_LIFE\_CYCLE\_MANAGEMENT, which manages the write-only-once OTP area where TOE parameters, such as the life phase, are written, and by TSF\_CPLC, which manages the write-only-once CPLC area where TOE identification data are written.
- **FCS\_RND.1** FCS\_RND.1 is met by TSF\_ALEA which generates random numbers using a random number generator that complies with the AIS31 Class P2 quality metric.
- FCS\_COP.1/AA\_SIGN is met by TSF\_CRYPTO\_OPERATION which performs the SHA-1, SHA-224 and SHA-256 , SHA 384 and SHA 512 algorithms in



Security target Lite for	Ref.: 2016_2000023039
IDealPass v2.0.1 BAC Application	Page: <b>80/102</b>

conformance with [R16] to calculate a hash value, as required by  $FCS\_COP.1/SHA$ .

# 7.2.2 Association tables of SFRs and TSS



Security target Lite for Ref.: 2016\_2000023039
IDealPass v2.0.1 BAC Application Page: 81/102

Security Functional Requirements	TOE Summary Specification
FCS_CKM.1	TSF CRYPTO OPERATION, TSF KEY MANAGEMENT
FCS CKM.4	TSF KEY MANAGEMENT, TSF MEMORY MANAGEMENT
FCS COP.1/SHA	TSF CRYPTO OPERATION, TSF CS
FCS COP.1/ENC	TSF CRYPTO OPERATION, TSF CS
FCS COP.1/AUTH	TSF SYM AUTH, TSF CRYPTO OPERATION, TSF CS
FCS COP.1/MAC	TSF CRYPTO OPERATION, TSF CS
FIA UID.1	TSF BOOT AT POWER UP, TSF LIFE CYCLE MANAGEMENT, TSF CPLC
FIA UAU.1	TSF EXECUTION ENVIRONMENT, TSF BOOT AT POWER UP, TSF BAC AUTH, TSF SYM AUTH
FIA UAU.4	TSF BAC AUTH, TSF ALEA, TSF SYM AUTH, TSF CRYPTO OPERATION
FIA UAU.5	TSF BAC AUTH, TSF SYM AUTH, TSF CRYPTO OPERATION, TSF EXECUTION ENVIRONMENT
FIA UAU.6	TSF EXECUTION ENVIRONMENT, TSF CRYPTO OPERATION
FIA AFL.1	TSF KEY MANAGEMENT
FIA API.1/AAP	TSF CRYPTO OPERATION, TSF ACTIVE AUTH
FDP ACC.1	TSF IO MANAGEMENT, TSF EXECUTION ENVIRONMENT, TSF PLA
FDP ACF.1	TSF EXECUTION ENVIRONMENT, TSF IO MANAGEMENT, TSF PLA
FDP UCT.1	TSF EXECUTION ENVIRONMENT, TSF BAC AUTH, TSF CRYPTO OPERATION
FDP_UIT.1	TSF CRYPTO OPERATION, TSF BAC AUTH, TSF EXECUTION ENVIRONMENT
FMT_SMF.1	TSF EXECUTION ENVIRONMENT, TSF LIFE CYCLE MANAGEMENT, TSF PLA
FMT_SMR.1	TSF BAC AUTH, TSF SYM AUTH, TSF KEY MANAGEMENT
FMT_LIM.1	TSF EXECUTION ENVIRONMENT, TSF BOOT AT POWER UP, TSF PS



Security target Lite for	Ref.: 2016_2000023039
IDealPass v2.0.1 BAC Application	Page: <b>82/102</b>

Security Functional Requirements	TOE Summary Specification
FMT_LIM.2	TSF EXECUTION ENVIRONMENT, TSF BOOT AT POWER UP
FMT MTD.1/INI ENA	TSF CPLC
FMT MTD.1/INI DIS	TSF CPLC, TSF LIFE CYCLE MANAGEMENT, TSF SYM AUTH
FMT MTD.1/KEY WRITE	TSF IO MANAGEMENT, TSF SYM AUTH
FMT MTD.1/KEY READ	TSF MEMORY MANAGEMENT
FPT EMS.1	TSF EXECUTION ENVIRONMENT, TSF KEY MANAGEMENT, TSF CRYPTO OPERATION, TSF PMA
FPT_FLS.1	TSF EXECUTION ENVIRONMENT, TSF MONITORING, TSF DPM
FPT_PHP.3	TSF EXECUTION ENVIRONMENT, TSF MONITORING, TSF PMA, TSF DPM
FPT_TST.1	TSF BOOT AT POWER UP, TSF EXECUTION ENVIRONMENT
FAU SAS.1	TSF LIFE CYCLE MANAGEMENT, TSF CPLC
FCS RND.1	TSF ALEA
FCS COP.1/AA SIGN	TSF CRYPTO OPERATION

Table 11 - SFRs and TSS - Coverage



Security target Lite for	Ref.: 2016_2000023039
IDealPass v2.0.1 BAC Application	Page: <b>83/102</b>

# 8 Statement of compatibility

The statement of compatibility address the specific requirements for composite evaluation as stated in the document "Composite product evaluation for Smartcards and similar devices" [R12]. The rational explaining how these specific requirements are addressed is presented in the same logical order than the work item stated in [R12].

# 8.1 Separation of the Platform-TSF

This section describes the separation of relevant security functionality described in the ST of the Infineon Technologies M7892 B11 platform with specific IC dedicated software and optional RSAv1.02.013, EC v1.02.013, SHA-2 v1.01 and Toolbox v1.02.013 libraries being used by this ST. The security functionality provided by the IC platform is summarized in [R8], chapter 7. The following table lists the relevant security functionality of the platform regarding cryptography with regards to those of the composite TOE defined in the present ST.

Platform functionality	Usage by the composite TOE
Device Phase	This functionality is automatically triggered at start'up. The
Management	composite TOE takes over with its functionality TSF_CPLC.
Protection against	This functionality is directly identified by the composite TOE
Logical Attacks	through its security functionalities TSF_BAC_AUTH,
	TSF_SYM_AUTH, TSF_ACTIVE_AUTH
Protection against	This functionality is used by the composite TOE functionality
Snooping	TSF_KEY_MANAGEMENT, as a hardware underlying
	mechanism.
Protection against	This functionality is directly identified by the composite TOE
Modifying Attacks	through its functionalities TSF_EXECUTION_ENVIRONMENT
	and TSF_MONITORING
Cryptographic Support	The TDES functionality is directly identified by the composite TOE through its functionality TSF_CS which is used by
	TSF_CRYPTO_OPERATION. The SHA functionality is directly
	identified by the composite TOE through its functionality TSF_CS
	which is used by TSF_CRYPTO_OPERATION.
	The TRNG functionality is directly identified by the composite TOE
	through its functionality TSF_CS and used by
	TSF_CRYPTO_OPERATION.
	The AES functionality is not used. RSA and Elliptic Curve
	functionalities are not used.

Table 1: Coverage of IC platform functionality

In the following table the SFRs of the IC platform are designated as "relevant" or "used by this composite ST". The table also lists explicitly irrelevant Platform-SFRs not being used by the Composite-ST.



Security target Lite for Ref.: 2016\_2000023039
IDealPass v2.0.1 BAC Application Page: 84/102

Platform SFRs	Usage by TOE, TOE-SFR
FRU_FLT.2	Internal IC mechanism. Supporting TSF_PMA
FPT_FLS.1	TSF_PS, TSF_PMA, TSF_PLA, TSF_CS
FMT_LIM.1	TSF_DPM
FMT_LIM.2	TSF_DPM
FAU_SAS.1	TSF_DPM, , TSF_CPLC ,FAU_SAS.1
FPT_PHP.3	TSF_DPM, TSF_PS, TSF_PMA, TSF_PLA, TSF_CS, TSF_PHY / FPT_PHP.3
FDP_ITT.1	Internal IC mechanism. Supporting TSF_DPM, TSF_PS, TSF_PMA, TSF_PLA, TSF_CS, TSF_CRYPTO_OPERATION
FPT_ITT.1	Internal IC mechanism. Supporting TSF_DPM, TSF_PS, TSF_PMA, TSF_CRYPTO_OPERATION
FDP_IFC.1	Internal IC mechanism. Supporting TSF_PS, TSF_PMA, TSF_PLA, TSF_CRYPTO_OPERATION
FCS_RNG.1	TSF_ALEAS / FCS_RND.1
FPT_TST.2	TSF_PMA, TSF_CS
FDP_ACC.1	TSF_DPM, TSF_PMA, TSF_PLA, FDP_ACC.1
FDP_ACF.1	TSF_DPM, TSF_PMA, TSF_PLA, FDP_ACF.1
FMT_SMF.1	TSF_DPM, TSF_PMA, TSF_PLA,, FMT_SMF.1
FCS_COP.1	TSF_CS
FCS_CKM.1	Irrelevant. Unused for TOE SFRs
FDP_SDI.1	TSF_PMA
FDP_SDI.2	TSF_PMA
FMT_MSA.3	Irrelevant. Unused for TOE SFRs.
FMT_MSA.1	Irrelevant. Unused for TOE SFRs.

**Table 2: Coverage of IC platform SFRs** 

# 8.2 Statement of compatibility for the security assurance requirements

This statement of compatibility address the requirement specified in [R12] for the security assurance requirements.

The security requirement for the underlying IC M7892 B11 specified in its security target [R8] is EAL6 augmented with the following component: ALC\_FLR.1 where the security assurance requirement for the composite TOE is EAL4+ augmented with the following components:

- ADV\_FSP.5,
- ADV\_INT.2,
- ADV\_TDS.4,
- ALC\_CMS.5,
- ALC\_DVS.2,
- ALC TAT.2,
- ATE DPT.3

.

Therefore, the security assurance requirements for the composite TOE represent a subset of the security assurance requirements of the underlying platform.



Security target Lite for	Ref.: 2016_2000023039
IDealPass v2.0.1 BAC Application	Page: <b>85/102</b>

# 8.3 Statement of compatibility for the security environment and the objectives

# 8.3.1 Objectives

There is no conflict between security objectives of the Composite Security Target and the IC Security Target. All IC platform objectives are relevant, even if some of them are partially used (O.Add-Functions and O.Mem-Access).

Objectives for the IC	Objectives for the composite TOE	Remarks
O.Leak-Inherent	OT.Prot_Inf_Leak	Objective covering also O.Leak-Forced
O.Phys-Probing	OT.Prot_Phys-Tamper	Objective covering also O.Phys-Manipulation
O.Malfunction	OT.Prot_Malfunction	Full coverage
O.Phys-Manipulation	OT.Prot_Phys-Tamper	Objective covering also O.Phys-Probing
O.Leak-Forced	OT.Prot_Inf_Leak	Objective covering also O.Leak-Inherent
O.Abuse-Func	OT.Prot_Abuse-Func	Full coverage
O.Identification	OT.Identification	Full coverage
O.RND	No equivalent as the final composite TOE does not aim to offer random number generation, but to use the one offered by the IC	
O.Add-Functions	No equivalent as the final composite TOE does not aim to offer cryptographic services, but to use the ones offered by the IC	O.Add-Functions contributes to : OT_Data_Conf
O.Mem Access	No equivalent as the final composite TOE uses the hardware functionality for a final purpose : enforce the Extended Access Control specified through : OT.Sens_Data_Conf.	O.Mem-Access contributes to OT.Data_Conf and OT.AC_Pers
OE.Plat-Appl		Covered through ADV. Not an objective on the operational environment
OE.Resp-Appl		Covered through ADV/ALC/ATE/AVA. Not an objective on the operational environment
OE.Process-Sec-IC	OE.MRTD_Manufact, OE.MRTD_ Delivery	Full coverage

Table 3: Coverage of IC platform objectives

Note that all additional objectives on the environment for the composite TOE are for the operational environment, and do not contradict the IC objectives.



Security target Lite for	Ref.: 2016_2000023039
IDealPass v2.0.1 BAC Application	Page: <b>86/102</b>

# 8.3.2 Threats

There is no conflict between threats of the Composite Security Target and the IC Security Target.

Threats for the IC	Threats for the composite TOE	Remarks
T.Leak-Inherent	T.Information_Leakage	Threats also including T.Leak-Forced
T.Phys-Probing	T.Phys-Tamper	Threats also including T.Phys-Manipulation
T.Malfunction	T.Malfunction	Full match
T.Phys-Manipulation	T.Phys-Tamper	Threats also including T.Phys-Probing
T.Leak-Forced	T.Information_Leakage	Threats also including T.Leak-Inherent
T.Abuse-Func	T.Abuse-Func	Full match
T.RND	No equivalent as this threats is already covered by the IC internal mechanism (O.RND and FCS_RNG.1)	
T.Mem-Access	T.Skimming, T.Forgery	The two identified threats for the composite TOE address a more specific risk, however, the main principle remain the same.

**Table 4: Coverage of threats** 

# 8.3.3 Organisational security policies

There is no conflict between OSPs of the Composite Security Target and the IC Security Target.

OSPs for the IC	OSPs for the composite TOE	Remarks
P.Process-TOE	No equivalent but this OSP covers the development and manufacturing environment	
	(covered by ALC class)	
P.Add-Functions	As for O.Add-Functions, there is no equivalent as the final composite TOE does not aim to offer cryptographic services, but to use the ones offered by the IC	contributes to : OT.Data_Conf

**Table 5: Coverage of OSPs** 

The P.Add-functions introduces the IC cryptographic services to be used by the embedded software. There is no contradiction with the threats or objectives for the composite TOE.

# 8.3.4 Assumptions

There is no conflict between assumption of the Composite Security Target and the IC Security Target.



Security target Lite for	Ref.: 2016_2000023039
IDealPass v2.0.1 BAC Application	Page: <b>87/102</b>

Assumption for the IC	Assumptions/Objectives/SAR for the composite TOE	Remarks
A.Process-Sec-IC	A.MRTD_Manufact A.MRTD_Delivery A.Pers_Agent	This assumptions is significant for the composite TOE
A.Plat-Appl	Covered through assurance class ADV.  Not an assumption on the operational environment	assumptions not significant for the composite TOE
A.Resp-Appl	Covered through assurance class ADV/ALC/ATE/AVA. Not an assumption on the operational environment	assumptions not significant for the composite TOE
A.Key-Function	OE.Plat-Appl OE.Resp-Appl	

**Table 6: Coverage of assumptions** 

There is only one significant assumption for the composite TOE that is fully addressed by the current composite security target.

Note that all additional assumptions for the composite TOE are for the operational environment, and do not contradict the IC threats.



Ref.: 2016\_2000023039

Page: **88/102** 

# 9 Definitions, Glossary and acronyms

# 9.1 Acronyms

BIS Basic Inspection System

CC Common Criteria

EAL Evaluation Assurance Level

EFElementary File

EIS Extended Inspection System

GIS General Inspection System

IAS Identité Authentification Signature

ICAO International Civil Aviation Organization

ICCSN Integrated Circuit Card Serial Number

IT Information Technology

JCRE Java Card Runtime Environment

JVM Java Virtual Machine

MF Master File

MRTD Machine Readable Travel Document

n.a. Not applicable

OSP Organizational security policy

PPProtection Profile

RAD Reference Authentication Data

RNG Random Number Generator

SAR Security assurance requirements

SDO Signed Data Object

SFP Security Function Policy

SFR Security functional requirement

ST Security Target

TOE Target of Evaluation

TSF TOE Security Functions



Security target Lite for	Ref.: 2016_2000023039
IDealPass v2.0.1 BAC Application	Page: <b>89/102</b>

TSP TOE Security Policy

VAD Verification Authentication Data

VGP Visa Global Platform

# 9.2 Conventions used

The following list shows the roots used for the various elements.

Root Elements described by this root

T. Threats relative to the TOE and the TOE operational environment

OSP. Organisational security policy

A. Assumption

OT. Security objectives for the TOE

OE. Security objectives for the operational environment

# 9.3 Definitions

#### **Active Authentication**

Security mechanism defined in [5] option by which means the MRTD's chip proves and the inspection system verifies the identity and authenticity of the MRTD's chip as part of a genuine MRTD issued by a known State of Organization.

#### **Application note**

Optional informative part of the PP containing sensitive supporting information that is considered relevant or useful for the construction, evaluation, or use of the TOE.

#### **Audit records**

Write-only-once non-volatile memory area of the MRTDs chip to store the Initialization Data and Pre-personalization Data.

#### **Authenticity**

Ability to confirm the MRTD and its data elements on the MRTD's chip were created by the issuing State or Organization.

#### **Basic Access Control (BAC)**

Security mechanism defined in [R9]] by which means the MRTD's chip proves and the inspection system protects their communication by means of secure messaging with Document Basic Access Keys (see there).

#### **Basic Inspection System (BIS)**

An inspection system which implements the terminals part of the Basic Access Control Mechanism and authenticates itself to the MRTD's chip using the Document Basic Access Keys derived from the printed MRZ data for reading the logical MRTD.



Security target Lite for Ref.: 2016\_2000023039
IDealPass v2.0.1 BAC Application Page: 90/102

#### Biographical data (biodata)

The personalized details of the MRTD holder appearing as text in the visual and *machine readable zones* on the biographical data page of a passport book or on a travel card or visa. [R9].

#### Biometric reference data

Data stored for biometric authentication of the MRTD holder in the MRTD's chip as (i) digital portrait and (ii) optional biometric reference data.

#### Certificate chain

Hierarchical sequence of Inspection System Certificate (lowest level), Document Verifier Certificate and Country Verifying Certification Authority Certificates (highest level), where the certificate of a lower lever is signed with the private key corresponding to the public key in the certificate of the next higher level. The Country Verifying Certification Authority Certificate is signed with the private key corresponding to the public key it contains (selfsigned certificate).

#### Chip

An integrated circuit and its embedded software as it come out of the IC manufacturing step.

#### Counterfeit

An unauthorized copy or reproduction of a genuine security document made by whatever means. [R9]

## Country Signing CA Certificate (CC<sub>SCA</sub>)

Certificate of the Country Signing Certification Authority Public Key (K<sub>PuCSCA</sub>) issued by Country Signing Certification Authority stored in the inspection system.

#### **Country Verifying Certification Authority**

The country specific root of the PKI of Inspection Systems and creates the Document Verifier Certificates within this PKI. It enforces the Privacy policy of the issuing State or Organization in respect to the protection of sensitive biometric reference data stored in the MRTD.

#### **Current date**

The maximum of the effective dates of valid CVCA, DV and domestic Inspection System certificates known to the TOE. It is used the validate card verifiable certificates.

#### **CVCA link Certificate**

Certificate of the new public key of the Country Verifying Certification Authority signed with the old public key of the Country Verifying Certification Authority where the



Security target Lite for	Ref.: 2016_2000023039
IDealPass v2.0.1 BAC Application	Page: <b>91/102</b>

certificate effective date for the new key is before the certificate expiration date of the certificate for the old key.

#### **Document Basic Access Key Derivation Algorithm**

The [R9], normative appendix 5, A5.1 describes the Document Basic Access Key Derivation Algorithm on how terminals may derive the Document Basic Access Keys from the second line of the printed MRZ data.

#### **Document Basic Access Keys**

Pair of symmetric (two-key) Triple-DES keys used for secure messaging with encryption (key  $K_{ENC}$ ) and message authentication (key  $K_{MAC}$ ) of data transmitted between the MRTD's chip and the inspection system [R9]. It is drawn from the printed MRZ of the passport book to authenticate an entity able to read the printed MRZ of the passport book.

#### **Document Security Object (SOD)**

A RFC3369 CMS Signed Data Structure, signed by the Document Signer (DS). Carries the hash values of the LDS Data Groups. It is stored in the MRTD's chip. It may carry the Document Signer Certificate (CDS). [R9]

#### **Document Verifier**

Certification authority creating the Inspection System Certificates and managing the authorization of the Extended Inspection Systems for the sensitive data of the MRTD in the limits provided by the issuing States or Organizations.

#### **Eavesdropper**

A threat agent with Enhanced-Basic attack potential reading the communication between the MRTD's chip and the inspection system to gain the data on the MRTD's chip.

#### **Enrolment**

The process of collecting biometric samples from a person and the subsequent preparation and storage of biometric reference templates representing that person's identity. [R9]

#### **Extended Access Control**

Security mechanism identified in [R9] by which means the MRTD's chip (i) verifies the authentication of the inspection systems authorized to read the optional biometric reference data, (ii) controls the access to the optional biometric reference data and (iii) protects the confidentiality and integrity of the optional biometric reference data during their transmission to the inspection system by secure messaging. The Personalization Agent may use the same mechanism to authenticate themselves with



Security target Lite for	Ref.: 2016_2000023039
IDealPass v2.0.1 BAC Application	Page: <b>92/102</b>

Personalization Agent Authentication Private Key and to get write and read access to the logical MRTD and TSF data.

#### **Extended Inspection System**

A General Inspection System which (i) implements the Chip Authentication Mechanism, (ii) implements the Terminal Authentication Protocol and (iii) is authorized by the issuing State or Organization through the Document Verifier of the receiving State to read the sensitive biometric reference data.

## **Extended Inspection System (EIS)**

A role of a terminal as part of an inspection system which is in addition to Basic Inspection System authorized by the issuing State or Organization to read the optional biometric reference data and supports the terminals part of the Extended Access Control Authentication Mechanism.

## **Forgery**

Fraudulent alteration of any part of the genuine document, e.g. changes to the biographical data or the portrait. [R9]

#### **General Inspection System**

A Basic Inspection System which implements sensitively the Chip Authentication Mechanism.

#### Global Interoperability

The capability of inspection systems (either manual or automated) in different States throughout the world to exchange data, to process data received from systems in other States, and to utilize that data in inspection operations in their respective States. Global interoperability is a major objective of the standardized specifications for placement of both eye-readable and machine readable data in all MRTDs. [R9]

#### **IC Dedicated Support Software**

That part of the IC Dedicated Software (refer to above) which provides functions after TOE Delivery. The usage of parts of the IC Dedicated Software might be restricted to certain phases.

#### **IC Dedicated Test Software**

That part of the IC Dedicated Software (refer to above) which is used to test the TOE before TOE Delivery but which does not provide any functionality thereafter.

#### **Initialisation Data**



Security target Lite for	Ref.: 2016_2000023039
IDealPass v2.0.1 BAC Application	Page: <b>93/102</b>

Any data defined by the TOE Manufacturer and injected into the non-volatile memory by the Integrated Circuits manufacturer (Phase 2). These data are for instance used for traceability and for IC identification as MRTD's material (IC identification data).

#### Inspection

The act of a State examining an MRTD presented to it by a traveler (the MRTD holder) and verifying its authenticity. [R9]

#### Inspection system (IS)

A technical system used by the border control officer of the receiving State (i) examining an MRTD presented by the traveler and verifying its authenticity and (ii) verifying the traveler as MRTD holder.

#### Integrated circuit (IC)

Electronic component(s) designed to perform processing and/or memory functions. The MRTD's chip is built on an integrated circuit.

#### Integrity

Ability to confirm the MRTD and its data elements on the MRTD's chip have not been altered from that created by the issuing State or Organization.

#### **Issuing Organization**

Organization authorized to issue an official travel document (e.g. the United Nations Organization, issuer of the Laissez-passer). [R9]

#### **Issuing State**

The Country issuing the MRTD. [R9]

#### Logical Data Structure (LDS)

The collection of groupings of Data Elements stored in the optional capacity expansion technology [R9]. The capacity expansion technology used is the MRTD's chip.

#### **Logical MRTD**

Data of the MRTD holder stored according to the Logical Data Structure [R9] as specified by ICAO on the MRTD's chip. It presents readable data including (but not limited to)

- (1) personal data of the MRTD holder
- (2) the digital Machine Readable Zone Data (digital MRZ data, EF.DG1),
- (3) the digitized portraits (EF.DG2),
- (4) the biometric reference data of finger(s) (EF.DG3) or iris image(s) (EF.DG4) or both and



Security target Lite for	Ref.: 2016_2000023039
IDealPass v2.0.1 BAC Application	Page: <b>94/102</b>

(5) the other data according to LDS (EF.DG5 to EF.DG16).

(6) EF.COM and EF.SOD

#### Logical travel document

Data stored according to the Logical Data Structure as specified by ICAO in the integrated circuit including (but not limited to)

- (1) data contained in the machine-readable zone (mandatory),
- (2) digitized photographic image (mandatory) and
- (3) fingerprint image(s) and/or iris image(s) (optional).

#### Machine readable travel document (MRTD)

Official document issued by a State or Organization which is used by the holder for international travel (e.g. passport, visa, official document of identity) and which contains mandatory visual (eye readable) data and a separate mandatory data summary, intended for global use, reflecting essential data elements capable of being machine read. [R9]

#### Machine readable zone (MRZ)

Fixed dimensional area located on the front of the MRTD or MRP Data Page or, in the case of the TD1, the back of the MRTD, containing mandatory and optional data for machine reading using OCR methods. [R9]

# **MRTD** application

Non-executable data defining the functionality of the operating system on the IC as the MRTD's chip. It includes

- the file structure implementing the LDS [R9]
- the definition of the User Data, but does not include the User Data itself (i.e. content of EF.DG1 to EF.DG13 and EF.DG16, EF.COM and EF.SOD) and
- the TSF Data including the definition the authentication data but except
- the authentication data itself.

#### **MRTD Basic Access Control**

Mutual authentication protocol followed by secure messaging between the inspection system and the MRTD's chip based on MRZ information as key seed and access condition to data stored on MRTD's chip according to LDS.

#### **MRTD** holder

The rightful holder of the MRTD for whom the issuing State or Organization personalized the MRTD.



Security target Lite for	Ref.: 2016_2000023039
IDealPass v2.0.1 BAC Application	Page: <b>95/102</b>

#### MRTD's Chip

A chip programmed according to the Logical Data Structure as specified by [R9] and ready for personalisation.

#### MRTD's chip Embedded Software

Software embedded in a MRTD's chip and not being developed by the IC Designer. The MRTD's chip Embedded Software is designed in Step 1 and embedded into the MRTD's chip in Step 3 of the TOE life-cycle.

#### Optional biometric reference data

Data stored for biometric authentication of the MRTD holder in the MRTD's chip as (i) encoded finger image(s) (EF.DG3) or (ii) encoded iris image(s) (EF.DG4) or (iii) both. Note, that the European commission decided to use only fingerprint and not to use iris images as optional biometric reference data.

#### **Passive authentication**

- (i) verification of the digital signature of the Document Security Object and
- (ii) comparing the hash values of the read LDS data fields with the hash values contained in the Document Security Object.

#### Personalization

The process by which the portrait, signature and biographical data are applied to the document. This may also include the optional biometric data collected during the "Enrolment". [R9]

#### **Personalization Agent**

The agent acting on the behalf of the issuing State or Organization to personalize the MRTD for the holder by (i) establishing the identity the holder for the biographic data in the MRTD, (ii) enrolling the biometric reference data of the MRTD holder i.e. the portrait, the encoded finger image(s) or (ii) the encoded iris image(s) and (iii) writing these data on the physical and logical MRTD for the holder.

#### **Personalization Agent Authentication Information**

TSF data used for authentication proof and verification of the Personalization Agent.

#### **Personalization Agent Authentication Key**

Symmetric cryptographic key used (i) by the Personalization Agent to prove their identity and get access to the logical MRTD and (ii) by the MRTD's chip to verify the authentication attempt of a terminal as Personalization Agent.

## Physical travel document



Security target Lite for	Ref.: 2016_2000023039
IDealPass v2.0.1 BAC Application	Page: <b>96/102</b>

Travel document in form of paper, plastic and chip using secure printing to present data including (but not limited to)

- (1) biographical data,
- (2) data of the machine-readable zone,
- (3) photographic image and
- (4) other data.

#### **Pre-personalization Data**

Any data that is injected into the non-volatile memory of the TOE by the MRTD Manufacturer (Phase 2) for traceability of non-personalized MRTD's and/or to secure shipment within or between life cycle phases 2 and 3. It contains (but is not limited to) the Active Authentication Key Pair and the Personalization Agent Key Pair.

### Pre-personalized MRTD's chip

MRTD's chip equipped with a unique identifier and a unique asymmetric Active Authentication Key Pair of the chip.

#### **Receiving State**

The Country to which the Traveler is applying for entry. [R9]

#### Reference data

Data enrolled for a known identity and used by the verifier to check the verification data provided by an entity to prove this identity in an authentication attempt.

#### Secure messaging in encrypted mode

Secure messaging using encryption and message authentication code according to ISO/IEC 7816-4.

## Skimming

Imitation of the inspection system to read the logical MRTD or parts of it via the contactless communication channel of the TOE without knowledge of the printed MRZ data.

#### Security Target (ST)

Reference document for the TOE evaluation: the certificate awarded by the DCSSI will attest conformity of the product and its documentation with the (functional and assurance) requirements formulated in the security target.

#### **Target of Evaluation (TOE)**

The product to be evaluated and its associated documentation.



Security target Lite for Ref.: 2016\_2000023039
IDealPass v2.0.1 BAC Application Page: 97/102

#### **Terminal Authorization**

Intersection of the Certificate Holder Authorizations defined by the Inspection System Certificate, the Document Verifier Certificate and Country Verifying Certification Authority which shall be all valid for the Current Date.

#### **TOE Security Functionality (TSF)**

A set consisting of all hardware, software and firmware of the TOE that must be relied upon for the correct enforcement of the TSP.

#### **TOE Security Policy (TSP)**

Set of rules stipulating how to manage, protect and distribute assets within a TOE.

#### **Travel document**

A passport or other official document of identity issued by a State or Organization which may be used by the rightful holder for international travel. [R9]

#### **Traveler**

Person presenting the MRTD to the inspection system and claiming the identity of the MRTD holder.

#### TSF data

Data created by and for the TOE that might affect the operation of the TOE (CC part 1 [R1]).

#### **Unpersonalized MRTD**

The MRTD that contains the MRTD Chip holding only Initialization Data and Prepersonalization Data as delivered to the Personalisation Agent from the Manufacturer.

#### User data

Data created by and for the user that does not affect the operation of the TSF (CC part 1 [R1]).

#### Verification

The process of comparing a submitted biometric sample against the biometric reference template of a single enrollee whose identity is being claimed, to determine whether it matches the enrollee's template. [R9]

#### Verification data

Data provided by an entity in an authentication attempt to prove their identity to the verifier. The verifier checks whether the verification data match the reference data known for the claimed identity.



Ref.: 2016\_2000023039

Page: **98/102** 

# 10 Reference and applicable documents

# **10.1** Reference Documents

Designation	Reference	Title	Revision	Date
		Common Criteria		
[R1]	CCMB-2006-09-001	Common Criteria for Information Technology Security Evaluation, Part 1: Introduction and general model	Version 3.1, Revision 4	September 2012
[R2]	CCMB-2007-09-002	Common Criteria for Information Technology Security Evaluation, Part 2: Security Functional Components	Version 3.1, Revision 4	September 2012
[R3]	CCMB-2007-09-003	Common Criteria for Information Technology Security Evaluation, Part 3: Security Assurance Components	Version 3.1, Revision 4	September 2012
[R4]	CCMB-2007-09-004	Common Methodology for Information Technology Security Evaluation, Evaluation Methodology	Version 3.1, Revision 4	September 2012
	Protection	on Profiles and Security Target		
[R5]	BSI-CC-PP-0055	Common Criteria Protection Profile - Machine Readable Travel Document with "ICAO Application", Basic Access Control	Version 1.10	March 2009
[R6]	BSI-CC-PP-0056	Common Criteria Protection Profile - Machine Readable Travel Document with "ICAO Application", Extended Access Control	Version 1.10	March 2009
[R7]	BSI-PP-0035-2007	Protection Profile, Security IC Platform Protection Profile. Certified by BSI (Bundesamt für Sicherheit in der Informationstechnik).	Version 1.0	June 2007
[R8]	INFINEON-ST-CHIP-B11- 2015-10-13	Security Target (ST) M7892 B11	Rev 0.3	2015-10-13
	BSI-DSZ-CC-0782-V2- 2015	BSI, Certification Report, BSI-DSZ-CC- 0782-V2-2015, Infineon Security Controller M7892 B11 withoptional RSA2048/4096 v1.02.013, EC v1.02.013,SHA-2 v1.01 and Toolbox v1.02.013 libraries andwith specific IC dedicated software (firmware) from Infineon Technologies AG		2015-11-03



Ref.: 2016\_2000023039 Page: **99/102** 

Designation	Reference	Title	Revision	Date	
	E-passport specifications				
[R9]	ICAO Doc 9303	part 1 volume 1, Sixth edition, 2006, Passports with Machine Readable Data Stored in Optical Character Recognition Format;	Sixth edition	2006	
		part 1 volume 2, Sixth edition, 2006, Specifications for Electronically Enabled Passports with Biometric Identification Capability.			
[R10]	TR-03110	Technical Guideline Advanced Security Mechanisms for Machine Readable Travel Documents – Extended Access Control (EAC)	Version 2.10		
CC supporting document					
[R11]	CCDB-2008-04-001	Supporting Document - Mandatory Technical Document - Application of Attack Potential to Smartcards	V2.5, R1	April 2008	
[R12]	CCDB-2007-09-001	Supporting Document - Mandatory Technical Document - Composite product evaluation for Smartcards and similar devices	V1.0, R1	September 2007	

# **10.2 Applicable Documents**

Designation	Reference	Title	Revision	Date
	Cryptography			
[R13]		Technical Guideline :Elliptic Curve Cryptography according to ISO 15946.TR- ECC, BSI		2006
[R14]	FIPS PUB 46-3	Federal Information Processing Standards Publication FIPS PUB 46-3, Data Encryption Standards (DES), U.S. Department Of Commerce / National Institute of Standards and Technology.		Reaffirmed 1999 October 25
[R15]	ANSI X9.31	American Bankers Association, Digital Signatures Using Reversible Public Key Cryptography for the Financial Services Industry (rDSA), ANSI X9.31-1998 - Appendix A.2.4		1998
[R16]		Federal Information Processing Standards Publication 180-2 SECURE HASH STANDARD (+ Change Notice to include SHA-224), U.S. DEPARTMENT OF COMMERCE/National Institute of Standards and Technology		2002 August 1



Ref.: 2016\_2000023039 Page: **100/102** 



Ref.: 2016\_2000023039 Page: **101/102** 

# **Index**

A  $\mathbf{o}$ OE.BAC-Keys ......31 OE.Exam MRTD ......31 OE.MRTD \_Delivery......30 OE.Pass\_Auth\_Sign.....31 Authenticity\_of\_the\_MRTD's\_chip.....20 OE.Passive\_Auth\_Verif......31 OE.Prot Logical MRTD......32 FAU SAS.1......56 OT.Prot\_Inf\_Leak......29 FCS\_COP.1/SHA.......45 OT.Prot\_Malfunction......29 FCS\_RND.1 ...... 56 FDP\_ACC.1 ..... 50, 57 FDP\_ACF.1 ...... 50 P FDP UCT.1......51 FDP UIT.1......51 FIA AFL.1......50 P.Personalization......24 Personalization\_\_Agent ......20 FMT LIM.1......52 FMT\_LIM.2.....53 FMT MTD.1/INI DIS ......53 FMT MTD.1/INI ENA......53 FMT MTD.1/KEY READ ......54 FMT\_MTD.1/KEY\_WRITE......54 FMT\_SMF.1 ...... 52 FMT SMR.1......52 FPT\_EMS.1 ...... 55 FPT\_FLS.1......55 FPT\_PHP.3 ......55 TSF ALEA.......75 FPT\_TST.1.....55 TSF BOOT AT POWER UP ......74 TSF CPLC......74 Inspection\_system\_(IS)......21 TSF\_CRYPTO\_OPERATION ......76 TSF\_CS.......73 TSF\_DPM......72 M TSF\_EXECUTION\_ENVIRONMENT......73 TSF IO MANAGEMENT......75 TSF KEY MANAGEMENT......75 TSF\_LIFE\_CYCLE\_MANAGEMENT ..... 74 TSF\_MEMORY\_MANAGEMENT......73



Security target Lite for IDealPass v2.0.1 BAC Application	Ref.: 2016_2000023039 Page: <b>102/102</b>	

rsf_monitoring74	TSF_PS
ΓSF_PLA73	TSF_TDES_AUTH76
rsf PMA 72	