



# Certification Report

TOMITA Tatsuo, Chairman Information-technology Promotion Agency, Japan 2-28-8 Honkomagome, Bunkyo-ku, Tokyo

# IT Product (TOE)

Reception Date of Application (Reception Number)	2018-08-23 (ITC-8686)
Certification Identification	JISEC-C0666
	RICOH Pro 8300S/8310S/8320S,
Product Name	SAVIN Pro 8300S/8310S/8320S,
	LANIER Pro 8300S/8310S/8320S,
	nashuatec Pro 8300S/8310S/8320S,
	Rex Rotary Pro 8300S/8310S/8320S,
	Gestetner Pro 8300S/8310S/8320S
Version and Release Numbers	E-1.01
Product Manufacturer	RICOH COMPANY, LTD.
Conformance of Functionality	PP conformant functionality, CC Part 2 Extended
	U.S. Government Approved Protection Profile - U.S.
Protection Profile Conformance	Government Protection Profile for Hardcopy
	Devices Version 1.0 (IEEE Std. 2600.2 <sup>TM</sup> -2009)
Assurance Package	EAL2 Augmented by ALC_FLR.2
Name of IT Security Evaluation	ECSEC Laboratory Inc.
Facility	Evaluation Center

This is to report that the evaluation result for the above TOE has been certified as follows. 2020-02-13

YANO Tatsuro, Technical Manager IT Security Technology Evaluation Department IT Security Center

Evaluation Criteria, etc.: This TOE is evaluated in accordance with the following standards prescribed in the "IT Security Evaluation and Certification Scheme Document."

- Common Criteria for Information Technology Security Evaluation Version 3.1 Release 5
- Common Methodology for Information Technology Security Evaluation Version 3.1 Release 5

# **Evaluation Result: Pass**

"RICOH Pro 8300S/8310S/8320S, SAVIN Pro 8300S/8310S/8320S, LANIER Pro 8300S/8310S/8320S, nashuatec Pro 8300S/8310S/8320S, Rex Rotary Pro 8300S/8310S/8320S, Gestetner Pro 8300S/8310S/8320S version E-1.01" has been evaluated based on the standards required, in accordance with the provisions of the "Requirements for IT Security Certification" by Information-technology Promotion Agency, Japan, and has met the specified assurance requirements.

#### Notice:

This document is the English translation version of the Certification Report published by the Certification Body of Japan Information Technology Security Evaluation and Certification Scheme.

# Table of Contents

1.	Exe	cutive Summary	4
1.	1	Product Overview	4
	1.1.	1 Protection Profile or Assurance Package	4
	1.1.	2 TOE and Security Functionality	4
	1.1.	3 Disclaimers	5
1.	2	Conduct of Evaluation	5
1.	3	Certification	5
2.	Ider	ntification	7
3.	Secu	urity Policy	10
3.	1	Security Function Policies	10
	3.1.	1 Threats and Security Function Policies	11
	3.1.	2 Organisational Security Policies and Security Function Policies	13
4.	Ass	umptions and Clarification of Scope	16
4.	1	Usage Assumptions	16
4.	2	Environmental Assumptions	16
4.	3	Clarification of Scope	18
5.	Arc	hitectural Information	19
5.	1	TOE Boundary and Components	19
5.	2	IT Environment	21
6.	Doc	umentation	22
7.	Eva	luation conducted by Evaluation Facility and Results	25
7.	1	Evaluation Facility	25
7.	2	Evaluation Approach	25
7.	3	Overview of Evaluation Activity	25
7.	4	IT Product Testing	25
	7.4.	1 Developer Testing	26
	7.4.	2 Evaluator Independent Testing	28
	7.4.	3 Evaluator Penetration Testing	30
7.	5	Evaluated Configuration	32
7.	6	Evaluation Results	33
7.	7	Evaluator Comments/Recommendations	33
8.	Cer	tification	34
8.	1	Certification Result	34
8.	2	Recommendations	34
9.	Ann	iexes	35
10.	S	ecurity Target	35
11.	G	lossary	36
12.	В	ibliography	38

# 1. Executive Summary

This Certification Report describes the content of the certification result in relation to IT Security Evaluation of "RICOH Pro 8300S/8310S/8320S, SAVIN Pro 8300S/8310S/8320S, LANIER Pro 8300S/8310S/8320S, nashuatec Pro 8300S/8310S/8320S, Rex Rotary Pro 8300S/8310S/8320S, Gestetner Pro 8300S/8310S/8320S Version E-1.01" (hereinafter referred to as the "TOE") developed by RICOH COMPANY, LTD., and the evaluation of the TOE was finished on 2020-01-20 by ECSEC Laboratory Inc. Evaluation Center (hereinafter referred to as the "Evaluation Facility"). It is intended to report to the sponsor, RICOH COMPANY, LTD., and provide security information to procurement entities and consumers who are interested in this TOE.

Readers of the Certification Report are advised to read the Security Target (hereinafter referred to as the "ST") described in Chapter 10. Especially, details of security functional requirements, assurance requirements and rationale for sufficiency of these requirements of the TOE are described in the ST.

This Certification Report assumes "general consumers and procurement entities who purchase this TOE that is commercially available" to be readers. Note that the Certification Report presents the certification result based on assurance requirements to which the TOE conforms, and does not guarantee an individual IT product itself.

#### 1.1 Product Overview

An overview of the TOE functions and operational conditions is described as follows. Refer to Chapter 2 and subsequent chapters for details.

#### 1.1.1 Protection Profile or Assurance Package

This TOE conforms to the following protection profile [14] [15] (hereinafter referred to as the "conformance PP").

U.S. Government Approved Protection Profile - U.S. Government Protection Profile for Hardcopy Devices Version 1.0 (IEEE Std. 2600.2<sup>TM</sup>-2009)

Assurance Package of this TOE is EAL2 augmented by ALC\_FLR.2.

## 1.1.2 TOE and Security Functionality

This TOE is a digital Multi Function Product (hereafter "MFP") made by RICOH COMPANY, LTD., which provides the functions of copy, scanner, and printer for digitising paper-based documents, document management, and printing.

This MFP is an IT product which incorporates each function of scanner and printer with Copy Function, and is generally connected to an office LAN and used for inputting, storing, and outputting documents.

This TOE provides the Security Functions required for the conformance PP, and also provides the Security Functions to accomplish the necessary security policy for an organisation which manages the TOE.

For these security functionalities, the evaluation for the validity of the design policy and the

correctness of the implementation is conducted in the scope of the assurance package. The next clause describes the assumed threats and assumptions in this TOE.

#### 1.1.2.1 Threats and Security Objectives

This TOE assumes the following threats and provides the Security Functions to counter them

For protected assets such as the documents that the TOE handles and the setting information relevant to the Security Functions, there are threats of disclosure and tampering caused by unauthorised access to both the TOE and the communication data on the network.

This TOE provides the Security Functions to prevent those protected assets from unauthorised disclosure and tampering.

#### 1.1.2.2 Configuration and Assumptions

The evaluated product is assumed to be operated in the following assumptions.

It is assumed that this TOE is located in an environment where physical components and interfaces of the TOE are protected from the unauthorised access. For the operation, the TOE shall be properly configured, maintained, and managed according to the guidance documents.

#### 1.1.3 Disclaimers

This TOE is assumed to be operated while the following functions are deactivated. The case that the TOE is operated with these settings changed is not included in the assurance provided by this evaluation:

- Maintenance Function
- Authentication methods except for Basic Authentication (for Internal Authentication)

# 1.2 Conduct of Evaluation

Under the IT Security Evaluation and Certification Scheme that the Certification Body operates, the Evaluation Facility conducted IT security evaluation and completed in 2020-01, based on functional requirements and assurance requirements of the TOE according to the publicised documents "IT Security Evaluation and Certification Scheme Document"[1], "Requirements for IT Security Certification"[2], and "Requirements for Approval of IT Security Evaluation Facility"[3] provided by the Certification Body.

#### 1.3 Certification

The Certification Body verified the Evaluation Technical Report [13] and the Observation Reports prepared by the Evaluation Facility as well as evaluation documentation, and confirmed that the TOE evaluation was conducted in accordance with the prescribed procedure. The certification oversight reviews were also prepared for those concerns found in the certification process. The Certification Body confirmed that all the concerns were fully resolved, and that the TOE evaluation had been appropriately conducted in

accordance with the CC ([4][5][6] or [7][8][9]) and the CEM (either of [10][11]). The Certification Body prepared this Certification Report based on the Evaluation Technical Report and fully concluded certification activities.

#### 2. Identification

The TOE is identified as follows:

TOE Name: RICOH Pro 8300S/8310S/8320S,

SAVIN Pro 8300S/8310S/8320S, LANIER Pro 8300S/8310S/8320S, nashuatec Pro 8300S/8310S/8320S, Rex Rotary Pro 8300S/8310S/8320S, Gestetner Pro 8300S/8310S/8320S

TOE Version: E-1.01

Developer: RICOH COMPANY, LTD.

By performing both of the following means, users can verify that a product is the evaluated and certified TOE.

- Confirm that the name displayed on the product exterior matches one of the MFPs listed below.
- Operating as described in the product guidance, and confirming that the versions of components displayed on the Operation Panel of the product matches the respective ones shown below.

This TOE is one of the MFPs listed below.

- Pro 8300S
- Pro 8310S
- Pro 8320S

The versions of respective components for the TOE is listed below.

Table 2-1 Component and Its Version of the Software for the MFP

Component	Version
System/Copy	1.04
Web Support	1.02
Network Support	17.29
Scanner	01.01
Web Uapl	1.00
NetworkDocBox	1.01
animation	1.03
GraphicData	1.00
Printer	1.02
RPCS	3.22.10
Font EXP	1.00

Component	Version
PCL	1.01
IRIPS PS3	1.00
IRIPS PDF	1.05
IRIPS Font	1.15
Data Erase Onb	1.05
PowerSaving Sys	1.L3.17
MediaLibrary	0.01
M2a_System	1.01.1
M2a_BLEPlugin	3.0.7
M2a_BluetoothSe	1.00
M2a_FRConsole	1.00
M2a_HelpService	4.00
M2a_ICCdDisptch	4.00.01
M2a_iWnn	2.3.3
M2a_iWnn_Hang	1.0.0
M2a_iWnn_Hans	1.0.0
M2a_iWnn_Hant	1.0.0
M2a_KrbServ	1.02.01
M2a_LegacyUI	1.01
M2a_NFCPlugin	4.00.01
M2a_OpeAdjust	1.02
M2a_PaperSet	1.02
M2a_PPTop	1.01
M2a_QRCode_SDC	3.0.6
M2a_QuickCdAuth	4.01.00
M2a_RDesktop	1.01
M2a_RemAssist	1.0.5
M2a_RemPnlOpe	1.02
M2a_RemSptSvc	1.00
M2a_TFRConsole	1.00
M2a_USBCdPlugin	4.00.01
M2a_WEcoInfo	1.00
M2a_WLanguage	1.00
M2a_zoo	4.00.00
Engine	1.21:03
ADF	01.040:03

Table 2-2 Component and Its Version of the Hardware for the MFP

Component	Version
Ic Ctlr	03
Ic Key	01020d0c

Table 2-3 Component and Its Version of the Software for the Operation Panel Unit

Component	Version
Firmware	1.01.1
Keymicon	8.03
Adjustment Settings for Operators	1.02
Application Site	4.00.00
Bluetooth Authentication Plugin	3.0.7
BluetoothService	1.00
Change Langs. Widget	1.00
Eco-friendly Widget	1.00
Fiery Console	1.00
ICCardDispatcher	4.00.01
iWnn IME	2.3.3
iWnn IME Chinese(Simplified) Pack	1.0.0
iWnn IME Chinese(Traditional) Pack	1.0.0
iWnn IME Korean Pack	1.0.0
jp.co.ricoh.advop.machinegraphicdata	1.00
KerberosService	1.02.01
LegacyUI type-1	1.01
LegacyUIData	1.03
Print Server Console	1.00
Printer Status	1.01
Proximity Card Reader Support Plugin	4.00.01
Quick Card Authentication Config.	4.01.00
Remote Desktop	1.01
Remote Panel Operation	1.02
RemoteConnect Support	1.0.5
RemoteSupportService	1.00
Smart Device Connector	3.0.6
Standard IC Card Plugin	4.00.01
Support Settings	4.00
Tray Paper Settings	1.02

# 3. Security Policy

This chapter describes security function policies that the TOE adopts to counter threats, and organisational security policies.

The TOE provides the Security Functions to counter the unauthorised access to the stored documents in the MFP, and to protect the communication data on the network.

For meeting the organisational security policies, the TOE provides the functions to overwrite the internal stored data and to encrypt the stored data in an HDD.

For each setting that is relevant to the above mentioned Security Functions, only administrators are permitted to set configurations in order to prevent the deactivation and unauthorised use of the Security Functions.

Tables 3-1 and 3-2 show the protected assets for the Security Functions of this TOE.

Asset

Table 3-1 TOE Protected Assets (user data)

7 1	
Document information	Digitised documents, deleted documents, temporary documents and their fragments under the TOE control.
Function information	Active Job executed by users. (Hereafter, referred to as "user job.")

Table 3-2 TOE Protected Assets (TSF data)

Туре	Asset
Protected data	The information that shall be protected from changes by users without edit permission; it includes Login user name, Number of Attempts before Lockout, year/month/day setting, time setting, and Minimum Character No. of password, etc. (Hereafter, referred to as "TSF protected data.")
Confidential data	The information that shall be protected from changes by users without edit permission, and also shall be protected from reading by users without viewing permission; it includes Login password, audit log, and HDD cryptographic key.  (Hereafter, referred to as "TSF confidential data.")

#### 3.1 Security Function Policies

Type

The TOE possesses the security functions to counter the threats shown in Section 3.1.1 and to satisfy the organisational security policies shown in Section 3.1.2.

# 3.1.1 Threats and Security Function Policies

#### 3.1.1.1 Threats

The TOE presumes the threats shown in Table 3-3 and provides the security functions to counter them. Although threats are expressed differently from the conformance PP, the evaluation process confirmed the equivalence of both threats.

Table 3-3 Assumed Threats

Identifier	Threat
T.DOC.DIS	Documents under the TOE management may be
(Document disclosure)	disclosed to persons without a login user name, or to
	persons with a login user name but without an access
	permission to the document.
T.DOC.ALT	Documents under the TOE management may be altered
(Document alteration)	by persons without a login user name, or by persons
	with a login user name but without an access
	permission to the document.
T.FUNC.ALT	User jobs under the TOE management may be altered
(User job alteration)	by persons without a login user name, or by persons
	with a login user name but without an access
	permission to the user job.
T.PROT.ALT	TSF Protected Data under the TOE management may
(Alteration of TSF	be altered by persons without a login user name, or by
protected data)	persons with a login user name but without an access
	permission to the TSF Protected Data.
T.CONF.DIS	TSF Confidential Data under the TOE management
(Disclosure of TSF	may be disclosed to persons without a login user name,
confidential data)	or to persons with a login user name but without an
	access permission to the TSF Confidential Data.
T.CONF.ALT	TSF Confidential Data under the TOE management
(Alteration of TSF	may be altered by persons without a login user name, or
confidential data)	by persons with a login user name but without an access
	permission to the TSF Confidential Data.

<sup>\* &</sup>quot;Persons with a login user name" mean persons who are permitted to use the TOE.

# 3.1.1.2 Security Function Policies against Threats

All threats shown in Table 3-3 describe breaches (viewing or alteration) of user data and TSF data caused by persons who are not permitted users for the TOE, or by persons who do not have any valid authorities.

These threats are countered by the following Security Functions:

#### (1) User identification and authentication

The TOE requires a user to enter the login user name and login password. By confirming that the entered data are identical to the user authentication data managed internally by the TOE, the TOE verifies that the person who attempts to use the TOE is an authorised TOE user. The entry means are the input from Operation Panel of the TOE itself, the input on a Web browser of client computers, the input via drivers when using Printer Function.

As a means to ensure the necessary functional strength, the following functions are provided:

- If users fail to be authenticated consecutively until reaching the specified number of times set by the MFP administrator, the user accounts are forced to be locked out. (The user accounts cannot be used until the lockout time elapses or the lockout is released.)
- The login passwords are required, when they are set, to be composed of more than the level of quality that has been established in terms of the length (number of characters) and the character types.

When the login password is validated and a user is confirmed as an authorized TOE user, the user receives the user privilege that is set in advance in accordance with the role assigned to the user. Accordingly, the user is allowed to use the TOE. As shown in "Table 4-2 TOE Users," the roles specified by the TOE include normal user, MFP administrator, and supervisor.

As a means to support the Identification and Authentication Function, the following functions are provided:

- Display dummy characters in place of the entered login password on the input screen.
- After once logged in, if at any time the TOE is not operated by the user or anyone in a certain period of time, the user account will be automatically logged out.

#### (2) Access control (Access control against the user data)

For processing request by users, access control to the document information and the user jobs is performed, based on the login user names and permissions of each user role of the users. Stored documents are associated with specific information (a document user list) that stipulates which user is allowed to perform the operation (deletion, printing, and downloading, etc.). Access control to allow or deny the operation request by normal user is performed, according to the login user names and the information in the document user list. The MFP administrator is permitted to delete any stored documents, but is not permitted to perform any other operation on stored documents.

User jobs are associated with the login user names of the users that create the jobs, and the normal user who is associated with the login user name is allowed to delete the applicable job. The MFP administrator is allowed to delete all the user jobs. The supervisor is forbidden to perform any operations on the user data.

## (3) Overwrite residual data

In order to protect from unauthorised access to documents that have been deleted but remain residually stored in the HDD, temporary documents and their fragments in the HDD, the residual data shall be overwritten by specified data when deleting the documents.

## (4) Network protection

In order to prevent information leakage by being monitored via communication paths, TLS encrypted communication is used for communications between the TOE and client computers for the operations via a Web browser and communications using Printer Function. IPsec communication and S/MIME communication are also used for the communications between the TOE and the clients.

#### (5) Security management

In order to protect the TSF data from unauthorised access beyond the user permissions, access control is performed on actions, such as viewing or altering TOE setting information, and newly creating or altering user data in accordance with the TOE user roles. As a permission policy of information alteration (modification), normal users are only authorised to alter their login passwords, and supervisor is only authorised to alter the login passwords of the supervisor and the MFP administrators. Only MFP administrators are allowed to alter the TSF data, except for the above mentioned permissions.

# 3.1.2 Organisational Security Policies and Security Function Policies

# 3.1.2.1 Organisational Security Policies

Organisational security policies required in use of the TOE are shown in Table 3-4. The evaluation process has confirmed that the security policies except for P.STORAGE.ENCRYPTION are identical to the security policies in the conformance PP. P.STORAGE.ENCRYPTION is the security policy that assumes writing data into the HDD not in a directly readable format.

Table 3-4 Organisational Security Policies

Identifier	Organisational Security Policy
P.USER.AUTHORIZATION	Only users with operation permission of the TOE shall
(User identification and	be authorised to use the TOE.
authentication)	
P.SOFTWARE.VERIFICATION	Procedures shall exist to self-verify executable code in
(Software verification)	the TSF.
P.AUDIT.LOGGING	The TOE shall create and maintain a log of TOE use
(Management of audit log	and security-relevant events. The audit log shall be
records)	protected from unauthorised disclosure or alteration,
	and shall be reviewed by authorised persons.
P.INTERFACE.MANAGEMENT	To prevent unauthorised use of the external interfaces of
(Management of external	the TOE, operations of those interfaces shall be
interfaces)	controlled by the TOE and its IT environment.
P.STORAGE.ENCRYPTION	The data stored on the HDD inside the TOE shall be
(Encryption of storage devices)	encrypted.

## 3.1.2.2 Security Function Policies to Organisational Security Policies

The TOE provides the security functions to satisfy the organisational security policies shown in Table 3-4.

#### (1) Means to support Organisational Security Policy, "P.USER.AUTHORIZATION"

This security policy requires that only officially registered TOE users be allowed to use the TOE

The TOE implements this policy by the following Security Function:

#### (a) User identification and authentication

Based on the user identification and authentication described in Section 3.1.1.2, whether a person who attempts to use the TOE is an authorised user will be verified with reference to the identification and authentication information obtained from the user. A person is provided with the user privileges that are set in advance in accordance with the role assigned to the user, so that the authorised person is allowed to use the TOE only if the person is confirmed as an authorised user.

## (2) Means to support Organisational Security Policy, "P.SOFTWARE.VERIFICATION"

This security policy requires the validity of the TOE executable code to be self-verified. The TOE implements this policy by the following Security Function:

#### (a) Self test

The TOE (configuration items except for FCU) runs a self test during the initialisation start-up after turning on the power, and it checks the integrity and the validity of executable codes in the MFP control software and the Operation Panel control software. The self test verifies the hash values of firmware and confirms the integrity of the executable code. The test verifies each application on the basis of a signature key and confirms the validity of the executable code.

If something abnormal is recognised in the MFP control software during the self test, an error message is displayed on the Operation Panel, and the TOE stops the operations so that normal users cannot use the TOE. If something abnormal is recognised in the Operation Panel control software, normal users cannot use the TOE through the Operation Panel. If no abnormal operations are recognised during the self test, the TOE continues the start-up processing and makes itself usable for the users.

As for the FCU, the TOE provides the verification information to perform integrity verification in a way that the users can confirm it. The users need to confirm the FCU based on this information, and can use the TOE when there is no problem.

#### (3) Means to support Organisational Security Policy, "P.AUDIT.LOGGING"

This security policy requires audit logs for the security events of the TOE to be acquired, and the audit logs to be appropriately managed.

The TOE implements this policy by the following Security Function:

#### (a) Security audit

When auditable security events occur, the TOE generates the audit logs that consist of such items as event type, user identification, occurrence date and time, and

outcome, etc., to add and save to the audit logging file. Only successfully authenticated MFP administrators are allowed to read and delete the generated audit logging file. Reading the audit logging file is executed by text format through a Web browser of client computers.

In addition, in order to record the occurrence date and time of the audit event log, the date and time information are acquired from the system clock of the TOE.

## (4) Means to support Organisational Security Policy, "P.INTERFACE.MANAGEMENT"

This security policy requires that external interfaces (Operation Panel, LAN interface, USB interface, and telephone lines) of the TOE are appropriately managed without being used by unauthorised persons.

The TOE implements this policy by the following Security Functions:

#### (a) User identification and authentication

Based on the user identification and authentication described in Section 3.1.1.2, whether a person who attempts to use the TOE is an authorised user will be verified with reference to the identification and authentication information obtained from the user. A person is provided with the user privileges that are set in advance in accordance with the role assigned to the user, so that the authorised person is allowed to use the TOE only if the person is confirmed as an authorised user.

## (b) Restricted forwarding of data to external interfaces

This function is not an implementation for active mechanism, but is addressed as architectural design of external interfaces. By its architecture, any information received from an external interface is processed by the TSF, and any information sent to an external interface is controlled by the TSF. Thus, unauthorised forwarding of data between the different external interfaces is prevented.

As for USB interfaces, unauthorised forwarding of data by using this interface is prevented by deactivating the use of USB interfaces.

# (5) Means to support Organisational Security Policy, "P.STORAGE.ENCRYPTION"

This security policy requires that the TOE encrypts the stored contents on the HDD inside the TOE.

The TOE implements this policy by the following Security Functions:

## (a) Stored data protection function

The encryption and decryption by AES are performed for all data written into or reading out to the HDD. When encrypting and decrypting the data, the key of 256-bits length is used. The key is created from the administrator setting an initial value and stored in the TOE.

# 4. Assumptions and Clarification of Scope

This chapter describes the assumptions and the operational environment to operate the TOE as useful information for the assumed readers to determine whether to use the TOE.

# 4.1 Usage Assumptions

Table 4-1 shows assumptions to operate the TOE. Although the assumptions in Table 4-1 are expressed differently from the conformance PP, the evaluation process confirmed the equivalence of both assumptions.

The effective performances of the TOE security functions are not assured unless these assumptions are satisfied.

Table 4-1 Assumptions in Use of the TOE

Identifier	Assumptions
A.ACCESS.MANAGED	According to the guidance document, the TOE is placed
(Access management)	in a restricted or monitored area that provides
	protection from physical access by unauthorised
	persons.
A.USER.TRAINING	The responsible manager of MFP trains users according
(User training)	to the guidance document so that users are aware of the
	security policies and procedures of their organisation
	and are competent to follow those policies and
	procedures.
A.ADMIN.TRAINING	Administrators are aware of the security policies and
(Administrator	procedures of their organisation, and are competent to
training)	correctly configure and operate the TOE in accordance
	with the guidance document following those policies and
	procedures.
A.ADMIN.TRUST	The responsible manager of MFP selects administrators
(Trusted administrator)	who do not use their privileged access rights for
	malicious purposes according to the guidance document.

# 4.2 Environmental Assumptions

This TOE is installed in general offices and connected to the local area networks (hereafter, "LAN"), and it is used through the Operation Panel of the TOE itself and client computers that are also connected to the LAN. Figure 4-1 shows the general operational environment as assumptions of this TOE.

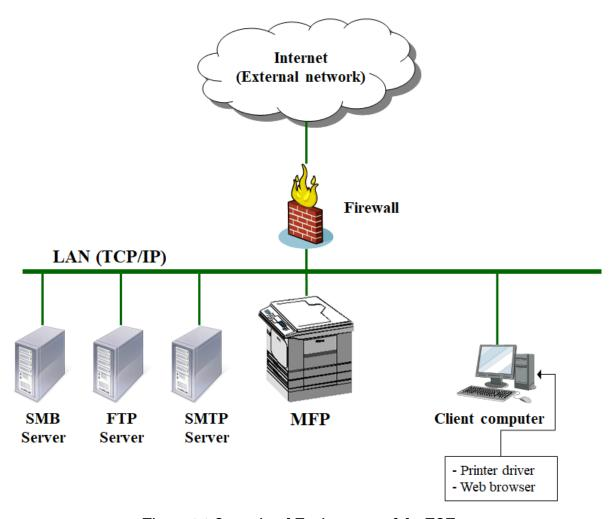


Figure 4-1 Operational Environment of the TOE

Figure 4-1 gives an example environment to handle office documents in general offices where this TOE is assumed to be used. The TOE is connected to the LAN.

When the TOE is connected to the LAN that is connected to an external network such as the Internet, firewalls are installed at the boundaries between the external network and the LAN to protect the LAN and the TOE from attacks that originate from the external network. The LAN is connected to server computers such as an FTP server, an SMB server, and an SMTP server, and is connected to client computers. The LAN performs the communication for the TOE to gather data such as documents and a variety of information.

The operation of the TOE includes both cases of using the Operation Panel of the TOE and using client computers. Installing the printer drivers in client computers enables to process printing via the local area network from the client computers.

Although the reliability of hardware and software shown in this configuration is outside the scope of this evaluation, it is assumed to be trustworthy.

Table 4-2 shows the associated users to use of the TOE in this environment.

Table 4-2 TOE Users

User Definition		Explanation
Normal user		A user who is allowed to use the TOE. A
		normal user is provided with a login user
		name and can use normal functions of MFP.
Administrator	Supervisor	A user who is authorised to modify the login
		password of the MFP administrator.
	MFP	A user who is allowed to manage the TOE
	administrator	and performs the management operations
		such as normal user management, device
		management, file management, and
		network management.

As shown in Table 4-2, the TOE users are classified into normal user and administrator. According to the roles, administrators shall be identified as supervisor and MFP administrator. The users shown in Table 4-2 are direct users of the TOE. There is also a responsible manager of the MFP who, as an indirect TOE user, is authorised to select the MFP administrator and supervisor. The responsible manager of the MFP is assumed to be an organisational manager in the operational environment.

#### 4.3 Clarification of Scope

To protect data on communication paths between client computers/each server and the TOE, it is necessary that communication protocols on client computers and each server are operated securely to work properly.

To operate client computers and each server securely is the responsibility of the operator.

### 5. Architectural Information

This chapter explains the scope and the main components (subsystems) of the TOE.

# 5.1 TOE Boundary and Components

Figure 5-1 shows the composition of the TOE. The TOE is the entire MFP product.

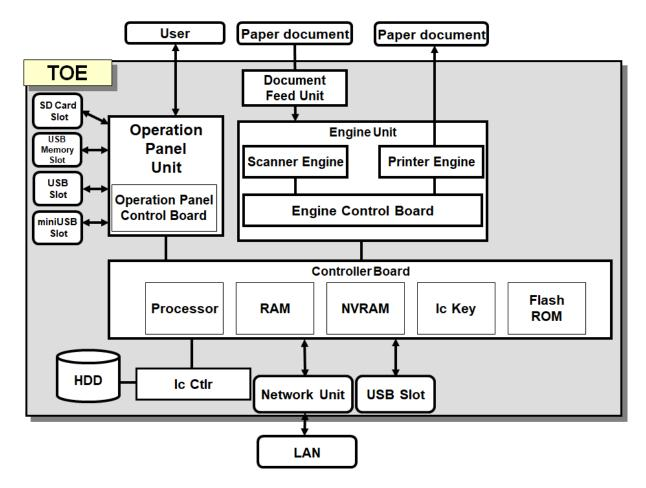


Figure 5-1 TOE Boundary

As shown in Figure 5-1, the TOE consists of the following hardware: Operation Panel Unit, Engine Unit, Document Feed Unit, Controller Board, HDD, Ic Ctlr, Network Unit, USB Slot (Controller Board), SD Card Slot (Operation Panel Unit), USB Memory Slot (Operation Panel Unit), USB Slot (Operation Panel Unit), and miniUSB Slot (Operation Panel Unit). The general description of each configuration item is described as follows:

## [Operation Panel Unit (hereafter, referred to as "Operation Panel")]

The Operation Panel is attached to the TOE and is an interface device that the TOE users use for the TOE operation. It features the following devices: key switches, LED indicators, an LCD touch screen, and Operation Panel Control Board. The Operation Panel control software is installed on the Operation Panel Control Board.

#### [Engine Unit]

The Engine Unit contains a Scanner Engine that is an input device to read paper documents, Printer Engine that is an output device to print and eject paper documents, and Engine Control Board that controls each engine.

#### [Document Feed Unit]

The Document Feed Unit is Auto Document Feeder (ADF) (one-pass duplex scanning ADF).

#### [Controller Board]

The Controller Board is a device that contains Processors, RAM, NVRAM, Ic Key and FlashROM. The following describes the components of the Controller Board:

#### - Processor

A semiconductor chip which carries out the basic arithmetic processing of MFP operations.

#### - RAM

A volatile memory medium which is used as the image data.

#### - NVRAM

A non-volatile memory medium which stores the MFP control data to configure the MFP operation.

## - Ic Key

A security chip which has the function of a random number generation and cryptographic key generation. It is used to detect alteration of the MFP Control Software.

#### - FlashROM

A non-volatile memory medium in which the MFP Control Software is installed.

#### [HDD]

The HDD is a hard disk drive which image data as well as login user names and login passwords to be used for identification and authentication are written into.

### [Ic Ctlr]

The Ic Ctlr is a security chip that has the functions to encrypt the information stored into the HDD and decrypt the information read from the HDD.

#### [Network Unit]

The Network Unit is an external interface to support an Ethernet LAN.

#### [USB Slot (Controller Board)]

The USB Slot is an external interface to connect a client computer to the TOE for printing directly from client computers. This interface is disabled at the time of installation.

#### [SD Card Slot (Operation Panel Unit)]

The SD Card Slot is used by users to print documents in the SD Card. In this TOE, this slot is disabled at the time of installation.

# [USB Memory Slot (Operation Panel Unit)]

The USB Memory Slot is an external interface used by users to print documents in the USB Memory. In this TOE, this interface is disabled at the time of installation.

#### [USB Slot (Operation Panel Unit)]

The USB Slot is an external interface used by users to utilize a camera, USB keyboard, or USB card reader. In this TOE, this interface is disabled at the time of installation.

# [miniUSB Slot (Operation Panel Unit)]

The miniUSB Slot is used by users to utilize the NFC. In this TOE, this slot is disabled at the time of installation.

# 5.2 IT Environment

The TOE is connected to the LAN and communicates with server computers, such as an FTP server, an SMB server, and an SMTP server, as well as with client computers.

The client computer connected via the LAN uses the TOE through the printer driver and the Web browser. The client computer performs not only communication of document data to the TOE, but also an operation of some management functions and status checking of the TOE via the Web browser.

# 6. Documentation

The identification of documents attached to the TOE is listed below. There are three sets of the guidance documents of the TOE, depending on the model and/or the sales area in which the TOE is sold. There are differences between the document sets in English notations, organisation of the documents, regulation depending on a country or area, etc. However, the equivalency of the contents between them is confirmed through the evaluation process.

TOE users are required to fully understand and comply with the following documents in order to satisfy the assumptions.

[English version] Product-attached documents for North America

Document Name	Version
Safety Information	D0BX-7213
Notes for Users	D0BX-7243A
For Users of This Product	D181-2597
Notes for Using This Machine Safely	D195-7543A
Notes to Users in the United States of America	D219-7457
Note to users in Canada	D219-7460
For Users of This Product	D223-7238
SOFTWARE LICENSE AGREEMENT	D241-7237
Note to users	D256-8998
Operator's Guide	D0BX-7272
Driver Installation Guide	D0BX-7273
Operating Instructions	D0BX-7274
Paper Fundamentals	
Preparation	D0BX-7276
Basic Operation	D0BX-7277
Maintenance and Management	D0BX-7278
Device Management	D0BX-7279
Specifications	D0BX-7280
Security Guide	D0BX-7281
Notes for Administrators:	D0BX-7283
Using This Machine in a Network Environment Compliant with	
IEEE Std 2600.2 <sup>TM</sup> -2009	
Notes on Security Functions	D0BX-7282
Help	83NHEFENZ
	1.00 v233

[English version] Product-attached documents for Europe

Document Name	Version
Safety Information	D0BX-7211
Notes for Users	D0BX-7243A
DECLARATION OF CONFORMITY WITH MACHINERY	D0BX-7674
DIRECTIVE	
Note to users EU Countries	D150-1468A
Notes for Using This Machine Safely	D195-7543A
For Users of This Product	D223-7238
Notes for Users	D270-7664
SOFTWARE LICENSE AGREEMENT	D241-7237
Note to users	D256-8998
Operator's Guide	D0BX-7272
Driver Installation Guide	D0BX-7273
Operating Instructions	D0BX-7274
Paper Fundamentals	
Preparation	D0BX-7276
Basic Operation	D0BX-7277
Maintenance and Management	D0BX-7278
Device Management	D0BX-7279
Specifications	D0BX-7280
Security Guide	D0BX-7281
Notes for Administrators:	D0BX-7283
Using This Machine in a Network Environment Compliant with	
IEEE Std 2600.2 <sup>TM</sup> -2009	
Notes on Security Functions	D0BX-7282
Help	83NHEFENZ
	1.00 v233

[English version] Product-attached documents for Asia Pacific

Document Name	Version
Safety Information	D0BX-7211
Notes for Users	D0BX-7243A
DECLARATION OF CONFORMITY WITH MACHINERY	D0BX-7674
DIRECTIVE	
Note to users EU Countries	D150-1468A
Notes for Using This Machine Safely	D195-7543A
For Users of This Product	D223-7238
Notes for Users	D270-7664
SOFTWARE LICENSE AGREEMENT	D241-7237
Note to users	D256-8998
Operator's Guide	D0BX-7272
Driver Installation Guide	D0BX-7273
Operating Instructions	D0BX-7274
Paper Fundamentals	
Preparation	D0BX-7276
Basic Operation	D0BX-7277
Maintenance and Management	D0BX-7278
Device Management	D0BX-7279
Specifications	D0BX-7280
Security Guide	D0BX-7281
Notes for Administrators:	D0BX-7283
Using This Machine in a Network Environment Compliant with	
IEEE Std 2600.2 <sup>TM</sup> -2009	
Notes on Security Functions	D0BX-7282
Help	83NHEFENZ
	1.00 v233

# 7. Evaluation conducted by Evaluation Facility and Results

#### 7.1 Evaluation Facility

ECSEC Laboratory Inc., Evaluation Center that conducted the evaluation as the Evaluation Facility is approved under JISEC and is accredited by NITE (National Institute of Technology and Evaluation), the Accreditation Body, which joins Mutual Recognition Arrangement of ILAC (International Laboratory Accreditation Cooperation). It is periodically confirmed that the above Evaluation Facility meets the requirements on the appropriateness of the management and evaluators for maintaining the quality of evaluation.

# 7.2 Evaluation Approach

Evaluation was conducted by using the evaluation methods prescribed in the CEM in accordance with the assurance requirements in the CC Part 3. Details for evaluation activities were reported in the Evaluation Technical Report. The Evaluation Technical Report explains the summary of the TOE as well as the content of the evaluation and the verdict of each work unit in the CEM.

#### 7.3 Overview of Evaluation Activity

The history of the evaluation conducted is described in the Evaluation Technical Report as follows.

The evaluation started in 2018-08 and concluded upon completion of the Evaluation Technical Report dated 2020-01. The Evaluation Facility received a full set of evaluation deliverables necessary for evaluation provided by the developer, and examined the evidence in relation to a series of evaluation conducted. For the development sites, site visits have been omitted, and the Evaluation Facility determined with its responsibility that the examination details on those of the past CC-certified products could be reused.

Furthermore, the evaluator conducted the sampling check of the developer testing and the evaluator testing by using the developer testing environment at the developer site in 2019-07, 2019-08 and 2019-12.

Concerns found in evaluation activities for each work unit were all issued as the Observation Reports, and they were reported to the developer. The concerns were reviewed by the developer, and all of them were solved eventually.

Concerns in the evaluation process that the Certification Body found were described as the certification oversight reviews, and they were sent to the Evaluation Facility.

The Evaluation Facility and the developer examined them, which was reflected in the Evaluation Technical Report.

#### 7.4 IT Product Testing

The evaluator confirmed the validity of the testing that the developer had performed. As the verification results of the evidence shown in the evaluation process and the testing performed by the developer, the evaluator performed the reproducibility testing, additional testing and penetration testing based on vulnerability assessments judged to be necessary.

# 7.4.1 Developer Testing

The evaluator evaluated the integrity of the developer testing that the developer had performed and the documentation of actual test results. The content of the developer testing evaluated by the evaluator is explained as follows.

# 1) Developer Testing Environment

Figure 7-1 shows the testing configuration performed by the developer, and Table 7-1 shows the main configuration items.

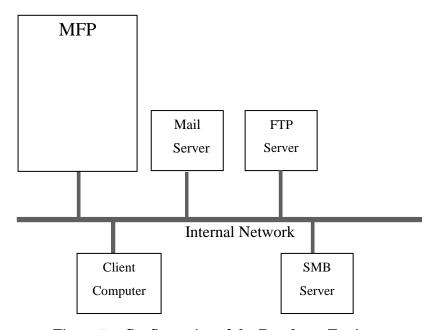


Figure 7-1 Configuration of the Developer Testing

Configuration Item Detail Pro 8300S (for North America) TOE Pro 8310S (for Europe) OS: Windows 7/8.1/10 Client Computer Web browser: Internet Explorer 11, Microsoft Edge 40 Printer driver: PCL6 Driver 1.1.0.0 **SMTP Server** Windows Server 2012 P-Mail Server Manager version 1.91 FTP Server Windows Server 2012 IIS8 V8.0.9200.16384 Linux (Fedora20) vsftpd 3.0.2-6 SMB Server Windows Server 2012

Table 7-1 Test Configurations

Multiple MFPs are identified in the ST, but the TOE used in the developer testing is a part of them. However, the evaluator perceived that the difference exists only in printing speed and in display depending on destination.

The evaluator determined that the difference of printing speed does not affect the security function.

The selected models cover all the display depending on destination.

Therefore, the evaluator determined that:

the models selected as the test target in the developer testing are consistent with the content of the ST, and these models cover the TOE configurations identified in the ST; and the developer testing was performed in the same TOE testing environment as in the TOE configuration identified in the ST.

#### 2) Summary of the Developer Testing

A summary of the developer testing is as follows.

#### a. Developer Testing Outline

An outline of the developer testing is as follows.

## <Developer Testing Approach>

The testing approaches consisted of:

- stimulating the assumed external interfaces (Operation Panel, Web browser, and so on) in normal use of the TOE, and visually observing the results;
- analysing the generated audit log and the logging data for debug;
- checking the communication protocols between client computers/each server and the TOE with packet capture; and
- executing anomaly simulation tests to generate abnormal events by altering a part of the TSF implementation, and so on.

#### <Content of the Performed Developer Testing>

The expected values of testing results described in testing specifications which are provided in advance by the developer were compared to the values of the actual developer testing results described in the testing result reports which are also provided by the developer. As a result, it was found that the values of the actual testing results are in conformity to those of the expected testing results.

# b. Scope of the Performed Developer Testing

The developer testing was performed on 446 items by the developer.

By the coverage analysis, it was verified that all security functions and external interfaces described in the functional specification had been tested.

#### c. Result

The evaluator confirmed the approach of the performed developer testing and the validity of tested items, and confirmed consistencies between the testing approach described in the testing plan and the actual testing approach.

The evaluator confirmed consistencies between the expected test results by the developer and the actual test results performed by the developer.

## 7.4.2 Evaluator Independent Testing

The evaluator performed the sample testing to reconfirm the implementation of security functions using the test items extracted from the developer testing. In addition, the evaluator performed the evaluator independent testing (hereinafter referred to as the "independent testing") to gain further confidence that security functions are certainly implemented, based on the evidence shown in the process of the evaluation.

The independent testing performed by the evaluator is explained as follows.

## 1) Independent Testing Environment

In the independent testing performed by the evaluator, the models of tested TOE are the models shown in Table 7-1 and Pro 8320S (for North America).

Except for the TOE, the configuration of independent testing performed by the evaluator is the same as the one of developer testing shown in Figure 7-1.

## 2) Summary of the Independent Testing

A summary of the independent testing is as follows.

# a. Viewpoints of the Independent Testing

Viewpoints of the independent testing are shown below, which are devised by the evaluator based on the analysis of developer testing and the evaluation documentation provided.

#### <Independent Testing Viewpoints>

- 1. For TSFI that has many types of input parameters and to which the developer testing is insufficient in terms of completeness, the testing items such as parameter scheme, boundary values, and abnormal values are added.
- 2. For execution timing of several TSFs and combination of execution, the testing items to which conditions are added are performed.
- 3. The testing items to which the different variation from the developer testing is added are performed in regard to procedures of exception and cancellation.
- 4. To verify that the difference of models does not affect the behaviour of security function, add testing items for the models not tested in the developer testing.
- 5. The testing items are selected in the sampling testing from the following viewpoints:
  - The testing items are selected to include all of TSFs and TSFIs in terms of completeness.
  - The testing items are selected to cover the different testing approaches and testing environments.
  - The testing items involving TSFI that meet many of the SFRs are mainly selected in order to conduct tests efficiently.

#### b. Independent Testing Outline

An outline of the independent testing that the evaluator performed is as follows.

## <Independent Testing Approach>

In setting the different initialisation and the different parameters from the developer

testing, the independent testing approaches consisted of:

- stimulating the assumed external interfaces (Operation Panel, Web browser, and so on) in normal use of the TOE, and visually observing the results;
- analysing the generated audit log; and
- checking the communication protocols between client computers/each server and the TOE with packet capture, and so on.

# <Content of the Performed Independent Testing>

Based on the viewpoints of the independent testing, 26 items for the independent testing and 20 items for the sampling testing were performed.

The outline of the main independent testing performed and corresponding viewpoints are shown in Table 7-2.

Table 7-2 Viewpoints for the Independent Testing

Viewpoints for the Independent Testing	Outline of the Independent Testing
1	- By changing conditions, etc., confirmed that the
	behaviours concerning the user account lock were as specified.
	- Confirmed that the access control of the stored
	document is as specified for the combination with the access means.
	- Confirmed that the access control of the stored
	document is as specified for the combination with the
	editing operation of the stored document.
2	- Confirmed that the auto logout process was performed
	as specified while the same user simultaneously
	logged on.
	- Confirmed that the behavior when changing the auto
	logout time during login is as specified.
	- Confirmed that access control is performed as specified
	when the change of access authority to the internally
	stored document and the operation of the internally
	stored document is performed from a different
	interface.
	- From several interfaces, confirmed that normal users
	cannot change the settings relevant to the security.

Viewpoints for the Independent Testing	Outline of the Independent Testing
3	- Confirmed that the IPsec procedure was performed as
	specified when using the expired certificates.
	- Regarding the operational function for the internally
	stored documents, confirmed that the exception
	procedures were performed as specified when
	unexpected parameters were specified or when a
	process was interrupted.
	- Confirmed that the exception procedures were
	performed as specified when entering unauthorised
	inputs from the printer driver.
	- Confirmed that the procedures were performed as
	specified even when performing unexpected
	operations or entering unexpected parameters on the
	Operation Panel.
	- Confirmed that the deactivated features were actually
	deactivated.
4	- Confirmed that the difference of printing speed did not
	affect the security functions by testing Pro 8320S (for
	North America).

#### c. Result

All the independent testing performed by the evaluator was correctly completed, and the evaluator confirmed the behaviour of the TOE. The evaluator confirmed consistencies between the expected behaviour and all the test results.

## 7.4.3 Evaluator Penetration Testing

The evaluator devised and performed the necessary evaluator penetration testing (hereinafter referred to as the "penetration testing") on the potentially exploitable vulnerabilities of concern under the assumed environment of use and attack level from the evidence shown in the process of the evaluation.

The penetration testing performed by the evaluator is explained as follows.

# 1) Summary of the Penetration Testing

A summary of the penetration testing performed by the evaluator is as follows.

# a. Vulnerability of Concern

The evaluator searched into the provided documentation and the publicly available information for the potential vulnerabilities, and then identified the following vulnerabilities which require the penetration testing.

- 1. Unauthorised access to the TOE may be caused by unexpected interfaces.
- 2. Security Functions may be bypassed in case of entering data, for interfaces, which have the values and formats that are unintended by the TOE.
- 3. There may be some vulnerabilities when implementing secure channels, and consequently the Security Functions of the TOE may be bypassed.
- 4. Security Functions may be bypassed by maintaining the TOE overloaded.

# b. Penetration Testing Outline

The evaluator performed the following penetration testing to identify potentially exploitable vulnerabilities.

# <Penetration Testing Environment>

The penetration testing configuration is identical with those of the developer testing shown in Figure 7-1, and evaluator independent testing.

Table 7-3 shows key tools used in the penetration testing.

**Table 7-3 Penetration Testing Tools** 

Name(Version)	Outline
ZAP (2.4.3/2.7.0)	Inspection tool of Web vulnerabilities with Proxy traffic
nmap (7.70)	Port Scanning Tool
Netcat (1.11)	Packet Communication Tool
Nessus (8.4.0)	Vulnerability Scanning Tool
Plugin 201907242032	
Burp Suite Professional	Inspection tool of Web vulnerabilities with Proxy traffic
(1.7.37)	
Wireshark (2.2.5/2.6.9)	Packet Capture Tool
OpenSSL 1.0.1j	Software library that provides the SSL/TLS protocol
robot-detect (2018, April	The tool that examines whether the TLS implementation
3)	has countermeasures against the specific attack
	procedures
PRET (0.40)	PJL and PostScript test tools
Android Debug Bridge	Debugging tool for Android OS devices.
(1.0.41)	(Used for the TOE components operated by Android OS.)

# <Content of the Performed Penetration Testing>

Table 7-4 shows vulnerabilities concerned and the content of the related penetration testing. The evaluator performed 15 test cases in the following penetration testing to identify possibly exploitable vulnerabilities:

Table 7-4 Outline of the Performed Penetration Testing

Vulnerability	Outline of the Penetration Testing
1	Confirmed that the unexpected available interfaces were not
	exist by using the port scanning tool, the vulnerability
	scanning tool, and debug tool.
2	Checked no publicly-known vulnerabilities on Web interfaces
	to access the TOE.
	Confirmed that the Security Functions may not be bypassed
	by the specified URL at the time of connecting to the TOE via
	a Web browser.
	Checked no implementation-specific vulnerabilities regarding
	PJL and PostScript.
3	Checked no implementation-specific vulnerabilities regarding
	the encryption communication with TLS and IPsec.
	Confirmed that parameters were not easily predicted by
	verifying the randomness of numbers as parameters used in
	Web interfaces.
4	Confirmed that the TOE was not unsecured due to insufficient
	resources.

#### c. Result

In the penetration testing performed by the evaluator, the evaluator did not find any exploitable vulnerabilities that attackers who have the assumed attack potential could exploit.

# 7.5 Evaluated Configuration

In this evaluation, the configurations shown in Figure 7-1 were evaluated. IPv4 was used in the network. This TOE will not be used in the configuration which is significantly different from the above configuration items. Therefore, the evaluator determined the configuration of the above evaluation is appropriate.

#### 7.6 Evaluation Results

The evaluator had concluded that the TOE satisfies all work units prescribed in the CEM as per the Evaluation Technical Report.

In the evaluation, the following were confirmed.

#### - PP Conformance:

U.S. Government Approved Protection Profile - U.S. Government Protection Profile for Hardcopy Devices Version 1.0 (IEEE Std. 2600.2<sup>TM</sup>-2009)

The TOE also conforms to the following SFR packages defined in the above PP.

- 2600.2-PRT, SFR Package for Hardcopy Device Print Functions, Operational Environment B
- 2600.2-SCN, SFR Package for Hardcopy Device Scan Functions, Operational Environment B
- 2600.2-CPY, SFR Package for Hardcopy Device Copy Functions, Operational Environment B
- 2600.2-DSR, SFR Package for Hardcopy Document Storage and Retrieval Functions, Operational Environment B
- 2600.2-SMI, SFR Package for Hardcopy Device Shared-medium Interface Functions, Operational Environment B
- Security functional requirements: Common Criteria Part 2 Extended
- Security assurance requirements: Common Criteria Part 3 Conformant

As a result of the evaluation, the verdict "PASS" was confirmed for the following assurance components.

- All assurance components of EAL2 package
- Additional assurance component ALC\_FLR.2

The result of the evaluation is only applied to those which are composed by the TOE corresponding to the identification described in Chapter 2.

#### 7.7 Evaluator Comments/Recommendations

There is no evaluator recommendation to be addressed to procurement entities.

#### 8. Certification

Based on the evidence submitted by the Evaluation Facility during the evaluation process, the Certification Body has performed certification by checking that the following requirements are satisfied:

- 1. Contents pointed out in the Observation Reports shall be adequate.
- 2. Contents pointed out in the Observation Reports shall properly be solved.
- 3. The submitted documentation was sampled, the content was examined, and the related work units shall be evaluated as presented in the Evaluation Technical Report.
- 4. Rationale of the evaluation verdict by the evaluator presented in the Evaluation Technical Report shall be adequate.
- 5. The evaluator's evaluation methodology presented in the Evaluation Technical Report shall conform to the CEM.

Concerns found in the certification process were prepared as the certification oversight reviews, and it was (they were) sent to the Evaluation Facility.

The Certification Body confirmed such concerns pointed out in the certification oversight reviews were solved in the ST and the Evaluation Technical Report and issued this Certification Report.

#### 8.1 Certification Result

As a result of verification of the Evaluation Technical Report, Observation Reports and related evaluation documentation submitted by the Evaluation Facility, the Certification Body determined that the TOE evaluation satisfies all assurance requirements for EAL2 augmented by ALC\_FLR.2 in the CC Part 3.

#### 8.2 Recommendations

Any influences on the security functions of this TOE in the operation, in the case the Maintenance Functions are activated, are out of the scope of the assurance provided by this evaluation. Therefore, it is advised to make a judgment at the administrator's responsibility about the acceptance of maintenance.

It should be noted that the TOE users need to refer to the description of "4.3 Clarification of Scope" and to see whether or not the evaluated scope of this TOE and the operational requirement items can be handled in the actual operating environment of the TOE.

# 9. Annexes

There is no annex.

# 10. Security Target

The Security Target [12] of the TOE is provided as a separate document from this Certification Report.

RICOH Pro 8300S/8310S/8320S, SAVIN Pro 8300S/8310S/8320S, LANIER Pro 8300S/8310S/8320S, nashuatec Pro 8300S/8310S/8320S, Rex Rotary Pro 8300S/8310S/8320S, Gestetner Pro 8300S/8310S/8320S Security Target, Version 1.01, January 20, 2020, RICOH COMPANY, LTD.

# 11. Glossary

The abbreviations relating to the CC used in this report are listed below.

CC	Common Criteria for Information Technology Security Evaluation
CEM	Common Methodology for Information Technology Security Evaluation
EAL	Evaluation Assurance Level
PP	Protection Profile
ST	Security Target
TOE	Target of Evaluation
TSF	TOE Security Functionality

The abbreviations relating to the TOE used in this report are listed below.

HDD	An abbreviation of Hard Disk Drive; in this document, it indicates the HDD installed in the TOE if simply described as "HDD."
IPsec	Security Architecture for Internet Protocol; a protocol that provides the functions of data tampering prevention and data confidentiality with IP packets traffic using cryptographic technology.
MFP	An abbreviation of a digital multifunctional product.
PSTN	An abbreviation of Public Switched Telephone Networks.
S/MIME	Secure / Multipurpose Internet Mail Extensions; a standard for e-mail encryption and digital signatures with a public key system.

The definitions of terms used in this report are listed below.

Administrative role	Pre-defined roles that enable administrators to be given.
	Although the following four types of administrative roles are
	defined and can be assigned to respective administrators, this
	TOE assumes the MFP administrator who is assigned to all
	the roles.
	(m)

(The access control for each subcategorised administrative role is excluded from this evaluation.)

- Device administrator (executes device administration and audit)
- User administrator (executes the management of normal users)
- Network administrator (executes the network connection management of the TOE)
- File administrator (executes the management of stored documents and document user list)

Documents General term for paper documents and electronic documents operated by the TOE.

36

Lockout The state of making the user accounts unavailable.

Lockout time The time from being locked out to automatically releasing the

user accounts.

Login password A password corresponding to each login user name.

Login user name An identifier assigned to normal users, an MFP

administrator, and a supervisor. The TOE identifies users by

this identifier.

Maintenance Function A function to perform maintenance service for machine

malfunctions. In the operation of this TOE, the Service Mode Lock Function is set to "ON" for deactivating this function.

Number of Attempts

before Lockout

The number of consecutive failed attempts to identify and authenticate users, which is allowable until locking out the

user accounts.

The MFP administrator can assign 1 to 5 as a setting value.

Stored Documents Documents stored in the TOE so that they can be used with

Document Server Function, Printer Function, and Scanner

Function.

User job A work, from beginning to end, for each of the following TOE

functions: Copy, Document Server, Scanner, and Printer. A user job may be paused or cancelled during the process by a

user. If a user job is cancelled, the user job will end.

# 12. Bibliography

- [1] IT Security Evaluation and Certification Scheme Document, July 2018, Information-technology Promotion Agency, Japan, CCS-01
- [2] Requirements for IT Security Certification, September 2018, Information-technology Promotion Agency, Japan, CCM-02
- [3] Requirements for Approval of IT Security Evaluation Facility, September 2018, Information-technology Promotion Agency, Japan, CCM-03
- [4] Common Criteria for Information Technology Security Evaluation Part 1: Introduction and general model, Version 3.1 Revision 5, April 2017, CCMB-2017-04-001
- [5] Common Criteria for Information Technology Security Evaluation Part 2: Security functional components, Version 3.1 Revision 5, April 2017, CCMB-2017-04-002
- [6] Common Criteria for Information Technology Security Evaluation Part 3: Security assurance components, Version 3.1 Revision 5, April 2017, CCMB-2017-04-003
- [7] Common Criteria for Information Technology Security Evaluation Part 1: Introduction and general model, Version 3.1 Revision 5, April 2017, CCMB-2017-04-001, (Japanese Version 1.0, July 2017)
- [8] Common Criteria for Information Technology Security Evaluation Part 2: Security functional components, Version 3.1 Revision 5, April 2017, CCMB-2017-04-002, (Japanese Version 1.0, July 2017)
- [9] Common Criteria for Information Technology Security Evaluation Part 3: Security assurance components, Version 3.1 Revision 5, April 2017, CCMB-2017-04-003, (Japanese Version 1.0, July 2017)
- [10] Common Methodology for Information Technology Security Evaluation: Evaluation methodology, Version 3.1 Revision 5, April 2017, CCMB-2017-04-004
- [11] Common Methodology for Information Technology Security Evaluation: Evaluation methodology, Version 3.1 Revision 5, April 2017, CCMB-2017-04-004, (Japanese Version 1.0, July 2017)
- RICOH Pro 8300S/8310S/8320S, SAVIN Pro 8300S/8310S/8320S, LANIER Pro 8300S/8310S/8320S, nashuatec Pro 8300S/8310S/8320S, Rex Rotary Pro 8300S/8310S/8320S, Gestetner Pro 8300S/8310S/8320S Security Target, Version 1.01, January 20, 2020, RICOH COMPANY, LTD.
- RICOH Pro 8300S/8310S/8320S, SAVIN Pro 8300S/8310S/8320S, LANIER Pro 8300S/8310S/8320S, nashuatec Pro 8300S/8310S/8320S, Rex Rotary Pro 8300S/8310S/8320S, Gestetner Pro 8300S/8310S/8320S Evaluation Technical Report, Version 2.0, January 20, 2020, ECSEC Laboratory Inc. Evaluation Center
- [14] U.S. Government Approved Protection Profile U.S. Government Protection Profile for Hardcopy Devices Version 1.0 (IEEE Std. 2600.2<sup>TM</sup>-2009)
- [15] CCEVS Policy Letter #20, 15 November 2010, National Information Assurance Partnership