

KONICA MINOLTA AccurioPress C7100/C7090 with UK-112/PF-713 Security Target

This document is a translation of the evaluated and certified security target written in Japanese.

Version 1.08

2021/12/17

KONICA MINOLTA, INC.

<Update History>

Date	Ver	Department in charge	Appr over	Confirme d by	Author	Updated contents
2021/08/27	1.00	PP system control development department	Haga	Yoshino	Yasukaga	First edition
2021/09/24	1.01	PP system control development department	Haga	Yoshino	Yasukaga	Correction of errors
2021/10/07	1.02	PP system control development department	Haga	Yoshino	Yasukaga	Correction of errors
2021/11/01	1.03	PP system control development department	Haga	Yoshino	Yasukaga	Correction of errors
2021/11/15	1.04	PP system control development department	Haga	Yoshino	Yasukaga	Correction of errors
2021/11/30	1.05	PP system control development department	Haga	Yoshino	Yasukaga	Correction of errors
2021/12/06	1.06	PP system control development department	Haga	Yoshino	Yasukaga	Correction of errors
2021/12/16	1.07	PP system control development department	Haga	Yoshino	Yasukaga	Correction of errors
2021/12/17	1.08	PP system control development department	Haga	Yoshino	Yasukaga	Correction of errors

Table of Contents

1.	ST introduction	6
	1.1. ST reference	6
	1.2. TOE reference	6
	1.3. TOE overview	6
	1.3.1. Type of TOE	6
	1.3.2. Usage and key security features	6
	1.3.3. Operating environment	7
	1.3.4. Non-TOE hardware/software required for TOE	8
	1.4. TOE description	8
	1.4.1. Physical scope of the TOE	8
	1.4.2. Logical scope of the TOE	10
	1.5. Term	12
2.	Conformance claims	15
	2.1. CC Conformance claims	15
	2.2. PP claim	15
	2.3. PP Conformance rationale	15
3.	Security Problem Definition	16
	3.1. Users	16
	3.2. Assets	16
	3.2.1. User Data	16
	3.2.2. TSF Data	16
	3.3. Threats	17
	3.4. Organizational Security Policies	17
	3.5. Assumptions	17
4.	Security Objectives	19
	4.1. Security Objectives for the Operational environment	19
5.	Extended components definition	20
	5.1. FAU_STG_EXT Extended: External Audit Trail Storage	20
	5.2. FCS_CKM_EXT Extended: Cryptographic Key Management	20
	5.3. FCS_IPSEC_EXT Extended: IPsec selected	21
	5.4. FCS_KYC_EXT Extended: Cryptographic Operation (Key Chaining)	23
	5.5. FCS_RBG_EXT Extended: Cryptographic Operation (Random Bit Generation)	24
	5.6. FDP_DSK_EXT Extended: Protection of Data on Disk	25
	5.7. FIA_PMG_EXT Extended: Password Management	25
	5.8. FIA_PSK_EXT Extended: Pre-Shared Key Composition	26
	5.9. FPT_KYP_EXT Extended: Protection of Key and Key Material	27
	5.10, FPT_SKP_EXT Extended: Protection of TSF Data	28
	5.11. FPT_TST_EXT Extended: TSF testing	29
	5.12, FPT_TUD_EXT Extended: Trusted Update	29
6.	Security Requirements	31
	6.1. Security functional requirements	31
	6.1.1. Class FAU: Security audit	31
	6.1.2. Class FCS: Cryptographic support	32
	6.1.3. Class FDP: User data protection	36
	6.1.4. Class FIA: Identification and authentication	38
	6.1.5. Class FMT: Security management	41

6.1.6. Class FPT: Protection of the TSF	44
6.1.7. Class FTA: TOE access	44
6.1.8. Class FTP: Trusted path/channels	45
6.1.9. Class FPT: Protection of the TSF	46
6.1.10. Class FCS: Cryptographic support	46
6.1.11. Class FDP: User data protection	47
6.1.12. Class FCS: Cryptographic support	47
6.1.13. Class FCS: Cryptographic support	48
6.1.14. Class FCS: Cryptographic support	50
6.1.15. Class FIA: Identification and authentication	50
6.1.16. Class FCS: Cryptographic support	51
6.2. Security assurance requirements	51
6.3. Security requirements rationale	52
6.3.1. The dependencies of security requirements	52
7. TOE Summary specification	55
7.1. Identification and authentication function	55
7.2. Access control function	57
7.3. Storage encryption function	58
7.4. Trusted communications function	61
7.5. Security management function	64
7.6. Audit function	65
7.7. Software update verification function	67
7.8. Self-testing function	67
Table of figures	
Figure 1-1 Use of TOE	7
Figure 1-2 Physical scope of TOE	8
Figure 1-3 Logical scope of TOE	11
Table of Contents	
Table 1-1 Evaluated Configuration	
Table 1-2 configuration	
Table 1-3 TOE firmware configuration	
Table 1-4 Guidance List	
Table 1-5 Components of TOE	
Table 1-6 Basic functions of TOE	
Table 1-7 Security function of TOE	
Table 1-8 Terms	
Table 3-1 User Categories	
Table 3-2 Asset categories	
Table 3-3 User Data Type	
Table 3-4 TSF Data	
Table 3-5 Threats for the TOE	
Table 3-6 Organizational Security Policies for the TOE	
Table 3-7 Assumptions for the TOE	
Table 4-1 Security Objectives for the Operational environment	
Table 6-1 Audit data requirements	31

Table 6-2 D.USER.DOC Access Control SFP	37
Table 6-3 D.USER.JOB Access Control SFP	38
Table 6-4 Authentication failure handling	39
Table 6-5 Management of Security Functions behavior	41
Table 6-6 Management of Object Security Attribute	42
Table 6-7 Operation of TSF Data (1)	42
Table 6-8 Operation of TSF Data (2)	42
Table 6-9 Operation of TSF Data (3)	43
Table 6-10 list of management functions	43
Table 6-11 TOE Security Assurance Requirements	51
Table 6-12 The dependencies of security requirements	52
Table 7-1 List of Security Functions	55
Table 7-2 Special Characters Available for Passwords	56
Table 7-3 Cryptographic algorithm	58
Table 7-4 Encryption Key for Storage Encryption	58
Table 7-5 Data to be encrypted for each device (field-replaceable nonvolatile storage device)	59
Table 7-6 Data to be encrypted for each device (other than field-replaceable nonvolatile storage device)	60
Table 7-7 Storage and destruction of keys	61
Table 7-8 Reliable path (FTP_TRP.1(a)) available to the administrator	62
Table 7-9 Encrypted communication provided by TOE	62
Table 7-10 Destination and Destination of Key	64
Table 7-11 Administrative functions provided to U.ADMIN	64
Table 7-12 Administrative functions provided to U.NORMAL	65
Table 7-13 List of Audited Events	65
Table 7-14 Audit Log Information Specifications	66

1. ST introduction

1.1. ST reference

- ST name : KONICA MINOLTA AccurioPress C7100/C7090 with UK-112/PF-713 Security

Target

- ST version : 1.08

- Creation date : December 17, 2021

- Author : KONICA MINOLTA, INC.

1.2. TOE reference

- TOE name : KONICA MINOLTA AccurioPress C7100/C7090 with UK-112/PF-713

- Version : GM4-20

The TOE consists of the main unit (KONICA MINOLTA AccurioPress C7100 or KONICA MINOLTA AccurioPress C7090, firmware version GM4-20) and the required optional paper feeder unit (product name PF-713) and HDD unit (product name UK-112). The TOE version GM4-20 consists of the combination of the firmware type and version name listed in Table1-3, which is the information to identify the firmware.

KONICA MINOLTA AccurioPress C7100/C7090, UK-112, and PF-713 can be purchased in Japan and overseas, but the TOE evaluation is performed only for domestic use. There are some differences in the overseas version, such as the English version of the accompanying guidance and the different language setting of the operation panel.

1.3. TOE overview

This TOE is a digital multifunction device (hereinafter referred to as MFP) used in a commercial information processing environment where medium document security, network security, and information assurance are basically required. This environment typically handles confidential and non-confidential information that is handled in day-to-day business operations.

1.3.1. Type of TOE

TOE is an MFP used in the network environment (LAN) and has a function for copy, scan, and store and retrieve documents. This TOE does not have a fax function or a function to print and store print jobs from a PC.

1.3.2. Usage and key security features

The TOE is connected to a LAN and has functions that allow users to scan, copy, and store and retrieve documents. In addition, the following security features are provided to protect user documents and security-related data: Identification and authentication function that identifies users and allows only authorized users to use the TOE. Access control function that restricts access to documents and various TOE operations according to the authority given to the user. Security management function that restricts security function settings to users with administrator privileges. Audit function that records security-related events and sends them to a log server. Trusted communications function that protects the communication between the TOE and external IT devices by IPsec. Storage encryption function that encrypts the data recorded on HDD / SSD. Software update verification function that prevents updates due to unauthorized

firmware. Self-testing function that demonstrates the normal operation of TSF.

1.3.3. Operating environment

Figure 1-1 shows the TOE operation environment. TOE is connected to the LAN. The user can operate the TOE by communicating via the TOE's operation panel or LAN.

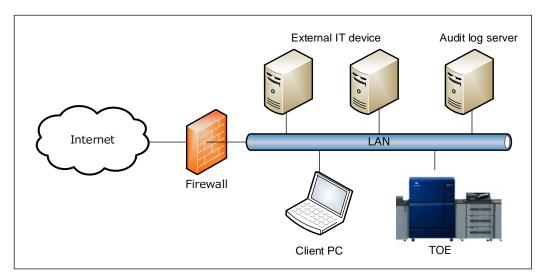


Figure 1-1 Use of TOE

(1) TOE (MFP body)

TOE is connected to the office LAN. The user can perform the following processing from the operation panel.

- Various settings of TOE
- · Copy of paper documents, storage as electronic documents, and network transmission
- Printing and deleting stored documents

(2) LAN

The network used in the TOE installation environment.

(3) Firewall

Device to prevent network attacks from the Internet to the in-office LAN.

(4) Client PC

The web browser software can be used to access TOE from the client PC and perform the following operations.

• Web Connection (after administrator authentication, TOE's firmware version can be viewed on the browser)

(5) Audit log server

The server to which the TOE audit function is to be sent. The user can specify the syslog server as the destination for audit log information.

(6) External IT device (to which electronic documents are sent)

An external IT device to which electronic documents are sent. The user can specify a WebDAV server, an SMB server, or an FTP server as the destination.

1.3.4. Non-TOE hardware/software required for TOE

The configuration used to evaluate TOE as the hardware/software required for using TOE is shown below.

Versions used in the evaluation Hardware/software Client PC (OS) Windows 10 Pro Web browser Microsoft Edge 93 **IPsec** Built-in operating system Rsyslog 8.1901.0 Audit log server IPsec Strongswan 5.8.0 FTP server Vsftpd 3.0.3 **IPsec** Strongswan 5.8.0 WebDAV server Apache2 2.4.38 IPsec Strongswan 5.8.0 SMB server Samba 4.9.5 IPsec Strongswan 5.8.0

Table 1-1 Evaluated Configuration

1.4. TOE description

This chapter outlines the physical and logical scope of the TOE.

1.4.1. Physical scope of the TOE

1.4.1.1. Physical configuration of TOE

As shown in the figure below, the TOE physical scope is an MFP consisting of an operation panel, scanner unit, printer unit, control board, HDD/SSD, USB I/F, and Network I/F. The scanner unit is included in the paper feeder unit.

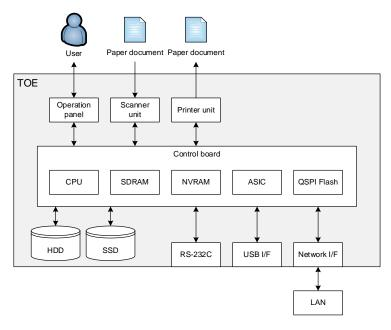


Figure 1-2 Physical scope of TOE

Table 1-2 configuration

No.	Function	Definition	
1	Operation panel	A device for operating TOE with a touch panel liquid crystal display and	
		hardware keys such as start and stop keys.	
2	Scanner unit	A device for reading figures and pictures from paper and converting th	
		into electronic data. It is contained within the paper feeder unit described	
		below.	
3	Printer unit	A device for printing and outputting image data converted for printing by	
		instructions from a control board.	
4	Control board	A device that controls TOE.	
5	CPU	Central processing unit	
6	RAM	Volatile memory used as a working area.	
7	ASIC	Integrated circuit for specific use that incorporates the compression	
		deployment function of image data.	
8	NVRAM	A non-volatile memory in which setting data or TSF data that determines	
		the operation of the TOE are stored.	
9	QSPI Flash	Semiconductor storage that stores the encryption key (KEK). It is no	
		field-replaceable nonvolatile storage device. The device is mounted directly	
		on a substrate and cannot be detached.	
10	HDD- SSD	It is used as a field-replaceable nonvolatile storage device for storing image	
		data, temporary image data, and work area.	
11	RS-232C I/F	An interface that can be serially connected. It can be used for the remote	
		diagnostic function (CS Remote Care) by connecting to a modem connected	
		to a public line, but its use is prohibited in TOE.	
12	Network I/F	An interface that supports 10BASE-T, 100BASE-TX, and Gigabit Ethernet.	
13	USB I/F	A USB interface that connects operation devices such as a keyboard and a	
		mouse and USB memory and rewrites firmware and stores and retrieves	
		image data. However, the use of USB devices is prohibited in TOE	
		(excluding the use of USB memory in the firmware update function).	

1.4.1.2. TOE's firmware configuration

The TOE firmware components are as follows.

Table 1-3 TOE firmware configuration

Type of firmware	ROM type	Definition	Version name (GM4-20 configuration FW)
Image control system/1	I1	Image Control Processing and Operation	A9VP0Y0-00I1-GM4-20
		Part Control	
Image control system/2	I2	As above	A9VP0Y0-00I2-G00-20
Image control system/3	I3	As above	A9VP0Y0-00I3-GM4-20
Image control system/4	I4	As above	A9VP0Y0-00I4-GM4-20
Image control system/5	I5	As above	A9VP0Y0-00I5-GM4-20
ADF system	F	Automatic document feeder control	AAMP0Y0-00F1-G00-03
Sound source system	T	Audio data of the control unit	A9VP0Y0-00T1-G00-10
Browser feature	W	Browser processing	A9VP0Y0-00W1-G00-20
Scanner	L	Scanner substrate processing	AC570Y0-00L1-G00-10

Printer system	С	Print control	A9VP0Y0-00C1-G00-20
Network control	P9	Network control processing	A9VP0Y0-00P9-GM4-20
Printer sub-CPU/1	D1	PCB control	A9VP0Y0-00D1-G00-01
Printer sub-CPU/2	D2	Transport Drive Substrate control	A9VP0Y0-00D2-G00-03

1.4.1.3. Guidance

The following is a list of guidance. Guidance for general users (User's Guide) is provided by the dealer to the user in the form of html file by contacting the URL to which the manual should be referred. In addition, guidance on security functions (User's Guide Security Function) is provided by the dealer to the user using portable storage media in the format of an exe file.

Table 1-4 Guidance List

Name	Ver.	Supplement
KONICA MINOLTA Accurio Press C7100/C7090 User's Guide	01.00.00	Japanese version
KONICA MINOLTA Accurio Press C7100/C7090 User's Guide Security Functions	1.0	T:
(Administrator)	(2021-12-16)	Japanese version
KONICA MINOLTA Accurio Press C7100/C7090 User's Guide Security Functions	1.0	T
(Users)	(2021-12-16)	Japanese version

1.4.1.4. Identification of the TOE components

The components of the TOE are as follows.

Identification of the MFP body, Paper feeder unit and HDD unit constituting the TOE is as follows.

The MFP main unit is in a format that incorporates the hardware and firmware constituting the TOE, and is provided to the user by the dealer with a technician who performs the initialization. In addition, the Paper feeder unit and HDD unit is transported in the form of optional equipment.

Table 1-5 Components of TOE

Component	Identification	FW version
MED main unit (Any one of the	KONICA MINOLTA AccurioPress	FW version GM4-20
MFP main unit (Any one of the right)	C7100, KONICA MINOLTA	
rigin)	AccurioPress C7090	
Paper feeder unit	PF-713	
HDD unit	UK-112	

1.4.2. Logical scope of the TOE

The security functions and basic functions of TOE are described below.

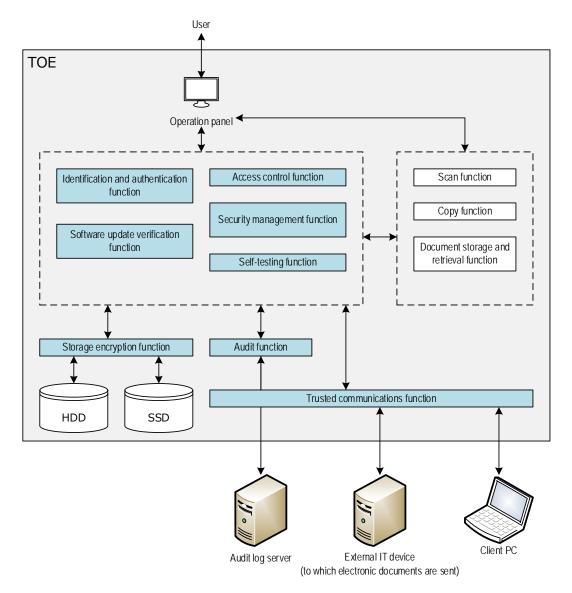


Figure 1-3 Logical scope of TOE

1.4.2.1. Basic functions

TOE has the following basic functions.

Table 1-6 Basic functions of TOE

No.	Function	Definition
1	Scan function	Ability to read paper documents, generate electronic documents, and send them to
		external IT devices (WebDAV servers, SMB servers, FTP servers) by manipulating
		the user's operation panel
2	Copy function	A function that reads a paper document, generates an electronic document, and
		prints a copy of the document or saves it in the HDD by the user's operation from
		the operation panel.
3	Document storage and	This is a function to read paper documents, generate electronic documents, store
	retrieval function	them on an HDD, or extract stored electronic documents from an HDD and print
		them.
		Stored electronic documents can be modified or deleted.

1.4.2.2. Security function

The security functions of TOE are described below.

Table 1-7 Security function of TOE

No.	Function	Definition
1		
1		A function to verify that a person who intends to use the TOE is an authorized user
	authentication function	using identification and authentication information obtained from the user, and to
		permit the use of the TOE only to a person who is determined to be an authorized
		user. Only the main unit authentication method in which TOE itself performs
		identification and authentication can be used for the authentication method. This
		function includes the following functions.
		- Function to stop authentication for a certain period of time when authentication
		fails
		- Function to display the entered password in dummy characters at login
		- Ability to register only the password that meets the minimum password length
		conditions set by the administrator to protect password quality
		- Function to terminate the session at the operation panel if there is no operation for
		a certain period of time by the user who has been identified and authenticated.
2	Access control function	A function that restricts access to protected assets in the TOE so that only authorized
		users can access them.
3	Storage encryption function	Function to encrypt data stored on HDDs and SSDs to protect them from leakage.
4	Trusted communications	A function to prevent information leakage due to wiretapping on a network when
	function	using a LAN. Communication data between the client PC and the TOE and
		communication data between the audit log server and external IT devices (servers
		that can be used as a destination for sending electronic documents; WebDAV server,
		SMB server, and FTP server) and the TOE is encrypted by IPsec communication.
5	Security management	A function that controls the operation of TSF data and controls the behavior of
	function	security functions on the basis of the privileges given to the user's role or the
		privileges given to each user to authorized users of TOE that are authenticated by
		the identification and authentication function. These include settings for security
		enhancement, user creation/password changes, audit log server settings, and date
		and time changes.
6	Audit function	A function to send logs of events related to TOE use and security (hereinafter
		referred to as audit events) to an external audit log server together with date and
		time information.
7	Software update	Function to perform Digital Signature Verification to ensure the authenticity of
	verification function	firmware before executing firmware updates for TOE
8	Self-testing function	This is a function to verify that the TSF execution firmware is normal when the
	Son testing function	TOE starts.
		TOD states.

1.5. Term

The following abbreviations and terms are used in this ST.

Table 1-8 Terms

Designation	Definition
Electronic document	Electronic documents are electronic data that convert information such as images, letters,
	and graphics into electronic data.
Paper documents	Paper documents are paper documents that contain information such as images, letters, and
	graphics.
Operation panel	The operation panel is the name of the touch panel display and operation button attached
	to the KONICA MINOLTA AccurioPress C7100/C7090 series enclosure.
SMB	An SMB is an application protocol that enables computers to communicate with each other
	on a network in a Microsoft operating system.
User	A general user whose user name and login password are registered in TOE by the
	administrator. User ID is associated with successful login identification and authentication
	function.
Administrator	Users who know the administrator password. Associated with Admin ID by successful
	identification and authentication function required when administrator function is used.
Service mode	Setup screens for service engineers (hereinafter referred to as CE) who are engineers to
	install, maintain, and repair TOE. Functions such as fine tuning of a device such as a storage
	medium or a scanner print can be performed. The service mode can be checked and changed
	only from the operation panel. However, this function can be disabled by setting the service
	login permission setting function (administrator can configure this function).
SC code	Error codes displayed on the operation panel when a significant software or hardware error
	occurs. When the SC code is displayed, the TOE stops the operation and moves to the state
	where the operation is not accepted. When this code appears, the administrator is guided
	to call the service engineer.
Network Management	This is a function that can be used after an administrator's identification and authentication
Functions	via the network (remote management function). It includes the Internet ISW function
	(function to rewrite TOE from an external server using the Internet) and Web Connection
	(function to change the setting of TOE and check the status using the web browser). When
	the security enhancement setting is enabled, only the firmware version check function of
	the Web Connection is available, and other functions are not available.
FTP transmission	Function to upload electronic documents to an FTP server.
SMB transmission	The ability to send electronic documents to shared folders on computers and servers.
WebDAV transmission	The ability to upload electronic documents to a WebDAV server.
Auto reset	This function automatically logs out when there is no access at the predetermined auto reset
	time during login.
Autoreset time	When this time has elapsed, the system automatically logs out. The operation from the
	operation panel is targeted.
Job	Document processing tasks sent to the hardcopy device. A single processing task can
	process more than one document.
Security enhancement	This is a function to set the settings related to the behavior of the security function in a
settings	secure value and to maintain those settings. By enabling this function, the use of TOE
	update function via the network, network setting function with low security level, etc. is
	prohibited, or a warning screen is displayed when using this function. In addition, a
	warning screen is displayed when changing the set value, and when changing the set value
	(only the administrator can execute it), the security enhancement setting is disabled. The
	TOE environment is only enabled when the security enhancement setting is enabled.

Designation	Definition	
User ID	Identifier assigned to the general user. The TOE identifies the user by its identifier.	
Admin ID	Identifier assigned to the administrator. The TOE identifies the user by its identifier.	
User management	This function registers, changes, and deletes users.	
Authenticating user	Function to authenticate TOE users. There are three types of authentication: main unit	
identities	authentication, intermediate authentication, and external authentication. Only main unit	
	authentication can be used when the security enhancement setting is valid.	
Login	Execute identification and authentication in TOE using the username and login password.	
Audit function	This function generates and records an audit log for the event to be audited and sends the	
	log to the log server.	
Trusted communications	A function to encrypt and protect data to be exchanged via a LAN.	
function		
Firmware	This software has the function of basic control of TOE and its peripheral equipment	
	(finisher), and TOE consists of multiple firmware. This control firmware and controller	
	firmware are used to realize the TSF function.	
Firmware update	A function to update firmware using update data obtained through a network or USI	
	memory. Only updates using USB memory can be performed when the security	
	enhancement setting is enabled. Also called ISW.	

2. Conformance claims

2.1. CC Conformance claims

This ST conforms to the following Common Criteria (hereinafter referred to as CC).

CC version : Version 3.1 Release 5

CC conformance : Part2 (CCMB-2017-04-002) Extended,

And Part3 (CCMB-2017-04-003) Conformant

2.2. PP claim

This ST conforms to the following PP.

PP identification :

PP Title : Protection Profile for Hardcopy Devices

PP registration

PP version : 1.0 dated September 10, 2015

Date : September 10, 2015

Errata : Protection Profile for Hardcopy Devices - v1.0 Errata #1, June 2017

2.3. PP Conformance rationale

The following conditions requested by PP are met and "Exact Conformance" is as requested by PP. Therefore, the TOE type is consistent with PP.

Required Uses

Printing, Scanning, Copying, Network communications, Administration

Conditionally Mandatory Uses

Storage and retrieval, Field-Replaceable Nonvolatile Storage

Optional Uses

None

3. Security Problem Definition

This chapter describes the definition, assumptions, threats, and organisational security policies of users and properties to be protected.

3.1. Users

TOE users are classified as follows.

Table 3-1 User Categories

Designation	Asset category	Definition	
U.NORMAL	Normal User	A User who has been identified and authenticated and does not have an	
		administrative role	
U.ADMIN	Administrator	A User who has been identified and authenticated and has an administrative	
		role	

3.2. Assets

Protected assets are User Data, TSF Data. Each asset is defined as follows:

Table 3-2 Asset categories

Designation	Asset category	Definition
D.USER	User Data	Data created by and for Users that do not affect the operation of the TSF
D.TSF	TSF Data	Data created by and for the TOE that might affect the operation of the TSF

3.2.1. User Data

User Data consists of the following two types.

Table 3-3 User Data Type

Designation	User Data Type	Definition
D.USER.DOC	User Document Data	Information contained in a User's Document, in electronic or hardcopy form
D.USER.JOB	User Job Data	Information related to a User's Document or Document Processing Job

3.2.2. TSF Data

TSF Data consists of the following two types:

Table 3-4 TSF Data

Designation	TSF Data type	Definition
D.TSF.PROT	Protected TSF Data	TSF Data for which alteration by a User who is neither the data owner nor
		in an Administrator role might affect the security of the TOE, but for which
		disclosure is acceptable
D.TSF.CONF	Confidential TSF	TSF Data for which either disclosure or alteration by a User who is neither
	Data	the data owner nor in an Administrator role might affect the security of the

TOE	
-----	--

3.3. Threats

This section describes threats to assets described in clause in 3.2.

Table 3-5 Threats for the TOE

Designation	Definition	
T.UNAUTHORIZED_A	An attacker may access (read, modify, or delete) User Document Data or change (modify or	
CCESS	delete) User Job Data in the TOE through one of the TOE's interfaces.	
T.TSF_COMPROMISE	An attacker may gain Unauthorized Access to TSF Data in the TOE through one of the	
	TOE's interfaces.	
T.TSF_FAILURE	A malfunction of the TSF may cause loss of security if the TOE is permitted to operate	
	while in a degraded state.	
T.UNAUTHORIZED_U	An attacker may cause the installation of unauthorized software on the TOE.	
PDATE		
T.NET_COMPROMISE	An attacker may access data in transit or otherwise compromise the security of the TOE by	
	monitoring or manipulating network communication.	

3.4. Organizational Security Policies

This section describes the Organizational Security Policies (OSPs) that apply to the TOE. OSPs are used to provide a basis for Security Objectives that are commonly desired by TOE Owners in this operational environment but for which it is not practical to universally define the assets being protected or the threats to those assets.

Table 3-6 Organizational Security Policies for the TOE

Designation	Definition	
P.AUTHORIZATION	Users must be authorized before performing Document Processing and administrative	
	functions.	
P.AUDIT	Security-relevant activities must be audited and the log of such actions must be protected	
	and transmitted to an External IT Entity.	
P.COMMS_PROTECTIO	The TOE must be able to identify itself to other devices on the LAN.	
N		
P.STORAGE_ENCRYPT	If the TOE stores User Document Data or Confidential TSF Data on Field-Replaceable	
ION	Nonvolatile Storage Devices, it will encrypt such data on those devices.	
P.KEY_MATERIAL	Cleartext keys, submasks, random numbers, or any other values that contribute to the	
	creation of encryption keys for Field-Replaceable Nonvolatile Storage of User Document	
	Data or Confidential TSF Data must be protected from unauthorized access and must not be	
	stored on that storage device.	

3.5. Assumptions

The Security Objectives and Security Functional Requirements defined in subsequent sections of this Protection Profile are based on the condition that all of the assumptions described in this section are satisfied.

Table 3-7 Assumptions for the TOE

Designation	Definition	
A.PHYSICAL	Physical security, commensurate with the value of the TOE and the data it stores or processes,	
	is assumed to be provided by the environment.	
A.NETWORK	The Operational Environment is assumed to protect the TOE from direct, public access to its	
	LAN interface.	
A.TRUSTED_ADMIN	TOE Administrators are trusted to administer the TOE according to site security policies.	
A.TRAINED_USERS	Authorized Users are trained to use the TOE according to site security policies.	

4. Security Objectives

4.1. Security Objectives for the Operational environment

This section describes the Security Objectives that must be fulfilled in the operational environment of the TOE.

Table 4-1 Security Objectives for the Operational environment

Designation	Definition	
OE.PHYSICAL_PROTE	The Operational Environment shall provide physical security, commensurate with the value	
CTION	of the TOE and the data it stores or processes.	
OE.NETWORK_PROTE	The Operational Environment shall provide network security to protect the TOE from	
CTION	direct, public access to its LAN interface.	
OE.ADMIN_TRUST	The TOE Owner shall establish trust that Administrators will not use their privileges for	
	malicious purposes.	
OE.USER_TRAINING	The TOE Owner shall ensure that Users are aware of site security policies and have the	
	competence to follow them.	
OE.ADMIN_TRAINING	The TOE Owner shall ensure that Administrators are aware of site security policies and	
	have the competence to use manufacturer's guidance to correctly configure the TOE and	
	protect passwords and keys accordingly.	

5. Extended components definition

This chapter defines the extended security functional requirements. All extension requirements are defined in HCD-PP.

5.1. FAU_STG_EXT Extended: External Audit Trail Storage

Family Behavior:

This family defines requirements for the TSF to ensure that secure transmission of audit data from TOE to an External IT Entity.

Component leveling:



FAU_STG_EXT.1 External Audit Trail Storage requires the TSF to use a trusted channel implementing a secure protocol.

Management:

The following actions could be considered for the management functions in FMT:

The TSF shall have the ability to configure the cryptographic functionality.

Audit:

The following actions should be auditable if FAU_GEN Security Audit Data Generation is included in the PP/ST:

■ There are no auditable events foreseen.

FAU_STG_EXT.1 Extended: Protected Audit Trail Storage

Hierarchical to : No other components

Dependencies : FAU_GEN.1 Audit data generation,

FTP_ITC.1 Inter-TSF trusted channel

FAU_STG_EXT.1.1 The TSF shall be able to transmit the generated audit data to an External IT Entity using a trusted

channel according to FTP_ITC.1.

Rationale:

The TSF is required that the transmission of generated audit data to an External IT Entity which relies on a non-TOE audit server for storage and review of audit records. The storage of these audit records and the ability to allow the administrator to review these audit records is provided by the Operational Environment in that case. The Common Criteria does not provide a suitable SFR for the transmission of audit data to an External IT Entity.

This extended component protects the audit records, and it is therefore placed in the FAU class with a single component.

5.2. FCS_CKM_EXT Extended: Cryptographic Key Management

Family Behavior:

This family addresses the management aspects of cryptographic keys. Especially, this extended component is intended for cryptographic key destruction.

Component leveling:

FCS_CKM_EXT.4: Extended: Cryptographic Key Material Destruction 4

FCS_CKM_EXT.4 Cryptographic Key Material Destruction ensures not only keys but also key materials that are no longer needed are destroyed by using an approved method.

Management:

The following actions could be considered for the management functions in FMT:

• There are no management actions foreseen.

Audit:

The following actions should be auditable if FAU_GEN Security Audit Data Generation is included in the PP/ST:

■ There are no auditable events foreseen.

FCS_CKM_EXT.4 Extended: Cryptographic Key Material Destruction

Hierarchical to : No other components

Dependencies : [FCS_CKM.1(a) Cryptographic Key Generation (for asymmetric keys), or

FCS_CKM.1(b) Cryptographic key generation (Symmetric Keys)],

FCS_CKM.4 Cryptographic key destruction

FCS_CKM_EXT.4.1 The TSF shall destroy all plaintext secret and private cryptographic keys and cryptographic critical

security parameters when no longer needed.

Rationale:

Cryptographic Key Material Destruction is to ensure the keys and key materials that are no longer needed are destroyed by using an approved method, and the Common Criteria does not provide a suitable SFR for the Cryptographic Key Material Destruction.

This extended component protects the cryptographic key and key materials against exposure, and it is therefore placed in the FCS class with a single component.

5.3. FCS_IPSEC_EXT Extended: IPsec selected

Family Behavior:

This family addresses requirements for protecting communications using IPsec.

Component leveling:

FCS_IPSEC_EXT.1 Extended: IPsec selected 1

FCS_IPSEC_EXT.1 IPsec requires that IPsec be implemented as specified.

Management:

The following actions could be considered for the management functions in FMT:

• There are no management actions foreseen.

Audit:

The following actions should be auditable if FAU_GEN Security Audit Data Generation is included in the PP/ST:

Failure to establish an IPsec SA

FCS IPSEC EXT.1	Extended: IPsec selected
TOO HODO DALL	Extended. If see selected

Hierarchical to	:	No other components

Dependencies : FIA_PSK_EXT.1 Extended:Pre-Shared Key Composition

FCS_CKM.1(a) Cryptographic Key Generation (for asymmetric keys)

FCS_COP.1(a) Cryptographic Operation (Symmetric

Encryption/decryption)

FCS_COP.1(b) Cryptographic Operation (for signature

Generation/verification)

FCS_COP.1(c) Cryptographic Operation (Hash Algorithm)

FCS_COP.1(g) Cryptographic Operation (for keyed-hash message

authentication)

FCS_RBG_EXT.1 Extended: Cryptographic Operation (Random Bit

FCS_IPSEC_EXT.1.1 The TSF shall implement the IPsec architecture as specified in RFC 4301.

FCS_IPSEC_EXT.1.2 The TSF shall implement [selection: tunnel mode, transport mode].

FCS_IPSEC_EXT.1.3 The TSF shall have a nominal, final entry in the SPD that matches anything that is otherwise

unmatched, and discards it.

FCS_IPSEC_EXT.1.4 The TSF shall implement the IPsec protocol ESP as defined by RFC 4303 using [selection: the

cryptographic algorithms AES-CBC-128 (as specified by RFC 3602) together with a Secure Hash Algorithm (SHA)-based HMAC, AES-CBC-256 (as specified by RFC 3602) together with a Secure Hash Algorithm (SHA)-based HMAC, AES-GCM-128 as specified in RFC 4106, AES-GCM-256 as

specified in RFC 4106].

FCS_IPSEC_EXT.1.5 The TSF shall implement the protocol: [selection: IKEv1, using Main Mode for Phase 1 exchanges,

as defined in RFCs 2407, 2408, 2409, RFC 4109, [selection: no other RFCs for extended sequence numbers, RFC 4304 for extended sequence numbers], and [selection: no other RFCs for hash functions, RFC 4868 for hash functions]; IKEv2 as defined in RFCs 5996, [selection: with no support for NAT traversal, with mandatory support for NAT traversal as specified in section 2.23], and

[selection: no other RFCs for hash functions, RFC 4868 for hash functions]].

FCS_IPSEC_EXT.1.6 The TSF shall ensure the encrypted payload in the [selection: IKEv1, IKEv2] protocol uses the

 $cryptographic \ algorithms \ AES\text{-}CBC\text{-}128, \ AES\text{-}CBC\text{-}256 \ as \ specified in \ RFC \ 3602 \ and \ [selection: \ AES\text{-}CBC\text{-}256] \ and \ AES\text{-}256] \ and \ AE$

AES-GCM-128, AES-GCM-256 as specified in RFC 5282, no other algorithm].

FCS_IPSEC_EXT.1.7 The TSF shall ensure that IKEv1 Phase 1 exchanges use only main mode.

FCS_IPSEC_EXT.1.8 The TSF shall ensure that [selection: IKEv2 SA lifetimes can be established based on [selection:

number of packets/number of bytes; length of time, where the time values can be limited to: 24 hours for Phase 1 SAs and 8 hours for Phase 2 SAs]; IKEv1 SA lifetimes can be established based on [selection: number of packets/number of bytes; length of time, where the time values can be limited

to: 24 hours for Phase 1 SAs and 8 hours for Phase 2 SAs]].

FCS_IPSEC_EXT.1.9 The TSF shall ensure that all IKE protocols implement DH Groups 14 (2048-bit MODP), and

[selection: 24 (2048-bit MODP with 256-bit POS), 19 (256-bit Random ECP), 20 (384-bit Random

ECP, 5 (1536-bit MODP)), [assignment: other DH groups that are implemented by the TOE], no other

DH groups].

FCS_IPSEC_EXT.1.10

The TSF shall ensure that all IKE protocols perform Peer Authentication using the [selection: RSA, ECDSA] algorithm and Pre-shared Keys.

Rationale:

IPsec is one of the secure communication protocols, and the Common Criteria does not provide a suitable SFR for the communication protocols using cryptographic algorithms.


This extended component protects the communication data using cryptographic algorithms, and it is therefore placed in the FCS class with a single component.

5.4. FCS_KYC_EXT Extended: Cryptographic Operation (Key Chaining)

Family Behavior:

This family provides the specification to be used for using multiple layers of encryption keys to ultimately secure the protected data encrypted on the storage.

Component leveling:



FCS_KYC_EXT Key Chaining, requires the TSF to maintain a key chain and specifies the characteristics of that chain.

Management:

The following actions could be considered for the management functions in FMT:

• There are no management actions foreseen.

Audit:

The following actions should be auditable if FAU GEN Security Audit Data Generation is included in the PP/ST:

There are no auditable events foreseen.

FCS_KYC_EXT.1 Extended: Key Chaining

 $\label{eq:hierarchical} \mbox{Hierarchical to} \qquad : \qquad \mbox{No other components}.$

Dependencies : [FCS_COP.1(e) Cryptographic operation (Key Wrapping),

FCS_SMC_EXT.1 Extended: Submask Combining,

FCS_COP.1(f) Cryptographic operation (Key Encryption),

FCS_KDF_EXT.1 Cryptographic Operation (Key Derivation), and/or

FCS_COP.1(i) Cryptographic operation (Key Transport)]

FCS_KYC_EXT.1.1

The TSF shall maintain a key chain of: [selection: one, using a submask as the BEV or DEK; intermediate keys originating from one or more submask(s) to the BEV or DEK using the following method(s): [selection: key wrapping as specified in FCS_COP.1(e), key combining as specified in FCS_SMC_EXT.1, key encryption as specified in FCS_COP.1(f), key derivation as specified in FCS_KDF_EXT.1, key transport as specified in FCS_COP.1(i)]] while maintaining an effective strength of [selection: 128 bits, 256 bits].

Rationale:

Key Chaining ensures that the TSF maintains the key chain, and also specifies the characteristics of that chain. However, the Common Criteria does not provide a suitable SFR for the management of multiple layers of encryption key to protect encrypted data.

This extended component protects the TSF data using cryptographic algorithms, and it is therefore placed in the FCS class with a single component.

5.5. FCS_RBG_EXT Extended: Cryptographic Operation (Random Bit Generation)

Family Behavior:

This family defines requirements for random bit generation to ensure that it is performed in accordance with selected standards and seeded by an entropy source.

Component leveling:



FCS_RBG_EXT.1 Random Bit Generation requires random bit generation to be performed in accordance with selected standards and seeded by an entropy source.

Management:

The following actions could be considered for the management functions in FMT:

that it will generate.

There are no management actions foreseen.

Audit:

The following actions should be auditable if FAU_GEN Security Audit Data Generation is included in the PP/ST:

There are no auditable events foreseen.

FCS_RBG_EXT.1	Extended: Cryptographic Operation (Random Bit Generation)
-	Hierarchical to : No other components.
	Dependencies : No dependencies.
FCS_RBG_EXT.1.1	The TSF shall perform all deterministic random bit generation services in accordance with [selection:
	ISO/IEC 18031:2011, NIST SP 800-90A] using [selection: Hash_DRBG (any), HMAC_DRBG (any),
	CTR_DRBG (AES)].
FCS_RBG_EXT.1.2	The deterministic RBG shall be seeded by at least one entropy source that accumulates entropy from
	[selection: [assignment: number of software-based sources] software-based noise source(s),
	[assignment: number of hardware-based sources] hardware-based noise source(s)] with a minimum of
	[selection: 128 bits, 256 bits] of entropy at least equal to the greatest security strength, according to
	ISO/IEC 18031:2011 Table C.1 "Security Strength Table for Hash Functions", of the keys and hashes

Rationale:

Random bits/number will be used by the SFRs for key generation and destruction, and the Common Criteria does not provide a suitable SFR for the random bit generation.

This extended component ensures the strength of encryption keys, and it is therefore placed in the FCS class with a single component.

5.6. FDP DSK EXT Extended: Protection of Data on Disk

Family Behavior:

This family is to mandate the encryption of all protected data written to the storage.

Component leveling:



FDP_DSK_EXT.1 Extended:Protection of Data on Disk, requires the TSF to encrypt all the Confidential TSF and User Data stored on the Field-Replaceable Nonvolatile Storage Devices in order to avoid storing these data in plaintext on the devices.

Management:

The following actions could be considered for the management functions in FMT:

There are no management actions foreseen.

Audit:

The following actions should be auditable if FAU_GEN Security Audit Data Generation is included in the PP/ST:

• There are no auditable events foreseen.

FDP_DSK_EXT.1 Extended: Protection of Data on Disk

Hierarchical to : No other components

Dependencies : FCS_COP.1(d) Cryptographic operation (AES Data

Encryption/Decryption).

FDP_DSK_EXT.1.1 The TSF shall [selection: perform encryption in accordance with FCS_COP.1(d), use a self-

encrypting Field-Replaceable Nonvolatile Storage Device that is separately CC certified to conform to the FDE EE cPP], such that any Field-Replaceable Nonvolatile Storage Device contains no plaintext

User Document Data and no plaintext Confidential TSF Data.

FDP_DSK_EXT.1.2 The TSF shall encrypt all protected data without user intervention.

Rationale:

Extended: Protection of Data on Disk is to specify that encryption of any confidential data without user intervention, and the Common Criteria does not provide a suitable SFR for the Protection of Data on Disk.

This extended component protects the Data on Disk, and it is therefore placed in the FDP class with a single component.

5.7. FIA_PMG_EXT Extended: Password Management

Family Behavior:

This family defines requirements for the attributes of passwords used by administrative users to ensure that strong passwords and passphrases can be chosen and maintained.

Component leveling:



FIA_PMG_EXT.1 Password management requires the TSF to support passwords with varying composition requirements, minimum lengths, maximum lifetime, and similarity constraints.

Management:

The following actions could be considered for the management functions in FMT:

• There are no management actions foreseen.

Audit:

The following actions should be auditable if FAU_GEN Security Audit Data Generation is included in the PP/ST:

There are no auditable events foreseen.

FIA_PMG_EXT.1 Extended: Password Management

Hierarchical to : No other components

Dependencies : No dependencies

FIA_PMG_EXT.1.1

The TSF shall provide the following password management capabilities for User passwords:

- Passwords shall be able to be composed of any combination of upper and lower case letters, numbers, and the following special characters: [selection: "!", "@", "#", "\$", "%", "%", "&", "*", "(", ")", [assignment: other characters]];
- Minimum password length shall be settable by an Administrator, and have the capability to require passwords of 15 characters or greater;

Rationale:

Password Management is to ensure the strong authentication between the endpoints of communication, and the Common Criteria does not provide a suitable SFR for the Password Management.

This extended component protects the TOE by means of password management, and it is therefore placed in the FIA class with a single component.

5.8. FIA_PSK_EXT Extended: Pre-Shared Key Composition

Family Behavior:

This family defines requirements for the TSF to ensure the ability to use pre-shared keys for IPsec.

Component leveling:



FIA_PSK_EXT.1 Pre-Shared Key Composition, ensures authenticity and access control for updates.

Management:

The following actions could be considered for the management functions in FMT:

• There are no management actions foreseen.

Audit:

The following actions should be auditable if FAU GEN Security Audit Data Generation is included in the PP/ST:

• There are no auditable events foreseen.

FIA_PSK_EXT.1 Extended: Pre-Shared Key Composition

Hierarchical to : No other components

Dependencies : FCS_RBG_EXT.1 Extended: Cryptographic Operation (Random Bit

Generation)

FIA_PSK_EXT.1.1 The TSF shall be able to use pre-shared keys for IPsec.

FIA_PSK_EXT.1.2 The TSF shall be able to accept text-based pre-shared keys that are:

- 22 characters in length and [selection: [assignment: other supported lengths], no other lengths];

- Composed of any combination of upper and lower case letters, numbers, and special characters (that

include: "!", "@", "#", "\$", "%", "^", "&", "*", "(", and ")").

FIA_PSK_EXT.1.3 The TSF shall condition the text-based pre-shared keys by using [selection: SHA-1, SHA-256, SHA-

512, [assignment: method of conditioning text string]] and be able to [selection: use no other preshared keys; accept bit-based pre-shared keys; generate bit-based pre-shared keys using the random

bit generator specified in FCS_RBG_EXT.1].

Rationale:

Pre-shared Key Composition is to ensure the strong authentication between the endpoints of communications, and the Common Criteria does not provide a suitable SFR for the Pre-shared Key Composition.

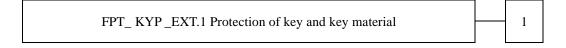
This extended component protects the TOE by means of strong authentication, and it is therefore placed in the FIA class with a single component.

5.9. FPT_KYP_EXT Extended: Protection of Key and Key Material

Family Behavior:

This family addresses the requirements for keys and key materials to be protected if and when written to nonvolatile storage.

Component leveling:



FPT_ KYP_EXT.1 Extended: Protection of key and key material, requires the TSF to ensure that no plaintext key or key materials are written to nonvolatile storage.

Management:

The following actions could be considered for the management functions in FMT:

• There are no management actions foreseen.

Audit:

The following actions should be auditable if FAU_GEN Security Audit Data Generation is included in the PP/ST:

• There are no auditable events foreseen.

FPT_KYP_EXT.1 Extended: Protection of Key and Key Material

Hierarchical to : No other components.

Dependencies : No dependencies.

FPT_KYP_EXT.1.1 The TSF shall not store plaintext keys that are part of the keychain specified by FCS_KYC_EXT.1 in

any Field-Replaceable Nonvolatile Storage Device.

Rationale:

Protection of Key and Key Material is to ensure that no plaintext key or key material are written to nonvolatile storage, and the Common Criteria does not provide a suitable SFR for the protection of key and key material.

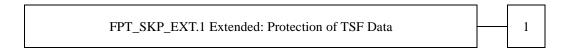
This extended component protects the TSF data, and it is therefore placed in the FPT class with a single component.

5.10. FPT SKP EXT Extended: Protection of TSF Data

Family Behavior:

This family addresses the requirements for managing and protecting the TSF data, such as cryptographic keys. This is a new family modelled as the FPT Class.

Component leveling:



FPT_SKP_EXT.1 Protection of TSF Data (for reading all symmetric keys), requires preventing symmetric keys from being read by any user or subject. It is the only component of this family.

Management:

The following actions could be considered for the management functions in FMT:

• There are no management actions foreseen.

Audit:

The following actions should be auditable if FAU GEN Security Audit Data Generation is included in the PP/ST:

There are no auditable events foreseen.

FPT_SKP_EXT.1 Extended: Protection of TSF Data

Hierarchical to : No other components.

Dependencies : No dependencies.

FPT_SKP_EXT.1.1 The TSF shall prevent reading of all pre-shared keys, symmetric keys, and private keys.

Rationale:

Protection of TSF Data is to ensure the pre-shared keys, symmetric keys and private keys are protected securely, and the Common Criteria does not provide a suitable SFR for the protection of such TSF data.

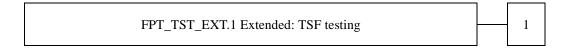
This extended component protects the TOE by means of strong authentication using Preshared Key, and it is therefore placed in the FPT class with a single component.

5.11. FPT_TST_EXT Extended: TSF testing

Family Behavior:

This family addresses the requirements for self-testing the TSF for selected correct operation.

Component leveling:



FPT_TST_EXT.1 TSF testing requires a suite of self-testing to be run during initial start-up in order to demonstrate correct operation of the TSF.

Management:

The following actions could be considered for the management functions in FMT:

There are no management actions foreseen.

Audit:

The following actions should be auditable if FAU_GEN Security Audit Data Generation is included in the PP/ST:

• There are no auditable events foreseen.

FPT_TST_EXT.1 Extended: TSF testing

Hierarchical to : No other components

Dependencies : No dependencies

FPT_TST_EXT.1.1 The TSF shall run a suite of self-tests during initial start-up (and power on) to demonstrate the correct

operation of the TSF.

Rationale:

TSF testing is to ensure the TSF can be operated correctly, and the Common Criteria does not provide a suitable SFR for the TSF testing. In particular, there is no SFR defined for TSF testing.

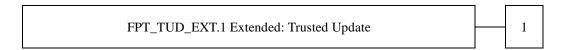
This extended component protects the TOE, and it is therefore placed in the FPT class with a single component.

5.12. FPT_TUD_EXT Extended: Trusted Update

Family Behavior:

This family defines requirements for the TSF to ensure that only administrators can update the TOE firmware/software, and that such firmware/software is authentic.

Component leveling:



FPT_TUD_EXT.1 Trusted Update, ensures authenticity and access control for updates.

Management:

The following actions could be considered for the management functions in FMT:

• There are no management actions foreseen.

Audit:

The following actions should be auditable if FAU GEN Security Audit Data Generation is included in the PP/ST:

• There are no auditable events foreseen.

FPT_TUD_EXT.1 Extended: Trusted Update

Hierarchical to : No other components

Dependencies : FCS_COP.1(b) Cryptographic Operation (for signature

generation/verification),

FCS_COP.1(c) Cryptographic operation (Hash Algorithm).

FPT_TUD_EXT.1.1 The TSF shall provide authorized administrators the ability to query the current version of the TOE

firmware/software.

FPT_TUD_EXT.1.2 The TSF shall provide authorized administrators the ability to initiate updates to TOE

firmware/software.

FPT_TUD_EXT.1.3 The TSF shall provide a means to verify firmware/software updates to the TOE using a digital signature

mechanism and [selection: published hash, no other functions] prior to installing those updates.

Rationale:

Firmware/software is a form of TSF Data, and the Common Criteria does not provide a suitable SFR for the management of firmware/software. In particular, there is no SFR defined for importing TSF Data.

This extended component protects the TOE, and it is therefore placed in the FPT class with a single component.

6. Security Requirements

This chapter describes the security requirements.

6.1. Security functional requirements

This section describes the security function requirements of TOE to implement the security policy specified in Section 4.1. The security function requirements are quoted from the security function requirements specified in CC Part 2. For security functional requirements not specified in CC Part 2, see Section 5.

< How to specify security function requirements "operation">

Decorations are made based on the following rules in the description of the Functional Elements below.

- The notation given in **bold indicates** the part of the SFR that has been completed or elaborated in the PP and relates to the original SFR or Extended Component definition in Common Criteria Part 2.
- *Italic fonts* indicate the text in the SFR selected or assigned in this ST. The selected or assigned values are shown in blue.
- *Balldeutaric font* indicates the text in the SFR selected and/or completed in ST for the portion of the SFR that is completed or detailed in PP. The selected or assigned values are shown in blue.
- The underscore shows the results of this ST detail (in the case of tables, only the title is specified).
- SFR components in parentheses followed by characters, e.g., (a), (b),..., indicate repeats.
- Extended components are identified by adding "_EXT" to the SFR identification.

Mandatory SFR

6.1.1. Class FAU: Security audit

	FAU_GEN.1	Audit data generation
•	•	(for O.AUDIT)
		Hierarchical to : No other components
		Dependencies : FPT_STM.1 Reliable time stamps
	FAU_GEN.1.1	The TSF shall be able to generate an audit record of the following auditable events:
		a) Start-up and shutdown of the audit functions;
		b) All auditable events for the not specified level of audit; and
		c) All auditable events specified in
		Table 6-1, [assignment: other specifically defined auditable events].
		[assignment: other specifically defined auditable events]
		 None
	FAU_GEN.1.2	The TSF shall record within each audit record at least the following information:
		a) Date and time of the event, type of event, subject identity (if applicable), and the outcome (success
		or failure) of the event; and
		b) For each audit event type, based on the auditable event definitions of the functional components
		included in the PP/ST, additional information specified in
		Table 6-1, [assignment: other audit relevant information].

Table 6-1 Audit data requirements

[assignment: other audit relevant information]

None

Auditable event	Relevant SFR	Additional	Details
1144104010 0 7 0110	21010 / 61110 52 21		2000

		Information	
Job completion	FDP_ACF.1	Type of job	- Completion of copying
			- Completion of scanning
			- Saving a copy job
			- Read out a saved job
			- Print the saved job
			- Deleting a saved job
			- Modify/resave (move and duplicate) a
			saved job
Unsuccessful User authentication	FIA_UAU.1	None	Successful login
			Login failures
Unsuccessful User identification	FIA_UID.1	None	Successful login
			Login failures
Use of management functions	FMT_SMF.1	None	- Using Security Management
			Functions
Modification to the group of Users that	FMT_SMR.1	None	Do not record because user role change
are part of a role			function does not exist.
Changes to the time	FPT_STM.1	None	- Change in the time
Failure to establish session	FTP_ITC.1,	Reason for	- Reasons for Failure to Establish
	FTP_TRP.1(a)	failure	Communication

FAU_GEN.2 User identity association

(for O.AUDIT)

Hierarchical to : No other components

 $Dependencies \qquad : \qquad FAU_GEN.1 \ Audit \ data \ generation$

FIA_UID.1 Timing of identification

FAU_GEN.2.1 For audit events resulting from actions of identified users, the TSF shall be able to associate each

auditable event with the identity of the user that caused the event.

FAU_STG_EXT.1 Extended: External Audit Trail Storage

(for O.AUDIT)

Hierarchical to : No other components

Dependencies : FAU_GEN.1 Audit data generation,

FTP_ITC.1 Inter-TSF trusted channel

FAU_STG_EXT.1.1 The TSF shall be able to transmit the generated audit data to an External IT Entity using a trusted

channel according to FTP_ITC.1.

6.1.2. Class FCS: Cryptographic support

FCS_CKM.1(a) Cryptographic Key Generation (for asymmetric keys)

(for O.COMMS_PROTECTION)

Hierarchical to : No other components.

Dependencies : [FCS_CKM.2 Cryptographic key distribution, or

FCS_COP.1(b) Cryptographic Operation (for signature generation/

verification),

FCS_COP.1(i) Cryptographic operation (Key Transport)]

FCS_CKM_EXT.4 Extended: Cryptographic Key Material Destruction

FCS_CKM.1.1(a)
Refinement:

The TSF shall generate **asymmetric** cryptographic keys **used for key establishment** in accordance **with** [selection:

- NIST Special Publication 800-56A, "Recommendation for Pair-Wise Key Establishment Schemes Using Discrete Logarithm Cryptography" for finite field-based key establishment schemes;
- NIST Special Publication 800-56A, "Recommendation for Pair-Wise Key Establishment Schemes Using Discrete Logarithm Cryptography" for elliptic curve-based key establishment schemes and implementing "NIST curves" P-256, P-384 and [selection: P-521, no other curves] (as defined in FIPS PUB 186-4, "Digital Signature Standard")
- NIST Special Publication 800-56B, "Recommendation for Pair-Wise Key Establishment
 Schemes Using Integer Factorization Cryptography" for RSA-based key establishment schemes
] and specified cryptographic key sizes equivalent to, or greater than, a symmetric key strength of

[selection: NIST Special ...]

112 bits.

- NIST Special Publication 800-56A, "Recommendation for Pair-Wise Key Establishment Schemes Using Discrete Logarithm Cryptography" for finite field-based key establishment schemes
- NIST Special Publication 800-56B, "Recommendation for Pair-Wise Key Establishment Schemes
 Using Integer Factorization Cryptography" for RSA-based key establishment schemes

FCS_CKM.1(b)

Cryptographic key generation (Symmetric Keys)

(for O.COMMS_PROTECTION, O.STORAGE_ENCRYPTION)

Hierarchical to : No other components.

Dependencies : [FCS_CKM.2 Cryptographic key distribution, or

FCS_COP.1(a) Cryptographic Operation (Symmetric

Encryption/decryption)

FCS_COP.1(d) Cryptographic Operation (AES Data

Encryption/Decryption)

FCS_COP.1(e) Cryptographic Operation (Key Wrapping)
FCS_COP.1(f) Cryptographic operation (Key Encryption)

FCS_COP.1(g) Cryptographic Operation (for keyed-hash message

authentication)

FCS_COP.1(h) Cryptographic Operation (for keyed-hash message

authentication)]

FCS_CKM_EXT.4 Extended: Cryptographic Key Material Destruction FCS_RBG_EXT.1 Extended: Cryptographic Operation (Random Bit

Generation)

FCS_CKM.1.1(b)

Refinement

The TSF shall generate symmetric cryptographic keys using a Random Bit Generator as specified in FCS_RBG_EXT.1 and specified cryptographic key sizes [selection: 128 bit, 256 bit] that meet the following: No Standard.

[selection: 128 bit, 256 bit]

- 128bit
- 256 bit

FCS_CKM_EXT.4 Extended: Cryptographic Key Material Destruction

(for O.COMMS_PROTECTION, O.STORAGE_ENCRYPTION, O.PURGE_DATA)

Hierarchical to : No other components.

Dependencies : [FCS_CKM.1(a) Cryptographic Key Generation (for asymmetric keys), or

FCS_CKM.1(b) Cryptographic key generation (Symmetric Keys)],

FCS_CKM.4 Cryptographic key destruction

FCS_CKM_EXT.4.1

The TSF shall destroy all plaintext secret and private cryptographic keys and cryptographic critical security parameters when no longer needed.

FCS_CKM.4 Cryptographic key destruction

(for O.COMMS_PROTECTION, O.STORAGE_ENCRYPTION, O.PURGE_DATA)

Hierarchical to : No other components.

Dependencies : [FCS_CKM.1(a) Cryptographic Key Generation (for asymmetric keys), or

FCS_CKM.1(b) Cryptographic key generation (Symmetric Keys)]

FCS_CKM.4.1

Refinement:

The TSF shall destroy cryptographic keys in accordance with a specified cryptographic key **destruction** method [selection:

- For volatile memory, the destruction shall be executed by [selection: powering off a device, [assignment: other mechanism that ensures keys are destroyed]].
- For nonvolatile storage, the destruction shall be executed by a [selection: single, three or more times] overwrite of key data storage location consisting of [selection: a pseudo random pattern using the TSF's RBG (as specified in FCS_RBG_EXT.1), a static pattern], followed by a [selection: read-verify, none]. If read-verification of the overwritten data fails, the process shall be repeated again;

] that meets the following: [selection: NIST SP800-88, no standard].

[selection: For volatile memory, ...]

- For volatile memory, the destruction shall be executed by [selection: powering off a device, [assignment: other mechanism that ensures keys are destroyed]].
- For nonvolatile storage, the destruction shall be executed by a [selection: single, three or more times] overwrite of key data storage location consisting of [selection: a pseudo random pattern using the TSF's RBG (as specified in FCS_RBG_EXT.1), a static pattern], followed by a [selection: read-verify, none]. If read-verification of the overwritten data fails, the process shall be repeated again;

[selection: powering off a device, [assignment: other mechanism that ensures keys are destroyed]]

powering off a device

[selection: single, three or more times]

single

[selection: a pseudo random pattern using the TSF's RBG (as specified in FCS_RBG_EXT.1), a static pattern]

a static pattern

[selection: read-verify, none]

none

[selection: NIST SP800-88, no standard]

no standard

FCS_COP.1(a) Cryptographic Operation (Symmetric encryption/decryption)

(for O.COMMS_PROTECTION)

Hierarchical to : No other components

Dependencies : [FDP_ITC.1 Import of user data without security attributes, or

FDP_ITC.2 Import of user data with security attributes, or

FCS_CKM.1(b) Cryptographic key generation (Symmetric Keys)]

FCS_CKM_EXT.4 Extended: Cryptographic Key Material Destruction

FCS_COP.1.1(a)

Refinement

The TSF shall perform **encryption and decryption** in accordance with a specified cryptographic algorithm **AES operating in [assignment:** *one or more modes*] and cryptographic key sizes **128-bits and 256-bits** that meets the following:

- FIPS PUB 197, "Advanced Encryption Standard (AES)"
- [Selection: NIST SP 800-38A, NIST SP 800-38B, NIST SP 800-38C, NIST SP 800-38D]

[assignment: one or more modes]

CBC

[Selection: NIST SP 800-38A, NIST SP 800-38B, NIST SP 800-38C, NIST SP 800-38D]

NIST SP800-38A

FCS_COP.1(b)

Cryptographic Operation (for signature generation/verification)

(for O.UPDATE_VERIFICATION, O.COMMS_PROTECTION)

Hierarchical to : No other components

Dependencies : [FDP_ITC.1 Import of user data without security attributes, or

FDP_ITC.2 Import of user data with security attributes, or FCS_CKM.1(a) Cryptographic Key Generation (for asymmetric

Keys)]

FCS_CKM_EXT.4 Extended: Cryptographic Key Material Destruction

FCS_COP.1.1(b)

Refinement

The TSF shall perform **cryptographic signature services** in accordance with a [selection:

- Digital Signature Algorithm (DSA) with key sizes (modulus) of [assignment: 2048 bits or greater],
- RSA Digital Signature Algorithm (rDSA) with key sizes (modulus) of [assignment: 2048 bits or greater], or
- Elliptic Curve Digital Signature Algorithm (ECDSA) with key sizes of [assignment: 256 bits or greater]]

that meets the following [selection:

Case: Digital Signature Algorithm

FIPS PUB 186-4, "Digital Signature Standard"

Case: RSA Digital Signature Algorithm

• FIPS PUB 186-4, "Digital Signature Standard"

Case: Elliptic Curve Digital Signature Algorithm

- FIPS PUB 186-4, "Digital Signature Standard"
- The TSF shall implement "NIST curves" P-256, P384 and [selection: P521, no other curves] (as defined in FIPS PUB 186-4, "Digital Signature Standard").

]

[selection: Digital Signature ...]

 RSA Digital Signature Algorithm (rDSA) with key sizes (modulus) of [assignment: 2048 bits or greater]

[assignment: 2048 bits or greater]

2048bits

[selection: Case: Digital ...]

FIPS PUB 186-4, "Digital Signature Standard"

FCS_RBG_EXT.1 Extended: Cryptographic Operation (Random Bit Generation)

(for O.STORAGE_ENCRYPTION and O.COMMS_PROTECTION)

Hierarchical to : No other components.

Dependencies : No dependencies.

FCS_RBG_EXT.1.1 The TSF shall perform all deterministic random bit generation services in accordance with [selection:

ISO/IEC 18031:2011, NIST SP 800-90A] using [selection: Hash_DRBG (any), HMAC_DRBG (any),

 $CTR_DRBG\ (AES)$].

[selection: ISO/IEC 18031:2011, NIST SP 800-90A]

NIST SP 800-90A

[selection: Hash_DRBG (any), HMAC_DRBG (any), CTR_DRBG (AES)]

CTR DRBG (AES)

FCS_RBG_EXT.1.2 The deterministic RBG shall be seeded by at least one entropy source that accumulates entropy from

[selection: [assignment: *number of software-based sources*] software-based noise source(s), [assignment: *number of hardware-based sources*] hardware-based noise source(s)] with a minimum of [selection: *128 bits*, *256 bits*] of entropy at least equal to the greatest security strength, according to ISO/IEC 18031:2011 Table C.1 "Security Strength Table for Hash Functions", of the keys and hashes that it will generate.

[selection: [assignment: *number of software-based sources*] software-based noise source(s), [assignment: *number of hardware-based sources*] hardware-based noise source(s)]

• [assignment: *number of software-based sources*] software-based noise source(s)

[assignment: number of software-based sources]

one

[selection: 128 bits, 256 bits]

256 bits

6.1.3. Class FDP: User data protection

FDP_ACC.1 Subset access control

(for O.ACCESS_CONTROL and O.USER_AUTHORIZATION)

Hierarchical to : No other components

Dependencies : FDP_ACF.1 Security attribute based access control

FDP_ACC.1.1 The TSF shall enforce the **User Data Access Control SFP** on subjects, objects, and operations among

Refinement subjects and objects specified in Table 6-2 and Table 6-3.

FDP ACF.1 Security attribute based access control

(for O.ACCESS_CONTROL and O.USER_AUTHORIZATION)

Hierarchical to : No other components

Dependencies : FDP_ACC.1 Subset access control

FMT_MSA.3 Static attribute initialisation

FDP_ACF.1.1 The TSF shall enforce the **User Data Access Control SFP** to objects based on the following: subjects,

Refinement objects, and attributes specified in Table 6-2 and Table 6-3.

FDP_ACF.1.2 The TSF shall enforce the following rules to determine if an operation among controlled subjects and

Refinement controlled objects is allowed: rules governing access among controlled subjects and controlled

 $objects\ using\ controlled\ operations\ on\ controlled\ objects\ specified\ in\ Table\ 6-2\ and\ Table\ 6-3.$

FDP_ACF.1.3 The TSF shall explicitly authorise access of subjects to objects based on the following additional rules:

Refinement

[assignment: rules that do not conflict with the User Data Access Control SFP, based on security attributes, that explicitly authorise access of subjects to objects].

[assignment: rules that do not conflict with the User Data Access Control SFP, based on security attributes, that explicitly authorise access of subjects to objects]

None

FDP_ACF.1.4 Refinement The TSF shall explicitly deny access of subjects to objects based on the following additional rules: [assignment: rules that do not conflict with the User Data Access Control SFP, based on security attributes, that explicitly deny access of subjects to objects].

[assignment: rules that do not conflict with the User Data Access Control SFP, based on security attributes, that explicitly deny access of subjects to objects]

None

Table 6-2 D.USER.DOC Access Control SFP

		"Create"	"Read"	"Modify"	"Delete"
Scan	Operation:	Submit a document for scanning	View scanned image	Modify stored image	Delete stored image
	Job owner	(note 2)	Denied	Denied	Denied
	U.ADMIN	Denied	Denied	Denied	Denied
	U.NORMAL		Denied	Denied	Denied
	Unauthenticated	Denied	Denied	Denied	Denied
Copy	Operation:	Submit a document for copying	View scanned image or Release printed copy output	Modify stored image	Delete stored image
	Job owner	(note 2)	Denied	Denied	
	U.ADMIN	Denied	Denied	Denied	Denied
	U.NORMAL		Denied	Denied	Denied
	Unauthenticated	Denied	Denied	Denied	Denied
Storage / retrieval	Operation:	Store document	Retrieve stored document	Modify stored document	Delete stored document
	Job owner	(note 1)			
	U.ADMIN	Denied		Denied	
	U.NORMAL		Denied	Denied	Denied
	Unauthenticated	Denied	Denied	Denied	Denied

[Supplement] Table 6-2 describes the SFP in the following situations.

- Scan: SFP for image data temporarily held in the HCD when the user performs the operation of sending scanned image data to the scanned image destination.
- Copy: SFP for image data temporarily held in the HCD when the user performs the operation of printing the scanned image data.
- Storage / retrieval :

SFP for image data stored on an HDD when the user saves the scanned image data to an HDD.

**Since this TOE does not incorporate the fax function, there is no operation and access control when "Fax send" or "Fax receive" is used. Also, since the print function from the network is not provided, there is no operation and access control in "Print".

Table 6-3 D.USER.JOB Access Control SFP

		"Create"	"Read"	"Modify"	"Delete"
Scan	Operation:	Create scan job	View scan status / log	Modify scan job	Cancel scan job
	Job owner	(note 2)		Denied	Denied
	U.ADMIN	Denied		Denied	Denied
	U.NORMAL			Denied	Denied
	Unauthenticated	Denied		Denied	Denied
Сору	Operation:	Create copy job	View copy status / log	Modify copy job	Cancel copy job
	Job owner	(note 2)		Denied	
	U.ADMIN	Denied		Denied	Denied
	U.NORMAL			Denied	Denied
	Unauthenticated	Denied		Denied	Denied
Storage / retrieval	Operation:	Create storage / retrieval job	View storage / retrieval log	Modify storage / retrieval job	Cancel storage / retrieval job
	Job owner	(note 1)			
	U.ADMIN	Denied		Denied	
	U.NORMAL		Denied	Denied	Denied
	Unauthenticated	Denied	Denied	Denied	Denied

[Supplement] Table 6-3 describes the SFP in the following situations.

- Scan: SFP for job data of jobs temporarily saved in HCD when the user performs the operation of sending scanned image data to the scanned image destination.
- Copy: SFP for job data of jobs temporarily saved in HCD when the user performs the operation to print scanned image data.
- Storage / retrieval :

SFP for print data saved on an HDD or job data when the user saves the scanned image data to an HDD.

**Since this TOE does not incorporate the fax function, there is no operation and access control when "Fax send" or "Fax receive" is used. Also, since the print function from the network is not provided, there is no operation and access control in "Print".

Note 1: Job Owner is identified by a credential or assigned to an authorized User as part of the process of submitting a print or storage Job.

Note 2: Job Owner is assigned to an authorized User as part of the process of initiating a scan, copy or retrieval Job.

6.1.4. Class FIA: Identification and authentication

FIA_AFL.1 Authentication failure handling

(for O.USER_I&A)

Hierarchical to : No other components

Dependencies : FIA_UAU.1 Timing of authentication

FIA_AFL.1.1 The TSF shall detect when [selection: [assignment: positive integer number], an administrator

configurable positive integer within [assignment: range of acceptable values]] unsuccessful

authentication attempts occur related to [assignment: list of authentication events].

[selection: [assignment: positive integer number], an administrator configurable positive integer

within[assignment: range of acceptable values]]

[assignment: positive integer number],

1

[assignment: list of authentication events]

Refer to Table 6-4

FIA_AFL.1.2

When the defined number of unsuccessful authentication attempts has been [selection: *met*, *surpassed*], the TSF shall [assignment: *list of actions*].

[selection: met, surpassed]

Refer to Table 6-4

[assignment: list of actions]

Refer to Table 6-4

Table 6-4 Authentication failure handling

Authentication events	Met, surpassed	List of actions]
Administrator/User Authentication on the	Met	5-second suspension of certification
operation panel		
Administrator authentication in the Web	Met	5-second suspension of certification
Connection		

FIA_ATD.1 User attribute definition

(for O.USER_AUTHORIZATION)

Hierarchical to : No other components

Dependencies : No dependencies

FIA_ATD.1.1

The TSF shall maintain the following list of security attributes belonging to individual users: [assignment: *list of security attributes*].

[assignment: list of security attributes].

- Task attribute (User ID, Admin ID)
- Role (U.NORMAL, U.ADMIN)

FIA_PMG_EXT.1 Extended: Password Management

(for O.USER_I&A)

Hierarchical to : No other components

Dependencies : No dependencies

FIA_PMG_EXT.1.1

The TSF shall provide the following password management capabilities for User passwords:

- Passwords shall be able to be composed of any combination of upper and lower case letters, numbers, and the following special characters: [selection: "!", "@", "#", "\$", "%", "%", "&", "*", "(", ")", [assignment: other characters]];
- Minimum password length shall be settable by an Administrator, and have the capability to require passwords of 15 characters or greater;

[selection: "!", "@", "#", "\$", "%", "^", "&", "*", "(", ")", [assignment: other characters]]

• "!", "@", "#", "\$", "%", "^", "&", "*", "(", ")" and [assignment: *other characters*]

[assignment: other characters]

- "-", "\tilde{"}", "[", "]", ":", ";", ",", ". ", "/", """, """, "=", "~", "| ", "\", "\", "\", "\", "+", "<", "\", "\" and "_" (administrator)
- "-", "\frac{\pmathbf{Y}}", "[", "]", ":", ";", ",", ". ", "/", " ", """, "=", "~", "| ", "\", "\", "\\", "

FIA_UAU.1 Timing of authentication

(for O.USER_I&A)

Hierarchical to : No other components

Dependencies : FIA_UID.1 Timing of identification

FIA_UAU.1.1 Refinement The TSF shall allow [assignment: list of TSF mediated actions that do not conflict with the User Data Access Control SFP, and do not provide access to D.TSF.CONF, and do not change any TSF data] on behalf of the user to be performed before the user is authenticated.

[assignment: list of TSF mediated actions that do not conflict with the User Data Access Control SFP, and do not provide access to D.TSF.CONF, and do not change any TSF data]

- Confirmation of TOE status and display settings
- Viewing the transmission history of scan data by scan operation, output history by copy
 operation, unoutput history that is the history of the job whose output was canceled, and output
 reservation for a job whose output was not completed
- Set the auto-reset time.

FIA_UAU.1.2

The TSF shall require each user to be successfully authenticated before allowing any other TSF-mediated actions on behalf of that user.

FIA_UAU.7 Protected authentication feedback

(for O.USER_I&A)

Hierarchical to : No other components

Dependencies : FIA_UAU.1 Timing of authentication

FIA_UAU.7.1

The TSF shall provide only [assignment: list of feedback] to the user while the authentication is in progress.

[assignment: list of feedback]

Displaying the concealed character for each character of the entered character data

FIA_UID.1 Timing of identification

(for O.USER_I&A and O.ADMIN_ROLES)

Hierarchical to : No other components

Dependencies : No dependencies

FIA_UID.1.1

Refinement

The TSF shall allow [assignment: list of TSF-mediated actions that do not conflict with the User Data Access Control SFP, and do not provide access to D.TSF.CONF, and do not change any TSF data] on behalf of the user to be performed before the user is identified.

[assignment: list of TSF-mediated actions that do not conflict with the User Data Access Control SFP, and do not provide access to D.TSF.CONF, and do not change any TSF data]

- Confirmation of TOE status and display settings
- Viewing the transmission history of scan data by scan operation, output history by copy
 operation, unoutput history that is the history of the job whose output was canceled, and output
 reservation for a job whose output was not completed
- Set the auto-reset time.

FIA_UID.1.2

The TSF shall require each user to be successfully identified before allowing any other TSF-mediated actions on behalf of that user.

FIA_USB.1 User-subject binding

(for O.USER_I&A)

Hierarchical to : No other components

Dependencies : FIA_ATD.1 User attribute definition

FIA_USB.1.1

The TSF shall associate the following user security attributes with subjects acting on the behalf of that user: [assignment: *list of user security attributes*].

[assignment: list of user security attributes].

- Task attribute (User ID, Admin ID)
- Role (U.NORMAL, U.ADMIN)

FIA_USB.1.2

The TSF shall enforce the following rules on the initial association of user security attributes with the subjects acting on behalf of users: [assignment: rules for the initial association of attributes].

[assignment: rules for the initial association of attributes]

- Associates with role U.ADMIN when authenticated with Admin ID (only one fixed)
- When authenticated by another ID, the role U.NORMAL is associated.

FIA_USB.1.3

The TSF shall enforce the following rules governing changes to the user security attributes with the subjects acting on behalf of users: [assignment: rules for the changing of attributes].

[assignment: rules for the changing of attributes]

None

6.1.5. Class FMT: Security management

FMT_MOF.1 Management of security functions behaviour

(for O.ADMIN ROLES)

Hierarchical to : No other components

Dependencies : FMT_SMR.1 Security roles

FMT_SMF.1 Specification of Management Functions

FMT_MOF.1.1 Refinement The TSF shall restrict the ability to [selection: determine the behaviour of, disable, enable, modify the behaviour of] the functions [assignment: list of functions] to U.ADMIN.

[selection: determine the behaviour of, disable, enable, modify the behaviour of]

• Refer to Table 6-5
[assignment: *list of functions*]

Refer to Table 6-5

Table 6-5 Management of Security Functions behavior

Security Functions	Operations
Security enhancement setting function	Disable, enable
Service login permission setting function	Disable, enable

FMT_MSA.1 Management of security attributes

(for O.ACCESS_CONTROL and O.USER_AUTHORIZATION)

Hierarchical to : No other components

Dependencies : [FDP_ACC.1 Subset access control, or

FDP_IFC.1 Subset information flow control]

FMT_SMR.1 Security roles

FMT_SMF.1 Specification of Management Functions

FMT_MSA.1.1

Refinement

The TSF shall enforce the **User Data Access Control SFP** to restrict the ability to [selection: change_default, query, modify, delete, [assignment: other operations]] the security attributes [assignment: list of security attributes] to [assignment: the authorised identified roles]. [selection: change_default, query, modify, delete, [assignment: other operations]]

Refer to Table 6-6

[assignment: list of security attributes]

Refer to Table 6-6

[assignment: the authorized identified roles]

Refer to Table 6-6

Table 6-6 Management of Object Security Attribute

Security Attribute	Authorized Identified Roles	Operations
User ID	U.ADMIN	To register, modify, delete

FMT_MSA.3 Static attribute initialisation

(for O.ACCESS_CONTROL and O.USER_AUTHORIZATION)

Hierarchical to : No other components

Dependencies : FMT_MSA.1 Management of security attributes

FMT_SMR.1 Security roles

FMT_MSA.3.1

Refinement

The TSF shall enforce the **User Data Access Control SFP** to provide [selection, choose one of: *restrictive, permissive, [assignment: other property]*] default values for security attributes that are used to enforce the SFP.

[selection, choose one of: restrictive, permissive, [assignment: other property]]

restrictive

FMT_MSA.3.2

Refinement

The TSF shall allow the [selection: *U.ADMIN*, *no role*] to specify alternative initial values to override the default values when an object or information is created.

[selection: *U.ADMIN*, no role]

no role

FMT_MTD.1 Management of TSF data

(for O.ACCESS_CONTROL)

Hierarchical to : No other components

Dependencies : FMT_SMR.1 Security roles

FMT_SMF.1 Specification of Management Functions

FMT_MTD.1.1

The TSF shall restrict the ability to perform the specified operations on the specified TSF Data to

Refinement the roles specified in Table 6-7, Table 6-8 and Table 6-9.

Table 6-7 Operation of TSF Data (1)

TSF Data owned by a U.NORMAL or associated with Documents or jobs owned by a U.NORMAL

TSF Data	Operations	Authorized Roles
Login password for U.NORMAL	Modify	The owning U.NORMAL.
Login password for U.NORMAL	Registration and modification	U.ADMIN,

Table 6-8 Operation of TSF Data (2)

TSF Data not owned by a U.NORMAL

TSF Data	Operations	Authorized Roles
Date and time information	Modify	U.ADMIN
Encryption key (KEK)	Modify	U.ADMIN
Encryption key (KEK/DEK)	delete	U.ADMIN

Audit Log Destination	modify	U.ADMIN
Network Settings	modify	U.ADMIN
Password rule	Query, modify	U.ADMIN
Administrator password for U. ADMIN	Modify	U.ADMIN

Table 6-9 Operation of TSF Data (3)

TSF Data: software, firmware, and related configuration data

TSF Data	Operations	Authorized Roles
TOE firmware update data (firmware to be	Modify	U.ADMIN
updated)		

FMT_SMF.1 Specification of Management Functions

(for O.USER_AUTHORIZATION, O.ACCESS_CONTROL, and O.ADMIN_ROLES)

Hierarchical to : No other components

Dependencies : No dependencies

FMT_SMF.1.1 The TSF shall be capable of performing the following management functions: [assignment: list of

Refinement management functions provided by the TSF].

[assignment: list of management functions provided by the TSF]

refer to Table 6-10

Table 6-10 list of management functions

Management functions		
Security enhancement setting function by U.ADMIN		
Audit log destination setting function by U.ADMIN		
User management function by U.ADMIN*.		
Change own login password function by U.NORMAL		
Change administrator password function by U.ADMIN		
Change date and time information function by U.ADMIN		
Change password rules function by U.ADMIN		
Registration and change of network settings function by U.ADMIN		
Change encryption key function by U.ADMIN		
Update firmware function by U.ADMIN		

^{*} User management functions include U.NORMAL login password management by U.ADMIN and subject security attribute management.

FMT_SMR.1 Security roles

All data overwrite and delete function by U.ADMIN Service login permission setting function by U.ADMIN

(for O.ACCESS_CONTROL, O.USER_AUTHORIZATION, and O.ADMIN_ROLES)

Hierarchical to : No other components

Dependencies : FIA_UID.1 Timing of identification

FMT_SMR.1.1 The TSF shall maintain the roles **U.ADMIN**, **U.NORMAL**.

Refinement

FMT_SMR.1.2 The TSF shall be able to associate users with roles.

6.1.6. Class FPT: Protection of the TSF

FPT_SKP_EXT.1 Extended: Protection of TSF Data

(for O.COMMS_PROTECTION)

Hierarchical to : No other components.

Dependencies : No dependencies.

FPT_SKP_EXT.1.1 The TSF shall prevent reading of all pre-shared keys, symmetric keys, and private keys.

FPT_STM.1 Reliable time stamps

(for O.AUDIT)

Hierarchical to : No other components

Dependencies : No dependencies

TSF shall be able to provide reliable time stamps.

FPT_TST_EXT.1 Extended: TSF testing

FPT_STM.1.1

(for O.TSF_SELF_TEST)

Hierarchical to : No other components

Dependencies : No dependencies

FPT_TST_EXT.1.1 The TSF shall run a suite of self-tests during initial start-up (and power on) to demonstrate the correct

operation of the TSF.

FPT_TUD_EXT.1 Extended: Trusted Update

(for O.UPDATE_VERIFICATION)

Hierarchical to : No other components

Dependencies : FCS_COP.1(b) Cryptographic Operation (for signature

generation/verification)

FCS_COP.1(c) Cryptographic operation (Hash Algorithm).

FPT_TUD_EXT.1.1 The TSF shall provide authorized administrators the ability to query the current version of the TOE

firmware/software.

FPT_TUD_EXT.1.2 The TSF shall provide authorized administrators the ability to initiate updates to TOE firmware/software.

FPT_TUD_EXT.1.3 The TSF shall provide a means to verify firmware/software updates to the TOE using a digital signature

mechanism and [selection: published hash, no other functions] prior to installing those updates.

[selection: published hash, no other functions]

no other functions

6.1.7. Class FTA: TOE access

FTA_SSL.3 TSF-initiated termination

(for O.USER_I&A)

Hierarchical to No other components

Dependencies No dependencies

FTA_SSL.3.1 The TSF shall terminate an interactive session after a [assignment: time interval of user inactivity].

[assignment: time interval of user inactivity]

• In the case of the operation panel,

- For general users, any time between 1~9 minutes after the last operation and the processing by the last operation is completed..
- For administrators, 30 minutes from the completion of processing by the last operation.
- For Web Connection, there is no interactive session

6.1.8. Class FTP: Trusted path/channels

FTP_ITC.1 Inter-TSF trusted channel

(for O.COMMS PROTECTION, O.AUDIT)

Hierarchical to : No other components

Dependencies : [FCS_IPSEC_EXT.1 Extended: IPsec selected, or

FCS_TLS_EXT.1 Extended: TLS selected, or FCS_SSH_EXT.1 Extended: SSH selected, or FCS_HTTPS_EXT.1 Extended: HTTPS selected].

FTP_ITC.1.1
Refinement

The TSF shall use [selection: IPsec, SSH, TLS, TLS/HTTPS] to provide a trusted communication channel between itself and authorized IT entities supporting the following capabilities: [selection: authentication server, [assignment: other capabilities]] that is logically distinct from other communication channels and provides assured identification of its end points and protection of the channel data from disclosure and detection of modification of the channel data.

The TSF shall permit the TSF, or the authorized IT entities, to initiate communication via the trusted

The TSF shall initiate communication via the trusted channel for [assignment: list of services for which

[selection: IPsec, SSH, TLS, TLS/HTTPS]

IPsec

[selection: authentication server, [assignment: other capabilities]]

• [assignment: other capabilities]

[assignment: other capabilities]

- File server (WebDAV, FTP, SMB)
- Audit log server (syslog)

FTP ITC.1.2

Refinement

channel.

FTP ITC.1.3

Refinement

the TSF is able to initiate communications].

ne 151 is use to initial communi

[assignment: list of services for which the TSF is able to initiate communications]

- Electronic document transmission function
- Server sending function of the audit log

FTP_TRP.1(a)

Trusted path (for Administrators)

(for O.COMMS_PROTECTION)

Hierarchical to : No other components

Dependencies : [FCS_IPSEC_EXT.1 Extended: IPsec selected, or

FCS_TLS_EXT.1 Extended: TLS selected, or FCS_SSH_EXT.1 Extended: SSH selected, or FCS_HTTPS_EXT.1 Extended: HTTPS selected].

FTP_TRP.1.1(a)

Refinement

The TSF shall use [selection, choose at least one of: IPsec, SSH, TLS, TLS/HTTPS] to provide a trusted communication path between itself and remote administrators that is logically distinct from other communication paths and provides assured identification of its end points and protection of the communicated data from disclosure and detection of modification of the communicated data.

[selection, choose at least one of: IPsec, SSH, TLS, TLS/HTTPS]

IPsec

FTP_TRP.1.2(a)

Refinement The TSF shall permit **remote administrators** to initiate communication via the trusted path.

FTP_TRP.1.3(a)

The TSF shall require the use of the trusted path for initial administrator authentication and all

Refinement

remote administration actions.

< Appendix B: Conditionally Mandatory Requirements (Confidential Data on Field-Replaceable Nonvolatile Storage Devices) >

6.1.9. Class FPT: Protection of the TSF

FPT_KYP_EXT.1 Extended: Protection of Key and Key Material

(for O.KEY_MATERIAL)

Hierarchical to : No other components.

Dependencies : No dependencies.

FPT_KYP_EXT.1.1

The TSF shall not store plaintext keys that are part of the keychain specified by FCS_KYC_EXT.1 in

Refinement any Field-Replaceable Nonvolatile Storage Device.

6.1.10. Class FCS: Cryptographic support

FCS_KYC_EXT.1 Extended: Key Chaining

(for O.STORAGE_ENCRYPTION)

Hierarchical to : No other components.

Dependencies : [FCS_COP.1(e) Cryptographic operation (Key Wrapping),

FCS_SMC_EXT.1 Extended: Submask Combining,

FCS_COP.1(f) Cryptographic operation (Key Encryption),

FCS_KDF_EXT.1 Cryptographic Operation (Key Derivation), and/or

FCS_COP.1(i) Cryptographic operation (Key Transport)]

FCS_KYC_EXT.1.1

The TSF shall maintain a key chain of: [selection: one, using a submask as the BEV or DEK; intermediate keys originating from one or more submask(s) to the BEV or DEK using the following method(s): [selection: key wrapping as specified in FCS_COP.1(e), key combining as specified in FCS_SMC_EXT.1, key encryption as specified in FCS_COP.1(f), key derivation as specified in FCS_KDF_EXT.1, key transport as specified in FCS_COP.1(i)]] while maintaining an effective strength of [selection: 128 bits, 256 bits].

[selection: one, using a submask as the BEV or DEK; intermediate ...]

• intermediate keys originating from one or more submask(s) to the BEV or DEK using the following method(s): [selection: key wrapping as specified in FCS_COP.1(e), key combining as specified in FCS_SMC_EXT.1, key encryption as specified in FCS_COP.1(f), key derivation as specified in FCS_KDF_EXT.1, key transport as specified in FCS_COP.1(i)]

[selection: key wrapping as specified in FCS_COP.1(e), key combining as specified in FCS_SMC_EXT.1, key encryption as specified in FCS_COP.1(f), key derivation as specified in FCS_KDF_EXT.1, key transport as specified in FCS_COP.1(i)]

key encryption as specified in FCS_COP.1(f)

[selection: 128 bits, 256 bits]

256bit

6.1.11. Class FDP: User data protection

FDP_DSK_EXT.1 Extended: Protection of Data on Disk

(for O.STORAGE_ENCRYPTION)

Hierarchical to : No other components

Dependencies : FCS_COP.1(d) Cryptographic operation (AES Data

Encryption/Decryption).

FDP_DSK_EXT.1.1 The TSF shall [selection: perform encryption in accordance with FCS_COP.1(d), use a self-

encrypting Field-Replaceable Nonvolatile Storage Device that is separately CC certified to conform to the FDE EE cPP], such that any Field-Replaceable Nonvolatile Storage Device contains no plaintext

User Document Data and no plaintext Confidential TSF Data.

[selection: perform encryption in accordance with FCS_COP.1(d), use a self-encrypting Field-Replaceable Nonvolatile Storage Device that is separately CC certified to conform to the FDE EE cPP]

perform encryption in accordance with FCS_COP.1(d)

FDP_DSK_EXT.1.2 The TSF shall encrypt all protected data without user intervention.

< Appendix D: Selection-based Requirements (Confidential Data on Field-Replaceable Nonvolatile Storage Devices) >

6.1.12. Class FCS: Cryptographic support

FCS_COP.1(d) Cryptographic operation (AES Data Encryption/Decryption)

(for O.STORAGE_ENCRYPTION)

Hierarchical to : No other components

Dependencies : [FDP_ITC.1 Import of user data without security attributes, or

FDP_ITC.2 Import of user data with security attributes, or

FCS_CKM.1(b) Cryptographic key generation (Symmetric Keys)]

FCS_CKM_EXT.4 Extended: Cryptographic Key Material Destruction

FCS_COP.1.1(d)

The TSF shall perform data encryption and decryption in accordance with a specified cryptographic algorithm AES used in [selection: CBC, GCM, XTS] mode and cryptographic key sizes [selection: 128 bits, 256 bits] that meet the following: AES as specified in ISO/IEC 18033-3, [selection: CBC as specified in ISO/IEC 10116, GCM as specified in ISO/IEC 19772, and XTS as specified in IEEE 1619].

[selection: CBC, GCM, XTS]

CBC

[selection: 128 bits, 256 bits]

256bits

[selection: CBC as specified in ISO/IEC 10116, GCM as specified in ISO/IEC 19772, and XTS as specified in IEEE 1619]

CBC as specified in ISO/IEC 10116

FCS_COP.1(f) Cryptographic operation (Key Encryption)

(selected from FCS_KYC_EXT.1.1)

Hierarchical to : No other components

Dependencies : [FDP_ITC.1 Import of user data without security attributes, or

FDP_ITC.2 Import of user data with security attributes, or

FCS_CKM.1(b) Cryptographic key generation (Symmetric Keys)]

FCS_CKM_EXT.4 Extended: Cryptographic Key Material Destruction

FCS_COP.1.1(f)
Refinement

The TSF shall perform **key encryption and decryption** in accordance with a specified cryptographic algorithm **AES used in [[selection:** *CBC, GCM*] **mode]** and cryptographic key sizes **[selection:** *128 bits, 256 bits*] that meet the following: [AES as specified in ISO/IEC 18033-3, [selection: *CBC as specified in ISO/IEC 10116, GCM as specified in ISO/IEC 19772*].

[selection: CBC, GCM]

CBC

[selection: 128 bits, 256 bits]

256bits

[selection: CBC as specified in ISO/IEC 10116, GCM as specified in ISO/IEC 19772]

CBC as specified in ISO/IEC 10116

< Appendix D: Selection-based Requirements (Protected Communications) >

6.1.13. Class FCS: Cryptographic support

FCS_IPSEC_EXT.1 Extended: IPsec selected

(selected in FTP_ITC.1.1, FTP_TRP.1.1)

Hierarchical to : No other components

Dependencies : FIA_PSK_EXT.1 Extended:Pre-Shared Key Composition

FCS_CKM.1(a) Cryptographic Key Generation (for asymmetric keys)

FCS_COP.1(a) Cryptographic Operation (Symmetric

Encryption/decryption)

FCS_COP.1(b) Cryptographic Operation (for signature

Generation/verification)

FCS_COP.1(c) Cryptographic Operation (Hash Algorithm)

FCS_COP.1(g) Cryptographic Operation (for keyed-hash message

authentication)

FCS_RBG_EXT.1 Extended: Cryptographic Operation (Random Bit

FCS_IPSEC_EXT.1.1 The TSF shall implement the IPsec architecture as specified in RFC 4301.

FCS_IPSEC_EXT.1.2 The TSF shall implement [selection: tunnel mode, transport mode].

[selection: tunnel mode, transport mode]

transport mode

FCS_IPSEC_EXT.1.3 The TSF shall have a nominal, final entry in the SPD that matches anything that is otherwise unmatched, and discards it.

FCS_IPSEC_EXT.1.4 The TSF shall implement the IPsec_p

The TSF shall implement the IPsec protocol ESP as defined by RFC 4303 using [selection: the cryptographic algorithms AES-CBC-128 (as specified by RFC 3602) together with a Secure Hash Algorithm (SHA)-based HMAC, AES-CBC-256 (as specified by RFC 3602) together with a Secure Hash Algorithm (SHA)-based HMAC, AES-GCM-128 as specified in RFC 4106, AES-GCM-256 as specified in RFC 4106].

[selection: the cryptographic algorithms AES-CBC-128 (as specified by RFC 3602) together with a Secure Hash Algorithm (SHA)-based HMAC, AES-CBC-256 (as specified by RFC 3602) together with

a Secure Hash Algorithm (SHA)-based HMAC, AES-GCM-128 as specified in RFC 4106, AES-GCM-256 as specified in RFC 4106]

- the cryptographic algorithms AES-CBC-128 (as specified by RFC 3602) together with a Secure Hash Algorithm (SHA)-based HMAC
- AES-CBC-256 (as specified by RFC 3602) together with a Secure Hash Algorithm (SHA)-based HMAC

FCS_IPSEC_EXT.1.5

The TSF shall implement the protocol: [selection: IKEv1, using Main Mode for Phase 1 exchanges, as defined in RFCs 2407, 2408, 2409, RFC 4109, [selection: no other RFCs for extended sequence numbers, RFC 4304 for extended sequence numbers], and [selection: no other RFCs for hash functions, RFC 4868 for hash functions]; IKEv2 as defined in RFCs 5996 (with mandatory support for NAT traversal as specified in section 2.23), 4307 [selection: with no support for NAT traversal, with mandatory support for NAT traversal as specified in section 2.23], and [selection: no other RFCs for hash functions, RFC 4868 for hash functions]].

[selection: IKEv1 as defined ...; IKEv2 as defined]

■ IKEv1 as defined in RFCs 2407, 2408, 2409, RFC 4109, [selection: no other RFCs for extended sequence numbers, RFC 4304 for extended sequence numbers], and [selection: no other RFCs for hash functions, RFC 4868 for hash functions]

[selection: no other RFCs for extended sequence numbers, RFC 4304 for extended sequence numbers]

■ RFC 4304 for extended sequence numbers

[selection: no other RFCs for hash functions, RFC 4868 for hash functions]

• RFC 4868 for hash functions

FCS_IPSEC_EXT.1.6

The TSF shall ensure the encrypted payload in the [selection: *IKEv1*, *IKEv2*] protocol uses the cryptographic algorithms AES-CBC-128, AES-CBC-256 as specified in RFC 3602 and [selection: *AES-GCM-128*, *AES-GCM-256* as specified in RFC 5282, no other algorithm].

[selection: IKEv1, IKEv2]

IKEv1

[selection: AES-GCM-128, AES-GCM-256 as specified in RFC 5282, no other algorithm]

no other algorithm

FCS_IPSEC_EXT.1.7 FCS_IPSEC_EXT.1.8 The TSF shall ensure that IKEv1 Phase 1 exchanges use only main mode.

The TSF shall ensure that [selection: *IKEv2 SA lifetimes can be established based on* [selection: number of packets/number of bytes; length of time, where the time values can be limited to: 24 hours for Phase 1 SAs and 8 hours for Phase 2 SAs]; IKEv1 SA lifetimes can be established based on [selection: number of packets/number of bytes; length of time, where the time values can be limited to: 24 hours for Phase 1 SAs and 8 hours for Phase 2 SAs]].

[selection: IKEv2 SA lifetimes can be established based on [selection: number of packets/number of bytes; length of time, where the time values can be limited to: 24 hours for Phase 1 SAs and 8 hours for Phase 2 SAs]; IKEv1 SA lifetimes can be established based on [selection: number of packets/number of bytes; length of time, where the time values can be limited to: 24 hours for Phase 1 SAs and 8 hours for Phase 2 SAs]]

IKEv1 SA lifetimes can be ...

[selection: number of packets/number of bytes; length of time, where the time values can be limited to: 24 hours for Phase 1 SAs and 8 hours for Phase 2 SAs]

length of time, where the time values can be limited to: 24 hours for Phase 1 SAs and 8 hours for Phase 2 SAs

FCS_IPSEC_EXT.1.9

The TSF shall ensure that all IKE protocols implement DH Groups 14 (2048-bit MODP), and [selection: 24 (2048-bit MODP with 256-bit POS), 19 (256-bit Random ECP), 20 (384-bit Random ECP, 5 (1536-bit MODP)), [assignment: other DH groups that are implemented by the TOE], no other

DH groups].

[selection: 24 (2048-bit MODP with 256-bit POS), 19 (256-bit Random ECP), 20 (384-bit Random ECP), 5 (1536-bit MODP), [assignment: other DH groups that are implemented by the TOE], no other DH groups]

• no other DH groups

[assignment: other DH groups that are implemented by the TOE]

none

FCS_IPSEC_EXT.1.10

The TSF shall ensure that all IKE protocols perform Peer Authentication using the [selection: *RSA*, *ECDSA*] algorithm and Pre-shared Keys.

[selection: RSA, ECDSA]

RSA

6.1.14. Class FCS: Cryptographic support

FCS_COP.1(g) Cryptographic Operation (for keyed-hash message authentication)

(selected with FCS_IPSEC_EXT.1.4)

Hierarchical to : No other components

Dependencies : [FDP_ITC.1 Import of user data without security attributes, or

FDP_ITC.2 Import of user data with security attributes, or

FCS_CKM.1(b) Cryptographic key generation (Symmetric Keys)]

FCS_CKM_EXT.4 Extended: Cryptographic Key Material Destruction

FCS_COP.1.1(g) Refinement The TSF shall perform **keyed-hash message authentication** in accordance with a specified cryptographic algorithm **HMAC**-[selection: *SHA-1*, *SHA-224*, *SHA-256*, *SHA-384*, *SHA-512*], **key size** [assignment: **key size** (**in bits**) **used in HMAC**], **and message digest sizes** [selection: *160*, *224*, *256*, *384*, *512*] **bits** that meet the following: FIPS PUB 198-1, "The Keyed-Hash Message Authentication Code, and FIPS PUB 180-3, "Secure Hash Standard."

[selection: SHA-1, SHA-224, SHA-256, SHA-384, SHA-512]

- SHA-1
- SHA-256
- SHA-384
- SHA-512

[assignment: key size (in bits) used in HMAC]

• 160~512bits

[selection: 160, 224, 256, 384, 512]

- **160**
- **256**
- **384**
- **•** 512

6.1.15. Class FIA: Identification and authentication

FIA_PSK_EXT.1 Extended: Pre-Shared Key Composition

(selected with FCS_IPSEC_EXT.1.4)

Hierarchical to : No other components

Dependencies : FCS_RBG_EXT.1 Extended: Cryptographic Operation (Random Bit

Generation)

FIA_PSK_EXT.1.1 The TSF shall be able to use pre-shared keys for IPsec.

FIA_PSK_EXT.1.2 The TSF shall be able to accept text-based pre-shared keys that are:

22 characters in length and [selection: [assignment: other supported lengths], no other lengths];

• composed of any combination of upper and lower case letters, numbers, and special characters (that include: "!", "@", "#", "\$", "%", "\", "&", "*", "(", and ")").

[selection: [assignment: other supported lengths], no other lengths]

no other lengths

FIA_PSK_EXT.1.3

The TSF shall condition the text-based pre-shared keys by using [selection: SHA-1, SHA-256, SHA-512, [assignment: method of conditioning text string]] and be able to [selection: use no other pre-shared keys; accept bit-based pre-shared keys; generate bit-based pre-shared keys using the random bit generator specified in FCS_RBG_EXT.1].

[selection: SHA-1, SHA-256, SHA-512, [assignment: method of conditioning text string]]

- SHA-1
- SHA-256
- SHA-512
- [assignment: method of conditioning text string]

[assignment: method of conditioning text string]

SHA-384

[selection: use no other pre-shared keys; accept bit-based pre-shared keys; generate bit-based pre-shared keys using the random bit generator specified in FCS_RBG_EXT.1]

use no other pre-shared keys

< Appendix D: Selection-based Requirements (Trusted Update) >

6.1.16. Class FCS: Cryptographic support

FCS_COP.1(c) Cryptographic operation (Hash Algorithm)

(selected in FPT_TUD_EXT.1.3, or with FCS_SNI_EXT.1.1)

Hierarchical to : No other components

Dependencies : No dependencies.

 $FCS_COP.1.1(c)$

Refinement

The TSF shall perform cryptographic hashing services in accordance with [selection: SHA-1, SHA-

256, SHA-384, SHA-512] that meet the following: [ISO/IEC 10118-3:2004].

[selection: SHA-1, SHA-256, SHA-384, SHA-512]

SHA-1, SHA-256, SHA-384, SHA-512

6.2. Security assurance requirements

This section describes Security Assurance Requirements (SARs) for the TOE.

Table 6-11 TOE Security Assurance Requirements

Assurance Class	Assurance Components	Assurance Components Description
Security	ASE_CCL.1	Conformance claims

Target	ASE_ECD.1	Extended components definition	
Evaluation	ASE_INT.1	ST introduction	
	ASE_OBJ.1	Security objectives for the operational environment	
	ASE_REQ.1	Stated security requirements	
	ASE_SPD.1	Security Problem Definition	
	ASE_TSS.1	TOE Summary Specification	
Development	ADV_FSP.1	Basic functional specification	
Guidance Documents	AGD_OPE.1	Operational user guidance	
	AGD_PRE.1	Preparative procedures	
Life-cycle support	ALC_CMC.1	Labelling of the TOE	
	ALC_CMS.1	TOE CM coverage	
Tests	ATE_IND.1	Independent testing – Conformance	
Vulnerability	AVA_VAN.1	Vulnerability survey	
assessment			

6.3. Security requirements rationale

6.3.1. The dependencies of security requirements

The dependencies between TOE security functional requirements are shown in the table below.

Table 6-12 The dependencies of security requirements

Functional	Dependency	ST-satisfied	Requirements that do not meet dependency
requirements	relationship	dependencies	
FAU_GEN.1	FPT_STM.1	FPT_STM.1	N/A
FAU_GEN.2	FPT_STM.1	FAU_GEN.1	N/A
	FIA_UID.1	FIA_UID.1	
FAU_STG_EXT.1	FPT_STM.1	FAU_GEN.1	N/A
	FTP_ITC.1	FTP_ITC.1	
FCS_CKM.1(a)	[FCS_COP.1(b),	FCS_COP.1(b)	N/A
	Or FCS_COP.1(i)]	FCS_CKM_EXT.4	
	FCS_CKM_EXT.4		
FCS_CKM.1(b)	[FCS_COP.1(a),	FCS_COP.1(a)	N/A
	Or FCS_COP.1(d),	FCS_COP.1(d)	
	Or FCS_COP.1(e),	FCS_COP.1(e)	
	Or FCS_COP.1(f),	FCS_COP.1(f)	
	Or FCS_COP.1(g),	FCS_COP.1(g)	
	Or FCS_COP.1(h)]	FCS_CKM_EXT.4	
	FCS_CKM_EXT.4	FCS_RBG_EXT.1	
	FCS_RBG_EXT.1		
FCS_CKM_EXT.4	[FCS_CKM.1(a),	FCS_CKM.1(a)	N/A
	Or FCS_CKM.1(b)]	FCS_CKM.1(b)	
	FCS_CKM.4	FCS_CKM.4	
FCS_CKM.4	[FCS_CKM.1(a),	FCS_CKM.1(a)	N/A
	Or FCS_CKM.1(b)]	FCS_CKM.1(b)	

Functional	Dependency	ST-satisfied	Requirements that do not meet dependency
requirements	relationship	dependencies	
FCS_COP.1(a)	FCS_CKM.1(b)	FCS_CKM.1(b)	N/A
	FCS_CKM_EXT.4	FCS_CKM_EXT.4	
FCS_COP.1(b)	FCS_CKM.1(a)	FCS_CKM.1(a)	For IPsec communication
	FCS_CKM_EXT.4	FCS_CKM_EXT.4	(FCS_IPSEC_EXT.1). In the case of the
			update function (FPT_TUD_EXT.1),
			FCS_CKM.1(a) and FCS_CKM_EXT.4
			are not satisfied, but there is no problem
			because key generation is not performed.
FCS_RBG_EXT.1	No dependencies.	No dependencies.	N/A
FDP_ACC.1	FDP_ACF.1	FDP_ACF.1	N/A
FDP_ACF.1	FDP_ACC.1	FDP_ACC.1	N/A
	FMT_MSA.3	FMT_MSA.3	
FIA_AFL.1	FIA_UAU.1	FIA_UAU.1	N/A
FIA_ATD.1	No dependencies.	No dependencies.	N/A
FIA_PMG_EXT.1	No dependencies.	No dependencies.	N/A
FIA_UAU.1	FIA_UID.1	FIA_UID.1	N/A
FIA_UAU.7	FIA_UAU.1	FIA_UAU.1	N/A
FIA_UID.1	No dependencies.	No dependencies.	N/A
FIA_USB.1	FIA_ATD.1	FIA_ATD.1	N/A
FMT_MOF.1	FMT_SMF.1	FMT_SMF.1	N/A
	FMT_SMR.1	FMT_SMR.1	
FMT_MSA.1	FDP_ACC.1	FDP_ACC.1	N/A
	FMT_SMR.1	FMT_SMR.1	
	FMT_SMF.1	FMT_SMF.1	
FMT_MSA.3	FMT_MSA.1	FMT_MSA.1	N/A
	FMT_SMR.1	FMT_SMR.1	
FMT_MTD.1	FMT_SMR.1	FMT_SMR.1	N/A
	FMT_SMF.1	FMT_SMF.1	
FMT_SMF.1	No dependencies.	No dependencies.	N/A
FMT_SMR.1	FIA_UID.1	FIA_UID.1	N/A
FPT_SKP_EXT.1	No dependencies.	No dependencies.	N/A
FPT_STM.1	No dependencies.	No dependencies.	N/A
FPT_TST_EXT.1	No dependencies.	No dependencies.	N/A
FPT_TUD_EXT.1	FCS_COP.1(b)	FCS_COP.1(b)	N/A
	FCS_COP.1(c)	FCS_COP.1(c)	
FTA_SSL.3	No dependencies.	No dependencies.	N/A
FTP_ITC.1	[FCS_IPSEC_EXT.1,	FCS_IPSEC_EXT.1	N/A
	Or FCS_TLS_EXT.1,		
	Or FCS_SSH_EXT.1,		
	Or		
	FCS_HTTPS_EXT.1]		
FTP_TRP.1(a)	[FCS_IPSEC_EXT.1,	FCS_IPSEC_EXT.1	N/A
	Or FCS_TLS_EXT.1,		

Functional	Dependency	ST-satisfied	Requirements that do not meet dependency
requirements	relationship	dependencies	
	Or FCS_SSH_EXT.1,		
	Or		
	FCS_HTTPS_EXT.1]		
FPT_KYP_EXT.1	No dependencies.	No dependencies.	N/A
FCS_KYC_EXT.1	[FCS_COP.1(e),	FCS_COP.1(f)	N/A
	FCS_SMC_EXT.1,		
	FCS_COP.1(f),		
	FCS_KDF_EXT.1,		
	And/or FCS_COP.1(i)]		
FDP_DSK_EXT.1	FCS_COP.1(d)	FCS_COP.1(d)	N/A
FCS_COP.1(d)	FCS_CKM.1(b)	FCS_CKM.1(b)	N/A
	FCS_CKM_EXT.4	FCS_CKM_EXT.4	
FCS_COP.1(f)	FCS_CKM.1(b)	FCS_CKM.1(b)	N/A
	FCS_CKM_EXT.4	FCS_CKM_EXT.4	
FCS_IPSEC_EXT.1	FIA_PSK_EXT.1	FIA_PSK_EXT.1	N/A
	FCS_CKM.1(a)	FCS_CKM.1(a)	
	FCS_COP.1(a)	FCS_COP.1(a)	
	FCS_COP.1(b)	FCS_COP.1(b)	
	FCS_COP.1(c)	FCS_COP.1(c)	
	FCS_COP.1(g)	FCS_COP.1(g)	
	FCS_RBG_EXT.1	FCS_RBG_EXT.1	
FCS_COP.1(g)	FCS_CKM.1(b)	FCS_CKM.1(b)	N/A
	FCS_CKM_EXT.4	FCS_CKM_EXT.4	
FIA_PSK_EXT.1	FCS_RBG_EXT.1	-	Because bit-based pre-shared key
			generation using random bit generator is
			not selected.
FCS_COP.1(c)	No dependencies.	No dependencies.	N/A

7. TOE Summary specification

Table 7-1 shows a list of TOE's security functions derived from TOE's security function requirements. Details are described in the following sections.

Table 7-1 List of Security Functions

No.	Security function name
1	Identification and authentication function
2	Access control function
3	Storage encryption function
4	Trusted communications function
5	Security management function
6	Audit function
7	Software update verification function
8	Self-testing function

7.1. Identification and authentication function

FIA UAU.1, FIA UID.1

<Identification and Authentication of general users>

TOE acquires the user name and password from the user and performs identification and authentication by the main unit authentication method. Only those who are judged as authorized users as a result of verification are allowed to use TOE. The user enters the user name and password into TOE using the operation panel (when using Web Connection, this item does not apply because only the management function can be performed in Web Connection). TOE confirms that the registered username/password matches. Only the following operations can be performed before authentication is performed

- Checking the machine condition (the state of the reserved job, paper size in the paper tray, remaining quantity, etc.)
- Confirmation and modification of settings not related to the security function (settings related to printing, such as paper setting, image adjustment, and finisher position adjustment)
- Viewing the transmission history of scan data by scan operation, output history by copy operation, unoutput history
 that is the history of the job whose output was canceled, and output reservation for a job whose output was not
 completed
- Set the auto-reset time.

If the user performs the identification and authentication operation of the administrator while the user is permitted to use the TOE as a general user, the use of the TOE as a general user becomes impossible (logout) and the management function is permitted as another user. At the end of use of the management function, the TOE will not be available as the original general user.

<Identification and Authentication of Administrator>

Administrator identification and authentication mechanisms differ from those of general users.

In the operation panel or web browser (when using Web Connection), TOE asks the user to enter an administrator password when the user transitions to the screen where the management function can be used. The user who knows the administrator password is called the administrator. The user is not required to enter the user name here (the general user cannot combine the administrator positions) because the operation to be moved to the administrator setting screen is regarded as an identification. TOE acquires the administrator password from the user and performs identification and authentication by the main unit authentication method. Only those who are judged as the administrator as a result of the

verification are allowed to use the TOE management function. The user enters the administrator password into TOE using the operation panel or the web browser (when using Web Connection). TOE confirms that the registered administrator password matches. No management function can be performed prior to the execution of identification and authentication.

In addition, when the user is allowed to use the management function, the identification and authentication operation cannot be performed as a general user (no means exists).

FIA AFL.1

If authentication fails (once) for administrator and user authentication in the operation panel and administrator identification and authentication in the Web Connection, TOE will not perform the next authentication attempt on the user for five seconds.

FIA PMG EXT.1

TOE can set the following user password to combine uppercase and lowercase alphabetic characters, numbers, and the following special characters.

	Special characters (32 characters) that can be used for an administrator password										
!	@	#	\$	%	^	&	*	()	-	¥
[]	:	;	,		/	"	'	=	~	
`	{	}	+	<	>	?	_				

Table 7-2 Special Characters Available for Passwords

	Special characters (32 characters) that can be used for general user passwords										
!	@	#	\$	%	^	&	*	()	-	¥
[]	:	;	,		/	Space	•	Ш	~	
`	{	}	+	<	>	?	_				

When a user sets or changes the user password listed below, TOE checks whether the number of characters of the new password is equal to or greater than the minimum number of characters for password (the minimum number of characters for password is set by the administrator to a range of 8 to 64 characters). If the condition is not met, the setting is not reflected and a message requesting reset is displayed.

- Administrator password
- User password

FIA USB.1

The TOE is associated with the user identifier (User ID) and role U.NORMAL with the task to be executed on behalf of the user after user identification and authentication. After the administrator's identity is authenticated, the Admin ID and the role U.ADMIN are associated with the task to be performed on behalf of the user. Since tasks on behalf of users are associated with each interface, identification and authentication of general users and administrators can be performed from the operation panel during administrator identification and authentication in the Web Connection (only the firmware version can be confirmed in the Web Connection).

FIA UAU.7

When a user enters a password for authentication from the operation panel or web browser, TOE displays dummy characters (*) corresponding to the number of input characters instead of the entered characters.

FTA SSL.3

The TOE terminates the session when a user who has been identified and authenticated in the operation panel or Web Connection meets the following conditions.

- In the case of the operation panel, general users will be logged out one minute after the completion of processing by the last operation is completed (When the auto-reset function is disabled by any user.) or after the set auto-reset time (can be set between 1 and 9 minutes by any user). The administrator will also be logged out 30 minutes after the completion of processing by the last operation is completed and will be required to re-authenticate.
- For Web Connection, identification and authentication is successful and logs out immediately after the browser displays the firmware version.

7.2. Access control function

FDP_ACC.1, FDP_ACF.1

Based on the user data access control described in Table 6-2 and Table 6-3, TOE restricts users from using user document data and user job data. Access to each data can only be performed using the operation panel.

- (1) Restricting operations on user document data and user job data when using the operation panel
- When switching to the screen where the scan, copy, storage and retrieval functions are performed on the operation panel, identification and authentication to TOE is requested, and each function cannot be used without authentication. At this time, the administrator password cannot be logged in (functions cannot be used).
- User ID is recorded as owner information in the creation of user job data and user document data.
- After authentication, the administrator can display the list of HDD storage jobs (thumbnail image, file name, last update date, etc. on the first page of the job) and delete each job by the general user on the administrator setting screen. In addition, by setting the storage job automatic deletion period, it is possible to delete the saved job after a certain period. Modify cannot be executed for user document data and user job data stored on an HDD because I/F does not exist.
- In the HDD Save Job List screen, the function to save/fetch a job and the output reservation of a job whose output has not been completed can be displayed. Only jobs that can be operated by the login user are displayed in this screen and other user-owned jobs are not displayed. That is, since I/F does not exist, the function to save/retrieve other user-owned jobs cannot be executed. Output reservation for jobs that have not completed output cannot be executed because there is no I/F for Read, Modify, or Delete.
- Job owner can delete user document data and user job data created by copy operation by clicking the Stop button. However, even in Job owner, Read and Modify of user document data created by copy operation and Modify of user job data cannot be executed because I/F is not present.
- Even with Job owner, Read, Modify, Delete of user document data created by scanning operation, Modify, and Delete of user job data cannot be executed because I/F is not present.
- Transmission history of scan data by scan operation, output history by copy operation, non-output history of the job whose output was canceled, and output reservation of the job whose output was not completed can be viewed by anyone, including unauthenticated users.

FIA_ATD.1

The TOE defines the task attributes (User ID, Admin ID) and roles (U.NORMAL, U.ADMIN) of the tasks on behalf of the user as attributes. Task attribute and role allocation timing are as follows.

- General User: When an administrator registers a user from the operation panel, U.NORMAL is assigned a unique User ID as a user attribute and a fixed role
- Administrator: Administrator has only one Admin ID and cannot be added or deleted. U.ADMIN is assigned as a

fixed role

7.3. Storage encryption function

The storage device encryption function is enabled by the encryption library embedded in the main unit control firmware after TOE startup, and the encrypted area of each device cannot be accessed when it is disabled. Data is encrypted before writing to the device, and data is decrypted after reading from the device. This process is performed on all encrypted target data to be written to/read from each device. The material protection function of the encryption key used for encryption is described in detail below.

FCS_COP.1(d), FCS_KYC_EXT.1, FCS_COP.1(f), FCS_CKM.1(b), FPT_SKP_EXT.1, FPT_KYP_EXT.1

TOE implements cryptographic algorithms in accordance with the following standards. When executing the random bit generation process using CTR_DRBG, a bit string of 1024 bits is generated from the software entropy source, and the random number is generated by inputting the bit string into the random bit generation function of the library software (GUARD FIPS Security Toolkit) in the firmware.

Table 7-3 Cryptographic algorithm

Algorithm	Standard	SFR Reference
CTR_DRBG	NIST SP 800-90A	FCS_RBG_EXT.1
AES-CBC 256bits	ISO/IEC 10116	FCS_COP.1(d)
		FCS_COP.1(f)

TOE generates the encryption keys described in Table 7-4 to achieve storage encryption.

Table 7-4 Encryption Key for Storage Encryption

Key type	Overview
DEK (256bit)	Used for data encryption on storage devices. Generated by executing random bit
	generation in accordance with CTR_DRBG (AES-256) in the TOE manufacturing
	process.
KEK (256bit)	Used for encryption when storing DEK. Generated by performing random number
	generation according to CTR_DRBG (AES-256) in the manufacturing process of TOE.

When using TOE, the administrator will be guided to always regenerate the KEK by executing the "Cryptographic Key Change Function". When the administrator executes this function, the following process will be executed.

- (1) Read the KEK saved in the QSPI Flash and save it in RAM.
- (2) Reads the encrypted DEK from the QSPI Flash, decrypts it using the above key, and expands it in RAM.
- (3) Perform random number generation according to CTR_DRBG (AES-256) to generate a new 256-bit KEK and encrypt the DEK.
- (4) Save the KEK and the encrypted DEK in the QSPI Flash.

The encryption key generated by the above-mentioned means is used in the initialization process at TOE startup as follows.

(1) When the TOE's sub power supply is turned on, the bootloader starts and reads and executes each firmware from

the SSD's firmware storage area.

- (2) The TOE firmware reads the KEK key from the QSPI Flash and stores it in RAM.
- (3) Read the encrypted DEK from the QSPI Flash, decrypt it with KEK, and expand it to RAM.
- (4) The TOE firmware decrypts the setup information stored in SSD and NVRAM using the decrypted DEK, initializes all functions including the TOE security functions, and displays the basic screen on the operation panel after completion to make the TOE functions available to users.

As shown above

- The KEK key is stored in the QSPI Flash on the TOE board, but not in a medium that corresponds to a field-replaceable nonvolatile storage device. There is no corresponding key material.
- The DEK key is stored in encrypted form in the QSPI Flash on the TOE board, but is not stored on a medium that corresponds to a field-replaceable nonvolatile storage device. There is no corresponding key material.
- Decrypted DEK keys are stored in RAM only. It is not stored on a medium that corresponds to a field-replaceable nonvolatile storage device.
- There is no interface for external access to KEK/DEK keys.

Thus, the encryption key is considered to be protected.

FDP_DSK_EXT.1

TOE encrypts data using the encryption key described in Table 7-4.

In TOE, the device capable of holding encrypted user document data and confidential TSF data is an SSD/HDD that is a field-replaceable nonvolatile storage device and an NVRAM/QSPI Flash that is not a field-replaceable nonvolatile storage device (TSF data on RAM is erased with sub power off). Only the devices listed here are not subject to encryption because they do not handle TSF information or do not have the ability to hold TSF data when the sub power is OFF. Table 7-5 and Table 7-6 show the data to be encrypted for each device.

Table 7-5 Data to be encrypted for each device (field-replaceable nonvolatile storage device)

Storage	Contents and areas	Encryption support	Encryption	Algorithm	Encryption
		method	key		conditions
SSD	SSD system area (partition table,	No encryption	-	-	-
	etc.)	target			
	Storage of firmware	No encryption	-	-	-
		target			
	TOE Setting Information Storage	Encrypted file	DEK	AES(CBC)	Every minute
	Area (Set value saved by	system			
	administrator)				
	SWAP area (disabled)	Not used	-	-	-
	Controller area (TOE network	Encrypted file	DEK	AES(CBC)	Every minute
	setting, destination server address,	system			
	password)				
	Control area (authentication data)	Encrypted file	DEK	AES(CBC)	Every minute
		system			
	Audit log information	Encrypted file	DEK	AES(CBC)	Every minute
		system			
HDD	Job storage area (job management	Proprietary	DEK	AES(CBC)	Every minute
(RAID 0)	data/job blog)	implementation			
	Job storage area (image data,	Proprietary	DEK	AES(CBC)	Every minute

	thumbnails)	implementation			
--	-------------	----------------	--	--	--

Table 7-6 Data to be encrypted for each device (other than field-replaceable nonvolatile storage device)

Device	Contents and areas	Encryption support	Encryption	Algorithm	Encryption
		method	key		conditions
NVRAM	TOE setting information storage	Encrypt and save	DEK	AES(CBC)	Every minute
	area (password information	password			
	excluding user authentication,	information			
	scan function destination/audit log	(Plaintext if the area			
	destination setting)	does not fall under			
		the above)			
QSPI Flash	DEK	Encrypted and	KEK	AES(CBC)	Every minute
		saved			
	KEK	As plaintext	-	-	-

The items described in Table 7-5 and Table 7-6 are described.

- The encrypted file system is a file system software that manages the read/write of all files of the partition (area) described as "encrypted file system" in the encryption support method column and performs encryption and decryption processing without fail. There is no interface that can avoid encryption and decryption processing. Encryption by the encrypted file system is enabled in the TOE manufacturing process at Konica Minolta's plant (DEK keys are generated and used in the encrypted file system). Therefore, the administrator does not need to activate the encryption function (there is no way to disable it).
- The "job storage area (job management data/job blog)" of the HDD is encrypted and decrypted using the interface responsible for job management data input/output. Since the job management data performs all the read/write operations using the above interface, and the encryption and decryption processes are performed without fail, there is no interface that can avoid encryption and decryption processes. Encryption processing by the job management data I/O interface is enabled in the TOE manufacturing process at Konica Minolta's factories (DEK keys are generated and used in the job management data I/O interface). Therefore, the administrator does not need to activate the encryption function (there is no way to disable it).
- The "job storage area (image data/thumbnail)" of the HDD is encrypted and decrypted using the interface responsible for image data input/output. Since the image data is read/Write by the above-mentioned interface and encryption/decryption processing is always performed, there is no interface that can avoid encryption/decryption processing. Encryption processing using the image data I/O interface is enabled in the TOE manufacturing process at Konica Minolta's plant (DEK keys are generated and used in the job management data I/O interface). Therefore, the administrator does not need to activate the encryption function (there is no way to disable it).
- The "storage area of the firmware" of the SSD is the area where encryption is not performed. The corresponding area is read/Write by the OS standard file system, but the interface for direct file access to the user is not provided.

FCS_RBG_EXT.1

TOE implements a CTR DRBG (AES-256) conforming to NIST SP 800-90A and an RBG consisting of a single software noise source. The above CTR DRBG uses the Derivation Function and Reseed, but the Prediction Resistance function does not work. The software noise source implements a condition branch code or the like that affects the internal state of the CPU and a clock counter value acquisition process in the loop process. The variation of the loop processing execution time is acquired through the clock counter to obtain the raw data. Conditioning is performed to agitate and compress the entropy included in the raw data into the entire bit using shift operations and XOR, and after increasing the entropy rate of the entire bit, it is output as an entropy value.

TOE uses this RBG to generate a random number and uses it to generate the encryption key KEK and DEK (key

length: 256 bits). When the TOE generates a random number, if the CTR DRBG requires a seed material (Entropy Input and Nonce), start the software to be used as the noise source and obtain and use the required size entropy value. This entropy value satisfies the minimum amount of entropy required for Instantiate and Reseed (in the case of TOE, 256 bits equal to the security strength) shown in 10.2.1 of NIST SP800-90A and contains sufficient entropy.

FCS_CKM.4, FCS_CKM_EXT.4

In TOE, the cryptographic key KEK used for the storage encryption function is stored in the QSPI Flash, which cannot be exchanged locally, and used to protect each data including setting information related to the basic control of TOE regardless of the security enhancement settings. Table 7-7 shows KEK and DEK key storage locations and the timing of their destruction.

The administrator is advised to perform the all data overwrite and delete function when the TOE is discarded with guidance.

			tha destruction of hejs	
Key		Storage	Timing of destruction	Method of destruction
		location		
KEK	Key (plaintext)	QSPI Flash	Time of TOE destruction	Deleted by 0x00 once.
	Key (plaintext)	RAM	When the key is not required	Deleted from RAM due to
			(when the TOE sub power is	TOE sub power off
			turned off)	
DEK	Key (encrypted state)	QSPI Flash	Time of TOE destruction	Deleted by 0x00 once.
		RAM	When the key is not required	Deleted from RAM due to
	Key (plaintext)		(when the TOE sub power is	TOE sub power off
			turned off)	

Table 7-7 Storage and destruction of keys

7.4. Trusted communications function

FPT_SKP_EXT.1

All pre-shared keys, symmetric keys, and private keys used in the TOE's trusted communications function are stored in the controller area of the RAM and SSD. The SSD controller area is protected by an encrypted file system (see TSS for storage encryption function for details). In addition, there is no interface for accessing cryptographic keys stored in RAM and SSD.

Thus, the encryption key is considered to be protected.

FCS_CKM.1(a)

TOE generates an RSA asymmetric key with a key length of 2048 bits in the method described in the rsakpg1-crt method described in Section 6.3.1.3 of NIST SP800-56B, Revision 2 in the generation of IPsec certificates used for key establishment of IPsec communication by PKI setting of Web Connection. Also, in the key establishment for IPsec communication (see FTP_ITC.1), an asymmetric key is generated by Diffie-Hellman Group 14 as described in the Using the Approved Safe-Prime Groups described in Section 5.6.1.1.1 of NIST SP800-56A, Revision 3.

FCS CKM.1(b)

The TOE generates a random number using the RBG described in FCS_RBG_EXT.1 and generates a 128-bit or 256-bit symmetric encryption key at the start of IPsec communication (see FTP_ITC.1) or at the key establishment after the SA lifetime. TOE invokes the above RBG by calling the DRBG function (CTR DRBG (AES-256)) and generates a random number.

FCS_RBG_EXT.1

TOE implements a CTR DRBG (AES-256) conforming to NIST SP 800-90A and an RBG consisting of a single software noise source. The above CTR DRBG uses the Derivation Function and Reseed,, but the Prediction Resistance function does not work. The software noise source implements a condition branch code or the like that affects the internal state of the CPU and a clock counter value acquisition process in the loop process. The variation of the loop processing execution time is acquired through the clock counter to obtain the raw data. Conditioning is performed to agitate and compress the entropy included in the raw data into the entire bit using shift operations and XOR, and after increasing the entropy rate of the entire bit, it is output as an entropy value.

If the CTR DRBG requires a seed material (Entropy Input and Nonce) when the TOE generates a random number, start the software to be used as the noise source and obtain and use the required size entropy value. This entropy value satisfies the minimum amount of entropy required for Instantiate and Reseed (in the case of TOE, 256 bits equal to the security strength) shown in 10.2.1 of NIST SP800-90A and contains sufficient entropy.

FCS_COP.1(a)

TOE uses an AES-CBC with a key length of 128 bits and 256 bits conforming to FIPS PUB 197 and NIST SP 800-38A as an ESP cryptographic algorithm for IPsec communication. The IKEv1 cryptographic algorithm uses an AES-CBC with a key length of 128 bits and 256 bits that conform to FIPS PUB 197 and NIST SP 800-38A.

FTP_TRP.1(a)

TOE performs encrypted communication in communication with other reliable IT devices. The following functions are subject to encryption communication.

Table 7-8 Reliable path (FTP_TRP.1(a)) available to the administrator

Recipient of communication	Contents and functions of the communication to be encrypted	Protocol
Client PC	Use of Web Connection by browser	IPsec

FTP_ITC.1

TOE performs encrypted communication with IT devices. The encrypted communication provided by TOE is as follows. (When security enhancement setting is enabled)

Table 7-9 Encrypted communication provided by TOE

Recipient of communication	Protocol	Cryptographic algorithms	Associated interface
File server (FTP)	IPsec	AES(128bits, 256bits)	Execute scan function from the operation panel
File server (WebDAV)	IPsec	AES(128bits, 256bits)	Execute scan function from the operation panel
File server (SMB)	IPsec	AES(128bits, 256bits)	Execute scan function from the operation panel
Audit log server (syslog)	IPsec	AES(128bits, 256bits)	See Table 7-13

FCS_IPSEC_EXT.1, FCS_COP.1(g), FCS_COP.1(b), FCS_COP.1(c)

In the IPsec protocol used by TOE, the following settings are available and no other settings are available. Multiple items are items that can be selected by the administrator. Only the administrator can set or change this item.

- IPsec Encapsulation Settings: Transport Mode
- Security Protocol: ESP
 - ESP cryptographic algorithm: AES_CBC-128, AES_CBC-256
 - ESP authentication algorithm: HMAC-SHA-1, HMAC-SHA-256, HMAC-SHA-384, and HMAC-SHA-512

**By the above selection, message digest length is 160 bits and 160 bits HMAC-SHA-1, message digest length is 256 bits and 256 bits HMAC-SHA-256, message digest length is 384 bits and 384 bits HMAC-SHA-384, and message digest length is 512 bits and 512 bits of HMAC-SHA-512, and message authentication code (HMAC) is used to communicate using keyed hashing.

**The hash algorithm uses SHA-1, SHA-256, SHA-384, and SHA-512 (conforming to ISO/IEC 10118-3:2004) according to FCS_COP.1(c).

ESP supports extended sequence number (ESN).

Key Exchange Method: IKEv1

<Setting with IKEv1>

- IKEv1 cryptographic algorithm: AES_CBC-128, AES_CBC-256
- IKEv1 authentication algorithm: SHA-1, SHA-256, SHA-348, SHA-512 compliant with ISO/IEC 10118-3:2004
- Negotiation mode: Main Mode
- Phase 1 (main mode) key valid time: 600 to 86,400 seconds
- Phase 2 (Quick mode) Key validity time: 600 to 28,800 seconds
- Diffie-Hellman Group: Group 14
- Peer authentication method: digital signature (according to RSA digital signature algorithm (rDSA) 2048 bits, FIPS
 PUB 186-4, "Digital Signature Standard"), hash algorithm: SHA-256 (according to ISO/IEC 10118-3:2004), preshared key

The TOE implements the IPsec Security Policy Database (SPD) and the following settings can be made by the administrator.

■ IPsec Policy: Allows administrator to specify the conditions of IP packets and select the action to be taken (protect, pass, or discard) for IP packets that meet each condition. IPsec policy can be set up to 10 groups (IP policy group 1-10), and is applied to both sending and receiving packets. When multiple IPsec policies are set for one communication partner, regardless of the registration order of IPsec policy groups 1-10, the operation is applied in the following priority order.

Priority: High protection > Discard > Passage priority: Low

- Default Action: Select from the following options what to do if there are no settings that match IPsec policy. (Guidance is given to the administrator to choose to destroy this setting.)
 - Discard: Discard IP packets that do not match the IPsec policy setting
 - Passing: Passing IP packets that do not match the IPsec policy setting

FIA_PSK_EXT.1

The TOE uses the following text-based pre-shared key as the pre-shared key for IPsec. The text-based prior shared key is converted into a bit string using the hash algorithm described below.

- Text-based pre-shared key
 - Length: 22 characters
 - Available Characters: strings of ASCII characters (combining uppercase and lowercase alphabetic characters, numeric characters, and special characters ("!", "@", "#", "\$", "%", "%", "&", "*", "(", ")")")), or HEX Values
 - Conditioning Methods: SHA-1, SHA-256, SHA-384, and SHA-512

FCS_CKM.4, FCS_CKM_EXT.4

In TOE, the encryption keys used for the trusted communications function and their key materials are stored in the controller area of the SSD or in the RAM, and are used for key exchange, authentication, or encryption of communications at the time of establishing the secure communication. Table 7-10 shows the storage destination of keys and keys used for IPsec communication and the method of destruction. The pre-shared key set by the administrator and

the private key of the IPsec certificate are stored on the SSD, and the timing when it becomes unnecessary is limited to when the TOE is discarded. Guidance indicates that all data overwrite and delete function should be performed by the administrator when the TOE is discarded. In the all data overwrite and delete function, the encryption key storage area are overwritten once with a fixed value (0). Session keys (temporary encryption keys) used in IPSec etc. are stored in RAM. These items are deleted because they are no longer needed when the TOE sub power is turned off.

Table 7-10 Destination and Destination of Key

Key	Storage	Timing of destruction	Method of destruction
	destination		
IPsec certificate key pair	SSD	When the TOE is destroyed.	Deleted by 0x00
IPsec pre-shared key	SSD	When the TOE is destroyed.	Deleted by 0x00
IPsec cookie/nonce	RAM	When a key is not required	Deleted from RAM due to
		(when the TOE sub-power	TOE sub-power shutdown
		supply is turned off)	
Shared secret key for IKE	RAM	When a key is not required	Deleted from RAM due to
(generated in IKEv1 Phase 1)		(when the TOE sub-power	TOE sub-power shutdown
		supply is turned off)	
Shared secret key for IPsec	RAM	When a key is not required	Deleted from RAM due to
(Generated in IKEv1 Phase 2)		(when the TOE sub-power	TOE sub-power shutdown
		supply is turned off)	
IPsec Diffie-Hellman common key	RAM	When a key is not required	Deleted from RAM due to
		(when the TOE sub-power	TOE sub-power shutdown
		supply is turned off)	

7.5. Security management function

FMT_MOF.1, FMT_SMF.1, FIA_UID.1, FMT_SMR.1, FMT_MSA.1, FMT_MSA.3, FMT_MTD.1

TOE provides users with the following management functions. Each management function is operable only from the interface described. When switching to the screen where the following management functions are executed on the operation panel, identification and authentication to TOE is requested, and the management function cannot be used without authentication. Upon successful identification and authentication, the user is associated with a role (U.ADMIN, U.NORMAL) and allowed to use the functions provided for each role. In addition, the associated role is retained until logout. TOE assigns the User ID of the user who created the user document data and user job data as the Job owner in the access control of Table 6-2 and Table 6-3. TOE does not have the function to overwrite the assigned User ID.

Table 7-11 Administrative functions provided to U.ADMIN

Management function	Description	Permitted	Operable interface
		operations	
Security enhancement	Enable/disable security enhancement settings.	Change	Operation panel
setting function			
Audit log destination	Set audit log transmission (network setting such as IP	Change	Operation panel
setting function	address of destination server).		
User management	U.ADMIN can register, modify, or delete users with a	To modify,	Operation panel
	User ID (including the function to set the login	delete, and	
	password for U.NORMAL by U.ADMIN). The user	create	

Management function	Description	Permitted operations	Operable interface
	data access control described in Table 6-2 and Table 6-		
	3 is used for user registration to set the appropriate		
	initial value for the attribute.		
U.ADMIN login	U.ADMIN changes the administrator password	Change	Operation panel
password change			
function			
Function to change the	Set the date and time information.	Change	Operation panel
date and time information			
Password rule	Set and change the Password rule (the minimum	Change	Operation panel
modification function	number of characters for password setting).		
Registering and	Set and change network settings (e.g., IP address of	Change	Operation panel
modifying network	TOE, IP address of DNS server, port number, NetBIOS		
settings	name, IPsec setting, etc.).		
Change the encryption	Change the encryption key (KEK) used by the Storage	Change	Operation panel
key	Encryption function.		
Firmware update function	Execute firmware update of TOE.	Execution	Operation panel
All data overwrite and	Overwrite the encryption key storage area once with a	Execution	Operation panel
delete function	fixed value (0).		
Service login permission	Allow/disable service mode	Change	Operation panel
setting function			

Table 7-12 Administrative functions provided to U.NORMAL

Management function	Description	Permitted	Operable interface
		operations	
Function to set the login	U.NORMAL sets its own login password.	Change	Operation panel
password of			
U.NORMAL			

7.6. Audit function

TOE generates and records an audit log for the event being audited and sends it to the log server.

FAU_GEN.1, FAU_GEN.2

The TOE defines the following events as the event to be audited and records the event occurrence time (month, day, hour, second), event type, subject identification information, and event results.

Table 7-13 List of Audited Events

Event to be audited	ID (Subject Identification Information *1)	Results	Associated interface
Executing administrator authentication	Admin ID	OK/NG	FIA_UAU.1,
Executing administrator authentication	Aumin 1D	OK/NG	See FIA_UID.1
Changing/registering administrator password	Admin ID	OK	See Table 7-11
E	User ID/unregistered ID	OK/NC	FIA_UAU.1,
Executing user authentication		OK/NG	See FIA_UID.1

Event to be audited	ID (Subject Identification Information *1)	Results	Associated interface
Creation of users by administrators	Admin ID	OK	See Table 7-11
Changing/registering user passwords by administrator	Admin ID	OK	See Table 7-11
Deleting a user by administrator	Admin ID	OK	See Table 7-11
Changing user attributes by administrator	Admin ID	OK	See Table 7-11
Changing user attributes by user (e.g. changing user password)	User ID	OK	See Table 7-12
Changing security enhancement settings	Admin ID	OK/NG	See Table 7-11
Changing Password rule settings	Admin ID	OK	See Table 7-11
Changing network settings	Admin ID	OK	See Table 7-11
Changing service login permission settings.	Admin ID	OK	See Table 7-11
Changing the destination settings for the audit log	Admin ID	OK	See Table 7-11
Changing the encryption key	Admin ID	OK	See Table 7-11
Executing the firmware update function (ISW)	Admin ID	OK/NG	See Table 7-11
Setting Date and Time	Admin ID	OK	See Table 7-11
Starting the Audit Function	Unregistered ID	OK	Secondary power supply
Termination of the audit function	Unregistered ID	OK	Secondary power supply
Deleting stored jobs	User ID / Admin ID	OK	See FDP_ACC.1 and FDP_ACF.1
Printing a copy job	User ID	OK/NG	See FDP_ACC.1 and FDP_ACF.1
Saving a copy job	User ID	OK/NG	See FDP_ACC.1 and FDP_ACF.1
Executing a Scan Job	User ID	OK/NG	See FDP_ACC.1 and FDP_ACF.1
Printing stored jobs	User ID	OK/NG	See FDP_ACC.1 and FDP_ACF.1
Modify/Restore (Move/Replicate) Save Job	User ID	OK/NG	See FDP_ACC.1 and FDP_ACF.1
Reading a Save Job	User ID	OK/NG	See FDP_ACC.1 and FDP_ACF.1
Failure to establish an IPsec session	Unregistered ID	ErrNo(*2)	See FTP_ITC.1

^(*1) The fixed value of unregistered ID as subject identification information is recorded for the subject event that occurred before identification and authentication.

FAU_STG_EXT.1

Recorded audit log information is retained in the TOE and then log files are transmitted according to the external audit server (syslog) set by the administrator. See Table 7-14 for the log transmission timing.

Table 7-14 Audit Log Information Specifications

Handling of audit log information	Overview
Storage area of log information	SSD area encrypted with storage encryption function

^(*2) Records error information indicating the cause of the IPsec session failure

Log information transmission timing	When the event to be audited occurs (immediately)
Log information to be sent	Log information about the event that occurred
Processing in case of transmission failure	When log information cannot be sent to the log server due to network failure, etc., it is temporarily saved in SSD (*1). Up to 10,000 cases. The subsequent information is discarded when the log information reaches 10,000. The temporarily saved information is transmitted when communicating with the server, and the information on the SSD is deleted.

(*1) It is temporarily stored in the log storage area on the SSD shown in Table 7-5. The stored information is protected from unauthorized access by encrypting it in the file system. For details, refer to TSS of FDP_DSK_EXT.1. In addition, the TOE does not provide a user interface for accessing the storage area of log information, so there is no means for reading out log information.

FPT_STM.1

TOE has a clock function and provides only the administrator with the function to change the time of TOE. Time information to be recorded in the audit log is provided by the clock function.

7.7. Software update verification function

FPT_TUD_EXT.1

TOE only grants administrators the following functions.

- Firmware version check function
- Firmware update function

The administrator can verify the firmware version in the Configure After Identification screen or in the web browser after authentication from the Web Connection.

The administrator can execute the firmware update function on the administrator setting screen after authentication. When executing firmware update, TOE verifies firmware files using the digital signature of Konica Minolta included in the firmware file as a program check after data transfer. The FW is rewritten only when it is determined that there is no problem as a result of the verification. If the digital signature verification fails (at this time, the hash value of the firmware is calculated and the hash value is stored in the encrypted file system of the SSD. This hash value data is used for the self-testing function described below), the TOE displays a warning on the operation panel and stops the update process.

FCS_COP.1(b), FCS_COP.1(c)

TOE verifies firmware files using digital signature verification as follows.

- 1. Firmware files include digital signature data and firmware data. Digital signature data conform to RSA digital signature algorithm (rDSA) 2048 bit, FIPS PUB 186-4, "Digital Signature Standard".
- 2. Decrypts the digital signature data with the public key of TOE.
- 3. The data decrypted above is compared with the firmware data calculated by SHA-256 in accordance with ISO/IEC 10118-3:2004. The firmware data is judged to be normal if it matches.

7.8. Self-testing function

FPT_TST_EXT.1

When TOE is sub powered on, firstly, firmware self-test is performed in the order of main control firmware and network control firmware, and then FW is read. The hash value of the main control firmware and the network control firmware, which control security functions, is calculated, and the existence of falsification is detected by checking the

match with the hash value data recorded on the SSD during the firmware verification, and the integrity of the TSF execution code is verified. Since the encryption library used in TOE at this time is also subject to hash value verification, integrity is also verified. If the verification fails, the TOE displays a warning (SC code) on the operation panel and stops the operation and moves to the state where the operation is not accepted. Firmware other than the above is excluded from the firmware verification function because they do not have access to TSF data and security function execution capability and do not have access to TSF data.

If the verification fails, the TOE displays a warning (SC code) on the operation panel and stops the operation and moves to the state where the operation is not accepted.

This is sufficient to demonstrate that the TSF is operating correctly because the above process can confirm the integrity of the firmware that determines the behavior of the TSF.