Xerox VersaLink C605X / C505X with Disk Overwrite Security Target

Version 1.10

This document is a translation of the evaluated and certified security target written in Japanese.

- Table of Contents -

1. ST INTRODUCTION	1
1.1. ST Reference	1
1.2. TOE Reference	1
1.3. TOE Overview	2
1.3.1. TOE Type	2
1.3.2. Usage and Major Security Features of TOE	2
1.3.3. Required Non-TOE Hardware and Software	3
1.4. TOE Description	5
1.4.1. Users Assumptions	5
1.4.2. Logical Boundary of the TOE	6
1.4.3. Physical Boundary of the TOE	9
2. CONFORMANCE CLAIM	11
2.1. CC Conformance Claim	11
2.2. PP claim, Package Claim	11
2.2.1. PP Claim	11
2.2.2. Package Claim	11
2.2.3. Conformance Rationale	11
3. SECURITY PROBLEM DEFINITION	12
3.1. Threats	12
3.1.1. Assets Protected by TOE	12
3.1.2. Threats	12
3.2. Organizational Security Policies	13
3.3. Assumptions	15
4. SECURITY OBJECTIVES	16
5. EXTENDED COMPONENTS DEFINITION	17
5.1. Extended Functional Requirements Definition	17
5.1.1. Class FAU: Security Audit	
5.1.2. Class FCS: Cryptographic Support	
5.1.3. Class FDP: User Data Protection	
5.1.4. Class FIA: Identification and Authentication	
5.1.5. Class FPT: Protection of the TSF	27

6. SECURITY REQUIREMENTS	31
6.1. Notation	31
6.2. Security Functional Requirements	31
6.2.1. Class FAU: Security Audit	31
6.2.2. Class FCS: Cryptographic Support	34
6.2.3. Class FDP: User Data Protection	43
6.2.4. Class FIA: Identification and Authentication	48
6.2.5. Class FMT: Security Management	50
6.2.6. Class FPT: Protection of the TSF	54
6.2.7. Class FTA: TOE Access	55
6.2.8. Class FTP: Trusted Paths/Channels	56
6.3. Security Assurance Requirements	59
6.4. Security Requirement Rationale	60
6.4.1. Dependencies of Security Functional Requirements	60
6.4.2. Security Assurance Requirements Rationale	65
7. TOE SUMMARY SPECIFICATION	66
7.1. Security Functions	66
7.1.1. Identification and Authentication	68
7.1.2. Security Audit	71
7.1.3. Access Control	75
7.1.4. Security management	76
7.1.5. Trusted Operation	79
7.1.6. Data Encryption	80
7.1.7. Trusted Communications	87
7.1.8. PSTN Fax-Network Separation	89
7.1.9. Overwrite Hard Disk	89
8. ACRONYMS AND TERMINOLOGY	91
8.1. Acronyms	91
8.1. Acronyms 8.2. Terminology	

- List of Figures and Tables -

Figure 1 Operational Environment Assumed by TOE	2
Figure 2 TOE Logical Boundary	
	_
Table 1 User Roles	
Table 2 Physical Components Constituting the TOE (MFD Main Unit)	
Table 3 Physical Components Constituting the TOE(The guidance for C605)	
Table 4 Physical Components Constituting the TOE(The guidance for C505)	10
Table 5 Assets for User Data	12
Table 6 Assets for TSF Data	12
Table 7 Threats	12
Table 8 Organizational Security Policies	13
Table 9 Assumptions	15
Table 10 Security Objectives for the TOE Environment	16
Table 11 Auditable Events	32
Table 12 D.USER.DOC Access Control SFP	44
Table 13 D.USER.JOB Access Control SFP	45
Table 14 List of Security Functions	51
Table 15 Security Attributes and Authorized Roles	51
Table 16 Management of TSF Data	52
Table 17 Security Management Functions	53
Table 18 Security Assurance Requirements	59
Table 19 Dependencies of Functional Security Requirements	60
Table 20 Security Functional Requirements and the Corresponding TOE Security	
Functions	66
Table 21 Details of Security Audit Log	71
Table 22 Security management functions and their operationable Uls	
Table 23 Methods to destroy keys and key material stored in plaintext	

1.ST INTRODUCTION

This chapter describes Security Target (ST) Reference, TOE Reference, TOE Overview, and TOE Description.

1.1.ST Reference

This section provides information needed to identify this ST.

ST Title:	Xerox VersaLink C605X / C505X with Disk Overwrite Security Target
ST Version:	V 1.10
Publication Date:	January 19, 2023
Author:	FUJIFILM Business Innovation Corp.

1.2.TOE Reference

This section provides information needed to identify the TOE.

TOE Identification:	Xerox VersaLink C605X / C505X with Disk Overwrite
Version:	Controller ROM Ver. 1.90.3

The TOE is one of the following products. This TOE is accompanied by English language guidance.

Product	Version
Xerox VersaLink C605X with Disk Overwrite	Controller ROM Ver. 1.90.3
Xerox VersaLink C505X with Disk Overwrite	

1.3.TOE Overview

1.3.1. TOE Type

The TOE is an MFD that is connected to a wired Local Area Network (LAN) and supports the copy, scan, print, and fax functions.

1.3.2. Usage and Major Security Features of TOE

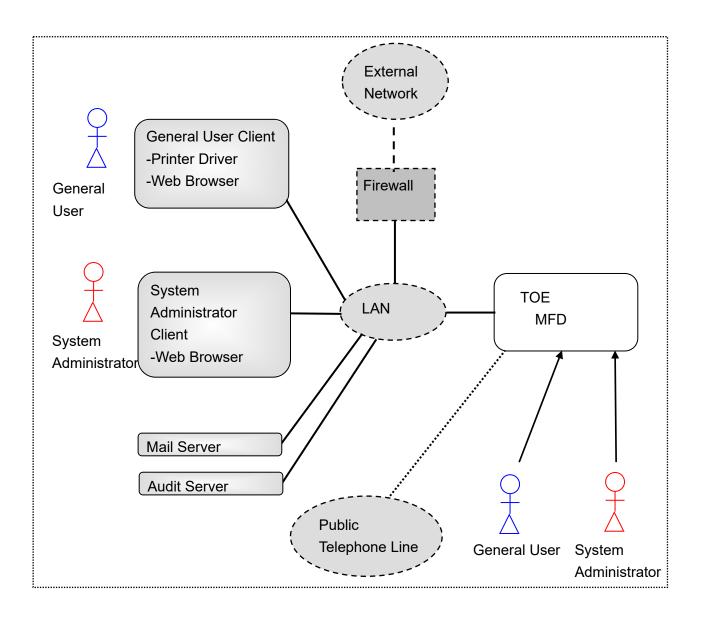


Figure 1 Operational Environment Assumed by TOE

The MFD is used in an environment that is connected to a wired Local Area Network (LAN) isolated from the external network by the firewall.

The MFD can connect to the public telephone line to send and receive fax data.

Users use each basic function of the MFD from the control panel of the MFD or web browser or printer driver of the general user and system administrator clients.

The MFD has the functions to copy, scan, print, fax (send and receive) the documents handled by users.

To prevent alteration and leakage of these documents, the MFD has the functions to identify and authenticate users, control access to documents and functions based on user roles, encrypt the setting data and document data stored in MFD storage, protect the communication data on the LAN, manage security settings (available only to system administrators), store the usage history of the MFD in the MFD internally and monitor the usage history from an external audit server at the same time (security audit function), verify the integrity of the TSF executable code and TSF data, verify the authenticity of the TSF executable code is updated, and separate the fax line and the LAN, and overwrite residual image data stored in the storage.

Overwrite Hard Disk (Disk Overwrite) provides the function to overwrite residual image data. In the case a model requires HDD as an option, it is necessary to purchase HDD Image Overwrite option and enable the Overwrite Hard Disk function.

The products that are included in the TOE support local authentication and remote authentication when the remote authentication option is installed. However, only local authentication is used in the settings of the TOE.

Note:

• The interfaces for users to connect personal storage devices (portable flash memory devices, etc.) to the MFD are disabled.

1.3.3. Required Non-TOE Hardware and Software

In the operational environment shown in Figure 1, the TOE is an MFD, and there are the following non-TOE hardware and software.

(1) General user client

The hardware is a general-purpose computer.

When the computer is used as a printer client, the user needs to install a printer driver on the computer so that a request to print document data can be sent to the MFD.

In order to use the web server function of the MFD, the user needs to use a web browser installed on the computer.

(2) System administrator client

The hardware is a general-purpose computer.

A web browser is necessary for a system administrator to refer to and change the TOE settings and update the TOE firmware.

(3) Mail server

A mail server is necessary for the MFD to send scanned documents via email. The hardware/OS of the server is a general-purpose computer/server, and an email service that supports the SMTP protocol protected by TLS needs to be installed.

(4) Audit server

An audit server is necessary to collect audit events occurred on the MFD. The hardware/OS is a general-purpose computer/server, and the MFD sends audit logs to the audit server using HTTPS on the request of the audit server.

In the TOE evaluation, the following shall be used as the hardware and software listed above.

The OS and web browser for (1) general user client and (2) system administrator client shall be Windows 10 and Microsoft Edge respectively.

- (3) mail server shall be Postfix version 2.10.1 running on Cent OS 7.6.
- (4) audit server shall run on Windows 10, and the execution environment to retrieve logs shall be PowerShell version 5.1. The system administrator needs to create a PowerShell script for log retrieval in accordance with the guidance and install it on the server.

The printer driver used in (1) general user client shall be either of the following printer drivers, which Xerox Corporation offers for the target MFD models.

"PCL6 5.887.3.0"

1.4.TOE Description

This section describes user roles and the logical and physical boundaries of the TOE.

1.4.1. Users Assumptions

Table 1 specifies the TOE user roles assumed in this ST.

Table 1 User Roles

Name	User data type	Definition
U.NORMAL	General user	An identified and authorized
		User who is not granted the
		administrative role.
U.ADMIN	System administrator	An identified and authorized
		User who is granted the
		administrative role.
		(In the TOE, the Key
		Operator and SAs are
		U.ADMIN. They are
		collectively referred to as
		U.ADMIN in this ST.)

1.4.2. Logical Boundary of the TOE

Figure 2 shows the logical architecture of the TOE.

Among the functions within the logical boundary, the ones without underlines are basic functions and the ones with underlines are security functions.

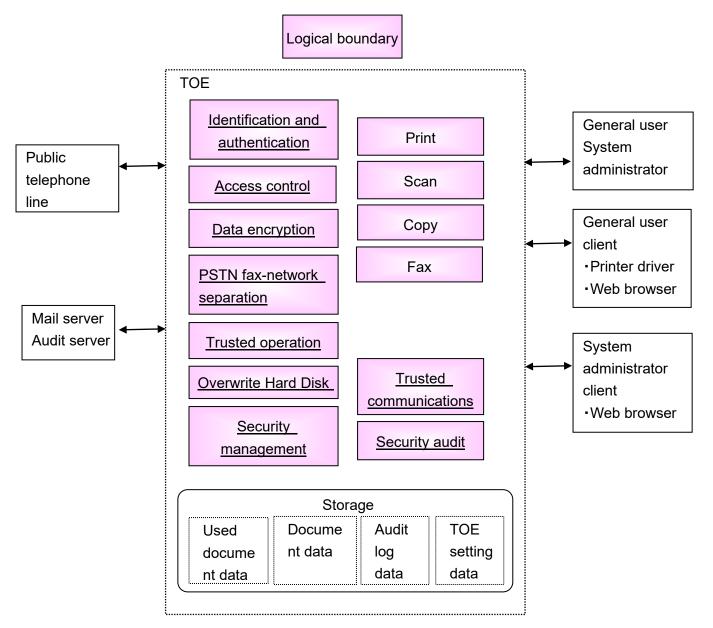


Figure 2 TOE Logical Boundary

1.4.2.1. Basic Functions

(1) Print: The MFD receives a digital document sent from the printer driver of the general user client. The received document is converted into a hard copy in accordance with the request from the control panel.

- (2) Scan: The MFD scans the document on the scanner in accordance with the request from the control panel and converts the document into a digital document. The TOE has the function to send digital documents converted from paper documents by the scan function to the mail server.
- (3) Copy: The MFD copies the document on the scanner in accordance with the request from the control panel.
- (4) PSTN fax send: The MFD scans the document on the scanner in accordance with the request from the control panel and sends the document data to the PSTN fax destination through PSTN using the standard PSTN fax protocol.
- (5) PSTN fax receive: The MFD receives fax document data sent from the machine on the other end of line through PSTN and stores the data into the Secure Fax Receive folder. The adminitorator can operate the stored data in the folder from the control panel with the following insturctions:

Print: The administorator can request to print the stored received fax document in the folder from the control panel.

Delete: The administorator can request to delete the stored fax document in the folder from the control panel.

1.4.2.2. Security Functions

The TOE provides the following security functions to support the basic functions described in 1.4.2.1.

(1) Identification and Authentication

Identifying/authenticating users and granting roles to the users ensure that functions of the MFD are accessible only to users who have been granted roles by a system administrator. The user identification and authentication function are also used as the basis for access control and administrative roles and helps associate specific users with security-relevant events and records of MFD use. The MFD carries out the identification and authentication of users.

TOE prompts ID and password for identification and authentication with three interfaces such as control panel, Web browser of the user client, and audit server. TOE displays hidden characters to hide the password when entering the password. When a user attempts to be authenticated and fails consecutively multiple times, another request to authenticate the user is no longer accepted. TOE has a function to specify the minimum length of the password. And it has a function to automatically clear the login session after logging in if there is no operation for a certain period of time.

When the remote authentication option is additionally installed, the products that are included in the TOE support local authentication and remote authentication.

However, only local authentication is selected in the TOE settings.

(2) Access Control

Access control ensures that documents, information related to document processing, and security-relevant data are accessible only to users who have appropriate access permissions.

(3) Data Encryption

Data encryption ensures that the data and communications data stored in the TOE cannot be accessed by an attacker through an unauthorized interface.

- Depending on the policy, data encryption is also used to protect documents and confidential system information on field-replaceable nonvolatile storage devices and to protect such data when these devices are removed from the MFD.
- The effectiveness of data encryption is assured through the use of internationally accepted cryptographic algorithms.

(4) Trusted Communications

Trusted communications protect communication data on an internal network, such as document data, job information, audit log, and TOE setting data.

The TOE supports general encrypted communication protocols (TLS/HTTPS and TLS).

(5) Security Management

The security management function ensures that only users who have been identified and authenticated as system administrators can refer to or change the settings of security functions of the TOE from the control panel or system administrator client.

(6) Security Audit

The events of when, who, and which actions all TOE users carried out (user operation, device failure, configuration change etc.) are sent to the audit server and stored as audit log when TOE receives the request for sending the log data from the audit server. The audit log is encrypted by the HTTPS protocol when being sent. The audit log is stored in the TOE internally, only authorized users as a system administrator can also download it from a web browser of a system administrator client.

(7) Trusted Operation

Firmware updates for the MFD are verified before being applied to ensure the authenticity of the software. The MFD performs self-tests to ensure that its operation is not disrupted by some detectable malfunctions.

(8) PSTN Fax-Network Separation

With regards to PSTN fax-network separation, the MFD ensures that the PSTN fax modem is not used to create a data bridge between the PSTN and the LAN.

(9) Overwrite Hard Disk

Used document data stored in the internal storage is overwritten after any of functions, such as copy, print, and scan, is completed. The MFD also provides "On Demand Overwrite" function that deletes stored documents and overwrites them by specifying the time or manually.

1.4.3. Physical Boundary of the TOE

The physical boundary of the TOE is the whole MFD. The TOE does not include options and add-ons that are not relevant to security, such as finishers. Physical components that constitute the TOE are listed in Tables 2, Table 3 and Table 4.

MFD unit is identified by the vendor name and the model name and function buttons displayed in the control panel after start-up.

Table 2 Physical Components Constituting the TOE (MFD Main Unit)

Unit	Version	Format	Delivery method
Xerox VersaLink	Controller ROM Ver.	Hardware on which	On-site
C605X with Disk	1.90.3	firmware in binary	
Overwrite		format is installed	
Xerox VersaLink	Controller ROM Ver.	Hardware on which	On-site
C505X with Disk	1.90.3	firmware in binary	
Overwrite		format is installed	

The guidances of this TOE consists of the one for C605 as shown in Table 3 and the one for C505 as show in Table 4. The guidance for C605 is delivered with Xerox Versalink C605X with Disk Overwrite, and the guidance for C505 is delivered with Xerox Versalink C505X with Disk Overwrite.

<u>Table 3 Physical Components Constituting the TOE(The guidance for C605)</u>

Form number	Format	Delivery method	Guidance name	Hash value
VERSION	PDF file	Web	Xerox VersaLink C605	647cc71343d91defd
1.6			Color Multifunction Printer	a51ed5aac8cabbd9
			User Guide	83e5e72c203f1e4e0
				387fc7312ac7a1
VERSION	PDF file	Web	Xerox VersaLink Series	584c82fa73cf1804c
2.1			Multifunction and Single	501fd59029d6a699
			Function Printers	40e3d8d69b5d0fd9
			System Administrator	34e1c704fcaef3a
			Guide	
Rev A	Paper	On-site	Xerox VersaLink	-
			C505/C605	
			Quick Use Guide	
Version 1.0	PDF file	Web	Xerox VersaLink C605 /	3342ac7454ed1202
(20221019			C505 Multifunction Printer	1bdc631787299f7e
)			Security Function	178cafb38ff1ba340
			Supplementary Guide	7253657abf3dfaf

Table 4 Physical Components Constituting the TOE(The guidance for C505)

Form	Format	Delivery	Guidance name	Hash value
number		method		
VERSION	PDF file	Web	Xerox VersaLink C505	e51f94f7c3adb9a44
1.6			Color Multifunction Printer	309aef9a2e77d6647
			User Guide	78448af66f9989b67f
				547392db971c
VERSION	PDF file	Web	Xerox VersaLink Series	584c82fa73cf1804c
2.1			Multifunction and Single	501fd59029d6a699
			Function Printers	40e3d8d69b5d0fd9
			System Administrator	34e1c704fcaef3a
			Guide	
Rev A	Paper	On-site	Xerox VersaLink	-
			C505/C605	
			Quick Use Guide	
Version 1.0	PDF file	Web	Xerox VersaLink C605 /	3342ac7454ed1202
(20221019			C505 Multifunction Printer	1bdc631787299f7e
)			Security Function	178cafb38ff1ba340
			Supplementary Guide	7253657abf3dfaf

2. CONFORMANCE CLAIM

2.1.CC Conformance Claim

This ST and TOE claim conformance to the following versions of CC:

Common Criteria for Information Technology Security Evaluation

Part 1: Introduction and general model (April 2017 Version 3.1 Revision 5)

Part 2: Security functional components (April 2017 Version 3.1 Revision 5)

Part 3: Security assurance components (April 2017 Version 3.1 Revision 5)

CC Part2 extended

CC Part3 conformant

2.2.PP claim, Package Claim

2.2.1. PP Claim

This ST claims exact conformance to the following HCD-PP.

Title: Protection Profile for Hardcopy Devices

Version: 1.0 dated September 10, 2015

Errata: Protection Profile for Hardcopy Devices – v1.0 Errata #1, June 2017

2.2.2. Package Claim

This Security Target and TOE do not claim package conformance.

2.2.3. Conformance Rationale

This ST and TOE satisfy the conditions required by the PP.

The TOE type conforms to the PP because this ST and TOE satisfy the following conditions required by the PP and claim exact conformance to the PP.

Required Uses

Printing, scanning, copying, network communications, administration

Conditionally Mandatory Uses

PSTN faxing, field-replaceable nonvolatile storage.

Optional Uses

Internal audit log storage, Image Overwrite

3. SECURITY PROBLEM DEFINITION

This chapter describes the threats, organizational security policies, and the assumptions for the use of the TOE.

3.1.Threats

3.1.1. Assets Protected by TOE

The TOE protects the following assets.

Table 5 Assets for User Data

Designation	User Data type	Definition
D.USER.DOC	User Document Data	Information contained in a User's
		Document, in electronic or hardcopy form
D.USER.JOB	User Job Data	Information related to a User's Document
		or Document Processing Job

Table 6 Assets for TSF Data

Designation	TSF Data type	Definition
D.TSF.PROT	Protected TSF Data	TSF Data for which alteration by a User
		who is neither the data owner nor in an
		Administrator role might affect the security
		of the TOE, but for which disclosure is
		acceptable
D.TSF.CONF	Confidential TSF Data	TSF Data for which either disclosure or
		alteration by a User who is neither the
		data owner nor in an Administrator role
		might affect the security of the TOE

3.1.2. Threats

Table 7 identifies the threats addressed by the TOE.

Table 7 Threats

Designation	Definition	
T.UNAUTHORIZED_A	An attacker may access (read, modify, or delete) User	
CCESS	Document Data or change (modify or delete) User Job	
	Data in the TOE through one of the TOE's interfaces.	

T.TSF_COMPROMISE	An attacker may gain Unauthorized Access to TSF Data in		
	the TOE through one of the TOE's interfaces.		
T.TSF_FAILURE	A malfunction of the TSF may cause loss of security if the		
	TOE is permitted to operate.		
T.UNAUTHORIZED_U	An attacker may cause the installation of unauthorized		
PDATE	software on the TOE.		
T.NET_COMPROMISE	An attacker may access data in transit or otherwise		
	compromise the security of the TOE by monitoring or		
	manipulating network communication.		

3.2. Organizational Security Policies

Table 8 describes the organizational security policies the TOE must comply with.

Table 8 Organizational Security Policies

Designation	Definition		
P.AUTHORIZATION	Users must be authorized before performing Document		
	Processing and administrative functions.		
P.AUDIT	Security-relevant activities must be audited, and the log of		
	such actions must be protected and transmitted to an		
	External IT Entity.		
P.COMMS_PROTECTI	The TOE must be able to identify itself to other devices on		
ON	the LAN.		
P.STORAGE_ENCRYP	If the TOE stores User Document Data or Confidential		
TION	TSF Data on Field-Replaceable Nonvolatile Storage		
(conditionally	Devices, it will encrypt such data on those devices.		
mandatory)			
P.KEY_MATERIAL	Cleartext keys, submasks, random numbers, or any other		
(conditionally	values that contribute to the creation of encryption keys for		
mandatory)	Field-Replaceable Nonvolatile Storage of User Document		
	Data or Confidential TSF Data must be protected from		
	unauthorized access and must not be stored on that		
	storage device.		
P.FAX_FLOW	If the TOE provides a PSTN fax function, it will ensure		
(conditionally	separation between the PSTN fax line and the LAN.		
mandatory)			
P.IMAGE_OVERWRIT	Upon completion or cancellation of a Document		
E	Processing job, the TOE shall overwrite residual image		
(optional)			

data from its Field-Replaceable Nonvolatile Storage
Devices.

3.3.Assumptions

Table 9 describes the assumptions for the performance, operation, and use of the TOE.

Table 9 Assumptions

Designation	Definition		
A.PHYSICAL	Physical security, commensurate with the value of the		
	TOE and the data it stores or processes, is assumed to be		
	provided by the environment.		
A.NETWORK	The Operational Environment is assumed to protect the		
	TOE from direct, public access to its LAN interface.		
A.TRUSTED_ADMIN	TOE Administrators are trusted to administer the TOE		
	according to site security policies.		
A.TRAINED_USERS	Authorized Users are trained to use the TOE according to		
	site security policies.		

4. SECURITY OBJECTIVES

This chapter describes the security objectives for the environment. Table 10 defines the security objectives for the TOE environment.

Table 10 Security Objectives for the TOE Environment

Designation	Definition		
OE.PHYSICAL_PROTE	The Operational Environment shall provide physical		
CTION	security, commensurate with the value of the TOE and the		
	data it stores or processes.		
OE.NETWORK_PROT	The Operational Environment shall provide network		
ECTION	security to protect the TOE from direct, public access to its		
	LAN interface.		
OE.ADMIN_TRUST	The TOE Owner shall establish trust that Administrators		
	will not use their privileges for malicious purposes.		
OE.USER_TRAINING	The TOE Owner shall ensure that Users are aware of site		
	security policies and have the competence to follow them.		
OE.ADMIN_TRAININ	The TOE Owner shall ensure that Administrators are		
G	aware of site security policies and have the competence to		
	use manufacturer's guidance to correctly configure the		
	TOE and protect passwords and keys accordingly.		

5. EXTENDED COMPONENTS DEFINITION

Extended components in this section are defined in HCD-PP.

5.1. Extended Functional Requirements Definition

5.1.1. Class FAU: Security Audit

FAU_STG_EXT Extended: External Audit Trail Storage

Family Behavior:

This family defines requirements for the TSF to ensure that secure transmission of audit data from TOE to an External IT Entity.

Component leveling:

FAU STG EXT.1 Extended: External Audit Trail Storage interfaces 1

FAU_STG_EXT.1 External Audit Trail Storage requires the TSF to use a trusted channel implementing a secure protocol.

Management:

The following actions could be considered for the management functions in FMT:

• The TSF shall have the ability to configure the cryptographic functionality.

Audit:

The following actions should be auditable if FAU_GEN Security Audit Data Generation is included in the PP/ST:

There are no auditable events foreseen.

FAU_STG_EXT.1Protected Audit Trail Storage

Hierarchical to: No other components.

Dependencies: FAU_GEN.1 Audit data generation,

FTP_ITC.1 Inter-TSF trusted channel

FAU_STG_EXT.1.1 The TSF shall be able to transmit the generated audit data to an External IT Entity using a trusted channel according to FTP_ITC.1.

Rationale:

The TSF is required that the transmission of generated audit data to an External IT Entity which relies on a non-TOE audit server for storage and review of audit records. The storage of these audit records and the ability to allow the administrator to review these audit records is provided by

the Operational Environment in that case. The Common Criteria does not provide a suitable SFR for the transmission of audit data to an External IT Entity.

This extended component protects the audit records, and it is therefore placed in the FAU class with a single component.

5.1.2. Class FCS: Cryptographic Support

FCS_CKM_EXT Extended: Cryptographic Key Management

Family Behavior:

This family addresses the management aspects of cryptographic keys. Especially, this extended component is intended for cryptographic key destruction.

Component leveling:

FCS_CKM_EXT.4 Extended: Cryptographic Key Material Destruction interfaces 4

FCS_CKM_EXT.4 Cryptographic Key Material Destruction ensures not only keys but also key materials that are no longer needed are destroyed by using an approved method.

Management:

The following actions could be considered for the management functions in FMT:

• There are no management actions foreseen.

Audit:

The following actions should be auditable if FAU_GEN Security Audit Data Generation is included in the PP/ST:

• There are no auditable events foreseen.

FCS_CKM_EXT.4 Cryptographic Key Material Destruction

Hierarchical to: No other components.

Dependencies: [FCS_CKM.1(a) Cryptographic Key Generation (for

asymmetric keys), or

FCS CKM.1(b) Cryptographic key generation

(Symmetric Keys)],

FCS CKM.4 Cryptographic key destruction

FCS_CKM_EXT.4.1 The TSF shall destroy all plaintext secret and private cryptographic keys and cryptographic critical security parameters when no longer needed.

Rationale:

Cryptographic Key Material Destruction is to ensure the keys and key materials that are no longer needed are destroyed by using an approved method, and the Common Criteria does not provide a suitable SFR for the Cryptographic Key Material Destruction.

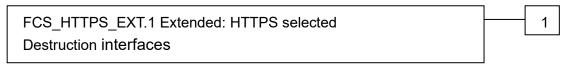
This extended component protects the cryptographic key and key materials against exposure, and it is therefore placed in the FCS class with a single component.

FCS_HTTPS_EXT Extended: HTTPS selected

Family Behavior:

Components in this family define requirements for protecting remote management sessions between the TOE and a Security Administrator. This family describes how HTTPS will be implemented. This is a new family defined for the FCS Class.

Component leveling:



FCS_HTTPS_EXT.1 HTTPS selected, requires that HTTPS be implemented according to RFC 2818 and supports TLS.

Management:

The following actions could be considered for the management functions in FMT:

• There are no management actions foreseen.

Audit:

The following actions should be auditable if FAU_GEN Security Audit Data Generation is included in the PP/ST:

• Failure of HTTPS session establishment

FCS_HTTPS_EXT.1 HTTPS selected

Hierarchical to: No other components.

Dependencies: No dependencies.

FCS_HTTPS_EXT.1.1 The TSF shall implement the HTTPS protocol that complies with RFC 2818.

FCS_HTTPS_EXT.1.2 The TSF shall implement HTTPS using TLS as specified in FCS_HTTPS_EXT.1.

Rationale:

HTTPS is one of the secure communication protocols, and the Common Criteria does not provide a suitable SFR for the communication protocols using cryptographic algorithms.

This extended component protects the communication data using cryptographic algorithms, and it is therefore placed in the FCS class with a single component.

FCS_KYC_EXT Extended: Cryptographic Operation (Key Chaining)

Family Behavior:

This family provides the specification to be used for using multiple layers of encryption keys to ultimately secure the protected data encrypted on the storage.

Component leveling:



FCS_KYC_EXT.1 Key Chaining, requires the TSF to maintain a key chain and specifies the characteristics of that chain.

Management:

The following actions could be considered for the management functions in FMT:

There are no management actions foreseen.

Audit:

The following actions should be auditable if FAU_GEN Security Audit Data Generation is included in the PP/ST:

There are no auditable events foreseen.

FCS_KYC_EXT.1 Key Chaining

Hierarchical to: No other components.

Dependencies: [FCS_COP.1(e) Cryptographic operation (Key

Wrapping),

FCS SMC EXT.1 Extended: Submask Combining,

FCS COP.1(i) Cryptographic operation (Key

Transport),

FCS_KDF_EXT.1 Cryptographic Operation (Key

Derivation), and/or

FCS_COP.1(f) Cryptographic operation (Key

Encryption)].

FCS_KYC_EXT.1.1 The TSF shall maintain a key chain of: [selection: one, using a submask as the BEV or DEK; intermediate keys originating from one or more submask(s) to the BEV or DEK using the following method(s): [selection: key wrapping as specified in FCS_COP.1(e), key combining as specified in FCS_SMC_EXT.1, key encryption as specified in FCS_COP.1(f), key derivation as specified in FCS_KDF_EXT.1, key transport as specified in FCS_COP.1(i)]] while maintaining an effective strength of [selection: 128-bit and 256-bit].

Rationale:

Key Chaining ensures that the TSF maintains the key chain, and also specifies the characteristics of that chain. However, the Common Criteria does not provide a suitable SFR for the management of multiple layers of encryption key to protect encrypted data.

This extended component protects the TSF data using cryptographic algorithms, and it is therefore placed in the FCS class with a single component.

FCS_RBG_EXT_Extended: Cryptographic Operation (Random Bit Generation)

Family Behavior:

This family defines requirements for random bit generation to ensure that it is performed in accordance with selected standards and seeded by an entropy source.

Component leveling:

FCS_RBG_EXT.1 Extended: Random Bit Generation 1

FCS_RBG_EXT.1 Random Bit Generation requires random bit generation to be performed in accordance with selected standards and seeded by an entropy source.

Management:

The following actions could be considered for the management functions in FMT:

• There are no management actions foreseen.

Audit:

The following actions should be auditable if FAU_GEN Security Audit Data Generation is included in the PP/ST:

There are no auditable events foreseen.

FCS_RBG_EXT.1 Random Bit Generation

Hierarchical to: No other components.

Dependencies: No dependencies.

FCS_RBG_EXT.1.1 The TSF shall perform all deterministic random bit generation services in accordance with [selection: ISO/IEC 18031:2011, NIST SP 800-90A] using [selection: Hash_DRBG (any), HMAC_DRBG (any), CTR_DRBG (AES)].

FCS_RBG_EXT.1.2 The deterministic RBG shall be seeded by an entropy source that accumulates entropy from [selection: [assignment: number of software-based sources] software-based noise source(s), [assignment: number of hardware-based sources] hardware-based noise source(s)] with a minimum of [selection: 128 bits, 256 bits] of entropy at least equal to the greatest security strength, according to ISO/IEC 18031:2011 Table C.1 "Security strength table for hash functions", of the keys and hashes that it will generate.

Rationale:

Random bits/number will be used by the SFRs for key generation and destruction, and the Common Criteria does not provide a suitable SFR for the random bit generation.


This extended component ensures the strength of encryption keys, and it is therefore placed in the FCS class with a single component.

FCS_TLS_EXT Extended: TLS selected

Family Behavior:

This family addresses the ability for a server and/or a client to use TLS to protect data between a client and the server using the TLS protocol.

Component leveling:



FCS_TLS_EXT.1 TLS selected, requires the TLS protocol implemented as specified.

Management:

The following actions could be considered for the management functions in FMT:

• There are no management actions foreseen.

Audit:

The following actions should be auditable if FAU_GEN Security Audit Data Generation is included in the PP/ST:

• Failure of TLS session establishment

FCS_TLS_EXT.1 Extended: TLS selected

Hierarchical to: No other components.

Dependencies: FCS CKM.1(a) Cryptographic Key Generation (for

asymmetric keys)

FCS_COP.1(a) Cryptographic Operation (Symmetric encryption/decryption)

FCS_COP.1(b) Cryptographic Operation (for signature generation/verification)

FCS_COP.1(c) Cryptographic Operation (Hash Algorithm)

FCS_COP.1(g) Cryptographic Operation (for keyedhash message authentication)

FCS_RBG_EXT.1 Extended: Cryptographic Operation (Random Bit Generation)

FCS_TLS_EXT.1.1 The TSF shall implement one or more of the following protocols [selection: *TLS 1.0 (RFC 2246), TLS 1.1 (RFC 4346), TLS 1.2 (RFC 5246)*] supporting the following cipher suites:

Mandatory cipher suites: TLS RSA WITH AES 128 CBC SHA

Optional cipher suites:

[selection:

None

TLS RSA WITH AES 256 CBC SHA TLS_DHE_RSA_WITH_AES_128_CBC_SHA TLS_DHE_RSA_WITH_AES_256_CBC_SHA TLS_RSA_WITH_AES_128_CBC_SHA256 TLS_RSA_WITH_AES_256_CBC_ SHA256 TLS DHE RSA WITH AES 128 CBC SHA256 TLS DHE RSA WITH AES 256 CBC SHA256 TLS ECDHE RSA WITH AES 128 CBC SHA TLS_ECDHE_RSA_WITH_AES_256_CBC_SHA TLS ECDHE ECDSA WITH AES 128 CBC SHA TLS ECDHE ECDSA WITH AES 256 CBC SHA TLS ECDHE RSA WITH AES 128 CBC SHA256 TLS_ECDHE_RSA_WITH_AES_256_CBC_SHA384 TLS ECDHE RSA WITH AES 128 GCM SHA256 TLS ECDHE RSA WITH AES 256 GCM SHA384 TLS ECDHE ECDSA WITH AES 128 GCM SHA256 TLS_ECDHE_ECDSA_WITH_AES_256_GCM_SHA384 TLS_ECDHE_ECDSA_WITH_AES_128_CBC_SHA256 TLS_ECDHE_ECDSA_WITH_AES_256_CBC_SHA384 1.

Rationale:

TLS is one of the secure communication protocols, and the Common Criteria does not provide a suitable SFR for the communication protocols using cryptographic algorithms.

This extended component protects the communication data using cryptographic algorithms, and it is therefore placed in the FCS class with a single component.

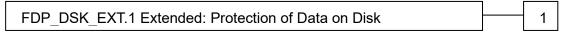
5.1.3. Class FDP: User Data Protection

FDP_DSK_EXT Extended: Protection of Data on Disk

Family Behavior:

This family is to mandate the encryption of all protected data written to the storage.

Component leveling:



FDP_DSK_EXT.1 Extended: Protection of Data on Disk, requires the TSF to encrypt all the Confidential TSF and User Data stored on the Field-Replaceable Nonvolatile Storage Devices in order to avoid storing these data in plaintext on the devices.

Management:

The following actions could be considered for the management functions in FMT:

• There are no management actions foreseen.

Audit:

The following actions should be auditable if FAU_GEN Security Audit Data Generation is included in the PP/ST:

• There are no auditable events foreseen.

FDP_DSK_EXT.1 Protection of Data on Disk

Hierarchical to:

No other components.

Dependencies: FCS COP.1(d) Cryptographic operation (AES Data

Encryption/Decryption)

FDP_DSK_EXT.1.1 The TSF shall [selection: perform encryption in accordance with FCS_COP.1(d), use a self-encrypting Field-Replaceable Nonvolatile Storage Device that is separately CC certified to conform to the FDE EE cPP] such that any Field- Replaceable Nonvolatile Storage Device contains no plaintext User Document Data and no plaintext confidential TSF Data.

FDP_DSK_EXT.1.2 The TSF shall encrypt all protected data without user intervention.

Rationale:

Extended: Protection of Data on Disk is to specify that encryption of any confidential data without user intervention, and the Common Criteria does not provide a suitable SFR for the Protection of Data on Disk.

This extended component protects the Data on Disk, and it is therefore placed in the FDP class with a single component.

FDP_FXS_EXT Extended: Fax Separation

Family Behavior:

This family addresses the requirements for separation between PSTN fax line and the LAN to which TOE is connected.

Component leveling:



FDP_FXS_EXT.1 Fax Separation, requires the fax interface cannot be used to create a network bridge between a PSTN and the LAN to which TOE is connected.

Management:

The following actions could be considered for the management functions in FMT:

• There are no management actions foreseen.

Audit:

The following actions should be auditable if FAU_GEN Security Audit Data Generation is included in the PP/ST:

• There are no auditable events foreseen.

FDP_FXS_EXT.1 Fax separation

Hierarchical to: No other components.

Dependencies: No dependencies.

FDP_FXS_EXT.1.1 The TSF shall prohibit communication via the fax interface, except transmitting or receiving User Data using fax protocols.

Rationale:

Fax Separation is to protect a LAN against attack from PSTN line, and the Common Criteria does not provide a suitable SFR for the Protection of TSF or User Data.

This extended component protects the TSF Data or User Data, and it is therefore placed in the FDP class with a single component.


5.1.4. Class FIA: Identification and Authentication

FIA_PMG_EXT Extended: Password Management

Family Behavior:

This family defines requirements for the attributes of passwords used by administrative users to ensure that strong passwords and passphrases can be chosen and maintained.

Component leveling:



FIA_PMG_EXT.1 Password management requires the TSF to support passwords with varying composition requirements, minimum lengths, maximum lifetime, and similarity constraints.

Management:

The following actions could be considered for the management functions in FMT:

There are no management actions foreseen.

Audit:

The following actions should be auditable if FAU_GEN Security Audit Data Generation is included in the PP/ST:

• There are no auditable events foreseen.

FIA_PMG _EXT.1 Password management

Hierarchical to: No other components.

Dependencies: No dependencies.

FIA_PMG_EXT.1.1 The TSF shall provide the following password management capabilities for User passwords:

Minimum password length shall be settable by an Administrator, and have the capability to require passwords of 15 characters or greater.

Rationale:

Password Management is to ensure the strong authentication between the endpoints of communication, and the Common Criteria does not provide a suitable SFR for the Password Management.

This extended component protects the TOE by means of password management, and it is therefore placed in the FIA class with a single component.

5.1.5. Class FPT: Protection of the TSF

FPT_KYP_EXT Extended: Protection of Key and Key Material

Family Behavior:

This family addresses the requirements for keys and key materials to be protected if and when written to nonvolatile storage.

Component leveling:

FPT KYP EXT.1 Extended: Protection of key and key material 1

FPT_KYP_EXT.1 Extended: Protection of key and key material, requires the TSF to ensure that no plaintext key or key materials are written to nonvolatile storage.

Management:

The following actions could be considered for the management functions in FMT:

• There are no management actions foreseen.

Audit:

The following actions should be auditable if FAU_GEN Security Audit Data Generation is included in the PP/ST:

• There are no auditable events foreseen.

FPT_KYP_EXT.1 Protection of Key and Key Material

Hierarchical to: No other components.

Dependencies: No dependencies.

FPT_KYP_EXT.1.1 The TSF shall not store plaintext keys that are part of the keychain specified by FCS_KYC_EXT.1 in any Field-Replaceable Nonvolatile Storage Device, and not store any such plaintext key on a device that uses the key for its encryption.

Rationale:

Protection of Key and Key Material is to ensure that no plaintext key or key material are written to nonvolatile storage, and the Common Criteria does not provide a suitable SFR for the protection of key and key material.

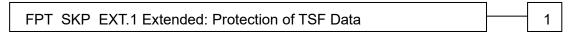
This extended component protects the TSF data, and it is therefore placed in the FPT class with a single component.

FPT_SKP_EXT Extended: Protection of TSF Data

Family Behavior:

This family addresses the requirements for managing and protecting the TSF data, such as cryptographic keys. This is a new family modelled as the FPT Class.

Component leveling:



FPT_SKP_EXT.1 Protection of TSF Data (for reading all symmetric keys), requires preventing symmetric keys from being read by any user or subject. It is the only component of this family.

Management:

The following actions could be considered for the management functions in FMT:

• There are no management actions foreseen.

Audit:

The following actions should be auditable if FAU_GEN Security Audit Data Generation is included in the PP/ST:

• There are no auditable events foreseen.

FPT_SKP_EXT.1 Protection of TSF Data

Hierarchical to: No other components.

Dependencies: No dependencies.

FPT_SKP_EXT.1.1 The TSF shall prevent reading of all pre-shared keys, symmetric keys, and private keys.

Rationale:

Protection of TSF Data is to ensure the pre-shared keys, symmetric keys and private keys are protected securely, and the Common Criteria does not provide a suitable SFR for the protection of such TSF data.


This extended component protects the TOE by means of strong authentication using Pre- shared Key, and it is therefore placed in the FPT class with a single component.

FPT_TST_EXT Extended: TSF testing

Family Behavior:

This family addresses the requirements for self-testing the TSF for selected correct operation.

Component leveling:



FPT_TST_EXT.1 TSF testing requires a suite of self-testing to be run during initial start-up in order to demonstrate correct operation of the TSF.

Management:

The following actions could be considered for the management functions in FMT:

• There are no management actions foreseen.

Audit:

The following actions should be auditable if FAU_GEN Security Audit Data Generation is included in the PP/ST:

• There are no auditable events foreseen.

FPT_TST_EXT.1 TSF testing

Hierarchical to: No other components.

Dependencies: No dependencies.

FPT_TST_EXT.1.1 The TSF shall run a suite of self-tests during initial start-up (and power on) to demonstrate the correct operation of the TSF.

Rationale:

TSF testing is to ensure the TSF can be operated correctly, and the Common Criteria does not provide a suitable SFR for the TSF testing. There is no SFR defined for TSF testing.

This extended component protects the TOE, and it is therefore placed in the FPT class with a single component.

FPT_TUD_EXT Extended: Trusted Update

Family Behavior:

This family defines requirements for the TSF to ensure that only administrators can update the TOE firmware/software, and that such firmware/software is authentic.

Component leveling:



FPT_TUD_EXT.1 Trusted Update, ensures authenticity and access control for updates.

Management:

The following actions could be considered for the management functions in FMT:

• There are no management actions foreseen.

Audit:

The following actions should be auditable if FAU_GEN Security Audit Data Generation is included in the PP/ST:

• There are no auditable events foreseen.

FPT_TUD_EXT.1 Trusted Update

Hierarchical to: No other components.

Dependencies: [FCS_COP.1(b) Cryptographic Operation (for

signature generation/verification), or

FCS_COP.1(c) Cryptographic operation (Hash

Algorithm)].

FPT_TUD_EXT.1.1 The TSF shall provide authorized administrators the ability to query the current version of the TOE firmware/software.

FPT_TUD_EXT.1.2 The TSF shall provide authorized administrators the ability to initiate updates to TOE firmware/software.

FPT_TUD_EXT.1.3 The TSF shall provide a means to verify firmware/software updates to the TOE using a digital signature mechanism and [selection: *published hash, no other functions*] prior to installing those updates.

Rationale:

Firmware/software is a form of TSF Data, and the Common Criteria does not provide a suitable SFR for the management of firmware/software. In particular, there is no SFR defined for importing TSF Data.

This extended component protects the TOE, and it is therefore placed in the FPT class with a single component.

6. SECURITY REQUIREMENTS

This chapter describes the security functional requirements, security assurance requirements, and security requirement rational.

The definitions of terms used in this chapter are as follows.

6.1. Notation

Bold typeface indicates the portion of an SFR that has been completed or refined in HCD-PP, relative to the original SFR definition in Common Criteria Part 2 or to its Extended Component Definition.

Bold italic typeface indicates the portion of an SFR that has been partially completed or refined in HCD-PP. It also must be selected and/or completed in this ST.

<u>Underlined bold italic</u> typeface in parentheses that follows <u>underlined bold</u> typeface indicates the portion of an SFR that has been partially completed in HCD-PP and refined in this ST.

Italic typeface indicates the text within an SFR that must be selected and/or completed in this ST.

Gray italic typeface indicates the text within an SFR that has not been selected in this ST.

<u>Underlined italic</u> typeface indicates the text within an SFR that has been assigned in this ST.

The definition of SFR components followed by (a), (b)... is as described in the PP. SFR components followed by (a1), (a2)... represent required iterations of iterations.

6.2. Security Functional Requirements

Security functional requirements provided by the TOE are described below.

6.2.1. Class FAU: Security Audit

FAU_	GEN.1	Audit data generation
------	-------	-----------------------

(for O.AUDIT)

Hierarchical to: No other components.

Dependencies: FPT STM.1 Reliable time stamps

FAU GEN.1.1 The TSF shall be able to generate an audit record of the

following auditable events:

a) Start-up and shutdown of the audit functions;

b) All auditable events for the **not specified** level of audit;

and

c) All auditable events specified in Table 11,

[assignment: no other auditable events].

FAU_GEN.1.2

The TSF shall record within each audit record at least the following information:

- a) Date and time of the event, type of event, subject identity (if applicable), and the outcome (success or failure) of the event; and
- failure) of the event; and

b) For each audit event type, based on the auditable event definitions of the functional components included in the PP/ST, additional information specified in Table 11,

[assignment: no other relevant information].

Table 11 Auditable Events

Auditable Events	Relevant SFR	Additional
		Information
Job completion	FDP_ACF.1	Type of job
Unsuccessful User authentication	FIA_UAU.1	None
Unsuccessful User identification	FIA_UID.1	None
Use of management functions	FMT_SMF.1	None
Modification to the group of Users	FMT_SMR.1	None
that are part of a role		
Changes to the time	FPT_STM.1	None
Failure to establish session	FTP_ITC.1,	Reason for
	FTP_TRP.1(a),	failure
	FTP_TRP.1(b)	

FAU_GEN.2 User identity association

(for O.AUDIT)

Hierarchical to: No other components.

Dependencies: FAU_GEN.1 Audit data generation

FIA_UID.1 Timing of identification

FAU_GEN.2.1 For audit events resulting from actions of identified users,

the TSF shall be able to associate each auditable event

with the identity of the user that caused the event.

FAU_SAR.1 Audit review

(for O.AUDIT)

Hierarchical to: No other components.

Dependencies: FAU_GEN.1 Audit data generation

FAU_SAR.1.1 The TSF shall provide [assignment: *U.ADMIN*] with the

capability to read all records from the audit records.

FAU SAR.1.2 The TSF shall provide the audit records in a manner

suitable for the user to interpret the information.

FAU_SAR.2 Restricted audit review

(for O.AUDIT)

Hierarchical to: No other components.

Dependencies: FAU_SAR.1 Audit review

FAU SAR.2.1 The TSF shall prohibit all users read access to the audit

records, except those users that have been granted

explicit read-access.

FAU_STG.1 Protected audit trail storage

(for O.AUDIT)

Hierarchical to: No other components.

Dependencies: FAU GEN.1 Audit data generation

FAU STG.1.1 The TSF shall protect the stored audit records in the audit

trail from unauthorised deletion.

FAU_STG.1.2 The TSF shall be able to prevent unauthorised

modifications to the stored audit records in the audit trail.

FAU STG.4 Prevention of audit data loss

(for O.AUDIT)

Hierarchical to: FAU STG.3 Action in case of possible audit data loss

Dependencies: FAU_STG.1 Protected audit trail storage

FAU_STG.4.1 **Refinement**: The TSF shall [selection, choose one of:

"ignore audited events", "prevent audited events, except those taken by the authorised user with special rights",

"overwrite the oldest stored audit records" and

[assignment: no other actions to be taken] if the audit trail

is full.

FAU_STG_EXT.1 Extended: External Audit Trail Storage

(for O.AUDIT)

Hierarchical to: No other components.

Dependencies: FAU_GEN.1 Audit data generation,

FTP_ITC.1 Inter-TSF trusted channel.

FAU_STG_EXT.1.1 The TSF shall be able to transmit the generated audit

data to an External IT Entity using a trusted channel

according to FTP_ITC.1.

6.2.2. Class FCS: Cryptographic Support

FCS_CKM.1(a) Cryptographic Key Generation (for asymmetric keys)

(for O.COMMS_PROTECTION)

Hierarchical to: No other components.

Dependencies: [FCS_COP.1(b) Cryptographic Operation (for signature

generation/verification), or

FCS_COP.1(i) Cryptographic operation (Key Transport)] FCS_CKM_EXT.4 Extended: Cryptographic Key Material

Destruction

FCS_CKM.1.1(a) Refinement: The TSF shall generate **asymmetric**

cryptographic keys used for key establishment in

accordance with [selection:

• NIST Special Publication 800-56A,

"Recommendation for Pair-Wise Key Establishment Schemes Using Discrete Logarithm Cryptography" for finite field-based key establishment schemes;

• NIST Special Publication 800-56A,

"Recommendation for Pair-Wise Key Establishment Schemes Using Discrete Logarithm Cryptography" for elliptic curve-based key establishment schemes and implementing "NIST curves" P-256, P-384 and [selection: P-521, no other curves] (as defined in FIPS

PUB 186-4, "Digital Signature Standard")

• NIST Special Publication 800-56B,

"Recommendation for Pair-Wise Key Establishment Schemes Using Integer Factorization Cryptography" for RSA-based key establishment schemes

] and specified cryptographic key sizes equivalent to, or greater than, a symmetric key strength of 112 bits.

FCS_CKM.1(b) Cryptographic key generation (Symmetric Keys)

(for O.COMMS_PROTECTION, O.STORAGE ENCRYPTION)

Hierarchical to: No other components.

Dependencies: [FCS COP.1(a) Cryptographic Operation (Symmetric

encryption/decryption), or

FCS COP.1(d) Cryptographic Operation (AES Data

Encryption/Decryption), or

FCS_COP.1(e) Cryptographic Operation (Key Wrapping),

or

FCS_COP.1(f) Cryptographic operation (Key Encryption),

or

FCS_COP.1(g) Cryptographic Operation (for keyed-hash

message authentication), or

FCS_COP.1(h) Cryptographic Operation (for keyed-hash

message authentication)]

FCS CKM EXT.4 Extended: Cryptographic Key Material

Destruction

FCS RBG EXT.1 Extended: Cryptographic Operation

(Random Bit Generation)

FCS_CKM.1.1(b) Refinement: The TSF shall generate **symmetric**

cryptographic keys using a Random Bit Generator as

specified in FCS_RBG_EXT.1 and specified

cryptographic key sizes [selection: 128-bit, 256-bit]

that meet the following: No Standard.

FCS_CKM.4 Cryptographic key destruction

(for O.COMMS PROTECTION,

O.STORAGE_ENCRYPTION, O.PURGE_DATA)

Hierarchical to: No other components.

Dependencies: [FCS_CKM.1(a) Cryptographic Key Generation (for

asymmetric keys), or

FCS CKM.1(b) Cryptographic key generation (Symmetric

Keys)]

FCS_CKM.4.1 Refinement: The TSF shall destroy cryptographic keys in

accordance with a specified cryptographic key destruction

method [selection:

For volatile memory, the destruction shall be executed by [selection: powering off a device,

[assignment: other mechanism that ensures keys are destroyed]].

For nonvolatile storage, the destruction shall be executed by a [selection: single, three or more times] overwrite of key data storage location consisting of [selection: a pseudo random pattern using the TSF's RBG (as specified in FCS_RBG_EXT.1), a static pattern], followed by a [selection: read-verify, none]. If read-verification of the overwritten data fails, the process shall be repeated again;

] that meets the following: [selection: N/ST SP800-88, no standard].

FCS_CKM_EXT.4 Cryptographic Key Material Destruction

(for O.COMMS_PROTECTION,

O.STORAGE_ENCRYPTION, O.PURGE_DATA)

Hierarchical to: No other components.

Dependencies: [FCS CKM.1(a) Cryptographic Key Generation (for

asymmetric keys), or

FCS CKM.1(b) Cryptographic key generation (Symmetric

Keys)],

FCS_CKM.4 Cryptographic key destruction

FCS_CKM_EXT.4.1 The TSF shall destroy all plaintext secret and private

cryptographic keys and cryptographic critical security

parameters when no longer needed.

FCS_COP.1(a) Cryptographic Operation (Symmetric

encryption/decryption)

(for O.COMMS_PROTECTION)

Hierarchical to: No other components.

Dependencies: FCS_CKM.1(b) Cryptographic key generation (Symmetric

Keys)

FCS CKM EXT.4 Extended: Cryptographic Key Material

Destruction

FCS_COP.1.1(a) Refinement: The TSF shall perform **encryption and**

decryption in accordance with a specified cryptographic algorithm **AES operating in [assignment:** <u>CBC, GCM</u>] and cryptographic key sizes **128-bits and 256-bits** that

meets the following:

FIPS PUB 197, "Advanced Encryption Standard

(AES)"

[Selection: NIST SP 800-38A, NIST SP 800-38B, NIST

SP 800-38C, NIST SP 800-38D]

FCS_COP.1(b1) Cryptographic Operation (for signature

generation/verification)

(for O.UPDATE VERIFICATION)

Hierarchical to: No other components.

Dependencies: FCS_CKM.1(a) Cryptographic Key Generation (for

asymmetric keys)

FCS_CKM_EXT.4 Extended: Cryptographic Key Material

Destruction

FCS_COP.1.1(b1) Refinement: The TSF shall perform **cryptographic**

signature services in accordance with a [selection:

-Digital Signature Algorithm (DSA) with key sizes (modulus) of [assignment: 2048 bits or greater],

RSA Digital Signature Algorithm (rDSA) with key sizes (modulus) of [assignment: 2048 bits or greater], or

-Elliptic Curve Digital Signature Algorithm (ECDSA) with key sizes of [assignment: 256 bits or greater]

that meets the following [selection:

Case: Digital Signature Algorithm FIPS PUB 186-4, "Digital Signature Standard"

- 37 -

Copyright[©] 2023 by FUJIFILM Business Innovation Corp.

Case: RSA Digital Signature Algorithm FIPS PUB 186-4, "Digital Signature Standard"

Case: Elliptic Curve Digital Signature Algorithm FIPS PUB 186-4, "Digital Signature Standard" The TSF shall implement "NIST curves" P-256, P384 and [selection: P521, no other curves] (as defined in

FIPS PUB 186-4, "Digital Signature Standard").

].

FCS COP.1(b2)

Cryptographic Operation (for signature generation/verification)

(for O.COMMS PROTECTION)

Hierarchical to:

No other components.

Dependencies:

FCS CKM.1(a) Cryptographic Key Generation (for

asymmetric keys)

FCS CKM EXT.4 Extended: Cryptographic Key Material

Destruction

FCS COP.1.1(b2)

Refinement: The TSF shall perform cryptographic **signature services** in accordance with a [selection:

-Digital Signature Algorithm (DSA) with key sizes (modulus) of [assignment: 2048 bits or greater],

RSA Digital Signature Algorithm (rDSA) with key sizes (modulus) of [assignment: 2048 bits, 3072 bits], or -Elliptic Curve Digital Signature Algorithm (ECDSA) with key sizes of [assignment: 256 bits, 384bits, 521bits1

that meets the following [selection:

Case: Digital Signature Algorithm FIPS PUB 186-4, "Digital Signature Standard"

Case: RSA Digital Signature Algorithm FIPS PUB 186-4, "Digital Signature Standard"

Case: Elliptic Curve Digital Signature Algorithm FIPS PUB 186-4, "Digital Signature Standard"

The TSF shall implement "NIST curves" P-256, P384 and [selection: P521, no other curves] (as defined in FIPS PUB 186-4, "Digital Signature Standard"). 1.

FCS_COP.1(c1) Cryptographic operation (Hash Algorithm)

(selected in FPT_TUD_EXT.1.3, or with

FCS_SNI_EXT.1.1)

Hierarchical to: No other components.

Dependencies: No dependencies.

FCS COP.1.1(c1) Refinement: The TSF shall perform **cryptographic**

hashing services in accordance with [selection: SHA-1, SHA-256, SHA-384, SHA-512] that meet the following:

[ISO/IEC 10118-3:2004].

FCS_COP.1(c2) Cryptographic operation (Hash Algorithm)

(for O.COMMS PROTECTION)

Hierarchical to: No other components.

Dependencies: No dependencies.

FCS_COP.1.1(c2) Refinement: The TSF shall perform **cryptographic**

hashing services in accordance with [selection: SHA-1, SHA-256, SHA-384, SHA-512] that meet the following:

[ISO/IEC 10118-3:2004].

FCS_COP.1(d) Cryptographic operation (AES Data

Encryption/Decryption)

(for O. STORAGE_ENCRYPTION)

Hierarchical to: No other components.

Dependencies: FCS_CKM.1(b) Cryptographic key generation (Symmetric

Keys)]

FCS_CKM_EXT.4 Extended: Cryptographic Key Material

Destruction

FCS COP.1.1(d) The TSF shall perform data encryption and decryption

in accordance with a specified cryptographic algorithm AES used in [selection: CBC, GCM, XTS] mode and cryptographic key sizes [selection: 128 bits, 256 bits] that meet the following: AES as specified in ISO/IEC 18033-3, [selection: CBC as specified in ISO/IEC

10116, GCM as specified in ISO/IEC 19772, and XTS as

specified in IEEE1619.

FCS_COP.1(f) Cryptographic operation (Key Encryption)

(selected from FCS_KYC_EXT.1.1)

Hierarchical to: No other components.

Dependencies: FCS_CKM.1(b) Cryptographic key generation (Symmetric

Keys)

FCS_CKM_EXT.4 Extended: Cryptographic Key Material

Destruction

FCS_COP.1.1(f) Refinement: The TSF shall perform **key encryption and**

decryption in accordance with a specified cryptographic algorithm AES used in [[selection: CBC, GCM] mode] and cryptographic key sizes [selection: 128 bits, 256 bits] that meet the following: [AES as specified in ISO /IEC 18033-3, [selection: CBC as specified in ISO/IEC

10116, GCM as specified in ISO/IEC 19772].

FCS_COP.1(g) Cryptographic Operation (for keyed-hash message

authentication)

(selected with FCS IPSEC EXT.1.4)

Hierarchical to: No other components.

Dependencies: FCS CKM.1(b) Cryptographic key generation (Symmetric

Keys)

FCS CKM EXT.4 Extended: Cryptographic Key Material

Destruction

FCS_COP.1.1(g) Refinement: The TSF shall perform **keyed-hash**

message authentication in accordance with a specified cryptographic algorithm HMAC-[selection: SHA-1, SHA-

224, SHA-256, SHA-384, SHA-512], key size

[assignment: <u>160, 256, 384</u>], and message digest sizes [selection: <u>160, 224, 256, 384, 512</u>] bits that meet the following: FIPS PUB 198-1, "The Keyed-Hash Message Authentication Code, and FIPS PUB 180-3, "Secure

Hash Standard."

FCS_HTTPS_EXT.1 HTTPS selected

(selected in FTP ITC.1.1, FTP TRP.1.1)

- 40 -

Copyright[©] 2023 by FUJIFILM Business Innovation Corp.

Hierarchical to: No other components.

Dependencies: FCS TLS EXT.1 Extended: TLS selected

FCS HTTPS EXT.1.1 The TSF shall implement the HTTPS protocol that

complies with RFC 2818.

FCS_HTTPS_EXT.1.2 The TSF shall implement HTTPS using TLS as specified

in FCS_TLS_EXT.1.

FCS_KYC_EXT.1 Key Chaining

(for O.STORAGE ENCRYPTION)

Hierarchical to: No other components.

Dependencies: [FCS COP.1(e) Cryptographic operation (Key Wrapping),

or

FCS_SMC_EXT.1 Extended: Submask Combining, or FCS_COP.1(f) Cryptographic operation (Key Encryption),

or

FCS KDF EXT.1 Cryptographic Operation (Key

Derivation), and/or

FCS COP.1(i) Cryptographic operation (Key Transport)]

FCS KYC EXT.1.1 The TSF shall maintain a key chain of: [selection: one,

using a submask as the BEV or DEK; intermediate keys originating from one or more submask(s) to the BEV or DEK using the following method(s): [selection: key

wrapping as specified in FCS_COP.1(e), key combining as specified in FCS_SMC_EXT.1, key encryption as

specified in FCS_COP.1(f), key derivation as specified in FCS_KDF_EXT.1, key transport as specified in

FCS COP.1(i)]] while maintaining an effective strength of

[selection: 128 bits, 256 bits].

FCS_RBG_EXT.1 Cryptographic Operation (Random Bit Generation)

(for O.STORAGE ENCRYPTION and

O.COMMS PROTECTION)

Hierarchical to: No other components.

Dependencies: No dependencies.

FCS RBG_EXT.1.1

The TSF shall perform all deterministic random bit generation services in accordance with [selection: ISO/IEC 18031:2011, NIST SP 800-90A] using [selection: Hash_DRBG (any), HMAC_DRBG (any), CTR_DRBG (AES)].

FCS RBG EXT.1.2

The deterministic RBG shall be seeded by at least one entropy source that accumulates entropy from [selection: [assignment: 1] software-based noise source(s), [assignment: number of hardware-based sources]

hardware-based noise source(s)] with a minimum of [selection: 128 bits, 256 bits] of entropy at least equal to the greatest security strength, according to ISO/IEC18031:2011 Table C.1 "Security Strength Table for Hash Functions", of the keys and hashes that it will generate.

FCS_TLS_EXT.1

TLS selected

(selected in FTP_ITC.1.1, FTP_TRP.1.1)

Hierarchical to:

No other components.

Dependencies:

FCS_CKM.1(a) Cryptographic Key Generation (for asymmetric keys)

FCS_COP.1(a) Cryptographic Operation (Symmetric encryption/decryption)

FCS_COP.1(b) Cryptographic Operation (for signature generation/verification)

FCS_COP.1(c) Cryptographic Operation (Hash Algorithm) FCS_COP.1(g) Cryptographic Operation (for keyed-hash message authentication)

FCS_RBG_EXT.1 Extended: Cryptographic Operation (Random Bit Generation)

FCS TLS EXT.1.1

The TSF shall implement one or more of the following protocols [selection: *TLS 1.0 (RFC 2246), TLS 1.1 (RFC 4346), TLS 1.2 (RFC 5246)*] supporting the following cipher suites:

Mandatory Ciphersuites: TLS_RSA_WITH_AES_128_CBC_SHA

- 42 -

Copyright® 2023 by FUJIFILM Business Innovation Corp.

Optional Ciphersuites:

[selection:

None

TLS_RSA_WITH_AES_256_CBC_SHA

TLS_DHE_RSA_WITH_AES_128_CBC_SHA TLS_DHE_RSA_WITH_AES_256_CBC_SHA

TLS_RSA_WITH_AES_128_CBC_SHA256 TLS_RSA_WITH_AES_256_CBC_SHA256

TLS_DHE_RSA_WITH_AES_128_CBC_SHA256
TLS_DHE_RSA_WITH_AES_256_CBC_SHA256

TLS_ECDHE_RSA_WITH_AES_128_CBC_SHA
TLS_ECDHE_RSA_WITH_AES_256_CBC_SHA
TLS_ECDHE_ECDSA_WITH_AES_128_CBC_SHA
TLS_ECDHE_ECDSA_WITH_AES_256_CBC_SHA
TLS_ECDHE_RSA_WITH_AES_128_CBC_SHA256
TLS_ECDHE_RSA_WITH_AES_256_CBC_SHA384
TLS_ECDHE_RSA_WITH_AES_128_GCM_SHA256
TLS_ECDHE_RSA_WITH_AES_256_GCM_SHA384
TLS_ECDHE_ECDSA_WITH_AES_128_GCM_SHA256
TLS_ECDHE_ECDSA_WITH_AES_128_GCM_SHA384
TLS_ECDHE_ECDSA_WITH_AES_256_GCM_SHA384
TLS_ECDHE_ECDSA_WITH_AES_256_CBC_SHA256
TLS_ECDHE_ECDSA_WITH_AES_256_CBC_SHA384
].

6.2.3. Class FDP: User Data Protection

FDP_ACC.1 Subset access control

(for O.ACCESS_CONTROL and O.USER_AUTHORIZATION)

Hierarchical to: No other components.

Dependencies: FDP_ACF.1 Security attribute-based access

control

FDP ACC.1.1 Refinement: The TSF shall enforce the **User Data**

Access Control SFP on subjects, objects, and

operations among subjects and objects specified in Table

12 and Table 13.

FDP_ACF.1 Security attribute-based access control

(for O.ACCESS_CONTROL and O.USER_AUTHORIZATION)

Hierarchical to: No other components.

Dependencies: FDP ACC.1 Subset access control

FMT_MSA.3 Static attribute initialization

FDP_ACF.1.1 Refinement: The TSF shall enforce the **User Data**

Access Control SFP to objects based on the following: subjects, objects, and attributes specified in **Table 12 and**

Table 13.

FDP ACF.1.2 Refinement: The TSF shall enforce the following rules to

determine if an operation among controlled subjects and controlled objects is allowed: *rules governing access among controlled subjects and controlled objects using controlled operations on controlled objects*

specified in Table 12 and Table 13.

FDP_ACF.1.3 Refinement: The TSF shall explicitly authorize access of

subjects to objects based on the following additional rules:

[assignment: none].

FDP ACF.1.4 Refinement: The TSF shall explicitly deny access of

subjects to objects based on the following additional rules:

[assignment: none].

Table 12 D.USER.DOC Access Control SFP

		"Create"	"Read"	"Modify"	"Delete"
	Operation:	Submit a	View image	Modify	Delete
		document to	or Release	stored	stored
Print		be printed	printed	document	document
			output		
	Job owner	(note 1)		denied	
	U.ADMIN		denied	denied	
	U.NORMAL		denied	denied	denied
	Unauthenticate	(condition 1)	denied	denied	denied
	d				

Scan	Operation:	Submit a	View	Modify	Delete
		document for	scanned	stored	stored
		scanning	image	image	image
	Job owner	(note 2)			
	U.ADMIN		denied	denied	
	U.NORMAL		denied	denied	denied
	Unauthenticate	denied	denied	denied	denied
	d				
Сору	Operation:	Submit a	View	Modify	Delete
		document for	scanned	stored	stored
		copying	image or	image	image
			Release		
			printed copy		
			output		
	Job owner	(note 2)			
	U.ADMIN		denied	denied	
	U.NORMAL		denied	denied	denied
	Unauthenticate	denied	denied	denied	denied
	d				
Fax send	Operation:	Submit a	View	Modify	Delete
		document to	scanned	stored	stored
		send as a fax	image	image	image
	Job owner	(note 2)			
	U.ADMIN		denied	denied	
	U.NORMAL		denied	denied	denied
	Unauthenticate	denied	denied	denied	denied
	d				
Fax	Operation:	Receive a fax	Release	Modify	Delete
receive		and store it	printed fax	image of	image of
			output	received	received
				fax	fax
	Fax owner	(note 3)		denied	
	U.ADMIN	(note 4)		denied	
	U.NORMAL	(note 4)	denied	denied	denied
	Unauthenticate	(note 4)	denied	denied	denied
	d				

Table 13 D.USER.JOB Access Control SFP

Create" * Read" "Modify" "Delete"

	Operation:	Create print job	View print	Modify	Cancel
	'		queue/log	print job	print job
Print	Job owner	(note 1)		denied	<u> </u>
	U.ADMIN			denied	
	U.NORMAL			denied	denied
	Unauthenticate	(condition 1)	denied	denied	denied
	d				
Scan	Operation:	Create scan job	View scan	Modify	Cancel
			status/log	scan job	scan job
	Job owner	(note 2)		denied	
	U.ADMIN			denied	
	U.NORMAL			denied	denied
	Unauthenticate	denied	denied	denied	denied
	d				
Сору	Operation:	Create copy job	View copy	Modify	Cancel
			status/log	copy job	copy job
	Job owner	(note 2)		denied	
	U.ADMIN			denied	
	U.NORMAL			denied	denied
	Unauthenticate	denied	denied	denied	denied
	d				
Fax send	Operation:	Create fax send	View fax	Modify fax	Cancel
		job	job	send job	fax send
			status/log		job
	Job owner	(note 2)		denied	
	U.ADMIN			denied	
	U.NORMAL			denied	denied
	Unauthenticate	denied	denied	denied	denied
	d				
Fax	Operation:	Create fax	View fax	Modify fax	Cancel
receive		receive job	receive	receive job	fax
			status/log		receive
					job
	Fax owner	(note 3)		denied	
	U.ADMIN	(note 4)		denied	
	U.NORMAL	(note 4)		denied	denied
	Unauthenticate	(note 4)	denied	denied	denied
	d				

Condition 1: Jobs submitted by unauthenticated users must contain a credential that the TOE can use to identify the Job Owner.

Note 1: Job Owner is identified by a credential or assigned to an authorized User as part of the process of submitting a print Job.

Note 2: Job Owner is assigned to an authorized User as part of the process of initiating a scan, copy, or fax send Job.

Note 3: Job Owner of received faxes is assigned by default. Ownership of received faxes is assigned to U.ADMIN role.

Note 4: PSTN faxes are received from outside of the TOE, they are not initiated by Users of the TOE.

FDP_DSK_EXT.1 Protection of Data on Disk

(for O.STORAGE ENCRYPTION)

Hierarchical to: No other components.

Dependencies: FCS_COP.1(d) Cryptographic operation (AES Data

Encryption/Decryption).

FDP_DSK_EXT.1.1 The TSF shall [selection: perform encryption in

accordance with FCS_COP.1(d), use a self-encrypting Field-Replaceable Nonvolatile Storage Device that is separately CC certified to conform to the FDE EE cPP], such that any Field- Replaceable Nonvolatile Storage Device contains no plaintext User Document Data and no

plaintext Confidential TSF Data.

FDP DSK EXT.1.2 The TSF shall encrypt all protected data without user

intervention.

FDP_FXS_EXT.1 Fax separation

(for O.FAX_NET_SEPARATION)

Hierarchical to: No other components.

Dependencies: No dependencies.

FDP FXS EXT.1.1 The TSF shall prohibit communication via the fax

interface, except transmitting or receiving User Data using

fax protocols.

FDP_RIP.1(a) Subset residual information protection

(for O.IMAGE OVERWRITE)

Xerox VersaLink C605/C505 Security Target

Hierarchical to: No other components.

Dependencies: No dependencies.

FDP_RIP.1.1(a) Refinement: The TSF shall ensure that any previous

information content of a resource is made unavailable by overwriting data upon the deallocation of the resource

from the following objects: **D.USER.DOC**.

6.2.4. Class FIA: Identification and Authentication

FIA_AFL.1 Authentication failure handling

(for O.USER_I&A)

Hierarchical to: No other components.

Dependencies: FIA_UAU.1 Timing of authentication

FIA_AFL.1.1 The TSF shall detect when [selection: [assignment:

positive integer number], an administrator configurable positive integer within [assignment: $\underline{1 - 10}$] unsuccessful authentication attempts occur related to [assignment:

<u>User authentication (with local authentication)</u>].

FIA AFL.1.2 When the defined number of unsuccessful authentication

attempts has been [selection: met, surpassed], the TSF shall [assignment: <u>Identification and authentication of</u>

relevant user is inhibited until TOE is cycled.].

FIA_ATD.1 User attribute definition

(for O.USER_AUTHORIZATION)

Hierarchical to: No other components.

Dependencies: No dependencies.

FIA ATD.1.1 The TSF shall maintain the following list of security

attributes belonging to individual users: [assignment: User

Identifier, User Role].

FIA_PMG_EXT.1 Password Management

(for O.USER I&A)

Hierarchical to: No other components.

- 48 -

Copyright® 2023 by FUJIFILM Business Innovation Corp.

Dependencies: No dependencies.

FIA_PMG_EXT.1.1 The TSF shall provide the following password

management capabilities for user passwords:

"]". ", ", ", ", ", ", ", ", "~"];

 Minimum password length shall be settable by an Administrator, and have the capability to require

passwords of 15 characters or greater;

FIA_UAU.1 Timing of authentication

(for O.USER I&A)

Hierarchical to: No other components.

Dependencies: FIA_UID.1 Timing of identification

FIA_UAU.1.1 Refinement: The TSF shall allow [assignment: <u>storing the</u>

fax data received from public telephone line, storing print data received from print driver] on behalf of the user to be

performed before the user is authenticated.

FIA UAU.1.2 The TSF shall require each user to be successfully

authenticated before allowing any other TSF-mediated

actions on behalf of that user.

FIA_UAU.7 Protected authentication feedback

(for O.USER_I&A)

Hierarchical to: No other components.

Dependencies: FIA UAU.1 Timing of authentication

FIA_UAU.7.1 The TSF shall provide only [assignment: •] to the user

while the authentication is in progress.

FIA_UID.1 Timing of identification

(for O.USER I&A and O.ADMIN ROLES)

Hierarchical to: No other components.

Dependencies: No dependencies.

FIA_UID.1.1 Refinement: The TSF shall allow [assignment: storing the_

<u>fax data received from public telephone line</u>] on behalf of the user to be performed before the user is identified.

FIA UID.1.2 The TSF shall require each user to be successfully

identified before allowing any other TSF-mediated actions

on behalf of that user.

FIA_USB.1 User-subject binding

(for O.USER I&A)

Hierarchical to: No other components.

Dependencies: FIA ATD.1 User attribute definition

FIA_USB.1.1 The TSF shall associate the following user security

attributes with subjects acting on the behalf of that user:

[assignment:

User Identifier, User Role].

FIA USB.1.2 The TSF shall enforce the following rules on the initial

association of user security attributes with subjects acting

on the behalf of users: [assignment: none].

FIA USB.1.3 The TSF shall enforce the following rules governing

changes to the user security attributes associated with subjects acting on the behalf of users: [assignment:

none].

6.2.5. Class FMT: Security Management

FMT_MOF.1 Management of security functions behavior

(for O.ADMIN ROLES)

Hierarchical to: No other components.

Dependencies: FMT SMR.1 Security roles

FMT_SMF.1 Specification of Management Functions

FMT MOF.1.1 Refinement: The TSF shall restrict the ability to

[selection: determine the behavior of, disable, enable,

- 50 -

Copyright® 2023 by FUJIFILM Business Innovation Corp.

modify the behavior of the functions [assignment: <u>List of security functions in Table 14</u>] to **U.ADMIN**.

Table 14 List of Security Functions

Function	Operation
<u>User Authentication</u>	enable, disable
<u>Auditing</u>	<u>enable, disable</u>
Trusted communications	enable, disable,
	modify the behavior
<u>Disk Overwrite</u>	enable, disable
Firmware update	enable, disable
<u>Self Test</u>	<u>enable, disable</u>

FMT_MSA.1 Management of security attributes

(for O.ACCESS_CONTROL and O.USER_AUTHORIZATION)

Hierarchical to: No other components.

Dependencies: FDP ACC.1 Subset access control

FMT_SMR.1 Security roles

FMT_SMF.1 Specification of Management Functions

FMT MSA.1.1 Refinement: The TSF shall enforce the **User Data Access**

Control SFP to restrict the ability to [selection:

change_default, query, modify, delete, [assignment:

<u>creation</u>] the security attributes [assignment: <u>the security</u> <u>attributes listed in Table 15</u>] to [assignment: <u>the roles</u>

listed in Table 15].

Table 15 Security Attributes and Authorized Roles

Security attributes	Operation	Role
User identifier (SA and U.NORMAL)	query, delete,	<u>U.ADMIN</u>
	<u>creation</u>	
User Role (SA and U.NORMAL)	query, modify	<u>U.ADMIN</u>

FMT_MSA.3 Static attribute initialization

(for O.ACCESS_CONTROL and O.USER_AUTHORIZATION)

Hierarchical to: No other components.

Dependencies: FMT MSA.1 Management of security attributes

- 51 -

Copyright® 2023 by FUJIFILM Business Innovation Corp.

FMT SMR.1 Security roles

FMT MSA.3.1 Refinement: The TSF shall enforce the **User Data Access**

Control SFP to provide [selection, choose one of:

restrictive, permissive, [assignment: none]] default values for security attributes that are used to enforce the SFP.

FMT MSA.3.2 Refinement: The TSF shall allow the [selection: *U.ADMIN*,

no role] to specify alternative initial values to override the default values when an object or information is created.

FMT_MTD.1 Management of TSF data

(for O.ACCESS CONTROL)

Hierarchical to: No other components.

Dependencies: FMT_SMR.1 Security roles

FMT_SMF.1 Specification of Management Functions

FMT_MTD.1.1 Refinement: The TSF shall restrict the ability to **perform**

the specified operations on the specified TSF Data to

the roles specified in Table 16.

Table 16 Management of TSF Data

Data	Operation	Authorized
		Role(s)
TSF Data owned by U.NORMAL or	associated with doc	uments or jobs
owned by U.NORMAL.		
<u>U.NORMAL password</u>	<u>modify</u>	U.ADMIN, the
		owning
		U.NORMAL.
TSF Data not owned by a U.NORM.	4 <i>L</i>	
Key Operator password	<u>modify</u>	U.Admin (<u>Key</u>
		<u>Operator</u>)
SA password	<u>modify</u>	U.ADMIN
Data on minimum user password	query, modify	U.ADMIN
<u>length</u>		
Data on Secure Print	query, modify	U.ADMIN
Data on access denial due to	query, modify	U.ADMIN
<u>authentication failure</u>		
Data on On Demand Overwrite	query, modify	U.ADMIN

Data on Customer Engineer	query, modify	U.ADMIN	
operation restriction			
Data on date and time	query, modify	U.ADMIN	
Data on Auto Clear	guery, modify	U.ADMIN	
Data on Report Print	guery, modify	U.ADMIN	
Software, firmware, and related configuration data			
<u>Controller ROM</u>	<u>modify</u>	U.ADMIN	

FMT_SMF.1 Specification of Management Functions

(for O.USER_AUTHORIZATION, O.ACCESS_CONTROL,

and O.ADMIN_ROLES)

Hierarchical to: No other components.

Dependencies: No dependencies.

FMT_SMF.1.1 The TSF shall be capable of performing the following

management functions: [assignment: <u>Security</u> <u>Management Functions listed in Table 17</u>].

Table 17 Security Management Functions

Management Functions	Operation
Registration of U.NORMAL/SA	guery, modify, delete
	<u>creation</u>
Data on User Authentication	<u>query, modify</u>
Key Operator Password	<u>modify</u>
Data on Secure Print	guery, modify
Data on trusted communications	<u>query, modify</u>
Data on date and time	guery, modify
Data on auditing	guery, modify
<u>Data on Disk Overwrite</u>	<u>query, modify</u>
Data on On Demand Overwrite	guery, modify
Data on Customer Engineer operation	guery, modify
<u>restriction</u>	
Data on Self Test	guery, modify
Data on access denial due to	query, modify
authentication failure	
Data on minimum user password length	guery, modify
Data on Auto Clear	guery, modify
Data on firmware update	query, modify

Data on Report Print	query, modify
Controller ROM	<u>modify</u>

FMT_SMR.1 Security roles

(for O.ACCESS CONTROL, O.USER AUTHORIZATION,

and O.ADMIN ROLES)

Hierarchical to: No other components.

Dependencies: FIA_UID.1 Timing of identification

FMT SMR.1.1 Refinement: The TSF shall maintain the roles **U.ADMIN**

(U.ADMIN, SA, Key Operator), U.NORMAL.

FMT SMR.1.2 The TSF shall be able to associate users with roles.

6.2.6. Class FPT: Protection of the TSF

FPT_KYP_EXT.1 Protection of Key and Key Material

(for O.KEY_MATERIAL)

Hierarchical to: No other components.

Dependencies: No dependencies.

FPT_KYP_EXT.1.1 Refinement: The TSF shall not store plaintext keys that

are part of the keychain specified by FCS_KYC_EXT.1 in any Field-Replaceable Nonvolatile Storage Device.

FPT_SKP_EXT.1 Protection of TSF Data

(for O.COMMS PROTECTION)

Hierarchical to: No other components.

Dependencies: No dependencies.

FPT_SKP_EXT.1.1 The TSF shall prevent reading of all pre-shared keys,

symmetric keys, and private keys.

FPT_STM.1 Reliable time stamps

(for O.AUDIT)

Hierarchical to: No other components.

Dependencies: No dependencies.

- 54 -

Copyright® 2023 by FUJIFILM Business Innovation Corp.

FPT_STM.1.1 The TSF shall be able to provide reliable time stamps.

FPT_TST_EXT.1 TSF testing

(for O.TSF_SELF_TEST)

Hierarchical to: No other components.

Dependencies: No dependencies.

FPT TST EXT.1.1 The TSF shall run a suite of self-tests during initial start-

up (and power on) to demonstrate the correct operation of

the TSF.

FPT_TUD_EXT.1 Trusted Update

(for O.UPDATE_VERIFICATION)

Hierarchical to: No other components.

Dependencies: FCS_COP.1(b) Cryptographic Operation (for signature

generation/verification),

FCS COP.1(c) Cryptographic operation (Hash Algorithm).

FPT_TUD_EXT.1.1 The TSF shall provide authorized administrators the

ability to query the current version of the TOE

firmware/software.

FPT TUD EXT.1.2 The TSF shall provide authorized administrators the

ability to initiate updates to TOE firmware/software.

FPT_TUD_EXT.1.3 The TSF shall provide a means to verify

firmware/software updates to the TOE using a digital signature mechanism and [selection: published hash, no

other functions] prior to installing those updates.

6.2.7. Class FTA: TOE Access

FTA_SSL.3 TSF-initiated termination

(for O.USER I&A)

Hierarchical to: No other components.

Dependencies: No dependencies.

FTA SSL.3.1 The TSF shall terminate an interactive session after a

[assignment:

Auto Clear time for the control panel: 10 to 900 seconds

Login timeout for the Web UI: one to 240 minutes

There is no inactive time with printer driver

].

6.2.8. Class FTP: Trusted Paths/Channels

FTP_ITC.1 Inter-TSF trusted channel

(for O.COMMS_PROTECTION, O.AUDIT)

Hierarchical to: No other components.

Dependencies: [FCS IPSEC EXT.1 Extended: IPsec selected, or

FCS_TLS_EXT.1 Extended: TLS selected, or FCS_SSH_EXT.1 Extended: SSH selected, or FCS_HTTPS_EXT.1 Extended: HTTPS selected].

FTP_ITC.1.1 Refinement: The TSF shall **use** [selection: IPsec, SSH,

TLS, TLS/HTTPS] to provide a trusted communication channel between itself and authorized IT entities supporting the following capabilities: [selection:

authentication server, [assignment: <u>Audit Log Server, Mail Server</u>] that is logically distinct from other communication channels and provides assured identification of its end points and protection of the channel data from **disclosure** and detection of modification of the channel data.

FTP_ITC.1.2 Refinement: The TSF shall permit the TSF, **or the**

authorized IT entities, to initiate communication via the

trusted channel

FTP ITC.1.3 Refinement: The TSF shall initiate communication via the

trusted channel for [assignment: mail service, and audit

transmission service].

FTP_TRP.1(a) Trusted path (for Administrators)

(for O.COMMS_PROTECTION)

Hierarchical to: No other components.

Dependencies: [FCS IPSEC EXT.1 Extended: IPsec selected, or

FCS_TLS_EXT.1 Extended: TLS selected, or FCS_SSH_EXT.1 Extended: SSH selected, or FCS_HTTPS_EXT.1 Extended: HTTPS selected].

FTP TRP.1.1(a) Refinement: The TSF shall **use [selection, choose at**

least one of: *IPsec, SSH, TLS, TLS/HTTPS*] to provide a trusted communication path between itself and remote administrators that is logically distinct from other communication paths and provides assured identification of its end points and protection of the communicated data from disclosure and detection of modification of the

communicated data.

FTP TRP.1.2(a) Refinement: The TSF shall permit **remote administrators**

to initiate communication via the trusted path

FTP TRP.1.3(a) Refinement: The TSF shall require the use of the trusted

path for initial administrator authentication and all

remote administration actions.

FTP_TRP.1(b) Trusted path (for Non-administrators)

(for O.COMMS_PROTECTION)

Hierarchical to: No other components.

Dependencies: [FCS IPSEC EXT.1 Extended: IPsec selected, or

FCS_TLS_EXT.1 Extended: TLS selected, or FCS_SSH_EXT.1 Extended: SSH selected, or FCS_HTTPS_EXT.1 Extended: HTTPS selected].

FTP_TRP.1.1(b) Refinement : The TSF shall **use [selection, choose at**

least one of: *IPsec, SSH, TLS, TLS/HTTPS*] to provide a trusted communication path between itself and remote users that is logically distinct from other communication paths and provides assured identification of its end points and protection of the communicated data from disclosure and detection of modification of the communicated

data.

FTP_TRP.1.2(b)	Refinement: The TSF shall permit [selection: <i>the TSF</i> , <i>remote users</i>] to initiate communication via the trusted path
FTP_TRP.1.3(b)	Refinement: The TSF shall require the use of the trusted path for initial user authentication and all remote user actions.

6.3. Security Assurance Requirements

The requirements for the TOE security assurance are described in Table 18.

Table 18 Security Assurance Requirements

Assurance Class	Assurance Components	Assurance Components Description
	ASE_CCL.1	Conformance claims
	ASE_ECD.1	Extended components
		definition
	ASE_INT.1	ST introduction
Security Target	ASE_OBJ.1	Security objectives for the
Evaluation		operational environment
Lvaluation	ASE_REQ.1	Stated security
		requirements
	ASE_SPD.1	Security Problem Definition
	ASE_TSS.1	TOE Summary
		Specification
Development	ADV_FSP.1	Basic functional
		specification
Guidance Documents	AGD_OPE.1	Operational user guidance
	AGD_PRE.1	Preparative procedures
Life-cycle support	ALC_CMC.1	Labelling of the TOE
	ALC_CMS.1	TOE CM coverage
Tests	ATE IND 1	Independent testing –
	ATE_IND.1	Conformance
Vulnerability	AVA_VAN.1	Vulnerability survey
assessment		

The rationale for choosing these security assurance requirements is that they define a minimum security baseline that is based on the anticipated threat level of the attacker, the security of the Operational Environment in which the TOE is deployed, and the relative value of the TOE itself.

6.4. Security Requirement Rationale

6.4.1. Dependencies of Security Functional Requirements

Table 19 describes the functional requirements that security functional requirements depend on and those that do not and the reason why it is not problematic even if dependencies are not satisfied.

Table 19 Dependencies of Functional Security Requirements

Functional Requirements	Dependencies of Functional Requirements					
Requirement and its name	Requirement specified in PP	Un-fulfilled requirement and its rationale	Fulfil ment			
FAU_GEN.1	FPT_STM.1	-	OK			
Audit data generation						
FAU_GEN.2	FAU_GEN.1	-	OK			
User identity association	FIA_UID.1					
FAU_STG_EXT.1	FAU_GEN.1	-	OK			
Extended: External audit trail	FTP_ITC.1					
storage						
FCS_CKM.1(a)	[FCS_COP.1(b), or	-	OK			
Cryptographic key generation	FCS_COP.1(i)]					
(asymmetric keys)	FCS_CKM_EXT.4					
FAU_SAR.1	FAU_GEN.1	-	OK			
Audit review						
FAU_SAR.2	FAU_SAR.1	-	OK			
Restricted audit review						
FAU_STG.1	FAU_GEN.1	-	OK			
Protected audit trail storage						
FAU_STG.4	FAU_STG.1	-	OK			
Prevention of audit data loss						
FCS_CKM.1(b)	[FCS_COP.1(a), or	-	OK			
Cryptographic key generation	FCS_COP.1(d), or					
(symmetric keys)	FCS_COP.1(e), or					
	FCS_COP.1(f), or					
	FCS_COP.1(g), or					
	FCS_COP.1(h)]					
	FCS_CKM_EXT.4					
	FCS_RBG_EXT.1					

Functional Requirements	Dependencies of Functional Requirements						
Requirement and its name	Requirement specified in PP	Un-fulfilled requirement and its rationale	Fulfil ment				
FCS_CKM.4 Cryptographic key destruction	[FCS_CKM.1(a), or FCS_CKM.1(b)]	-	OK				
FCS_CKM_EXT.4 Extended: Cryptographic key material destruction	[FCS_CKM.1(a), or FCS_CKM.1(b)] FCS_CKM.4	-	ОК				
FCS_COP.1(a) Cryptographic operation (symmetric encryption/decryption)	FCS_CKM.1(b) FCS_CKM_EXT.4	-	ОК				
FCS_COP.1(b1) Cryptographic operation (signature generation/verification)	FCS_CKM.1(a) FCS_CKM_EXT.4	Since public key pair, which is used for signature verification of the firmware, is created by the vendor outside of TOE and TOE doesn't preserve the private key, the public key pair doesn't depend on FCS_CKM.1(a) and FCS_CKM_EXT.4.	No depend ency				
FCS_COP.1(b2) Cryptographic operation (signature generation/verification)	FCS_CKM.1(a) FCS_CKM_EXT.4	-	ОК				
FCS_COP.1(c1) Cryptographic operation (hash algorithm)	None	-	-				
FCS_COP.1(c2) Cryptographic operation (hash algorithm)	None	-	-				

Functional Requirements	Dependencies of Functional Requirements					
Requirement and its name	Requirement specified in PP	Un-fulfilled requirement and its rationale	Fulfil ment			
FCS_COP.1(d)	CS_CKM.1(b)	-	OK			
Cryptographic operation	FCS_CKM_EXT.4					
(AES data encryption/decryption)						
FCS COP.1(f)	CS_CKM.1(b)	_	OK			
Cryptographic operation (key encryption)	FCS_CKM_EXT.4					
FCS_COP.1(g)	CS_CKM.1(b)	-	OK			
Cryptographic operation (for	FCS_CKM_EXT.4					
keyed-hash message						
authentication)						
FCS_HTTPS_EXT.1	FCS_TLS_EXT.1	-	OK			
Extended: HTTPS selected FCS KYC EXT.1	[FCS COP.1(e), or		OK			
Extended: Key chaining	FCS_SMC_EXT.1, or	_	OK			
Exteriord. Rey chairing	FCS COP.1(i), or					
	FCS_KDF_EXT.1, and/or					
	FCS_COP.1(f)]					
FCS_RBG_EXT.1	None		-			
Extended: Cryptographic						
operation (random bit						
generation)						
FCS_TLS_EXT.1	FCS_CKM.1(a)	-	OK			
Extended: TLS selected	FCS_COP.1(a)					
	FCS_COP.1(b)					
	FCS_COP.1(c)					
	FCS_COP.1(g) FCS_RBG_EXT.1					
FDP ACC.1	FDP ACF.1	_	OK			
Subset access control	1.51_/(01.1					
FDP ACF.1	FDP ACC.1	-	OK			
Security attribute-based	FMT MSA.3					
access control	_					
FDP_DSK_EXT.1	FCS_COP.1(d)	-	OK			

Functional Requirements	Dependencies of Functional Requirements					
Requirement and its name	Requirement specified in PP	Un-fulfilled requirement and its rationale	Fulfil ment			
Extended: Protection of data						
on disk	N.					
FDP_FXS_EXT.1	None		-			
Extended: Fax separation	N.					
FDP_RIP.1(a) Subset residual information protection	None		-			
FIA AFL.1	FIA UAU.1		OK			
Authentication failure handling	FIA_OAO.1	-	OK			
FIA ATD.1	None		-			
User attribute definition						
FIA_PMG_EXT.1 Extended: Password	None		-			
management			OK			
FIA_UAU.1 Timing of authentication	FIA_UID.1	-	UK			
FIA UAU.7	FIA UAU.1	_	OK			
Protected authentication feedback	TIA_UAU.T		OK			
FIA UID.1	None		_			
Timing of authentication						
FIA_USB.1	FIA_ATD.1	-	OK			
User-subject binding						
FMT_MOF.1	FMT_SMF.1	-	OK			
Management of security	FMT_SMR.1					
functions behavior						
FMT_MSA.1	FDP_ACC.1	-	OK			
Management of security	FMT_SMF.1					
attributes	FMT_SMR.1					
FMT_MSA.3	FMT_MSA.1	-	OK			
Static attribute initialization	FMT_SMR.1					
FMT_MTD.1	FMT_SMF.1	-	OK			
Management of TSF data	FMT_SMR.1					

Functional Requirements	Dependencies of Functional Requirements					
Requirement and its name	Requirement specified in PP	Un-fulfilled requirement and its rationale	Fulfil ment			
FMT_SMF.1	None		-			
Specification of management functions						
FMT_SMR.1	FIA UID.1	-	OK			
Security roles	_					
FPT_KYP_EXT.1	None	1	-			
Extended: Protection of key						
and key material						
FPT_SKP_EXT.1	None		-			
Extended: Protection of TSF						
data						
FPT_STM.1	None		-			
Reliable time stamps						
FPT_TST_EXT.1	None		-			
Extended: TSF testing						
FPT_TUD_EXT.1	FCS_COP.1(b)	-	OK			
Extended: Trusted update	FCS_COP.1(c)					
FTA_SSL.3	None		-			
TSF-initiated termination		T				
FTP_ITC.1	[FCS_IPSEC_EXT.1, or	-	OK			
Inter-TSF trusted channel	FCS_TLS_EXT.1, or					
	FCS_SSH_EXT.1, or					
	FCS_HTTPS_EXT.1]					
FTP_TRP.1(a)	[FCS_IPSEC_EXT.1, or	-	OK			
Trusted path (for	FCS_TLS_EXT.1, or					
administrators)	FCS_SSH_EXT.1, or					
	FCS_HTTPS_EXT.1]					
FTP_TRP.1(b)	[FCS_IPSEC_EXT.1, or	-	OK			
Trusted path (for non-	FCS_TLS_EXT.1, or					
administrators)	FCS_SSH_EXT.1, or					
	FCS_HTTPS_EXT.1]					

6.4.2. Security Assurance Requirements Rationale

The rationale for choosing these security assurance requirements is that they define a minimum security baseline that is based on the anticipated threat level of the attacker, the security of the Operational Environment in which the TOE is deployed, and the relative value of the TOE itself. The assurance activities throughout the ST are used to provide tailored guidance on the specific expectations for completing the security assurance requirements.

7. TOE SUMMARY SPECIFICATION

This chapter describes the summary specifications of the security functions provided by the TOE.

7.1. Security Functions

Table 20 shows security functional requirements and the corresponding TOE security functions. The security functions described in this section satisfy the TOE security functional requirements specified in section 6.1 of this ST.

Table 20 Security Functional Requirements and the Corresponding TOE Security Functions

Security functions

		Security functions							
SFRs	Identification and authentication	Security audit	Access control	Security management	Trusted operation	Data encryption	Trusted communications	PSTN Fax-Network Separation	Overwrite Hard Disk
FAU_GEN.1		✓							
FAU_GEN.2		✓							
FAU_STG_EXT.1		✓							
FAU_SAR.1		✓							
FAU_SAR.2		✓							
FAU_STG.1		✓							
FAU_STG.4		✓							
FCS_CKM.1(a)						✓			
FCS_CKM.1(b)						✓			
FCS_CKM.4						✓			
FCS_CKM_EXT.4						✓			
FCS_COP.1(a)						✓			
FCS_COP.1(b1)						✓			
FCS_COP.1(b2)						✓			
FCS_COP.1(c1)						✓			

		Security functions							
SFRs	Identification and authentication	Security audit	Access control	Security management	Trusted operation	Data encryption	Trusted communications	PSTN Fax-Network Separation	Overwrite Hard Disk
FCS_COP.1(c2)	_	•,		•,	'	<u> </u>	'		
FCS_COP.1(d)						✓			
FCS_COP.1(t)						√			
FCS_COP.1(g)						· ✓			
FCS_HTTPS_EXT.1						•	√		
FCS_KYC_EXT.1						√			
FCS_RBG_EXT.1						✓	√		
FCS_TLS_EXT.1							√		
FDP_ACC.1			√						
FDP_ACF.1			✓						
FDP_DSK_EXT.1						✓			
FDP_FXS_EXT.1								✓	
FDP_RIP.1(a)									✓
FIA_AFL.1	✓								
FIA_ATD.1	✓								
FIA_PMG_EXT.1	✓								
FIA_UAU.1	✓								
FIA_UAU.7	✓								
FIA_UID.1	✓								
FIA_USB.1	✓								
FMT_MOF.1				✓					
FMT_MSA.1				✓					
FMT_MSA.3				✓					
FMT_MTD.1				✓	✓				
FMT_SMF.1				✓	✓				
FMT_SMR.1				✓					

		Security functions							
	Identification and authentication	Security audit	Access control	Security management	Trusted operation	Data encryption	Trusted communications	PSTN Fax-Network Separation	Overwrite Hard Disk
SFRs	Iden	Sec	Acc	Sec	Trus	Data	Trus	PST	Ove
FPT_KYP_EXT.1						✓			
FPT_SKP_EXT.1				✓					
FPT_STM.1		✓							
FPT_TST_EXT.1					✓				
FPT_TUD_EXT.1					✓				
FTA_SSL.3	✓								
FTP_ITC.1							✓		
FTP_TRP.1(a)							✓		
FTP_TRP.1(b)							✓		

7.1.1. Identification and Authentication

The identification and authentication function is the function to identify and authenticate a user by having the user enter a user ID and password from the control panel and Web UI(*)of the user client so that only certain authorized users are granted permissions to use the functions of the MFD.

User information registered in the MFD is used for identification and authentication.

(*): MFD server function via Web browser of the general user and system administrator clients. Although it is provided as the name of "Embedded Web Server" on the product, it will be referred to as Web UI in this document from this section onward.

(1) FIA AFL.1 Authentication failure handling

The TOE authenticates users before they access the TOE. The TOE has the function to handle authentication failures when a user attempts to be authenticated. This function detects failed local authentication attempts made by the user. When the number of consecutive failed authentication attempts of the user reaches the number

(1- 10), which is set as the maximum allowable number of failures, the TOE does not accept an identification and authentication request of the user until the TOE is turned off and on again.

[Related TSFI]

Identification and authentication of control panel Identification and authentication of Web UI External Audit Server

(2) FIA ATD.1 User attribute definition

FIA_USB.1 User-subject binding

The TOE defines a user ID and a role as attributes for each user and assign the attributes to an identified and authenticated user.

[TSFI related to FIA ATD.1]

Management functions of Web UI

[TSFI related to FIA USB.1]

Identification and authentication of control panel Identification and authentication of Web UI External Audit Server

(3) FIA PMG EXT.1 Password Management

In the TOE, when a Key Operator's password is changed and when the password of a user authenticated by local authentication is newly created or changed, it is possible to create a password by combining the following characters.

Characters that can be used for a password:

A system administrator can set the required minimum length of the password to a number between 0 to 63. Based on this setting, the TOE can set a lower limit of the password length to 15.

[Related TSFI]

Management functions of Web UI

(4) FIA_UAU.1 Timing of authentication

FIA UID.1 Timing of identification

The TOE supports local authentication as the user identification and authentication method.

There are three types of interfaces that require user identification and authentication: the control panel, web browser of the user client and the external audit server.

The TOE prompts a user to enter his/her ID and password via a web browser of the user client or the control panel before permitting him/her to operate the MFD function. The entered user ID and password are verified against the user data registered in the TOE.

The audit server invokes a PowerShell script which was prepared by the system administrator. The PowerShell script contains system administrators' IDs and passwords. Invoking the script sends the IDs and passwords from the audit server to the TOE via https, and the TOE performs identification and authentication using the received IDs and passwords.

On the interface which requires identification and authentication, the identification (FIA_UID.1) and authentication (FIA_UAU.1) are simultaneously performed, and the operation on the TOE is allowed only when both identification and authentication succeed.

The print data, which was generated by Secure Print function of the printer driver on the client PC, contains an ID specified by the printer driver. TOE performs just identification with the specified ID when receiving the print data.

When receiving fax data via the public telephone line, the TOE receives the fax data without user identification and authentication.

[Related TSFI]

Identification and authentication of control panel Identification and authentication of Web UI Printer driver
External Audit Server
Public phone line

(5) FIA UAU.7 Protected authentication feedback

The TOE provides the function to display the same number of bullets (●) as the password characters entered on the control panel or web browser in order to hide the password at the time of user authentication.

[Related TSFI]

Identification and authentication of control panel Identification and authentication of Web UI

(6) FTA SSL.3 TSF-initiated termination

The TOE clears the login information (authentication session) and prompts a user to re-authenticate if Web UI has not been accessed from a web browser for a specified period of time (settable from one to 240 mins).

In addition, when there is no operation from the control panel for a specified period of time (the settable time ranges from 10 to 900 seconds), the setting on the control panel is cleared and the screen returns to the authentication screen.

The session with the printer driver is not retained. The session ends immediately after a print request is processed.

[Related TSFI]

Identification and authentication of control panel Identification and authentication of Web UI

7.1.2. Security Audit

The security audit function offers a means to track and record the events of when, who, and which actions all TOE users carried out (user operation, device failure, configuration change etc.) according to the Security Audit Log setting configured by a system administrator.

(1) FAU GEN.1 Audit data generation

FAU GEN.2 User identity association

The TOE records auditable events shown in Table 21, such as job completion, failed user identification and authentication attempts, and use of security management functions by identified and authenticated users, in the audit log. The date and time when the event occurred, the type of the event, the user who caused the event (if known), and the result of the event are recorded in the audit data of each event. When the TOE records a defined auditable event in the audit log, the TOE associates the event with the identification information of the user who caused the event.

[Related TSFI]

Identification and authentication of control panel

Identification and authentication of Web UI

Printer driver

Management functions of control panel

Management functions of Web UI

Power button

Copy, print, scan, fax, and received fax document printing functions of control panel Job status and log display functions of control panel

Function of Web UI to display the JOB status and log

External Audit Server

Firmware update function of Web UI

Public phone line

Table 21 Details of Security Audit Log

Auditable Events	Names of auditable events to	Description
	be logged	
Start-up and	System Status/ Started normally	
shutdown of the	(cold boot),	
audit functions	System Status/ Started normally	
	(warm boot),	
	Shutdown requested	
Job completion	Job Status/ Completed,	Print
	Job Status/ Canceled by User	Сору
		Scan
		Fax
		Mailbox
Unsuccessful User	Login/ Failed	
authentication	(Invalid UserID),	
Unsuccessful User	Login/ Failed	
identification	(Invalid Password)	
(control panel , Web		
UI and Audit		
Server)		
Unsuccessful User	Job Status/ Print /Aborted	
identification		
(printer driver)		
Use of	Device Settings/ View Security	
management	Setting	
functions	Device Settings/ Change	
	Security Setting	
	Device Settings/ Switch	
	Authentication Mode	
	Device Settings/ Edit User	
	["ID", "Password", and "Name"	
	are recorded as modified	
	attributes.]	
	Device Settings/ Add User	
	Device Settings/ Delete User	
	Device Config/ Software	
	Audit Policy/ Audit Log/ Enable,	
	Audit Policy/ Audit Log/ Disable	

Modification to the group of Users that	Device Settings/ Edit User	
are part of a role	["Role" is recorded as modified attributes.]	
Changes to the time	Device Settings / Adjust Time	
Failure to establish	Communication / Trusted	Failed [Protocol,
session (TLS)	Communication	destination and the
		reason of failure are
		recorded]

(2) FAU SAR.1 Audit review

After logging in to the Web UI, the system administrator can read all audit logs stored inside the TOE by using the Web UI.

Audit log is downloaded as a tab-delimited text file. When downloading audit logs, TLS communication must be enabled.

[Related TSFI]

Management functions of Web UI

(3) FAU_SAR.2 Restricted audit review

The function to read audit logs stored inside the TOE are restricted to the authenticated system administrator. Also, audit logs can be accessed only from the web browser and can not be accessed from the control panel.

[Related TSFI]

Management functions of Web UI

(4) FAU STG.1 Protected audit trail storage

Access to audit logs stored inside the TOE is for reading only, there is no delete or modify function. This protects audit logs from unauthenticated deletion and modification.

[Related TSFI]

Management functions of Web UI

(5) FAU STG.4 Prevention of audit data loss

Audit logs stored inside the TOE are stored up to 15,000 logs. When audit logs become full, the oldest recorded audit log is overwritten and new audit log is recorded without loss.

[Related TSFI]

Identification and authentication of control panel

Identification and authentication of Web UI

Printer driver

Management functions of control panel

Management functions of Web UI

Power button

Copy, print, scan, fax, and received fax document printing functions of control panel Job status and log display functions of control panel

Function of Web UI to display the JOB status and log

External Audit Server

Firmware update function of Web UI

Public phone line

(6) FAU STG EXT.1 Extended: External Audit Trail Storage

All the security audit log data is sent to an external audit server as a tab-delimited text file in accordance with the request from the server. When sending to an external audit server, the data is encrypted with TLS/HTTPS.

Only authenticated system administrators can retrieve security audit log data.

The maximum number of audit log target events temporarily stored in the TOE internally and the behavior when the events exceed the maximum number are described in (5) FAU_STG.4.

[Related TSFI]

External Audit Server

(7) FPT STM.1 Reliable time stamps

The TOE provides the function to issue the time stamp using TOE's clock function when the defined auditable event is recorded in the audit log.

As specified in FMT MTD.1, only system administrators can change the clock setting.

[Related TSFI]

Follow the related TSFI of FAU GEN.1, FAU GEN.2

7.1.3. Access Control

Only the authenticated and identified user can use the following functions. Available functions depend on the interface that accesses the TSF. Note that on the printer driver, TOE performs only identification but not authentication.

- a) Functions controlled by the MFD control panel
 Copy, fax (send), scan, print (*), device condition display, job status and log display, and referring to / changing the TOE setting data (system administrators only)
 (*) Selecting Secure Print as the job type on the printer driver is required. Otherwise, the print job cannot be printed. And authentication on the control panel is required prior to having printed sheets.
- b) Functions controlled by Web UI
 Device condition display, job status and log display, and referring to / changing the
 TOE setting data (system administrators only), and firmware update function (only system administrator)
- c) Functions that use the printer driver of the user client When a user sends a print request from the printer driver of the user's client in which Secure Print is selected, the MFD decomposes the received data into bitmap data and stores the data in the internal repository as secure print according to the user ID if the identification are successful.

(1) FDP ACC.1 Subset access control

FDP_ACF.1 Security attribute based access control

The TOE controls access to the jobs and document data of each basic function in accordance with Tables 12 and 13. For the notes in brackets at the ends of the following sentences, refer to the notes of Tables 12 and 13.

The user who started each function is assigned as the owner of the job and document data of the function. Only the owner of the document data can view and modify the document. The owner or system administrator can delete document data. On Demand Overwrite function is the only method allowed for system administrator to delete the stored document data of secure print. The stored document data of received fax can be deleted by On Demand Overwrite operation by system administrator, or deleted automatically after printed out by the operation of a system administrator who is assigned as the owner. Viewing jobs is permitted for the owner, system administrators, and normal users. Deleting jobs can be done by the owner or system administrators, while canceling and deleting receiving fax job are allowed only for system administorators. The print data that is being transmitted from the client PC can be cancelled and deleted by the owner and system administrators.

Print data that is submitted by unauthenticated users from the client computer contains a user ID to identify the user. (condition 1).

Regarding the print function, a user ID, which will be used to identify the user of the function, is included in the print data sent by the client computer. The owner of the print job is identified with the user ID (note 1).

Regarding scan, copy, and fax send functions' jobs, the user ID logged in to the control panel is assigned as the job owner (note 2).

Regarding fax jobs that are in progress and the stored data of a received fax, system administrators are assigned as the job owners. (note 3)

Because Jobs and data of received faxes are sent from outside of the TOE, no TOE user can create jobs or data of received faxes. (note 4)

The print and fax receive do not provide the function of editing document data. The temporalily stored document data of scan, copy, fax send can be modified (adding pages) only by the owner.

The function to modify the jobs of print, scan, copy, fax send, and fax receive are not provided.

[Related TSFI]

Printer driver

Copy, print, scan, and fax functions of control panel Function of control panel to display the job status and log

On Demand Overwrite of Web UI

Function of Web UI to display the job status and log

Public phone line

7.1.4. Security management

(1) FMT MOF.1 Management of security functions behavior

FMT MTD.1 Management of TSF data

FMT SMF.1 Specification of Management Functions

FMT MSA.1 Management of security attributes

FMT_MSA.3 Static attribute initialization

FMT SMR.1 Security roles

The TOE provides identified and authenticated system administrators with user interfaces to refer to and change settings of security management functions shown in Table 22 that are related to the TOE security functions and to customize detailed settings of each function.

Identified and authenticated general users can only change their own passwords.

As shown above, the required security management functions are satisfied.

As in Table 12 and Table 13, the TOE sets the ID of the user who started each basic function as the default value of the ID of the owner of the job and document data of

each function. For details, refer to "7.1.3. Access Control (1) FDP_ACC.1 Subset access control FDP_ACF.1 Security attribute based access control."

The TOE associates the roles of the Key Operator, SA, system administrator, and general user to the legitimate users and maintains the association. Roles are linked to each user ID, and TOE associates the logged-in user with the role corresponding to the user ID.

In the TOE, the default value of the user role, which is a security attribute, is the general user.

[TSFI related to FMT SMR.1]

Identification and authentication of Web UI

Identification and authentication of control panel

[TSFI related to FMT_MOF.1,FMT_MSA.1, FMT_SMR.1 and FMT_SMF.1]

Management functions of Web UI

[TSFI related to FMT MTD.1 and FMT SMF.1]

Management functions of control panel

Management functions of Web UI

[TSFI related to FMT MSA.3]

Printer driver

Copy, scan, and fax functions of control panel

Public phone line

Table 22 Security management functions and their operationable UIs

Security management item	Control	Web UI
	panel	
Refer to the setting of Overwrite Hard Disk, enable/disable	-	✓
it		
Refer to the setting of access denial due to authentication	-	✓
failure of the normal users/system administrators,		
enable/disable it, and set the allowable number of failures		
Set the password of the Key Operator (Only the Key	-	✓
Operator is privileged.)		
Create a user, and refer to, and delete the ID, and setting	-	✓
the password.		
Refer to the assigned role of the user and change the role		
to SA or normal user		
Refer to and set the minimum password length	-	✓
Refer to the setting of communication data encryption,	-	✓
enable/disable it, and configured the detailed settings.		

Refer to the setting of TLS certificate and create/update the	-	✓
certificate		
Refer to the setting of User Authentication and	-	✓
enable/disable Local Authentication		
Refer to the setting of Secure Print and configure the	-	-
settings of store/print		
Refer to and set date and time	✓	✓
Refer to the setting of Self Test and enable/disable it	-	✓
Refer to the setting of firmware update and enable/disable it	-	✓
Refer to and set Auto Clear of Control Panel and Web UI	-	✓
Refer to the setting of Report Print and select whether to	-	-
allow only the system administrators / all users to use the		
function		
Refer to and configure the setting of Customer Engineer	-	✓
Operation Restriction (enable/disable the function and set		
password for maintenance)		
Refer to the setting of the security audit function, and	-	✓
configure the settings (including enable/disable the		
function)		
Refer to the setting of On Demand Overwrite function, and	-	✓
enable/disable the function, and specify the delete time.		

(2) FPT SKP EXT.1 Protection of TSF Data

The TOE stores a KEK (Key Encryption Key) in plaintext in NVRAM2, but the TOE does not provide an interface to read the KEK to any users. The circuit board which NVRAM2 is soldered to is not for storage.

A DEK (Data Encryption Key) is encrypted with KEK in AES-CBC and is stored in NVRAM1 and HDD. The one in HDD is a backup.

When the TOE is turned on, the encrypted DEK stored in NVRAM1 is decrypted with a KEK stored in NVRAM2. While the TOE is in operation, the DEK is stored in DRAM in plaintext.

The TOE does not provide an interface to read the plaintext DEK stored in DRAM to any users. The plaintext DEK stored in DRAM is destroyed when the TOE is turned off.

Certificates with secret keys used for TLS communications, etc. are encrypted with the mechanism described in 7.1.6 (15) and stored in the NVRAM1. The interface to read the secret keys is not provided to any users.

The TLS session key and TLS EC Diffie-Hellman secret key used for communication are stored in the DRAM in plaintext, but the interface to read the plaintext session keys stored in the DRAM is not provided to any users. The plaintext session key is destroyed when the TOE is turned off.

[Related TSFI]

None

7.1.5. Trusted Operation

(1) FPT TST EXT.1 TSF testing

The TSF is realized by a firmware: Controller ROM. Verification of the integrity of the firmware guarantees the proper operation of the TSF.

When the TOE is turned on, it calculates the 4 byte checksum of Controller ROM to verify whether the checksums match the specified value. When an error occurs, an error message is displayed on the control panel, and the TOE cancels the startup. The TOE operates health tests described in [1]11.3 on the DRBG. When the test is failed, the TOE displays an error message on the control panel and cancels the startup. The specification of the DRBG is described in 7.1.6.

[Related TSFI]

Power button

(2) FPT TUD EXT.1 Trusted Update

FMT_MTD.1 Management of TSF data

FMT SMF.1 Specification of Management Functions

The system administrators can see the current version of the firmware that configures the TOE on the control panel by operating it or on paper by printing the configuration report.

Only identified and authenticated system administrators can update the firmware by sending a binary file that contains Controller ROM to the TOE from the Web UI of a system administrator's client computer.

When the TOE receives a binary file that contains firmware sent from the Web UI of a system administrator's client computer, the TOE verifies the digital signature attached to the binary file. When the verification fails, the update is cancelled, an error message is displayed ont the control panel, and the TOE stops. The digital signature attached to the binary file is a RSASSA-PKCS1-v1.5 digital signature that is made by hashing the binary file with SHA-256 and encrypting the hash value with a 2048-bit secret key. Therefore, in order to verify the digital signature, 1) decrypt the digital signature attached to the binary file with the RSA public key for firmware signature verification, 2) hash the binary file with SHA-256, and 3) compare the decrypted value and the hash value. When the two values are the same, verification is successful and if not, verification is failed.

[TSFI related to FPT TUD EXT.1]

Function of control panel to confirm the firmware version Firmware update function of Web UI

[TSFI related to FMT_MTD.1 and FMT_SMF.1]

Firmware update function of Web UI

7.1.6. Data Encryption

(1) FCS_CKM.1(a) Cryptographic Key Generation (for asymmetric keys)
An elliptic curve key described in [2] is used as the asymmetric key for the key
establishment (EC Diffie-Hellman) in TLS encrypted communication. Methods to
generate an elliptic curve key shall follow [3] 5.6.1.2.2 and [2] Appendix B.4.2. TLS
EC Diffie-Hellman secret key is a random number generated by AES-256 CTR DRBG
described in (14) seeded with values generated by Linux /dev/random. Supported
elliptic curves are P-256, P-384, and P-521 as described in [2] Appendix D, and the
elliptic curve to be used is decided in TLS negotiation.

The TOE uses an elliptic curve key described in [2] or an RSA key described in [4] as the asymmetric key for the TLS server certificate. These asymmetric keys are generated on the user request from Web UI. Methods to generate an elliptic curve key shall follow [3] 5.6.1.2.2 and [2] Appendix B.4.2. Methods to generate an RSA key shall follow [4] 6.3.1.3. The prime number used in the procedure shall be generated following [2] B.3.3. Supported elliptic curves are P-256, P-384, and P-521 as described in [2] Appendix D, and supported RSA key sizes are 2048-bit and 3072-bit. The user selects one and requests to generate a key on Web UI. AES-256 CTR DRBG described in (14) is used to generate random probable primes.

The TOE does not make any changes to the above key generation methods and does not use any other methods.

[Related TSFI]

Identification and authentication of Web UI

Printer driver

Management functions of Web UI

Scan function of control panel

Function of Web UI to display the JOB status and log

External audit server

Firmware update function of Web UI

(2) FCS_CKM.1(b) Cryptographic Key Generation (symmetric keys)

The TOE uses random numbers that consist of arbitrary number of bits for the DEK and the session keys for trusted communications. Specifically, a 256-bit number for

the DEK, a 256-bit number for the KEK to encrypt the DEK, a 128 to 256-bit number (depends on the encryption method decided in the negotiation) for the master key of TLS session keys are generated. For random number generation, AES-256 CTR DRBG described in (14) is used. The DRBG is called when the key chain described in (12) is generated and when the TLS communication session starts.

[Related TSFI]

Identification and authentication of Web UI

Printer driver

Management functions of Web UI

Power button

Scan function of control panel

Function of Web UI to display the JOB status and log

External audit server

Firmware update function of Web UI

(3) FCS_CKM.4 Cryptographic key destruction

FCS_CKM_EXT.4 Cryptographic Key Material Destruction

The TOE destroys plaintext keys and key materials when they are no longer needed (*). Table 23 shows keys and key materials that are stored in the TOE in plaintext and how they are destroyed. The values of these keys and materials are copied to the working memory of RAM and used when an encryption is performed. The copied data on RAM is deleted when the TOE is turned off because it is no longer needed.

(*) The DEK is stored in NVRAM1 and HDD, but it is not destroyed because it is encrypted as described in (10). The asymmetric key for TLS server certificate described in (1) is stored in the NVRAM1, but it is not destroyed because it is encrypted with the mechanism described in (15). The public key used for the verification of firmware signature is not destroyed because it is not classified as any of the following: secret key, private cryptographic key, or cryptographic critical security parameter.

[Related TSFI]

Management functions of control panel

Power button

Table 23 Methods to destroy keys and key material stored in plaintext

Key type	Storage	Destruction method and reason
KEK (Key	NVRAM2	Overwritten once with the random value
Encryption Key)		generated using DRBG described in (14)

		when restore to factory settings is requested from the administrator menu on the control panel.
		Restore to factory settings means destroying all data on the disk and since it is not necessary to decrypt the target partition with the same encryption key after destroying the data, DEK and KEK are not required.
TLS session key	RAM	Destroyed when the TOE is turned off.
TLS EC Diffie-	(volatile)	
Hellman secret key		Since the TOE closes a valid TLS session
		when it is powered off, TLS session key and
		TLS EC Diffie-Hellman secret key are not
		needed.

(4) FCS_COP.1(a) Cryptographic Operation (Symmetric encryption/decryption)
The TOE supports AES-CBC described in [5] and AES-GCM (128-bit and 256-bit)
described in [6] for the symmetric encryption/decryption of TLS. AES follows [7].

[Related TSFI]

Identification and authentication of Web UI

Printer driver

Management functions of Web UI

Scan function of control panel

Function of Web UI to display the JOB status and log

External audit server

Firmware update function of Web UI

(5) FCS_COP.1(b1) Cryptographic Operation (for signature generation/verification) The TOE supports RSA digital signature described in [2] for the verification of the authenticity of the firmware update. The key size is 2048-bit. The format of the signature follows RSASSA-PKCS1-v1.5 described in [2] 5.5 (f).

[Related TSFI]

Firmware update function of Web UI

(6) FCS_COP.1(b2) Cryptographic Operation (for signature generation/verification)
When verifying the target of TLS communication and digital signature
generation/verification, the TOE generates RSA digital signatures and elliptic curve
digital signatures described in [2] and verifies with them. Supported RSA key sizes

are 2048-bit and 3072-bit. Supported NIST elliptic curves are P256, P384, and P521. The format of the RSA digital signature follows RSASSA-PKCS1-v1.5 described in [2] 5.5 (f). The methods of generation and verification of the elliptic curve digital signature follows [2] 6.4. For these, the signature methods to be used are determined respectively by negotiation with the communication partner during TLS communication, and by the user's specification at the time of digital signature generation.

[Related TSFI]

Management functions of Web UI Scan function of control panel

(7) FCS COP.1(c1) Cryptographic operation (Hash Algorithm)

The TOE uses SHA-256 for the hash calculation of firmware update image data when verifying the authenticity of the firmware update. The TOE compares the SHA-256 hash value and the value of the signature decrypted with RSA to verify the signature. The hash algorithm follows [8].

[Related TSFI]

Firmware update function of Web UI

(8) FCS_COP.1(c2) Cryptographic operation (Hash Algorithm)

The TOE supports SHA1/SHA256/SHA384 for the hash calculation of keyed-hash message authentication method described in (11). The hash algorithm used for communication is determined by negotiation with the communication partner. In addition, the TOE supports SHA256/SHA384/SHA512 for hash calculation for digital signature generation/verification, and the hash algorithm to be used determined by user's specification at the time of signature generation.

The hash calculation of keyed-hash message authentication method in TLS and the hash calculation of digital signature generation/verification are independent and can be freely combined. The hash algorithm follows [8].

[Related TSFI]

Identification and authentication of Web UI

Printer driver

Management functions of Web UI

Scan function of control panel

Function of Web UI to display the JOB status and log

External audit server

Firmware update function of Web UI

(9) FCS_COP.1(d) Cryptographic operation (AES Data Encryption/Decryption) The TOE supports AES described in [9] as the encryption method of the storage data encryption and supports CBC described in [10] as the block cipher mode. The key size is 256-bit. The sector number of the storage and the DEK are used to calculate the IV.

[Related TSFI]

Printer Driver

Copy, print, scan, fax, and received fax document printing functions of control panel Job status and log display of control panel

Public phone line

(10) FCS COP.1(f) Cryptographic operation (Key Encryption)

As described in (12), the TOE encrypts DEK (256-bit) of the storage data encryption using AES described in [9]. The key size is 256-bit. Supported block cipher mode is CBC described in [10]. IV is a random number generated by AES-256 CTR DRBG described in (14).

As described in (12), the TOE encrypts DEK (256 bit) of the storage data encryption when the TOE is turned on for the first time without DEK chain.

[Related TSFI]

Power button

(11) FCS_COP.1(g) Cryptographic Operation (for keyed-hash message authentication)

The TOE supports the following for the keyed-hash message authentication of TLS.

- Key size (bit): 160, 256, and 384
- Hash: SHA-1, SHA-256, and SHA-384
- Message digest size (bit): 160, 256, and 384

The hash algorithm follows [11], and the keyed-hash message authentication algorithm (HMAC) follows [12].

[Related TSFI]

Identification and authentication of Web UI

Printer driver

Management functions of Web UI

Scan function of control panel

Function of Web UI to display the JOB status and log

External audit server

Firmware update function of Web UI

(12) FCS KYC EXT.1 Key Chaining

In the TOE, the DEK and the KEK, which encrypts the DEK, are in a key chain. When the TOE is turned on without DEK chain (more specifically, when the TOE is turned on for the first time in the factory, or when the TOE is turned on for the first time after the operation to restore factory settings is performed from the system administrator menu on the control panel), the TOE generates the DEK and KEK using DRBG described in (14). The DEK is encrypted with KEK as described in (10) and stored in NVRAM1 and HDD, and the KEK is stored in NVRAM2 in plaintext. When the TOE is turned on subsequently, the TOE decrypts the encrypted DEK stored in NVRAM1 with the KEK retrieved from NVRAM2 as described in (10). The key size of both DEK and KEK is 256-bit. As described in (14), DRBG supplies sufficient entropy, so the strength of both DEK and KEK is 256-bit, which means that the 256-bit strength is maintained in the key chain.

[Related TSFI]

Power button

(13) FPT KYP EXT.1 Protection of Key and Key Material

As described in (12), when the TOE is turned on for the first time without DEK chain, the TOE generates a DEK and a KEK using DRBG described later, stores the DEK encrypted with KEK in NVRAM1 and HDD, and stores the KEK in NVRAM2 in plaintext. The DEK and KEK are not stored in other storage. NVRAM2 is not a Field-Replaceable Nonvolatile Storage Device, so plaintext keys that are part of the keychain specified by (12) is not stored in any Field-Replaceable Nonvolatile Storage Device.

[Related TSFI]

Power button

(14) FCS RBG EXT.1 Cryptographic Operation (Random Bit Generation)

For random number generation, the TOE uses AES-256 CTR DRBG that follows [1]10.2.1. This DRBG has derivation function and reseed function, but does not have prediction resistance function. It uses a random number generated by Linux kernel /dev/random as the seed. Linux Random Number Generator (LRNG), which provides /dev/random, and the read noise of the clock counter, which is input in LRNG, are included in the entropy pool of DRBG. The noise is created by a software so that the clock counter reads at random timings. DRBG uses the seed provided by /dev/random as the entropy input and nonce, but the amount of entropy is more than 256-bit × 1.5, which is sufficient according to [1] 8.6.7.

The TOE generates the DEK and the master key of TLS session keys using the DRBG.

As described in (12), the DRGB is activated in order to generate the DEK when TOE is turned on for the first time without DEK chain.

[Related TSFI]

Identification and authentication of Web UI

Printer driver

Management functions of Web UI

Power button

Scan function of control panel

Function of Web UI to display the JOB status and log

External audit server

Firmware update function of Web UI

(15) FDP DSK EXT.1 Protection of Data on Disk

The TOE encrypts/decrypts each data block in the storage device.

More precisely, for the storage device partition that is to be encrypted, the TOE applies data decryption/encryption through the read/write operation of a file or metadata, and reads/writes data blocks from/to that partition.

Encryption method follows FCS_COP.1(d). The storage devices containing the encryption target partition are NVRAM1 and HDD, both of which are field-replaceable. There are no field-replaceable devices except for the NVRAM1 and HDD.

The encryption/decryption described above starts to be performed when the TOE is turned on. As described in (12), the DEK to be used for encryption/decryption is generated when the TOE is turned on without an cryptographic key chain.

All plaintext user data and plaintext secret TSF data are encrypted because they are written in the partitions to be encrypted on the NVRAM1 and HDD. The partitions not to be encrypted on the NVRAM1 and HDD store only program images, control parameters, and the DEK encrypted with KEK in the method specified in (10). Plaintext user document data and plaintext secret TSF data is not stored in those partitions. As described in (12), the DEK is encrypted when the TOE is turned on without a cryptographic key chain. NVRAM2, which stores the plaintext KEK, is not a field-replaceable storage device.

[Related TSFI]

Printer driver

Management functions of Web UI

Power button

Copy, print, scan, fax, and received fax document printing functions of control panel Job status and log display of control panel

Public phone line

7.1.7. Trusted Communications

(1) FCS_HTTPS_EXT.1 HTTPS selected

There is a setting that forces a secure channel using HTTPS for all communication traffic of the TOE with the web browser and the audit server. Only system administrators can change this setting, and it is performed on Web UI. The specifications of HTTPS follow [13].

When the TOE receives a request to connect to Web UI from the web browser of a client computer, the TOE and the client computer establish the TLS negotiation and start HTTPS communication. Identification, authentication, and all remote operation on the TOE through Web UI of the client computer are performed via HTTPS communication. Once TOE receives the request from the audit server, the TOE sends all the security audit log data to the audit server via HTTPS communication.

[Related TSFI]

Identification and authentication of Web UI
Management functions of Web UI
Function of Web UI to display the JOB status and log
External audit server

Firmware update function of Web UI

(2) FCS_TLS_EXT.1 TLS selected

The supported TLS communication is TLS 1.2 described in [14].

The cipher suite to be used in the TLS communication is negotiated while the client and server are connected with TLS. In TLS communication, the TOE can be a client or a server depending on the function in operation. For example, the TOE acts as a server when accessing Web UI. The TOE acts as a client when sending scanned documents via email.

The TOE selects an appropriate cipher suite that the TOE supports from the cipher suites suggested by the client. Cipher suites supported by the TOE are as follows:

- TLS RSA WITH AES 128 CBC SHA
- TLS RSA WITH AES 256 CBC SHA
- TLS_RSA_WITH_AES_128 CBC SHA256
- TLS_RSA_WITH_AES_256_CBC_SHA256
- TLS_ECDHE_RSA_WITH_AES_128_CBC_SHA
- TLS_ECDHE_RSA_WITH_AES_256_CBC_SHA
- TLS_ECDHE_RSA_WITH_AES_128_CBC_SHA256
- TLS ECDHE RSA WITH AES 256 CBC SHA384
- TLS_ECDHE_RSA_WITH_AES_128_GCM_SHA256TLS ECDHE RSA WITH AES 256 GCM SHA384
- TLS ECDHE ECDSA WITH AES 128 CBC SHA
- TLS ECDHE ECDSA WITH AES 256 CBC SHA

- TLS ECDHE ECDSA WITH AES 128 GCM SHA256
- TLS ECDHE ECDSA WITH AES 256 GCM SHA384
- TLS ECDHE ECDSA WITH AES 128 CBC SHA256
- TLS ECDHE ECDSA WITH AES 256 CBC SHA384

[Related TSFI]

Identification and authentication of Web UI

Printer driver

Management functions of Web UI

Scan function of control panel

Function of Web UI to display the JOB status and log

External Audit Server

Firmware update function of Web UI

(3) FTP ITC.1 Inter-TSF trusted channel

The TOE supports the following trusted communication protocols for the communication of the TOE with the audit server and the mail server. This ensures identification of the end points and protection of the channel data from disclosure and modification.

Audit server: TLS/HTTPS

Mail server: TLS

[Related TSFI]

External Audit server

Scan function of control panel(Mail server)

(4) FTP_TRP.1(a) Trusted path (for Administrators)

The TOE supports the following trusted communication protocols for each interface to access the TOE from the remote computers of system administrators. This ensures identification of the TOE's end points and protection of the channel data from disclosure and modification.

Web UI: TLS/HTTPS

[Related TSFI]

Identification and authentication of Web UI

Management functions of Web UI

Function of Web UI to display the JOB status and log

Firmware update function of Web UI

(5) FTP TRP.1(b) Trusted path (for Non-administrators)

The TOE supports the following trusted communication protocols for each interface to access the TOE from the remote computers of non-administrators. This ensures identification of the TOE's end points and protection of the channel data from disclosure and modification.

Web UI: TLS/HTTPS

Printing with the printer driver: TLS

[Related TSFI]

Identification and authentication of Web UI

Printer driver

Function of Web UI to display the JOB status and log

7.1.8. PSTN Fax-Network Separation

(1) FDP FXS EXT.1 Fax separation

The TOE is equipped with a fax modem function, which enables the TOE to send/receive fax data through the public phone line.

The only supported protocol is ITU-T G3 mode.

Only the fax documents of the user are allowed to be sent/received with the fax interface.

The TOE is not equipped with a data modem function, so external data communication commands cannot be received, which means the TOE cannot be accessed by unauthorized means from the fax line. Also, the TOE does not offer the function to deliver data between the public phone line and the internal network, so the data received through the public phone line is not sent to the internal network.

[Related TSFI]

Public phone line

7.1.9. Overwrite Hard Disk

(1) FDP_RIP.1(a) Subset residual information protection

When the Overwrite Hard Disk is enabled to be conducted after each job by a system administrator, the TOE overwrites the used document data stored in the internal HDD after each job of copy, print, scan, and fax is finished.

This TOE provides the On Demand Overwrite function that deletes stored document data (print, fax receive) and temporally stored data of scan, copy and fax send at the time set by the system administrator or manually.

Overwrite Hard Disk performs three pass overwrite procedure (overwrite with zero / one / random number and verification). A list of used document data to be overwritten and deleted is on the internal HDD, and the TOE checks the list when it is turned on.

If used document data that has not been deleted is found on the list, Overwrite Storage is performed.

[Related TSFI]

Printer driver

Power button

Copy, Print, Scan, fax, and received fax document printing functions of control panel Job status and log display of control panel

On Demand Overwrite of Web UI

Function of Web UI to display the JOB status and log

8. ACRONYMS AND TERMINOLOGY

8.1.Acronyms

The following acronyms are used in this ST:

Acronym	Definition
CC	Common Criteria
DRAM	Dynamic Random Access Memory
FIPS PUB	Federal Information Processing Standard publication
IIT	Image Input Terminal
MFD	Multi Function Device
NVRAM	Non Volatile Random Access Memory
PDL	Page Description Language
PP	Protection Profile
SFP	Security Function Policy
SFR	Security Functional Requirement
SMTP	Simple Mail Transfer Protocol
ST	Security Target
TOE	Target of Evaluation
TSF	TOE Security Function

8.2.Terminology

The following terms are used in this ST:

Term	Definition
Destruction	Destruction is to delete the target so that the location of the target cannot
	be traced from the file system and volatile memory.
KEK	Abbreviation of Key Encryption Key. In this ST, KEK is a cryptographic key
	to encrypt the DEK.
DEK	Abbreviation of Data Encryption Key. In this ST, DEK is a cryptographic key
	for storage.
Flash memory	SD or eMMC.
Web UI	A interface that allows users to control the TOE through the web browser of
	the user client.
Secure Fax	Secure Fax Receive folder is a location to store received fax documents.
Receive folder	On the control panel, the stored received faxdocuments can be printed out.

Secure Print	A print function that temporarily stores bitmap data (decomposed print data)
	in the storage of the MFD and then print out in accordance with the
	authenticated user's instruction from the control panel.
Used document	The remaining data in the storage of the MFD after deletion. After a
data	document stored in the storage is used, only its file is deleted, and the data
uata	inside remains.
Document data	A collective term for all the data, including image data, transmitted across
	the MFD when any of copy, print, scan, or fax functions is used by a general
	user (U.NORMAL) or an SA.
Scanned	The document data converted into digital format by "Scan" function.
document	This TOE has the function to send a scanned document to a mailserver.
Fax received	The digital document data received by fax function and handled in this TOE.
document	With this TOE, the received fax data can be stored in Secure Fax Receive
	folder.
Audit log	The tracked and recorded data of auditable events, when, and who, and
	carried out which actions (such as user operation, device failure and
	configuration change)
User role	A role assigned to an identified and authenticated user. The TOE defines
	the Key Operator role, SA role, and general user role.
Key Operator	The authority required for the Key Operator to use the TOE.
role	
SA role	The authority required for an SA to use the TOE.
U.NORMAL role	The authority required for a general user (U.NORMAL) to use the TOE.
User identifier	Information to identify users. User ID.
Key Operator	A user ID with the Key Operator role.
identifier	
Key Operator	An authorized user who maintains the MFD and performs settings of the
	security functions of the TOE.
SA	An authorized user who maintains the MFD and performs settings of the
	security functions of the TOE. An SA account is created by the Key
	Operator or an SA who is already registered.
U.ADMIN	A collective term for Key Operator and SA.
	A function to identify the user before he/she uses each TOE function so that
Hoor	the TOE can limit the access to the TOE functions.
User	When the remote authentication option is installed, user authentication
authentication	supports two modes (local authentication and remote authentication). The
	TOE uses local authentication.
Local	A mode to perform user authentication of the TOE using the user
Authentication	information registered in the MFD.
Remote	A mode to perform user authentication of the TOE using the user
Authentication	information registered in the external authentication server.
L	-

Storage data	A function to encrypt the storage that stores some of the assets under
encryption	protection.
Decompose	A function to analyze the data written in PDL and convert the data into
function	bitmap data.
Decompose	The action of analyzing the data written in PDL and converting the data into
	bitmap data by using the decompose function.
	A function to automatically log out after a specified period of time passes
Auto Clear without any operations performed on the control panel or Web UI.	
Customer	Customer service engineer, an engineer who maintains and repairs the
Engineer	MFD.
	A person who accesses the TOE or protected property by unauthorized
Attacker	means. Includes users who attempt access by disguising themselves as
	authenticated users.
O material second	A panel on which buttons, lamps, and a touch-screen display, which are
Control panel	necessary for MFD operations, are arranged.
General user	A client for a new and war
client	A client for a general user.
System	A client for a system order interest of A system order interest or a section of
administrator	A client for a system administrator. A system administrator can refer to and
client	change the TOE setting data of the MFD via web browser.
	A software to convert the data on a general user client into print data written
Printer driver	in page description language (PDL), a readable format for MFD. Used on
	the user client.
Print data	The data written in PDL, a readable format for MFD. Print data is converted
Fillit uata	into bitmap data by the decompose function of the TOE.
	The decomposed data of the data read by the copy function and the print
Pitmon data	data transmitted sent by the print function from a user client to MFD. Bitmap
Bitmap data	data is stored to the Hard Disk device after being compressed in a unique
	process.
Original	Texts, images and photos to be read on IIT by the copy function.
document	Toxto, images and photos to be read on in by the copy fullotion.
TOE setting data	The data created by the TOE or for the TOE and may affect the TOE
TOE Setting data	and a subject to the advance of the
Cryptographic	security functions. Included in the TSF data.
7. 0 .	security functions. Included in the TSF data. 256-bit data which is automatically generated. When document data is
key	•
	256-bit data which is automatically generated. When document data is
key Network	256-bit data which is automatically generated. When document data is stored to the storage device, it is encrypted with the cryptographic key.
key	256-bit data which is automatically generated. When document data is stored to the storage device, it is encrypted with the cryptographic key. A general term to indicate both external and internal networks.
key Network	256-bit data which is automatically generated. When document data is stored to the storage device, it is encrypted with the cryptographic key. A general term to indicate both external and internal networks. The network which cannot be managed by the organization that manages

	owns the TOE. The network is protected from the security risks coming from
	the external network.
Public telephone	Line/network for sending/receiving fax data.
line/network	Ellic/fictwork for schaling/focciving lax data.
Fax data	Sent/received data in the public telephone line for faxes.
Certificate	Defined in ITU-T recommendation X.509. A certificate includes the data for
Gertificate	user authentication (name, distinguished name, organization which the user
	belongs to, etc.), public key, expiry date, serial number, signature, etc.
Data on	Minimum user password length to set the user password on the MFD
minimum user	control panel.
password length	Included in the TOE setting data.
Key Operator	Password data for Key Operator authentication. Included in the TOE setting
password	data.
SA password	Password data for SA authentication. Included in the TOE setting data.
U.Normal	Password data for general user (U.NORMAL) authentication. Included in
password	the TOE setting data.
Data on access	The data on whether to enable/disable access denial due to authentication
denial due to	failure. They also incorporate the data on the allowable number of the
authentication	failures before access denial. Included in the TOE setting data.
failures	failules before access definal. Included in the TOE setting data.
Data on auditing	The data on whether to enable/disable the function to trace/record auditable
	events, when, and who, and carried out which actions (such as user
	operation, device failure and configuration change,). Included in the TOE
	setting data.
Data on user	The data on whether to enable/disable the authentication function. The
authentication	authentication function is performed using the user authentication
	information when copy, scan, fax, and print functions of MFD are
	performed. It also incorporates the data on the authentication method.
	Included in the TOE setting data.
Data on Secure	The setting data on whether to store the received print data to Secure Print
Print	area or print it out. Included in the TOE setting data.
Data on trusted	Data on whether the general encrypted communication protocols
communications	(TLS/HTTPS and TLS) are enabled/disabled and their detailed settings and
	certificate, authentication passwords, encryption keys, and shared keys to
	protect communication data in the internal network such as document data,
	job information, audit log, and TOE setting data. Included in the TOE setting
	data.
Data on	The data on whether to enable/disable the Customer Engineer Operation
Customer	Restriction function and the data on the maintenance password. Included in
Engineer	the TOE setting data.

operation	
restriction	
Data on Disk	The data on whether to enable/disable the functions related to Overwrite
Overwrite	Hard Disk. Included in the TOE setting data.
Data on date and	The time zone / summer time information and the present time data.
time	Included in the TOE setting data.
Data on Auto	The data on whether to enable/disable the functions of Auto Clear and the
Clear	timing to clear on the control panel and Web UI. Included in the TOE setting
	data.
Data on Self Test	The data on whether to enable/disable the Self Test function. Included in
	the TOE setting data.
Data on Report	The data on whether to enable/disable the Report Print function. Included in
Print	the TOE setting data.
Data on	The setting data on firmware update functions. Setting data of Firmware
Firmware update	Update. Included in the TOE setting data.

9. REFERENCES

- [1] E. Barker , J. Kelsey, "SP 800-90A Rev.1 Recommendation for Random Number Generation UsingDeterministic Random Bit Generators," June 2015.
- [2] National Institute of Standards and Technology, "FIPS 186-4 Digital Signature Standard (DSS)," July 2013.
- [3] E. Barker, L. Chen, A. Roginsky, A. Vassilev , R. Davis, "SP 800-56A Rev. 3 Recommendation for Pair-Wise Key-Establishment Schemes Using Discrete Logarithm Cryptography," April 2018.
- [4] E. Barker, L. Chen, A. Roginsky, A. Vassilev, R. Davis , S. Simon, "SP 800-56B Rev.
 2 Recommendation for Pair-Wise Key-Establishment Using Integer Factorization
 Cryptography," March 2019.
- [5] M. Dworkin, "SP 800-38A Recommendation for Block Cipher Modes of Operation: Methods and Techniques," December 2001.
- [6] M. Dworkin, "SP 800-38D Recommendation for Block Cipher Modes of Operation: Galois/Counter Mode (GCM) and GMAC," November 2007.
- [7] National Institute of Standards and Technology, "FIPS 197 Announcing the ADVANCED ENCRYPTION STANDARD (AES)," November 2001.
- [8] "ISO/IEC 10118-3:2004," March 2004.
- [9] "ISO/IEC 18033-3:2010," December 2010.
- [10] "ISO/IEC 10116:2017," July 2017.
- [11] National Institute of Standards and Technology, "FIPS 180-3 Secure Hash Standard (SHS)," March 2012.
- [12] National Institute of Standards and Technology, "FIPS 198-1 The Keyed-Hash Message Authentication Code (HMAC)," July 2008.
- [13] "RFC2818 HTTP Over TLS," May 2000.
- [14] "RFC5246 The Transport Layer Security (TLS) Protocol Version 1.2," August 2008.