

Security Target Lite STARCOS 3.4 Health SMC-B C1

Version 1.8/18.05.2011

Author: Giesecke & Devrient GmbH

Document Status: Final



Giesecke & Devrient GmbH

Prinzregentenstr. 159 Postfach 80 07 29 D-81607 München

© Copyright 2011 by Giesecke & Devrient GmbH Prinzregentenstr. 159 Postfach 80 07 29 D-81607 München

This document as well as the information or material contained is copyrighted. Any use not explicitly permitted by copyright law requires prior consent of Giesecke & Devrient GmbH. This applies to any reproduction, revision, translation, storage on microfilm as well as its import and processing in electronical systems, in particular.

Subject to technical changes.

All brand or product names mentioned are trademarks or registered trademarks of their respective holders.

Contents

1		Introduction	5
	1.1	TOE Reference	5
	1.2	ST Reference and ST Identification	5
	1.3	TOE Overview	5
	1.4	CC Conformance	6
	1.5	Sections Overview	6
2		TOE Description	8
	2.1	TOE definition	
	2.2	Limits of the TOE	
		2.2.1 TOE usage and security features for operational use 2.2.2 TOE Life Cycle	14
3		Conformance Claims	18
	3.1	CC Conformance Claim	
	3.2	PP Conformance Claim	18
	3.3	Package Conformance Claim	18
	3.4	Conformance Claim Rationale	18
4		Security Problem Definition	19
	4.1	Introduction	19
		4.1.1 Assets	
	4.0	4.1.2 Subjects	
	4.2 4.3	Organisational Security Policies	
	4.3	Threats	
		4.3.2 Threats mainly addressing TOE_IC and TOE_ES	
	4.4	Assumptions	28
5		Security Objectives	30
	5.1	Security Objectives for the TOE	30
	5.2	Security Objectives for the Operational Environment	33
	5.3	Security Objectives Rationale	34
		5.3.1 Security Objectives Coverage	34
6		Extended Components Definition	38
	6.1	Definition of the Family FCS_RNG	38
	6.2	Definition of the Family FIA_API	39
	6.3	Definition of the Family FMT_LIM	40
	6.4	Definition of the Family FPT_EMSEC	41
7		Security Requirements	43
	7.1	TOE Security Functional Requirements	44
		7.1.1 Cryptographic support (FCS)	
		7.1.2 Identification and Authentication	53

	7.1.3 Access Control	61
	7.1.4 Inter-TSF-Transfer	
	7.1.5 Security Management	
	7.1.6 SFR for TSF Protection	
7.2	TOE Security Assurance Requirements	
7.3	Security Requirements Rationale	80
	7.3.1 Security Functional Requirements Coverage	81
	7.3.2 TOE Security Functional Requirements Sufficiency	82
	7.3.3 Dependency Rationale	
	7.3.4 Rationale for the Assurance Requirements	
	7.3.5 Security Requirements – Mutual Support and Internal Consistency	92
8	TOE Summary Specification	94
8.1	TOE Security Functions	94
	8.1.1 SF_AccessControl	94
	8.1.2 SF_Administration	
	8.1.3 SF_CardholderAuthentication	
	8.1.4 SF_Crypto	
	8.1.5 SF_SignatureGeneration	
	8.1.6 SF_TrustedCommunication	
	8.1.7 SF_AssetProtection	
0.0	8.1.8 SF_TSFProtection	
8.2	Assurance Measures	98
9	Conventions and Terminology	99
9.1	Glossary	99
9.2	Acronyms	
10	References	104
10	NOIGHCHOUS	

Final 1 Introduction

1 Introduction

1.1 TOE Reference

This document refers to the following TOE:

1) STARCOS 3.4 Health SMC-B C1

1.2 ST Reference and ST Identification

Title: Security Target Lite STARCOS 3.4 Health SMC-B C1

Version Number/Date: Version 1.8/18.05.2011

Origin: Giesecke & Devrient GmbH

TOE:STARCOS 3.4 Health SMC-B C1

TOE documentation:

- Guidance Documentation STARCOS 3.4 Health HBA/SMC C1 Main Document
- Guidance Documentation for the Initialisation Phase STARCOS 3.4 Health HBA/SMC C1
- Guidance Documentation for the Personalisation Phase STARCOS 3.4 Health HBA/SMC C1
- Guidance Documentation for the Operational Usage Phase STARCOS 3.4 Health SMC-A and SMC-B C1
- STARCOS 3.4 SmartCard Operating System Reference Manual

HW-Part of TOE: NXP P5CC052V0A (Certificate: BSI-DSZ-CC-0466-2008 [23], Assurance Continuity Maintenance Report: BSI-DSZ-CC-0466-2008-MA-01 [24])...

1.3 TOE Overview

The aim of this document is to describe the Security Target for 'STARCOS 3.4 Health SMC-B C1'.

The related product is the STARCOS 3.4 Operating System (OS) on a Smart Card Integrated Circuit. The SMC is a contact based plug-in smart card in ID-000 format with applications for the German health care system according to "Gesetz zur Modernisierung der Gesetzlichen Krankenversicherung" (GKV-Modernisierungsgesetz – GMG), the "Sozialgesetzbuch" (SGB) and the privacy legislation ("Datenschutzgesetze des Bundes und der Länder"). The SMC is based on the Integrated Circuit (IC) from NXP (P5CC052V0A). The SMC is conformant to the specifications of the SMC [16] and [18].

1 Introduction Final

The SMC will be used by the cardholder, who may be a health professional.

STARCOS 3.4 is a fully interoperable ISO 7816 compliant multiapplication Smart Card OS, including a cryptographic library.

In this Security Target the security services provided by the SMC-B card are addressed, mainly:

- Authentication of the cardholder by use of a PIN,
- Card-to-Card Authentication between the Security Module Card Type B (SMC-B) and a Health Professional Card (HPC) or an electronic Health Card (eHC) or another Security Module Cards with and without establishment of a trusted channel,
- Document key decipherment for an external application,
- Client-server authentication for a client,
- Creation of electronic signature for the cardholder.

The SMC exists in 3 different configurations: SMC-A, SMC-B, and SMC-K. SMC-A and SMC-B are described in [18], SMC-K is described in [19].

When the term "SMC" is used in the following, this refers to the SMC-B variant, if not otherwise specified.

This document describes

- the Target of Evaluation (TOE)
- the security environment of the TOE
- the security objectives of the TOE and its environment
- and the TOE security functional and assurance requirements.

The assurance level for the STARCOS 3.4 Health SMC-B C1 TOE is CC **EAL4** augmented with **AVA_VAN.5**

1.4 CC Conformance

This ST is in accordance with Common Criteria V3.1 (see [1], [2], [3]) as follows

- CC V3.1 Part 2 extended
- CC V3.1 Part 3 conformant
- Package conformant to EAL4 augmented with AVA_VAN.5

1.5 Sections Overview

Chapter 1 provides the introductory material for the Security Target.

Chapter 2 provides the TOE description.

Final 1 Introduction

Chapter 3 contains the conformance claims.

Chapter 4 contains the Security Problem Definition

Chapter 5 defines the security objectives for both the TOE and the TOE environment. In addition, a rationale is provided to explicitly demonstrate that the information technology security objectives satisfy the policies and threats. Arguments are provided for the coverage of each policy and threat.

Chapter 6 contains the Extended component definition.

Chapter 7 contains the functional requirements and assurance requirements derived from the Common Criteria (CC), Part 2 [2] and Part 3 [3], that must be satisfied.

Chapter 7.3 provides an explanation how the set of security requirements are complete relative to the objectives, and that each security objective is addressed by one or more component requirements. Arguments are provided for the coverage of each objective. Afterwards Chapter 7.3 provides a set of arguments that address dependency analysis.

Chapter 8 contains the TOE Summary Specification.

Chapter 9 provides information on applied conventions, used terminology, definitions of frequently used acronyms.

Chapter 10 provides a list of references used throughout the document.

2 TOE Description Final

2 TOE Description

2.1 TOE definition

The Target of Evaluation (TOE) is the Secure Module Card Type B (SMC-B) The SMC-B, which is a contact-based smart card, is described in the specification documents [16], [18]. The physical characteristics shall comply with ISO/IEC 7816-1 and related standards.

The **TOE** comprises of

TOE_IC, consisting of:

- the circuitry of the SMC's chip (the integrated circuit, IC) and
- the IC Dedicated Software with the parts IC Dedicated Test Software and IC Dedicated Support Software

TOE_ES

- the IC Embedded Software (operating system)

TOE APP

- the SMC applications (data structures and their content)

and

TOE_GD

- the guidance documentation delivered together with the TOE.

The TOE_ES is the operating system STARCOS 3.4 from Giesecke & Devrient and is implemented in the ROM area of the chip hardware (*NXP P5CC052V0A*). The TOE_APP is implemented as a file system containing the Applications according to [16] and [18] and is installed in the EEPROM of the IC and the underlying IC itself. Parts of the operating system may also reside in the EEPROM. The evaluation is a 'composite evaluation', where the TOE_IC from NXP has been evaluated / certified in a separate Common Criteria process according to EAL5+.

The STARCOS 3.4 Health SMC-B C1 provides the following main security services:

- 1. Access control for the function (2) to (8) listed below,
- 2. Asymmetric card-to-card authentication between the SMC and an eHC, a HPC or another SMC without establishment of a trusted channel,
- 3. Asymmetric card-to-card authentication between the SMC and a HPC or SMC with establishment of a trusted channel, and possibly with storage of introduction keys,

Final 2 TOE Description

4. Support of secure messaging by means encryption of data, decryption of data, generation of MAC and verification of MAC,

- 5. Terminal Support Service including random number generation, storage of and cryptographic operation with a private key for TLS protocol and storage of configuration data and network data.
- 6. Creation of digital signatures,
- 7. Document key decipherment and transcipherment,
- 8. Client-server authentication,
- 9. Authentication of the cardholder by use of a PIN.

2.2 Limits of the TOE

2.2.1 TOE usage and security features for operational use

The STARCOS 3.4 Health SMC-B C1 TOE is designed:

- to be used by an institution which is under control of an individual acting as accredited health profession in a health care environment to support medical assistants, pharmaceutical staff and other persons under control of a health professional using HPC to get access to data eHC,
- 2. to support trusted channel in interaction with other smart cards,
- 3. to provide services as creation of digital signatures for documents and for TLS protocol, decryption and client-server authentication for the health institution.

The following list provides an overview of the security services provided by the SMC during the usage phase. These security services together with the functions for the initialization and the personalization build the TSF scope of control. In order to refer to these services later on, short identifiers are defined.

Service_User_Auth_PIN: The human user authenticates himself with his PIN.

This service is meant for authentication of the human user to authorize access to services Service_Elec_Signature, Service_Client_Server_Auth and Service_Key_Decryption. In addition it provides privacy protection because certain data in the card (or secured by the card) can only be accessed after user authentication ([16], Chapter 7).

Functions to change the PIN or to unblock the PIN (reset the retry counter), when it was blocked (because of successive false PIN entries), are supporting this service. For the latter the PIN unblocking code (PUK) is used, this authentication will be called **Service_User_Auth_PUK**.

2 TOE Description Final

Service_Asym_Mut_Auth_w/o_SK¹: Authentication of technical user using asymmetric techniques between the SMC, eHC or HPC without agreement of a symmetric key (cf. [16], chapter 15).

This service of the SMC-B includes two independent parts (a) the verification of an authentication attempt of an external entity by means of the commands GET CHALLENGE and EXTERNAL AUTHENTICATE and (b) the command INTERNAL AUTHENTICATE to authenticate themselves to an external entity (cf. to [20], 15.1.2, 15.2 for details). The algorithmic identifier '*rsaRoleCheck*' is used for the command EXTERNAL AUTHENTICATE and '*rsaRoleAuthentication*' is used for the command INTERNAL AUTHENTICATE (cf. for details to [20], section 15).

Service_Asym_Mut_Auth_with_SM: Mutual Authentication using asymmetric techniques between the SMC-B and a HPC with agreement of symmetric secure messaging keys and establishment of secure messaging channel after successful authentication as receiver of secured commands and for sending of secured responses. The keys of a secure messaging channel are stored temporarily. This service runs a protocol in two linked together parts (a) the command INTERNAL AUTHENTICATE to authenticate themselves to an external entity and (b) the verification of an authentication attempt of an external entity by means of the commands GET CHALLENGE and EXTERNAL AUTHENTICATE (cf. for details to [16], 15.4.4). This service uses the commands INTERNAL AUTHENTICATE and EXTERNAL AUTHENTICATE with algorithmic identifier 'rsaSessionkey4SM'.

Service_Asym_Mut_Auth_with_TC: Mutual Authentication using asymmetric techniques between the SMC-B and a HPC, SMC or eHC², with establishment of a trusted channel keys after successful authentication. The TOE supports secure messaging by means encryption of data, decryption of data, generation of MAC and verification of MAC.

This service of the SMC-B runs a protocol in two linked together parts (a) the command INTERNAL AUTHENTICATE to authenticate themselves to an external entity and (b) the verification of an authentication attempt of an external entity by means of the commands GET CHALLENGE and EXTERNAL AUTHENTICATE (cf. for details to [20], 15.4.4). This service uses the commands INTERNAL AUTHENTICATE and

¹ The Abbreviation SK here stands for symmetric key used for establishing Secure Messaging, which is the card security protocol realising a trusted channel.

² Note the agreement of introduction keys is intended for smart cards often working together as SMC-B and HBA but not eHC. Nevertheless this combination is possible. The SMC specification [18], sec. 6.3.11, states "PrK.SMC.AUTR_CVC is the global private key for C2C-authentication between SMC/eGK" and in table 78 the algid "rsaRoleAuthentication, rsaSessionkey4SM" are defined. Typically only rsaRoleAuthentication will be used. "rsaSessionkey4SM" makes no sense because the eHC cannot send secure messaging commands. It should be "rsaSessionkey4TC" in order to generate secured command for the eHC as reciever.

Final 2 TOE Description

EXTERNAL AUTHENTICATE with algorithmic identifier 'rsaSessionkey4TC' (cf. for details to [20], section 15) to establish symmetric keys of type desSessionkey4TC for PSO: ENCIPHER, PSO: DECIPHER PSO: COMPUTE CRYPTOGRAPHIC CHECKSUM and PSO: VERIFY CRYPTOGRAPHIC CHECKSUM.

Service_Asym_Mut_Auth_with_Intro: Mutual Authentication using asymmetric techniques between the HPC and an SMC with storage of introduction keys after successful authentication (cf. for details to [17], 6.1.4).

This service is meant for situations, where the SMC-B frequently interacts with a manageable number of HPCs, SMC-Bs and SMC-Ks. In the context of the so called "Round of introduction" a mutual authentication with negotiation of session keys is executed; these sessions keys will be stored in a persistent way as "Introduction Keys" after successful authentication. The agreed introduction keys belong individually to the corresponding authentication keys. The CHR of the involved certificate is stored as key reference after adjusting the index (first byte of CHR) to the computed key material. This service runs a protocol similar to the Service_Asym_Mut_Auth_with_SM, but the algorithmic identifier is 'rsaSessionkey4Intro' for both authentication commands (cf. for details to [17], 7.1.3) in order to request storage of the resulting keys. The authentication related data contain data elements for key computation. The symmetric introduction keys, which are stored this way, will be used as the asymmetric keys for agreement of symmetric trusted channel keys that were involved in the authentication procedure. Thus, an introduction object inherits certain information of the public key certificate as well as security-related properties of the private key.

Service_Sym_Mut_Auth_with_TC: Mutual authentication using symmetric techniques between the SMC³ and an external entity with establishment of symmetric keys for secure messaging, where the TOE is the sender of the secured commands and the receiver of the secured responses.

If the TOE and a certain SMC have been introduced to each other before, i.e. had performed Service_Asym_Mut_Auth_with_Intro, then both cards can perform a symmetric authentication by using the shared introduction keys. During a successful symmetric authentication the security status "Successful verification of the SMC role identifier" is set, since the verified role identifier, the used key identifier and the access rule of the private key have been assigned to the introduction keys during the successful asymmetric authentication.

³ Note the SMC specification [18], sec. 6.3.11, states "PrK.SMC.AUTR_CVC is the global private key for C2C-authentication between SMC/eGK" and in table 78 the aldid "rsaRoleAuthentication, rsaSessionkey4SM" are defined. But "rsaSessionkey4SM" makes no sense because the eHC cannot send secure messaging commands. It should be "rsaSessionkey4TC" in order to generate secured command for the eHC.

2 TOE Description Final

According to the protocol of this service, there are two versions of command sequences: (i) for SMC/eHC communication (cf. [16], sec. 15.4.1) (ii) SMC/HPC communication (cf. [16], sec. 15.4.2). For SMC/eHC communication the command MUTUAL AUTHENTICATE with algorithmic identifier 'desSessionkey4TC' is received by the eHC to authenticate the SMC, to authenticate itself to the SMC and simultaneously to agree the session keys. For SMC/HPC communication firstly the command INTERNAL AUTHENTICATE with algorithmic identifier desSessionkey4TC (by MSE) is received by the SMC to authenticate itself to an external entity and simultaneously determine a random number, which is included in the response data. Secondly the verification of an authentication attempt of an external entity is done by means of the command EXTERNAL AUTHENTICATE with algorithmic identifier 'desSessionkey4TC'.

A successful verification sets in the HPC and in the SMC the security status "CHA with role ID 'xx' successfully presented". A trusted channel has been established, i.e. data can be transferred to the HPC and the SMC in secure messaging mode.

Service_SM_Support: The SMC-B service intermediates between an application communication in plain text and a remote smart card (e.g. HPC) communicating by means of secure messaging or encryption or using MAC. The TOE provides (i) the encryption of plaintext with the secure messaging encryption key by means of command PSO: ENCIPHER, (ii) the decryption of cipher text with the secure messaging encryption key by means of command PSO: DECIPHER, (iii) the MAC generation, i. e. the production of secured commands with cryptographic checksum data objects and with cryptogram data objects using the secure messaging encryption key by means of command PSO: COMPUTE CRYPTOGRAPHIC CHECKSUM, and (iv) the MAC verification i.e. processing of secured responses where these keys are established by card-to-card authentication with the secure messaging MAC key by means of command PSO: VERIFY CRYPTOGRAPHIC CHECKSUM.⁴

Service_Sym_Mut_Auth_with_SM: Mutual Authentication using symmetric techniques between the SMC and an external entity with establishment of symmetric keys for secure massaging, where the TOE is the receiver of the secured commands and sending secured responses.

If the SMC-B and a certain other SMC have been introduced to each other before, i.e. had performed Service_Asym_Mut_Auth_with_Intro, then both cards can perform a symmetric authentication by using the shared introduction keys. During a successful symmetric authentication the security status "Successful verification of the SMC role identifier" is set, since the verified role identifier, the used key identifier and the access

-

⁴ Note the use of ENVELOPE command is optional (cf. [18], sec. 5.9.7 and 5.9.8) and therefore not addressed in this security target.

Final 2 TOE Description

rule of the private key have been assigned to the introduction keys during the successful asymmetric authentication.

According to the protocol of this service, firstly the command INTERNAL AUTHENTICATE with algorithmic identifier 'desSessionkey4SM' (by MSE) is received by the SMC to authenticate itself to an external entity and simultaneously determine a random number, which is included in the response data. Secondly the verification of an authentication attempt of an external entity is done by means of the command EXTERNAL AUTHENTICATE with algorithmic identifier 'desSessionkey4SM'.

A successful verification sets in the HPC the security status "CHA with role ID 'xx' successfully presented". A trusted channel has been established, i.e. data can be transferred to the HPC in secure messaging mode.

Service_Elec_Signature: The SMC-B implements a PKI application, which in particular makes it possible to use the TOE as a signature-creation device for digital signatures. The cardholder authenticates himself with his PIN in order to access this service.

Service_Client_Server_Auth: The SMC-B implements a PKI application, which in particular allows using the TOE as an authentication token for a client/server authentication (by means of an asymmetric method using X.509 certificates). The cardholder authenticates himself with his PIN in order to access this service.

This service may for example be useful if the card holder wants to access a server provided by the health insurance organisation, where confidential data of the card holder are managed. So it can also be seen as an additional privacy feature.

Service_Key_Decryption: The SMC-B implements a PKI application, which in particular allows usage of the TOE as a data decryption token for Document Cipher Key Decipherment ([17], section 10.7) and Document Cipher Key Transcipherment. Symmetric document encipherment keys, which are themselves encrypted with the Cardholders Public Key can only be decrypted with the help of the card. The cardholder authenticates himself with his global PIN in order to access this service.

This is meant for situations, where confidential data are stored on a server, but shall only be accessible with the cardholder's permission. So it can also be seen as a privacy feature.

Terminal Support Service: The SMC-B provides random number generation and support for establishing TLS channels for the operational environment.

2 TOE Description Final

In detail the functionality of the SMC-B is defined in the specifications:

[16] Specification German Health Professional Card and Security Module Card – Part 1: Commands, Algorithms and Functions of the COS Platform, Version 2.3.0, 04.07.2008, Bundesärztekammer, Kassenärztliche Bundesvereinigung, Bundeszahnärztekammer, Bundespsychotherapeutenkammer, Kassenzahnärztliche Bundesvereinigung, Bundesapothekenkammer, Deutsche Krankenhaus-Gesellschaft

[18] German Health Professional Card and Security Module Card Specification - Part 3: SMC Applications and Functions, Version 2.3.0, 04.07.2008, Bundesärztekammer, Kassenärztliche Bundesvereinigung, Bundeszahnärztekammer, Bundespsychoterapeutenkammer, Kassenzahnärztliche Bundesvereinigung, Bundesapothekerkammer, Deutsche Krankenhaus-Gesellschaft

2.2.2 TOE Life Cycle

The following description is a short summary of the SMC life cycle model based on a common model normally used for smart cards. The TOE life cycle is described in terms of the seven life cycle phases as usually defined for smart cards, see for example the SSVG-PP [13]. They are summarized in the following Table 1.

Phase		Description
1	Smartcard Embedded Software	The Smartcard Embedded Software Developer is in charge of
	Development	the development of the Smartcard Embedded Software of the
		TOE,
		the development of the TOE related Applications and
		• the specification of the IC initialisation and pre-personalisation
		requirements (though the actual data for the IC initialisation and
		pre-personalisation come from Phase 4, 5 resp. 6).
		The purpose of the Smartcard Embedded Software and Applications designed during phase 1 is to control and protect the TOE and its different configurations during phases 4 to 7 (product usage). The global security requirements of the TOE are such that it is mandatory during the development phase to anticipate the security threats of the other phases.
2	IC Development	The IC Designer
		• designs the IC,
		develops the IC Dedicated Software,
		provides information, software or tools to the Smartcard
		Embedded Software Developer, and
		receives the Smartcard Embedded Software from the developer

Final 2 TOE Description

		through trusted delivery and verification procedures.
		From the IC design, IC Dedicated Software and Smartcard
		Embedded Software, the IC Designer
		• constructs the smartcard IC database, necessary for the IC
		photomask fabrication.
3	IC Manufacturing and Testing	The IC Manufacturer is responsible for
	and rooming	• producing the IC through three main steps:
		- IC manufacturing,
		- IC testing, and
		- IC pre-personalisation.
		The IC Mask Manufacturer
		generates the masks for the IC manufacturing based upon an
		output from the smartcard IC database.
4	IC Packaging and Testing	The IC Packaging Manufacturer is responsible for
	1009	• the IC packaging (production of modules) and
		• testing.
5		The Smartcard Product Manufacturer is responsible for
	Finishing Process	• the initialisation of the TOE (in form of the initialisation of the
		modules of phase 4) and
		• its testing.
		The smartcard product finishing process comprises the embedding
		of the initialised modules for the TOE and the card production what
		may be done alternatively by the Smartcard Product Manufacturer or by his customer (e. g. Personaliser or Card Issuer).
6	Smartcard	
0	Personalisation	The Personaliser is responsible for
		the smartcard personalisation and
		• final tests.
		The personalization of the smart card includes the printing of the
		(card holder specific) visual readable data onto the physical smart
		card, and the writing of (card holder specific) TOE User Data and
		TSF Data into the smart card.

2 TOE Description Final

7	Smartcard End-	The Smartcard Issuer is responsible for
	usage	The smartcard product delivery to the smartcard end-user (the card holder), and the end of life process.
		The authorized personalization agent (Card Management System) is allowed to add data, modify or delete an SMC application.
		The TOE is used as SMC by the smart card holder in the Operational use phase

Table 1 Smart Card Life Cycle Overview

The Life Cycle phases are summarized in the table above.

The Life Cycle basically consists of the development phase and the operational phase.

Development phase includes phase 1 to phase 4. The initialisation data and the hardware containing parts of the TOE will be delivered. The initialisation data will be delivered in a way that allows no modification by the party loading the initialisation data into the hardware.

The operational phase starts with phase 5 and ends with phase 7.

Note, that this fulfils the requirements from application note 2 part a of the SMC-PP [14].

The roles during development phase, which are defined in Table 1 are managed by the following parties:

Smartcard Embedded Software Developer - Giesecke & Devrient

IC Designer - NXP
IC Manufacturer - NXP
IC Packaging Manufacturer - NXP
IC Mask Manufacturer - NXP

Smartcard Product Manufacturer - Giesecke & Devrient

The following paragraphs describe, how the application of the CC assurance classes is related to these phases.

The CC does not prescribe any specific life cycle model. However, in order to define the application of the assurance classes, the CC assume the following implicit life cycle model consisting of three phases:

- TOE development (including the development as well as the production of the TOE),
- TOE delivery,
- TOE operational use.

Note by the ST-author 1:

Final 2 TOE Description

After phase 4 the TOE consists of 2 parts: the initialisation table and the hardware containing parts of the TOE. Both parts will be delivered to a third party. The process guarantees that the third party is not able to modify neither the initialisation data nor the hardware containing TOE parts.

This meets the following SMC-B PP [14] requirements:

- All executable software in the TOE has to be covered by the evaluation. This is one of the reasons to include the assurance component ADV_IMP.2.
- The data structures and the access rights to these data as defined in the SMC specifications [16] and [18] are covered by the evaluation.

2.2.3 Available non-TOE hardware/software/firmware

The Target of Evaluation (TOE) is the Security Module Card Type B. The SMC-B is a contact based smart card. For the usage of this smart card an appropriate terminal resp. the health care system is necessary.

3 Conformance Claims Final

3 Conformance Claims

3.1 CC Conformance Claim

This Security Target is Common Criteria version 3.1 Revision 3 [1] [2] [3] conformant. This Security Target is Common Criteria Part 2 [2] extended and Common Criteria Part 3 [3] conformant.

3.2 PP Conformance Claim

This ST claims strict conformance to PP-SMC-B [14].

3.3 Package Conformance Claim

This ST conforms to assurance package EAL4 augmented with AVA_VAN.5 defined in CC part 3 [3].

3.4 Conformance Claim Rationale

This security target is conformant to the claimed PP [14].

The TOE type is a contact based smart card (see chapter 1.3), which is consistent with the TOE type in the PP [14], chapter 1.2.2.

The Security Problem Definition (chapter 4) is taken directly from the PP [14], chapter 3, with the following exception:

In order to be consistent with the hardware ST, a new threat has been introduced: *T.Lifecycle_Flaw*.

In order to cover this threat, a new security objective which covers this threat has been introduced: *OT.Lifecycle_Security*. The remaining security objectives are identical with those from the PP [14].

The security requirements (chapter 7) have been taken directly from the PP [14] (chapter 6) and operations as appropriate have been performed.

4 Security Problem Definition

4.1 Introduction

In the introduction the assets (which the TOE shall protect) and the subjects (users or threat agents – attacker – of the TOE) will be described.

4.1.1 Assets

The assets to be protected by the TOE and its environment are as follows. Not all assets exist in both configuration, but if an object which is classified as an asset exists it will be handled as described in the SFRs of this security target.

Name of asset	Description	Operation by
		commands ⁵
Certificate Service Provider self-signed Certificate (C.CA_SMC.CS)	The certificate of the Certificate Service Provider for card verifiable certificates in the health care environment C.CA_SMC.CS containing the public key PuK.CA_SMC.CS for verification of the card verifiable certificates like C.SMC.AUTR_CVC. It is part of the user data provided for the convenience of the IT environment.	SELECT, READ BINARY
Card Authentication Private Key for role authentication (PrK.SMC.AUTR_CVC)	The Card Authentication Private Key PrK.SMC.AUTR_CVC is an asymmetric cryptographic key used for the authentication of a SMC to an eHC on behalf of the card holder. It is part of the user data.	INTERNAL AUTHENTICATE, EXTERNAL AUTHENTICATE
Card Verifiable Authentication Certificates for role authentication (C.SMC.AUTR_CVC)	Card verifiable certificate C.SMC.AUTR_CVC for the Card Authentication Public Key PuK.SMC.AUTR_CVC as authentication reference data corresponding to the Authentication Private Key PrK.SMC.AUTR_CVC and used for the card-to-card authentication of the SMC to the eHC with or without establishing a trusted channel by means of secure messaging. It contains encoded	SELECT, READ BINARY

⁵ All other access methods are forbidden (access right is set to NEVER).

Name of asset	Description	Operation by
		commands ⁵
		Communas
	access rights (Role ID for SMC	
	profile 2 to 6 ⁶) and is signed by the	
	SMC card issuer. It is part of the	
	user data provided for use by external entities as authentication	
	reference data of the SMC. It is	
	stored in the file	
	EF.C.SMC.AUTR_CVC which	
	integrity shall be protected.	
Card Authentication	The Card Authentication Private	INTERNAL
Private Key as remote	Key PrK.SMC.AUTD_RPS_CVC	AUTHENTICATE,
PIN sender	is an asymmetric cryptographic	EXTERNAL
(PrK.SMC.AUTD_RPS_	key used for the card-to-card	AUTHENTICATE
CVC)	authentication between of an SMC	
	to a HPC or another SMC or RFID	
	as remote PIN sender. It is part of	
	the TSF data.	
Card Verifiable	The card verifiable certificate	SELECT, READ
Authentication	C.SMC.AUTD_RPS_CVC for the	BINARY
Certificates as remote	Card Authentication Public Key	
PIN sender	PuK.SMC.AUTD_RPS_CVC as	
(C.SMC.AUTD_RPS_C	authentication reference data	
VC)	corresponding to the	
	Authentication Private Key	
	PrK.SMC.AUTD_RPS_CVC is	
	used for card-to-card authen-	
	tication of the SMC to the HPC or	
	another SMC or RFID as remote	
	PIN sender with establishing a	
	trusted channel by means of secure messaging. It contains encoded	
	access rights (Role ID for SMC as	
	PIN sender: profile 54) and is	
	signed by the SMC card issuer. It	
	is part of the user data provided for	
	use by external entities as	
	authentication reference data of the	
	HPC. It is stored in the file	
	EF.C.SMC.AUTD_RPS_CVC,	
	which integrity shall be protected.	
Card Authentication	The Card Authentication Private	INTERNAL
Private Key as remote	Key PrK.SMC.AUTD_RPE_CVC	AUTHENTICATE,
PIN receiver	is an asymmetric cryptographic	EXTERNAL
(PrK.SMC.AUTD_RPE_	key used for the authentication of a	AUTHENTICATE
CVC)	SMC-B to another SMC as remote	
	PIN receiver.	
Cand Vanificate	It is part of the user data.	CELECT DEAD
Card Verifiable	Card verifiable certificate	SELECT, READ
Authentication Certificates as remote	CVC.SMC.AUTD_RPE_CVC for	BINARY
Certificates as remote	the Card Authentication Public	

⁶ Note the profiles are assign informative only, cf. [21].

Name of asset	Description	Operation by
		commands ⁵
PIN receiver	Keys	
(CVC.SMC.AUTD_RPE _CVC)	PuK.SMC.AUTD_RPE_CVC as authentication reference data	
_C (C)	corresponding to the	
	Authentication Private Key	
	PrK.SMC.AUTD_RPE_CVC and	
	used for the card-to-card	
	authentication of the SMC-B to	
	another SMC as remote PIN	
	receiver with establishing a trusted	
	channel by means of secure	
	messaging. It contains encoded	
	access rights (Role ID for SMC as	
	PIN receiver: profile 55) and is	
	signed by the SMC-B card issuer.	
	It is part of the user data provided for use by external entities as	
	authentication reference data of the	
	SMC-B provided for the HPC. It is	
	stored in the file	
	EF.C.SMC.AUTD_RPE_CVC,	
	which integrity shall be protected.	
Client-Server	The Client-Server Authentication	INTERNAL
Authentication Private	Private Key PrK.HCI.AUT is an	AUTHENTICATE,
Key (PrK.HCI.AUT)	asymmetric cryptographic key	COMPUTE DIGITAL
	used for the authentication of a	SIGNATURE (P2='9E'
	client application acting on behalf of the cardholder to a server. It is	or 'AC')
	part of the user data.	
Client-Server	X.509 Certificate C.HCI.AUT for	SELECT, READ
Authentication	the Client-Server Authentication	BINARY
Certificate (C.HCI.AUT)	Public Key PuK.HCI.AUT	
	corresponding to the Client-Server	
	Authentication Private Key. It is	
	part of the user data provided for	
	use by external entities as	
	authentication reference data of the	
Daginhan Duizzata Vari	SMC-B.	DCO, DECIDIED
Decipher Private Key (PrK.HCI.ENC)	The Document Cipher Key Decipher Key PrK.HCI.ENC is an	PSO: DECIPHER, PSO: TRANSCIPHER
(11K.HCI.ENC)	asymmetric private key used for	1 SO. INANSCIPTER
	decryption and key	
	transcipherment on behalf of the	
	cardholder. It is part of the user	
	data.	
Encryption Certificate	X.509 Certificate C.HCI.ENC for	SELECT, READ
(C.HCI.ENC)	the Document Cipher Key	BINARY
	Encipher Public Key	
	PuK.HCI.ENC corresponding to	
	the Document Cipher Key	
	Decipher Key PrK.HCI.ENC. It is	
	part of the user data provided for	

Name of asset	Description	Operation by
	•	commands ⁵
0	use by external entities.	DCO. COMPLIE
Organisational	Private key PrK.HCI.OSIG used	PSO: COMPUTE
Electronic Signature	for digital signature-creation. It is	DIGITAL SIGNATURE (D2 '0E'
Private Key	part of the user data and needs	SIGNATURE (P2='9E'
(PrK.HCI.OSIG)	protection in confidentiality and integrity.	or 'AC')
Organisational	The certificate C.HCI.OSIG of the	SELECT, READ
Electronic Signature	Digital Signature Public Key	BINARY
Public Key Certificates	PuK.HCI.OSIG corresponding to	
(C.HCI.OSIG)	the Digital Signature Private Key PrK.HCI.OSIG used for the	
	verification of the organisational	
	electronic signatures of the health	
	institution. They are part of the	
	user data provided for external	
	entities.	
EF.ATR	The transparent file EF.ATR	SELECT, READ
	contains a constructed data object	BINARY
	for indication of I/O buffer sizes	
	and the DO 'Pre-issuing data'	
	relevant for CAMS services.	
EF.DIR	EF.DIR contains the application	SELECT, READ
	templates for MF, DF.SMA,	RECORD, SEARCH
	DF.ESIGN, and DF.KT according	RECORD, APPEND
	to ISO/IEC 7816-4.	RECORD, UPDATE
		RECORD
EF.GDO	EF.GDO contains the DO ICC	SELECT, READ
	Serial Number.	BINARY
EF.VERSION	The EF. Version with linear fixed	SELECT, READ
	record structure contains the	RECORD, SEARCH
	version numbers of the	RECORD, UPDATE
	specification, which the card is	RECORD
	compliant to.	
EF.SMD	EF.SMD contains SMC related	SELECT, READ
	data, e.g. special configuration	BINARY, UPDATE
	data.	BINARY, ERASE
EE COME		BINARY
EF.CONF	The transparent file EF.CONF	SELECT, READ
	stores configuration data used for	BINARY, UPDATE
	connector maintenance, useful e.g.	BINARY, ERASE
	during exchange of connectors to	BINARY
	back up and transfer pairing information to the new connector.	
EF.NET	EF.NET contains net configuration	SELECT, READ
LI AULI	data used by the connector.	BINARY, UPDATE
	data used by the connector.	BINARY, ERASE
		BINARY
KT-Application X.509	The X.509 certificate of the	SELECT, READ
certificate of the	Certification Authority (CA)	BINARY
Certification Authority	which is the issuer of the X.509-	
(C.SMKT.CA)	certificate C.SMKT.AUT.	
X.509 certificate for	X.509 certificate for authentication	SELECT, READ

Name of asset	Description	Operation by commands ⁵
authentication	of the card terminal to a specific	BINARY
(C.SMKT.AUT)	connector.	
Private authentication	PrK.SMKT.AUT is the private	PSO: DECIPHER,
key for connecting the	authentication key for connecting	INTERNAL
card terminal to a	the card terminal to a specific	AUTHENTICATE
specific connector	connector.	
(PrK.SMKT.AUT)		
Random number	Random number generation	GET RANDOM

Table 2 Assets of the SMC-B

TSF data	Description	Operation by
		commands
Root Public Key of the Certificate Service Provider (PuK.RCA.CS)	The root public key PuK.RCA.CS of the Health Care Root CA for verification of the card verifiable certificate of the certificate service provide for card verifiable certificates in the health care environment (cf. to [18], sec. 6.3.14, for details). It is part of the TSF data which integrity shall be protected.	PSO: VERIFY CERTIFICATE
PuK.CAMS_SMC.AUT _CVC	PuK.CAMS_SMC.AUT_CVC (optional) is the public key for performing an asymmetric SMC/CAMS authentication procedure (with TC establishment).	EXTERNAL AUTHENTICATE
User Authentication Reference Data (PIN.SMC)	The User Authentication Reference Data are used to verify the cardholder attempt to activate certain functions of the TOE. This data include the PIN PIN.SMC and the reset retry counter PUK.SMC. The PIN.SMC and PUK.SMC are TSF data.	CHANGE RD (Option '00'), GET PIN STATUS, RESET RC (Option '00' and '01'), VERIFY
PIN.CONF	PIN.CONF is a local PIN for writing and reading access to the configuration data in EF.CONF.	CHANGE RD (Option '00'), GET PIN STATUS, RESET RC (Option '00' and '01'), VERIFY

TSF data	Description	Operation by
		commands
TOE initialization data	Data stored in the TOE during the initialization process. It is part of the TSF data.	SELECT, READ BINARY, UPDATE BINARY
TOE personalization data	Data stored in the TOE during personalization process. It contains user data and TSF data.	

Table 3: TSF data of the SMC-B

Application note 2:

The User Authentication Reference Data (PIN.SMC) and the Public Key for CV Certification Verification (PuK.RCA.CS) are used as authentication reference by TSF for human user and card authentication. The Card Authentication Private Keys (PrK.SMC.AUT), the Client-Server Authentication Private Key (PrK.HCI.AUT), the Document Cipher Key Decipher Key (PrK.HCI.ENC) and the Digital Signature Private Key (PrK.HCI.OSIG) are used as cryptographic keys by the TOE security services provided to the user. Therefore they are assessed as user data.

4.1.2 Subjects

This security target considers the following subjects:

Name of subject	Description
Card Management	Person(s) responsible for the manufacturing and
System	personalization of the TOE for the Cardholder.
Cardholder	Person for whom the SMC is personalized and which
	controls the use of the SMC. He or she knows
	rightfully the user authentication data (PIN and PUK).
Smart card in the	A Health Professional Card (HPC), Secure Module
role HPC, SMC or	Card (SMC) or electronic Health Card (eHC) are
еНС	authenticating themselves to the TOE by means of
	card-2-card authentication with a card verifiable
	certificate with corresponding cardholder authorisation
	(CHA) of HPC/SMC/eHC of a specific area defining
	its access rights.
Terminal	External entity communicating with the TOE without
	successful authentication by sending commands to the
	TOE and receiving responses from the TOE according
	to ISO/IEC 7816.
Unauthorized subject	All subjects who are trying to interact with the TOE as
	Card Management System, Cardholder or HPC without
	being authenticated for this role.

Table 4: Subjects of the SMC-B

Application note 3:

The smart cards in the health care environment possess card verifiable certificate (CVC) with cardholder authorizations (CHA) identifying them as HPC or SMC of a specific environment as defined in [16], Chapter 7. The CHA of SMC and HPC are defined in [17], Annex A.3.

4.2 Organisational Security Policies

OSPs will be defined in the following form:

OSP.name Short Title

Description.

The TOE and its environment shall comply with the following organization security policies (which are security rules, procedures, practices, or guidelines imposed by an organization upon its operations, see CC part 1, sec. 3.2).

OSP.SMC_Spec Compliance to SMC specifications

The SMC shall be implemented according to the specifications:

[16] Specification German Health Professional Card and Security Module Card – Part 1: Commands, Algorithms and Functions of the COS Platform, Version 2.3.0, 04.07.2008, Bundesärztekammer, Kassenärztliche Bundesvereinigung, Bundeszahnärztekammer, Bundespsychotherapeutenkammer, Kassenzahnärztliche Bundesvereinigung, Bundesapothekenkammer, Deutsche Krankenhaus-Gesellschaft

[18] German Health Professional Card and Security Module Card Specification - Part 3: SMC Applications and Functions, Version 2.3.0, 04.07.2008, Bundesärztekammer, Kassenärztliche Bundesvereinigung, Bundeszahnärztekammer, Bundespsychotherapeutenkammer, Kassenzahnärztliche Bundesvereinigung, Bundesapothekenkammer, Deutsche Krankenhaus-Gesellschaft

4.3 Threats

This section describes the threats to be averted by the TOE independently or in collaboration with its IT environment. These threats result from the TOE method of use in the operational environment and the assets stored in the TOE.

Threats will be defined in the following form:

T.name Short Title

Description.

4.3.1 Threats mainly addressing TOE_ES and TOE_APP

The TOE shall avert the threats, which are application and operating system oriented, as specified below.

T.Compromise_Internal_Data Compromise of confidential User or TSF data

An attacker with high attack potential tries to compromise confidential user data or TSF data through the communication interface of the TOE independent on or listening the communication between a terminal with the TOE.

This threat comprises several attack scenarios e.g. guessing of the user authentication data (PIN) or reconstruction the private decipher key using the response code for chosen cipher texts (like Bleichenbacher attack for the SSL protocol implementation).

T.Forge_Internal_Data Forge of User or TSF data

An attacker with high attack potential tries to forge internal user data or TSF data.

This threat comprises several attack scenarios of smart card forgery. The attacker may try to alter the user data e.g. to add keys for decipherment of documents. The attacker may misuse the TSF management function to change the user authentication data to a known value.

T.Misuse Misuse of TOE functions

An attacker with high attack potential tries to use the TOE functions to gain access to the assets without knowledge of user authentication data or any implicit authorization.

This threat comprises several attack scenarios e.g. the attacker may try circumvent the user authentication to use the DECIPHER command for document keys without authorization or to sign data with a digital signature as organisational electronic signature. The attacker may try alter the TSF data e.g. to extend the user rights after successful card-to-card authentication.

T.Intercept Interception of Communication

An attacker with high attack potential try to intercept the communication between the TOE and an eHC or the TOE and HPC to read, to forge, to delete or to add other data to the transmitted sensitive data.

This threat comprises several attack scenarios. The Health Professional using the TOE reads from and writes onto eHC patients data like medication or medical data which an attacker may read or forge during transmission. Attacker may read the document keys output by the TOE as DECIPHER command response.

4.3.2 Threats mainly addressing TOE_IC and TOE_ES

T.Abuse_Func Abuse of Functionality

An attacker with high attack potential may use functions of the TOE which shall not be used in TOE operational phase in order (i) to disclose or manipulate User Data, (ii) to manipulate (explore, bypass, deactivate or change) security features or functions of the TOE or (iii) to disclose or manipulate TSF Data.

This threat address attacks using the IC as production material for the smart card and using function for personalization in the operational state after delivery of the smart card.

T.Information_Leakage Information Leakage from smart card

An attacker with high attack potential may exploit information which is leaked from the TOE during its usage in order to disclose confidential data (User Data or TSF data). The information leakage may be inherent in the normal operation or caused by the attacker.

Leakage may occur through emanations, variations in power consumption, I/O characteristics, clock frequency, or by changes in processing time requirements. This leakage may be interpreted as a covert channel transmission but is more closely related to measurement of operating parameters, which may be derived either from measurements of the contactless interface (emanation) or direct measurements (by contact to the chip still available even for a contactless chip) and can then be related to the specific operation being performed. No direct contact with the IC internals is required here. Examples are the Differential Electromagnetic Analysis (DEMA) and the Differential Power Analysis (DPA). Moreover the attacker may try actively to enforce information leakage by fault injection (e.g. Differential Fault Analysis).

T.Malfunction Malfunction due to Environmental Stress

An attacker with high attack potential may cause a malfunction of TSF or of the IC Embedded Software by applying environmental stress in order to (i) deactivate or modify security features or functions of the TOE or (ii) circumvent or deactivate or modify security functions of the IC Embedded Software.

This may be achieved e.g. by operating the IC outside the normal operating conditions, exploiting errors in the IC Embedded Software or misuse of administration function. To exploit this, an attacker needs information about the functional operation.

T.Phys_Tamper Physical Tampering

An attacker with high attack potential may perform physical probing of the IC in order (i) to disclose User Data, (ii) to disclose/reconstruct the IC Embedded Software or (iii) to disclose TSF data. An attacker may physically modify the IC in order to (i) modify

security features or functions of the IC, (ii) modify security functions of the IC Embedded Software, (iii) to modify User Data or (iv) to modify TSF data.

The physical tampering may be focused directly on the discloser or manipulation of TOE User Data (e.g. the document decipherment key) or TSF Data (e.g. authentication key of the smart card) or indirectly by preparation of the TOE to following attack methods by modification of security features (e.g. to enable information leakage through power analysis). Physical tampering requires direct interaction with the IC internals. Techniques commonly employed in IC failure analysis and IC reverse engineering efforts may be used. Before that hardware security mechanisms and layout characteristics need to be identified. Determination of software design including treatment of User Data and TSF Data may also be a pre-requisite. The modification may result in the deactivation of a security function. Changes of circuitry or data can be permanent or temporary.

The following threat added by the ST author:

T.Lifecycle_Flaw TOE flaw in a particular lifecycle state

An attacker with high attack potential may introduce a chip into the lifecycle which is no correct TOE, but will erroneously be produced and delivered as if it was a real TOE. This would be a threat to the assets "TOE initialization data" and "TOE prepersonalization data". This could, for example, include (i) wrong chips, (ii) correct chips with wrong configuration, (iii) correct chips with wrong TSF data.

4.4 Assumptions

The assumptions describe the security aspects of the environment in which the TOE will be used or is intended to be used.

The assumptions will be defined in the following form:

A.name Short Title

Description.

A.Pers_Agent Personalization of the smart card

The Card Management System performs the personalisation and additional management steps correctly during the end-usage phase according to specifications [16], [18] and ensures the correctness, the quality and - if necessary - the confidentiality of all data structures and data on the card.

A.Users Adequate usage of TOE and IT-Systems

The card holder of the TOE uses the TOE adequately. In particular he doesn't tell the PIN (or PINs) of the SMC to others and doesn't hand the card to unauthorised persons.

The Card Management System and the health professionals use their data systems according to the overall system security requirements.

5 Security Objectives

This chapter describes the security objectives for the TOE and the security objectives for the TOE environment. The security objectives for the TOE environment are separated into security objectives for the development and production environment and security objectives for the operational environment.

5.1 Security Objectives for the TOE

This section describes the security objectives for the TOE address the aspects of identified threats to be countered by the TOE and organisational security policies to be met by the TOE.

Objectives for the TOE will be defined in the following form

OT.name short title

Description of the objective.

The security objectives describe the protection of the primary assets as User Data and the secondary assets as TOE security functions data (TSF data) against threats identified in TOE environment. The security objectives as mutual supporting set ensure protection against attacks with high attack (even though not mentioned separately for each security objective).

The TOE must ensure that the User data and the TSF data can be created, written and updated by authorized Card Management system only except the card holder authentication reference data managed by the cardholder.

OT.Data_Confident Confidentiality of internal data

The TOE must ensure the confidentiality of the User Authentication Reference Data, the Card Authentication Private Keys, the Decipher Private Key, the Client-Server Authentication Private Key, and other confidential user data and TSF data under the TSF scope of control.

OT.Data_Integrity Integrity of internal data

The TOE must ensure the integrity of the Health Professional Data, User Authentication Reference Data, the Card Authentication Private Keys, the Decipher Private Key, the Client-Server Authentication Private Key, the Public Key for CV Certification Verification, the Card Verifiable Authentication Certificates, the Certificate Service

Provider self-signed Certificate, and other user data and TSF data under the TSF scope of control.

OT.Dig_Sign Digital signature-creation

The TOE creates digital signature as signature-creation device for organisational electronic or digital signature.

OT.Dec_Trans Document key decryption and transcipherment

The TOE provides document cipher key decipherment with an internal private key and document cipher key transcipherment with internal private key and imported public key. The TOE stores a certificate for the corresponding public key.

OT.DS_CSA Digital signature-creation for client / server authentication

The TOE provides service for digital signature creation with an internal private signature key. It stores a certificate for the corresponding public key.

OT.TSS Terminal support service

The TOE provides service random number generation for the operational environment by means of command GET RANDOM and storage of and cryptographic operation with private keys for TLS protocol for card terminals to all users.

OT.Trusted_Channel Trusted Channel

The TOE establishes a trusted channel for protection of the confidentiality and integrity of the transmitted data between the TOE and the successful authenticated smart card on demand of the external application. The TOE supports other smart cards and applications to use the secure messaging by providing the security service Service_SM_Support.

OT.AC_Serv Access Control for TOE Security Services

The TOE provides the TOE security services Service_User_Auth_PIN,
Service_Asym_Mut_Auth_w/o_SK, Service_Asym_Mut_Auth_with_SM,
Service_Asym_Mut_-Auth_with_TC, Service_Asym_Mut_Auth_with_Intro,
Service_Sym_Mut_Auth_with_TC, Service_SM_Support,
Service_Sym_Mut_Auth_with_SM, Service_Elec_Signature,
Service_Client_Server_Auth, Service_Key_Decryption, and the Terminal Support
Service. The TOE shall provide the services the Service_Client_Server_Auth, the
Service_Key_Decryption and the Service_Elec_Signature to the cardholder only.

OT.Prot_Abuse_Func Protection against abuse of functionality

The TOE prevent that functions intended for the testing, the initialization and the personalization of the TOE and which must not be accessible after TOE delivery can be abused in order (i) to disclose critical User Data, (ii) to manipulate critical User Data of the Smart Card Embedded Software, (iii) to manipulate Soft-coded Smart Card Embedded Software or (iv) bypass, deactivate, change or explore security features or functions of the TOE. Details depend, for instance, on the capabilities of the Test Features provided by the IC Dedicated Test Software which are not specified here.

OT.Prot_Inf_Leak Protection against information leakage

The TOE must provide protection against disclosure of confidential data (User Data or TSF data) stored and/or processed in the TOE. This includes protection against attacks by means of

- by measurement and analysis of the shape and amplitude of signals or the time between events found by measuring signals on the electromagnetic field, power consumption, clock, or I/O lines (side channels) and
- by forcing a malfunction of the TOE (e.g. fault injection) and/or
- by a physical manipulation of the TOE.

Application note 4:

This objective pertains to measurements with subsequent complex signal processing due to normal operation of the TOE or operations enforced by an attacker. Details correspond to an analysis of attack scenarios which is not given here.

OT.Prot_Malfunction Protection against Malfunctions

The TOE must ensure its correct operation. The TOE must prevent its operation outside the normal operating conditions where reliability and secure operation has not been proven or tested. The TOE will preserve a secure state to prevent errors and deactivation of security features of functions. The environmental conditions include external energy (esp. electromagnetic) fields, voltage (on any contacts), clock frequency, and temperature.

Application note 5:

A malfunction of the TOE may also be caused using a direct interaction with elements on the chip surface. This is considered as being a manipulation (refer to the objective OT.Phys-Manipulation) provided that detailed knowledge about the TOE's internals.

OT.Prot_Phys_Tamper Protection against physical tampering

The TOE must provide protection the confidentiality and integrity of the User Data, the TSF Data, and the IC Embedded Software. This includes protection against attacks with high attack potential by means of

- measuring through galvanic contacts which is direct physical probing on the chips surface except on pads being bonded (using standard tools for measuring voltage and current) or
- measuring not using galvanic contacts but other types of physical interaction between charges (using tools used in solid-state physics research and IC failure analysis)
- manipulation of the hardware and its security features, as well as
- controlled manipulation of memory contents (User Data, TSF Data) with a prior
- reverse-engineering to understand the design and its properties and functions.

Application note 6:

In order to meet the security objectives OT.Prot_Phys_Tamper the TOE must be designed and fabricated so that it requires a high combination of complex equipment, knowledge, skill, and time to be able to derive detailed design information or other information which could be used to compromise security through such a physical attack.

The following Objective added by the ST author:

OT.Lifecycle_Security Lifecycle security

The TOE shall detect flaws during the initialisation, personalisation and operational usage.

5.2 Security Objectives for the Operational Environment

Security objectives for the operational environment will be defined in the following form

OE.name short title

Description of the objective.

The following objectives for the operational environment correspond directly to the assumptions in section 4.4 Assumptions:

OE.Perso Secure personalization and management

All data structures and data on the card produced during personalisation must be performed correctly according to the specifications [16], [18] and are handled correctly regarding integrity and confidentiality of these data. The Card Management System ensures (i) the generation of the card-to-card authentication keys stored on smart card and the distribution of the corresponding public key in form of CV certificates including the access rights of the cardholder, (ii) writing the public key for verification of CV certificates for card-to-card authentication, (iii) the generation of the client/server authentication keys stored on smart card and the distribution of the corresponding public key in form of X.509 certificates by an public key infrastructure, (iv) the generation of the decipher key stored on the smart card and the distribution of the corresponding public key in form of X.509 certificates by an public key infrastructure. This includes in particular sufficient cryptographic quality of cryptographic keys (in accordance with the cryptographic algorithms specified for the SMC) and their confidential handling.

OE.Users Adequate usage of TOE and IT-Systems

The cardholder of the TOE needs to use the TOE adequately. In particular he must not tell the PIN (or PINs) of the SMC-B to others and must not hand the card to unauthorised persons. The Card Management System and the health professionals must use their data systems according to the overall system security requirements.

5.3 Security Objectives Rationale

5.3.1 Security Objectives Coverage

The following table shows how the security objectives for the TOE and the security objectives for the environment cover the threats, organizational security policies and assumptions.

	OT.AC_Pers	OT.AC_Serv	OT.Data_Confident	OT.Data_Integrity	OT.Dig_Sign	OT.Dec_Trans	OT.DS_CSA	01.155	OT.Trusted_Channel	OT.Prot_Abuse_Func	OT.Prot_Inf_Leak	OT.Prot_Malfunction	OT.Prot_Phys_Tamper	OT.Lifecycle_Security	OE.Perso	OE.Users
T.Compromise_Int ernal_Data			X													
T.Forge_Internal_ Data				Х												
T.Misuse	х	х	X	х												

	OT.AC_Pers	OT.AC_Serv	OT.Data_Confident	OT.Data_Integrity	OT.Dig_Sign	OT.Dec_Trans	OT.DS_CSA	OT.TSS	OT.Trusted_Channel	OT.Prot_Abuse_Func	OT.Prot_Inf_Leak	OT.Prot_Malfunction	OT.Prot_Phys_Tamper	OT.Lifecycle_Security	OE.Perso	OE.Users
T.Intercept									х							
T.Abuse_Func										х						
T.Information_Lea kage											х					
T.Malfunction												х				
T.Phys_Tamper													х			
T.Lifecycle_Flaw														Х		
OSP.SMC_Spec	х	х	х	х	х	х	х	х	х						х	
A.Pers_Agent															х	
A.Users																х

Tabelle 3 Security Objective Rationale

The threat **T.Compromise_Internal_Data** "Compromise of confidential User or TSF data" address the compromise of internal confidential data through the communication interface of the TOE independent on or listening the communication between a terminal with the TOE. This threat is directly achieved by security objectives

OT.Data_Confident "Confidentiality of internal data" requiring the protection of the confidential user data and TSF data.

The protection against the threat **T.Forge_Internal_Data** "Forge of User or TSF data" is directly achieved by the security objective **OT.Data_Integrity** "Integrity of internal data" requiring the protection of the integrity of the user data and the TSF data.

The threat **T.Misuse** "Misuse of TOE functions" addresses the use of TOE functions without knowledge of user authentication data or any implicit authorization. The protection against this treat is mainly achieved by the security objective **OT.AC_Pers** "Access control for personalization and management" protecting the personalization functions of the TOE, **OT.AC_Serv** "Access Control for TOE Functions" for the

security services used in the operational usage phase. The security objectives **OT.Data_Confident** "Confidentiality of internal data" and **OT.Data_Integrity** "Integrity of internal data" ensure the protection of the assets independent on the TOE functionality used by the attack.

The threat **T.Intercept** "Interception of Communication" is countered by the security objective **OT.Trusted_Channel** "Trusted Channel". Note that according to the **OSP.SMC_Spec** "Compliance to HPC specifications" and the security objective for the TOE environment **OE.Users** "Adequate usage of TOE and IT-Systems" the external application decides whether the transmitted data are sensitive and require the protection in the confidentiality and integrity. If the application selects the security environment SE #2 (cf. the specification [18]) the TOE will protect transmitted data. If the application selects the security environment SE #1 the TOE is not required to protect the data transmitted after card-to-card authentication because they are not sensitive.

The threat **T.Abuse_Func** "Abuse of Functionality" is adverted directly by the security objective **OT.Prot_Abuse_Func** "Protection against abuse of functionality" preventing the use of TOE functions which are intended for the testing, the initialization and the personalization of the TOE and which must not be accessible after TOE delivery.

The threat **T.Information_Leakage** "Information Leakage from smart card chip" is adverted directly by the security objective **OT.Prot_Inf_Leak** "Protection against information leakage" addressing the protection against disclosure of confidential data (User Data or TSF data) stored and/or processed in the TOE by attacks including but not limited to use of side channels, fault injection or physical manipulation.

The threat **T.Malfunction** "Malfunction due to Environmental Stress" is adverted directly by the security objective **OT.Prot_Malfunction** "Protection against Malfunctions".

The threat **T.Phys_Tamper** "Physical Tampering" is adverted directly by the security objective **OT.Prot_Phys_Tamper** "Protection against physical tampering".

The threat *T.Lifecycle_Flaw* "TOE flaw in a particular lifecycle state" is adverted directly by the security objective *OT.Lifecycle_Security* "Lifecycle security".

The organizational security policy **OSP.SMC_Spec** "Compliance to SMC specifications" is implemented by the TOE security objectives **OT.AC_Pers** "Access

control for personalization and management", **OT.Dig_Sign** "Digital signature-creation", **OT.Dec_Trans** "Document key decryption and transcipherment", **OT.DS_CSA** "Digital signature-creation for client / server authentication", **OT.TSS** "Terminal support service", **OT.Trusted_Channel** "Trusted Channel", **OT.AC_Serv** "Access Control for TOE Functions", **OT.Data_Confident** "Confidentiality of internal data", **OT.Data_Integrity** "Integrity of internal data" and **OT.Trusted_Channel** "Trusted Channel" and the security objective for the TOE environment **OE.Perso** "Secure personalization and management". The TOE security objectives OT.AC_Pers, OT.Dig_Sign, OT.Dec_Trans, OT.DS_CSA, OT.TSS and OT.Trusted_Channel implement the security services of the TOE and their related user data and TSF data as specified in [18] referenced in the OSP.SMC_Spec. OT.AC_Serv, OT.Data_Confident and OT.Data_Integrity protect the services against misuse, the confidentiality and the integrity of the user data and the TSF data. The security objective for the environment OE.Perso ensures that the Card Management System will provide genuine TOE initialized and personalized according to specification [18] to the cardholder.

The security objectives for the environment **OE.Perso** "Secure personalization and management" implements the assumption **A.Pers_Agent** "Personalization of the Smart Card" with respect of the concrete user and TSF data described in the specification [16] and [18] (cf. to OSP.SMC_Spec).

The security objectives for the environment **A.Users** "Adequate usage of TOE and IT-Systems" implements directly the assumption **OE.Users** "Adequate usage of TOE and IT-Systems".

Extended Components Definition

This Security Target uses components defined as extensions to CC part 2 [2].

6.1 Definition of the Family FCS_RNG

To define the IT security functional requirements of the TOE an additional family (FCS_RNG) of the Class FCS (cryptographic support) is defined here. This family describes the functional requirements for random number generation used for cryptographic purposes.

The family "Generation of random numbers (FCS_RNG)" is specified as follows.

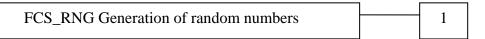
FCS_RNG Generation of random numbers

Family behaviour

This family defines quality requirements for the generation of random numbers which are intended to be use for cryptographic purposes.

Component

levelling:



FCS_RNG.1 Generation of random numbers requires that the random number

generator implements defined security capabilities and the random

numbers meet a defined quality metric.

Management: FCS_RNG.1

There are no management activities foreseen.

Audit: FCS_RNG.1

There are no actions defined to be auditable.

FCS_RNG.1 Quality metric for random numbers

Hierarchical to: No other components.

Dependencies: No dependencies.

FCS_RNG.1.1 The TSF shall provide a [selection: physical, non-physical true,

deterministic, physical hybrid, deterministic hybrid] random number

generator, which implements: [assignment: list of security

capabilities]

FCS_RNG.1.2 The TSF shall provide random numbers that meet [assignment: *a defined quality metric*].

6.2 Definition of the Family FIA_API

To describe the IT security functional requirements of the SMC-B TOE a sensitive family (FIA_API) of the Class FIA (Identification and authentication) is defined here. This family describes the functional requirements for the proof of the claimed identity for the authentication verification by an external entity where the other families of the class FIA address the verification of the identity of an external entity.

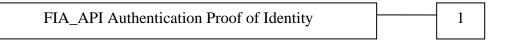
The family "Authentication Proof of Identity (FIA_API)" is specified as follows.

FIA_API Authentication Proof of Identity

Family behaviour

This family defines functions provided by the TOE to prove their identity and to be verified by an external entity in the TOE IT environment.

Component levelling:



FIA_API.1 Authentication Proof of Identity

Management: FIA_API.1

The following actions could be considered for the management

functions in FMT: Management of authentication information used to

prove the claimed identity.

Audit: FIA_API.1

There are no actions defined to be auditable.

FIA_API.1 Authentication Proof of Identity

Hierarchical to: No other components.

Dependencies: No dependencies.

FIA_API.1.1 The TSF shall provide a [assignment: authentication mechanism] to

prove the identity of the [assignment: authorized user or rule].

6.3 Definition of the Family FMT_LIM

To define the IT security functional requirements of the TOE an additional family (FMT_LIM) of the Class FMT (Security Management) is defined here. This family describes the functional requirements for the Test Features of the TOE. The new functional requirements were defined in the class FMT because this class addresses the management of functions of the TSF. The examples of the technical mechanism used in the TOE show that no other class is appropriate to address the specific issues of preventing the abuse of functions by limiting the capabilities of the functions and by limiting their availability.

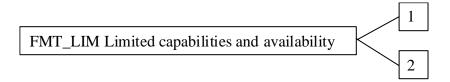
The family "Limited capabilities and availability (FMT_LIM)" is specified as follows.

FMT_LIM Limited capabilities and availability

Family behaviour

This family defines requirements that limit the capabilities and availability of functions in a combined manner. Note that FDP_ACF restricts the access to functions whereas the Limited capability of this family requires the functions themselves to be designed in a specific manner.

Component levelling:



FMT_LIM.1 Limited capabilities requires that the TSF is built to provide only the

capabilities (perform action, gather information) necessary for its

genuine purpose.

FMT_LIM.2 Limited availability requires that the TSF restrict the use of functions

(refer to Limited capabilities (FMT_LIM.1)). This can be achieved, for instance, by removing or by disabling functions in a specific phase

of the TOE's life-cycle.

Management: FMT_LIM.1, FMT_LIM.2

There are no management activities foreseen.

Audit: FMT_LIM.1, FMT_LIM.2

There are no actions defined to be auditable.

The TOE Functional Requirement "Limited capabilities (FMT_LIM.1)" is specified as follows.

FMT_LIM.1 Limited capabilities

Hierarchical to: No other components.

FMT_LIM.1.1 The TSF shall be designed in a manner that limits their capabilities so

that in conjunction with "Limited availability (FMT_LIM.2)" the following policy is enforced [assignment: *Limited capability and*

availability policy].

Dependencies: FMT_LIM.2 Limited availability.

The TOE Functional Requirement "Limited availability (FMT_LIM.2)" is specified as follows.

FMT_LIM.2 Limited availability

Hierarchical to: No other components.

FMT_LIM.2.1 The TSF shall be designed in a manner that limits their availability so

that in conjunction with "Limited capabilities (FMT_LIM.1)" the following policy is enforced [assignment: *Limited capability and*

availability policy].

Dependencies: FMT_LIM.1 Limited capabilities.

Definition of the Family FPT_EMSEC

The family "TOE Emanation (FPT_EMSEC)" is specified as follows.

Family behaviour

This family defines requirements to mitigate intelligible emanations.

Component levelling:



FPT_EMSEC.1 TOE emanation has two constituents:

FPT_EMSEC.1.1 Limit of Emissions requires to not emit intelligible emissions enabling access to TSF data or user data.

FPT_EMSEC.1.2 Interface Emanation requires to not emit interface emanation enabling access to TSF data or user data.

Management: FPT_EMSEC.1

There are no management activities foreseen.

Audit: FPT_EMSEC.1

There are no actions defined to be auditable.

FPT_EMSEC.1 TOE Emanation

Hierarchical to: No other components.

FPT_EMSEC.1.1	The TOE shall not emit [assignment: types of emissions] in excess of
	[assignment: specified limits] enabling access to [assignment: list of
	types of TSF data] and [assignment: list of types of user data].
FPT_EMSEC.1.2	The TSF shall ensure [assignment: type of users] are unable to use the
	following interface [assignment: type of connection] to gain access to
	[assignment: list of types of TSF data] and [assignment: list of types of
	user data].

Dependencies: No dependencies

7 Security Requirements

This chapter gives the security functional requirements and the security assurance requirements for the TOE and the environment.

The CC allows several operations to be performed on functional requirements; *refinement*, *selection*, *assignment*, and *iteration* are defined in chapter C.4 of CC, part 1. Each of these operations is used in the SMC PP [14] and respectively also in this ST.

The **refinement** operation is used to add detail to a requirement, and thus further restricts a requirement. Refinements of security requirements made in the SMC PP [14] is

- (i) denoted by the word "refinement" in bold text and the added/changed words are in bold text, or
- (ii) included in text as <u>underlined text</u> and marked by a footnote. In cases where words from a CC requirement were deleted, a separate attachment indicates the words that were removed.

Additional refinements in the ST will be underlined and put in brackets "(...)" and marked by a footnote that states that this refinement is made by the ST-author.

The **selection** operation is used to select one or more options provided by the CC in stating a requirement. Selections that have been made by the PP authors of the SMC-B PP [14] are denoted as <u>underlined text</u> and the original text of the component is given by a footnote. Any uncompleted selections that have been completed by the ST author appear *italicized* and <u>underlined</u> and the original text of the SMC-B PP [14] is given by a footnote.

The **assignment** operation is used to assign a specific value to an unspecified parameter, such as the length of a password. Assignments that have been made by the PP authors of the SMC PP [14] are denoted by showing as <u>underlined text</u> and the original text of the component is given by a footnote. Any uncompleted assignments that have been completed by the ST author appear *italicized* and <u>underlined</u> and the original text of the SMC PP [14] is given by a footnote.

The **iteration** operation is used when a component is repeated with varying operations. Iteration is denoted by showing a slash "/", and the iteration indicator after the

component identifier. Iterations in the ST, which do not appear in the PP appear *italicized* in the header and the full text.

7.1 TOE Security Functional Requirements

This section on security functional requirements (SFR) for the TOE is divided into subsection following the main security functionality. They are usually ordered like CC part 2 [2].

Note by the ST-author 7:

In the SMC-B PP [14] a table informs about the mapping of security services to SFRs, not be copied in this ST.

7.1.1 Cryptographic support (FCS)

The cryptographic algorithms implemented in the TOE shall meet the TR-03116 [8] and [20].

7.1.1.1 Basic Algorithms

The TOE shall meet the requirement "Quality metric for random numbers (FCS_RNG.1)" as specified below (Common Criteria Part 2 extended). The iteration has been caused by different types of random number generators.

FCS_RNG.1 Quality metric for random numbers

Hierarchical to: No other components.

Dependencies: No dependencies.

FCS_RNG.1.1/DRNG	The TSF shall provide a <u>deterministic</u> ⁷ random number generator, which implements: <u>functionality class K4 with</u> <u>SOF-high of AIS20 [6]</u> ⁸ .
FCS_RNG.1.1/PHYS	The TSF shall provide a <u>physical</u> ⁹ random number generator, which implements: <u>functionality class P2 with</u> <u>SOF-high of AIS31 [7]</u> ¹⁰ .
FCS_RNG.1.2/DRNG	The TSF shall provide random numbers that meet 1. each output 128 bit random number has at least an entropy of 100 bit. 11,12

[[]selection: physical, non-physical true, deterministic, physical hybrid, deterministic hybrid]

^{8 [}assignment: list of security capabilities]

[[]selection: physical, non-physical true, deterministic, physical hybrid, deterministic hybrid]

^{10 [}assignment: list of security capabilities]

FCS_RNG.1.2/PHYS	The TSF shall provide random numbers that meet
	1. <u>each output 128 bit random number has at least an</u>
	entropy of 100 bit. 13,14

Note by the ST-author 8:

The STARCOS 3.4 Health SMC-B C1 TOE generates random numbers used for

- (i) the authentication protocols as required by FIA_UAU.4,
- (ii) the key agreement FCS_CKM.1 / Asym_Auth and FCS_CKM.1 / Sym_Auth. for secure messaging and
- (iii) the terminal support service using the command GET RANDOM.

The quality metric has been chosen to resist attacks with high attack potential. With respect to the applied scheme it may also be necessary to evaluate the RNG in accordance to the 'AIS 20' [6] or 'AIS 31', [7].

The TOE shall meet the requirement "Cryptographic operation (FCS_COP.1)" as specified below (Common Criteria Part 2). The iterations are caused by different cryptographic algorithms to be implemented by the TOE.

FCS_COP.1/SHA

Cryptographic operation - Hash Algorithm

Hierarchical to: No other components.

FCS_COP.1.1/	The TSF shall perform <u>hashing</u> ¹⁵ in accordance with a specified
DIII I	cryptographic algorithm <u>SHA-256</u> ¹⁶ and cryptographic key sizes none ¹⁷ that meet the following: FIPS 180-2 [10] ¹⁸ .
	none that meet the following. 14FS 180-2 [10]

Dependencies: [FDP_ITC.1 Import of user data without security attributes, or

FDP ITC.2 Import of user data with security attributes, or

FCS_CKM.1 Cryptographic key generation] FCS_CKM.4 Cryptographic key destruction

^{11 [}assignment: a defined quality metric]

This is an assignment already defined in the PP. The PP, however, demands for an additional assignment by the ST author ([assignment: other defined quality metrics]), in contradiction to the original definition of the FCS_RNG family. It is not reasonable to define an assignment of an additional quality metric here in the ST.

¹³ [assignment: a defined quality metric]

¹⁴ see footnote Number 12

¹⁵ [assignment: list of cryptographic operations]

¹⁶ [assignment: cryptographic algorithm]

^{17 [}assignment: cryptographic key sizes]

¹⁸ [assignment: list of standards]

Note by the ST-author 9:

The STARCOS 3.4 Health SMC-B C1 TOE implements the hash functions SHA-256 (256 bit hash value) as the cryptographic primitive of the authentication mechanism according to [16].

FCS_COP.1/CCA_SIGN Cryptographic operation – Digital Signature-Creation for Card-to-Card Authentication

Hierarchical to: No other components.

FCS_COP.1.1/	The TSF shall perform <u>digital signature-creation</u> in accordance
CCA_SIGN	with a specified cryptographic algorithm RSA ISO9796-2
_	<u>DS1_SIGN and RSASSA_PSS_SIGN</u> ²⁰ and cryptographic key sizes
	2048 bit module length ²¹ that meet the following: [16]

Dependencies: [FDP_ITC.1 Import of user data without security attributes, or

FDP_ITC.2 Import of user data with security attributes, or

FCS_CKM.1 Cryptographic key generation] FCS_CKM.4 Cryptographic key destruction

Note by the ST-author 10:

The STARCOS 3.4 Health SMC-B C1 implements the RSA for the cryptographic primitive of the digital signature-creation for the card-to-card authentication mechanism (i.e. INTERNAL AUTHENTICATE, algorithm identifier 'rsaSessionkey4Intro' and 'rsaSessionkey4SM') according to [16].

FCS_COP.1/CCA_VERIF Cryptographic operation – Digital Signature-Verification for Card-to-Card Authentication

Hierarchical to: No other components.

FCS_COP.1.1/	The TSF shall perform <u>digital signature-verification</u> ²² in
CCA_VERIF	accordance with a specified cryptographic algorithm RSA
	ISO9796-2 DS1_VERIFY ²³ and cryptographic key sizes 2048 bit

¹⁹ [assignment: list of cryptographic operations]

²⁰ [assignment: cryptographic algorithm]

²¹ [assignment: cryptographic key sizes]

²² [assignment: list of cryptographic operations]

²³ [assignment: *cryptographic algorithm*]

modulo length²⁴ that meet the following: [16]

Dependencies: [FDP_ITC.1 Import of user data without security attributes, or

FDP_ITC.2 Import of user data with security attributes, or

FCS_CKM.1 Cryptographic key generation] FCS_CKM.4 Cryptographic key destruction

Note by the ST-author 11:

The STARCOS 3.4 Health SMC-B C1 implements the RSA for the cryptographic primitive of the digital signature-verification for the card-to-card authentication mechanism (i.e. INTERNAL AUTHENTICATE, algorithm identifier 'rsaSessionkey4Intro' and 'rsaSessionkey4SM').

FCS_COP.1/3TDES Cryptographic operation – 3TDES Encryption / Decryption

Hierarchical to: No other components.

FCS_COP.1.1/	The TSF shall perform encryption and decryption ²⁵ in accordance
3TDES	with a specified cryptographic algorithm 3TDES in CBC mode ²⁶
	and cryptographic key sizes 168 bit 27 that meet the following:
	FIPS 46-3 [9] and [16]

Dependencies: [FDP_ITC.1 Import of user data without security attributes, or

FDP_ITC.2 Import of user data with security attributes, or

FCS_CKM.1 Cryptographic key generation] FCS_CKM.4 Cryptographic key destruction

Note by the ST-author 12:

The STARCOS 3.4 Health SMC-B C1 implements the cryptographic primitive for secure messaging in with encryption of the transmitted data and for the Service_SM_Support. The key is agreed between the TSF according to the FIA_UAU.4.

FCS_COP.1/RMAC Cryptographic operation – Retail MAC

Hierarchical to: No other components.

²⁴ [assignment: *cryptographic key sizes*]

²⁵ [assignment: *list of cryptographic operations*]

²⁶ [assignment: *cryptographic key generation algorithm*]

²⁷ [assignment: *cryptographic key sizes*]

FCS_COP.1.1/	The TSF shall perform generation and verification of message
RMAC	authentication code ²⁸ in accordance with a specified cryptographic
	algorithm Retail MAC ²⁹ and cryptographic key sizes 168 bit ³⁰ that
	meet the following:
	ANSI X9.19 with DES and [16], Section 6.6

Dependencies: [FDP_ITC.1 Import of user data without security attributes, or

FDP_ITC.2 Import of user data with security attributes, or

FCS_CKM.1 Cryptographic key generation] FCS_CKM.4 Cryptographic key destruction

Note by the ST-author 13:

The STARCOS 3.4 Health SMC-B C1 implements the cryptographic primitive for calculating message authentication code over data to be transmitted using secure messaging and for the Service_SM_Support. The key is agreed or defined as the key for secure messaging encryption.

7.1.1.2 **Cryptographic key generation (FCS_CKM.1)**

The TOE shall meet the requirement "Cryptographic key generation (FCS_CKM.1)" as specified below (Common Criteria Part 2).

FCS_CKM.1/Asym_Auth Cryptographic key generation – Asymmetric cardto-card authentication with key agreement

Hierarchical to: No other components.

FCS_CKM.1.1/	The TSF shall generate cryptographic keys in accordance with a
Asym_Auth	specified cryptographic key generation algorithm mutual
	asymmetric card-to-card authentication with key agreement using
	RSA and SHA-256 with algorithmic identification
	rsaSessionkey4Intro and rsaSessionkey4SM and specified
	cryptographic key sizes 168 bit ³¹ that meet the following: [8], [16].

Dependencies: [FCS_CKM.2 Cryptographic key distribution or

FCS_COP.1 Cryptographic operation]

²⁸ [assignment: list of cryptographic operations]

²⁹ [assignment: cryptographic algorithm] ³⁰ [assignment: *cryptographic key sizes*]

³¹ [assignment: cryptographic key sizes]

FCS_CKM.4 Cryptographic key destruction

Note by the ST-author 14:

The STARCOS 3.4 Health SMC-B C1 implements asymmetric card-to-card authentication with key agreement [16], chap. 15, is used for Service_Asym_Mut_Auth_with_Intro with algorithmic identification rsaSessionkey4Intro and Service_Asym_Mut_Auth_with_SM with algorithmic identification rsaSessionkey4SM. The TOE is equipped with its Card Authentication Private Key and has received and verified the Card Authentication Public Key of the communication partner. The key agreement method is the same for both algorithmic identification rsaSessionkey4Intro and rsaSessionkey4SM but result in symmetric keys for different usage: (i) introduction keys are permanently stored in the TOE and used for symmetric authentication (with or without symmetric key agreement), and (ii) temporarily stored symmetric secure messaging keys, where SMK.ENC and SMK.MAC are different. The introduction keys may be used further on for Service_Sym_Mut_Auth_with_SM according to FCS_CKM.1/Sym_Auth and symmetric internal or external authentication. The algorithms use the random numbers generated by TSF as required by FCS_RNG.1.

FCS_CKM.1 / Sym_Auth Cryptographic key generation - Symmetric authentication key

Hierarchical to: No other components.

Dependencies: [FCS_CKM.2 Cryptographic key distribution or

FCS_COP.1 Cryptographic operation]

FCS_CKM.4 Cryptographic key destruction

FCS_CKM.1.1/	The TSF shall generate cryptographic keys in accordance with a
Sym_Auth	specified cryptographic key generation algorithm symmetric mutual
	card-to-card authentication with key agreement
	using 3TDES and SHA-256 ³² and specified cryptographic key sizes
	<u>168 bit</u> ³³ that meet the following: [8], [16]

Note by the ST-author 15:

The STARCOS 3.4 Health SMC-B C1 is equipped with symmetric secret introduction keys being agreed upon before (cf. [18], sec. 5.9.3) secure message keys which are used for encryption and message authentication. The algorithms use the random number generated by TSF as required by FCS_RNG.1.

³² [assignment: cryptographic key generation algorithm]

The TOE shall meet the requirement "Cryptographic key destruction (FCS_CKM.4)" as specified below (Common Criteria Part 2).

FCS_CKM.4 Cryptographic key destruction

Hierarchical to: No other components.

FCS_CKM.4.1	The TSF shall destroy cryptographic keys in accordance with a
	specified cryptographic key destruction method <u>physical deletion of</u>
	$\underline{key\ value}^{34}$ that meets the following: \underline{none}^{35} .

Dependencies: [FDP_ITC.1 Import of user data without security attributes or

FDP_ITC.2 Import of user data with security attributes, or

FCS_CKM.1 Cryptographic key generation]

Note by the ST-author 16:

The STARCOS 3.4 Health SMC-B C1 TOE destroys the Triple-DES encryption key (SMK.ENC) and the Retail-MAC message authentication keys (SMK.MAC) for secure messaging after reset or termination of secure messaging session or reaching fail secure state according to FPT_FLS.1.

7.1.1.3 Cryptographic operation (FCS_COP.1)

The TOE shall meet the requirement "Cryptographic operation (FCS_COP.1)" as specified below (Common Criteria Part 2). The iterations are caused by different cryptographic algorithms to be implemented by the TOE.

FCS_COP.1/CSA Cryptographic operation – Digital Signature-Creation for Client-Server Authentication

Hierarchical to: No other components.

FCS_COP.1.1/	The TSF shall perform digital signature-creation for client-server
CSA	authentication ³⁶ in accordance with a specified cryptographic
	algorithm <u>RSA_ISO9796_2_DS2_SIGN</u> , <u>RSASSA-PSS-SIGN</u> ,
	<u>RSASSA_PKCS1_V1_5_SIGN</u> ³⁷ and cryptographic key sizes
	2048 bit modulo length ³⁸ that meets the following: [8], PKCS#1
	$[11]$, $[16]$, sec. $6.6.3.1.5^{39}$.

³³ [assignment: *cryptographic key sizes*]

³⁴ [assignment: cryptographic key destruction method]

^{35 [}assignment: list of standards]

^{36 [}assignment: list of cryptographic operations]

^{37 [}assignment: cryptographic algorithm]

Dependencies: [FDP_ITC.1 Import of user data without security attributes, or

FDP_ITC.2 Import of user data with security attributes, or

FCS_CKM.1 Cryptographic key generation] FCS_CKM.4 Cryptographic key destruction

Note by the ST-author 17:

The STARCOS 3.4 Health SMC-B C1 TOE implements RSA for the cryptographic primitive of the digital signature-creation for the client-server authentication mechanism according to [18], sec. 6.11.7.

FCS_COP.1/RSA_DEC Cryptographic operation – RSA Decryption

Hierarchical to: No other components.

FCS_COP.1.1/	The TSF shall perform decryption 40 in accordance with a
RSA_DEC	specified cryptographic algorithm RSAES-OAEP and RSAES-
	PKCS1-v1_5 ⁴¹ and cryptographic key sizes 2048 bit modulo
	<u>length</u> ⁴² that meets the following: [8], [12], [16] ⁴³ .

Dependencies: [FDP_ITC.1 Import of user data without security attributes, or

FDP_ITC.2 Import of user data with security attributes, or

FCS_CKM.1 Cryptographic key generation] FCS_CKM.4 Cryptographic key destruction

Note by the ST-author 18:

This STARCOS 3.4 Health SMC-B C1 TOE implements RSA for the cryptographic primitive RSA decryption acc. to [16], sec. 14.8.3, and [18], 6.11.8.

FCS_COP.1/RSA_TRANS Cryptographic operation – RSA Transcipherment

Hierarchical to: No other components.

Dependencies: [FDP_ITC.1 Import of user data without security attributes, or

FDP_ITC.2 Import of user data with security attributes, or

FCS_CKM.1 Cryptographic key generation]

^{38 [}assignment: cryptographic key sizes]

^{39 [}assignment: list of standards]

⁴⁰ [assignment: list of cryptographic operations]

⁴¹ [assignment: *cryptographic algorithm*]

^{42 [}assignment: cryptographic key sizes]

⁴³ [assignment: *list of standards*]

FCS_CKM.4 Cryptographic key destruction

FCS_COP.1.1/	The TSF shall perform encryption and transcipherment ⁴⁴ in
RSA_TRANS	accordance with a specified cryptographic algorithm RSAES-
	OAEP and RSAES-PKCS1-v1_5 ⁴⁵ and cryptographic key sizes
	2048 bit modulo length ⁴⁶ that meets the following: [8], [12],
	$[16]^{47}$.

Note by the ST-author 19:

This STARCOS 3.4 Health SMC-B C1 TOE implements RSA for the cryptographic primitive RSA transcipherment acc. to [16], sec. 14.8.7, and [18], 6.11.8. The private key PrK.HCI.ENC⁴⁸ shall be selected using PSO: MANAGE SECURITY ENVIRONMENT and the public key shall be imported together with data to be transcipherment in the command PSO: TRANSCIPHER.

FCS_COP.1/SIGN_OSIG Cryptographic operation – Digital Signature-Creation for Digital Signatures

Hierarchical to: No other components.

FCS_COP.1.1/	The TSF shall perform <u>digital signature-creation</u> ⁴⁹ in accordance with
SIGN_OSIG	a specified cryptographic algorithm SHA-256 and RSASSA
	PKCS#1 V1.5, RSA ES PKCS#1 V1.5, RSA ISO9796-2 DS2 ⁵⁰ and
	cryptographic key sizes 2048 bit modulo length ⁵¹ that meets the
	following: [16] ⁵² .

Dependencies: [FDP_ITC.1 Import of user data without security attributes, or

FDP_ITC.2 Import of user data with security attributes, or

FCS_CKM.1 Cryptographic key generation] FCS_CKM.4 Cryptographic key destruction

Note by the ST-author 20:

The STARCOS 3.4 Health SMC-B C1 TOE implements the RSA for the cryptographic primitive for SMC-B the creation of digital signatures [16] chapter 6.6.3. The [18], chapter 6.11.6, specifies the RSA module length 2048 bit of PrK.HCI.OSIG to create organisational digital signatures.

⁴⁴ [assignment: list of cryptographic operations]

⁴⁵ [assignment: *cryptographic algorithm*]

⁴⁶ [assignment: *cryptographic key sizes*]

⁴⁷ [assignment: *list of standards*]

⁴⁸ The SMC PP [14] uses wrong key name: PrK.HP.ENC.

⁴⁹ [assignment: list of cryptographic operations]

⁵⁰ [assignment: *cryptographic algorithm*]

⁵¹ [assignment: cryptographic key sizes]

⁵² [assignment: *list of standards*]

7.1.2 Identification and Authentication

7.1.2.1 Authentication failure handling (FIA_AFL.1)

The TOE shall meet the requirement "Authentication failure handling (FIA_AFL.1)" as specified below (Common Criteria Part 2).

FIA_AFL.1/PIN Authentication failure handling – PIN.SMC

Hierarchical to: No other components.

FIA_AFL.1.1/PIN	The TSF shall detect when $\underline{3}^{53}$ unsuccessful authentication attempts occur related to consecutive failed human user authentication with the PIN.SMC ⁵⁴ .
FIA_AFL.1.2/PIN	When the defined number of unsuccessful authentication attempts has been <u>met</u> ⁵⁵ , the TSF shall <u>block the PIN.SMC</u> for authentication <u>until successful unblock with resetting code for this PIN.SMC</u> ⁵⁶ .

Dependencies: FIA_UAU.1 Timing of authentication.

FIA_AFL.1/PUK Authentication failure handling - PUK.SMC

Hierarchical to: No other components.

Dependencies: FIA_UAU.1 Timing of authentication.

FIA_AFL.1.1/PUK	The TSF shall detect when 10 ⁵⁷ unsuccessful ⁵⁸ authentication attempts occur related to human user authentication to unblock PIN.SMC ⁵⁹ .
FIA_AFL.1.2/PUK	When the defined number of $\frac{\text{unsuccessful}^{60}}{\text{authentication attempts}}$ has been $\frac{\text{met}^{61}}{\text{met}^{61}}$, the TSF shall $\frac{\text{block the PUK.SMC}}{\text{block the PUK.SMC}}$.

Application note 21:

Page 53 of 106

⁵³ [selection: [assignment: positive integer number], "an administrator configurable positive integer within [assignment: range of acceptable values]"]

⁵⁴ [assignment: list of authentication events]

⁵⁵ [selection: met or surpassed]

⁵⁶ [assignment: *list of actions*]

⁵⁷ [selection: [assignment: positive integer number], "an administrator configurable positive integer within [assignment: range of acceptable values]"]

⁵⁸ This refinement is made according to the gematik specifications.

⁵⁹ assignment: list of authentication events]

⁶⁰ This refinement is made according to the gematik specifications.

⁶¹ [selection: met or surpassed]

⁶² [assignment: list of actions]

The component FIA_AFL.1/PIN addresses the human user authentication by means of the PIN.SMC for the health care application and for digital signature generation with signature key PrK.HCI.OSIG in DF.ESIGN. The specification [16], sec. 4, describes the VERIFY command to authenticate with the PIN, the CHANGE REFERENCE DATA command to change an unblocked PIN and the RESET RETRY COUNTER command to unblock and optionally change the PIN.

The TOE shall meet the requirement "Verification of secrets (FIA_SOS.1)" as specified below (Common Criteria Part 2).

FIA_SOS.1 Verification of secrets

Hierarchical to: No other components.

Dependencies: No dependencies.

FIA_SOS.1.1	The TSF shall provide a mechanism to verify that secrets
	(1) PIN.SMC meets minimum length of 6 digits and maximum 8 digits ⁶³ .
	(2) PUK.SMC meets <u>length of 8 digits</u> ⁶⁴ .

Application note 22:

The refinement lists the requirements for different secrets (instead of 2 times iteration of the component).

7.1.2.2 User attribute definition (FIA_ATD.1)

The TOE shall meet the requirement "User attribute definition (FIA_ATD.1)" as specified below (Common Criteria Part 2).

FIA_ATD.1 User attribute definition

Hierarchical to: No other components.

FIA_ATD.1.1	The TSF shall maintain the following list of security attributes
	belonging to individual users:
	(1) <u>identity and role of entities authenticated with introduction keys</u>
	(2) <u>role of other authenticated users</u> ⁶⁵

Dependencies: No dependencies.

Application note 23:

^{63 [}assignment: a defined quality metric]

⁶⁴ Refinement: "(2) PUK.SMC meet length of 8 digits"

The component FIA_ATD.1 applies to (i) the human user authentication, i.e. the cardholder, and to (ii) the card-to-card authentication where the identity (i.e. the ICCSN.ICC) and the role (i.e. Role ID) are encoded in the CHA of the CV certificate (cf. [16] Chapter 7 for details).

7.1.2.3 Timing of identification (FIA_UID.1)

The TOE shall meet the requirement "Timing of identification (FIA_UID.1)" as specified below (Common Criteria Part 2).

FIA_UID.1 Timing of identification

Hierarchical to: No other components.

⁶⁵ [assignment: *list of security attributes*]

FIA_UID.1.1	The TSF shall allow
	(1) generating a hash Self test according to FPT_TST.1
	(2) <u>reading data with access condition ALWAYS</u> ⁶⁶
	(3) <u>reading the ATR</u>
	(4) reading EF.ATR, EF.DIR, EF.GDO, EF.SMD,
	EF.VERSION and EF containing certificates EF.C.*.*,
	(5) reading security status information using command GET SECURITY STATUS KEY,
	(6) <u>execution of the command GET RANDOM</u> ⁶⁷
	(7) <u>reading EF.NET</u> ,
	(8) reading security status information using command GET PIN STATUS,
	(9) execution of INTERNAL AUTHENTICATE with PrK.SMC.AUTD_RPE_CVC according to FIA_API.1.
	(10) <u>execution of EXTERNAL AUTHENTICATE with</u> <u>PrK.SMC.AUTD_RPE_CVC, PrK.SMC.AUTD_RPS_CVC,</u>
	PrK.SMC.AUTR_CVC, and PuK.CAMS_SMC.AUT_CVC,
	(11) <u>execution of VERIFY CERTIFICATE with</u> <u>PuK.RCA.CS</u> ,
	(12) <u>execution of PSO: DECIPHER and INTERNAL</u> <u>AUTHENTICATE with PrK.SMKT.AUT</u> ⁶⁸
	on behalf of the user to be performed before the user is identified.
FIA_UID.1.2	The TSF shall require each user to be successfully identified before allowing any other TSF-mediated actions on behalf of that user.

Dependencies: No dependencies.

7.1.2.4 Timing of authentication (FIA_UAU.1)

The TOE shall meet the requirement "Timing of authentication (FIA_UAU.1)" as specified below (Common Criteria Part 2).

[[]assignment: *list of TSF-mediated actions*]

⁶⁷ [assignment: list of TSF-mediated actions]

FIA_UAU.1 Timing of authentication

Hierarchical to: No other components.

FIA_UAU.1.1	The TSF shall allow
	(1) reading the ATR,
	(2) reading EF.ATR, EF.DIR, EF.GDO, EF.SMD, EF.VERSION and EFs containing certificates EF.C.*.*,
	(3) reading security status information using command GET PIN STATUS and GET SECURITY STATUS KEY,
	(4) execution of the command GET RANDOM,
	(5) <u>identification by providing the users certificate,</u>
	(6) <u>Self test according to FPT_TST.1</u> ,
	(7) <u>Identification of the user by means of TSF required by</u> <u>FIA_UID.1,</u>
	(8) reading data with access condition ALWAYS 69,
	(9) <u>reading EF.NET,</u>
	(10) the execution of the command INTERNAL AUTHENTICATE with PrK.SMC.AUTD_RPE_CVC according to FIA_API.1,
	(11) the execution of the command EXTERNAL AUTHENTICATE with PrK.SMC.AUTD_RPE_CVC, PrK.SMC.AUTD_RPS_CVC, PrK.SMC.AUTR_CVC and PuK.CAMS_SMC.AUT_CVC,
	(12) execution of PSO: VERIFY CERTIFICATE with Puk.RCA.CS,
	(13) <u>execution of PSO: DECIPHER and INTERNAL</u> <u>AUTHENTICATE with PrK.SMKT.AUT</u> 70
	on behalf of the user to be performed before the user is authenticated.
FIA_UAU.1.2	The TSF shall require each user to be successfully authenticated
	before allowing any other TSF-mediated actions on behalf of that user.

[[]assignment: list of TSF-mediated actions]

⁶⁹ [assignment: list of TSF mediated actions]

⁷⁰ [assignment: list of TSF mediated actions]

Dependencies: FIA_UID.1 Timing of identification.

7.1.2.5 Single-use authentication mechanisms (FIA_UAU.4)

The TOE shall meet the requirements of "Single-use authentication mechanisms (FIA_UAU.4)" as specified below (Common Criteria Part 2).

FIA_UAU.4 Single-use authentication mechanisms

Hierarchical to: No other components.

FIA_UAU.4.1	The TSF shall prevent reuse of authentication data related to
	(1) external device authentication by means of executing the
	command EXTERNAL AUTHENTICATE with symmetric or
	asymmetric key,
	(2) external device authentication by means of executing the
	command MUTUAL AUTHENTICATE with symmetric or
	asymmetric key,
	(3) <u>secure messaging channel</u> ⁷¹ .

Dependencies: No dependencies.

Application note 24:

The command EXTERNAL AUTHENTICATE may be used as part of the mutual card-to-card authentication mechanisms

Service_Asym_Mut_Auth_w/o_SK, Service_Asym_Mut_Auth_with_SM or independent on mutual authentication. It uses the fresh generated by the TOE random data RND.ICC (see also FCS_RND.1) as challenge to prevent reuse of a response generated in a successful authentication attempt.

The TOE shall meet the requirement "Multiple authentication mechanisms (FIA_UAU.5)" as specified below (Common Criteria Part 2).

FIA_UAU.5 Multiple authentication mechanisms

Hierarchical to: No other components.

Dependencies: No dependencies.

71

^{71 [}assignment: identified authentication mechanism(s)]

FIA_UAU.5.1	The TSF shall provide
	(1) <u>human user authentication with PIN.SMC and PUK.SMC</u> ,
	(2) execution of the command EXTERNAL AUTHENTICATE as part of the Service_Asym_Mut_Auth_w/o_SK,
	(3) execution of the command EXTERNAL AUTHENTICATE as part of the Service_Asym_Mut_Auth_with_SM,
	(4) execution of the command EXTERNAL AUTHENTICATE as part of the Service Sym Mut Auth with SM.
	(5) secure messaging channel ⁷²
	to support user authentication.
FIA_UAU.5.2	The TSF shall authenticate any user's claimed identity according to the rules:
	(1) The TSF shall authenticate the Cardholder with Cardholder Authentication Reference Data for PIN.SMC.
	(2) The TSF shall authenticate the Cardholder with Authentication Reference Data for PUK.SMC to authorize changing and unblocking PIN.SMC.
	(3) The TSF shall authenticate the Secure Module Card with Root Public Key of the Certificate Service Provider and Card verifiable certificate with a corresponding cardholder authorization of SMC ⁷³ .

The TOE shall meet the requirement "Re-authenticating (FIA_UAU.6)" as specified below (Common Criteria Part 2).

FIA_UAU.6 Re-authenticating

Hierarchical to: No other components.

FIA_UAU.6.1	The TSF shall re-authenticate the user under the conditions
	successful established secure messaging as receiver of commands ⁷⁴ .

Dependencies: No dependencies.

Application note 25:

The specification [16] states in section 13.1.1.2 item (N341): "If no Secure Messaging is indicated in the CLA byte (see [ISO7816-4] Clause 5.1.1) and SessionkeyContext.flagSessionEnabled has the value SK4SM, then (i.) flagSessionEnabled MUST be set to the value noSK, (ii.) the security status of the key

⁷² [assignment: list of multiple authentication mechanisms]

⁷³ [assignment: rules describing how the multiple authentication mechanisms provide authentication]

⁷⁴ [assignment: list of conditions under which re-authentication is required]

that was involved in the negotiation of the session keys MUST be deleted by means of clearSecurityStatus(...)."

The TOE shall meet the requirement "Authentication Proof of Identity (FIA_API.1)" as specified below (Common Criteria Part 2 extended).

FIA_API.1 Authentication Proof of Identity

No other components. Hierarchical to: Dependencies: No dependencies.

FIA_API.1.1	The TSF shall provide
	(1) INTERNAL AUTHENTICATE with PrK.SMC.AUTR_CVC ⁷⁵
	to prove the identity of the <u>role SMC</u> ⁷⁶
	(2) INTERNAL AUTHENTICATE with
	PrK.SMC.AUTD_RPS_CVC to prove the identity of the PIN
	sender,
	(3) INTERNAL AUTHENTICATE with
	PrK.SMC.AUTD_RPE_CVC to prove the identity of the PIN
	receiver,
	(4) INTERNAL AUTHENTICATE with PrK.HCI.AUT to prove the
	identity of the SMC client. ⁷⁷

Application note 26:

The refinement adds a list of authentication mechanisms and roles as defined in clause 1 for FIA_API.1.1 (instead of iteration of the component).

The role SMC is represented by one of the CHA profile 2 to 5 or 7. Note the client / server authentication uses the command INTERNAL AUTHENTICATE as well but with other algorithm identification.

Note by the ST-author 27:

In the SMC-B PP [14] the refinement operation applied for FIA_API.1.1 is not marked appropriately, i.e. as described in the beginning of chapter 7. To comply with the description of refinements for this security requirement, points (2), (3), and (4) are included as underlined text in the security target.

77 Refinement: "(2) INTERNAL AUTHENTICATE with PrK.SMC.AUTD_RPS_CVC to prove the identity of the PIN sender, (3) INTERNAL AUTHENTICATE with PrK.SMC.AUTD_RPE_CVC to prove the identity of the PIN receiver, (4) INTERNAL AUTHENTICATE with PrK.HCI.AUT to prove the identity of the SMC client.

^{75 [}assignment: authentication mechanism]

^{76 [}assignment: authorized user or rule]

7.1.3 Access Control

The following Security Function Policy (SFP) **SMC Access Control SFP** is defined for the requirements "Subset Access Control (FDP_ACC.1)", "Security attribute based access control (FDP_ACF.1)", "Basic data exchange confidentiality (FDP_UCT.1)" and "Basic data exchange confidentiality (FDP_UCT.1)", "Data exchange integrity (FDP_UIT.1)" and "Static attribute initialisation (FMT_MSA.3)".

"The TOE provides the security services with private keys for the Cardholder only. The TOE protects the communication with the outside world in confidentiality and integrity on demand of the IT environment."

The TOE shall meet the requirement "Subset Access Control (FDP_ACC.1)" as specified below (Common Criteria Part 2).

FDP_ACC.1 Subset Access Control

Hierarchical to: No other components.

FDP ACC.1.1	The TSF shall enforce the SMC Access Control SFP ⁷⁸ on

- 1. the subjects
 - (a) the Card Management System (identified by Aut(PuK.CAMS_SMC.AUT_CVC)),
 - (b) the Cardholder (identified by PIN.SMC),
 - (c) the HPC/SMC (identified by Aut('D27600004000'||'xx')),
 - (d) the eHC
 - (e) The Configuration Agent (identified by PIN.CONF) and
 - (f) (unauthorised) Terminal
- 2. the objects
 - (a) MF, DF.ESIGN, DF.KT and DF.SMA
 - (b) Global Data Object (EF.GDO),
 - (c) EF.ATR,
 - (d) EF.DIR,
 - (e) EF.VERSION,
 - (f) EF.CONF,
 - (g) Net related data (EF.NET),
 - (h) SMC related Data (EF.SMD),
 - (i) EF.C.SMKT.CA and EF.C.SMKT.AUT
 - (j) <u>Card Authentication Private Keys (PrK.SMC.AUTR_CVC,</u> PrK.SMC.AUTD_RPS_CVC, PrK.SMC.AUTD_RPE_CVC),
 - (k) Client-Server Authentication Private Key (PrK.HCI.AUT),
 - (l) Decipher Private Key (PrK.HCI.ENC),
 - (m) <u>Card Terminal to Connector Authentication Private Key for</u> connecting (PrK.SMKT.AUT)
 - (n) <u>Organisational Electronic Signature Private Key</u> (PrK.HCI.OSIG),
 - (o) <u>Card Verifiable Certificates (EF.C.SMC.AUTR_CVC, EF.C.SMC.AUTD_RPS_CVC, EF.C.SMC.AUTD_RPE_CVC),</u>
 - (p) X.509 certificates (EF.C.HCI.AUT, EF.C.HCI.ENC, EF.C.HCI.OSIG)
 - (q) PIN.SMC and PIN.CONF
 - (r) PuK.RCA.CS and PuK.CAMS_SMC.AUT_CVC
- 3. operations by commands defined in table 2^{79} .

Dependencies: FDP_ACF.1 Security attribute based access control

78

^{78 [}assignment: access control SFP]

Application note 28:

The subjects and objects are described in section 4.1 Introduction. The User Authentication Reference Data (PIN.SMC and PUK.SMC) and the public key for CV certificate verification (PuK.RCA.CS) are TSF data.

7.1.3.1 Security attribute based access control (FDP_ACF.1)

The TOE shall meet the requirement "Security attribute based access control (FDP_ACF.1)" as specified below (Common Criteria Part 2).

FDP_ACF.1 Security attribute based access control

Hierarchical to: No other components.

	-
FDP_ACF.1.1	The TSF shall enforce the <u>SMC Access Control SFP</u> ⁸⁰ to objects
	based on the following: <u>authentication status of user</u> ⁸¹
FDP_ACF.1.2	The TSF shall enforce the following rules to determine if an
	operation among controlled subjects and controlled objects is
	allowed:
	1. <u>the Cardholder is allowed</u>
	(a) to execute the command INTERNAL AUTHENTICATE
	using PrK.SMC.AUTR_CVC, PrK.HCI.AUT,
	(b) to execute the command PSO: DECIPHER with
	<u>PrK.HCI.ENC,</u>
	(c) to execute the command PSO: TRANSCIPHER with
	PrK.HCI.ENC and imported public key,
	(d) to execute the command PSO: COMPUTE DIGITAL
	SIGNATURE (P2='9E' or 'AC') with PrK.HCI.OSIG and
	<u>PrK.HCI.AUT</u>
	(e) to execute the commands UPDATE BINARY and ERASE
	BINARY with EF.SMD and EF.NET,
	(f) to perform all actions a terminal is allowed to perform;
	2. <u>the (unauthorised) Terminal is allowed</u>
	(a) to select the MF, DF.SMA, DF.KT and DF.ESIGN by the
	means of the command SELECT

⁷⁹ [assignment: list of subjects, objects, and operations among subjects and objects covered by the SFP]

[[]assignment: access control SFP]

[[]assignment: list of subjects and objects controlled under the indicated SFP, and. for each, the SFP-relevant security attributes, or named groups of SFP-relevant security attributes]

- (b) to read by means of commands SELECT and READ BINARY the EF.ATR, EF.GDO, EF.SMD, EF.NET, EF.C.SMKT.CA, and EF.C.SMKT.AUT,
- (c) to read by means of commands SELECT, READ RECORD and SEARCH RECORD the EF.DIR and EF.VERSION,
- (d) to read by means of commands SELECT and READ

 BINARY the Card Verifiable Authentication Certificates

 (EF.C.CA_SMC.CS, EF.C.SMC.AUTR_CVC,

 EF.C.SMC.AUTD_RPS_CVC and

 EF.C.SMC.AUTD_RPE_CVC),
- (e) to read by the means of commands SELECT and READ BINARY the X.509 certificates (EF.C.HCI.AUT, EF.C.HCI.ENC, EF.C.HCI.OSIG),
- (f) to execute the command EXTERNAL AUTHENTICATE with PrK.SMC.AUTR_CVC, PrK.SMC.AUTD_RPS_CVC, PuK.CAMS_SMC.AUT_CVC, and PrK.SMC.AUTD_RPE_CVC,
- (g) to execute the command INTERNAL AUTHENTICATE with PrK.SMC.AUTD_RPE_CVC,
- (h) to execute the command INTERNAL AUTHENTICATE with PrK.SMKT.AUT,
- (i) to execute the command PSO: VERIFY CERTIFICATE with PuK.RCA.CS,
- (j) to execute the command PSO: DECIPHER with PrK.SMKT.AUT,
- (k) to execute CHANGE REFERENCE DATA (Opt. '00'), GET PIN STATUS, RESET RETRY COUNTER (Opt. '00' or '01') and VERIFY with PIN.SMC, and PIN.CONF;
- 3. a successfully authenticated HPC is allowed
 - (a) to execute the command INTERNAL AUTHENTICATE using PrK.SMC.AUTR_CVC,
 - (b) to execute the commands UPDATE BINARY and ERASE BINARY with EF.SMD,
 - (c) to perform all actions a terminal is allowed to perform.

Page 64 of 106

⁸² [assignment: rules governing access among controlled subjects and controlled objects using controlled operations on controlled objects]

	4. <u>a successfully authenticated CAMS is allowed</u>
	(a) to execute the command LOAD APPLICATION with MF and DF.SMA,
	(b) to execute the command UPDATE RECORD with EF.DIR and EF.VERSION,
	(c) to execute the command APPEND RECORD with EF.DIR
	5. <u>a successfully authenticated HPC/SMC is allowed</u>
	(a) to execute the command INTERNAL AUTHENTICATE with PrK.SMC.AUTD_RPS_CVC,
	6. <u>a successfully authenticated Configuration Agent is allowed</u>
	a) to execute the commands SELECT, READ BINARY, UPDATE BINARY and ERASE BINARY with EF.CONF ⁸² .
FDP_ACF.1.3	The TSF shall explicitly authorize access of subjects to objects based on the following additional rules: none 83.
FDP_ACF.1.4	The TSF shall explicitly deny access of subjects to objects based on the following additional rules: no other access than defined in FDP_ACF.1.2 to the objects listed in FDP_ACC.1.1 is allowed to any subject ⁸⁴ .

Dependencies: FDP_ACC.1 Subset access control

FMT_MSA.3 Static attribute initialization

The TOE shall meet the requirement "Import of user data without security attributes (FDP_ITC.1)" as specified below (Common Criteria Part 2).

FDP_ITC.1 Import of user data without security attributes

Hierarchical to: No other components.

Dependencies: [FDP_ACC.1 Subset access control, or FDP_IFC.1 Subset

information flow control]

FMT MSA.3 Static attribute initialisation

⁸³ [assignment: rules, based on security attributes, that explicitly authorise access of subjects to objects]

⁸⁴ [assignment: rules, based on security attributes, that explicitly deny access of subjects to objects]

FDP_ITC.1.1	The TSF shall enforce the SMC Access Control SFP ⁸⁵ when
	importing user data, controlled under the SFP, from outside of the
	TOE.
FDP_ITC.1.2	The TSF shall ignore any security attributes associated with the
	user data when imported from outside the TOE.
FDP_ITC.1.3	The TSF shall enforce the following rules when importing user data
	controlled under the SFP from outside the TOE: <u>initiate</u>
	communication via the trusted channel for all functions requiring a
	<u>trusted channel as defined by SFP_access_rules</u> ⁸⁶ .

The TOE shall meet the requirement "Residual Information Protection (FDP_RIP.1)" as specified below (Common Criteria Part 2).

FDP RIP.1 Residual Information Protection

Note by the ST-author 29:

For FDP_RIP.1 an iteration has been performed. The component FDP_RIP.1 of the PP has been covered by FDP_RIP.1/RES_DEAL and FDP_RIP.1/RES_AL.

FDP_RIP.1/RES_DEAL Residual Information Protection

Hierarchical to: No other components.

FDP_RIP.1.1/	The TSF shall ensure that any previous information content of a
RES_DEAL	resource is made unavailable upon the <u>deallocation of the resource</u>
	<u>from</u> ⁸⁷ the following objects:
	■ PIN (PIN.SMC, PIN.CONF)
	■ <u>secret and private cryptographic keys</u> ⁸⁸

Dependencies: No dependencies.

FDP_RIP.1/RES_AL Residual Information Protection

Hierarchical to: No other components.

Page 66 of 106

^{85 [}assignment: access control SFP(s) and/or information flow control SFP(s)]

⁸⁶ [assignment: additional importation control rules]

⁸⁷ [selection: allocation of the resource to, deallocation of the resource from]

⁸⁸ Version of the PP: [assignment: list of objects at least including: PINs, secret and private cryptographic keys, data in all files, which are not freely accessible], Version from the CC Part 2: [assignment: list of objects].

FDP_RIP.1.1/	The TSF shall ensure that any previous information content of a
RES_AL	resource is made unavailable upon the <u>allocation of the resource</u>
	\underline{to}^{89} the following objects:
	■ all new created files 90

Dependencies: No dependencies.

Note by the ST-author 30:

According to FDP_RIP.1/RES_DEAL PINs, secret and private keys will not be available anymore, when the corresponding resource is deallocated. For example when session keys will be deleted at the end of a trusted channel they will be deleted physically. In other cases data in files might not be physically but logically deleted when deallocated, but they will be physically deleted, when the memory is allocated e.g. to rewrite EEPROM space. The SFR FDP_RIP.1/RES_AL defines that this must be the case for all other data.

The TOE shall meet the requirement "Stored Data Integrity (FDP_SDI.2)" as specified below (Common Criteria Part 2).

FDP_SDI.2 Stored Data Integrity

Hierarchical to: FDP_SDI.1 Stored Data Integrity monitoring

⁸⁹ [assignment: allocation of the resource to, deallocation of the resource from]

⁹⁰ [assignment: list of objects].

FDP_SDI.2.1	The TSF shall monitor user data stored in containers controlled by
	the TSF for <u>integrity errors</u> ⁹¹ on all objects, based on the following
	attributes:
	• <u>integrity checked data</u> ⁹² .
FDP_SDI.2.2	Upon detection of a data integrity error, the TSF shall
	1. Prohibit the use of the altered data
	2. <u>inform the connected entity about integrity error</u> ⁹³ .

Dependencies: No dependencies.

The following data stored by the TOE have the user data attribute "integrity checked data":

- PINs (PIN.SMC, PIN.CONF)
- all cryptographic keys
- security relevant status variables of the card: authentication status for the PIN, authentication status for mutual authenticate
- input data for electronic signatures
- user data in files on the card
- access rules for files
- card life cycle status

7.1.4 Inter-TSF-Transfer

Application note 31:

FDP_UCT.1, FDP_UIT.1 require the TOE to protect User Data transmitted between the TOE and a connected device by secure messaging with encryption and message

• cryptographic keys,

⁹¹ [assignment: integrity errors]

⁹² The SMC PP [14] states: [assignment: user data attributes – the attributes shall be chosen in a way that at least the following data are included:

[•] PINs,

[•] security relevant status variables of the card (e. g. authentication status for the PIN or for mutual authenticate)

[•] input data for electronic signatures

[•] user data in files on the card,

[•] file management information (like access rules for files), and

[•] the card life cycle status]; Version from the CC part 2 [2]: [assignment: user data attributes]

^{93 [}assignment: action to be taken]

authentication codes after successful authentication of the remote device. The authentication mechanisms as part of the Card-to-Card Authentication Mechanism include the key agreement for the encryption and the message authentication key to be used for secure messaging. The rules for the data transfer are defined in the security policy SMC Access Control SFP defined in the preceding section.

The TOE shall meet the requirement "Basic data exchange confidentiality (FDP_UCT.1)" as specified below (Common Criteria Part 2).

FDP_UCT.1 Basic data exchange confidentiality

Hierarchical to: No other components.

FDP_UCT.1.1	The TSF shall enforce the <u>SMC Access Control SFP</u> ⁹⁴ to be able to
	<u>transmit and receive</u> ⁹⁵ objects in a manner protected from
	unauthorised disclosure.

Dependencies: [FTP_ITC.1 Inter-TSF trusted channel, or FTP_TRP.1 Trusted path]

[FDP_ACC.1 Subset access control, or FDP_IFC.1 Subset

information flow control]

Application note 32:

The SMC-B supports secure messaging with TDES encryption (cf. SFR FCS_COP.1/3TDES) after card-to-card authentication.

The TOE shall meet the requirement "Data exchange integrity (FDP_UIT.1)" as specified below (Common Criteria Part 2).

FDP_UIT.1 Data exchange integrity

Hierarchical to: No other components.

FDP_UIT.1.1	The TSF shall enforce the <u>SMC Access Control SFP</u> to be able to
	<u>transmit and receive</u> ⁹⁷ user data in a manner protected from
	modification, deletion, insertion and replay 98° errors.
FDP_UIT.1.2	The TSF shall be able to determine on receipt of user data, whether modification, deletion, insertion and replay has occurred.

^{94 [}assignment: access control SFP(s) and/or information flow control SFP(s)]

Page 69 of 106

^{95 [}selection: transmit, receive]

⁹⁶ [assignment: access control SFP(s)] and/or information flow control SFP(s)]

^{97 [}selection: transmit, receive]

^{98 [}selection: modification, deletion, insertion, replay]

^{99 [}selection: modification, deletion, insertion, replay]

Dependencies: [FDP_ACC.1 Subset access control, or FDP_IFC.1 Subset

information flow control]

[FTP_ITC.1 Inter-TSF trusted channel, or FTP_TRP.1 Trusted path]

Application note 33:

The SMC-B supports secure messaging with MAC (cf. FCS_COP.1/RMAC) after card-to-card authentication.

The TOE shall meet the requirement "Inter-TSF trusted channel (FTP_ITC.1)" as specified below (Common Criteria Part 2).

FTP_ITC.1 Inter-TSF trusted channel

Hierarchical to: No other components.

FTP_ITC.1.1	The TSF shall provide a communication channel between itself and a remote trusted IT product that is logically distinct from other communication channels and provides assured identification of its end points and protection of the channel data from modification or disclosure.
FTP_ITC.1.2	The TSF shall permit the remote trusted IT product 100 to initiate
	communication via the trusted channel.
FTP_ITC.1.3	The TSF shall initiate communication via the trusted channel for commands and responses after successful card-to-card authentication with SM key agreement 101.

Dependencies: No dependencies.

Application note 34:

The specification [16], Chapter 13 and 15, describes the use of secure messaging as trusted channel. The remote trusted IT product (may be a security module of SMC or a HPC) may initiate the trusted channel using Service_Asym_Mut_Auth_with_SM. The TOE enforces secure messaging after asymmetric card-to-card authentication with algorithm 'rsaSessionkey4SM' (i.e. Service_Asym_Mut_Auth_with_SM). If the external entity sent any command in plain the security status of the HPC/SMC reached after this authentication is lost and the secure messaging keys deleted.

7.1.5 Security Management

Note by the ST-author 35:

The SFR FMT_SMF.1 and FMT_SMR.1 provide basic requirements to the management of the TSF data.

. .

^{100 [}selection: the TSF, the remote trusted IT product]

¹⁰¹ [assignment: list of functions for which a trusted channel is required]

The TOE shall meet the requirement "Specification of Management Functions (FMT_SMF.1)" as specified below (Common Criteria Part 2).

FMT_SMF.1 Specification of Management Functions

Hierarchical to: No other components.

FMT_SMF.1.1	The TSF shall be capable of performing the following security
	management functions:
	1. <u>Initialization</u> ,
	2. <u>Personalization</u> ,
	3. <u>Card management</u> ,
	4. Modification of the PIN ¹⁰² .

Dependencies: No Dependencies

The TOE shall meet the requirement "Security roles (FMT_SMR.1)" as specified below (Common Criteria Part 2).

FMT_SMR.1 Security roles

Hierarchical to: No other components.

FMT_SMR.1.1	The TSF shall maintain the roles Manufacturer, Personalisation
	Agent, Card Management system, HPC/SMC, Cardholder, and
	Configuration Agent ¹⁰³ .
FMT_SMR.1.2	The TSF shall be able to associate users with roles.

Dependencies: FIA_UID.1 Timing of identification.

Application note 36:

The Certificate Holder authorization (CHA) Role ID are defined in [17], annex A.3.

Application note 37:

The SFR FMT_LIM.1 and FMT_LIM.2 address the management of the TSF and TSF data to prevent misuse of test features of the TOE over the life cycle phases. The functional requirements FMT_LIM.1 and FMT_LIM.2 assume that there are two types of mechanisms (limited capabilities and limited availability) which together shall provide protection in order to enforce the policy. This also allows that

(i) the TSF is provided without restrictions in the product in its user environment but

⁰² [assignment: list of security management functions to be provided by the TSF]

^{103 [}assignment: the authorised identified roles]

its capabilities are so limited that the policy is enforced or conversely

(ii) the TSF is designed with high functionality but is removed or disabled in the product in its user environment.

The combination of both requirements shall enforce the policy.

The TOE shall meet the requirement "Limited capabilities (FMT_LIM.1)" as specified below (Common Criteria Part 2 extended).

FMT_LIM.1 Limited capabilities

Hierarchical to: No other components.

FMT_LIM.1.1	The TSF shall be designed in a manner that limits their capabilities
	so that in conjunction with "Limited availability (FMT_LIM.2)" the
	following policy is enforced: <u>Deploying Test Features after TOE</u>
	Delivery does not allow User Data to be disclosed or manipulated,
	TSF data to be disclosed or manipulated, software to be
	reconstructed and no substantial information about construction of
	TSF to be gathered which may enable other attacks 104

Dependencies: FMT_LIM.2 Limited availability.

The TOE shall meet the requirement "Limited availability (FMT_LIM.2)" as specified below (Common Criteria Part 2 extended).

FMT_LIM.2 Limited availability

Hierarchical to: No other components.

The TSF shall be designed in a manner that limits their availability
so that in conjunction with "Limited capabilities (FMT_LIM.1)" the
following policy is enforced: <u>Deploying Test Features after TOE</u>
Delivery does not allow User Data to be disclosed or manipulated,
TSF data to be disclosed or manipulated, software to be
reconstructed and no substantial information about construction of
TSF to be gathered which may enable other attacks 105

Dependencies: FMT_LIM.1 Limited capabilities.

^{104 [}assignment: Limited capability and availability policy]

The TOE shall meet the requirement "Secure security attributes (FMT_MSA.2)" as specified below (Common Criteria Part 2).

FMT_MSA.2 Secure security attributes

Hierarchical to: No other components.

Dependencies: [FDP_ACC.1 Subset access control, or

FDP_IFC.1 Subset information flow control]

FMT_MSA.1 Management of security attributes

FMT_SMR.1 Security roles

FMT_MSA.2.1 The TSF shall ensure that only secure values are accepted for identity and role of entities authenticated with introduction keys 106.

The TOE shall meet the requirement "Static attributes initialisation (FMT_MSA.3)" as specified below (Common Criteria Part 2).

FMT_MSA.3 Static attribute initialisation

Hierarchical to: No other components.

Dependencies: FMT_MSA.1 Management of security attributes

FMT_SMR.1 Security roles

FMT_MSA.3.1	The TSF shall enforce the <u>SMC Access Control SFP</u> ¹⁰⁷ to provide								
	estrictive 108 default values for security attributes that are used to								
	enforce the SFP.								
FMT_MSA.3.2	The TSF shall allow the <u>none</u> 109 to specify alternative initial values								
	to override the default values when an object or information is								
	created.								

Application note 38:

The following five SFRs address the protection of the management of the TSF data: Initialization Data, Pre-personalization Data, User Authentication Reference Data (i.e. PIN and PUK), Public Key for CV Certification Verification. Note that the Card Authentication Private Keys, the Client-Server Authentication Keys, the Decipher

⁰⁵ [assignment: Limited capability and availability policy]

^{106 [}assignment: list of security attributes]

^{107 [}assignment: access control SFP, information flow control SFP]

¹⁰⁸ [selection, choose one of: restrictive, permissive, [assignment: other property]]

^{109 [}assignment: the authorised identified roles]

Private Key and the SMC-B Electronic Signature Private Key are user data under protection according to SFR FDP_ACF.1.

The TOE shall meet the requirement "Management of TSF data (FMT_MTD.1)" as specified below (Common Criteria Part 2). The iterations address different management functions and different TSF data.

FMT_MTD.1/INI Management of TSF data – Writing of Initialization Data and Pre-personalization Data

Hierarchical to: No other components.

FMT_MTD.1.1/	The TSF shall restrict the ability to write 110 the Initialization Data
INI	and Pre-personalization Data 111 to the Manufacturer 112.

Dependencies: FMT_SMF.1 Specification of Management Functions

FMT_SMR.1 Security roles

FMT_MTD.1/RAD_WR Management of TSF data – Writing of Authentication Reference Data

Hierarchical to: No other components.

FMT_MTD.1.1/	The TSF shall restrict the ability to <u>write</u> ¹¹³ the						
RAD_WR	1. <u>User Authentication Reference Data and</u>						
	2. <u>public keys of the root for CV certificate verification</u> 114						
	to the Personalisation Agent 115.						

Dependencies: FMT_SMF.1 Specification of management functions

FMT_SMR.1 Security roles

FMT_MTD.1/RAD_MOD Management of TSF data – Modification of Authentication Reference Data

Hierarchical to: No other components.

112 [assignment: the authorised identified roles]

Page 74 of 106

¹¹⁰ [selection: change_default, query, modify, delete, clear, [assignment: other operations]]

^{111 [}assignment: list of TSF data]

¹¹³ [selection: change_default, query, modify, delete, clear, [assignment: other operations]]

^{114 [}assignment: list of TSF data]

¹¹⁵ [assignment: the authorised identified roles]

FMT_MTD.1.1/	The TSF shall restrict the ability to modify 116 the public keys of the
RAD_MOD	root for CV certificate verification 117 to nobody 118.

Dependencies: FMT_SMF.1 Specification of Management Functions

FMT_SMR.1 Security roles

FMT_MTD.1/PIN Management of TSF data – Management of the Human User Authentication Data

Hierarchical to: No other components.

FMT_MTD.1.1/	The TSF shall restrict the ability to modify and unblock 119 the
PIN	PIN ¹²⁰ to the Cardholder ¹²¹ .

Dependencies: FMT_SMF.1 Specification of management functions

FMT_SMR.1 Security roles

Application note 39:

The SFR FMT_MTD.1/RAD_WR address the first writing of the authentication reference data of the Cardholder (i.e. PIN and PUK) and of the technical components (i.e. public keys of the PKI roots) e.g. in the personalisation process. The modification of existing authentication reference data are addressed by different SFR FMT_MTD.1/RAD_MOD and FMT_MTD.1/PIN. Note, the specification [18] does not describe detailed access conditions for the public keys because their implementation is specific for the operating system. The Cardholder modifies his or her PIN as special case of the User Authentication Reference Data by means of (i) the command CHANGE REFERENCE DATA and providing the old and the new PIN or (ii) the command RESET RETRY COUNTER and providing the PUK and the new PIN. He or she unblocks the PIN by means of (i) the command RESET RETRY COUNTER and providing the PUK and the new PIN or (ii) the command RESET RETRY COUNTER and providing the PUK (without a new PIN).

FMT_MTD.1/RAD_SMC Management of TSF data –Human User Authentication Data

118 [assignment: the authorised identified roles]

6

¹¹⁶ [selection: change_default, query, modify, delete, clear, [assignment: other operations]]

^{117 [}assignment: list of TSF data]

^{119 [}selection: change_default, query, modify, delete, clear, [assignment: other operations]]

^{120 [}assignment: list of TSF data]

^{121 [}assignment: the authorised identified roles]

Hierarchical to: No other components.

FMT_MTD.1.1/	The TSF shall restrict the ability to					
RAD_SMC	(1) $\underline{\text{read}}^{122}$ the $\underline{\text{PIN.SMC}}^{123}$					
	(2) disable the PIN.SMC,					
	(3) read the PUK.SMC,					
	(4) disable the PUK.SMC ¹²⁴ ,					
	to <u>none</u> ¹²⁵ .					

Dependencies: FMT_SMF.1 Specification of Management Functions FMT_SMR.1 Security roles

The TOE shall meet the requirement "Management of security functions behaviour (FMT_MOF.1)" as specified below (Common Criteria Part 2)

7.1.6 SFR for TSF Protection

The TOE shall prevent inherent and forced illicit information flow for User Data and TSF Data. The security functional requirement FPT_EMSEC.1 addresses the inherent leakage. With respect to forced leakage they have to be considered in combination with the security functional requirements "Failure with preservation of secure state (FPT_FLS.1)" and "TSF testing (FPT_TST.1)" on the one hand and "Resistance to physical attack (FPT_PHP.3)" on the other. The SFR "Limited capabilities (FMT_LIM.1)", "Limited availability (FMT_LIM.2)" and "Resistance to physical attack (FPT_PHP.3)" prevent deactivation and manipulation of the security features or misuse of TOE functions.

The TOE shall meet the requirement "TOE Emanation (FPT_EMSEC.1)" as specified below (CC extended):

FPT_EMSEC.1 TOE Emanation

Hierarchical to: No other components.

FPT_EMSEC.1.1	The TOE shall not emit information about IC power consumption
	and command execution time 126 in excess of non useful
	information 127 enabling access to

[[]selection: change_default, query, modify, delete, clear, [assignment: other operations]

^{123 [}assignment: list of TSF data]

¹²⁴ Refinement "(2) disable the PIN.SMC, (2) read the PUK.SMC, (3) disable the PUK.SMC,"

¹²⁵ [assignment: the authorised identified roles]

	1. PIN and PUK 128								
	<u>and</u>								
	2. <u>Card Authentication Private Keys</u> ,								
	3. <u>Client-Sever Authentication Private Key,</u>								
	4. <u>Document Cipher Key Decipher Key</u> ,								
	<u>Digital Signature Private Key</u> ¹²⁹								
	6. secure messaging keys 130								
FPT_EMSEC.1.2	The TSF shall ensure <u>any authorized user</u> ¹³¹ are unable to use the								
	following interface smart card circuit contacts 132 to gain access to								
	PIN and PUK ¹³³								
	nd								
	2. <u>Card Authentication Private Key</u> ,								
	3. <u>Client-Sever Authentication Private Key,</u>								
	4. <u>Document Cipher Key Decipher Key</u> ,								
	5. <u>Digital Signature Private Key</u> ¹³⁴								
	6. secure messaging keys ¹³⁵								
Dependencies: No d	enendencies								

Dependencies: No dependencies.

Application note 40:

The TOE shall prevent attacks against the listed secret data where the attack is based on external observable physical phenomena of the TOE. Such attacks may be observable at the interfaces of the TOE or may origin from internal operation of the TOE or may origin by an attacker that varies the physical environment under which the TOE operates. The set of measurable physical phenomena is influenced by the technology employed to implement the smart card. The SMC has to provide a smart card interface with contacts according to ISO/IEC 7816-2 [16] but the integrated circuit may have

```
[assignment: types of emissions]
[assignment: specified limits]
[assignment: list of types of TSF data]
[assignment: list of types of user data]
[assignment: list of types of user data]
[assignment: type of users]
[assignment: type of connection]
[assignment: list of types of TSF data]
[assignment: list of types of user data]
[assignment: list of types of user data]
[assignment: list of types of user data]
```

additional contacts or a contactless interface as well. Examples of measurable phenomena include, but are not limited to variations in the power consumption, the timing of signals and the electromagnetic radiation due to internal operations or data transmissions.

The following security functional requirements address the protection against forced illicit information leakage.

The TOE shall meet the requirement "Failure with preservation of secure state (FPT_FLS.1)" as specified below (Common Criteria Part 2).

FPT_FLS.1 Failure with preservation of secure state

Hierarchical to: No other components.

FPT_FLS.1.1	The TSF shall preserve a secure state when the following types of failures occur:
	 exposure to operating conditions where therefore a malfunction could occur, failure detected by TSF according to FPT TST.1 136

Dependencies: No dependencies

The TOE shall meet the requirement "Resistance to physical attack (FPT_PHP.3)" as specified below (Common Criteria Part 2).

FPT_PHP.3 Resistance to physical attack

Hierarchical to: No other components.

The TSF shall resist physical manipulation and physical probing 137
to the TSF 138 by responding automatically such that the SFRs are
always enforced.

Dependencies: No dependencies.

Note by the ST-author 41:

The STARCOS 3.4 Health SMC-B C1 TOE has implemented appropriate measures to continuously counter physical manipulation and physical probing. Due to the nature of

³⁶ [assignment: list of types of failures in the TSF]

¹³⁷ [assignment: physical tampering scenarios]

¹³⁸ [assignment: *list of TSF devices/elements*]

these attacks (especially manipulation) the TOE can by no means detect attacks on all of its elements. Therefore, permanent protection against these attacks will be done ensuring that the TSP could not be violated at any time. Hence, "automatic response" means here (i) assuming that there might be an attack at any time and (ii) countermeasures are provided at any time.

The TOE shall meet the requirement "TSF testing (FPT_TST.1)" as specified below (Common Criteria Part 2).

FPT_TST.1 TSF testing

Hierarchical to: No other components.

FPT_TST.1.1	The TSF shall run a suite of self tests <u>at the request of the</u> <u>authorised user</u> ¹³⁹ to demonstrate the correct operation of <u>the</u> $\overline{\text{TSF}}^{140}$.
FPT_TST.1.2	The TSF shall provide authorised users with the capability to verify the integrity of <u>TSF data</u> ¹⁴¹ .
FPT_TST.1.3	The TSF shall provide authorised users with the capability to
	verify the integrity of <u>stored TSF executable code</u> ¹⁴² .

Dependencies: No dependencies.

Application note 42:

Those parts of the TOE which support the security functional requirements "TSF testing (FPT_TST.1)" and "Failure with preservation of secure state (FPT_FLS.1)" shall be protected from interference of the other security enforcing parts of the SMC chip Embedded Software. The security enforcing functions and health application data shall be separated in way preventing any inference.

Application note 43:

If SMC-B chip uses state of the art smart card technology it will run the some self tests at the request of the authorised user and some self tests automatically. E.g. a self test for the verification of the integrity of stored TSF executable code required by FPT_TST.1.3 may be executed during initial start-up by the "authorised user" Card Management system in the Phase 2 Manufacturing. Other self tests may run automatically to detect failure and to preserve of secure state according to FPT_FLS.1 in the Phase 4

¹³⁹ [selection: during initial start-up, periodically during normal operation, at the request of the authorised user, at the conditions [assignment: conditions under which self test should occur]]

^{140 [}selection: [assignment: parts of TSF], the TSF]

^{141 [}selection: [assignment: parts of TSF data], TSF data]]

^{142 [}selection: [assignment: parts of TSF], the TSF]

Operational Use, e.g. to check a calculation with a private key by the reverse calculation with the corresponding public key as countermeasure against Differential Failure Attacks. The security target writer shall perform the operation claimed by the concrete product under evaluation.

7.2 TOE Security Assurance Requirements

The security assurance requirements for the evaluation of the TOE and its development and operating environment are those taken from the

Evaluation Assurance Level 4 (EAL4)

and augmented by taking the following components:

AVA_VAN.5.

7.3 Security Requirements Rationale

The explicitly stated security requirements are taken form the Security IC Platform Protection Profile, Version 1.0, 15.06.2007; registered and certified by Bundesamt für Sicherheit in der Informationstechnik (BSI) under the reference BSI-CC-PP-0035 [15]. This *Security Target* provides a justification why the SFRs FCS_RNG.1 and FMT_LIM.1 resp. FMT_LIM.2 defined in chapter 5 Extended Components Definition are necessary to address smart card specific security functional requirements. This justification is valid for the current *Security Target* as well. The extended family FCS_RNG describes SFR for random number generation used for cryptographic purposes. The family FMT_LIM describes the functional requirements for the Test Features of the TOE. The new functional requirements were defined in the class FMT because this class addresses the management of functions of the TSF. The examples of the technical mechanism used in the TOE show that no other class is appropriate to address the specific issues of preventing the abuse of functions by limiting the capabilities of the functions and by limiting their availability.

The definition of the family FPT_EMSEC is taken from the Protection Profile Secure Signature Creation Device [13], chapter 6.6.1. This family describes the functional requirements for the limitation of intelligible emanations. The *STARCOS 3.4 Health SMC-B C1* TOE *prevents* attacks against secret data where the attack is based on external observable physical phenomena of the TOE. Examples of such attacks are evaluation of TOE's electromagnetic radiation, simple power analysis (SPA), differential power analysis (DPA), timing attacks, radio emanation etc. Limit of Emissions requires to not emit intelligible emissions enabling access to TSF data or user data. Interface Emanation requires not emit interface emanation enabling access to TSF data or user data.

The family FIA_API is defined to describe the functional requirements for the proof of the claimed identity for the authentication verification by an external entity. The other families of the class FIA address the verification of the identity of an external entity. This family defines functions provided by the TOE to prove their identity and to be verified by an external entity in the TOE IT environment. Therefore the FIA_API.1 is defined to provide an INTERNAL AUTHENTICATE with different keys to prove the identity of the different authorized users or rules.

7.3.1 Security Functional Requirements Coverage

The following Table shows, which SFRs for the *STARCOS 3.4 Health SMC-B C1* TOE support which security objectives of the TOE. The table shows, that every objective is supported by at least one SFR and that every SFR supports at least one objective.

	OT.AC_Pers	OT.AC_Serv	OT.Data_Confident	OT.Data_Integrity	OT.Dig_Sign	OT.Dec_Trans	OT.DS_CSA	OT.TSS	OT.Trusted_Channel	OT.Prot_Abuse_Func	OT.Prot_Inf_Leak	OT.Prot_Malfunction	OT.Prot_Phys_Tamper	OT.Lifecycle_Security
FCS_RNG.1		Х						Х	Х					
FCS_COP.1/SHA		Х							Х					
FCS_COP.1/CCA_SIGN		Х							Х					
FCS_COP.1/CCA_VERIF		Х							Х					
FCS_COP.1/3TDES		Х							Х					
FCS_COP.1/RMAC		Х							Х					
FCS_CKM.1/Asym_Auth		Х							Х					
FCS_CKM.1/Sym_Auth		Х							Х					
FCS_CKM.4		Х							Х					
FCS_COP.1/CSA							Х	Х						
FCS_COP.1/RSA_DEC						Х		Х						
FCS_COP.1/RSA_TRANS						Х								
FCS_COP.1/SIGN_OSIG					Х									
FIA_AFL.1/PIN		Х												
FIA_AFL.1/PUK		Х												
FIA_SOS.1		Х												
FIA_ATD.1		Х												
FIA_UID.1	Х	Х						Х						
FIA_UAU.1	Х	Х						Х						
FIA_UAU.4		Х							Х					
FIA_UAU.5		Х							Х					
FIA_UAU.6		Х							Х					
FIA_API.1		Х					Х		Х					
FDP_ACC.1	Х	Х	Х	Х	Х	Х	Х	Х						
FDP_ACF.1	Х	Х	Х	Х	Х	Х	Х	Х						
FDP_ITC.1					Х	Х								
FDP_RIP.1			Х											

	OT.AC_Pers	OT.AC_Serv	OT.Data_Confident	OT.Data_Integrity	OT.Dig_Sign	OT.Dec_Trans	OT.DS_CSA	OT.TSS	OT.Trusted_Channel	OT.Prot_Abuse_Func	OT.Prot_Inf_Leak	OT.Prot_Malfunction	OT.Prot_Phys_Tamper	OT.Lifecycle_Security
FDP_SDI.2				Х										
FDP_UCT.1									Х					
FDP_UIT.1									Х					
FTP_ITC.1									Х					
FMT_SMF.1	Х	Х												
FMT_SMR.1	Х	Х												
FMT_LIM.1		Х								Х				
FMT_LIM.2		Х								Х				
FMT_MSA.2		Х				Х	Х							
FMT_MSA.3		Х												
FMT_MTD.1/INI	Х		Х											
FMT_MTD.1/RAD_WR	Х	Х												
FMT_MTD.1/RAD_MOD		Х												
FMT_MTD.1/PIN	Х	Х	Х											
FMT_MTD.1/RAD_SMC	Х	Х												
FPT_EMSEC.1			Х			Х	Х				Х			
FPT_FLS.1			Х	Х							Х	Х		
FPT_PHP.3			Х	Х							Х	Х	Х	
FPT_TST.1			х	Х							Х	Х		Х

Table 5 Security functional requirements rationale for the SMC-B TOE

7.3.2 TOE Security Functional Requirements Sufficiency

7.3.2.1 TOE Security Functional Requirements Sufficiency

The security objective **OT.AC_Pers** "Access control for personalization and management" mainly implemented by following SFR:

- (i) The SFR **FMT_SMR.1** defines the Card Management System as known role of the TOE and the SFR **FMT_SMF.1** defines personalization as security management function,
- (ii) The SFR **FIA_UID.1** and **FIA_UAU.1** require identification and authentication as necessary precondition for the personalization (i.e. this TSF mediated function is not allowed before the user is identified and successfully authenticated),
- (iii) The SFR FDP_ACC.1 and FDP_ACF.1 limit the personalisation activities for user data to the Card Management System,
- (iv) The SFR FMT_MTD.1/RAD_WR limits the management of the authentication reference data of the Card Holder and the PKI root for the card-to-card authentication to the Card Management System

- (v) The SFR **FMT_MTD.1/PIN** prevents disabling of reference authentication data, FMT_MTD.1/RAD_SMC serves for management of the Human User Authentication Data.
- (vi) The SFR **FMT_MTD.1/INI** defines that the Manufacturer role shall create the initial roles.

The security objective **OT.AC_Serv** "Access Control for TOE Security Services" addresses the implementation and the access control of the TOE security services. The security services are implemented by the following SFRs:

- (i) The TOE security service
- (ii) Service_Asym_Mut_Auth_w/o_SK is implemented by the SFR FCS_COP.1/CCA_SIGN, FCS_COP.1/CCA_VERIF, FCS_RNG.1 and FIA_UAU.5.
- (iii) The TOE security service Service_Asym_Mut_Auth_with_SM,
 Service_Asym_Mut_Auth_with_TC, Service_Asym_Mut_Auth_with_Intro,
 Service_Asym_Mut_Auth_with_TC and Service_Asym_Mut_Auth_with_SM are
 implemented by the SFRs FCS_COP.1/SHA, FCS_CKM.1/Asym_Auth,
 FCS_CKM.1/Sym_Auth, FCS_CKM.4, FCS_COP.1/CCA_SIGN,
 FCS_COP.1/CCA_VERIF, FCS_RNG.1, FCS_COP.1/TDES,
 FCS_COP.1/RMAC and FIA_UAU.4, FIA_UAU.5 and FIA_UAU.6.

The human user authentication as cardholder and the access control for these security services is implemented by following SFR:

- (i) The SFR FMT_SMR.1 defines the Cardholder as known role of the TOE and FIA_ATD.1 binds his identity and role for the authentication and SFR FMT_SMF.1 defines Initialisation, Personalisation, Card management and Modification of the PIN as security management functions.
- (ii) The SFR **FIA_SOS.1** enforces the quality of reference authentication data.
- (iii) The SFRs **FIA_AFL.1/PIN** and **FIA_AFL.1/PUK** protect the PIN against guessing.
- (iv) The SFR **FIA_API.1** implements authentication Proof of Identity of the role SMC, PIN receiver, PIN sender and SMC client.
- (v) The SFR **FIA_UAU.5** defines PIN and PUK authentication as authentication mechanism for human user.
- (vi) The SFRs **FMT_LIM.1** and **FMT_LIM.2** prevent misuse of TOE functions intended for the testing, the initialization and the personalization of the TOE in the operational phase of the TOE,

- (vii) The SFR FMT_MTD.1/PIN, FMT_MTD.1/RAD_SMC and FIA_AFL.1/PIN protect and limit the management of the authentication reference data to the Cardholder,
- (viii) The SFR FMT_MTD.1/RAD_WR limits the management of the authentication reference data of the Cardholder and the PKI root for the card-tocard authentication to the Card Management System, the SFR FMT_MTD.1/RAD_MOD limits the management of the public keys of the root.
- (ix) The SFRs **FIA_UID.1** and **FIA_UAU.1** require identification and authentication as necessary precondition for the use of the security services except Service_Asym_Mut_Auth_with_SM (i.e. this TSF mediated function is not allowed before the user is identified and successfully authenticated), and **FIA_UAU.6** requires to re-authenticate the remote communication entity for each data package received by secure messaging.
- (x) The SFRs **FDP_ACC.1** and **FDP_ACF.1** control the use of security services by human user.
- (xi) The SRFs **FMT_MSA.2** and **FMT_MSA.3** ensure secure security attributes of cryptographic keys and other objects.

The security objective **OT.Data_Confident** "Confidentiality of internal data" is implemented by following SFR:

- (i) The SFR FMT_MTD.1/PIN protects the confidentiality of the PIN and PUK as cardholder authentication reference data against reading.
- (ii) The SFR **FMT_MTD.1/INI** defines that the Manufacturer role shall create initial roles.
- (iii) The SFR **FDP_ACC.1** and **FDP_ACF.1** protect the confidentiality of private keys.
- (iv) The SFRs **FDP_RIP.1** protects the misuse of residual user data.
- (v) The SFR FPT_EMSEC.1, FPT_FLS.1, FPT_PHP.3, FPT_TST.1 protect the confidential user data and TSF data against general smart card attacks.

The security objective **OT.Data_Integrity** "Integrity of internal data" is implemented by following SFRs:

- (i) The SFR **FDP_ACC.1** and **FDP_ACF.1** protect the integrity of the data under the TOE.
- (ii) The SFR **FDP_SDI.1** protects the internal stored user data against alteration.
- (iii)The SFRs **FPT_FLS.1**, **FPT_PHP.3**, and **FPT_TST.1** protect the confidential user data and TSF data against general smart card attacks.

The security objective **OT.Dig_Sign** "Digital signature-creation" is implemented by **FCS_COP.1/SIGN_OSIG**, by the TSF **FDP_ITC.1**, which enforces the <u>SMC Access Control SFP</u> when importing user data, controlled under the SFP, from outside of the TOE and by the SFRs **FDP_ACC.1** and **FDP_ACF.1**, which protect the integrity of the data under the TOE.

The security objective **OT.Dec_Trans** "Document key decryption and transcipherment" addresses document cipher key decipherment with an internal private key and document cipher key transcipherment with internal private key and imported public key. It is implemented by the SFRs:

- (i) The SFRs FCS_COP.1/RSA_DEC and FCS_COP.1/RSA_TRANS provide the cryptographic operations.
- (ii) The SFRs FDP_ACC.1 and FDP_ACF.1 enforce access control for the service.
- (iii) The SFR **FDP_ITC.1** addresses import of the public key for transcipherment without security attributes.
- (iv) The SFR FMT_MSA.2 enforces secure security attributes of the private key.
- (v) The SFR **FPT_EMSEC.1** protects the confidentiality of the private key during cryptographic operation.

The security objective **OT.DS_CSA** "Digital signature-creation for client / server authentication" addresses service for digital signature creation with an internal private signature key and is implemented by the SFRs:

- (i) The SFR FCS_COP.1/CSA provides the cryptographic operation.
- (ii) The SFR **FIA_API.1** describes digital signature-creation for client / server authentication as authentication of the TOE to a server.
- (iii) The SFRs **FDP_ACC.1** and **FDP_ACF.1** enforce access control for the service.
- (iv) The SFR FMT_MSA.2 enforces secure security attributes of the private key.
- (v) The SFR **FPT_EMSEC.1** protects the confidentiality of the private key during cryptographic operation.

The security objective **OT.TSS** "Terminal support service" requires the TOE to provide a service of random number generation for the operational environment by means of command GET RANDOM and cryptographic operation with private keys for TSL protocol for card terminal to all users. It is implemented by the SFRs:

- (i) The SFR FCS_RNG.1 provides the random number generation.
- (ii) The SFRs **FIA_UID.1** and **FIA_UAU.1** allow usage of this service before the user is identified.
- (iii) The SFRs **FDP_ACC.1** and **FDP_ACF.1** enforce access control for the services.

(iv) The SFR FCS_COP.1/CSA performs <u>digital signature-creation for client-server</u> <u>authentication</u> and FCS_COP.1/RSA_DEC performs <u>decryption</u> in accordance with a specified cryptographic algorithm.

The security objective **OT.Trusted_Channel** "Trusted Channel" as part of the TOE security service Service_Asym_Mut_Auth_with_SM is implemented by following SFRs:

- (i) The SFRs FCS_CKM.1/Asym_Auth, FCS_CKM.1/Sym_Auth and FCS_RNG.1 establish and FCS_CKM.4 destructs the secure messaging keys,
- (ii) The SFR FCS_COP.1/ 3TDES and FCS_COP.1/ RMAC providing encryption, decryption, MAC calculation and MAC verification,
- (iii) The SFRs FCS_COP.1/SHA, FCS_COP.1/CCA_Sign, FCS_COP.1/CCA_VERIF provide the necessary cryptographic primitives for user authentication used to enforce OT.Trusted_Channel.
- (iv) The SFRs **FDP_UCT.1**, **FDP_UIT.1** and **FTP_ITC.1** provide the protection of the confidentiality and integrity of the transmitted data
- (v) The SFR **FIA_UAU.4** ensures the use of fresh cryptographic keys for the trusted channel,
- (vi) The SFR **FIA.UAU.5** provides multiple authentication mechanisms to support user authentication.
- (vii) The SFR **FIA_UAU.6** re-authenticates the communicating entity by checking the MAC of each commands received from this entity.
- (viii) The SFR **FIA_API.1** implements authentication Proof of Identity of the role SMC, PIN receiver, PIN sender and SMC client.

The security objective **OT.Prot_Abuse_Func** "Protection against abuse of functionality" is implemented by the following SFR:

- (i) The SFR FMT_LIM.1 and FMT_LIM.2 prevent the misuse of TOE functions intended for the testing, the initialization and the personalization of the TOE in the operational phase of the TOE.
- (ii) The SFR FMT_MSA.2 ensures that only secure values are accepted for security attributes.

The security objective **OT.Prot_Inf_Leak** "Protection against information leakage" is implemented by the following SFR:

(i) The SFR FPT_EMSEC.1 protects user data and TSF data against information leakage through side channels.

- (ii) The SFR **FPT_TST.1** detects errors and the SFR **FPT_FLS.1** preserves a secure state in case of detected error which may cause information leakage e.g. trough differential fault analysis.
- (iii) The SFR **FPT_PHP.3** resists physical manipulation of the TOE hardware to enforce information leakage e.g. by deactivation of countermeasures or changing the operational characteristics of the hardware.

The security objective **OT.Prot_Malfunction** "Protection against Malfunctions" is implemented by the following SFR:

- (i) The SFR **FPT_TST.1** detects errors and the SFR **FPT_FLS.1** prevents information leakage by preserving a secure state in case of detected errors or insecure operational conditions where reliability and secure operation has not been proven or tested.
- (ii) The SFR **FPT_PHP.3** resists physical manipulation of the TOE hardware controlling the operational conditions e.g. sensors.

FPT_TST.1 covers *OT.Lifecycle_Security* because the manufacturer will carry out tests at the beginning of initialisation in order to verify the correct state of the uninitialised TOE.

The security objective **OT.Prot_Phys_Tamper** "Protection against physical tampering" is implemented directly by the SFR **FPT_PHP.3**.

7.3.3 Dependency Rationale

SFR	Dependencies	Support of the Dependencies
FCS_RNG.1	No dependencies	n.a.
FCS_COP.1/SHA	Cryptographic key generation],	The cryptographic algorithm SHA-256 does not use any cryptographic key. Therefore none of the listed SFR is needed to be defined for this specific instantiation of FCS_COP.1/SHA.
FCS_COP.1/CCA_SIGN	[FDP_ITC.1 Import of user data without security attributes, or FDP_ITC.2 Import of user data with security attributes, or FCS_CKM.1 Cryptographic key generation], FCS_CKM.4 Cryptographic key	justification 2 for non- satisfied dependencies

SFR	-	Support of the Dependencies
	destruction	
FCS_COP.1/CCA_VERIF	[FDP_ITC.1 Import of user data without security attributes or FDP_ITC.2 Import of user data with security attributes, or FCS_CKM.1 Cryptographic key generation], FCS_CKM.4 Cryptographic key destruction	justification 2 for non- satisfied dependencies
FCS_COP.1/CSA	[FDP_ITC.1 Import of user data without security attributes, or FDP_ITC.2 Import of user data with security attributes, or FCS_CKM.1 Cryptographic key generation], FCS_CKM.4 Cryptographic key destruction	justification 2 for non- satisfied dependencies, FMT_MSA.2, FCS_CKM.4
FCS_COP.1/3TDES	[FDP_ITC.1 Import of user data without security attributes, or FDP_ITC.2 Import of user data with security attributes, or FCS_CKM.1 Cryptographic key generation], FCS_CKM.4 Cryptographic key destruction	FCS_CKM.1, FCS_CKM.4, justification 1 for non-satisfied dependencies
FCS_COP.1/RMAC	[FDP_ITC.1 Import of user data without security attributes, or FDP_ITC.2 Import of user data with security attributes, or FCS_CKM.1 Cryptographic key generation], FCS_CKM.4 Cryptographic key destruction	FCS_CKM.1, FCS_CKM.4, justification 1 for non-satisfied dependencies
FCS_CKM.1/Asym_Auth	[FCS_CKM.2 Cryptographic key distribution or FCS_COP.1 Cryptographic operation], FCS_CKM.4 Cryptographic key destruction	FCS_CKM.4, FCS_COP.1, justification 1 for non-satisfied dependencies
FCS_CKM.1 / Sym_Auth	[FCS_CKM.2 Cryptographic key distribution or FCS_COP.1 Cryptographic operation] FCS_CKM.4 Cryptographic key destruction	FCS_CKM.4, FCS_COP.1, justification 1 for non-satisfied dependencies
FCS_CKM.4	[FDP_ITC.1 Import of user data without security attributes, or FDP_ITC.2 Import of user data with security attributes, or FCS_CKM.1	FCS_CKM.1/Asym_Auth FCS_CKM.1/Sym_Auth, justification 1 for non-

SFR	-	Support of the Dependencies
	Cryptographic key generation]	satisfied dependencies
FCS_COP.1/RSA_DEC	[FDP_ITC.1 Import of user data without security attributes, or FDP_ITC.2 Import of user data with security attributes, or FCS_CKM.1 Cryptographic key generation], FCS_CKM.4 Cryptographic key destruction	justification 2 for non- satisfied dependencies, FCS_CKM.4
FCS_COP.1/RSA_TRANS	[FDP_ITC.1 Import of user data without security attributes, or FDP_ITC.2 Import of user data with security attributes, or FCS_CKM.1 Cryptographic key generation] FCS_CKM.4 Cryptographic key destruction	FDP_ITC.1 for the public key, justification 2 for nonsatisfied dependencies, FCS_CKM.4
FCS_COP.1/SIGN_OSIG	[FDP_ITC.1 Import of user data without security attributes, or FDP_ITC.2 Import of user data with security attributes, or FCS_CKM.1 Cryptographic key generation], FCS_CKM.4 Cryptographic key destruction	FCS_CKM.1, FCS_CKM.4, justification 2 for non-satisfied dependencies
FIA_AFL.1/PIN	FIA_UAU.1 Timing of authentication	fulfilled
FIA_AFL.1/PUK	FIA_UAU.1 Timing of authentication	fulfilled
FIA_ATD.1	No dependencies	n.a.
FIA_SOS.1	No dependencies	n.a.
FIA_API.1	No dependencies	n.a.
FIA_UID.1	No dependencies	n.a.
FIA_UAU.1	FIA_UID.1 Timing of identification	fulfilled
FIA_UAU.4	No dependencies	n.a.
FIA_UAU.5	No dependencies	n.a.
FIA_UAU.6	No dependencies	n.a.
FDP_ACC.1	FDP_ACF.1 Security attribute based access control	fulfilled
FDP_ACF.1	FDP_ACC.1 Subset access control, FMT_MSA.3 Static attribute initialization	fulfilled
FDP_ITC.1	FDP_ACC.1 Subset access control, or FDP_IFC.1 Subset information	FDP_ACC.1, FMT_MSA.3

SFR	Dependencies	Support of the Dependencies
	flow control] FMT_MSA.3 Static attribute initialization	
FDP_RIP.1	No dependencies	n.a.
FDP_SDI.2	No dependencies	n.a.
FDP_UCT.1	[FTP_ITC.1 Inter-TSF trusted channel, or FTP_TRP.1 Trusted path], [FDP_ACC.1 Subset access control, or FDP_IFC.1 Subset information flow control]	FTP_ITC.1 and FDP_ACC.1
FDP_UIT.1	[FTP_ITC.1 Inter-TSF trusted channel, or FTP_TRP.1 Trusted path], [FDP_ACC.1 Subset access control, or FDP_IFC.1 Subset information flow control]	FTP_ITC.1 and FDP_ACC.1
FTP_ITC.1	No dependencies	n.a.
FMT_SMF.1	No dependencies	n.a.
FMT_SMR.1	FIA_UID.1 Timing of identification	fulfilled
FMT_LIM.1	FMT_LIM.2 Limited availability	fulfilled
FMT_LIM.2	FMT_LIM.1 Limited capabilities	fulfilled
FMT_MSA.2	[FDP_ACC.1 Subset access control, or FDP_IFC.1 Subset information flow control] FMT_MSA.1 Management of security attributes FMT_SMR.1 Security roles	FDP_ACC.1, FMT_SMR.1, see justification 3 for non- satisfied dependencies
FMT_MSA.3	FMT_MSA.1 Management of security attributes FMT_SMR.1 Security roles	FMT_SMR.1 fulfilled; there is no need for management of security attributes, see justification 3 for non-satisfied dependencies
FMT_MTD.1/INI	FMT_SMF.1 Specification of Management Functions, FMT_SMR.1 Security roles	fulfilled
FMT_MTD.1/PIN	FMT_SMF.1 Specification of Management Functions, FMT_SMR.1 Security roles	fulfilled
FMT_MTD.1/RAD_SMC	FMT_SMF.1 Specification of Management Functions, FMT_SMR.1 Security roles	fulfilled
FMT_MTD.1/RAD_WR	FMT_SMF.1 Specification of Management Functions,	fulfilled

SFR	_	Support of the Dependencies
	FMT_SMR.1 Security roles	
FMT_MTD.1/RAD_MOD	FMT_SMF.1 Specification of Management Functions, FMT_SMR.1 Security roles	fulfilled
FPT_EMSEC.1	No dependencies	n.a.
FPT_FLS.1	No dependencies	n.a.
FPT_PHP.3	No dependencies	n.a.
FPT_TST.1	No dependencies	n.a.

Table 6: Dependencies of the SMC-B TOE

Justification for non-satisfied dependencies:

No. 1: The TSF according to SFR FCS_CKM.1 and FCS_CKM.4 generate and destroy automatically the secure messaging keys used for FCS_COP.1/3TDES and FCS_COP.1/RMAC. If the TOE does not support the optional management of logical channels it will be no need for security attributes of these keys. If the TOE support the management of logical channels the security target will describe the management security attributes of theses keys (cf. Application note 34).

No. 2: The SFRs FCS_COP.1/CCA_SIGN, FCS_COP.1/CCA_VERIF, FCS_COP.1/CSA, FCS_COP.1/SIGN_OSIG, FCS_COP.1/RSA_TRANS and FCS_COP.1/RSA_DEC use keys which are loaded or generated during the personalisation and are not updated or deleted over the life time of the TOE. Therefore none of the listed SFRs is needed to define for this specific instantiations of FCS_COP.1.

No. 3: The access control TSF according to FDP_ACF.1 uses security attributes which are defined during the personalization and are fixed over the whole life time of the TOE. No management of these security attribute (i.e. SFRs FMT_MSA.1 and FMT_MSA.2) is necessary here.

7.3.4 Rationale for the Assurance Requirements

The EAL4 was chosen to permit a developer to gain maximum assurance from positive security engineering based on good commercial development practices which, though rigorous, do not require substantial specialist knowledge, skills, and other resources. EAL4 is the highest level at which it is likely to be economically feasible to retrofit to an existing product line. EAL4 is applicable in those circumstances where developers or users require a moderate to high level of independently assured security in conventional commodity TOEs and are prepared to incur additional security specific engineering costs.

The STARCOS 3.4 Health SMC-B C1 shall be shown to be resistant to penetration attacks with high attack potential as described in the threats and security objectives. Therefore the component AVA_VAN.5 was included to meet the security objectives.

The component AVA_VAN.5 has the following dependencies:

- ADV_ARC.1 Security architecture description
- ADV_FSP.4 Complete functional specification
- ADV_TDS.3 Basic modular design
- ADV_IMP.1 Implementation representation of the TSF
- AGD_OPE.1 Operational user guidance
- AGD_PRE.1 Preparative procedures
- ATE_DPT.1 Testing: basic design

All of these are met or exceeded in the EAL4 assurance package.

7.3.5 Security Requirements – Mutual Support and Internal Consistency

The following part of the security requirements rationale shows that the set of security requirements for the TOE consisting of the security assurance requirements (SARs) and the security functional requirements (SFRs) together forms a mutually supportive and internally consistent whole.

The analysis of the TOE's security requirements with regard to their mutual support and internal consistency demonstrates: The assurance class EAL4 is an established set of mutually supportive and internally consistent assurance requirements. The dependency analysis for the additional assurance components in section 7.3.4 shows that the assurance requirements are mutually supportive and internally consistent as all (additional) dependencies are satisfied and no inconsistency appears.

The dependency analysis in section 7.3.3 Dependency Rationale for the security functional requirements shows that the basis for mutual support and internal consistency between all defined functional requirements is satisfied. All dependencies between the chosen functional components are analyzed, and non-satisfied dependencies are appropriately explained.

The following additional reasons support consistency and mutual supportiveness of the SFRs. The chosen SFRs of class FCS implement the cryptographic algorithms as required by the SMC specification. The chosen SFRs of classes FIA and FDP support the access control policy SMC Access Control SFP as defined in the objective OT.AC_Pers and OT.AC_Serv. The chosen SFRs of class FMT support the secure management of TSF data in a way, which is consistent to the policy SMC Access

Control SFP. The SFRs of all these classes (FCS, FIA, FDP, FMT) together provide the HPC/SMC services as defined in the TOE description (chapter 2 TOE Description). The remaining SFRs, chosen from class FPT define low level protection of the TOE against any attempt to bypass the security policy SMC Access Control SFP or the services defined in the specification.

In detail these connections between the SFRs can be seen from section 7.3.3 Dependency Rationale.

Inconsistency between functional and assurance requirements could only arise if there are functional-assurance dependencies which are not met, a possibility which has been shown not to arise in sections 7.3.3 Dependency Rationale and 7.3.4. Furthermore, as also discussed in section 7.3.4, the chosen assurance components are adequate for the functionality of the TOE. So the assurance requirements and security functional requirements support each other and there are no inconsistencies between the goals of these two groups of security requirements.

8 TOE Summary Specification

This chapter describes the TOE Security Functions and the Assurance Measures covering the requirements of the previous chapter.

8.1 TOE Security Functions

This chapter gives the overview description of the different TOE Security Functions composing the TSF.

8.1.1 SF_AccessControl

Before the TSF performs an operation requested by a user, this Security function checks if the operation specific requirements on user identification / authorisation and protection of communication data are fulfilled. This TSF is in charge of SMC Access Control SFP.

This Security Function is composed of:

- 1. Maintenance of the user security attributes "identity" and "role".
- 2. Maintenance of the "roles": Manufacturer, Personalisation Agent, Card Management System, Cardholder, HPC, SMC, Configuration Agent (see 7.1.5)
- 3. The TOE access rules in life-cycle phase 7 are as defined in the SMC Access Control SFP (see 7.1.3)
- 4. Performing other TSF-mediated actions in life-cycle phase 7 as defined in the FIA_UAU.1.1.
- 5. Access rules for user authentication reference data: The ability to create PIN.SMC and PUK.SMC, is restricted to the Personalisation Agent. Modification and unblocking of the PIN.SMC is restricted to the Cardholder. Reading or disabling of any user authentication reference data and modification of PUK.SMC is not allowed.
- Access rules for the public keys of the root for CVC verification: The ability to create the public keys of the root for CVC verification is restricted to the Personalisation Agent.

This security function covers the following SFRs: FDP_ACC.1, FDP_ACF.1, FDP_ITC.1, FIA_API.1, FIA_SOS.1, FMT_MTD.1/RAD_SMC, FMT_MTD.1/RAD_WR, FMT_MTD.1/RAD_MOD, FMT_SMF.1, FMT_SMR.1, FMT_MSA.2, FMT_MSA.3

8.1.2 SF_Administration

The administration of the TOE is managed by this Security Function. The TOE administration is done in the initialisation, personalisation and smart card end-usage phase. This TSF contains administration tasks for all of these phases.

- 1. The TOE manufacturer authenticates with an authentication mechanism for the initialisation phase. Only initialisation data authorised by the TOE manufacturer will be accepted by and loaded into the TOE.
 - The Personalisation Agent authenticates with an authentication mechanism for the personalisation phase. The mechanism guarantees that only personalisation data will be accepted by and loaded into the TOE.
- 2. A mechanism to write initialisation data by the TOE manufacturer.
- 3. A mechanism to write personalisation data by the Personalisation Agent.
- 4. A mechanism for loading of new applications and management of existing applications by the Card Management System in the usage phase.

This security function covers the following SFRs: FMT_SMF.1, FMT_SMR.1, FMT_MTD.1/INI, FMT_MTD.1/RAD_WR

8.1.3 SF_CardholderAuthentication

The authentication of the Cardholder with PIN.SMC or PUK.SMC is managed by this Security Function. This Security function is only active during the smart card end-usage phase.

This Security Function is composed of:

- 1. The Cardholder will be identified and authenticated by a PIN authentication mechanism with PIN.SMC. The PIN.SMC has a minimum length of 6 digits and a maximum length of 8 digits.
- 2. If there are more than 3 consecutive failed PIN authentication attempts the PIN.SMC is blocked until successful unblock with the resetting code PUK.SMC. The PIN.SMC cannot be disabled.
- 3. The 8-digit resetting code (personal unblocking key, PUK) for the PIN: When 10 successful or unsuccessful authentication attempts with one of the PUKs have been met, the corresponding PUK is blocked.
- 4. Modification mechanism for the PIN: Modification of an unblocked PIN.SMC can be done by authentication of the Cardholder with PIN.SMC. Modification of a blocked PIN.SMC can be done by the Cardholder with his PUK.SMC.

This security function covers the following SFRs: FIA_AFL.1, FIA_ATD.1, FMT_MTD.1/PIN, FIA_SOS.1.1

8.1.4 SF_Crypto

This Security Function provides the cryptographic support for the other Security Functions or offers cryptographic services to the users.

This Security Function is composed of:

- 1. Calculating hash values according to SHA-2 (256 bit) that meet FIPS 180-2 [10].
- 2. 3TDES calculation (encryption and decryption) and Retail-MAC (generation and verification) with 168 bits key sizes.
- 3. Random number generation, e.g. used for key generation and authentication process. There are two random number generators: (i) the deterministic random number generator (DRNG) is rated K4 (high) according to AIS20 [6]; (ii) a true random number generator (TRNG) based on a physical source according to AIS31 [7].
- 4. Support for digital signature creation and verification for authentication: Creation and verification of digital signatures according to RSA with key size of 2048 bits module length that is compliant to RSA ISO9796 2 DS1 and DS2, RSASSA-PSS, RSASSA-PKCS1-V1_5. This service can be used to authenticate the TOE against a server in a client/server-authentication process.
- 5. Support for data decryption: RSA decryption with key size of 2048 bits module length that is compliant to RSAES-PKCS1-v1_5 and RSAES-OAEP. This service allows using the TOE as a data decryption token.
- 6. Support for data transcipherment: RSA decryption and transcipherment with a key size of 2048 bits using RSAES-OAEP or RSAES-PKCS1-v1_5. This service allows using the TOE as a data transcipherment token.

This security function covers the following SFRs: FCS_COP.1/SHA, FCS_COP.1/3TDES, FCS_COP.1/RMAC, FCS_RNG.1/DRNG, FCS_RNG.1/PHYS, FCS_COP.1/RSA_DEC, FCS_COP.1/RSA_TRANS, FCS_COP.1/CCA_SIGN, FCS_COP.1/CCA_VERIF

8.1.5 SF_SignatureGeneration

The signature creation for the organisational signature is managed by this Security Function, which is composed of:

- 1) Receiving hash values (without associated security attributes) and calculating hash values for the signing process,
- 2) Generating digital signatures with key size of 2048 bits module length.

The hash calculation and RSA calculation is provided by SF_Crypto.

This security function covers the following SFRs: FCS_COP.1/CSA, FCS_COP.1/SIGN_OSIG

8.1.6 SF_TrustedCommunication

The TOE supports secure messaging and the establishment of a trusted channel based on mutual symmetric or asymmetric authentication with or without negotiation of symmetric cryptographic keys. The established keys can be stored in persistent way and used as introduction keys.

After successful mutual authentication and establishment of symmetric session keys for secure messaging, the TOE allows for (i) the encryption of plaintext and the decryption of cipher text with the secure messaging encryption key, (ii) the MAC generation and the MAC verification with the secure messaging MAC key.

After successful card-to-card authentication and establishment of symmetric session keys for trusted channel support, these keys can be used for (i) the production of secured commands with cryptographic checksum data objects and with cryptogram data objects and (ii) processing of secured responses.

The mutual authentication is based on a challenge response protocol using the Triple DES algorithm with key sizes of 168 bits. This algorithm is also used for encryption and integrity protection of the communication data.

Via a trusted channel/path the Card Management System can authentically load new applications on the card.

This security function covers the following SFRs: FTP_ITC.1, FCS_CKM.1/Asym_Auth, FCS_CKM.1/Sym_Auth, FDP_UCT.1, FDP_UIT.1, FIA_UID.1, FIA_UAU.1, FIA_UAU.4, FIA_UAU.5, FIA_UAU.6, FDP_ACF.1

8.1.7 SF AssetProtection

When the private signature key or the signature PIN are no longer needed in the internal memory of the TOE for calculations these parts of the memory are overwritten.

The TOE supports the calculation of block check values for data integrity checking. These block check values are stored with persistently stored assets residing on the TOE as well as temporarily stored hash values for data that is intended to be signed.

The TOE hides information about IC power consumptions and command execution time, to ensure that no confidential information can be derived from this data.

This security function covers the following SFRs: FDP_RIP.1/RES_DEAL, FDP_RIP.1/RES_AL, FDP_SDI.2, FPT_EMSEC.1, FCS_CKM.4

8.1.8 SF_TSFProtection

The TOE detects physical tampering of the TSF with sensors for operating voltage, clock frequency, temperature and electromagnetic radiation. The TOE is resistant to

physical tampering of the TSF. If the TOE detects with the above mentioned sensors, that it is not supplied within the specified limits, a security reset is initiated and the TOE is not operable until the supply is back in the specified limits. The design of the hardware protects it against analysing and physical tampering.

The TOE demonstrates the correct operation of the TSF by among others verifying the integrity of the TSF and TSF data and verifying the absence of fault injections. In the case of inconsistencies in the calculation of the signature and fault injections during the operation of the TSF the TOE preserves a secure state.

This security function covers the following SFRs: FMT_LIM.1, FMT_LIM.2, FPT_PHP.3, FPT_FLS.1, FPT_TST.1.

8.2 Assurance Measures

This chapter describes the Assurance Measures fulfilling the requirements mentioned in chapter 7.2.

The following Table lists the Assurance measures and references the corresponding documents describing the measures.

Assurance Measures	Description
AM_ADV	The representing of the TSF is described in the
	documentation for functional specification, in the
	documentation for TOE design, in the security architecture
	description and in the documentation for implementation
	representation.
AM_AGD	The guidance documentation is described in the operational
	user guidance documentation and in the documentation for
	preparative procedures.
AM_ALC	The life cycle support of the TOE during its development
	and maintenance is described in the life cycle documentation
	including configuration management, delivery procedures,
	development security as well as development tools.
AM_ATE	The testing of the TOE is described in the test
	documentation.
AM_AVA	The vulnerability assessment for the TOE is described in the
	vulnerability analysis documentation.

Table 7: References of the Assurance Measures

9 Conventions and Terminology

9.1 Glossary

Term	Definition
Application note	Optional informative part of the PP containing additional supporting information that is considered relevant or useful for the construction, evaluation, or use of the TOE (cf. CC part 1, section B.2.7).
Note by the ST-author	Informal note in this ST mostly to describe how an application note of the PP has been covered in the ST.
Card-to-Card authentication	Authentication protocols between smart cards using the commands EXTERNAL AUTHENTICATE, INTERNAL AUTHENTICATE and MUTUAL AUTHENTICATE without key agreement, with agreement of symmetric keys as introduction keys (e.g. desSessionkey4Intro), trusted channel keys (e.g. desSessionkey4TC) or secure messaging keys (e.g. desSessionkey4SM).
Digital signature	Asymmetric cryptographic mechanism to proof the integrity of data as being originated by the signer and to verify the integrity of data as being originated by the signer.
Health Professional Data	Personal data identifying the Health Professional holding the HPC as natural person
IC Dedicated Support Software	That part of the IC Dedicated Software (refer to above) which provides functions after TOE Delivery. The usage of parts of the IC Dedicated Software might be restricted to certain phases.
IC Dedicated Test Software	That part of the IC Dedicated Software (refer to above) which is used to test the TOE before TOE Delivery but which does not provide any functionality thereafter.
Initialisation Data	Any data defined by the TOE Manufacturer and injected into the non-volatile memory by the Integrated Circuits manufacturer (Phase 2). These data are for instance used for traceability and for IC identification (IC identification data).
Integrated circuit (IC)	Electronic component(s) designed to perform processing and/or memory functions. The eHC's chip is a integrated circuit.
Personalization	The process by which personal data are brought into the TOE before it is handed to the card holder
secure messaging in encrypted	Secure messaging using encryption and message authentication code according to ISO/IEC 7816-4

Term	Definition
mode	
Secure Module Card	Smart card providing security services in the health care environment.
SMC-PP	Protection Profile of the Secure Module Card
TSF data	Data created by and for the TOE, that might affect the operation of the TOE (CC part 1 [1]).
User data	Data created by and for the user, that does not affect the operation of the TSF (CC part 1 [1]).

9.2 Acronyms

Acronyms	Term
APDU	Application Protocol Data Unit
ATR	Answer To Reset
CA	Certification Authority
C.CA_SMC.CS	Certificate of the CSP for CVCs in the health care environment
C.SMC.AUTR_CVC	Card Verifiable Authentication Certificate for role authentication
C.SMC.AUTD_RPS_CVC	Card Verifiable Authentication Certificate as remote PIN sender
C.SMKT.CA	X.509 certificate for authentication of the card terminal to a specific
	connector
C.HCI.AUT	Client-Server Authentication Public Key Certificate
C.HCI.ENC	Document Cipher Key Encipher Public Key Certificate
C.HCI.OSIG	Organisational Electronic Signature Public Key Certificate
C2C-authentication	Card to Card authentication
CA	Certification authority
CAMS	Card Application Management System
CC	Common Criteria
СНА	Certificate Holder Authorization
CHR	Certificate Holder Reference
COS	Card Operating System
CSP	Certification service provider
CVC	Card Verifiable Certificate
DEMA	Differential Electromagnetic Analysis
DES	Data Encryption Standard
DF	Dedicated File

Acronyms	Term
DFA	Differential Fault Analysis
DPA	Differential Power Analysis
DRNG	Deterministic RNG
EAL	Evaluation Assurance Level
EEPROM	Electrically Erasable Programmable ROM
EF	Elementary File
еНС	Electronic health card
ES	Embedded Software
GDO	Global Data Object
HPC	Health professional card (German: HBA)
HBA	Heilberufsausweis
HCI	Health Care Institution
HW	Hardware
IC	Integrated Circuit
ICC	Integrated Circuit Card
I/O	Input/Output
IP	Internet Protocol
MAC	Message Authentication Code
MF	Master File
MSE	Manage Security Environment
OE	Objective on the TOE environment
OS	Operating System
OSIG	Organization signature
OSP	Organizational Security Policy
OT	Objective on the TOE
PIN	Personal Identification Number
PP	Protection Profile
PIN.SMC	The User Authentication Reference Data used to verify the cardholder attempting to activate certain functions of the TOE.
PKI	Public Key Infrastructure
PrK.HCI.AUT	Private key for client-server authentication
PrK.HCI.ENC	Private key to decipher document encryption keys
PrK.HCI.OSIG	Organisational Electronic Signature Private Key

Acronyms	Term
PrK.SAK.SIG	Private key of the SAK
PrK.SMC.AUTD_RPE_CVC	Private Key for the authentication of a SMC-B to another SMC as remote PIN receiver
PrK.SMC.AUTD_RPS_CVC	Private key for the C2C authentication of the SMC to the HPC or another SMC or RFID as remote PIN sender
PrK.SMC.AUTR-CVC	Global private key for C2C authentication between SMC and eHC
PrK.SMKT.AUT	Private authentication key for connecting the card terminal to a specific connector
PSO	Perform Security Operation
PuK.CA_SMC.CS	Public key of certification service provider used for verification of card verifiable certificates
PUK	PIN Unblocking Key
PuK.RCA.CS	Root Public Key of the Certificate Service Provide
PUK.SMC	The User Authentication Reference Data used to unblock the cardholder authentication data PIN.SMC.
PuK.SMC.AUTR_CVC	Card Authentication Public Key for role authentication between TOE and external SMC
PuK.SMC.AUTD_RPS_CVC	Card Authentication Public Key as remote PIN sender
RC	Retry Counter
RCA	Root CA
RFID	Radio Frequency Identification
RNG	Random Number Generator
ROM	Read Only Memory
RSA	Rivest Shamir Adleman
SAK	Signature creation component (German:
	Signaturanwendungskomponente)
SAR	Security assurance requirements
SE	Security Environment
SF	Security Function
SFP	Security Function Policy
SFR	Security functional requirement
SHA	Secure Hash Algorithm
SM	Secure Messaging
SMA	Secure Module Application

Acronyms	Term	
SMC	Secure module card	
SMC PP	Protection Profile of the Secure module card	
SMD	Secure Module Data	
SOF	Strength of Function	
SSCD	Secure Signature Creation Device	
ST	Security Target	
TDES	Triple DES	
TLS	Transport Layer Security	
TOE	Target of Evaluation	
TRNG	True RNG	
TSF	TOE security functions	

10 References Final

10 References

Common Criteria

[1] Common Criteria for Information Technology Security Evaluation, Part 1: Introduction and General Model; Version 3.1, Revision 3 Final, CCMB-2009-07-001, July 2009

- [2] Common Criteria for Information Technology Security Evaluation, Part 2: Security Functional Requirements; Version 3.1, Revision 3 Final, CCMB-2009-07-002, July 2009
- [3] Common Criteria for Information Technology Security Evaluation, Part 3: Security assurance components; Version 3.1, Revision 3 Final, CCMB-2009-07-003, July 2009
- [4] Common Methodology for Information Technology Security Evaluation, Evaluation Methodology, Version 3.1, Revision 3, July 2009, CCMB-2009-07-004
- [5] Supporting Document, Mandatory Technical Document, Composite product evaluation for Smart Cards and similar devices, September 2007, Version 1.0, CCDB-007-09-001
- [6] Anwendungshinweise und Interpretationen zum Schema, AIS20: Funktionalitätsklassen und Evaluationsmethodologie für deterministische Zufallszahlengeneratoren, Version 1, 02.12.1999, Bundesamt für Sicherheit in der Informationstechnik
- [7] Anwendungshinweise und Interpretationen zum Schema, AIS31: Funktionalitätsklassen und Evaluationsmethodologie für physikalische Zufallszahlengeneratoren, Version 3.1, 25.09.2001, Bundesamt für Sicherheit in der Informationstechnik

Cryptography

- [8] BSI TR-03116 Technische Richtlinie für die eCard-Projekte der Bundesregierung. Sicherheitsvorgaben für den Einsatz kryptographischer Verfahren der elektronischen Gesundheitskarte (eGK), des Heilberufeausweises (HBA) und technischer Komponenten der Common Criteria Protection Profile Version 1.95, 29th August 2008 Secure Module Card Bundesamt für Sicherheit in der Informationstechnik 87 of 88 Telematikinfrastruktur des Gesundheitswesens, Bundesamt für Sicherheit in der Informationstechnik, Version 1.0, Version 1.0, 23.03.2007
- [9] Federal Information Processing Standards Publication 46-3 DATA ENCRYPTION STANDARD (DES), Reaffirmed 1999 October 25, U.S. DEPARTMENT OF COMMERCE/National Institute of Standards and Technology
- [10] Federal Information Processing Standards Publication 180-2 SECURE HASH STANDARD (+ Change Notice to include SHA-224), U.S. DEPARTMENT OF COMMERCE/National Institute of Standards and Technology, 2002 August 1

Final 10 References

[11] PKCS #1 v1.5: RSA Encryption Standard, An RSA Laboratories Technical Note, Version 1.5, Revised November 1, 1993

[12] PKCS #1 v2.1: RSA Cryptography Standard, RSA Laboratories, 2002-06-14

Protection Profiles

- [13] Protection Profile Secure Signature Creation Device (SSCD) Type 3, CEN/ISSS by ESIGN Workshop Expert Group F, Version 1.05, 25 July 2001, registered as BSI-PP-0006-2002
- [14] Common Criteria Protection Profile Secure Module Card Type B (PP-SMC-B), BSI-PP-0053-V2, Version 1.2, 17th November 2009
- [15] Security IC Protection Profile, Version 1.0, 15.06.2007, developed by Atmel, Infineon Technologies AG, NXP Semiconductors, Renesas Technology Europe Ltd., STMicroelectronics, BSI-CC-PP-0035

Other

- [16] Specification German Health Professional Card and Security Module Card Part 1: Commands, Algorithms and Functions of the COS Platform, Version 2.3.0, 04.07.2008, Bundesärztekammer, Kassenärztliche Bundesvereinigung, Bundeszahnärztekammer, Bundespsychotherapeutenkammer, Kassenzahnärztliche Bundesvereinigung, Bundesapothekenkammer, Deutsche Krankenhaus-Gesellschaft
- [17] German Health Professional Card and Security Module Card Specification Part 2: HPC Applications and Functions, Version 2.3.0, 04.07.2008, Bundesärztekammer, Kassenärztliche Bundesvereinigung, Bundeszahnärztekammer, Bundespsychotherapeutenkammer, Kassenzahnärztliche Bundesvereinigung, Bundesapothekenkammer, Deutsche Krankenhaus-Gesellschaft
- [18] German Health Professional Card and Security Module Card Specification Part 3: SMC Applications and Functions, Version 2.3.0, 04.07.2008, Bundesärztekammer, Kassenärztliche Bundesvereinigung, Bundeszahnärztekammer, Bundespsychotherapeutenkammer, Kassenzahnärztliche Bundesvereinigung, Bundesapothekenkammer, Deutsche Krankenhaus-Gesellschaft
- [19] Spezifikation der SMC-K, Einführung der Gesundheitskarte, gematik mbH, Version 1.2.0 RC4 (in Bearbeitung), 15.09.2009
- [20] Einführung der Gesundheitskarte, Verwendung kryptografischer Algorithmen in der Telematikinfrastruktur, gematik mbH, Version 1.4.0, (freigegeben), 10.07.2008
- [21] Einführung der Gesundheitskarte, Registrierung einer CVC-CA der zweiten Ebene, gematik mbH, Version 1.5.0, 18.03.2008
- [22] Security Target Lite, P5CC052V0A, BSI-DSZ-CC-0466-2009, Rev. 1.5, 09.07.2009
- [23] Certification Report BSI-DSZ-CC-0466-2008 for Smart Card Controller P5CC052V0A with specific IC Dedicated Software from NXP Semiconductors Germany GmbH, 24.06.2008
- [24] Assurance Continuity Maintenance Report, BSI-DSZ-CC-0466-2008-MA-01, NXP Smart Card Controller P5CC052VA with specific IC Dedicated Software, 8.September 2009

10 References Final