

for the IDeal Pass v2 - SAC/EAC JC ePassport 4.0.0 BAC configuration a Product of Morpho B.V.

Filename	7301-9302-112 ASE-Lite IDeal Pass v2 - SAC-EAC JC ePassport 4.0.0 (BAC configuration) v1.0.0.doc
Document version	1.0.0 Approved
Date	2014-01-22
Author	Morpho B.V.
Certification ID	BSI-DSZ-CC-0867
Classification	Public release

© Morpho B.V.

Table of Contents

1 ST Introduction	5
1.1 ST Reference	5
1.2 TOE Reference	5
1.3 TOE Overview	6
1.4 TOE Description	6
1.4.1 TOE definition	6
1.4.2 TOE usage and security features for operational use	8
1.4.3 TOE life cycle	10
2 Conformance Claims	17
2.1 CC Conformance Claim	17
2.2 PP Claim / Package Claim	17
2.3 PP Conformance Rationale	17
2.3.1 Main aspects	18
2.3.2 Overview of differences between the PP and the ST	18
3 Security Problem Definition	21
3.1 Introduction	21
3.1.1 Assets	21
3.1.2 Subjects	22
3.2 Assumptions	23
3.3 Threats	25
3.3.1 Threats to be averted by the TOE and its environment	25
3.4 Organizational Security Policies	29
4 Security Objectives	31
4.1 Security Objectives for the TOE	31
4.2 Security Objectives for the Operational Environment	35
4.3 Security Objectives Rationale	39
5 Extended Components Definition	44
5.1 Definition of the Family FAU_SAS	44
5.2 Definition of the Family FCS_RND	45
5.3 Definition of the Family FIA_API	46
5.4 Definition of the Family FMT_LIM	47
5.5 Definition of the Family FPT_EMSEC	48
6 Security Requirements	50
6.1 Security Functional Requirements for the TOE	51
6.1.1 Class FAU Security Audit	51
6.1.2 Class Cryptographic Support (FCS)	52
6.1.3 Class FIA Identification and Authentication	58
6.1.4 Class FDP User Data Protection	66
6.1.5 Class FMT Security Management	69

Security Target Lite	
IDeal Pass v2 - SAC/EAC JC ePassport 4.0.0 (BAC configuration)	2014-01-22
6.1.6 Protection of the Security Functions	74
6.2 Security Assurance Requirements for the TOE	78
6.3 Security Requirements Rationale	81
6.3.1 Functional Security Requirements Rationale	81
6.3.2 Dependency Rationale	86
6.3.3 Security Assurance Requirements Rationale	89
6.3.4 Security Requirements – Mutual Support and Internal Consistency	89
7 TOE Summary Specification	91
7.1 SF.I&A Identification and Authentication	91
7.2 SF.CF Cryptographic functions support	93
7.3 SF.ILTB Protection against interference, logical tampering and bypass	97
7.4 SF.AC Access control / Storage and protection of logical travel document data	97
7.5 SF.SM Secure Messaging	98
7.6 SF.LCM Security and life cycle management	99
8 Annex	102
8.1 Glossary	102
8.2 Abbreviations	108
8.3 References	109

Document Revision History

Version	Date	Author	Description
1.0.0	2014-01-22	Morpho	Public release based on ASE v1.1.3

Distribution List

Name	v1.0.0
ΤÜVIT	х
Morpho	х
BSI	х

1 ST Introduction

The aim of this document is to describe the Security Target for the Machine Readable Travel Document (MRTD) with the ICAO application, Basic Access Control and Active Authentication on the NXP J3E120_M65 (JCOP2.4.2R3) Java Card Platform.

1.1 ST Reference

Title:	ASE-Lite IDeal Pass v2 - SAC/EAC JC ePassport 4.0.0 (BAC configuration)
Version Number:	1.0.0
Document Reference:	7301-9302-112 IDeal Pass v2 - SAC/EAC JC ePassport 4.0.0 (BAC)
Document type:	ASE-Lite
CC version:	3.1 Revision 4
Provided by:	Morpho B.V.
Evaluation body:	TÜV Informationstechnik GmbH (TÜViT)
Certification body:	Bundesamt für Sicherheit in der Informationstechnik (BSI)
Evaluation assurance level:	EAL4 augmented with ALC_DVS.2
1.2 TOE Reference	
TOE Name:	IDeal Pass v2 - SAC/EAC JC ePassport
TOE Version:	4.0.0
Developer:	Morpho
TOE identification:	IDeal Pass v2 - SAC/EAC JC ePassport 4.0.0

BSI-DSZ-CC-0867

Certification ID: Product type / platform

TOE hardware

Machine Readable Travel Document (MRTD) with the ICAO application, PACE and Extended Access Control on the NXP J3E120_M65 (JCOP2.4.2R3) Secure Smart Card Controller (NSCIB-CC-13-37760)

NXP P5CD145V0B (certificate BSI-DSZ-CC-0858-2013) and the crypto libraries in the hardware have been certified by BSI (certificate BSI-DSZ-CC-0750) **ST Application note 1:** This Security Target defines the security objectives and requirements for the TOE, the IDeal Pass v2 - SAC/EAC JC ePassport, only as an ePassport with Basic Access Control (BAC) and Active Authentication. All further security functionality of the TOE, i.e. the Password Authenticated Connection Establishment (PACE) and the Extended Access Control (EACv1) functionality is not covered by this certification. PACEv2 and EACv1 have been evaluated and certified separately under certification ID: BSI-DSZ-CC-0866.

1.3 TOE Overview

The Security Target (ST) defines the security objectives and requirements for the contactless and contact chip of machine readable travel documents (MRTD) based on the requirements and recommendations of the International Civil Aviation Organization (ICAO). It addresses the advanced security method Basic Access Control and Active Authentication in the 'ICAO Doc 9303' [ICAO-9303].

Therefore the main features and their origin are the following:

- Authentication by the Basic Access Control (BAC), using the Document Basic Access Key Derivation Algorithm according to 'ICAO Doc 9303' [ICAO-9303], Normative Appendix 5.
- Active Authentication (AA),

to protect the MRTD's chip against chip substitution according to 'ICAO Doc 9303' [ICAO-9303], Volume II, Section IV, 5.6.2. It prevents copying the LDS Security Object (SO_D) and proves that the SO_D has been read from the authentic chip.

1.4 TOE Description

1.4.1 TOE definition

The Target of Evaluation (TOE) is a contact or contactless integrated circuit chip of machine readable travel documents (MRTD's chip) programmed according to the Logical Data Structure (LDS) and providing Basic Access Control according to the ICAO document [ICAO-9303] and the protection profile [BAC-PP]. Additionally to the [BAC-PP] the TOE provides and Active Authentication according to [ICAO-9303].

The TOE comprises

- the NXP J3E120_M65 (JCOP2.4.2R3) Secure Smartcard Controller, comprising of
 - the circuitry of the MRTD's chip (the NXP P5CD145V0B integrated circuit, IC) with hardware for the contact and contactless interface;
 - the IC Dedicated Software with the parts IC Dedicated Test Software and IC Dedicated Support Software;

- o the IC Embedded Software (operating system): JCOP v2.4.2R3;
- the MRTD application IDeal Pass v2 SAC/EAC JC ePassport v4.0.0 Applet version 1.0.59.300 loaded in ROM or in EEPROM;
- the associated guidance documentation.

For this TOE, only one application will be present on the IC, namely the ICAO MRTD Application. The TOE utilizes the evaluation of the underlying platform, which includes the NXP chip, the IC Dedicated Software and the JCOP2.4.2R3 operating system certified by the Dutch NSCIB Certification Body (NSCIB-CC-13-37760). The hardware platform NXP P5CD145V0B has been certified by BSI (BSI-DSZ-CC-0858-2013) and the crypto libraries in the hardware have been certified by BSI (BSI-DSZ-CC-0750).

A schematic overview of the TOE is shown in Figure 1:

- The MRTD's chip circuitry and the IC dedicated software forming the Smart Card Platform (Hardware Platform and Hardware Abstraction Layer);
- The IC embedded software running on the Smart Card Platform consisting of
 - o Java Card virtual machine, ensuring language-level security;
 - Java Card runtime environment, providing additional security features for Java card technology enabled devices;
 - o Java card API, providing access to card's resources for the Applet;
 - Global Platform Card Manager, responsible for management of Applets on the card.
 For this TOE post issuance loading or deletion of Applets is not allowed;
 - Native Mifare application, for this TOE the Mifare application is disabled.
- The Applet Layer is the IDeal Pass v2 SAC/EAC JC ePassport v4.0.0 Applet.

IDeal Pass v2 - SAC/EAC JC ePassport 4.0.0 (BAC configuration)

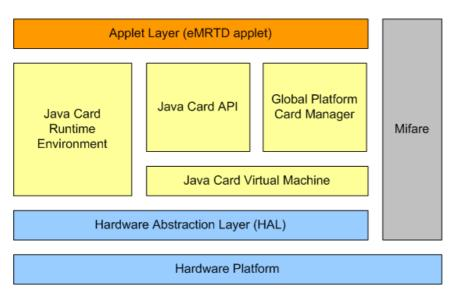


Figure 1: TOE

1.4.2 TOE usage and security features for operational use

A State or organisation issues MRTD to be used by the holder for international travel. The traveler presents its MRTD to the inspection system to prove his or her identity. The MRTD in the context of this security target contains:

- i. visual (eye readable) biographical data and portrait of the holder,
- ii. a separate data summary (MRZ data) for visual and machine reading using OCR methods in the Machine readable zone (MRZ) and
- iii. data elements on the MRTD's chip according to the LDS for contactless and contact based machine reading.

The authentication of the traveler is based on:

- i. the possession of a valid MRTD personalized for a holder with the claimed identity as given on the biographical data page and
- ii. optional biometrics using the reference data stored in the MRTD.

The issuing State or Organization ensures the authenticity of the data of genuine MRTD's. The receiving State trusts genuine MRTD of issuing State or Organization.

The security functionality of the TOE respectively the IDeal Pass v2 - SAC/EAC JC ePassport applet will be externally available to the user by APDU commands according to the access conditions specified by the according policies considering the life cycle state, user role and security state.

For this security target the MRTD is viewed as unit of

- a) the **physical MRTD** as travel document in form of paper, plastic and chip. It presents visual readable data including (but not limited to) personal data of the MRTD holder
 - (1) the biographical data on the biographical data page of the passport book,
 - (2) the printed data in the Machine Readable Zone (MRZ) and
 - (3) the printed portrait.
- b) the logical MRTD as data of the MRTD holder stored according to the Logical Data Structure as specified by ICAO in [ICAO-9303] on the contactless or contact based integrated circuit. It presents contactless and/or contact based readable data including (but not limited to) personal data of the MRTD holder
 - (1) the digital Machine Readable Zone Data (digital MRZ data, EF.DG1),
 - (2) the digitized portraits (EF.DG2),
 - (3) the biometric reference data of finger(s) (EF.DG3) or iris image(s) (EF.DG4) or both¹
 - (4) the other data according to LDS (EF.DG5 to EF.DG16) and
 - (5) the Document security object.

The issuing State or Organization implements security features of the MRTD to maintain the authenticity and integrity of the MRTD and their data. The MRTD as the passport book and the MRTD's chip is uniquely identified by the document number.

The physical MRTD is protected by physical security measures (e.g. watermark on paper, security printing), logical (e.g. authentication keys of the MRTD's chip) and organizational security measures (e.g. control of materials, personalization procedures) [ICAO-9303]. These security measures include the binding of the MRTD's chip to the passport book.

The logical MRTD is protected in authenticity and integrity by a digital signature created by the document signer acting for the issuing State or Organization and the security features of the MRTD's chip.

The ICAO defines the baseline security methods Passive Authentication and the optional advanced security methods Basic Access Control to the logical MRTD, Active Authentication of the MRTD's chip, Extended Access Control to and the Data Encryption of sensitive biometrics as optional security measure in the ICAO document [ICAO-9303]. The Passive Authentication Mechanism and the Data Encryption are performed completely and independently of the TOE by the TOE environment.

This security target addresses the protection of the logical MRTD

- i. in integrity by write-only-once access control and by physical means, and
- ii. in confidentiality by the Basic Access Control Mechanism, and

¹ These additional biometric reference data are optional. Existing data are protected by means of extended access control.

IDeal Pass v2 - SAC/EAC JC ePassport 4.0.0 (BAC configuration)

iii. in authenticity by the Active Authentication of the MRTD's chip.

This security target does not address the Extended Access Control as optional security mechanism.

The Basic Access Control is a security feature which is mandatory supported by the TOE. The inspection system

- (i) reads optically the MRTD,
- (ii) authenticates itself as inspection system by means of Document Basic Access Keys.

After successful authentication of the inspection system the MRTD's chip provides read access to the logical MRTD by means of private communication (secure messaging) with this inspection system [ICAO-9303], normative appendix 5.

The Active Authentication is provided by the following steps:

- i. the inspection system communicates by means of secure messaging established by Basic Access Control,
- ii. the inspection system read the LDS Document Security Object (SOD) from MRTD
- iii. the inspection system reads public key required for Active authentication from LDS DG15 and verifies by means of the Passive Authentication the authenticity of the MRTD's Active Authentication Public Key using the Document Security Object,
- iv. the inspection system submits the TOE's Active Authentication command and includes a generated 8 bytes random number as challenge data.
- v. The TOE signs this challenge with the MRTD's Active Authentication Private Key and returns the signed challenge response (authentication data),
- vi. the inspection system reads the signed challenge response and verifies its signature.

1.4.3 TOE life cycle

The TOE life cycle is described in terms of its four life cycle phases. (With respect to the [SIC-PP], the TOE life-cycle is additionally subdivided into 7 steps in the PP. These steps are denoted too in the following although the sequence of the steps differs for the TOE life cycle)

1.4.3.1 Phase 1: "Development"

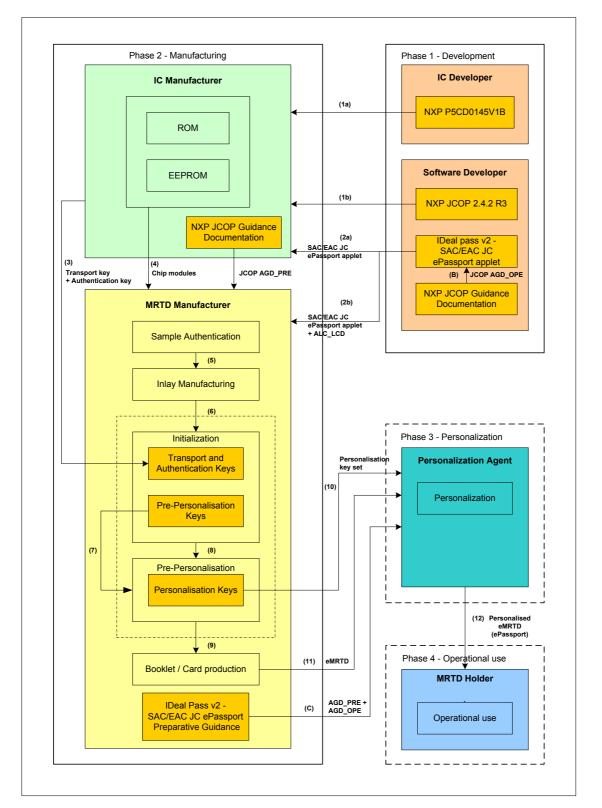
(Step 1) The TOE is developed in phase 1. The IC developer develops the integrated circuit, the IC Dedicated Software and the guidance documentation associated with these TOE components. The IC developer also acts as the developer of the embedded software (operating system) which is the NXP J3E120_M65 (JCOP2.4.2R3) platform.

(Step 2) The software developer uses the guidance documentation for the integrated circuit and the guidance documentation for relevant parts of the IC Embedded Software (operating system)

and develops the ePassport application and the guidance documentation associated with these TOE components.

The ePassport application (i.e. the IDeal Pass v2 - SAC/EAC JC ePassport v4.0.0 Applet run time code) may be integrated either in ROM or in EEPROM of the chip. Depending on the intention

- (a) the ePassport application is securely delivered directly from the software developer (Morpho development dept.) to the IC manufacturer (NXP). The applet code will be integrated into the ROM mask code by the IC manufacturer, or
- (b) either the ePassport application and the guidance documentation is securely delivered directly from the software developer (Morpho development dept.) to the travel document manufacturer (Morpho production dept.).



IDeal Pass v2 - SAC/EAC JC ePassport 4.0.0 (BAC configuration)

2014-01-22

Figure 2: TOE Life-cycle

1.4.3.2 Phase 2: "Manufacturing"

(Step3) In a first step the TOE integrated circuit is produced containing the travel document's chip Dedicated Software, the parts of the travel document's chip Embedded Software, and in case of alternative a) the ePassport application in the non-volatile non-programmable memories (ROM). The IC manufacturer writes the IC Identification Data onto the chip to control the IC as travel document material during the IC manufacturing and the delivery process to the travel document manufacturer. The IC is securely delivered from the IC manufacturer to the travel document manufacturer.

If necessary the IC manufacturer adds the parts of the IC Embedded Software in the non-volatile programmable memories (for instance EEPROM).

(Step4) The travel document manufacturer combines the IC with hardware for the contact based / contactless interface in the travel document unless the travel document consists of the chip only.

(Step5) The travel document manufacturer

- (i) in case of alternative b), adds the ePassport application in the non-volatile programmable memories (for instance EEPROM or FLASH) if necessary,
- (ii) creates the ePassport application and
- (iii) equips travel document's chips with pre-personalization Data.

BAC PP Application note 1: Creation of the application for this TOE implies Applet instantiation.

For this Security Target the following name mappings to the protection profile [BAC-PP] apply:

- MRTD's chip Dedicated SW = Low level IC libraries
- travel document's chip Embedded Software = JCOP 2.4.2 Revision 3 operating system.
- ePassport application = the IDeal Pass v2 SAC/EAC JC ePassport 4.0.0 Applet run time code or an instantiation of it.
- Pre-personalization Data = Personalization Agent Key Set and Card Production Life Cycle (CPLC) data.

Both the underlying platform and the IDeal Pass v2 - SAC/EAC JC ePassport v4.0.0 Applet provide configuration and life-cycle management functions required for TOE preparation. TOE

IDeal Pass v2 - SAC/EAC JC ePassport 4.0.0 (BAC configuration)

preparation steps are performed in manufacturing phase and consists of the following 2 activities:

- 1. Platform initialisation
- 2. Pre-personalisation

Platform initialisation

Platform initialisation consists of the configuration of the JCOP platform in accordance with requirements specified in the JCOP platform administrator guidance [JCOP-ADM] by using the dedicated platform commands. Furthermore the Pre-Personalisation Agent key set is installed and (a part of) the CPLC data is updated.

Pre-personalisation

The pre-personalisation consists of the following steps:

- a. IC (chip) Authentication and getting chip access with the pre-personalisation key set.
- b. [optional] In case the IDeal Pass v2 SAC/EAC JC ePassport v4.0.0 Applet runtime code does not reside in ROM, it is loaded into EEPROM.
- c. Create applet instance for IDeal Pass v2 SAC/EAC JC ePassport v4.0.0 Applet (i.e. installation of the IDeal Pass v2 SAC/EAC JC ePassport v4.0.0 Applet).
- d. Disabling further pre-personalisation functionality.
- e. Set the MRTD irreversibly in its PERSONALISATION life-cycle state by installation of the Personalisation Agent specific personalisation key set.

During step c the CPLC data with the IC Identifier is configured in the ePassport application instance. The last step (e) finalizes the TOE. This is the moment the TOE starts to exist and is ready for delivery to the Personalisation Agent. The guidance documentation for the Personalisation Agent is [AGD_PRE].

The pre-personalised travel document together with the IC Identifier is securely delivered from the travel document manufacturer to the Personalisation Agent. The travel document manufacturer also provides the relevant parts of the guidance documentation to the Personalisation Agent.

1.4.3.3 Phase 3: "Personalization of the MRTD"

(Step 6) The personalization of the MRTD includes

- i. the survey of the MRTD holder's biographical data,
- ii. the enrolment of the MRTD holder biometric reference data (i.e. the digitized portraits and the optional biometric reference data),
- iii. the printing of the visual readable data onto the physical MRTD,

- iv. the writing the TOE User Data and TSF Data into the logical MRTD and
- v. the writing the TSF Data into the logical MRTD and configuration of the TSF if necessary.

The step (iv) is performed by the Personalization Agent and includes but is not limited to the creation of

- i. the digital MRZ data (EF.DG1),
- ii. the digitized portrait (EF.DG2), and
- iii. the document security object.

The signing of the Document security object by the Document signer [ICAO-9303] finalizes the personalization of the genuine MRTD for the MRTD holder. The personalized MRTD (together with appropriate guidance (AGD_OPE) for TOE use if necessary) is handed over to the MRTD holder for operational use.

BAC PP Application note 2

The TSF data (data created by and for the TOE, that might affect the operation of the TOE; cf. [CC-1] §92) comprise (but are not limited to) the Personalization Agent Authentication Key(s), the Basic Authentication Control Key and (for this Security Target) the Active Authentication Key.

BAC PP Application note 3:

This Security Target distinguishes between the Personalization Agent as entity known to the TOE and the Document Signer as entity in the TOE IT environment signing the Document security object as described in [ICAO-9303]. This approach allows but does not enforce the separation of these roles. The selection of the authentication keys should consider the organization, the productivity and the security of the personalization process. Asymmetric authentication keys provide comfortable security for distributed personalization but their use may be more time consuming than authentication using symmetric cryptographic primitives. Authentication using symmetric cryptographic primitives allows fast authentication protocols appropriate for centralized personalization schemes but relies on stronger security protection in the personalization environment.

The Personalization Agent authenticates by using two symmetric keys (MAC and ENC). In Personalisation life-cycle state the TOE enforces mutual authentication between Personalisation Agent and TOE based on either of the following symmetric key authentication mechanism:

- ICAO BAC authentication mechanism and secure messaging protocol defined in [ICAO-9303] for 112 bits 3DES with pre-installed MAC, ENC (and KEK) keys as Personalisation Agent Key set.
- ISO18013 BAP authentication mechanism defined in [ISO18013-3] for AES-128, 192 or 256 bits using AES secure messaging (CMAC, IV value, tags etc.) as specified in EAC TR-03110 [TR-03110-1] with pre-installed MAC, ENC (and KEK) keys as Personalisation Agent Key set.

1.4.3.4 Phase 4: "Operational Use"

(Step 7) The TOE is used as MRTD's chip by the traveler and the inspection systems in the "Operational Use" phase. The user data can be read according to the security policy of the Issuing State or Organization and can be used according to the security policy of the Issuing State but they can never be modified.

BAC PP Application note 4: The authorized Personalization Agents might be allowed to add (not to modify) data in the other data groups of the MRTD application (e.g. person(s) to notify EF.DG16) in the Phase 4 "Operational Use". This will imply an update of the Document Security Object including the re-signing by the Document Signer.

BAC PP Application note 5: The intention of this Security Target is to consider at least the phases 1 and parts of phase 2 (i.e. Step1 to Step3) as part of the evaluation and therefore to define the TOE delivery according to CC after this phase 2 or later. Since specific production steps of phase 2 are of minor security relevance (e. g. booklet manufacturing and antenna integration) these are not part of the CC evaluation under ALC. Nevertheless the decision about this has to be taken by the certification body resp. the national body of the issuing State or Organization. In this case the national body of the issuing State or Organization is responsible for these specific production steps.

Note, that the personalization process and its environment may depend on specific security needs of an issuing State or Organization. All production, generation and installation procedures after TOE delivery up to the "Operational Use" (phase 4) have to be considered in the product evaluation process under AGD assurance class. Therefore, the Security Target has to outline the split up of P.Manufact, P.Personalization and the related security objectives into aspects relevant before vs. after TOE delivery.

Non-TOE hardware/software/firmware required by the TOE

There is no explicit non-TOE hardware, software or firmware required by the TOE to perform its claimed security features. The TOE is defined to comprise the chip and the complete operating system and application. Note, the inlay holding the chip as well as the antenna and the booklet (holding the printed MRZ) are needed to represent a complete MRTD, nevertheless these parts are not inevitable for the secure operation of the TOE.

2 Conformance Claims

2.1 CC Conformance Claim

This security target claims to be conformant to the Common Criteria version 3.1, which comprises

- Common Criteria for Information Technology Security Evaluation, Part 1:Introduction and General Model; CCMB-2012-09-001, Version 3.1, Revision 4, September 2012 [CC-1]
- Common Criteria for Information Technology Security Evaluation, Part 2:Security Functional Requirements; CCMB-2012-09-002, Version 3.1, Revision 4, September 2012 [CC-2]
- Common Criteria for Information Technology Security Evaluation, Part 3:Security Assurance Requirements; CCMB-2012-09-003, Version 3.1, Revision 4, September 2012 [CC-3]

as follows:

- Part 2 extended with
 - FAU_SAS Audit data storage
 - FCS_RND Generation of random numbers
 - FIA_API Authentication proof of identity
 - o FMT_LIM Limited capabilities and availability
 - FPT_EMSEC TOE emanation
- Part 3 conformant

The Common Methodology for Information Technology Security Evaluation (CEM), Evaluation Methodology; CCMB-2012-09-004, Version 3.1, Revision 4, September 2012 [CEM] has been taken into account.

2.2 PP Claim / Package Claim

This security target claims strict conformance to:

 Common Criteria Protection Profile - Machine Readable Travel Document with "ICAO Application", Basic Access Control, BSI-PP-0055, Version 1.10, 25th March. 2009 [BAC-PP]

This ST is conforming to assurance package EAL4 augmented with ALC_DVS.2 defined in CC part 3 [CC-3].

2.3 PP Conformance Rationale

This ST is claimed to be strict conformant to the above mentioned PP [BAC-PP]. A detailed justification is given in the following.

2.3.1 Main aspects

- The TOE description (ch. 1.4) is based on the TOE description of [BAC-PP, 2]. It was only enhanced by product specific details.
- All definitions of the security problem definition in [BAC-PP, 3] have been taken exactly from the PP in the same wording.
- All security objectives have been taken exactly from [BAC-PP, 4] in the same wording with one exception (see ch. 2.3.2 below)
- The part of extended components definition has been taken originally from [BAC-PP, 5].
- All SFRs for the TOE have been taken originally from the [BAC-PP, 5.1] added by according iterations, selections and assignments.
- The security assurance requirements (SARs) have been taken originally from the PP.

2.3.2 Overview of differences between the PP and the ST

Assets

As a feature that can be optionally configured the TOE supports **Active Authentication** which according to [ICAO-9303] prevents copying the SO_D and proves that it has been read from the authentic chip. It proves that the chip has not been substituted.

Threats

The threat **T.Counterfeit** has been added to describe an unauthorized copy or reproduction of a genuine MRTD's chip.

T.Counterfeit

MRTD's Chip

Adverse action: An attacker with high attack potential produces an unauthorized copy or reproduction of a genuine MRTD's chip to be used as part of a counterfeit MRTD. This violates the authenticity of the MRTD's chip used for authentication of a traveler by possession of a MRTD. The attacker may generate a new data set or extract completely or partially the data from a genuine MRTD's chip and copy them on another appropriate chip to imitate this genuine MRTD's chip.

- Threat agent: having high attack potential, being in possession of one or more legitimate MRTDs
- Asset: authenticity of logical MRTD data,

Assumptions

One assumption was added to cover Active Authentication during personalization:

A.Pers_Agent_AA Personalization of the MRTD's chip (Active Authentication)

Additionally to A.Pers_Agent the Personalization Agent ensures the correctness of the Active Authentication Public Key (EF.DG15) if stored on the MRTD's chip.

Security objectives for the TOE

The **OT.AC_Pers** has been enhanced by a restriction as follows:

OT.AC_Pers Access Control for Personalization of logical MRTD

The TOE must ensure that the logical MRTD data in EF.DG1 to EF.DG16, the Document security object according to LDS [ICAO-9303] and the TSF data can be written by authorized Personalization Agents only. The logical MRTD data in EF.DG1 to EF.DG16 and the TSF data may be written only during and cannot be changed after its personalization. The Document security object can be updated by authorized Personalization Agents if data in the data groups EF.DG3 to EF.DG16 are added.

For this TOE the logical MRTD data in EF.DG1 to EF.DG16 and the TSF data may be written only during personalization and cannot be changed or added (filled) afterwards.

The **OT.Chip_Auth_Proof** was added to cover also Active Authentication as follows:

OT.Chip_Auth_Proof Proof of MRTD'S chip authenticity

The TOE must support the Basic and General Inspection Systems, to verify the identity and authenticity of the MRTD's chip as issued by the identified issuing State or Organization by means of the Active Authentication as defined in [ICAO-9303]. The authenticity prove provided by MRTD's chip shall be protected against attacks with high attack potential.

Security Objectives for the Environment

The **OE.Auth_Key_MRTD** was added to consider the AA Key pair.

The **OE.AA_MRTD** has been added by the Basic and General inspection systems.

These additions to the original objectives of the PP do not contradict with any other objective nor mitigate a threat (or part of a threat) meant to be addressed by security objectives for the TOE in the PP.

Their definitions are:

OE.Auth_Key_MRTD MRTD Authentication Key

The issuing State or Organization has to establish the necessary public key infra-structure in order to

- i. generate the MRTD's Active Authentication Key Pair,
- *ii.* store the Active Authentication Private Key, and store the Active Authentication Public Key in the Active Authentication Public Key data in EF.DG15 (if generated), and
- iii. support inspection systems of receiving States or organizations to verify the authenticity of the MRTD's chip used for genuine MRTD by certification of the Active Authentication Public Key by means of the Document Security Object.

OE.Exam_MRTD Examination of the MRTD passport book

The inspection system of the Receiving State must examine the MRTD presented by the traveler to verify its authenticity by means of the physical security measures and to detect any manipulation of the physical MRTD. The Basic Inspection System for global interoperability

- *i. includes the Country Signing Public Key and the Document Signer Public Key of each issuing State or Organization, and*
- ii. implements the terminal part of the Basic Access Control [ICAO-9303]. .

OE.AA_MRTD Active Authentication – Inspection Systems

An Active Authentication (Basic, General or Extended) Inspection system performs all the functions of the Basic, General, respectively Extended Inspection System, and verifies the IC authenticity with an RSA or ECDSA signature generated by the MRTD (if available).

Security functional requirements

The Security Target enhances the following security functional requirements to support Active Authentication:

- FDP_ACF.1 Security attribute based access control- Basic Access Control
- FMT_MTD.1/KEY_WRITE Management of TSF data Key Write
- FMT_MTD.1/KEY_READ Management of TSF data Key Read
- FPT_EMSEC.1/ TOE Emanation
- FMT_SMR.1 Security roles

This Security Target adds the following security functional requirements to support Active Authentication:

- FCS_COP.1/SIG_GEN Cryptographic operation RSA or ECDSA Signature
- FIA_API.1/AA Authentication proof of identity

3 Security Problem Definition

3.1 Introduction

3.1.1 Assets

The assets to be protected by the TOE include the User Data on the MRTD's chip.

Logical MRTD Data

The logical MRTD data consists of the EF.COM and the data groups DG1 to DG16 (with different security needs) and the Document security object EF.SOD according to LDS [ICAO-9303]. These data are user data of the TOE. The EF.COM lists the existing elementary files (EF) with the user data. The EF.DG1 to EF.DG13 and EF.DG16 contain personal data of the MRTD holder. The Active Authentication Public Key (EF.DG15) is used by the inspection system for Active Authentication of the chip. The Chip Authentication. The EF.DG14) is used by the inspection system for the Chip Authentication. The EF.SOD is used by the inspection system for Passive Authentication of the logical MRTD.

Due to interoperability reasons as the 'ICAO Doc 9303' [ICAO-9303] the TOE described in this security target specifies only the BAC mechanisms with resistance against enhanced basic attack potential granting access to:

- Logical MRTD standard User Data (i.e. Personal Data) of the MRTD holder (EF.DG1, EF.DG2, EF.DG5 to EF.DG13, EF.DG16)
- Chip Authentication Public Key in EF.DG14
- Active Authentication Public Key in EF.DG15
- Document Security Object (SOD) in EF.SOD
- Common data in EF.COM

The TOE prevents access to sensitive User Data

• Sensitive biometric reference data (EF.DG3, EF.DG4)

A sensitive asset is the following more general one.

Authenticity of the MRTD's chip

The authenticity of the MRTD's chip personalized by the issuing State or Organization for the MRTD holder is used by the traveler to proof his possession of a genuine MRTD.

3.1.2 Subjects

This security target considers the following subjects:

Manufacturer

The generic term for the IC Manufacturer producing the integrated circuit and the MRTD Manufacturer completing the IC to the MRTD's chip. The Manufacturer is the default user of the TOE during the Phase 2 Manufacturing. The TOE does not distinguish between the users IC Manufacturer and MRTD Manufacturer using this role Manufacturer.

Personalization Agent

The agent is acting on the behalf of the issuing State or Organisation to personalize the MRTD for the holder by some or all of the following activities

- i. establishing the identity the holder for the biographic data in the MRTD,
- ii. enrolling the biometric reference data of the MRTD holder i.e. the portrait, the encoded finger image(s) and/or the encoded iris image(s)
- iii. writing these data on the physical and logical MRTD for the holder as defined for global, international and national interoperability,
- iv. writing the initial TSF data and
- v. signing the Document Security Object defined in [ICAO-9303].

Terminal

A terminal is any technical system communicating with the TOE through the contactless/contact interface.

Inspection system

A technical system used by the border control officer of the receiving State

- i. examining an MRTD presented by the traveler and verifying its authenticity and
- ii. verifying the traveler as MRTD holder..

The Basic Inspection System (BIS)

- i. contains a terminal for the contactless/contact based communication with the MRTD's chip,
- ii. implements the terminals part of the Basic Access Control Mechanism and
- iii. gets the authorization to read the logical MRTD under the Basic Access Control by optical reading the MRTD or other parts of the passport book providing this information.

iv. is recommend to perform Active Authentication (AA). AA verifies the identity and authenticity of the MTRD's chip as part of a genuine MRTD issued by a known State of organization.

The **General Inspection System** (GIS) is a Basic Inspection System which implements additional the Chip Authentication Mechanism.

The Extended Inspection System (EIS) in addition to the General Inspection System

- i. implements the Terminal Authentication Protocol and
- ii. is authorized by the issuing State or Organization through the Document Verifier of the receiving State to read the sensitive biometric reference data.

The security attributes of the EIS are defined of the Inspection System Certificates.

MRTD Holder

The rightful holder of the MRTD for whom the issuing State or Organization personalized the MRTD.

Traveler

Person presenting the MRTD to the inspection system and claiming the identity of the MRTD holder.

Attacker

A threat agent trying

- i. to identify and to trace the movement the MRTD's chip remotely (i.e. without knowing or optically reading the physical MRTD),
- ii. to read or to manipulate the logical MRTD without authorization, or
- iii. to forge a genuine MRTD.

BAC PP Application note 7: An impostor is attacking the inspection system as TOE IT environment independent on using a genuine, counterfeit or forged MRTD. Therefore the impostor may use results of successful attacks against the TOE but the attack itself is not relevant for the TOE.

3.2 Assumptions

The assumptions describe the security aspects of the environment in which the TOE will be used or is intended to be used.

A.MRTD_Manufact MRTD manufacturing on steps 4 to 6

It is assumed that appropriate functionality testing of the MRTD is used. It is assumed that security procedures are used during all manufacturing and test operations to maintain confidentiality and integrity of the MRTD and of its manufacturing and test data (to prevent any possible copy, modification, retention, theft or unauthorized use).

A.MRTD_Delivery MRTD delivery during steps 4 to 6

Procedures shall guarantee the control of the TOE delivery and storage process and conformance to its objectives:

- Procedures shall ensure protection of TOE material/information under delivery and storage.
- Procedures shall ensure that corrective actions are taken in case of improper operation in the delivery process and storage.
- Procedures shall ensure that people dealing with the procedure for delivery have got the required skill.

A.Pers_Agent Personalization of the MRTD's chip

The Personalization Agent ensures the correctness of

- i. the logical MRTD with respect to the MRTD holder,
- ii. the Document Basic Access Keys,
- iii. the Chip Authentication Public Key (EF.DG14) if stored on the MRTD's chip,
- iv. the Active Authentication Public Key (EF.DG15) if stored on the MRTD's chip, and
- v. the Document Signer Public Key Certificate (if stored on the MRTD's chip).

The Personalization Agent signs the Document Security Object. The Personalization Agent bears the Personalization Agent Authentication to authenticate himself to the TOE by symmetric cryptographic mechanisms.

A.Pers_Agent_AA Personalization of the MRTD's chip (Active Authentication)

Additionally to A.Pers_Agent the Personalization Agent ensures the correctness of the Active Authentication Public Key (EF.DG15) if stored on the MRTD's chip.

A.Insp_Sys Inspection Systems for global interoperability

The Inspection System is used by the border control officer of the receiving State

i. examining an MRTD presented by the traveler and verifying its authenticity and

ii. verifying the traveler as MRTD holder.

The Basic Inspection System for global interoperability

- i. includes the Country Signing Public Key and the Document Signer Public Key of each issuing State or Organization, and
- ii. implements the terminal part of the Basic Access Control [ICAO-9303].

The Basic Inspection System reads the logical MRTD being under Basic Access Control and performs the Passive Authentication to verify the logical MRTD.

BAC PP Application note 8: According to [ICAO-9303] the support of the Passive Authentication mechanism is mandatory whereas the Basic Access Control is optional. This ST does not address Primary Inspection Systems therefore the BAC is mandatory within this ST.

A.BAC-Keys Cryptographic quality of Basic Access Control Keys

The Document Basic Access Control Keys being generated and imported by the issuing State or Organization have to provide sufficient cryptographic strength. As a consequence of the 'ICAO Doc 9303' [ICAO-9303], the Document Basic Access Control Keys are derived from a defined subset of the individual printed MRZ data. It has to be ensured that these data provide sufficient entropy to withstand any attack based on the decision that the inspection system has to derive Document Access Keys from the printed MRZ data with enhanced basic attack potential.

BAC PP Application note 9: When assessing the MRZ data resp. the BAC keys entropy potential dependencies between these data (especially single items of the MRZ) have to be considered and taken into account. E.g. there might be a direct dependency between the Document Number when chosen consecutively and the issuing date.

3.3 Threats

This section describes the threats to be averted by the TOE independently or in collaboration with its IT environment. These threats result from the TOE method of use in the operational environment and the assets stored in or protected by the TOE.

3.3.1 Threats to be averted by the TOE and its environment

The TOE in collaboration with its IT environment shall avert the threats as specified below.

T.Chip_ID

Identification of MRTD's chip

Adverse action: An attacker trying to trace the movement of the MRTD by identifying remotely the MRTD's chip by establishing or listening to communications through the contactless/contact based communication interface.

Threat agent: having enhanced basic attack potential, not knowing the optically readable MRZ data printed on the MRTD data page in advance

Asset: Anonymity of user,

T.Skimming	Skimming the logical MRTD
Adverse action	: An attacker imitates an inspection system trying to establish a communication to read the logical MRTD or parts of it via the contactless/contact communication channel of the TOE.
Threat agent:	having enhanced basic attack potential, not knowing the optically readable MRZ data printed on the MRTD data page in advance

Asset: confidentiality of logical MRTD data

T.Eavesdropping Eavesdropping to the communication between TOE and inspection system

- Adverse action: An attacker is listening to an existing communication between the MRTD's chip and an inspection system to gain the logical MRTD or parts of it. The inspection system uses the MRZ data printed on the MRTD data page but the attacker does not know these data in advance.
- Threat agent: having enhanced basic attack potential, not knowing the optically readable MRZ data printed on the MRTD data page in advance
- Asset: confidentiality of logical MRTD data

T.Forgery Forgery of data on MRTD's chip

Adverse action: An attacker alters fraudulently the complete stored logical MRTD or any part of it including its security related data in order to deceive on an inspection system by means of the changed MRTD holder's identity or biometric reference data. This threat comprises several attack scenarios of MRTD forgery. The attacker may alter the biographical data on the biographical data page of the passport book, in the printed MRZ and in the digital MRZ to claim another identity of the traveler. The attacker may alter the printed portrait and the digitized portrait to overcome the visual inspection of the inspection officer and the automated biometric authentication mechanism by face recognition. The attacker may alter the biometric reference data to defeat automated biometric authentication

	mechanism of the inspection system. The attacker may combine data groups of different logical MRTDs to create a new forged MRTD, e.g. the attacker writes the digitized portrait and optional biometric reference finger data read from the logical MRTD of a traveler into another MRTD's chip leaving their digital MRZ unchanged to claim the identity of the holder this MRTD. The attacker may also copy the complete unchanged logical MRTD to another contactless/contact chip.
	copy the complete unchanged logical MRTD to another contactless/contact chip.
Threat agent:	having enhanced basic attack potential, being in possession of one or more legitimate MRTDs
A agost:	authoritisty of logical MPTD data

Asset: authenticity of logical MRTD data,

The TOE shall avert the threats as specified below.

T.Abuse-Func Abuse of Functionality

Adverse action:	An attacker may use functions of the TOE which shall not be used in
	"Operational Use" phase in order (i) to manipulate User Data, (ii) to manipulate
	(explore, bypass, deactivate or change) security features or functions of the TOE
	or (iii) to disclose or to manipulate TSF Data.
	This threat addresses the misuse of the functions for the initialization and the
	personalization in the operational state after delivery to MRTD holder.
Threat agent:	having high attack potential, being in possession of a legitimate MRTD
Asset:	confidentiality and authenticity of logical MRTD and TSF data, correctness of TSF

T.Information_Leakage Information Leakage from MRTD's chip

Adverse action: An attacker may exploit information which is leaked from the TOE during its usage in order to disclose confidential TSF data. The information leakage may be inherent in the normal operation or caused by the attacker. Leakage may occur through emanations, variations in power consumption, I/O characteristics, clock frequency, or by changes in processing time requirments. This leakage may be interpreted as a covert channel transmission but is more closely related to measurement of operating parameters which may be derived either from measurements of the contactless/contact interface (emanation) or direct measurements (by contact to the chip still available even for a contactless chip) and can then be related to the specific operation being performed. Examples are the Differential Electromagnetic Analysis (DEMA) and the Differential Power Analysis (DPA). Moreover the attacker may try actively to enforce information leakage by fault injection (e.g. Differential Fault Analysis).

IDeal Pass v2 - SAC/EAC JC ePassport 4.0.0 (BAC configuration)

Threat agent:having high attack potential, being in possession of a legitimate MRTDAsset:confidentiality of logical MRTD and TSF data

T.Phys-Tamper Physical Tampering

Adverse action: An attacker may perform physical probing of the MRTD's chip in order (i) to disclose TSF Data, or (ii) to disclose/reconstruct the MRTD's chip Embedded Software. An attacker may physically modify the MRTD's chip in order to (i) modify security features or functions of the MRTD's chip, (ii) modify security functions of the MRTD's chip Embedded Software, (iii) modify User Data or (iv) to modify TSF data.

> The physical tampering may be focused directly on the disclosure or manipulation of TOE User Data (e.g. the biometric reference data for the inspection system) or TSF Data (e.g. authentication key of the MRTD's chip) or indirectly by preparation of the TOE to following attack methods by modification of security features (e.g. to enable information leakage through power analysis). Physical tampering requires direct interaction with the MRTD's chip internals. Techniques commonly employed in IC failure analysis and IC reverse engineering efforts may be used. Before that, the hardwaresecurity mechanisms and layout characteristics need to be identified. Determination of software design including treatment of User Data and TSF Data may also be a pre-requisite. The modification may result in the deactivation of a security function. Changes of circuitry or data can be permanent or temporary.

Threat agent:having high attack potential, being in possession of a legitimate MRTDAsset:confidentiality and authenticity of logical MRTD and TSF data, correctness of
TSF

T.Malfunction Malfunction due to Environmental Stress

- Adverse action: An attacker may cause a malfunction of TSF or of the MRTD's chip Embedded Software by applying environmental stress in order to (i) deactivate or modify security features or functions of the TOE or (ii) circumvent, deactivate or modify security functions of the MRTD's chip Embedded Software. This may be achieved e.g. by operating the MRTD's chip outside the normal operating conditions, exploiting errors in the MRTD's chip Embedded Software or misusing administration function. To exploit these vulnerabilities an attacker needs information about the functional operation.
 Threat agent: having high attack potential, being in possession of a legitimate MRTD
 Asset: confidentiality and authenticity of logical MRTD and TSF data, correctness of
 - TSF

IDeal Pass v2 - SAC/EAC JC ePassport 4.0.0 (BAC configuration)

T.Counterfeit	MRTD's chip ²
Adverse action	: An attacker with high attack potential produces an unauthorized copy or
	reproduction of a genuine MRTD's chip to be used as part of a counterfeit
	MRTD. This violates the authenticity of the MRTD's chip used for authentication
	of a traveler by possession of a MRTD. The attacker may generate a new data
	set or extract completely or partially the data from a genuine MRTD's chip and
	copy them on another appropriate chip to imitate this genuine MRTD's chip.
Threat agent:	having high attack potential, being in possession of one or more legitimate
	MRTDs
Asset:	authenticity of logical MRTD data,

3.4 Organizational Security Policies

The TOE shall comply to the following organization security policies (OSP) as security rules, procedures, practices, or guidelines imposed by an organization upon its operations (see CC part 1 [CC-1], sec. 3.2).

P.Manufact Manufacturing of the MRTD's chip

The Initialization Data are written by the IC Manufacturer to identify the IC uniquely. The MRTD Manufacturer writes the Pre-personalization Data which contains at least the Personalization Agent Key.

P.Personalization Personalization of the MRTD by issuing State or Organization only

The issuing State or Organization guarantees the correctness of the biographical data, the printed portrait and the digitized portrait, the biometric reference data and other data of the logical MRTD with respect to the MRTD holder. The personalization of the MRTD for the holder is performed by an agent authorized by the issuing State or Organization only.

² Added by the ST author

IDeal Pass v2 - SAC/EAC JC ePassport 4.0.0 (BAC configuration)

P.Personal_Data

Personal data protection policy

The biographical data and their summary printed in the MRZ and stored on the MRTD's chip (EF.DG1), the printed portrait and the digitized portrait (EF.DG2), the biometric reference data of finger(s) (EF.DG3), the biometric reference data of iris image(s) (EF.DG4) and data according to LDS (EF.DG5 to EF.DG13, EF.DG16) stored on the MRTD's chip are personal data of the MRTD holder. These data groups are intended to be used only with agreement of the MRTD holder by inspection systems to which the MRTD is presented. The MRTD's chip shall provide the possibility for the Basic Access Control to allow read access to these data only for terminals successfully authenticated based on knowledge of the Document Basic Access Keys as defined in [ICAO-9303].

BAC PP Application note 10: The organizational security policy P.Personal_Data is drawn from the ICAO 'ICAO Doc 9303' [ICAO-9303]. Note that the Document Basic Access Key is defined by the TOE environment and loaded to the TOE by the Personalization Agent.

4 Security Objectives

This chapter describes the security objectives for the TOE and the security objectives for the TOE environment. The security objectives for the TOE environment are separated into security objectives for the development and production environment and security objectives for the operational environment.

4.1 Security Objectives for the TOE

This section describes the security objectives for the TOE addressing the aspects of identified threats to be countered by the TOE and organizational security policies to be met by the TOE.

OT.AC_Pers Access Control for Personalization of logical MRTD

The TOE must ensure that the logical MRTD data in EF.DG1 to EF.DG16, the Document security object according to LDS [ICAO-9303] and the TSF data can be written by authorized Personalization Agents only. The logical MRTD data in EF.DG1 to EF.DG16 and the TSF data may be written only during and cannot be changed after its personalization. The Document security object can be updated by authorized Personalization Agents if data in the data groups EF.DG3 to EF.DG16 are added.

For this TOE the logical MRTD data in EF.DG1 to EF.DG16 and the TSF data may be written only during personalization and cannot be changed or added (filled) afterwards.

BAC PP Application note 11:The OT.AC_Pers implies that (1) the data of the LDS groups written during personalization for MRTD holder (at least EF.DG1 and EF.DG2) can not be changed by write access after personalization, (2) the Personalization Agents may (i) add (fill) data into the LDS data groups not written yet, and (ii) update and sign the Document Security Object accordingly. The support for adding data in the "Operational Use" phase is optional.

OT.Data_Int Integrity of personal data

The TOE must ensure the integrity of the logical MRTD stored on the MRTD's chip against physical manipulation and unauthorized writing. The TOE must ensure that the inspection system is able to detect any modification of the transmitted logical MRTD data.

OT.Data_Conf Confidentiality of personal data

The TOE must ensure the confidentiality of the logical MRTD data groups EF.DG1 to EF.DG16. Read access to EF.DG1 to EF.DG16 is granted to terminals successfully authenticated as Personalization Agent. Read access to EF.DG1, EF.DG2 and EF.DG5 to EF.DG16 is granted to terminals successfully authenticated as Basic Inspection

System. The Basic Inspection System shall authenticate itself by means of the Basic Access Control based on knowledge of the Document Basic Access Key. The TOE must ensure the confidentiality of the logical MRTD data during their transmission to the Basic Inspection System.

BAC PP Application note 12: The traveler grants the authorization for reading the personal data in EF.DG1, EF.DG2 and EF.DG5 to EF.DG16 to the inspection system by presenting the MRTD. The MRTD's chip shall provide read access to these data for terminals successfully authenticated by means of the Basic Access Control based on knowledge of the Document Basic Access Keys.

The security objective OT.Data_Conf requires the TOE to ensure the strength of the security function Basic Access Control Authentication. The Document Basic Access Keys are derived from the MRZ data defined by the TOE environment and are loaded into the TOE by the Personalization Agent. Therefore the sufficient quality of these keys has to result from the MRZ data's entropy. Any attack based on decision of the 'ICAO Doc 9303' [ICAO-9303] that the inspection system derives Document Basic Access is ensured by OE.BAC-Keys. Note that the authorization for reading the biometric data in EF.DG3 and EF.DG4 is only granted after successful Enhanced Access Control not covered by this protection profile. Thus the read access must be prevented even in case of a successful BAC Authentication.

OT.Identification Identification and Authentication of the TOE

The TOE must provide means to store IC Identification and Pre-Personalization Data in its non-volatile memory. The IC Identification Data must provide a unique identification of the IC during Phase 2 "Manufacturing" and Phase 3 "Personalization of the MRTD". The storage of the Pre-Personalization data includes writing of the Personalization Agent Key(s). In Phase 4 "Operational Use" the TOE shall identify itself only to a successful authenticated Basic Inspection System or Personalization Agent.

BAC PP Application note 13: The TOE security objective OT.Identification addresses security features of the TOE to support the life cycle security in the manufacturing and personalization phases. The IC Identification Data are used for TOE identification in Phase 2 "Manufacturing" and for traceability and/or to secure shipment of the TOE from Phase 2 "Manufacturing" into the Phase 3 "Personalization of the MRTD". The OT.Identification addresses security features of the TOE to be used by the TOE manufacturing. In the Phase 4 "Operational Use" the TOE is identified by the Document Number as part of the printed and digital MRZ. The OT.Identification forbids the output of any other IC (e.g. integrated circuit card serial number ICCSN) or MRTD identifier through

the contactless/contact interface before successful authentication as Basic Inspection System or as Personalization Agent.

The TOE must support the General and Basic Inspection Systems to verify the identity and authenticity of the MRTD's chip as issued by the identified issuing State or Organization by means of Active Authentication as defined in [ICAO-9303]5. The authenticity prove provided by MRTD's chip shall be protected against attacks with enhanced basic attack potential.

The following TOE security objectives address the protection provided by the MRTD's chip independent of the TOE environment.

OT.Chip_Auth_Proof Proof of MRTD'S chip authenticity³

The TOE must support the Basic and General Inspection Systems to verify the identity and authenticity of the MRTD's chip as issued by the identified issuing State or Organization by means of the Active Authentication as defined in [ICAO-9303]. The authenticity prove provided by MRTD's chip shall be protected against attacks with enhanced basic attack potential.

OT.Prot_Abuse-Func Protection against Abuse of Functionality

The TOE must prevent functions of the TOE which may not be used after TOE delivery can be abused in order

- i. to disclose critical User Data,
- ii. to manipulate critical User Data of the IC Embedded Software,
- iii. to manipulate Soft-coded IC Embedded Software or
- iv. bypass, deactivate, change or explore security features or functions of the TOE.

Details of the relevant attack scenarios depend, for instance, on the capabilities of the Test Features provided by the IC Dedicated Test Software which are not specified here.

OT.Prot_Inf_Leak Protection against Information Leakage

The TOE must provide protection against disclosure of confidential TSF data stored and/or processed in the MRTD's chip

³ Added by the ST author

- by measurement and analysis of the shape and amplitude of signals or the time between events found by measuring signals on the electromagnetic field, power consumption, clock, or I/O lines and
- by forcing a malfunction of the TOE and/or
- by a physical manipulation of the TOE.

BAC PP Application note 14: This objective pertains to measurements with subsequent complex signal processing due to normal operation of the TOE or operations enforced by an attacker. Details correspond to an analysis of attack scenarios which is not given here.

OT.Prot_Phys-Tamper Protection against Physical Tampering

The TOE must provide protection the confidentiality and integrity of the User Data, the TSF Data, and the MRTD's chip Embedded Software. This includes protection against attacks with high attack potential by means of

- measuring through galvanic contacts which is direct physical probing on the chips surface except on pads being bonded (using standard tools for measuring voltage and current) or
- measuring not using galvanic contacts but other types of physical interaction between charges (using tools used in solid-state physics research and IC failure analysis)
- manipulation of the hardware and its security features, as well as
- controlled manipulation of memory contents (User Data, TSF Data)

with a prior

• reverse-engineering to understand the design and its properties and functions.

OT.Prot_Malfunction Protection against Malfunctions

The TOE must ensure its correct operation. The TOE must prevent its operation outside the normal operating conditions where reliability and secure operation has not been proven or tested. This is to prevent errors. The environmental conditions may include external energy (esp. electromagnetic) fields, voltage (on any contacts), clock frequency, or temperature.

BAC PP Application note 15: A malfunction of the TOE may also be caused using a direct interaction with elements on the chip surface. This is considered as being a manipulation (refer to the objective OT.Prot_Phys-Tamper) provided that detailed knowledge about the TOE's internals.

4.2 Security Objectives for the Operational Environment

Issuing State or Organization

The Issuing State or Organization will implement the following security objectives of the TOE environment.

OE.MRTD_Manufact Protection of the MRTD Manufacturing

Appropriate functionality testing of the TOE shall be used in step 4 to 6.

During all manufacturing and test operations, security procedures shall be used through phases 4, 5 and 6 to maintain confidentiality and integrity of the TOE and its manufacturing and test data.

OE.MRTD_ Delivery Protection of the MRTD delivery

Procedures shall ensure protection of TOE material/information under delivery including the following objectives:

- non-disclosure of any security relevant information,
- identification of the element under delivery,
- meet confidentiality rules (confidentiality level, transmittal form, reception acknowledgment),
- physical protection to prevent external damage,
- secure storage and handling procedures (including rejected TOE's),
- traceability of TOE during delivery including the following parameters:
 - origin and shipment details,
 - reception, reception acknowledgement,
 - location material/information.

Procedures shall ensure that corrective actions are taken in case of improper operation in the delivery process (including if applicable any non-conformance to the confidentiality convention) and highlight all non-conformance to this process.

Procedures shall ensure that people (shipping department, carrier, reception department) dealing with the procedure for delivery have got the required skill, training and knowledge to meet the procedure requirements and be able to act fully in accordance with the above expectations.

OE.Personalization Personalization of logical MRTD

The issuing State or Organization must ensure that the Personalization Agents acting on the behalf of the issuing State or Organisation

- i. establish the correct identity of the holder and create biographic data for the MRTD,
- ii. enrol the biometric reference data of the MRTD holder i.e. the portrait, the encoded finger image(s) and/or the encoded iris image(s) and
- iii. personalize the MRTD for the holder together with the defined physical and logical security measures to protect the confidentiality and integrity of these data.

OE.Pass_Auth_Sign Authentication of logical MRTD by Signature

The Issuing State or Organization must

- i. generate a cryptographic secure Country Signing Key Pair,
- ii. ensure the secrecy of the Country Signing Private Key and sign Document Signer Certificates in a secure operational environment, and
- iii. distribute the Certificate of the Country Signing Public Key to receiving States and organizations maintaining its authenticity and integrity.

The Issuing State or Organization must

- i. generate a cryptographic secure Document Signing Key Pair and ensure the secrecy of the Document Signer Private Keys,
- ii. sign Document Security Objects of genuine MRTD in a secure operational environment only and
- iii. distribute the Certificate of the Document Signing Public Key to receiving States and organizations.

The digital signature in the Document Security Object relates to all data in the data in EF.DG1 to EF.DG16 if stored in the LDS according to [ICAO-9303].

OE.BAC-Keys Cryptographic quality of Basic Access Control Keys

The Document Basic Access Control Keys being generated and imported by the issuing State or Organization have to provide sufficient cryptographic strength. As a consequence of the 'ICAO Doc 9303' [ICAO-9303] the Document Basic Access Control Keys are derived from a defined subset of the individual printed MRZ data. It has to be ensured that these data provide sufficient entropy to withstand any attack based on the decision that the inspection system has to derive Document Basic Access Keys from the printed MRZ data with enhanced basic attack potential.

OE.Auth_Key_MRTD MRTD Authentication Key⁴

⁴ Added by the ST author

The issuing State or Organization has to establish the necessary public key infrastructure in order to

- i. generate the MRTD's Active Authentication Key Pair,
- ii. store the Active Authentication Private Key, and store the Active Authentication Public Key in the Active Authentication Public Key data in EF.DG15 (if generated), and
- support inspection systems of receiving States or organizations to verify the authenticity of the MRTD's chip used for genuine MRTD by certification of the Chip and Active Authentication Public Key by means of the Document Security Object.

Receiving State or organization

The Receiving State or Organization will implement the following security objectives of the TOE environment.

OE.Exam_MRTD Examination of the MRTD passport book

The inspection system of the Receiving State must examine the MRTD presented by the traveler to verify its authenticity by means of the physical security measures and to detect any manipulation of the physical MRTD. The Basic Inspection System for global interoperability

- i. includes the Country Signing Public Key and the Document Signer Public Key of each issuing State or Organization, and
- ii. implements the terminal part of the Basic Access Control [ICAO-9303].

OE.AA_MRTD Active Authentication - Inspection Systems

An Active Authentication (Basic, General or Extended) Inspection system performs all the functions of the Basic, General, respectively Extended Inspection System, and verifies the IC authenticity with an RSA or ECDSA signature generated by the MRTD (if available).

OE.Passive_Auth_Verif Verification by Passive Authentication

The border control officer of the Receiving State uses the inspection system to verify the traveler as MRTD holder. The inspection systems must have successfully verified the signature of Document Security Objects and the integrity data elements of the logical MRTD before they are used. The receiving States and organizations must manage the Country Signing Public Key and the Document Signing Public Key maintaining their authenticity and availability in all inspection systems.

OE.Prot_Logical_MRTD Protection of data of the logical MRTD

The inspection system of the receiving State or Organization ensures the confidentiality and integrity of the data read from the logical MRTD. The receiving State examining the logical MRTD being under Basic Access Control will use inspection systems which implement the terminal part of the Basic Access Control and use the secure messaging with fresh generated keys for the protection of the transmitted data (i.e. Basic Inspection Systems).

4.3 Security Objectives Rationale

The following table provides an overview for security objectives coverage.

	OT.AC_Pers ⁵	OT.Data_Int	OT. Data_Conf	OT.Identification	OT.Prot_Abuse-Func	OT.Prot_Inf_Leak	OT.Prot_Phys-Tamper	OT.Prot_Malfuntion	OT.Chip_Auth_Proof ⁶	OE.MRTD_Manufact	OE.MRTD_Delivery	OE.Personalization	OE.Pass_Auth_Sign	OE.BAC-Keys	OE.Auth_Key_MRTD ⁷	OE.Exam_MRTD ⁸	OE.Pass_Auth_Verif	OE.Prot_Logical_MRTD	OE.AA_MRTD
T.Chip-ID				х										х					
T.Skimming			х											х					
T.Eavesdropping			х																
T.Forgery	х	х					х						х				х		
T.Abuse-Func					х							х							
T.Information_Leakage						х													
T.Phys-tamper							х												
T.Malfunction								Х											
T.Counterfeit ⁹									х						х	х			х
P.Manufact				х															
P.Personalization	х			х								х							
P.Personal_Data		х	х																
A.MRTD_Manufact										х									
A.MRTD_Delivery											х								
A.Pers_Agent												х							
A.Pers_Agent_AA ¹⁰												х							
A.Insp_Sys																х		х	х

⁵ Added in this ST with respect to [BAC-PP-055]

⁶ Added in this ST with respect to [BAC-PP-055]

⁷ Added in this ST with respect to [BAC-PP-055]

⁸ Added in this ST with respect to [BAC-PP-055]

⁹ Added in this ST with respect to [BAC-PP-055]

¹⁰ Added in this ST with respect to [BAC-PP-055]

Security Target Lite

IDeal Pass v2 - SAC/EAC JC ePassport 4.0.0 (BAC configuration)

	OT.AC_Pers ⁵	OT.Data_Int	OT. Data_Conf	OT.Identification	OT.Prot_Abuse-Func	OT.Prot_Inf_Leak	OT.Prot_Phys-Tamper	OT.Prot_Malfuntion	OT.Chip_Auth_Proof ⁶	OE.MRTD_Manufact	OE.MRTD_Delivery	OE. Personalization	OE.Pass_Auth_Sign	OE.BAC-Keys	OE.Auth_Key_MRTD ⁷	OE.Exam_MRTD ⁸	OE.Pass_Auth_Verif	OE.Prot_Logical_MRTD	OE.AA_MRTD
A.BAC-Keys														х					

Table 1: Security Objective Rationale

The OSP **P.Manufact** "Manufacturing of the MRTD's chip" requires a unique identification of the IC by means of the Initialization Data and the writing of the Pre-personalization Data as being fulfilled by **OT.Identification**.

The OSP **P.Personalization** "Personalization of the MRTD by issuing State or Organization only" addresses the (i) the enrolment of the logical MRTD by the Personalization Agent as described in the security objective for the TOE environment **OE.Personalization** "Personalization of logical MRTD", and (ii) the access control for the user data and TSF data as described by the security objective **OT.AC_Pers** "Access Control for Personalization of logical MRTD". Note the manufacturer equips the TOE with the Personalization Agent Key(s) according to **OT.Identification** "Identification and Authentication of the TOE". The security objective **OT.AC_Pers** limits the management of TSF data and management of TSF to the Personalization Agent.

The OSP P.Personal_Data "Personal data protection policy" requires the TOE

- (i) to support the protection of the confidentiality of the logical MRTD by means of the Basic Access Control and
- (ii) enforce the access control for reading as decided by the issuing State or Organization.

This policy is implemented by the security objectives **OT.Data_Int** "Integrity of personal data" describing the unconditional protection of the integrity of the stored data and during transmission. The security objective **OT.Data_Conf** "Confidentiality of personal data" describes the protection of the confidentiality.

The threat **T.Chip_ID** "Identification of MRTD's chip" addresses the trace of the MRTD movement by identifying remotely the MRTD's chip through the contactless communication interface. This threat is countered as described by the security objective **OT.Identification** by Basic Access Control using sufficiently strong derived keys as required by the security objective for the environment **OE.BAC-Keys**.

The threat **T.Skimming** "Skimming digital MRZ data or the digital portrait" and **T.Eavesdropping** "Eavesdropping to the communication between TOE and inspection system" address the reading of the logical MRTD trough the contactless interface or listening the communication between the MRTD's chip and a terminal. This threat is countered by the security objective **OT.Data_Conf** "Confidentiality of personal data" through Basic Access Control using sufficiently strong derived keys as required by the security objective for the environment **OE.BAC-Keys**.

The threat **T.Forgery** "Forgery of data on MRTD's chip" addresses the fraudulent alteration of the complete stored logical MRTD or any part of it. The security objective **OT.AC_Pers** "Access Control for Personalization of logical MRTD" requires the TOE to limit the write access for the logical MRTD to the trustworthy Personalization Agent (cf. OE.Personalization). The TOE will protect the integrity of the stored logical MRTD according the security objective **OT.Data_Int** "Integrity of personal data" and **OT.Prot_Phys-Tamper** "Protection against Physical Tampering". The examination of the presented MRTD passport book according to **OE.Exam_MRTD** "Examination of the MRTD passport book" shall ensure that passport book does not contain a sensitive contactless/contact chip which may present the complete unchanged logical MRTD. The TOE environment will detect partly forged logical MRTD data by means of digital signature which will be created according to **OE.Pass_Auth_Sign** "Authentication of logical MRTD by Signature" and verified by the inspection system according to **OE.Passive_Auth_Verif** "Verification by Passive Authentication".

The threat T.Abuse-Func "Abuse of Functionality" addresses attacks using the MRTD's chip as production material for the MRTD and misuse of the functions for personalization in the operational state after delivery to MRTD holder to disclose or to manipulate the logical MRTD. This threat is countered by **OT.Prot_Abuse-Func** "Protection against Abuse of Functionality". Additionally this objective is supported by the security objective for the TOE environment: **OE.Personalization** "Personalization of logical MRTD" ensuring that the TOE security functions for the initialization and the personalization are disabled and the security functions for the operational state after delivery to MRTD holder are enabled according to the intended use of the TOE.

The threats **T.Information_Leakage** "Information Leakage from MRTD's chip", **T.Phys-Tamper** "Physical Tampering" and **T.Malfunction** "Malfunction due to Environmental Stress" are typical for integrated circuits like smart cards under direct attack with high attack potential. The protection of the TOE against these threats is addressed by the directly related security objectives **OT.Prot_Inf_Leak** "Protection against Information Leakage", **OT.Prot_Phys-Tamper** "Protection against Physical Tampering" and **OT.Prot_Malfunction** "Protection against Malfunctions".

The threat **T.Counterfeit** "MRTD's chip" addresses the attack of unauthorized copy or reproduction of the genuine MRTD chip. This attack is thwarted by chip an identification and authenticity proof required by OT.Chip_Auth_Proof "Proof of MRTD's chip authentication" using an authentication key pair to be generated by the issuing state or organization. The Active Authentication Public Key has to be written into EF.DG15 as demanded by **OE.Auth_Key_MRTD** "MRTD Authentication Key". According to **OE.AA_MRTD** "Examination of the MRTD passport book" the Inspection system has to perform the Active Authentication Protocol to verify the authenticity of the MRTD's chip.

The assumption **A.MRTD_Manufact** "MRTD manufacturing on step 4 to 6" is covered by the security objective for the TOE environment **OE.MRTD_Manufact** "Protection of the MRTD Manufacturing" that requires to use security procedures during all manufacturing steps.

The assumption **A.MRTD_ Delivery** "MRTD delivery during step 4 to 6" is covered by the security objective for the TOE environment **OE.MRTD_ Delivery** "Protection of the MRTD delivery" that requires to use security procedures during delivery steps of the MRTD.

The assumptions **A.Pers_Agent** "Personalization of the MRTD's chip" and **A.Pers_Agent_AA** "Personalization of the MRTD's chip (Active Authentication)" are covered by the security objective for the TOE environment **OE.Personalization** "Personalization of logical MRTD" including the enrolment, the protection with digital signature and the storage of the MRTD holder personal data.

The examination of the MRTD passport book addressed by the assumption **A.Insp_Sys** "Inspection Systems for global interoperability" is covered by the security objectives for the TOE environment **OE.Exam_MRTD** "Examination of the MRTD passport book" which requires the inspection system to examine physically the MRTD, the Basic Inspection System to implement the Basic Access Control, and the General Inspection Systems and Extended Inspection Systems to implement and to perform the Active Authentication Protocol to verify the Authenticity of the presented MRTD's chip. The security objectives for the TOE environment **OE.Prot_Logical_MRTD** "Protection of data of the logical MRTD" require the Inspection System to protect the logical MRTD data during the transmission and the internal handling.

The assumption **A.BAC-Keys** "Cryptographic quality of Basic Access Control Keys" is directly covered by the security objective for the TOE environment **OE.BAC-Keys** "Cryptographic quality of Basic Access Control Keys" ensuring the sufficient key quality to be provided by the issuing State or Organization.

5 Extended Components Definition

This ST uses the extended components defined by the PP [BAC-PP, 5], which are components defined as extensions to CC part 2. Some of these components are defined in [IC-PP], other components are defined in the PP.

5.1 Definition of the Family FAU_SAS

To define the security functional requirements of the TOE an sensitive family (FAU_SAS) of the Class FAU (Security Audit) is defined here. This family describes the functional requirements for the storage of audit data. It has a more general approach than FAU_GEN, because it does not necessarily require the data to be generated by the TOE itself and because it does not give specific details of the content of the audit records.

The family "Audit data storage (FAU_SAS)" is specified as follows.

FAU_SAS Audit data storage

Family behaviour

This family defines functional requirements for the storage of audit data.

Component leveling

	FAU_SAS Au	dit data storage		1				
FAU_SAS.1 Requires the TOE to provide the possibility to store a					ore audit data.			
N	lanagement:	FAU_SAS.1						
		There are no management activities	forese	en.				
A	udit:	FAU_SAS.1						
		There are no actions defined to be auditable.						

FAU_SAS.1 Audit storage

Hierarchical to: No other components.

FAU_SAS.1.1 The TSF shall provide [assignment: *authorized users*] with the capability to store [assignment: *list of audit information*] in the audit records.

Dependencies: No dependencies.

5.2 Definition of the Family FCS_RND

To define the IT security functional requirements of the TOE a sensitive family (FCS_RND) of the Class FCS (cryptographic support) is defined here. This family describes the functional requirements for random number generation used for cryptographic purposes. The component FCS_RND is not limited to generation of cryptographic keys as the component FCS_CKM.1 is. The similar component FIA_SOS.2 is intended for non-cryptographic use.

The family "Generation of random numbers (FCS_RND)" is specified as follows.

FCS_RND Generation of random numbers

Family behaviour

This family defines quality requirements for the generation of random numbers which are intended to be used for cryptographic purposes.

Component leveling:

FCS_RND Generatio	n of random numbers
FCS_RND.1	Generation of random numbers requires that random numbers meet a defined quality metric.
Management:	FCS_RND.1
	There are no management activities foreseen.
Audit:	FCS_RND.1
	There are no actions defined to be auditable.
FCS_RND.1	Quality metric for random numbers
Hierarchical to:	No other components.

FCS_RND.1.1 The TSF shall provide a mechanism to generate random numbers that meet [assignment: *a defined quality metric*].

Dependencies: No dependencies.

5.3 Definition of the Family FIA_API

To describe the IT security functional requirements of the TOE a sensitive family (FIA_API) of the Class FIA (Identification and authentication) is defined here. This family describes the functional requirements for the proof of the claimed identity for the authentication verification by an external entity where the other families of the class FIA address the verification of the identity of an external entity.

FIA_API Authentication Proof of Identity

Family behavior

This family defines functions provided by the TOE to prove their identity and to be verified by an external entity in the TOE IT environment.

Component levelling:

FIA_API Authentication Proof of Identity	1	

FIA_API.1 Authentication Proof of Identity.

Management: FIA_API.1

The following actions could be considered for the management functions in FMT:

Management of authentication information used to prove the claimed identity.

Audit: There are no actions defined to be auditable .

FIA_API.1 Authentication Proof of Identity

Hierarchical to: No other components.

FIA_API.1.1 The TSF shall provide a [assignment: *authentication mechanism*] to prove the identity of the [assignment: *authorized user or rule*].

Dependencies: No dependencies.

5.4 Definition of the Family FMT_LIM

The family FMT_LIM describes the functional requirements for the Test Features of the TOE. The new functional requirements were defined in the class FMT because this class addresses the management of functions of the TSF. The examples of the technical mechanism used in the TOE show that no other class is appropriate to address the specific issues of preventing the abuse of functions by limiting the capabilities of the functions and by limiting their availability.

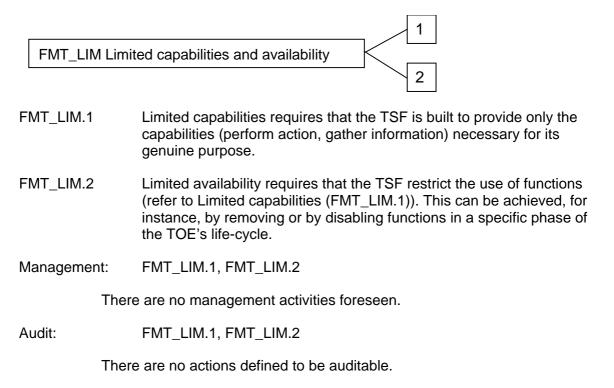
The family "Limited capabilities and availability (FMT_LIM)" is specified as follows.

FMT_LIM Limited capabilities and availability

Family behaviour

This family defines requirements that limit the capabilities and availability of functions in a combined manner. Note that FDP_ACF restricts the access to functions whereas the Limited capability of this family requires the functions themselves to be designed in a specific manner.

Component leveling:



To define the IT security functional requirements of the TOE a sensitive family (FMT_LIM) of the Class FMT (Security Management) is defined here. This family describes the functional requirements for the Test Features of the TOE. The new functional requirements were defined in the class FMT because this class addresses the management of functions of the TSF. The examples of the technical mechanism used in the TOE show that no other class is appropriate to

address the specific issues of preventing the abuse of functions by limiting the capabilities of the functions and by limiting their availability.

The TOE Functional Requirement "Limited capabilities (FMT_LIM.1)" is specified as follows.

FMT_LIM.1	Limited capabilities
Hierarchical to:	No other components.
FMT_LIM.1.1	The TSF shall be designed in a manner that limits their capabilities so that in conjunction with "Limited availability (FMT_LIM.2)" the following policy is enforced [assignment: <i>Limited capability and availability policy</i>].
Dependencies:	FMT_LIM.2 Limited availability.

The TOE Functional Requirement "Limited availability (FMT_LIM.2)" is specified as follows.

FMT_LIM.2	Limited availability
Hierarchical to:	No other components.
FMT_LIM.2.1	The TSF shall be designed in a manner that limits their availability so that in conjunction with "Limited capabilities (FMT_LIM.1)" the following policy is enforced [assignment: <i>Limited capability and availability policy</i>].
Dependencies:	FMT_LIM.1 Limited capabilities.

BAC PP Application note 16: The functional requirements FMT_LIM.1 and FMT_LIM.2 assume that there are two types of mechanisms (limited capabilities and limited availability) which together shall provide protection in order to enforce the policy. This also allows that (i) the TSF is provided without restrictions in the product in its user environment but its capabilities are so limited that the policy is enforced or conversely (ii) the TSF is designed with test and support functionality that is removed from, or disabled in, the product prior to the Operational Use Phase. The combination of both requirements shall enforce the policy.

5.5 Definition of the Family FPT_EMSEC

The sensitive family FPT_EMSEC (TOE Emanation) of the Class FPT (Protection of the TSF) is defined here to describe the IT security functional requirements of the TOE. The TOE shall prevent attacks against the SCD and other secret data where the attack is based on external observable physical phenomena of the TOE. Examples of such attacks are evaluation of TOE's electromagnetic radiation, simple power analysis (SPA), differential power analysis (DPA), timing attacks, etc. This family describes the functional requirements for the limitation of intelligible emanations which are not directly addressed by any other component of CC part 2 [CC-2].

Security Target Lite

IDeal Pass v2 - SAC/EAC JC ePassport 4.0.0 (BAC configuration)

The family "TOE Emanation (FPT_EMSEC)" is specified as follows.

Family behaviour

This family defines requirements to mitigate intelligible emanations.

Component leveling:

FPT_EMSEC TOE emanation	1	
		÷ .

FPT_EMSEC.1 TOE emanation has two constituents:

FPT_EMSEC.1.1 Limit of Emissions requires to not emit intelligible emissions enabling access to TSF data or user data.

FPT_EMSEC.1.2 Interface Emanation requires not emit interface emanation enabling access to TSF data or user data.

Management: FPT_EMSEC.1

There are no management activities foreseen.

Audit: FPT_EMSEC.1

There are no actions defined to be auditable.

FPT_EMSEC.1 TOE Emanation

Hierarchical to: No other components.

- FPT_EMSEC.1.1 The TOE shall not emit [assignment: *types of emissions*] in excess of [assignment: *specified limits*] enabling access to [assignment: *list of types of TSF data*] and [assignment: *list of types of user data*].
- FPT_EMSEC.1.2 The TSF shall ensure [assignment: *type of users*] are unable to use the following interface [assignment: *type of connection*] to gain access to [assignment: *list of types of TSF data*] and [assignment: *list of types of user data*].

Dependencies: No other components.

6 Security Requirements

The CC allows several operations to be performed on functional requirements; *refinement*, *selection*, *assignment*, and *iteration* are defined in paragraph 2.1.4 of [CC-2]. Each of these operations is used in this security target.

The **refinement** operation is used to add detail to a requirement, and thus further restricts a requirement. Refinement of security requirements that add or change words are in **bold** text. In cases where words from a CC requirement were deleted, a separate attachment indicates the words that were removed.

The **selection** operation is used to select one or more options provided by the CC in stating a requirement. Selections that have been made by the PP authors are denoted as <u>underlined</u> text and the original text of the component is given by a footnote. Selections filled in by the ST author appear as <u>slanted and underlined text</u>.

The **assignment** operation is used to assign a specific value to an unspecified parameter, such as the length of a password. Assignments that have been made by the PP authors are denoted by showing as <u>underlined text</u> and the original text of the component is given by a footnote. Assignments to be filled in by the ST author appear as <u>slanted and underlined text</u>.

The **iteration** operation is used when a component is repeated with varying operations. Iteration is denoted by showing a slash "/", and the iteration indicator after the component identifier.

The definition of the subjects "Manufacturer", "Personalization Agent", "Basic Inspection System" and "Terminal" used in the following chapter is given in section 3.1. Note, that all these subjects are acting for homonymous external entities. All used objects are defined in section 7. The operations "write", "read", "modify", and "disable read access" are used in accordance with the general linguistic usage. The operations "transmit", "receive" and "authenticate" are originally taken from [2].

Definition of security attributes:

Security attribute	Values	Meaning					
terminal authentication status	none (any Terminal)	default role (i.e. without authorisation after start- up)					
	Basic Inspection System	Terminal is authenticated as Basic Inspection System after successful Authentication in accordance with the definition in rule 2 of FIA_UAU.5.2.					
	Personalisation Agent	Terminal is authenticated as Personalisation Agent after successful Authentication in accordance with the definition in rule 1 of FIA_UAU.5.2.					

6.1 Security Functional Requirements for the TOE

This section on security functional requirements for the TOE is divided into sub-section following the main security functionality.

6.1.1 Class FAU Security Audit

The TOE shall meet the requirement "Audit storage (FAU_SAS.1)" as specified below For the extended components definition refer to [BAC-PP] chapter 4.

FAU_SAS.1 Audit storage

FAU_SAS.1.1 The TSF shall provide <u>the Manufacturer¹¹</u> with the capability to store <u>the IC Identification Data</u>¹² in the audit records.

Dependencies: No dependencies.

BAC PP Application note 17: The Manufacturer role is the default user identity assumed by the TOE in the Phase 2 Manufacturing. The IC manufacturer and the MRTD manufacturer in the Manufacturer role write the Initialization Data and/or Prepersonalization Data as TSF Data of the TOE. The audit records are write-only-once data of the MRTD's chip (see FMT_MTD.1/INI_DIS).

¹¹ [assignment: *authorized users*]

¹² [assignment: *list of audit information*]

6.1.2 Class Cryptographic Support (FCS)

The TOE shall meet the requirement "Cryptographic key generation (FCS_CKM.1)" as specified below (Common Criteria Part 2). The iterations are caused by different cryptographic key generation algorithms to be implemented and key to be generated by the TOE.

FCS_CKM.1 Cryptographic key generation – Key Derivation Function by the MRTD

Hierarchical to: No other components.

- FCS_CKM.1.1 The TSF shall generate cryptographic keys in accordance with a specified cryptographic key generation algorithm <u>Document Basic</u> <u>Access Key Derivation Algorithm</u>¹³ and specified cryptographic key sizes <u>112 bit</u>¹⁴ that meet the following: [ICAO-9303], Volume 2, <u>Section IV, Appendix 5</u>¹⁵.
- Dependencies: [FCS_CKM.2 Cryptographic key distribution or FCS_COP.1 Cryptographic operation] FCS_CKM.4 Cryptographic key destruction

BAC PP Application note 18: The TOE is equipped with the Document Basic Access Key generated and downloaded by the Personalization Agent. The Basic Access Control Authentication Protocol described in [ICAO-9303], normative appendix 5, A5.2, produces agreed parameters to generate the Triple-DES key and the Retail-MAC message authentication keys for secure messaging by the algorithm in [ICAO-9303], Normative appendix A5.1. The algorithm uses the random number RND.ICC generated by the TOE.

¹³ [assignment: cryptographic key generation algorithm]

¹⁴ [assignment: cryptographic key sizes]

¹⁵ [assignment: list of standards]

TSF as required by FCS_RND.1.

FCS_CKM.4 Cryptographic key destruction - MRTD

Hierarchical to: No other components.

- FCS_CKM.4.1 The TSF shall destroy cryptographic keys in accordance with a specified cryptographic key destruction method <u>physically overwriting</u> <u>the keys¹⁶</u> that meets the following: <u>none¹⁷</u>.
- Dependencies: [FDP_ITC.1 Import of user data without security attributes, or FDP_ITC.2 Import of user data with security attributes, or FCS_CKM.1 Cryptographic key generation]

BAC PP Application note 19: The TOE shall destroy the Triple-DES encryption key and the Retail MAC message authentication keys for secure messaging.

6.1.2.1 Cryptographic operation (FCS_COP.1)

The TOE shall meet the requirement "Cryptographic operation (FCS_COP.1)" as specified below (Common Criteria Part 2). The iterations are caused by different cryptographic algorithms to be implemented by the TOE.

FCS_COP.1/SHA Cryptographic operation – Hash for Key Derivation

Hierarchical to: No other components.

FCS_COP.1.1/ The TSF shall perform <u>hashing</u>¹⁸ in accordance with a specified cryptographic algorithm <u>SHA-1</u>, <u>SHA-224 or SHA-256¹⁹</u> and cryptographic key sizes <u>none</u>²⁰ that meet the following: <u>FIPS</u> 180-4 [NIST-180-4]²¹.

¹⁶ [assignment: cryptographic key destruction method]

¹⁷ [assignment: list of standards]

¹⁸ [assignment: list of cryptographic operations]

¹⁹ [assignment: cryptographic algorithm]

²⁰ [assignment: cryptographic key sizes]

²¹ [assignment: *list of standards*]

Dependencies: [FDP_ITC.1 Import of user data without security attributes, or FDP_ITC.2 Import of user data with security attributes, or FCS_CKM.1 Cryptographic key generation] FCS_CKM.4 Cryptographic key destruction

BAC PP Application note 20: This SFR requires the TOE to implement the hash function SHA-1 for the cryptographic primitive of the Basic Access Control Authentication Mechanism (see also FIA_UAU.4) according to [ICAO-9303].

FCS_COP.1/ENC Cryptographic operation – Encryption / Decryption Triple DES

Hierarchical to: No other components.

- FCS_COP.1.1/The TSF shall perform secure messaging (BAC) encryption and
decryption22 in accordance with a specified cryptographic algorithm
Triple-DES in CBC mode23 and cryptographic key sizes 112 bit24 that
meet the following: FIPS 46-3 [FIPS46] and [ICAO-9303], Volume 2,
Appendix 5, A5.325.
- Dependencies: [FDP_ITC.1 Import of user data without security attributes, or FDP_ITC.2 Import of user data with security attributes, or FCS_CKM.1 Cryptographic key generation] FCS_CKM.4 Cryptographic key destruction

BAC PP Application note 21: This SFR requires the TOE to implement the cryptographic primitive for secure messaging with encryption of the transmitted data. The keys are agreed between the TOE and the terminal as part of the Basic Access Control Authentication Mechanism according to the FCS_CKM.1 and FIA_UAU.4.

- ²⁴ [assignment: *cryptographic key sizes*]
- ²⁵ [assignment: *list of standards*]

²² [assignment: *list of cryptographic operations*]

²³ [assignment: *cryptographic algorithm*]

FCS_COP.1/AUTH Cryptographic operation – Authentication

Hierarchical to: No other components.

- Dependencies: [FDP_ITC.1 Import of user data without security attributes, or FDP_ITC.2 Import of user data with security attributes, or FCS_CKM.1 Cryptographic key generation] FCS_CKM.4 Cryptographic key destruction
- FCS_COP.1.1/The TSF shall perform symmetric authentication encryption
and decryption in accordance with a specified cryptographic
algorithm Triple-DES and AES 26 and cryptographic key sizes

 respectively 112 bit for Tripple-DES and 128,192 and 256 bit forAES 27 that meet the following: FIPS 46-3 [FIPS] for Triple-DES andINIST-197] 28.

BAC PP Application note 22: This SFR requires the TOE to implement the cryptographic primitive for authentication attempt of a terminal as Personalization Agent by means of the symmetric authentication mechanism (cf. FIA_UAU.4).

FCS_COP.1/MAC Cryptographic operation – Retail MAC

Hierarchical to: No other components.

FCS_COP.1.1/ The TSF shall perform <u>secure messaging – message authentication</u> MAC <u>code²⁹ in accordance with a specified cryptographic algorithm Retail</u> <u>MAC³⁰ and cryptographic key sizes respectively 112 bit³¹ that meet the</u> following: <u>ISO 9797 (MAC algorithm 3, block cipher DES, Sequence</u> <u>Message Counter, padding mode 2)³²</u>.

²⁹ [assignment: *list of cryptographic operations*]

³¹ [assignment: *cryptographic key sizes*]

²⁶ [selection: Triple-DES, AES]

²⁷ [selection: 112, 128, 168, 192, 256]

²⁸ [selection: FIPS 46-3 [...], FIPS 197 [...]

³⁰ [assignment: *cryptographic algorithm*]

³² [assignment: *list of standards*]

Dependencies: [FDP_ITC.1 Import of user data without security attributes, or FDP_ITC.2 Import of user data with security attributes, or FCS_CKM.1 Cryptographic key generation] FCS_CKM.4 Cryptographic key destruction

BAC PP Application note 23: This SFR requires the TOE to implement the cryptographic primitive for secure messaging with encryption and message authentication code over the transmitted data. The key is agreed between the TSF by the Basic Access Control Authentication Mechanism according to the FCS_CKM.1 and FIA_UAU.4.

FCS_COP.1/SIG_GEN Cryptographic operation – Signature generation by travel document

Hierarchical to: No other components.

- FCS_COP.1.1/The TSF shall perform digital signature generation33 in accordance
with a specified cryptographic algorithm ECDSA and RSA34 with
cryptographic key sizes 192, 224, 256 and 320 bits for ECDSA and
1536, 1792 and 2048 bits for RSA1536, 1792 and 2048 bits for RSAThe the following:1536, 1792 and 2048 bits for RSAIso 15946-21536, 1792 and 2048 bits for RSAIso 15946-21531, 1792 and 2048 bits for RSAIso 15946-21531, 1532, 1534Iso 15946-21531, 1534Iso 15946-21531, 1534Iso 15946-21531, 1534Iso 15946-21531, 1534Iso 15946-21532, 1534Iso 15946-21534, 1534</td
- Dependencies: [FDP_ITC.1 Import of user data without security attributes, or FDP_ITC.2 Import of user data with security attributes, or FCS_CKM.1 Cryptographic key generation] FCS_CKM.4 Cryptographic key destruction FMT_MSA.2 Secure security attributes

Guidance: This SFR has been added to this ST in order to support the signing of challenges generated by the Inspection System as part of the optional Active Authentication protocol specified in [ICAO-9303].

³³ [assignment: *list of cryptographic operations*]

³⁴ [assignment: *cryptographic algorithm*]

³⁵ [assignment: *cryptographic key sizes*]

³⁶ [assignment: *list of standards*]

6.1.2.2 Random Number Generation (FCS_RND.1)

The TOE shall meet the requirement "Quality metric for random numbers (FCS_RND.1)" as specified below (Common Criteria Part 2 extended).

FCS_RND.1 Quality metric for random numbers

Hierarchical to: No other components.

FCS_RND.1.1 The TSF shall provide a mechanism to generate random numbers that meet <u>Class DRG.3 of [KS2011]³⁷</u>

Dependencies: No dependencies.

BAC PP Application note 24: This SFR requires the TOE to generate random numbers used for the authentication protocols as required by FIA_UAU.4.

ST Application note 2: The class DRG.3 defines requirements for deterministic RNGs. It shall not be possible to distinguish the generated random numbers from output sequences from an ideal RNG by statistical tests, and the generated random numbers sequence shall have at least some minimum amount of Min-entropy (contained in the seed), and enhanced backward secrecy is ensured. The class DRG.3 includes the requirements of class DRG.2.

While (DRG.2.2) and (DRG.2.3) require forward and backward secrecy (i.e., unknown output value cannot be determined from known output values), the security capabilities (DRG.3.2) and (DRG.3.3) additionally require enhanced backward secrecy. This means that previous output values cannot even be determined with knowledge of the current internal state and current and future output values. Enhanced backward secrecy might be relevant, for instance, for software implementations of a DRNG when the internal state has been compromised while all random numbers generated in the past shall remain secret (e.g., cryptographic keys).

The requirements to a deterministic random generator of class DRG.3 are (see [KS2011], ch. 4.8):

³⁷ [assignment: *a defined quality metric*]

(DRG.3.1)If initialized with a random seed [selection: using a PTRNG of class PTG.2 as random source, using a PTRNG of class PTG.3 as random source, using an NPTRNG of class NTG.1 [assignment: other requirements for seeding]], the internal state of the RNG shall [selection: have [assignment: amount of entropy], have [assignment: work factor], require [assignment: guess work].

(DRG.3.2) The RNG provides forward secrecy.

(DRG.3.3) The RNG provides backward secrecy even if the current internal state is known.

(DRG.3.4) The RNG, initialized with a random seed [assignment: requirements for seeding], generates output for which [assignment: number of strings] strings of bit length 128 are mutually different with probability [assignment: probability].

(DRG.3.5) Statistical test suites cannot practically distinguish the random numbers from output sequences of an ideal RNG. The random numbers must pass test procedure A [assignment: additional test suites].

The platform provides a deterministic random number generator which provides random numbers which meet class DRG.3 of [KS2011]. It is initialised with a random seed using the certified TRNG of the underlying Hardware platform to Seed. The internal state of the RNG has at least 100 bit MIN entropy. The RNG provides forward secrecy. Enhanced backward secrecy is ensured. The random numbers have passed test procedure A.

The predefined class DRG.3 of [KS2011] complies with class K4 of the former definitions of [AIS20V1] (see [KS2011, 4.1 / 4.8]).

6.1.3 Class FIA Identification and Authentication

BAC PP Application note 25: The following table provides an overview on the authentication mechanisms used.

Name	SFR for the TOE	Algorithms and key sizes according to [ICAO-9303], Appendix 5
Basic Access Control Authentication Mechanism		Triple-DES, 112 bit keys (cf. FCS_COP.1/ENC) and Retail-MAC, 112 bit keys (cf. FCS_COP.1/MAC)

Security Target Lite

IDeal Pass v2 - SAC/EAC JC ePassport 4.0.0 (BAC configuration)

Name	SFR for the TOE	Algorithms and key sizes according to [ICAO-9303], Appendix 5
Active Authentication	FIA_API.1/AA	RSA and ECDSA, (cf. FCS_COP.1/SIG_GEN) RSA: 1536, 1792 and 2048 bits ECDSA: 192, 224, 256 and 320 bits
Symmetric Authentication Mechanism for Personalization Agents	FIA_UAU.4	Triple-DES with 112 bit keys or AES with 128, 192 and 256 bit keys (cf. FCS_COP.1/AUTH)

Table 2: Overview on authentication SFR

6.1.3.1 Timing of identification (FIA_UID.1)

The TOE shall meet the requirement "Timing of identification (FIA_UID.1)" as specified below (Common Criteria Part 2).

FIA_UID.1 Timing of identification

Hierarchical to: No other components.

FIA_UID.1.1	 The TSF shall allow to read the Initialization Data in Phase 2 "Manufacturing", to read the random identifier in Phase 3 "Personalization of the MRTD", to read the random identifier in Phase 4 "Operational Use" ³⁸
FIA_UID.1.2	on behalf of the user to be performed before the user is identified.
	The TSF shall require each user to be successfully identified before allowing any other TSF-mediated actions on behalf of that user.

Dependencies: No dependencies.

³⁸ [assignment: *list of TSF-mediated actions*]

BAC PP Application note 26: The IC manufacturer and the MRTD manufacturer write the Initialization Data and/or Pre-personalization Data in the audit records of the IC during the Phase 2 "Manufacturing". The audit records can be written only in the Phase 2 Manufacturing of the TOE. At this time the Manufacturer is the only user role available for the TOE. The MRTD manufacturer may create the user role Personalization Agent for transition from Phase 2 to Phase 3 "Personalization of the MRTD". The users in role Personalization Agent identify themselves by means of selecting the authentication key. After personalization in the Phase 3 (i.e. writing the digital MRZ and the Document Basic Access Keys) the user role Basic Inspection System is created by writing the Document up or reset of the TOE i.e. the TOE will use the Document Basic Access Key to authenticate the user as Basic Inspection System.

BAC PP Application note 27: In the "Operational Use" phase the MRTD must not allow anybody to read the ICCSN, the MRTD identifier or any other unique identification before the user is authenticated as Basic Inspection System (cf. T.Chip_ID). Note that the terminal and the MRTD's chip use a (randomly chosen) identifier for the communication channel to allow the terminal to communicate with more then one RFID. In the TOE of this ST this identifier is randomly selected and will not violate the OT.Identification.

6.1.3.2 Timing of authentication (FIA_UAU.1)

The TOE shall meet the requirement "Timing of authentication (FIA_UAU.1)" as specified below (Common Criteria Part 2).

FIA_UAU.1 Timing of authentication

Hierarchical to: No other components.

FIA_UAU.1.1	The TSF shall allow
	1. to read the Initialization Data in Phase 2 "Manufacturing",
	 to read the random identifier in Phase 3 "Personalization of the MRTD",
	3. to read the random identifier in Phase 4 "Operational Use" ³⁹
	on behalf of the user to be performed before the user is authenticated.
FIA_UAU.1.2	The TSF shall require each user to be successfully authenticated before allowing any other TSF-mediated actions on behalf of that user.

Dependencies: FIA_UID.1 Timing of identification.

BAC PP Application note 28: The Basic Inspection System and the Personalization Agent authenticate themselves.

³⁹ [assignment: *list of TSF-mediated actions*]

6.1.3.3 Single-use authentication mechanisms (FIA_UAU.4)

The TOE shall meet the requirements of "Single-use authentication mechanisms (FIA_UAU.4)" as specified below (Common Criteria Part 2).

FIA_UAU.4 Single-use authentication mechanisms - Single-use authentication of the Terminal by the TOE

Hierarchical to: No other components.

- FIA_UAU.4.1 The TSF shall prevent reuse of authentication data related to
 - 1. Basic Access Control Authentication Mechanism,
 - 2. <u>Authentication Mechanism based on *Triple-DES*⁴⁰.</u>

Dependencies: No dependencies.

BAC PP Application note 29: The authentication mechanisms may use either a challenge freshly and randomly generated by the TOE to prevent reuse of a response generated by a terminal in a successful authentication attempt. However, the authentication of Personalisation Agent may rely on other mechanisms ensuring protection against replay attacks, such as the use of an internal counter as a diversifier.

BAC PP Application note 30: The Basic Access Control Mechanism is a mutual device authentication mechanism defined in [ICAO-9303]. In the first step the terminal authenticates itself to the MRTD's chip and the MRTD's chip authenticates to the terminal in the second step. In this second step the MRTD's chip provides the terminal with a challenge-response-pair which allows a unique identification of the MRTD's chip with some probability depending on the entropy of the Document Basic Access Keys. Therefore the TOE shall stop further communications if the terminal is not successfully authenticated in the first step of the protocol to fulfill the security objective OT.Identification and to prevent T.Chip_ID.

⁴⁰ [assignment: *identified authentication mechanism*(s)]

2014-01-22

Multiple authentication mechanisms (FIA_UAU.5)

The TOE shall meet the requirement "Multiple authentication mechanisms (FIA_UAU.5)" as specified below (Common Criteria Part 2).

FIA_UAU.5 Multiple authentication mechanisms

FIA_UAU.5.1	 The TSF shall provide <u>Basic Access Control Authentication Mechanism</u> <u>Symmetric Authentication Mechanism based on <i>Triple-DES</i> <u>and AES</u>⁴¹</u> to support user authentication.
FIA_UAU.5.2	The TSF shall authenticate any user's claimed identity according to the <u>following rules:</u> 1. <u>The TOE accepts the authentication attempt as</u>
	 Personalization Agent by one of the following mechanisms (a) <u>The Basic Access Control Authentication Mechanism</u> with the Personalization Agent Keys, (b) <u>The Symmetric Authentication Mechanism with the</u> Personalization Agent Key.
	2. <u>The TOE accepts the authentication attempt as Basic</u> <u>Inspection System only by means of the Basic Access</u> <u>Control Authentication Mechanism with the Document Basic</u> <u>Access Keys.</u>

Dependencies: No dependencies.

BAC PP Application note 31: In case the 'Common Criteria Protection Profile Machine Readable Travel Document with "ICAO Application", Extended Access Control' [EAC-PP] should also be fulfilled the Personalization Agent should not be authenticated by using the BAC or the symmetric authentication mechanism as they base on the two-key Triple-DES. The Personalization Agent could be authenticated by using the symmetric AES-based authentication mechanism or other (e.g. the Terminal Authentication Protocol using the Personalization Key, cf. [EAC-PP] FIA_UAU.5.2).

BAC PP Application note 32: The Basic Access Control Mechanism includes the secure messaging for all commands exchanged after successful authentication of the inspection system. The Personalization Agent may use Symmetric Authentication Mechanism without secure messaging mechanism as well if the personalization environment prevents eavesdropping to the communication between TOE and personalization terminal. The Basic Inspection System may use the Basic Access Control Authentication Mechanism with the Document Basic Access Keys.

⁴¹ [assignment: *list of multiple authentication mechanisms*]

6.1.3.4 Re-authenticating (FIA_UAU.6)

The TOE shall meet the requirement "Re-authenticating (FIA_UAU.6)" as specified below (Common Criteria Part 2).

FIA_UAU.6 Re-authenticating – Re-authenticating of Terminal by the TOE

Hierarchical to: No other components.

FIA_UAU.6.1 The TSF shall re-authenticate the user under the conditions each command sent to the TOE during a BAC mechanism based communication after successful authentication of the terminal with Basic Access Control Authentication <u>Mechanism</u>⁴².

Dependencies: No dependencies.

BAC PP Application note 33: The Basic Access Control Mechanism specified in [ICAO-9303] includes the secure messaging for all commands exchanged after successful authentication of the Inspection System. The TOE checks by secure messaging in MAC_ENC mode each command based on Retail-MAC whether it was sent by the successfully authenticated terminal (see FCS_COP.1/MAC for further details). The TOE does not execute any command with incorrect message authentication code. Therefore the TOE re-authenticates the user for each received command and accepts only those commands received from the previously authenticated BAC user.

BAC PP Application note 34: Note that in case the TOE should also fulfill [EAC-PP] the BAC communication might be followed by a Chip Authentication mechanism establishing a new secure messaging that is distinct from the BAC based communication. In this case the condition in FIA_UAU.6 above should not contradict to the option that commands are sent to the TOE that are no longer meeting the BAC communication but are protected by a more secure communication channel established after a more advanced authentication process.

⁴² [assignment: *list of conditions under which re-authentication is required*]

6.1.3.5 Authentication Failure Handling (FIA_AFL.1)

The TOE shall meet the requirement "Authentication Failure Handling (FIA_AFL.1)" as specified below.

FIA_AFL.1 Authentication Failure Handling

Hierarchical to: No other components.

FIA_AFL.1.1	The TSF shall detect when an administrator configurable
	positive integer within one to 3276743 consecutive
	unsuccessful authentication attempts occur related to <u>BAC</u>
	<u>authentication⁴⁴.</u>
FIA_AFL.1.2	When the defined number of unsuccessful authentication
	attempts has been met or surpassed, the TSF shall wait an
	administrator configurable time before the next
	authentication attempt can be performed ⁴⁵ .

Dependencies: FIA_UAU.1 Timing of authentication

Application note 35:

In this ST the assigned values for FIA_AFL.1.1 and FIA_AFL.1.2 ensure especially the strength of authentication function as terminal part of the Basic Access Control Authentication Protocol to resist enhanced basic attack potential.

In FIA_AFL.1.1 the TSF shall detect when an administrator configurable positive integer within range of acceptable values 1 to 32767 consecutive unsuccessful authentication attempts occur related to BAC authentication protocol.

FIA_AFL.1.2 specifies when the defined number of unsuccessful authentication attempts has been met or surpassed, that the TSF shall wait for an administrator configurable time between the receiving the terminal challenge eIFD and sending the TSF response eICC during the BAC authentication attempts.

The terminal challenge eIFD and the TSF response eICC are described in [EAC-PP], Appendix C. The refinement by inclusion of the word "consecutive" allows the TSF to return to normal operation of the BAC authentication protocol (without time out) after successful

⁴³ [selection: [assignment: positive integer number], an administrator configurable positive integer within [assignment: range of acceptable values]

⁴⁴ [assignment: *list of authentication events*]

⁴⁵ [assignment: *list of actions*]

run of the BAC authentication protocol. The unsuccessful authentication attempt shall be stored non-volatile in the TOE thus the "consecutive unsuccessful authentication attempts" are count independent on power-on sessions but reset to zero after successful authentication only.

FIA_API.1/AA Authentication Proof of Identity - MRTD

The TOE shall meet the requirement "Authentication Proof of Identity (FIA_API.1)" as specified below (Common Criteria Part 2 extended).

Hierarchical to: No other components.

FIA_API.1/AA The TSF shall provide an <u>Active Authentication Protocol</u> according to [ICAO-9303]⁴⁶ to prove the identity of the <u>TOE</u>⁴⁷.

Dependencies: No dependencies.

6.1.4 Class FDP User Data Protection

6.1.4.1 Subset access control (FDP_ACC.1)

The TOE shall meet the requirement "Subset access control (FDP_ACC.1)" as specified below (Common Criteria Part 2).

FDP_ACC.1 Subset access control - Basic Access Control

Hierarchical to: No other components.

FDP_ACC.1.1 The TSF shall enforce the <u>Basic Access Control SFP</u>⁴⁸ on terminals gaining write, read and modification access to the data in the EF.COM, EF.SOD, EF.DG1 to EF.DG16 of the logical MRTD⁴⁹.

Dependencies: FDP_ACF.1 Security attribute based access control

⁴⁶ [assignment: *authentication mechanism*]

⁴⁷ [assignment: *authorized user or rule*]

⁴⁸ [assignment: *access control SFP*]

⁴⁹ [assignment: list of subjects, objects, and operations among subjects and objects covered by the SFP]

6.1.4.2 Security attribute based access control (FDP_ACF.1)

The TOE shall meet the requirement "Security attribute based access control (FDP_ACF.1)" as specified below (Common Criteria Part 2).

FDP_ACF.1 Security attribute based access control- Basic Access Control⁵⁰

Hierarchical to: No other components.

FDP_ACF.1.1 The TSF shall enforce the <u>Access Control SFP⁵¹</u> to objects based on the following:

- 1. <u>Subjects:</u>
 - a. Personalization Agent
 - b. Basic Inspection System
 - c. <u>Terminal</u>
- 2. Objects:
 - a. data EF.DG1 to EF.DG16 of the logical MRTD
 - b. data in EF.COM
 - c. <u>data in EF.SOD</u>
- 3. Security attributes
 - a. <u>authentication status of terminals</u>⁵².

FDP_ACF.1.2 The TSF shall enforce the following rules to determine if an operation among controlled subjects and controlled objects is allowed:

- 1. <u>the successfully authenticated Personalization Agent is</u> <u>allowed to write and to read the data of the EF.COM,</u> <u>EF.SOD, EF.DG1 to EF.DG16 of the logical MRTD,</u>
- 2. <u>the successfully authenticated Basic Inspection System is</u> <u>allowed to read data in EF.COM, EF.SOD, EF.DG1,</u> <u>EF.DG2 and EF.DG5 to EF.DG16 of the logical MRTD</u> <u>and perform Active Authentication,</u>
- FDP_ACF.1.3 The TSF shall explicitly authorize access of subjects to objects based on the following additional rules: <u>none</u>⁵³.

⁵⁰ The bold text below has been added to allow the use of active authentication.

⁵¹ [assignment: *access control SFP*]

⁵² [assignment: list of subjects and objects controlled under the indicated SFP, and. for each, the SFP-relevant security attributes, or named groups of SFP-relevant security attributes]

⁵³ [assignment: *rules, based on security attributes, that explicitly authorize access of subjects to objects*]

FDP_ACF.1.4

The TSF shall explicitly deny access of subjects to objects based on the rule:

- 1. <u>Any terminal is not allowed to modify any of the EF.DG1</u> to EF.DG16 of the logical MRTD,
- 2. <u>An Any terminal is not allowed to read any of the EF.DG1</u> to EF.DG16 of the logical MRTD.
- 3. <u>The Basic Inspection System is not allowed to read the</u> <u>data in EF.DG3 and EF.DG4</u>
- Dependencies: FDP_ACC.1 Subset access control FMT_MSA.3 Static attribute initialization

BAC PP Application note 36: The inspection system needs special authentication and authorization for read access to DG3 and DG4 not defined in this protection profile (cf. [EAC-PP] for details).

6.1.4.3 Inter-TSF-Transfer

BAC PP Application note 37: FDP_UCT.1 and FDP_UIT.1 require the protection of the User Data transmitted from the TOE to the terminal by secure messaging with encryption and message authentication codes after successful authentication of the terminal. The authentication mechanisms as part of Basic Access Control Mechanism include the key agreement for the encryption and the message authentication key to be used for secure messaging.

The TOE shall meet the requirement "Basic data exchange confidentiality (FDP_UCT.1)" as specified below (Common Criteria Part 2).

FDP_UCT.1 Basic data exchange confidentiality - MRTD

Hierarchical to: No other components.

FDP_UCT.1.1 The TSF shall enforce the <u>Access Control SFP</u>⁵⁴ to be able to <u>transmit and receive</u>⁵⁵ user data in a manner protected from unauthorized disclosure.

⁵⁴ [assignment: access control SFP(s) and/or information flow control SFP(s)]

⁵⁵ [selection: transmit, receive]

Dependencies: [FTP_ITC.1 Inter-TSF trusted channel, or FTP_TRP.1 Trusted path] [FDP_ACC.1 Subset access control, or FDP_IFC.1 Subset information flow control]

The TOE shall meet the requirement "Data exchange integrity (FDP_UIT.1)" as specified below (Common Criteria Part 2).

FDP_UIT.1/ Data exchange integrity - MRTD

Hierarchical to: No other components.

FDP_UIT.1.1	The TSF shall enforce the <u>Access Control SFP⁵⁶ to be able to</u> <u>transmit and receive⁵⁷ user data in a manner protected from</u> <u>modification, deletion, insertion and replay⁵⁸ errors.</u>
FDP_UIT.1.2	The TSF shall be able to determine on receipt of user data, whether modification, deletion, insertion and replay ⁵⁹ has occurred.
Dependencies:	[FDP_ACC.1 Subset access control, or FDP_IFC.1 Subset information flow control] [FTP_ITC.1 Inter-TSF trusted channel, or FTP_TRP.1 Trusted path]

6.1.5 Class FMT Security Management

BAC PP Application note 38: The SFR FMT_SMF.1 and FMT_SMR.1 provide basic requirements to the management of the TSF data.

The TOE shall meet the requirement "Specification of Management Functions (FMT_SMF.1)" as specified below (Common Criteria Part 2).

FMT_SMF.1 Specification of Management Functions

⁵⁶ [assignment: access control SFP(s) and/or information flow control SFP(s)]

⁵⁷ [selection: *transmit, receive*]

⁵⁸ [selection: *modification, deletion, insertion, replay*]

⁵⁹ [selection: *modification*, *deletion*, *insertion*, *replay*]

Hierarchical to: No other components.

FMT_SMF.1.1 The TSF shall be capable of performing the following management functions:

- 1. Initialization,
- 2. <u>Pre-personalization</u>
- 3. <u>Personalization⁶⁰</u>.

Dependencies: No Dependencies

The TOE shall meet the requirement "Security roles (FMT_SMR.1)" as specified below (Common Criteria Part 2).

FMT_SMR.1 Security roles

Hierarchical to: No other components.

FMT_SMR.1.1	The TSF shall maintain the roles	
	1. <u>Manufacturer.</u>	
	2. Personalization Agent,	
	3. <u>Basic Inspection System⁶¹</u> .	
FMT_SMR.1.2	The TSF shall be able to associate users with roles.	

Dependencies: FIA_UID.1 Timing of identification.

BAC PP Application note 39: The SFR FMT_LIM.1 and FMT_LIM.2 address the management of the TSF and TSF data to prevent misuse of test features of the TOE over the life cycle phases.

The TOE shall meet the requirement "Limited capabilities (FMT_LIM.1)" as specified below. For the extended components definition is referred to [BAC-PP] chapter 4.

⁶⁰ [assignment: list of security management functions to be provided by the TSF]

⁶¹ [assignment: *the authorized identified roles*]

FMT_LIM.1 Limited capabilities

Hierarchical to: No other components.

 FMT_LIM.1.1
 The TSF shall be designed in a manner that limits their availability so that in conjunction with "Limited capabilities (FMT_LIM.1)" the following policy is enforced:

 Deploying Test Features after TOE Delivery does not allow

- 1. User Data to be manipulated,
- 2. TSF data to be disclosed or manipulated,
- 3. software to be reconstructed and
- 4. <u>substantial information about construction of TSF to be</u> <u>gathered which may enable other attacks⁶².</u>

Dependencies: FMT_LIM.2 Limited availability.

The TOE shall meet the requirement "Limited availability (FMT_LIM.2)" as specified below. For the extended components definition refer to [BAC-PP] chapter 4.

FMT_LIM.2 Limited availability

Hierarchical to: No other components.

 FMT_LIM.2.1
 The TSF shall be designed in a manner that limits their availability so that in conjunction with "Limited availability (FMT_LIM.2)" the following policy is enforced:

 Deploying Test Features after TOE Delivery does not allow

- 1. User Data to be manipulated,
- 2. TSF data to be disclosed or manipulated,
- 3. software to be reconstructed and
- 4. <u>substantial information about construction of TSF to be</u> <u>gathered which may enable other attacks⁶³</u>.

Dependencies: FMT_LIM.2 Limited capabilities.

BAC PP Application note 40: The formulation of "Deploying Test Features ..." in FMT_LIM.2.1 might be a little bit misleading since the addressed features are no longer available (e.g. by disabling or removing the respective functionality). Nevertheless the combination of FMT_LIM.1 and FMT_LIM.2 is introduced provide an optional approach to

⁶² [assignment: Limited capability and availability policy]

⁶³ [assignment: Limited capability and availability policy]

enforce the same policy. Note that the term "software" in item 3 of FMT_LIM.1.1 and FMT_LIM.2.1 refers to both IC Dedicated and IC Embedded Software.

BAC PP Application note 41: The following SFR are iterations of the component Management of TSF data (FMT_MTD.1). The TSF data include but are not limited to those identified below.

The TOE shall meet the requirement "Management of TSF data (FMT_MTD.1)" as specified below (Common Criteria Part 2). The iterations address different management functions and different TSF data.

FMT_MTD.1/INI_ENA Management of TSF data – Writing of Initialization Data and Pre-personalization Data

Hierarchical to: No other components.

FMT_MTD.1/INI_ENA	The TSF shall restrict the ability to <u>write⁶⁴ the Initialization</u>
	Data and Pre-personalization Data ⁶⁵ to the Manufacturer ⁶⁶ .

Dependencies: FMT_SMF.1 Specification of management functions FMT_SMR.1 Security roles

BAC PP Application note 42: The pre-personalization Data includes but is not limited to the authentication reference data for the Personalization Agent which is the symmetric cryptographic Personalization Agent Key.

FMT_MTD.1/INI_DIS Management of TSF data – Disabling of Read Access to Initialization Data and Pre-personalization Data

Hierarchical to: No other components.

FMT_MTD.1.1/INI_DIS The TSF shall restrict the ability to <u>disable read access for</u> <u>users to⁶⁷</u> the <u>Initialization Data⁶⁸ to the Personalization</u> <u>Agent⁶⁹</u>.

⁶⁴ [selection: *change_default, query, modify, delete, clear,* [assignment: *other operations*]]

⁶⁵ [assignment: *list of TSF data*]

⁶⁶ [assignment: *the authorized identified roles*]

⁶⁷ [selection: *change_default, query, modify, delete, clear,* [assignment: *other operations*]]

⁶⁸ [assignment: *list of TSF data*]

Dependencies: FMT_SMF.1 Specification of management functions FMT_SMR.1 Security roles

BAC PP Application note 43: According to P.Manufact the IC Manufacturer and the MRTD Manufacturer are the default users assumed by the TOE in the role Manufacturer during the Phase 2 "Manufacturing" but the TOE is not requested to distinguish between these users within the role Manufacturer. The TOE may restrict the ability to write the Initialization Data and the Pre-personalization Data by (i) allowing to write these data only once and (ii) blocking the role Manufacturer at the end of the Phase 2. The IC Manufacturer may write the Initialization Data which includes but are not limited to the IC Identifier as required by FAU_SAS.1. The Initialization Data provides a unique identification of the IC which is used to trace the IC in the Phase 2 and 3 "personalization" but is not needed and may be misused in the Phase 4 "Operational Use". Therefore the external read access shall be blocked. The MRTD Manufacturer will write the Pre-personalization Data.

FMT_MTD.1/g Management of TSF data – Key Write⁷⁰

Hierarchical to: No other components.

FMT_MTD.1.1/KEY_WRITE	The TSF shall restrict the ability to <u>write⁷¹ the Document</u>
	Basic Access Keys and the Active Authentication
	Keys ⁷² to the Personalization Agent ⁷³ .

Dependencies: FMT_SMF.1 Specification of management functions FMT_SMR.1 Security roles

FMT_MTD.1/KEY_READ Management of TSF data – Key Read⁷⁴

Hierarchical to: No other components.

⁶⁹ [assignment: *the authorized identified roles*]

⁷⁰ The bold text below has been added to allow the use of active authentication.

⁷¹ [selection: change_default, query, modify, delete, clear, [assignment: other operations]]

⁷² [assignment: *list of TSF data*]

⁷³ [assignment: *the authorized identified roles*]

⁷⁴ The bold text below has been added to allow the use of active authentication.

IDeal Pass v2 - SAC/EAC JC ePassport 4.0.0 (BAC configuration)

FMT_MTD.1.1/KEY_READ		The TSF shall restrict the ability to <u>read</u> ⁷⁵ the <u>Document</u> <u>Basic Access Keys, the Active Authentication Private</u> <u>Key and the Personalization Agent Keys⁷⁶ to <u>none</u>⁷⁷.</u>
Dependencies:		1 Specification of management functions 1 Security roles

BAC PP Application note 44: The Personalization Agent generates, stores and ensures the correctness of the Document Basic Access Keys.

6.1.6 Protection of the Security Functions

The TOE shall prevent inherent and forced illicit information flow for User Data and TSF Data. The security functional requirement FPT_EMSEC.1 addresses the inherent leakage. With respect to forced leakage they have to be considered in combination with the security functional requirements "Failure with preservation of secure state (FPT_FLS.1)" and "TSF testing (FPT_TST.1)" on the one hand and "Resistance to physical attack (FPT_PHP.3)" on the other. The SFR "Limited capabilities (FMT_LIM.1)", "Limited availability (FMT_LIM.2)" and "Resistance to physical attack (FPT_PHP.3)" prevent deactivation and manipulation of the security features or misuse of TOE functions.

The TOE shall meet the requirement "TOE Emanation (FPT_EMSEC.1)" as specified below. For the extended components definition refer to [BAC-PP] chapter 4

FPT_EMSEC.1 TOE Emanation⁷⁸

Hierarchical to: No other components.

FPT_EMSEC.1.1The TOE shall not emit variations in power consumption or
timing during command execution79 in excess of non-useful
information80 enabling access to Personalisation Agent

⁷⁵ [selection: *change_default, query, modify, delete, clear,* [assignment: *other operations*]]

⁷⁶ [assignment: *list of TSF data*]

⁷⁷ [assignment: *the authorized identified roles*]

⁷⁸ The bold text below has been added to allow the use of active authentication.

⁷⁹ [assignment: types of emissions]

⁸⁰ [assignment: *specified limits*]

	Authentication Key, <u>Active Authentication Private Key,</u> ⁸¹ and <u>none⁸²</u>
FPT_EMSEC.1.2	The TSF shall ensure <u>any users⁸³ are unable to use the</u> following interface <u>smart card circuit contacts⁸⁴ to gain access</u>
	to Personalization Agent Authentication Key, Active
	Authentication Private Key, ⁸⁵ and <u>none⁸⁶.</u>

Dependencies: No other components.

BAC PP Application note 45: The TOE shall prevent attacks against the listed secret data where the attack is based on external observable physical phenomena of the TOE. Such attacks may be observable at the interfaces of the TOE or may be originated from internal operation of the TOE or may be caused by an attacker that varies the physical environment under which the TOE operates. The set of measurable physical phenomena is influenced by the technology employed to implement the smart card. The MRTD's chip has to provide a smart card contactless/contact interface but may have also (not used by the terminal but maybe by an attacker) sensitive contacts according to ISO/IEC 7816-2 as well. Examples of measurable phenomena include, but are not limited to variations in the power consumption, the timing of signals and the electromagnetic radiation due to internal operations or data transmissions.

The following security functional requirements address the protection against forced illicit information leakage including physical manipulation.

The TOE shall meet the requirement "Failure with preservation of secure state (FPT_FLS.1)" as specified below (Common Criteria Part 2).

- ⁸² [assignment: *list of types of user data*]
- ⁸³ [assignment: type of users]
- ⁸⁴ [assignment: *type of connection*]
- ⁸⁵ [assignment: *list of types of TSF data*]
- ⁸⁶ [assignment: *list of types of user data*]

⁸¹ [assignment: *list of types of TSF data*]

FPT_FLS.1 Failure with preservation of secure state

Hierarchical to: No other components.

FPT_FLS.1.1	The TSF shall preserve a secure state when the following
	types of failures occur:

- (1) <u>exposure to operating conditions where therefore a</u> <u>malfunction could occur.</u>
- (2) <u>failure detected by TSF according to FPT_TST.1⁸⁷</u>.

Dependencies: ADV_SPM.1 Informal TOE security policy model

The TOE shall meet the requirement "TSF testing (FPT_TST.1)" as specified below (Common Criteria Part 2).

FPT_TST.1 TSF testing

Hierarchical to: No other components.

FPT_TST.1.1	The TSF shall run a suite of self tests <u>during initial start-up⁸⁸</u> to demonstrate the correct operation of the TSF.
FPT_TST.1.2	The TSF shall provide authorized users with the capability to
FPT TST.1.3	verify the integrity of TSF data. The TSF shall provide authorized users with the capability to
_	verify the integrity of stored TSF executable code.

BAC PP Application note 46: If the MRTD's chip uses state of the art smart card technology it will run the some self tests at the request of the authorized user and some self tests automatically. E.g. a self test for the verification of the integrity of stored TSF executable code required by FPT_TST.1.3 may be executed during initial start-up by the "authorized user" Manufacturer in the Phase 2 Manufacturing. Other self tests may run automatically to detect failure and to preserve of secure state according to FPT_FLS.1 in the Phase 4 "Operational Use", e.g. to check a calculation with a private key by the reverse calculation with the corresponding public key as countermeasure against Differential Failure Attacks. The security target writer shall perform the operation claimed by the concrete product under evaluation.

⁸⁷ [assignment: *list of types of failures in the TSF*]

⁸⁸ [selection: during initial start-up, periodically during normal operation, at the request of the authorized user, at the conditions]

The TOE shall meet the requirement "Resistance to physical attack (FPT_PHP.3)" as specified below (Common Criteria Part 2).

FPT_PHP.3 Resistance to physical attack

Hierarchical to: No other components.

FPT_PHP.3.1 The TSF shall resist <u>physical manipulation and physical pro-</u> <u>bing</u>⁸⁹ to the <u>TSF</u>⁹⁰ by responding automatically such that the SFRs are always enforced.

Dependencies: No dependencies.

BAC PP Application note 47: The TOE will implement appropriate measures to continuously counter physical manipulation and physical probing. Due to the nature of these attacks (especially manipulation) the TOE can by no means detect attacks on all of its elements. Therefore, permanent protection against these attacks is required ensuring that the TSP could not be violated at any time. Hence, "automatic response" means here (i) assuming that there might be an attack at any time and (ii) countermeasures are provided at any time.

BAC PP Application note 48: The SFRs "Non-bypassability of the TSF FPT_RVM.1" and "TSF domain separation FPT_SEP.1" are no longer part of [2]. These requirements are now an implicit part of the assurance requirement ADV_ARC.1.

The following security functional requirements protect the TSF against bypassing and support the separation of TOE parts.

⁸⁹ [assignment: *physical tampering scenarios*]

⁹⁰ [assignment: *list of TSF devices/elements*]

6.2 Security Assurance Requirements for the TOE

The security assurance requirements (SAR) for the evaluation of the TOE and its development and operating environment are those taken from the

Evaluation Assurance Level 4 (EAL4)

and augmented by the following component:

ALC_DVS.2

The following table lists all SARs for the evaluation of the TOE:

Assurance class	Assurance component	Denotation			
	ADV_ARC.1	Security architecture description			
Development	ADV_COMP.1	Design compliance with the platform certification report, guidance and ETR_COMP			
	ADV_FSP.4	Complete functional specification			
	ADV_IMP.1	Implementation representation of the TSF			
	ADV_TDS.3	Basic modular design			
Guidance documents	AGD_OPE.1	Operational user guidance			
	AGD_PRE.1	Preparative procedures			
Life-cycle support	ALC_CMC.4	Production support, acceptance procedures and automation			
	ALC_CMS.4	Problem tracking CM coverage			
	ALC_COMP.1	Integration of the application into the underlying platform and Consistency check for delivery and acceptance			

IDeal Pass v2 - SAC/EAC JC ePassport 4.0.0 (BAC configuration)

2014-01-22

Assurance class	Assurance component	Denotation				
		procedures				
	ALC_DEL.1	Delivery procedures				
	ALC_DVS.2	Sufficiency of security measures				
	ALC_LCD.1	Developer defined life- cycle state				
	ALC_TAT.1	Tools and techniques – Well-defined development tools				
	ASE_CCL.1	Conformance claims				
	ASE_COMP.1	Consistency of Security Target				
	ASE_ECD.1	Extended components definition				
Security Target evaluation	ASE_INT.1	ST Introduction				
	ASE_OBJ.2	Security objectives				
	ASE_REQ.2	IT security requirements				
	ASE_SPD.1	Security problem definition				
	ASE_TSS.1	TOE summary specification				
	ATE_COMP.1	Composite product functional testing				
	ATE_COV.2	Analysis of coverage				
Tests	ATE_DPT.1	Depth – Testing:				
		high-level design				
	ATE_FUN.1	Functional testing				
	ATE_IND.2	Independent testing –				

IDeal Pass v2 - SAC/EAC JC ePassport 4.0.0 (BAC configuration)

Assurance class	Assurance component	Denotation
		sample
Vulnerability assessment	AVA_COMP.1	Composite product vulnerability assessment
	AVA_VAN.3	Focused vulnerability analysis

 Table 1: Security Assurance Requirements

The selection of the component ALC_DVS.2 provides a higher assurance of the security of the MRTD's development and manufacturing especially for the secure handling of the MRTD's material.

The Assurance Requirements for the selected level EAL 4 augmented are described in the Common Criteria for IT Security Evaluation documents. They are not listed in detail here.

6.3 Security Requirements Rationale

6.3.1 Functional Security Requirements Rationale

The following table provides an overview for security functional requirements coverage.

	OT.AC_Pers	OT.Data_Int	OT. Data_Conf	OT.Identification	OT:Prot_Inf_Leak	OT.Prot_Phys-Tamper	OT.Prot_Malfuntion	OT.Prot_Abuse-Func	OT.Chip_Auth_Proof ⁹¹
FAU_SAS.1				х					
FCS_CKM.1	Х	Х	Х						
FCS_CKM.4	х		Х						
FCS_COP.1/SHA	х	х	Х						Х
FCS_COP.1/ENC	х	х	х						
FCS_COP.1/AUTH	х	х							
FCS_COP.1/MAC	х	х	х						
FCS_COP.1/SIG_GEN 92									х
FCS_RND.1	х	х	х						
FIA_UID.1			х	х					
FIA_AFL.1			х	х					
FIA_API.1/AA ⁹³									х
FIA_UAU.1			х	х					
FIA_UAU.4	Х	х	х						
FIA_UAU.5	х	х	х						
FIA_UAU.6	х	х	х						
FDP_ACC.1	х	х	х						
FDP_ACF.1	х	х	х						
FDP_UCT.1	х	х	х						
FDP_UIT.1	х	х	х						
FMT_SMF.1	х	х	х						

⁹¹ TOE objective added in this ST with respect to [PP-BAC]

⁹² SFR added in this ST with respect to [PP-BAC]

⁹³ SFR added in this ST with respect to [PP-BAC]

IDeal Pass v2 - SAC/EAC JC ePassport 4.0.0 (BAC configuration)

	OT.AC_Pers	OT.Data_Int	OT. Data_Conf	OT.Identification	OT:Prot_Inf_Leak	OT.Prot_Phys-Tamper	OT.Prot_Malfuntion	OT.Prot_Abuse-Func	OT.Chip_Auth_Proof ⁸¹
FMT_SMR.1	х	х	х						
FMT_LIM.1								х	
FMT_LIM.2								х	
FMT_MTD.1/INI_ENA				х					
FMT_MTD.1/INI_DIS				Х					
FMT_MTD.1/KEY_WRITE	х	х	х						Х
FMT_MTD.1/KEY_READ	Х	х	х						Х
FPT_EMSEC.1	х				Х				
FPT_TST.1					Х		х		
FPT_FLS.1	х				х		х		
FPT_PHP.3	х				х	х			

Table 3: Coverage of Security Objective for the TOE by SFR

The security objective **OT.AC_Pers** "Access Control for Personalization of logical MRTD" addresses the access control of the writing the logical MRTD. The write access to the logical MRTD data are defined by the SFR FDP_ACC.1 and FDP_ACF.1 as follows: only the successfully authenticated Personalization Agent is allowed to write the data of the groups EF.DG1 to EF.DG16 of the logical MRTD only once.

The authentication of the terminal as Personalization Agent shall be performed by TSF according to SRF FIA_UAU.4 and FIA_UAU.5. The Personalization Agent can be authenticated either by using the BAC mechanism (FCS_CKM.1, FCS_COP.1/SHA, FCS_RND.1 (for key generation), and FCS_COP.1/ENC as well as FCS_COP.1/MAC) with the personalization key or for reasons of interoperability with the [BSI-PP-0056, Version 1.10, 25th March 2009] by using the symmetric authentication mechanism (FCS_COP.1/AUTH).

In case of using the BAC mechanism the SFR FIA_UAU.6 describes the re-authentication and FDP_UCT.1 and FDP_UIT.1 the protection of the transmitted data by means of secure messaging implemented by the cryptographic functions according to FCS_CKM.1,

FCS_COP.1/SHA, FCS_RND.1 (for key generation), and FCS_COP.1/ENC as well as FCS_COP.1/MAC for the ENC_MAC_Mode.

The SFR FMT_SMR.1 lists the roles (including Personalization Agent) and the SFR FMT_SMF.1 lists the TSF management functions (including Personalization) setting the Document Basic Access Keys according to the SFR FMT_MTD.1/KEY_WRITE as authentication reference data. The SFR FMT_MTD.1/KEY_READ prevents read access to the secret key of the Personalization Agent Keys and ensure together with the SFR FCS_CKM.4, FPT_EMSEC.1, FPT_FLS.1 and FPT_PHP.3 the confidentially of these keys.

The security objective **OT.Data_Int** "Integrity of personal data" requires the TOE to protect the integrity of the logical MRTD stored on the MRTD's chip against physical manipulation and unauthorized writing. The write access to the logical MRTD data is defined by the SFR FDP_ACC.1 and FDP_ACF.1 in the same way: only the Personalization Agent is allowed to write the data of the groups EF.DG1 to EF.DG16 of the logical MRTD (FDP_ACF.1.2, rule 1) and terminals are not allowed to modify any of the data groups EF.DG1 to EF.DG16 of the logical MRTD (cf. FDP_ACF.1.4). The SFR FMT_SMR.1 lists the roles (including Personalization Agent) and the SFR FMT_SMF.1 lists the TSF management functions (including Personalization). The authentication of the terminal as Personalization Agent shall be performed by TSF according to SRF FIA_UAU.4, FIA_UAU.5 and FIA_UAU.6 using either FCS_COP.1/ENC and FCS_COP.1/MAC or FCS_COP.1/AUTH.

The security objective **OT.Data_Int** "Integrity of personal data" requires the TOE to ensure that the inspection system is able to detect any modification of the transmitted logical MRTD data by means of the BAC mechanism. The SFR FIA_UAU.6, FDP_UCT.1 and FDP_UIT.1 requires the protection of the transmitted data by means of secure messaging implemented by the cryptographic functions according to FCS_CKM.1, FCS_COP.1/SHA, FCS_RND.1 (for key generation), and FCS_COP.1/ENC and FCS_COP.1/MAC for the ENC_MAC_Mode. The SFR FMT_MTD.1/KEY_WRITE requires the Personalization Agent to establish the Document Basic Access Keys in a way that they cannot be read by anyone in accordance to FMT_MTD.1/KEY_READ.

The security objective **OT.Data_Conf** "Confidentiality of personal data" requires the TOE to ensure the confidentiality of the logical MRTD data groups EF.DG1 to EF.DG16. The SFR FIA_UID.1 and FIA_UAU.1 allow only those actions before identification respective authentication which do not violate OT.Data_Conf. In case of failed authentication attempts FIA_AFL.1 enforces additional waiting time prolonging the necessary amount of time for facilitating a brute force attack. The read access to the logical MRTD data is defined by the

FDP_ACC.1 and FDP_ACF.1.2: the successful authenticated Personalization Agent is allowed to read the data of the logical MRTD (EF.DG1 to EF.DG16). The successful authenticated Basic Inspection System is allowed to read the data of the logical MRTD (EF.DG1, EF.DG2 and EF.DG5 to EF.DG16). The SFR FMT_SMR.1 lists the roles (including Personalization Agent and Basic Inspection System) and the SFR FMT_SMF.1 lists the TSF management functions (including Personalization for the key management for the Document Basic Access Keys).

The SFR FIA_UAU.4 prevents reuse of authentication data to strengthen the authentication of the user. The SFR FIA_UAU.5 enforces the TOE to accept the authentication attempt as Basic Inspection System only by means of the Basic Access Control Authentication Mechanism with the Document Basic Access Keys. Moreover, the SFR FIA_UAU.6 requests secure messaging after successful authentication of the terminal with Basic Access Control Authentication Mechanism which includes the protection of the transmitted data in ENC_MAC_Mode by means of the cryptographic functions according to FCS_COP.1/ENC and FCS_COP.1/MAC (cf. the SFR FDP_UCT.1 and FDP_UIT.1). (for key generation), and FCS_COP.1/ENC and FCS_COP.1/SHA and FCS_RND.1 establish the key management for the secure messaging keys. The SFRFMT_MTD.1/KEY_WRITE addresses the key management and FMT_MTD.1/KEY_READ prevents reading of the Document Basic Access Keys.

Note, neither the security objective OT.Data_Conf nor the SFR FIA_UAU.5 requires the Personalization Agent to use the Basic Access Control Authentication Mechanism or secure messaging.

The security objective **OT.Identification** "Identification and Authentication of the TOE" address the storage of the IC Identification Data uniquely identifying the MRTD's chip in its non-volatile memory. This will be ensured by TSF according to SFR FAU_SAS.1.

Furthermore, the TOE shall identify itself only to a successful authenticated Basic Inspection System in Phase 4 "Operational Use". The SFR FMT_MTD.1/INI_ENA allows only the Manufacturer to write Initialization Data and Pre-personalization Data (including the Personalization Agent key). The SFR FMT_MTD.1/INI_DIS allows the Personalization Agent to disable Initialization Data if their usage in the phase 4 "Operational Use" violates the security objective OT.Identification. The SFR FIA_UID.1 and FIA_UAU.1 do not allow reading of any data uniquely identifying the MRTD's chip before successful authentication of the Basic Inspection Terminal and will stop communication after unsuccessful authentication attempt. In case of failed authentication attempts FIA_AFL.1 enforces additional waiting time prolonging the necessary amount of time for facilitating a brute force attack. The security objective **OT.Prot_Abuse-Func** "Protection against Abuse of Functionality" is ensured by the SFR FMT_LIM.1 and FMT_LIM.2 which prevent misuse of test functionality of the TOE or other which may not be used after TOE Delivery.

The security objective **OT.Prot_Inf_Leak** "Protection against Information Leakage" requires the TOE to protect confidential TSF data stored and/or processed in the MRTD's chip against disclosure

- by measurement and analysis of the shape and amplitude of signals or the time between events found by measuring signals on the electromagnetic field, power consumption, clock, or I/O lines which is addressed by the SFR FPT_EMSEC.1,
- by forcing a malfunction of the TOE which is addressed by the SFR FPT_FLS.1 and FPT_TST.1, and/or
- by a physical manipulation of the TOE which is addressed by the SFR FPT_PHP.3.

The security objective **OT.Prot_Phys-Tamper** "Protection against Physical Tampering" is covered by the SFR FPT_PHP.3.

The security objective **OT.Prot_Malfunction** "Protection against Malfunctions" is covered by (i) the SFR FPT_TST.1 which requires self tests to demonstrate the correct operation and tests of authorized users to verify the integrity of TSF data and TSF code, (ii) the SFR FPT_FLS.1 which requires a secure state in case of detected failure or operating conditions possibly causing a malfunction.

The security objective **OT.Chip_Auth_Proof** "Proof of MRTD's chip authenticity" is ensured by Active Authentication provided by FIA_API.1/AA proving the identity of the TOE.

The Active Authentication defined by FCS_COP.1/SIG_GEN for the generation of the RSA and ECDSA Signature is performed using a TOE internally stored confidential private key as required by FMT_MTD.1/KEY_WRITE and FMT_MTD.1/KEY_READ. According to FDP_ACF.1, only the successfully authenticated Basic, Generic and Extended Inspection Systems are allowed to request active authentication (FDP_ACF.1.2, rule 2).

IDeal Pass v2 - SAC/EAC JC ePassport 4.0.0 (BAC configuration)

6.3.2 Dependency Rationale

The dependency analysis for the security functional requirements shows that the basis for mutual support and internal consistency between all defined functional requirements is satisfied. All dependencies between the chosen functional components are analyzed, and non-dissolved dependencies are appropriately explained.

SFR	Dependencies	Support of the Dependencies
FAU_SAS.1	No dependencies	n.a.
FCS_CKM.1	[FCS_CKM.2 Cryptographic key distribution or FCS_COP.1 Cryptographic operation], FCS_CKM.4 Cryptographic key destruction	Fulfilled by FCS_COP.1/ENC, and FCS_COP.1/MAC Fulfilled by FCS_CKM.4
FCS_CKM.4	[FDP_ITC.1 Import of user data without security attributes, FDP_ITC.2 Import of user data with security attributes, or FCS_CKM.1 Cryptographic key generation]	Fulfilled by FCS_CKM.1
FCS_COP.1/SHA	[FDP_ITC.1 Import of user data without security attributes, FDP_ITC.2 Import of user data with security attributes, or FCS_CKM.1 Cryptographic key generation], FCS_CKM.4 Cryptographic key destruction	Justification 1 for non- satisfied dependencies Fulfilled by FCS_CKM.4
FCS_COP.1/ENC	[FDP_ITC.1 Import of user data without security attributes, FDP_ITC.2 Import of user data with security attributes, or FCS_CKM.1 Cryptographic key generation], FCS_CKM.4 Cryptographic key destruction	Fulfilled by FCS_CKM.1 and FCS_CKM.4,
FCS_COP.1/AUTH	[FDP_ITC.1 Import of user data without security attributes, FDP_ITC.2 Import of user data with security attributes, or FCS_CKM.1 Cryptographic key generation], FCS_CKM.4 Cryptographic key destruction	Justification 2 for non- satisfied dependencies
FCS_COP.1/MAC	[FDP_ITC.1 Import of user data without security attributes, FDP_ITC.2 Import of user data with security attributes, or FCS_CKM.1 Cryptographic key generation], FCS_CKM.4 Cryptographic key destruction	Fulfilled by FCS_CKM.1 and FCS_CKM.4

The table 8 shows the dependencies between the SFR of the TOE.

IDeal Pass v2 - SAC/EAC JC ePassport 4.0.0 (BAC configuration)

2014-01-22

SFR	Dependencies	Support of the Dependencies
FCS_COP.1/SIG_GEN	[FDP_ITC.1 Import of user data without security attributes, or FDP_ITC.2 Import of user data with security attributes, or FCS_CKM.1 Cryptographic key generation] FCS_CKM.4 Cryptographic key destruction	Fulfilled by FCS_CKM.1, FCS_CKM.4
FCS_RND.1	No dependencies	n.a.
FIA_AFL.1	FIA_UAU.1 Timing of authentication	Fulfilled
FIA_API.1/AA	No dependencies	n.a.
FIA_UID.1	No dependencies	n.a.
FIA_UAU.1	FIA_UID.1 Timing of authentication	Fulfilled
FIA_UAU.4/	No dependencies	n.a.
FIA_UAU.5/	No dependencies	n.a.
FIA_UAU.6/	No dependencies	n.a.
FDP_ACC.1	FDP_ACF.1 Security attribute based access control	Fulfilled by FDP_ACF.1
FDP_ACF.1	FDP_ACC.1 Subset access control, FMT_MSA.3 Static attribute initialization	Fulfilled by FDP_ACC.1, justification 3 for non-satisfied dependencies
FDP_UCT.1	[FTP_ITC.1 Inter-TSF trusted channel, or FTP_TRP.1 Trusted path], [FDP_ACC.1 Subset access control, or FDP_IFC.1 Subset information flow control]	Fulfilled by FDP_ACC.1, justification 4 for non-satisfied dependencies
FDP_UIT.1	[FTP_ITC.1 Inter-TSF trusted channel, or FTP_TRP.1 Trusted path], [FDP_ACC.1 Subset access control, or FDP_IFC.1 Subset information flow control]	FDP_ACC.1, justification 4 for non-satisfied dependencies
FMT_SMF.1	No dependencies	n.a.
FMT_SMR.1	FIA_UID.1 Timing of identification	Fulfilled
FMT_LIM.1	FMT_LIM.2	Fulfilled
FMT_LIM.2	FMT_LIM.1	Fulfilled
FMT_MTD.1/INI_ENA	FMT_SMF.1 Specification of management functions, FMT_SMR.1 Security roles	Fulfilled

IDeal Pass v2 - SAC/EAC JC ePassport 4.0.0 (BAC configuration)

SFR	Dependencies	Support of the Dependencies
FMT_MTD.1/INI_DIS	FMT_SMF.1 Specification of management functions, FMT_SMR.1 Security roles	Fulfilled
FMT_MTD.1/KEY_WRITE	FMT_SMF.1 Specification of management functions, FMT_SMR.1 Security roles	Fulfilled
FMT_MTD.1/KEY_READ	FMT_SMF.1 Specification of management functions, FMT_SMR.1 Security roles	Fulfilled
FPT_EMSEC.1	No dependencies	n.a.
FPT_FLS.1	No dependencies	n.a.
FPT_PHP.3	No dependencies	n.a.
FPT_TST.1	No dependencies	n.a.

Table 4: Dependencies between the SFR for the TOE

Justification for non-satisfied dependencies between the SFR for TOE:

No. 1: The hash algorithm required by the SFR FCS_COP.1/SHA does not need any key material. Therefore neither a key generation (FCS_CKM.1) nor an import (FDP_ITC.1/2) is necessary.

No. 2: The SFR FCS_COP.1/AUTH uses the symmetric Personalization Key permanently stored during the Pre-Personalization process (cf. FMT_MTD.1/INI_ENA) by the manufacturer. Thus there is neither the necessity to generate or import a key during the addressed TOE life cycle by the means of FCS_CKM.1 or FDP_ITC. Since the key is permanently stored within the TOE there is no need for FCS_CKM.4, too.

No. 3: The access control TSF according to FDP_ACF.1 uses security attributes which are defined during the personalization and are fixed over the whole life time of the TOE. No management of these security attribute (i.e. SFR FMT_MSA.1 and FMT_MSA.3) is necessary here.

No. 4: The SFR FDP_UCT.1 and FDP_UIT.1 require the use of secure messaging between the MRTD and the BIS. There is no need for SFR FTP_ITC.1, e.g. to require this communication channel to be logically distinct from other communication channels since there is only one

channel. Since the TOE does not provide a direct human interface a trusted path as required by FTP_TRP.1 is not applicable here.

6.3.3 Security Assurance Requirements Rationale

The EAL4 was chosen to permit a developer to gain maximum assurance from positive security engineering based on good commercial development practices which, though rigorous, do not require substantial specialist knowledge, skills, and other resources. EAL4 is the highest level at which it is likely to be economically feasible to retrofit to an existing product line. EAL4 is applicable in those circumstances where developers or users require a moderate to high level of independently assured security in conventional commodity TOEs and are prepared to incur sensitive security specific engineering costs.

The selection of the component ALC_DVS.2 provides a higher assurance of the security of the MRTD's development and manufacturing especially for the secure handling of the MRTD's material.

The component ALC_DVS.2 has no dependencies.

6.3.4 Security Requirements – Mutual Support and Internal Consistency

The following part of the security requirements rationale shows that the set of security requirements for the TOE consisting of the security functional requirements (SFRs) and the security assurance requirements (SARs) together form a mutually supportive and internally consistent whole.

The analysis of the TOE's security requirements with regard to their mutual support and internal consistency demonstrates:

- The dependency analysis section 6.3.2 Dependency Rationale for the security functional requirements shows that the basis for mutual support and internal consistency between all defined functional requirements is satisfied. All dependencies between the chosen functional components are analyzed, and non-satisfied dependencies are appropriately explained.
- The assurance class EAL4 is an established set of mutually supportive and internally consistent assurance requirements. The dependency analysis for the sensitive assurance components in section 6.3.3 Security Assurance Requirements Rationale shows that the assurance requirements are mutually supportive and internally consistent as all (sensitive) dependencies are satisfied and no inconsistency appears.

IDeal Pass v2 - SAC/EAC JC ePassport 4.0.0 (BAC configuration)

Inconsistency between functional and assurance requirements could only arise if there are functional-assurance dependencies which are not met, a possibility which has been shown not to arise in sections 6.3.2 Dependency Rationale and 6.3.3 Security Assurance Requirements Rationale. Furthermore, as also discussed in section 6.3.3 Security Assurance Requirements Rationale, the chosen assurance components are adequate for the functionality of the TOE. So the assurance requirements and security functional requirements support each other and there are no inconsistencies between the goals of these two groups of security requirements.

7 TOE Summary Specification

This section provides a description of the security functions and assurance measures of the TOE that meet the TOE security requirements.

The TOE provides security features which can be associated into following groups:

- Identification and Authentication mechanisms
- Cryptographic functions support
- Access control /Storage and protection of logical MRTD data
- Secure messaging
- Security and Life-cycle management

Moreover the TOE will protect itself against interference, logical tampering and bypass. The security functionality of the TOE respectively the IDeal Pass v2 - SAC/EAC JC ePassport v4.0.0 applet will be externally available to the user by APDU commands according to the access conditions specified by the according policies considering the life cycle state, user role and security state.

The following overview shows how these features satisfy the security functional requirements specified in chapter 6.1.

Remark:

The numbering of the security functions is consistent with the Security Target [ST-SAC-EAC], which covers the IDeal Pass v2 - SAC/EAC JC ePassport v4.0.0 certified under BSI-DSZ-CC-0866 in SAC/EAC configuration, where its supports in addition to BAC and Active Authentication also PACEV2 and Extended Access Control (EACv1) in accordance with respectively [ICAO-SAC] and [TR-03110-1] and [TR-03110-3].

7.1 SF.I&A Identification and Authentication

The different authentication mechanisms are supported by APDU commands and parameters using the cryptographic functions provided by the platform. The authentication mechanisms are enforced by protocols and APDU methods as specified in the functional specification.

The TOE supports the following authentication mechanisms:

- Basic Access Control Authentication mechanism (BAC)
- Authentication of the Personalization Agent with a personalisation key set based on a symmetric authentication mechanism.
- Active Authentication

IDeal Pass v2 - SAC/EAC JC ePassport 4.0.0 (BAC configuration)

SF.I&A.0 Basic Access Control Authentication mechanism (BAC)

This security functionality accomplishes the ICAO symmetric Basic Access Control Authentication Mechanism used by the Basic Inspection System knowing the Document Basic Access Keys (printed on the passport).

The implementation of BAC contributes to:

- FIA_UID.1 Timing of Identification
- FIA_UAU.1 Timing of Authentication
- FIA_UAU.4 Single-use authentication of the Terminal by the TOE
- FIA_UAU.5 Multiple authentication mechanisms
- FIA_UAU.6 Re-authenticating of Terminal by the TOE
- FMT_SMR.1 Security Roles
- FCS_COP.1/AUTH
- FIA_AFL.1 Authentication Failure Handling

SF.I&A.4 Authentication of the Personalization Agent based on a symmetric authentication mechanism

In PERSONALISATION life-cycle state the TOE enforces mutual authentication between Personalisation Agent and TOE based on either of the following symmetric key authentication mechanisms.

- ICAO BAC authentication mechanism and secure messaging protocol defined in [ICAO-9303] for 112 bits 3DES with pre-installed MAC, ENC (and KEK) keys as Personalisation Agent Key set.
- ISO18013 BAP authentication mechanism defined in [ISO18013-3] for AES-128, 192 or 256 bits using AES secure messaging (CMAC, IV value, tags etc.) as specified in EAC TR-03110 [TR-03110-1] with pre-installed MAC, ENC (and KEK) keys as Personalisation Agent Key set.

The Personalization Agent authenticates by two symmetric keys (MAC and ENC). The KEK key may be used for secure replacement of an existing key set.

The Personalisation Key values and as well as the secure messaging protocol are installed and configured into the TOE by the Manufacturer during pre-personalisation. In both PRE-PERSONALISATION and PERSONALISATION life-cycle state the TOE supports the reading of IC Identification data for supporting key diversification of the Personalisation Agent Key set.

The implementation contributes to

- FIA_UID.1 Timing of Identification
- FIA_UAU.1 Timing of authentication
- FIA_UAU.4 Single-use authentication of the Terminal by the TOE
- FIA_UAU.5 Multiple authentication mechanisms
- FMT_SMR.1 Security Roles

IDeal Pass v2 - SAC/EAC JC ePassport 4.0.0 (BAC configuration)

SF.I&A.5 Active Authentication of the MRTD's chip

This protocol provides evidence of the MRTD's chip authenticity as described in [ICAO-9303]. The TOE support Active Authentication for both RSA and ECDSA mechanisms. Active Authentication may be used by Generic, Basic and Extended Inspection Systems.

The implementation of Active Authentication contributes to

- FIA_API.1/AA Authentication Proof of Identity MRTD
- FMT_MTD.1/KEY_WRITE, Management of TSF data Key Write
- FMT_MTD.1/KEY_READ, Management of TSF data Key Read
- FCS_COP.1/SIG_GEN, Cryptographic operation Signature generation by travel document (RSA and ECDSA)

7.2 SF.CF Cryptographic functions support

Cryptographic function support is provided by the underlying JCOP platform, i.e. the TOE relies on the underlying platform for performing its required cryptographic operations.

SF.CF Cryptographic functions include:

- 3DES and AES cipher operations for secure messaging
- Digest calculations (SHA-1, SHA-224, and SHA-256)
- Signature generation (ECDSA, RSA)
- Cryptographic key generation
- Key Destruction
- True Random Number generation

With respect to the ECC domain parameters for the elliptic curve cryptographic functions supported by the TOE in this section, the following application note is applicable.

ST Application note 3

The ECC Brainpool and NIST domain parameters are regarded cryptographically strong by the German Certification body, the Bundesamt für Sicherheit in der Informationstechnik (BSI) see [TR-02102]. The FRP256v1 have been defined by French Certification Body, Agence Nationale de la Sécurité des Systèmes d'Information (ANSSI) and are also regarded as cryptographically strong, see [ANSSI-FRP256V1].

IDeal Pass v2 - SAC/EAC JC ePassport 4.0.0 (BAC configuration)

SF.CF.1 3DES and AES cipher operations for secure messaging

3DES (112 bit keys) and AES (128, 192 and 256 bit keys) are provided by the platform. The TOE uses 3DES and AES for en-/decryption (CBC and ECB) and Message Authentication Code (MAC for DES, CMAC for AES) generation and verification.

The implementation of this security function contributes to:

- FCS_COP.1/ ENC Cryptographic operation Encryption / Decryption Triple DES
- FCS_COP.1/ MAC Cryptographic operation Retail MAC

SF.CF.2 Digest calculations (SHA-1, SHA-224, and SHA-256)

The platform digest functions are used by the ePassport implementations of:

• Active Authentication

SHA-1, SHA-224 and SHA-256 are used by the TOE for the hash calculation and the creation of the ISO9796 signature format with explicit hash identifier prior to calling the platform RSA signature generation function.

• [Basic Access Control]

The TOE implements the hash function SHA-1 for the cryptographic primitive to derive the keys for secure messaging from the shared secrets of the Basic Access Control Authentication Mechanism (cf. [ICAO-9303], Volume 2, Appendix 5 to Section IV. par. A5.1).

The implementation of this security function contributes to:

- FCS_COP.1/SIG_GEN
- FIA_API.1/AA
- FCS_COP.1/SHA Cryptographic operation Hash for Key Derivation by MRTD and according the application in paragraph 6.1.2.1 in this ST.

SF.CF.3 Signature generation (ECDSA, RSA)

Signature generation functions performed by the ePassport implementation for:

• Active Authentication - ECDSA cf. [ISO15946-2]:

- Supported key sizes within the scope of this ST are 192, 224, 256 and 320 bits
- Supported domain parameters for ECDSA in accordance with [RFC-5639], [NIST-186-3] and [ANSSI-FRP256V1]:
 - Brainpool192r1
 - Brainpool224r1
 - Brainpool256r1

IDeal Pass v2 - SAC/EAC JC ePassport 4.0.0 (BAC configuration)

- Brainpool320r1
- NIST P-192 (secp192r1)
- NIST P-224 (secp224r1)
- NIST P-256 (secp256r1)
- ANSSI FRP256v1
- Supported signature formats:
 - ECDSA_SHA-1
 - ECDSA_SHA-224
 - ECDSA_SHA-256

• Active Authentication - RSA cf. [ISO9796-2]:

- Supported key sizes within the scope of this ST are 1536, 1792 and 2048 bits
- Supported signature formats:
 - ISO9796 with SHA-1 (with implicit hash identifier)
 - ISO9796 with SHA-224 (with explicit hash identifier)
 - ISO9796 with SHA-256 (with explicit hash identifier)

The implementation of this security function contributes to:

• FCS_COP.1/SIG_GEN (Supports ECDSA and RSA signature generation)

SF.CF.6 Cryptographic key generation

The TOE uses Java Card platform functionality for key generation. The TOE supports (on board) session key generation for the following cryptographic keys:

- BAC protocol (available in TOE's OPERATIONAL life-cycle state)
 - MAC and ENC 3DES session keys for secure messaging in MAC_ENC mode. The TOE performs Cryptographic key generation according to the Document Basic Access Key Derivation Algorithm and a key size of 112 bits.
- MUTUAL Authentication protocol used by Personalisation Agent (available in TOE's PERSONALISATION life-cycle state)
 - MAC and ENC 3DES, AES-128, AES-192 or AES-256 bits session keys for secure messaging in MAC_ENC mode derived using static installed Personalisation Agent Key set

The implementation of this security function contributes to:

- FCS_CKM.1 Cryptographic key generation Key Derivation Function by the MRTD
- FCS_COP.1/SHA Cryptographic operation Hash for Key Derivation by MRTD and according the application in paragraph 6.1.2.1 in this ST.

IDeal Pass v2 - SAC/EAC JC ePassport 4.0.0 (BAC configuration)

SF.CF.7	Destruction of cryptographic keys
•	The TOE uses Java Card platform functionality for key destruction. A special javacard.security method of the JCOP platform is used. The transient keys will be reset by the JCOP platform if a deselect of the ePassport application or a reset occurs in an authenticated phase of the TOE.
•	The TOE destroys all session keys in accordance with FCS_CKM.4 after detection of an error in a received command by verification of the MAC
•	The TOE clears the memory area of any session keys before starting the communication with the terminal in a new after-reset-session.
The impl	ementation of this security function contributes to:
•	FCS_CKM.4/ Cryptographic key destruction

SF.CF.8 Random number generation

The TOE uses platform for true random number generation.

• Platform function used by the ePassport implementation provides random number generation in accordance with class DRG.3 of [KS2011]

The implementation of this security function contributes to:

• FCS_RND.1/ Quality metric for random numbers

7.3 SF.ILTB Protection against interference, logical tampering and bypass

SF.ILTB.1 Protection against interference, logical tampering and bypass

Security domains are supported by the Java Card platform used by the TOE underlying NXP J3E120_M65 (JCOP2.4.2R3) platform. The JCOP platform provides protection against physical attack and performs self tests as described in [JCOP-ST].

The JCOP platform protects the TOE against malfunctions that are caused by exposure to operating conditions that may cause a malfunction. This includes hardware resets and operation outside the specified norms.

The IDeal Pass v2 - SAC/EAC JC ePassport v4.0.0 Applet uses transient memory where a hardware reset always reverts the IDeal Pass v2 - SAC/EAC JC ePassport v4.0.0 Applet into an unauthenticated state.

The implementation of this security function contributes to:

- FPT_FLS.1 Failure with preservation of secure state
- FPT_TST.1 TSF testing
- FPT_PHP.3 Resistance to physical attack

7.4 SF.AC Access control / Storage and protection of logical travel document data

SF.AC.1 Access control / Storage and protection of logical travel document data

The TOE provided access control, storage and protection of logical travel document data including access control to MRTD data. The TOE implements the subjects, objects, security attributes and rules according to the security attribute based access control. Access control is enforced by the APDU methods as specified in the interface defined in the functional specification.

The implementation of this security function contributes to:

- FDP_ACC.1 Subset access control Basic Access Control
- FDP_ACF.1 Security attribute based access control Basic Access Control
- FDP_UIT.1 Data exchange integrity MRTD
- FDP_UCT.1 Basic data exchange confidentiality MRTD

7.5 SF.SM Secure Messaging

SF.SM.1 Secure Messaging

Secure messaging MAC and ENC operations are performed by the TOE's platform.

In PERSONALISATION life-cycle state the TOE supports 3DES or AES secure messaging in ENC_MAC mode, after a successful mutual authentication between TOE and Personalisation Agent terminal have been accomplished (see SF.I&A.4):

- ICAO secure messaging protocol defined in [ICAO-9303] for 112 bits 3DES with pre-installed MAC, ENC (and KEK) keys as Personalisation Agent Key set.
- ISO18013 BAP secure messaging defined in [ISO18013-3] for AES-128, 192 or 256 bits using AES secure messaging (CMAC, IV value, tags etc.) as specified in EAC TR-03110 [TR-03110-1] with pre-installed MAC, ENC (and KEK) keys as Personalisation Agent Key set.

In OPERATIONAL life-cycle state the TOE runs secure messaging in ENC_MAC mode uses 112 bit Triple-DES in CBC mode only after successful BAC authentication. The MAC is calculated according to the Retail MAC cryptographic algorithm specified in [ISO9797], MAC algorithm 3, block cipher DES, Sequence Message Counter, padding mode 2. Secure messaging in ENC_MAC mode is established during BAC and is based on SF.CF.1, 6 and 8.

The implementation of this security function contributes to:

- FCS_COP.1/ENC: Encryption/Decryption 3DES
- FCS_COP.1/MAC: Cryptographic operation Retail MAC
- FDP_UCT.1 Basic data exchange confidentiality
- FDP_UIT.1 Data exchange integrity

SF.SM.2 Secure Messaging – Re-authentication

In OPERATIONAL life-cycle state, the Retail MAC for 3DES is part of every APDU command/response when secure messaging is active after a successful BAC authentication has been accomplished. Re-authentication after reset of the SM protocol is assured by accepting only valid mandatory MAC cryptograms.

In PERSONALISATION life-cycle state either the Retail MAC for 3DES or the CMAC for AES are part of every APDU command/response when secure messaging is active after a successful mutual authentication between TOE and Personalisation Agent has been accomplished. Re-authentication after reset of the SM protocol is assured by accepting only valid (mandatory) MAC or CMAC cryptograms.

The implementation of this security function contributes to:

• FIA_UAU.6 Re-authenticating – Re-authenticating of Terminal by the TOE

IDeal Pass v2 - SAC/EAC JC ePassport 4.0.0 (BAC configuration)

7.6 SF.LCM Security and life cycle management

For the IDeal Pass v2 - SAC/EAC JC ePassport 4.0.0 the following life-cycle phases have been identified:

- 1. Manufacturing phase
- 2. Personalisation phase
- 3. Operational phase
- 4. Termination phase

The life-time phases are reflected within the IDeal Pass v2 - SAC/EAC JC ePassport applet by an internal life-cycle state machine and supports the following life-cycle states:

- 1. Not instantiated (applet resides in EEPROM or ROM)
- 2. PRE-PERSONALISATION state
- 3. PERSONALISATION state
- 4. OPERATIONAL state
- 5. TERMINATED state (irreversibly)

Life-cycle phase	Life-cycle state	Role
	(maintained by applet)	
Manufacturing phase	-	IC Manufacturer
	(Applet not instantiated)	
	-	MRTD Manufacturer
	(Applet not instantiated)	(Platform initialisation)
	PRE-PERSONALISATION	MRTD Manufacturer
		(Pre-personalisation)
Personalisation phase	PERSONALISATION	Personalisation Agent
Operational phase	OPERATIONAL	Basic or Extended Inspection
		system
Termination phase	TERMINATED	None

Each life-cycle phase (or state) has its typical user acting as role holder.

Table 5: Life-cycle phases and states

All role holders in Manufacturing, Pre-Personalisation and Personalisation phases are Identified by cryptographic authentication keys. In Operational phase the BAC password is required to authenticate the Basic or Extended Inspection System in order to get access to the non-sensitive ICAO LDS datagroups.

The IDeal Pass v2 - SAC/EAC JC ePassport Applet maintains the internal life-cycle state the moment that the applet is installed. This state, together with the access control mechanisms force the Terminal into a specific role, for the pre-personalisation and subsequent, personalisation and operational phases. The phases (and corresponding life-cycle states) are controlled by APDU commands. The life-cycle phase and state transitions are irreversible.

In case the TOE has detected an integrity error or perturbation attack, all MRTD functionality is permanently blocked.

SF.LCM.1

Management of phases, roles and MRTD life-cycle states – Manufacturing phase

This security feature supports the management of roles and life-cycle state during Manufacturing phase.

The implementation of this security function contributes to:

- FMT_SMF.1 Specification of Management Functions (Initialization part)
- FMT_SMR.1.1 Security roles (Manufacturer)
- FMT_MTD.1/INI_ENA Management of TSF data Writing of Initialization Data and Pre-personalization Data
- FMT_MTD.1/INI_DIS Management of TSF data Disabling of Read Access to Initialization Data and Pre-personalization Data

SF.LCM.2

Management of phases, roles and MRTD life-cycle states – Personalisation phase

This security feature supports the management of roles and life-cycle state during Personalisation phase.

The implementation of this security function contributes to:

- FMT_SMF.1 Specification of Management Functions (Personalization)
- FMT_SMR.1.1 Security roles (Personalization Agent)
- FMT_MTD.1/KEY_WRITE (Management of TSF data Key Write) Restriction of the ability to write (load) the Active Authentication Private Key, the BAC keys or refresh the Personalisation Agent Key Set to the Personalisation Agent in PERSONALISATION life-cycle state.

SF.LCM.4 Protection of test features

The test features of the JCOP platform are protected by ways described in JCOP ST and guidance documentation. The IDeal Pass v2 - SAC/EAC JC ePassport Applet does not have any dedicated test features implemented.

The platform implementation provides this security function and contributes to:

- FMT_LIM.1 Limited capabilities
- FMT_LIM.2 Limited availability

SF.LCM.5 Protection of keys and BAC password

In the TOE's PRE-PERSONALISATION life-cycle state the personalisation Agent Key Set is installed on the TOE's platform and protected by the platform.

In all other TOE life-cycle states the Personalization Agent Key set (MAC, ENC, KEK), the BAC keys (derived from MRZ) and the Active Authentication Private Key are also protected from disclosure. The IDeal Pass v2 - SAC/EAC JC ePassport Applet only stores keys in Java Card specified Key structures, which are protected by JCOP platform.

The implementation of this security function contributes to:

- FMT_MTD.1/KEY_READ Management of TSF data Key Read
- FPT_EMSEC.1 TOE emanation

SF.LCM.6 IC Identification data

During initialisation the IDeal Pass v2 - SAC/EAC JC ePassport Applet is installed and initiated with the

Pre-Personalisation Agent key and the IC Identification data.

The INSTALL for INSTALL method of the JCOP platform will be used to store the IC Identification data.

 FAU_SAS.1 Audit storage The audit records are usually write-only-once data of the travel document (see FMT_MTD.1/INI_ENA, FMT_MTD.1/INI_DIS).

8 Annex

8.1 Glossary

Term	Definition
Active Authentication	Security mechanism defined in [ICAO-9303]. Option by which means the MTRD's chip proves and the inspection system verifies the identity and authenticity of the MTRD's chip as part of a genuine MRTD issued by a known State of organization.
Application note	Optional informative part of the PP containing sensitive supporting information that is considered relevant or useful for the construction, evaluation, or use of the TOE (cf. CC part 1, section B.2.7).
Audit records	Write-only-once non-volatile memory area of the MRTDs chip to store the Initialization Data and Pre-personalization Data.
Authenticity	Ability to confirm the MRTD and its data elements on the MRTD's chip were created by the issuing State or Organization
Basic Access Control (BAC)	Security mechanism defined in [ICAO-9303] by which means the MTRD's chip proves and the inspection system protect their communication by means of secure messaging with Basic Access Keys (see there).
Basic Inspection System (BIS)	A terminal that uses the Standard Inspection Procedure to authenticate itself to the MRTD chip using BAC or PACE. The Standard ePassport Inspection Procedure does not authenticate the terminal as inspection system. A basic inspection system is only authorized to access less-sensitive data contained in an ICAO compliant ePassport Application.
Basic Inspection System (BIS)	An inspection system which implements the terminals part of the Basic Access Control Mechanism and authenticates themselves to the MRTD's chip using the Document Basic Access Keys drawn form printed MRZ data for reading the logical MRTD.
Biographical data (bio data).	The personalized details of the bearer of the document appearing as text in the visual and machine readable zones on the biographical data page of a passport book or on a travel card or visa.
biometric reference data	Data stored for biometric authentication of the MRTD holder in the MRTD's chip as (i) digital portrait and (ii) optional biometric reference data.

Term	Definition
Certificate chain	Hierarchical sequence of Inspection System Certificate (lowest level), Document Verifier Certificate and Country Verifying Certification Authority Certificates (highest level), where the certificate of a lower lever is signed with the private key corresponding to the public key in the certificate of the next higher level. The Country Verifying Certification Authority Certificate is signed with the private key corresponding to the public key it contains (self-signed certificate).
Counterfeit	An unauthorized copy or reproduction of a genuine security document made by whatever means.
Country Signing CA Certificate (C_{CSCA})	Self-signed certificate of the Country Signing CA Public Key (KPu CSCA) issued by CSCA stored in the inspection system.
Document Basic Access Keys	Pair of symmetric Triple-DES keys used for secure messaging with encryption (key KENC) and message authentication (key KMAC) of data transmitted between the MRTD's chip and the inspection system [ICAO-9303]. It is drawn from the printed MRZ of the passport book to authenticate an entity able to read the printed MRZ of the passport book.
Document Security Object (SO _D)	A RFC3369 CMS Signed Data Structure, signed by the Document Signer (DS). Carries the hash values of the LDS Data Groups. It is stored in the MRTD's chip. It may carry the Document Signer Certificate (CDS). [ICAO-9303]
Eavesdropper	A threat agent with low attack potential reading the communication between the MRTD's chip and the inspection system to gain the data on the MRTD's chip.
Enrolment	The process of collecting biometric samples from a person and the subsequent preparation and storage of biometric reference templates representing that person's identity. [ICAO-9303]
Extended Access Control	Security mechanism identified in [ICAO-9303] by which means the MTRD's chip (i) verifies the authentication of the inspection systems authorized to read the optional biometric reference data, (ii) controls the access to the optional biometric reference data and (iii) protects the confidentiality and integrity of the optional biometric reference data during their transmission to the inspection system by secure messaging. The Personalization Agent may use the same mechanism to authenticate themselves with Personalization Agent Authentication Private Key and to get write and read access to the logical MRTD and TSF data.
Forgery	Fraudulent alteration of any part of the genuine document, e.g. changes to the biographical data or the portrait.

Term	Definition
Global Interoperability	The capability of inspection systems (either manual or automated) in different States throughout the world to exchange data, to process data received from systems in other States, and to utilize that data in inspection operations in their respective States. Global interoperability is a major objective of the standardized specifications for placement of both eye-readable and machine readable data in all MRTDs. [ICAO-9303]
IC Dedicated Support Software	That part of the IC Dedicated Software (refer to above) which provides functions after TOE Delivery. The usage of parts of the IC Dedicated Software might be restricted to certain phases.
IC Dedicated Test Software	That part of the IC Dedicated Software (refer to above) which is used to test the TOE before TOE Delivery but which does not provide any functionality thereafter.
Impostor	A person who applies for and obtains a document by assuming a false name and identity, or a person who alters his or her physical appearance to represent himself or herself as another person for the purpose of using that person's document.
Improperly documented person	A person who travels, or attempts to travel with: (a) an expired travel document or an invalid visa; (b) a counterfeit, forged or altered travel document or visa; (c) someone else's travel document or visa; or (d) no travel document or visa, if required. [ICAO-9303]
Initialization Data	Any data defined by the TOE Manufacturer and injected into the non-volatile memory by the Integrated Circuits manufacturer (Phase 2). These data are for instance used for traceability and for IC identification as MRTD's material (IC identification data).
Inspection	The act of a State examining an MRTD presented to it by a traveler (the MRTD holder) and verifying its authenticity. [ICAO-9303]
Inspection system (IS)	A technical system used by the border control officer of the receiving State (i) examining an MRTD presented by the traveler and verifying its authenticity and (ii) verifying the traveler as MRTD holder.
Integrated circuit (IC)	Electronic component(s) designed to perform processing and/or memory functions. The MRTD's chip is a integrated circuit.
Integrity	Ability to confirm the MRTD and its data elements on the MRTD's chip have not been altered from that created by the issuing State or Organization
Issuing Organization	Organization authorized to issue an official travel document (e.g. the United Nations Organization, issuer of the Laissez-passer). [ICAO-9303]]
Issuing State	The Country issuing the MRTD. [ICAO-9303]

Term	Definition
Logical Data Structure (LDS)	The collection of groupings of Data Elements stored in the optional capacity expansion technology [ICAO-9303]. The capacity expansion technology used is the MRTD's chip.
Logical MRTD	Data of the MRTD holder stored according to the Logical Data Structure [ICAO-9303] as specified by ICAO on the contactless integrated circuit. It presents contactless readable data including (but not limited to) personal data of the MRTD holder
	the digital Machine Readable Zone Data (digital MRZ data, DG1), the digitized portraits (DG2), the biometric reference data of finger(s) (DG3) or iris image(s) (DG4) or both and
	the other data according to LDS (DG5 to DG16).
Logical travel document	Data stored according to the Logical Data Structure as specified by ICAO in the contactless integrated circuit including (but not limited to) data contained in the machine-readable zone (mandatory), digitized photographic image (mandatory) and fingerprint image(s) and/or iris image(s) (optional).
Machine readable travel document (MRTD)	Official document issued by a State or Organization which is used by the holder for international travel (e.g. passport, visa, official document of identity) and which contains mandatory visual (eye readable) data and a separate mandatory data summary, intended for global use, reflecting essential data elements capable of being machine read. [ICAO-9303]
Machine readable visa (MRV):	A visa or, where appropriate, an entry clearance (hereinafter collectively referred to as visas) conforming to the specifications contained herein, formulated to improve facilitation and enhance security for the visa holder. Contains mandatory visual (eye readable) data and a separate mandatory data summary capable of being machine read. The MRV is normally a label which is attached to a visa page in a passport.[ICAO-9303]
Machine readable zone (MRZ)	Fixed dimensional area located on the front of the MRTD or MRP Data Page or, in the case of the TD1, the back of the MRTD, containing mandatory and optional data for machine reading using OCR methods. [ICAO-9303]
Machine-verifiable biometrics feature	A unique physical personal identification feature (e.g. an iris pattern, fingerprint or facial characteristics) stored on a travel document in a form that can be read and verified by machine.

Term	Definition
MRTD application	Non-executable data defining the functionality of the operating system on the IC as the MRTD's chip. It includes
	the file structure implementing the LDS [ICAO-9303],
	the definition of the User Data, but does not include the User Data itself (i.e. content of DG1 to DG13 and DG 16) and
	the TSF Data including the definition the authentication data but except the authentication data itself.
MRTD Basic Access Control	Mutual authentication protocol followed by secure messaging between the inspection system and the MRTD's chip based on MRZ information as key seed and access condition to data stored on MRTD's chip according to LDS.
MRTD holder	The rightful holder of the MRTD for whom the issuing State or Organization personalized the MRTD.
MRTD's Chip	A contactless or contact based integrated circuit chip complying with ISO/IEC 14443 and programmed according to the Logical Data Structure as specified by ICAO, [ICAO-9303].
MRTD's chip Embedded Software	Software embedded in a MRTD's chip and not being developed by the IC Designer. The MRTD's chip Embedded Software is designed in Phase 1 and embedded into the MRTD's chip in Phase 2 of the TOE life-cycle.
Optional biometric reference data	Data stored for biometric authentication of the MRTD holder in the MRTD's chip as (i) encoded finger image(s) (DG3) or (ii) encoded iris image(s) (DG4) or (iii) both. Note that the European commission decided to use only finger print and not to use iris images as optional biometric reference data.
Passive authentication	(i) verification of the digital signature of the Document Security Object and (ii) comparing the hash values of the read LDS data fields with the hash values contained in the Document Security Object.
Personalization	The process by which the portrait, signature and biographical data are applied to the document.
Personalization Agent	The agent acting on the behalf of the issuing State or organisation to personalize the MRTD for the holder by (i) establishing the identity the holder for the biographic data in the MRTD, (ii) enrolling the biometric reference data of the MRTD holder i.e. the portrait, the encoded finger image(s) or (ii) the encoded iris image(s) and (iii) writing these data on the physical and logical MRTD for the holder.
Personalization Agent Authentication Information	TSF data used for authentication proof and verification of the Personalization Agent.

Term	Definition
Personalization Agent Authentication Key	Symmetric cryptographic key used (i) by the Personalization Agent to prove their identity and get access to the logical MRTD according to the SFR FIA_UAU.4/BT FIA_UAU.6/BT and FIA_API.1/SYM_PT and (ii) by the MRTD's chip to verify the authentication attempt of a terminal as Personalization Agent according to the SFR FIA_UAU.4, FIA_UAU.5 and FIA_UAU.6.
Physical travel document	 Travel document in form of paper, plastic and chip using secure printing to present data including (but not limited to) biographical data, data of the machine-readable zone, photographic image and other data.
Pre-personalization Data	Any data that is injected into the non-volatile memory of the TOE by the MRTD Manufacturer (Phase 2) for traceability of non-personalized MRTD's and/or to secure shipment within or between life cycle phases 2 and 3. It contains (but is not limited to) the Personalization Agent Key Pair and Chip Life-Cycle Production data (CPLC data).
Receiving State	The Country to which the MRTD holder is applying for entry. [ICAO-9303]
reference data	Data enrolled for a known identity and used by the verifier to check the verification data provided by an entity to prove this identity in an authentication attempt.
secondary image	A repeat image of the holder's portrait reproduced elsewhere in the document by whatever means.
secure messaging in encrypted mode	Secure messaging using encryption and message authentication code according to ISO/IEC 7816-4
Skimming	Imitation of the inspection system to read the logical MRTD or parts of it via the contactless or contact based communication channel of the TOE without knowledge of the printed MRZ data.
Terminal Authorization	Intersection of the Certificate Holder Authorizations of the Inspection System Certificate, the Document Verifier Certificate and Country Verifier Certification Authority which shall be valid for the Current Date.
Travel document	A passport or other official document of identity issued by a State or organi- zation, which may be used by the rightful holder for international travel. [ICAO- 9303]
Traveler	Person presenting the MRTD to the inspection system and claiming the identity of the MRTD holder.
TSF data	Data created by and for the TOE, that might affect the operation of the TOE (CC part 1).

IDeal Pass v2 - SAC/EAC JC ePassport 4.0.0 (BAC configuration)

Term	Definition
Unpersonalised MRTD	MRTD material prepared to produce an personalized MRTD containing an initialized and pre-personalized MRTD's chip.
User data	Data created by and for the user, that does not affect the operation of the TSF (CC part 1).
Verification	The process of comparing a submitted biometric sample against the biometric reference template of a single enrollee whose identity is being claimed, to determine whether it matches the enrollee's template. [ICAO-9303]
Verification data	Data provided by an entity in an authentication attempt to prove their identity to the verifier. The verifier checks whether the verification data match the reference data known for the claimed identity.

8.2 Abbreviations

CC	Common Criteria, see [CC]
EAL	Evaluation Assurance Level
PP	Protection Profile
ST	Security Target
SEF	Security Enforcing Functions
SOF	Strength Of Function
TOE	Target of Evaluation
TSF	TOE Security Functions

8.3 References

Reference	Description
[AIS20V1]	Funktionalitätsklassen und Evaluationsmethodologie für deterministische Zufallszahlengeneratoren, Version 2.0, 02.12.1999
[AIS20V2]	Anwendungshinweise und Interpretationen zum Schema, AIS 20: Funktionalitaetsklassen und Evaluationsmethodologie fuer deterministische Zufallszahlengeneratoren, Version 2.1, 02.12.2011, Bundesamt fuer Sicherheit in der Informationstechnik.
[ANSSI-FRP256V1]	Avis relatif aux paramètres de courbes elliptiques définis par l'Etat français NOR: PRMD1123151V (Le 18 avril 2012)- ANSSI (http://www.ssi.gouv.fr/).
[BAC-PP]	Protection Profile - Machine Readable Travel Document with "ICAO Application", Basic Access Control, BSI-PP-0055, Version 1.10, 25th March. 2009
[CC-1]	Common Criteria for Information Technology Security Evaluation, Part 1:Introduction and General Model; CCMB-2012-09-001, Version 3.1, Revision 4, September 2012
[CC-2]	Common Criteria for Information Technology Security Evaluation, Part 2:Security Functional Requirements; CCMB-2012-09-002, Version 3.1, Revision 4, September 2012
[CC-3]	Common Criteria for Information Technology Security Evaluation, Part 3:Security Assurance Requirements; CCMB-2012-09-003, Version 3.1, Revision 4, September 2012
[CEM]	The Common Methodology for Information Technology Security Evaluation (CEM), Evaluation Methodology; CCMB-2012-09-004, Version 3.1, Revision 4, September 2012
[DH]	Rescorla, Eric, RFC 2631: Diffie-Hellman key agreement method, 1999
[EAC-PP]	Common Criteria Protection Profile Machine Readable Travel Document with "ICAO Application", Extended Access Control, BSI-PP-0056, Version 1.10, 25th March 2009
[EAC-PP-V2]	Common Criteria Protection Profile - Machine Readable Travel Document with "ICAO Application", Extended Access Control, BSI-PP-0056-V2, Version 1.3.2. December 5th, 2012
[FIPS 186-2]	FIPS PUB 186-2, Digital Signature Standard (DSS), 2000 January 27
[FIPS46]	Federal Information Processing Standards Publication FIPS PUB 46-3, Data Encryption Standard (DES), Reaffirmed 1999 October 25, U.S. department of Commerce/National Institute of Standards and Technology
[ICAO-9303]	ICAO 9303: Machine Readable Travel Documents Part 3: Machine readable passport, Vol. 2: Specifications for Electronically Enabled MRTDs with Biometric Identification Capability – Third Edition 2008 - International Civil Aviation Organization (ICAO)
[IC-PP]	PP conformant to Smartcard IC Platform Protection Profile, Version 1.0, July 2001; registered and certified by Bundesamt für Sicherheit in der Informationstechnik (BSI) under the reference BSI-PP-0002-2001
[ISO15946-1]	ISO/IEC 15946-1. Information technology – Security techniques – Cryptographic techniques based on elliptic curves – Part 1: General, 2002

Reference	Description
[ISO15946-2]	ISO/IEC15946-2. Information technology – Security techniques – Cryptographic techniques based on elliptic curves – Part 2: Digital signatures, 2002.
[ISO15946-3]	ISO/IEC 15946: Information technology — Security techniques — Cryptographic techniques based on elliptic curves — Part 3: Key establishment, 2002
[ISO18013-3]	ISO/IEC 18013-3: Information technology — Personal identification — ISO- compliant driving licence. Part 3: Access control, authentication and integrity validation, 2009-03-01 Including ISO/CEI 18013-3/AC1:2011, TECHNICAL CORRIGENDUM 1, Published 2011-12-01
[ISO9797]	ISO/IEC 9797-1:1999, Information technology —Security techniques — Message Authentication Codes (MACs) — Part 1: Mechanisms using a block cipher.
[JAVA-3.0.1]	Application Programming Interface Java Card(tm) Platform, Version 3.0.1, Classic Edition, May 2009, Sun Microsystems, Inc.
[JCOP-ADM]	JCOP V2.4.2 Revision 3 Secure Smart Card Controller - Administrator Manual for NXP J3E145_M64, J3E120_M65, J3E082_M65, J2E145_M64, J2E120_M65, J2E082_M65, J3E081_M64, J3E081_M66, J2E081_M64, J3E081_M64_DF, J3E081_M66_DF, J3E016_M64, J3E041_M64, J3E016_M66, J3E041_M66, J3E016_M64_DF, J3E041_M64_DF, J3E016_M66_DF and J3E041_M66_DF Secure Smart Card Controller Revision 3
[JCOP-ST]	Rev.0.5, 16 July 2013, NXP (NSCIB-CC-13-37760) Security Target JCOP2.4.2R3 NXP J3E145_M64, J3E120_M65, J3E082_M65, J2E145_M64, J2E120_M65 and J2E082_M65 Secure Smart Card Controller Revision 3 Rev. 01.01 — 25th July 2013, NXP (NSCIB-CC-13-37760)
[JCOP-UM]	JCOP V2.4.2 Revision 3 Secure Smart Card Controller - User manual for NXP J3E145_M64, J3E120_M65, J3E082_M65, J2E145_M64, J2E120_M65, J2E082_M65, J3E081_M64, J3E081_M66, J2E081_M564, J3E081_M64_DF, J3E081_M66_DF, J3E016_M64, J3E041_M64, J3E016_M66, J3E041_M66, J3E041_M66_DF, J3E041_M64_DF, J3E016_M66_DF and J3E041_M66_DF Secure Smart Card Controller Revision 3 Rev.0.6, 16 July 2013, NXP (NSCIB-CC-13-37760)
[KS2011]	A proposal for: Functionality classes for random number generators, Version 2.0, September 18, 2011 - W. Killmann, W. Schindler
[NIST-180-4]	NIST. FIPS 180-4, Secure Hash Standard, February 2011.
[NIST-186-3]	NIST. Digital Signature Standard (DSS), FIPS 186-3, 2009
[NIST-197]	NIST. Specification for the Advanced Encryption Standard (AES), FIPS PUB 197, 2001
[NIST-800-38B]	NIST. Recommendation for Block Cipher Modes of Operation: The CMAC Mode for Authentication, Special Publication 800-38B, 2005
[RFC-5639]	Lochter, Manfred; Merkle, Johannes. Elliptic Curve Cryptography (ECC) Brainpool Standard Curves and Curve Generation, RFC 5639, 2010

IDeal Pass v2 - SAC/EAC JC ePassport 4.0.0 (BAC configuration)

2014-01-22

Reference	Description
[SIC-PP]	Security IC Platform Protection Profile, Version 1.0, June 2007; registered and certified BSI (Bundesamt für Sicherheit in der Informationstechnik) under the reference BSI-PP-0035-2007
[ST-BAC]	7301-9302-107 Security Target IDeal Pass v2 SAC/EAC JC ePassport 4.0.0 (BAC configuration) - Morpho
[ST-SAC-EAC]	7301-9301-107 Security Target IDeal Pass v2 SAC/EAC JC ePassport 4.0.0 (SAC/EAC configuration) - Morpho
[TR-02102]	TR-02102 Technische Richtlinie Kryptographische Algorithmen und Schlüssellängen, Version 2013.02, January 9 th 2013 by BSI
[TR-03110-1]	Technical Guideline TR-03110-1, Advanced Security Mechanisms for Machine Readable Travel Documents –Part 1 – eMRTDs with BAC/PACEv2 and EACv1, Version 2.10, 20.03.2012
[TR-03110-3]	TR-03110-3 Advanced Security Mechanisms for Machine Readable Travel Documents – Part 3: Common Specifications, version 2.10, 2012-03-07 by BSI
[TR-03111]	Technical Guideline TR-03111: Elliptic Curve Cryptography Based on ISO 15946, Version 1.00 Bundesamt für Sicherheit in der Informationstechnik (BSI)