

Security Target 'CardOS V6.1 ID R1.0' *Rev. 1.00R, Edition 12/2024*

Contents

1 1.1 1.2 1.3 1.4 1.5	About this DocumentRevision HistoryAcronymsTerms and DefinitionsList of TablesList of Figures	2 2 3 4 4
2 2.1 2.2 2.3 2.3.1 2.3.2 2.3.3 2.3.4 2.3.5 2.4 2.4.1 2.4.2 2.4.2.1 2.4.2.2 2.4.2.3	ST Introduction (ASE_INT) ST Reference TOE Reference TOE Overview Usage and major security features of the TOE TOE Type File System of the TOE Non-TOE hardware/software/firmware Conformance to eIDAS TOE Description Life Cycle Phases Mapping TOE Boundaries TOE Physical Boundaries TOE Logical Boundaries TOE Delivery Format	5 5 6 7 7 8 8 10 13 13 13 13 13
3 3.1 3.2 3.3 3.4	Conformance ClaimCC Conformance ClaimsPP ClaimsPackage ClaimsConformance Claim Rationale	14 14 14 15 15
4 4.1 4.2 4.2.1	Security Problem Definition Assets and External Entities	17 17 21 21
4.2.2 4.2.3 4.2.4 4.2.5 4.2.6 4.2.7 4.2.8 4.2.9 4.2.10 4.2.11 4.2.12 4.2.13 4.2.14	T.Eavesdropping (Eavesdropping on the communication between the TOE and the PACE terminal) T.Tracing (Tracing travel document) T.Forgery (Forgery of Data) T.Abuse-Func (Abuse of Functionality) T.Information_Leakage (Information Leakage from travel document) T.Phys-Tamper (Physical Tampering) T.Malfunction (Malfunction due to Environmental Stress) T.Read_Sensitive_Data (Read the sensitive biometric reference data) T.Counterfeit (Counterfeit of travel document chip data) T.SCD_Divulg (Storing, copying and releasing of the signature creation data) T.Hack_Phys (Physical attacks through the TOE interfaces) T.SVD_Forgery (Forgery of the signature verification data)	21 22 22 23 23 24 25 25 25 25 25 25

4.2.15 4.2.17 4.3 4.3.1 4.3.2 4.3.3 4.3.4 4.3.5 4.3.5 4.3.6 4.3.7 4.3.8 4.3.9 4.3.10 4.3.10 4.3.11 4.4 4.4.1 4.4.2 4.4.3 4.4.4 4.4.5	T.SigF_Misuse (Misuse of the signature creation function of the TOE)T.DTBS_Forgery (Forgery of the DTBS/R)T.Sig_Forgery (Forgery of the electronic signature)Organizational Security PoliciesP.Manufact (Manufacturing of the travel document's chip)P.Pre-Operational (Pre-operational handling of the travel document)P.Card_PKI (PKI for Passive Authentication (issuing branch))P.Trustworthy_PKI (Trustworthiness of PKI)P.Terminal (Abilities and trustworthiness of terminals)P.Sensitive_Data (Privacy of sensitive biometric reference data)P.CSP_QCert (Qualified certificate)P.QSign (Qualified electronic signatures)P.Sigy_SSCD (TOE as secure signature creation device)P.Sig_Non-Repud (Non-repudiation of signatures)AssumptionsA.Passive_Auth (PKI for Passive Authentication)A.Insp_Sys (Inspection Systems for global interoperability)A.Auth_PKI (PKI for Inspection Systems)A.CGA (Trustworthy certificate generation application)A.SCA (Trustworthy signature creation application)	26 26 26 26 27 27 27 27 27 28 28 28 29 29 29 29 29 29 30 30 30 30 30
4.4.6	A.Env_Admin (Environment for administrator)	31
4.4.7	A.Env_Mass_Signature (Environment for a mass signature TOE)	31
5 5.1	Security Objectives Security Objectives for the TOE	32 32
5.1.1	OT.Data_Integrity (Integrity of Data)	32
5.1.2	OT.Data_Authenticity (Authenticity of Data)	32
5.1.3	OT.Data_Confidentiality (Confidentiality of Data)	33
5.1.4	OT.Tracing (Tracing travel document)	33
5.1.5	OT.Prot_Abuse-Func (Protection against Abuse of Functionality)	33
5.1.6	OT.Prot_Inf_Leak (Protection against Information Leakage)	33
5.1.7	OT.Prot_Phys-Tamper (Protection against Physical Tampering)	34
5.1.8	OT.Prot_Malfunction (Protection against Malfunctions)	34
5.1.9	OT.Identification (Identification of the TOE)	34
5.1.10	OT.AC_Pers (Access Control for Personalisation of logical MRTD)	34
5.1.11	OT.Sens_Data_Conf (Confidentiality of sensitive biometric reference data).	35
5.1.12	OT.Chip_Auth_Proof (Proof of the travel document's chip authenticity)	35
5.1.13	OT.AA_Proof (Proof of the travel document's chip authenticity)	36
5.1.14	OT.Lifecycle_Security (Lifecycle security)	36
5.1.15	OT.SCD/SVD_Auth_Gen (Authorised SCD/SVD generation)	36
5.1.16	OT.SCD_Unique (Uniqueness of the signature creation data)	36 36
5.1.17	OT.SCD_SVD_Corresp (Correspondence between SVD and SCD) OT.SCD Secrecy (Secrecy of the signature creation data)	30 37
5.1.18 5.1.19	OT.ScD_Secrecy (Secrecy of the signature creation data)	37
5.1.20	OT.Sigy_SigF (Signature creation function for the legitimate signatory only)	37
5.1.20	OT.DTBS_Integrity_TOE (DTBS/R integrity inside the TOE)	37
5.1.22	OT.EMSEC_Design (Provide physical emanations security)	37
5.1.22	OT.Tamper_ID (Tamper detection)	37
5.1.25	OT.Tamper_Resistance (Tamper resistance)	37
5.1.24	OT.TOE_SSCD_Auth (Authentication proof as SSCD)	38
5.1.25	OT.TOE_SCD_Addr (Addrendication proof as SSCD)	30 38
5.1.27	OT.TOE_TC_VAD_Imp (Trusted channel of TOE for VAD import)	38
5.1.27	OT.TOE_TC_DTBS_Imp (Trusted channel of TOE for DTBS import)	38
5.1.20	Security Objectives for the Operational Environment	30 39
5.2 5.2.1	OE.Legislative_Compliance (Issuing of the travel document)	39 39
5.2.2	OE.Passive_Auth_Sign (Authentication of travel document by Signature).	39

5.2.3 5.2.4 5.2.5 5.2.6 5.2.7	OE.Personalisation (Personalisation of travel document) OE.Terminal (Terminal operating)	40 40 41 41 41
5.2.8	OE.Authoriz_Sens_Data (Authorization for Use of Sensitive Biometric Reference Data)	41
5.2.9	OE.Exam_Travel_Document (Examination of the physical part of the travel document)	42
5.2.10	OE.Prot_Logical_Travel_Document (Protection of data from the logi- cal travel document)	42
5.2.11	OE.Ext_Insp_Systems (Authorization of Extended Inspection Systems)	42
5.2.12	OE.SVD_Auth (Authenticity of the SVD)	43
5.2.13	OE.CGA_QCert (Generation of qualified certificates)	43
5.2.14	OE.SSCD_Prov_Service (Authentic SSCD provided by SSCD- provisioning service)	43
5.2.15	OE.HID VAD (Protection of the VAD)	43
5.2.16	OE.HID TC VAD Exp (Trusted channel of HID for VAD export)	43
5.2.17	OE.DTBS Intend (SCA sends data intended to be signed)	44
5.2.18	OE.DTBS Protect (SCA protects the data intended to be signed)	44
5.2.19	OE.SCA TC DTBS Exp (Trusted channel of SCA for DTBS export)	44
5.2.20	OE.Signatory (Security obligation of the signatory)	45
5.2.21	OE.Dev_Prov_Service (Authentic SSCD provided by SSCD Provisioning Service)) 45
5.2.22	OE.CGA SSCD Auth (Pre-initialization of the TOE for SSCD authentication)	45
5.2.23	OE.CGA TC SVD Imp (CGA trusted channel for SVD import)	45
5.2.24	OE.Env Admin (Administrator works in trusted environment)	46
5.2.25	OE.Env_Mass_Signature (Mass signatures are generated intrusted environment only)	46
5.3		
J.J.	Security Objective Rationale	47
	Security Objective Rationale	47 47
5.3.1 5.3.2	Security Objective Rationale	47 47 47
5.3.1	Security Objectives Backtracking	47
5.3.1 5.3.2	Security Objectives Backtracking	47 47
5.3.1 5.3.2 6	Security Objectives Backtracking	47 47 57
5.3.1 5.3.2 6 7	Security Objectives Backtracking	47 47 57 58
5.3.1 5.3.2 6 7.1	Security Objectives Backtracking Security Objectives Sufficiency Extended Components Definition Security Requirements (ASE_REQ) Elliptic curves used	47 47 57 58 58
5.3.1 5.3.2 6 7.1 7.2 7.3 7.4	Security Objectives Backtracking Security Objectives Sufficiency Extended Components Definition Security Requirements (ASE_REQ) Elliptic curves used RSA key support	47 47 57 58 58 59
5.3.1 5.3.2 6 7 7.1 7.2 7.3	Security Objectives Backtracking Security Objectives Sufficiency Extended Components Definition Security Requirements (ASE_REQ) Elliptic curves used RSA key support Hash functions implemented Security attributes Keys and certificates	47 47 57 58 59 59 60 61
5.3.1 5.3.2 6 7.1 7.2 7.3 7.4	Security Objectives Backtracking Security Objectives Sufficiency Extended Components Definition Security Requirements (ASE_REQ) Elliptic curves used RSA key support Hash functions implemented Security attributes	47 47 57 58 58 59 59 60
5.3.1 5.3.2 6 7 7.1 7.2 7.3 7.4 7.5	Security Objectives Backtracking	47 47 57 58 59 59 60 61
5.3.1 5.3.2 6 7 7.1 7.2 7.3 7.4 7.5 7.6	Security Objectives Backtracking	47 47 57 58 59 59 60 61 64
5.3.1 5.3.2 6 7.1 7.2 7.3 7.4 7.5 7.6 7.6.1	Security Objectives Backtracking	47 47 57 58 59 59 60 61 64
5.3.1 5.3.2 6 7.1 7.2 7.3 7.4 7.5 7.6 7.6.1	Security Objectives Backtracking	47 47 57 58 59 59 60 61 64 64
5.3.1 5.3.2 6 7 7.1 7.2 7.3 7.4 7.5 7.6 7.6.1 7.6.1.1	Security Objectives Backtracking Security Objectives Sufficiency Extended Components Definition Security Requirements (ASE_REQ) Elliptic curves used RSA key support Hash functions implemented Security attributes Keys and certificates Security Functional Requirements for the TOE Class FCS Cryptographic support FCS_CKM.1/CA_EC Cryptographic key generation - EC Diffie-Hellman for Chip Authentication session keys FCS_CKM.1/CA_RSA Cryptographic key generation - RSA DH for Chip Authentication session keys	47 47 57 58 59 59 60 61 64 64
5.3.1 5.3.2 6 7 7.1 7.2 7.3 7.4 7.5 7.6 7.6.1 7.6.1.1	Security Objectives Backtracking	47 47 57 58 59 59 60 61 64 64 64
5.3.1 5.3.2 6 7 7.1 7.2 7.3 7.4 7.5 7.6 7.6.1 7.6.1.1 7.6.1.2 7.6.1.3	Security Objectives Backtracking Security Objectives Sufficiency	47 47 57 58 59 59 60 61 64 64 64
5.3.1 5.3.2 6 7 7.1 7.2 7.3 7.4 7.5 7.6 7.6.1 7.6.1.1 7.6.1.2	Security Objectives Backtracking Security Objectives Sufficiency Extended Components Definition Security Requirements (ASE_REQ) Elliptic curves used RSA key support Hash functions implemented Security attributes Keys and certificates Security Functional Requirements for the TOE Class FCS Cryptographic support FCS_CKM.1/CA_EC Cryptographic key generation - EC Diffie-Hellman for Chip Authentication session keys FCS_CKM.1/CA_RSA Cryptographic key generation - RSA DH for Chip Authentication session keys FCS_CKM.1/DH_PACE_EC Cryptographic key generation - EC Diffie-	47 47 57 58 59 59 60 61 64 64 64 65
5.3.1 5.3.2 6 7 7.1 7.2 7.3 7.4 7.5 7.6 7.6.1 7.6.1.1 7.6.1.2 7.6.1.3	Security Objectives Backtracking Security Objectives Sufficiency	47 47 57 58 59 59 60 61 64 64 64 65 66
5.3.1 5.3.2 6 7 7.1 7.2 7.3 7.4 7.5 7.6 7.6.1 7.6.1.1 7.6.1.2 7.6.1.3 7.6.1.4	Security Objectives Backtracking Security Objectives Sufficiency Extended Components Definition Security Requirements (ASE_REQ) Elliptic curves used RSA key support Hash functions implemented Security attributes Keys and certificates Security Functional Requirements for the TOE Class FCS Cryptographic support FCS_CKM.1/CA_EC Cryptographic key generation - EC Diffie-Hellman for Chip Authentication session keys FCS_CKM.1/CA_RSA Cryptographic key generation - RSA DH for Chip Authentication session keys FCS_CKM.1/DH_PACE_EC Cryptographic key generation - EC Diffie- Hellman for PACE session keys FCS_CKM.1/DH_PACE_RSA Cryptographic key generation - RSA DH for Chip Hellman for PACE session keys FCS_CKM.1/DH_PACE_RSA Cryptographic key generation - RSA Diffie- Hellman for PACE session keys FCS_CKM.1/DH_PACE_RSA Cryptographic key generation - RSA Diffie- Hellman for PACE session keys FCS_CKM.1/DH_PACE_RSA Cryptographic key generation - RSA Diffie-	47 47 57 58 59 59 60 61 64 64 64 64 65 66 67
5.3.1 5.3.2 6 7 7.1 7.2 7.3 7.4 7.5 7.6 7.6.1 7.6.1.1 7.6.1.2 7.6.1.3 7.6.1.4 7.6.1.5	Security Objectives Backtracking Security Objectives Sufficiency	47 47 57 58 59 59 60 61 64 64 64 64 65 66 67 68
5.3.1 5.3.2 6 7 7.1 7.2 7.3 7.4 7.5 7.6 7.6.1 7.6.1.1 7.6.1.2 7.6.1.3 7.6.1.4 7.6.1.5 7.6.1.6	Security Objectives Backtracking Security Objectives Sufficiency Extended Components Definition Security Requirements (ASE_REQ) Elliptic curves used RSA key support Hash functions implemented Security attributes Keys and certificates Security Functional Requirements for the TOE Class FCS Cryptographic support FCS_CKM.1/CA_EC Cryptographic key generation - EC Diffie-Hellman for Chip Authentication session keys FCS_CKM.1/CA_RSA Cryptographic key generation - RSA DH for Chip Authentication session keys FCS_CKM.1/DH_PACE_EC Cryptographic key generation - EC Diffie- Hellman for PACE session keys FCS_CKM.1/DH_PACE_RSA Cryptographic key generation - RSA DH for Chip Authentication session keys FCS_CKM.1/DH_PACE_RSA Cryptographic key generation - EC Diffie- Hellman for PACE session keys FCS_CKM.1/DH_PACE_RSA Cryptographic key generation - RSA Diffie- Hellman for PACE session keys FCS_CKM.1/EC (Cryptographic key generation - RSA)	47 47 57 58 59 59 60 61 64 64 64 64 65 66 65 66 66 67 68 69
5.3.1 5.3.2 6 7 7.1 7.2 7.3 7.4 7.5 7.6 7.6.1 7.6.1.1 7.6.1.2 7.6.1.2 7.6.1.3 7.6.1.4 7.6.1.5 7.6.1.6 7.6.1.7	Security Objectives Backtracking Security Objectives Sufficiency Extended Components Definition Security Requirements (ASE_REQ) Elliptic curves used RSA key support Hash functions implemented Security attributes Keys and certificates Security Functional Requirements for the TOE Class FCS Cryptographic support FCS_CKM.1/CA_EC Cryptographic key generation - EC Diffie-Hellman for Chip Authentication session keys FCS_CKM.1/CA_RSA Cryptographic key generation - RSA DH for Chip Authentication session keys FCS_CKM.1/DH_PACE_EC Cryptographic key generation - EC Diffie- Hellman for PACE session keys FCS_CKM.1/DH_PACE_RSA Cryptographic key generation - RSA DH for Chip Authentication session keys FCS_CKM.1/DH_PACE_RSA Cryptographic key generation - RSA Diffie- Hellman for PACE session keys FCS_CKM.1/EC (Cryptographic key generation - EC) FCS_CKM.1/RSA (Cryptographic key generation - RSA) FCS_CKM.1/RSA (Cryptographic key generation - RSA) FCS_CKM.4 Cryptographic key destruction	47 47 57 58 59 59 60 61 64 64 64 64 65 66 65 66 67 68 69 70
5.3.1 5.3.2 6 7 7.1 7.2 7.3 7.4 7.5 7.6 7.6.1 7.6.1.1 7.6.1.2 7.6.1.3 7.6.1.4 7.6.1.5 7.6.1.6 7.6.1.7 7.6.1.8	Security Objectives Backtracking Security Objectives Sufficiency Extended Components Definition Security Requirements (ASE_REQ) Elliptic curves used RSA key support Hash functions implemented Security attributes Keys and certificates Security Functional Requirements for the TOE Class FCS Cryptographic support FCS_CKM.1/CA_EC Cryptographic key generation - EC Diffie-Hellman for Chip Authentication session keys FCS_CKM.1/CA_RSA Cryptographic key generation - RSA DH for Chip Authentication session keys FCS_CKM.1/DH_PACE_EC Cryptographic key generation - EC Diffie- Hellman for PACE session keys FCS_CKM.1/DH_PACE_RSA Cryptographic key generation - RSA Diffie- Hellman for PACE session keys FCS_CKM.1/EC (Cryptographic key generation - EC) FCS_CKM.1/EC (Cryptographic key generation - EC) FCS_CKM.1/RSA (Cryptographic key generation - RSA) FCS_CKM.1/RSA (Cryptographic key destruction FCS_CKM.1/RSA (Cryptographic key destruction FCS_CCM.1/EC (Cryptographic key destruction FCS_CCP.1/EC (Cryptographic operation - EC)	47 47 58 58 59 59 60 61 64 64 64 65 66 65 66 67 68 69 70 70

7.6.1.12	FCS_COP.1/CA_ENC (Cryptographic operation - Symmetric Encryp-	
	tion / Decryption)	73
7.6.1.13	FCS_COP.1/CA_MAC (Cryptographic operation - MAC)	74
7.6.1.14	FCS_COP.1/PACE_ENC (Cryptographic operation - Encryption / De-	
	cryption AES)	75
7.6.1.15	FCS_COP.1/PACE_MAC (Cryptographic operation - MAC)	76
7.6.1.16	FCS_COP.1/SIG_VER_EC (Cryptographic operation - Signature verifi-	
	cation by travel document with EC)	76
7.6.1.17	FCS_COP.1/SIG_VER_RSA (Cryptographic operation - Signature verifi-	
	cation by travel document with RSA)	77
7.6.1.18	FCS_COP.1/AA_SGEN_EC (Cryptographic operation - Signature gen-	
	eration for AA with EC)	78
7.6.1.19	FCS_COP.1/AA_SGEN_RSA (Cryptographic operation - Signature gen-	
	eration for AA with RSA)	79
7.6.1.20	FCS_RNG.1 (Random number generation)	
7.6.2	Class FIA Identification and Authentication	
7.6.2.1	FIA_UID.1/PACE (Timing of identification)	
7.6.2.2	FIA UID.1 (Timing of identification)	
7.6.2.3	FIA_UAU.1/PACE (Timing of authentication)	
7.6.2.4	FIA UAU.1 (Timing of authentication)	
7.6.2.5	FIA_UAU.4/PACE (Single-use authentication mechanisms - Single-use	
,	authentication of the Terminal by the TOE)	85
7.6.2.6	FIA_UAU.5/PACE (Multiple authentication mechanisms)	
7.6.2.7	FIA_UAU.6/EAC (Re-authenticating - Re-authenticating of Terminal	
,	by the TOE)	86
7.6.2.8	FIA_UAU.6/PACE (Re-authenticating of Terminal by the TOE)	
7.6.2.9	FIA UAU.6/CA (Re-authenticating – Re-authenticating of Terminal by	0,
7.0.2.5	the TOE)	87
7.6.2.10	FIA UAU.6/Signature Creation (Re-authenticating for Signature Creation).	
7.6.2.11	FIA API.1/CA (Authentication Proof of Identity by Chip Authentication)	
7.6.2.12	FIA_API.1/AA (Authentication Proof of Identity by Active Authentication)	
7.6.2.12	FIA_AFL1/PACE (Authentication failure handling - PACE authentica-	09
7.0.2.15	tion using non-blocking authorization data)	89
7.6.2.14	FIA AFL1/RAD (Authentication failure handling – for Signatory PIN)	
7.6.2.14	FIA_AFL1/RAD (Authentication failure handling - for signatory Pin)	90
7.0.2.15	ing PIN)	90
7.6.2.16	FIA AFL1/Block PIN (Authentication failure handling – Blocking PIN)	
		91
7.6.2.17	FIA_AFL.1/AuthAdmin (Authentication failure handling - of adminis-	01
86210	trator for personalization)	
7.6.2.18	FIA_API.1 (Authentication proof of identity)	
7.6.3	Class FDP User Data Protection	92
7.6.3.1	FDP_ACC.1/TRM (Subset access control)	92
7.6.3.2	FDP_ACF.1/TRM (Security attribute based access control)	
7.6.3.3	FDP_RIP.1 (Subset residual information protection)	
7.6.3.4	FDP_UCT.1/TRM (Basic data exchange confidentiality - MRTD)	
7.6.3.5	FDP_UIT.1/TRM (Data exchange integrity - Terminal)	
7.6.3.6	FDP_ACC.1/SCD/SVD_Generation (Subset access control)	
7.6.3.7	FDP_ACF.1/SCD/SVD_Generation (Security attribute based access control) .	
7.6.3.8	FDP_ACC.1/SVD_Transfer (Subset access control)	
7.6.3.9	FDP_ACF.1/SVD_Transfer (Subset access control)	
7.6.3.10	FDP_ACC.1/Signature_Creation (Subset access control)	
7.6.3.11	FDP_ACF.1/Signature_Creation (Security attribute based access control)	
7.6.3.12	FDP_UIT.1/DTBS (Data exchange integrity – DTBS)	
7.6.3.13	FDP_SDI.2/Persistent (Stored data integrity monitoring and action)	
7.6.3.14	FDP_SDI.2/DTBS (Stored data integrity monitoring and action)	
7.6.3.15	FDP_DAU.2/SVD (Data Authentication with Identity of Guarantor)	
7.6.4	Class FTP Trusted Path/Channels	
7.6.4.1	FTP_ITC.1/PACE (Inter-TSF trusted channel after PACE)	101

7.6.4.2 7.6.4.3 7.6.5 7.6.5.1 7.6.5.2 7.6.5.3 7.6.5.4	FTP_ITC.1/SVD (Inter-TSF trusted channel)FTP_ITC.1/VAD (Inter-TSF trusted channel - TC Human Interface Device)FTP_ITC.1/DTBS (Inter-TSF trusted channel - Signature creation Application)Class FMT Security ManagementFMT_SMR.1/PACE (Security roles)FMT_SMR.1 (Security roles)FMT_LIM.1 (Limited capabilities)FMT_LIM.2 (Limited availability)	102 103 103 103 104 104
7.6.5.5	FMT_MTD.1/INI_ENA (Management of TSF data - Writing Initialization and Pre-personalization Data)	105
	Initialization and Pre-personalization Data)	
7.6.5.7 7.6.5.8	FMT_MTD.1/PA (Management of TSF data - Personalization Agent) FMT_MTD.1/CVCA_INI (Management of TSF data - Initialization of	
7.6.5.9	FMT_MTD.1/CVCA_UPD (Management of TSF data - Country Verifying	106
7.6.5.10 7.6.5.11	Certification Authority) FMT_MTD.1/DATE (Management of TSF data - Current date) FMT_MTD.1/CA_AA_PK (Management of TSF data - CA and AA Private Key) FMT_MTD.1/CAPK (Management of TSF data - Chip Authentication	107 107 108
7.6.5.12		108 109
7.6.5.14	FMT_MTD.1/RAD (Management of TSF data)	
7.6.5.15	FMT_MTD.1/Signatory (Management of TSF data)	110
7.6.5.16	FMT MTD.3 (Secure TSF data)	110
7.6.5.17	FMT_SMF.1 (Specification of Management Functions)	111
7.6.5.18	FMT MOF.1 (Management of security functions behavior)	111
7.6.5.19	FMT_MSA.1/Admin (Management of security attributes)	112
		112
7.6.5.20	FMT_MSA.1/Signatory (Management of security attributes)	
7.6.5.21	FMT_MSA.2 (Secure security attributes)	112
7.6.5.22	FMT_MSA.3 (Static attribute initialization)	113
7.6.5.23	FMT_MSA.4 (Security attribute value inheritance)	113
7.6.6	Class FAU Security Audit	114
7.6.6.1	FAU_SAS.1 (Audit storage)	114
7.6.7	Class FPT Protection of the Security Functions	114
7.6.7.1	FPT_EMS.1 (TOE Emanation)	114
7.6.7.2	FPT EMS.1/SSCD (TOE Emanation of SCD and RAD)	115
7.6.7.3	FPT_FLS.1 (Failure with preservation of secure state)	116
7.6.7.4	FPT_TST.1 (TSF testing)	116
7.6.7.5	FPT PHP.1 (Passive detection of physical attack)	117
7.6.7.6		117
	FPT_PHP.3 Resistance to physical attack Security Accuracy as Description attack	
7.7	Security Assurance Requirements for the TOE	118
7.8	Security Requirements Rationale	119
7.8.1	Security Functional Requirements Coverage	119
7.8.2	TOE Security Requirements Sufficiency	121
7.9	Satisfaction of Dependencies of Security Requirements	133
7.10	Rationale for Chosen Security Assurance Requirements	137
7.11	Security Requirements - Mutual Support and Internal Consistency	138
8	TOE Summary Specification (ASE_TSS)	139
o 8.1	TOE Security Services	139
8.1.1	User Identification and Authentication (ePass)	139
8.1.1.1	Travel document manufacturer Identification and Authentication	140
8.1.1.2	Personalization Agent Identification and Authentication	140
8.1.1.3	PACE Terminal Identification and Authentication	141
8.1.1.4	Establishing the trusted channel	142
8.1.2	User Identification and Authentication (eSign)	143
8.1.2.1	Administrator Identification and Authentication	145

8.1.2.2 8.1.2.3	Signatory Identification and Authentication	
8.1.2.4	EIS-AIP-PACE Identification and Authentication	
8.1.3	Advanced Inspection Procedure with PACE	
8.1.4	Protocols	
8.1.4.1	PACE or "PACE with CAM" protocol	
8.1.4.2	Chip Authentication Protocol v.1.	
8.1.4.3	Active Authentication Protocol	151
8.1.4.4	Terminal Authentication Protocol v.1	151
8.1.4.5	Passive Authentication	152
8.1.5	Access Control (General and ePass)	152
8.1.5.1	Read access to the data of the ePass application at phase Operational Use	153
8.1.5.2	Write access to data of the ePass application at phase Operational Use	153
8.1.5.3	General access to data	154
8.1.6	Access Control (eSign)	154
8.1.6.1	Access Control provided by the Signature_Creation_SFP	155
8.1.6.2	Access Control provided by the SCD/SVD_Generation_SFP	
8.1.6.3	Access Control provided by the SVD_Transfer_SFP	156
8.1.7	Key management	157
8.1.8	Signature Creation	158
8.1.8.1	Signature Creation with EC	158
8.1.8.2	Signature Creation with RSA	
8.1.8.3	5	
8.1.8.4	TOE generated hash values	
8.1.8.4.1	Hash last round	159
8.1.9	Test features	159
8.1.10	Protection	159
8.2	Compatibility between the Composite ST and the Platform-ST	162
8.2.1	Assurance requirements of the composite evaluation	162
8.2.2	Security objectives for the environment of the platform	
8.2.3	Usage of platform TSF by TOE TSF	
8.2.4	Conclusion	164
Α	Overview of Cryptographic Algorithms	165
Bibliograph	ny	172
Index		175

© Eviden Germany GmbH 2024. All rights reserved.

The reproduction, transmission or use of this document or its contents is not permitted without express written authority. Offenders will be liable for damages. All rights, including rights created by patent grant or registration of a utility model or design, are reserved.

Eviden Germany GmbH Otto-Hahn-Ring 6

D-81739 Munich Germany

Disclaimer of Liability

We have checked the contents of this manual for agreement with the hardware and software described. Since deviations cannot be precluded entirely, we cannot guarantee full agreement. However, the data in this manual are reviewed regularly and any necessary corrections included in subsequent editions. Suggestions for improvement are welcome.

Subject to change without notice. © Eviden Germany GmbH 2024.

1 About this Document

1.1 Revision History

Table 1.1: History of released Versions

Version	Release date	Remarks
1.00R	2024-12-20	Release Version R1.0

1.2 Acronyms

BAC

Basic Access Control

BIS-BAC

Basic Inspection System - Basic Access Control, see [BSI-CC-PP-0068-V2-2011-MA-01]

10 **CAN**

Card Access Number, see [BSI-TR-03110-1-V220], section 2.3.

DTBS

Data To Be Signed

EAC

15 Extended Access Control

MRTD

Machine Readable Travel Documents

MRZ

20

Non-block static secret key from Machine-Readable Zone, see [BSI-TR-03110-1-V220], section 2.3.

PACE

Password Authenticated Connection Establishment, see [ICAO-9303-2015], Part 11.

PIN

Personal Identification Number (equivalent to CHV)

25 PTRNG

Physical True Random Generator (short: physical RNG)

QES

Qualified Electronic Signature

RAD

30 Reference Authentication Data

SVD

Signature Verification Data

TOE

Target Of Evaluation

35 **VAD**

Verification Authentication Data

1.3 Terms and Definitions

Advanced Inspection Procedure

AIP

A specific order of authentication steps between a travel document and a terminal as required by [ICAO-TR-110], namely (i) PACE, (ii) Chip Authentication v.1, (iii) Passive Authentication with SO_D and (iv) Terminal Authentication v.1. AIP can generally be used by EIS-AIP-PACE.

Common Criteria

45

40

Set of rules and procedures for evaluating the security properties of a product Note 1 to entry: see bibliography for details on the specification of *Common Criteria*.

Evaluation Assurance Level

Set of assurance requirements for a product, its manufacturing process and its security evaluation specified by *Common Criteria*.

50 **Protection Profile**

Document specifying security requirements for a class of products that conforms in structure and content to rules specified by *Common Criteria*.

Reference Authentication Data

(RAD) data persistently stored by the TOE for authentication of the signatory.

55 Security Target

Document specifying security requirements for a particular product that conforms in structure and content to rules specified by common criteria, which may be based on one or more *Protection Profile*.

Signature Creation Data

60

65

70

75

(SCD) unique data, such as codes or private cryptographic keys, which are used by the signatory to create an electronic signature (the Directive: 2.4). Note 1 to entry: For the PPs of this standard the SCD is held in the SSCD.

Signature Verification Data

(SVD) data, such as codes or public cryptographic keys, which are used for the purpose of verifying an electronic signature (the Directive: 2.7).

Standard Inspection Procedure

SIP

A specific order of authentication steps between an travel document and a terminal as required by [ICAO-TR-110], namely (i) PACE or BAC and (ii) Passive Authentication with SOD. SIP can generally be used by BIS-PACE and BIS-BAC.

Target of Evaluation

Abstract reference in a document, such as a *Protection Profile*, for a particular product that meets specific security requirements.

TOE Security Functions

Functions implemented by the TOE to meet the requirements specified for it in a *Protection Profile* or *Security Target*.

Verification Authentication Data

(VAD) data input to an SSCD for authentication of the signatory.

1.4 List of Tables

80	1.1	History of released Versions	2
	7.1	Terminal Authentication Status	60
	7.2	Terminal Authorization	60
	7.3	Security Attributes for SSCD related SFPs	60
	7.4	Keys and certificates	61
85	7.5	Overview on authentication SFR	81
	7.6	Subjects and security attributes for access control	92
	7.7	Secure values of the combinations of security attributes	113
	7.8	Security assurance requirements: EAL4 augmented with ALC_DVS.2, ATE-DPT.2 and AVA_VAN.5	118
90	7.9	Dependencies between the SFR for the TOE	133
	7.10	Satisfaction of dependencies of security assurance requirements	137
	8.1	Relevant Platform SFRs used as services	
	8.2	Relevant Platform SFRs used as mechanisms	164
	A.1	Used Algorithms	165

35 1.5 List of Figures

5.1	Security Objective Rationale overview	47
7.1	Functional Requirement to TOE security objective mapping	120

2 ST Introduction (ASE_INT)

This section provides document management and overview information that are required by a potential user of the TOE to determine, whether the TOE fulfills her requirements.

For convenience, extensive parts that refer mainly to only one PP are marked as follows:

- PP PACE [BSI-CC-PP-0068-V2-2011-MA-01] is marginalzed with PACE
- PP PACE EAC [BSI-CC-PP-0056-V2-2012-MA-02] is marginalized with EAC
- PP SSCD [BSI-CC-PP-0059-2009-MA-02] is marginalized with SSCD
- PP SSCD KG TCCGA [BSI-CC-PP-0071-2012-MA-01] is marginalized with CGA
 - PP SSCD KG TCSCA [BSI-CC-PP-0072-2012-MA-01] is marginalized with SCA

In addition, margins SSCD, PACE or EAC, respectively, are applied, when large text passages concern the SSCD, PACE or EAC functionality.

2.1 ST Reference

105

Title Security Target 'CardOS V6.1 ID R1.0'
 TOE 'CardOS V6.1 ID R1.0'
 Sponsor Eviden Germany GmbH
 Editor(s) Eviden Germany GmbH
 CC Version 3.1 (Revision 5)
 Assurance Level EAL4 augmented with ALC_DVS.2, ATE_DPT.2, and AVA_VAN.5.
 Status Release
 Version 1.00R
 Date 2024-12-20
 Certification ID BSI-DSZ-CC-1255
 Keywords ICAO, PACE, EAC, Extended Access Control, ID-Card, Machine Readable Travel Document. CardOS

2.2 TOE Reference

This Security Target refers to the Product 'CardOS V6.1 ID R1.0' (TOE) of Eviden Germany GmbH for CC evaluation.

2.3 TOE Overview

The Target of Evaluation (*TOE*) "CardOS V6.1 ID R1.0" addressed by this Security Target is a smart card with contact-based and contactless interfaces according to TR-03110. The smart card contains at least one application described in the following. In this ST the TOE as a whole is also called card, electronic document or travel document.

Here, an application is a collection of data (data groups) and their access conditions. We mainly distinguish between common user data, and sensitive user-data. Depending on the protection mechanisms involved, these user data can further be distinguished as follows:

- EAC1-protected data: Sensitive user data protected by EAC1 (cf. [BSI-TR-03110-1-V220]),
- all other (common) user data. Other user data are protected by Password Authenti-
- cated Connection Establishment (*PACE*, cf. also [BSI-TR-03110-2-V221]). Note that EAC1 recommends prior execution of PACE.

Due to existing migration periods both PACE and Basic Access Control (*BAC*) according to [ICAO-9303-2015] must be supported by MRTD products. However, a terminal or product configuration performing BAC instead of PACE is acting outside of the security policy defined by this ST.

In addition to the above user data, there is also data required for TOE security functionality (TSF). Such data is necessary to execute the access control protocols, to verify integrity and authenticity of user data, or to generate cryptographic signatures.

Applications considered in [BSI-TR-03110-1-V220] and [BSI-TR-03110-2-V221] are

- an electronic passport (ePass¹) application,
 - \cdot an electronic identity (eID) application, and
 - a signature (eSign) application.

140

Eviden Germany GmbH implemented all these applications in the TOE. Only ePass and eSign application are subject of CC Evaluation.

2.3.1 Usage and major security features of the TOE

The following TOE security features are the most significant for its operational use. The TOE ensures that

- only authenticated terminals can get access to the user data stored on the TOE and use security functionality of the card according to the access rights of the terminal,
- the card holder can control access by consciously presenting his card and/or by entering his secret PIN,
 - authenticity and integrity of user data can be verified,
 - confidentiality of user data in the communication channel between the TOE and the connected terminal is provided,
- inconspicuous tracing of the card is averted,
 - \cdot its security functionality and the data stored inside are self-protected, and
 - digital signatures can be created.

For further details, refer to the chapter Security Requirements (ASE_REQ) and chapter TOE Summary Specification (ASE_TSS).

165 **2.3.2 TOE Type**

The TOE's type addressed by this ST is a smart card with several applications. With the eSign Application the TOE implements a Secure Signature Creation Device according to Regulation (EU) No 910/2014 and the corresponding Implementing Decision [EU-Reg-910-2014]. The ePassport application provides an ICAO-compliant ([ICAO-9303-2015]) ePass Application.

¹ The notation of this application is different in the references; both ePass and ePassport are used. In this ST they are used synonymously, too.

2.3.3 File System of the TOE

The TOE is configured with one of the dedicated file systems during Initialization. Depending on the intended use, the file system of a desired configuration may not contain all applications listed in this ST. Although not all data groups will be present, all mechanisms, such as e.g. access controls and cryptographic operations described in the SFRs of this ST are implemented in these products too. The corresponding security requirements are fulfilled, as soon as the

application is available.

The available major Configurations of the file system related to this ST are described in detail in other documents [Eviden-V61-ADM]. They do not differ in security-relevant ways. For example, the product configured as *ePassport* provides the same security functionality of an electronic travel document as the product configured as *a P* as the product configured as *ePassport* provides the same security functionality of the electronic travel document as the product configured as *a P* as the product configured as *ePassport* provides the same security functionality of the electronic travel document as the product configured as *ePassport* provides the same security functionality of the electronic travel document as the product configured as *ePassport* provides the same security functionality of the electronic travel document as the product configured as *ePassport* provides the same security functionality of the electronic travel document as the product configured as *ePassport* provides the same security functionality of the electronic travel document as the product configured as *ePassport* provides the same security functionality of the electronic travel document as the product configured as *ePassport* provides the same security functionality of the electronic travel document as the product configured as *ePassport* provides the same security functionality of the electronic travel document as the product configured as *ePassport* provides the electronic travel document as the product configured as *ePassport* provides the electronic travel document as the product configured as *ePassport* provides the electronic travel document as the product configured as *ePassport* provides the electronic travel document as the product configured as *ePassport* provides the product configured as *ePassport* provides the electronic travel document as the passport provides the passport

180

an electronic travel document as the product configured as *eID*. Though the latter can be used as a *Qualified Signature Creation Device*, if the eSign application is present, this has no impact on the security functionality of a *ePassport*, not providing this functionality.

The three Major Configurations of the TOE in this Security Target, which differ only in the description of the object system, are:

- *ePassport*: User data are stored in an ICAO-compliant ([ICAO-9303-2015]) ePass Application protected by PACE and EAC1. Here, EAC1 is used only for data groups 3 and 4.
 - SSCD: User data are stored in [BSI-CC-PP-0059-2009-MA-02] conformant eSign Application.
- eID: User data are contained in an ICAO-compliant ([ICAO-9303-2015]) ePass Application, in a [BSI-CC-PP-0059-2009-MA-02] conformant eSign Application, and optional eID applications.

The described technical capabilities of the product as well as the conformance claims of this evaluation aim also at enabling the use of the product as a residence permit using the ePass application.

Observe that the security claims of the security target apply to the ePass and eSign application only. The additional eID applications can be configured in different ways.

The Trust Center acting as the qualified trusted service provider preparing the eSign application can deliver the card in different configurations to the end user. However, in any

200

195

case the processes in the guidance documentation have to be followed, which ensure that the signature creation functionality of the eSign application is blocked until the legitimate signatory has set the reference authentication data (RAD).

2.3.4 Non-TOE hardware/software/firmware

In order to be powered up and to communicate with the 'external world' the TOE needs a terminal (card reader) with contacts according to [ISO-IEC-7816-part-4] or supporting the contactless communication according to [ISO-IEC-14443-2018].

According to [BSI-TR-03110-2-V221], section 2.1 the TOE is able to recognize the following terminal types:

210

215

- PACE terminal: A PACE terminal is a basic inspection system. It performs the standard inspection procedure, i.e. PACE followed by Passive Authentication. Afterwards user data are read by the terminal. A PACE terminal is allowed to read only common user data.
- EAC1 terminal: An EAC1 terminal is an extended inspection system according to [BSI-TR-03110-1-V220]. It performs the advanced inspection procedure ([BSI-TR-03110-1-V220])
 Using EAC1 is DACE, then Chip Authentication 1 followed by Dessive Authentication
- using EAC1, i.e. PACE, then Chip Authentication 1 followed by Passive Authentication, and finally Terminal Authentication 1. Afterwards user data are read by the terminal. An EAC1 terminal is allowed to read both EAC1 protected data, and common user data.

In general, the authorization level of a terminal is determined by the effective terminal authorization. The authorization is calculated from the certificate chain presented by the

- terminal to the TOE. It is based on the Certificate Holder Authorization Template (CHAT). 220 A CHAT is calculated as an AND-operation from the certificate chain of the terminal and the card presenter's restricting input at the terminal. The final CHAT reflects the effective authorization level and is then sent to the TOE [BSI-TR-03110-3-V221]. For the access rights, cf. also the SFR component FDP ACF.1/TRM.
- All necessary certificates of the related public key infrastructure Country Verifying Cer-225 tification Authority (CVCA) Link Certificates, Document Verifiers Certificates and Terminal Certificates - must be available in the card verifiable format defined in [BSI-TR-03110-3-V221].

The term terminal within this ST usually refers to any kind of terminal, if not explicitly mentioned otherwise. Which of the above terminals are related to what application and which data group is accessible by these terminals was given already in chapter File System of

230 the TOE.

A terminal shall always start a communication session using PACE. If successfully, it should then proceed with passive authentications. Others than above listed terminals are out of scope of this ST. In particular, terminals using Basic Access Control (BAC) may be functionally supported by the card, but the TOE is not in a certified mode as long as it is operated with BAC (cf. Application note 5 of [BSI-CC-PP-0068-V2-2011-MA-01]).

For communication to the terminal the TOE supports contact-based and contactless communication but requires non-TOE hardware technology (bound-outs, module plates, inlays, antenna technology, etc.) for the physical communication layer.

There is no other explicit non-TOE hardware, software or firmware required by the TOE to 240 perform its claimed security features.

2.3.5 Conformance to eIDAS

In [EU-Reg-910-2014] the European Parliament and the Council of the European Union has codified the conceptional requirements for qualified electronic signature devices used in the European Union. In the supporting Implementing Decision is stated that an electronic signature device according to eIDAS must be certified using the Common Criteria, claiming conformance to one or more of the protection profiles for Secure Signature Creation Devices. As shown in this ST (see CC Conformance Claims) the TOE fulfills these standards and is therefore compliant to signature creation devices according to points (a) of Article 30(3) or 39(2) of the Regulation for qualified electronic signature or seal creation devices.

250

235

2.4 TOE Description

According to the Technical Guideline TR-03110 (cf. [BSI-TR-03110-1-V220], section 2.4) the ePass application supports the Standard Inspection Procedure and the Advanced Inspection Procedure:

Both inspection procedures execute preferably Password Authenticated Connection Establishment (PACE) with CAN and MRZ or alternatively Basic Access Control (BAC) as well as Passive Authentication and optionally Active Authentication.

The Advanced Inspection Procedure additionally executes Extended Access Control (EAC) with Chip Authentication Version 1 and Terminal Authentication Version 1.

Note, that while technically supported BAC is not part of this TOE. 260

The ePass Application can be accessed both through the contact-based and the contactless interface of the TOE according to [BSI-CC-PP-0056-V2-2012-MA-02]. For the eSign Application the interface is not specified in the SSCD PP ([BSI-CC-PP-0059-2009-MA-02]) and both the contact-based or the contactless interface can be used.

For the ePass Application, the card holder can control the access to his user data by conscious presenting his document to authorities² (CAN or MRZ authentication as specified in [BSI-TR-03110-1-V220], section 3.3).

For the eSign application, the card holder can control the access to the digital signature functionality by conscious presenting his document to a Service Provider and using his secret Verification Authentication Data for this application: eSign-PIN³.

Using a secret PIN represents a manifestation of declaration of intent bound to this secret PIN. In order to reflect this fact, the ePass and the eSign Applications shall organizationally get different values of the respective secret PINs (PIN and eSignPIN). It is especially important, since qualified electronic signatures will be generated by the eSign Application. For security reasons this policy will not be enforced by the TOE.

The cryptographic algorithms used by the TOE are configurable. Personalization must be conducted according to the organizational security policies P.Personalization [BSI-CC-PP-0056-V2-2012-MA-02] and P.QSign [BSI-CC-PP-0059-2009-MA-02]. Algorithms and security parameters (e.g. the length of cryptographic keys) of configurations for the certified applica-

tions are chosen in accordance to international recommendations [SOG-IS-Crypto-Catalog-V1.3].

The TOE supports standardized domain parameters defined in the Brainpool standard [RFC-5639-2010-03] and in the NIST standard [NIST-FIPS-186-4] with various key lengths including the corresponding hash functions.

²⁸⁵ For RSA the TOE also supports various key lengths.

For further details of the supported crypto protocol configurations and parameters refer to section *Elliptic curves used*, *RSA key support*, *Hash functions implemented*, and *Overview of Cryptographic Algorithms*.

PACE and hence the Advanced Inspection Procedure require the use of AES, whereas due to compatibility reasons the Advanced Inspection Procedure with BAC may be used with 3DES (cf. [BSI-TR-03110-3-V221], sections A.2.3.1 and A.2.4.1). Observe that this security target only contains security claims for the inspection procedures involving PACE. The configuration depends on the Initialization of the TOE. A more detailed description is given in the Administrator Guidance [Eviden-V61-ADM].

²⁹⁵ The TOE comprises of

270

275

- the circuitry of the chip including all IC Dedicated Software being active in the Operational Phase of the TOE (the integrated circuit, IC),
- the IC Embedded Software (Card Operating System, COS) including configuration and initialization data related to the security functionality of the chip,
- the selected Applications implemented in the file-system to be installed, and
 - the associated guidance documentation including description of the file system installation procedure.

The components of the TOE are therefore the hardware (IC) with the operating system CardOS(OS) ready for initialization with a selected dedicated object system. The TOE Design Specification gives a detailed description of the parts of TOE.

The dedicated object systems (file systems) are specified in detail in the Admin Guidance. The file systems support all security functionality and mechanisms described within the ST. After initialization and during personalization, applications (data groups) required for the intended functionality and mechanisms and their access rights are created. Creation of the

³¹⁰ applications (i.e. the [ISO-IEC-7816-part-4] conforming file structure) including data groups and their access rights) is subject to a limited availability and limited capability policy defined in the family FMT_LIM. In particular, the TOE initialization mechanisms ensure that creation

² CAN or MRZ user authentication

³ CAN and eSign-PIN (VAD as specified in [BSI-CC-PP-0059-2009-MA-02], section 3.2.3.5), user authentication, see [BSI-TR-03110-2-V221], section 2.3.

or alteration of the file system is not possible after the manufacturing phase (this excludes populating data groups with values, as is done in the personalization phase). This is necessary for the manufacturer to use a single IC for different configurations.

The Guidance documentation ([Eviden-V61-ADM]) provides further requirements for the manufacturer and security measures required for protection of the TOE until reception by the end-user.

The hardware platform of the TOE is identified as SLC52GDA448* (CC certification identifier IFX_CCI_000005 Design Step H13), which means that this ST applies to all derivates of the IFC_CCI_000005. For the TOE the following derivates will be used which differ only in the input capacities on the contactless interface:

• SLC52GDA448A8, 27pF

315

- SLC52GDA448A9, 78pF
- The chips can be delivered as wafer, or packaged in the modules M8.8, MCC8, MCS8 (27pF) or COM10.6, COM 10.8 (78pF) or other modules or packages. In case of a contactless module, the module may be integrated in an antenna inlay, which is then used to build a optically and machine readable smart card or ePassport booklet. A dual interface module may be integrated in a smart card. Note that the different contact technologies are not considered part of the TOE.

Since CardOS is implemented on an already certified IC (certification number BSI-DSZ-CC-1110-V7-2024) the evaluation considers the composite evaluation aspects ([BSI-AIS36-V5]). This composite ST is based on the ST of the underlying platform ([Infineon-ST-SLC52-H13]), which claims conformance to Security IC Platform Protection Profile ([BSI-CC-PP-0084-2014]).

³³⁵ The compatibility between this ST and the platform ST is considered in detail in section Compatibility between the Composite ST and the Platform-ST.

2.4.1 Life Cycle Phases Mapping

The typical life cycle phases for the current TOE type are development, manufacturing, card issuing and operational use. The life cycle phase development includes development of ³⁴⁰ the IC itself and IC embedded software. Manufacturing includes IC manufacturing and smart card manufacturing, and installation of a card operating system. Card issuing includes completion of the operating system, installation of the smart card applications and their electronic personalization, i.e. tying the application data up to the card holder.

Operational use of the TOE is explicitly in the focus of the Protection Profiles. Nevertheless, some TOE functionality is already available in the manufacturing and the card issuing life cycle phases. Therefore it is also considered by the Protection Profiles and this ST.

In compliance to the Protection Profiles, the TOE life cycle is described in terms of the following four life cycle phases, divided in steps.

Life cycle phase A "Development"

- 350 Step 1: The TOE is developed in phase 1. The IC developer develops
 - the integrated circuit,
 - \cdot the IC dedicated software and
 - \cdot the guidance documentation associated with these TOE components.

Step 2: The software developer uses the guidance documentation for the integrated circuit and the guidance documentation for relevant parts of the IC dedicated software, and develops the IC embedded software (operating system), the card application(s) and the guidance documentation associated with these TOE components.

The software developer ships the IC embedded software in accordance with the certified delivery and loading procedures to the IC manufacturer. Furthermore, the software developer

³⁶⁰ ships load scripts which in particular contain the certified object system layout(s) for the various configurations as well as the relevant guidance documentation securely to the Initializer.

Life cycle phase B "IC Manufacturing"

Step 3: In a first step, the TOE integrated circuit is produced. The IC manufacturer writes IC identification data onto the chip in order to track and control the IC as dedicated card

³⁶⁵ material during IC manufacturing, and during delivery to the electronic document manufacturer. Additionally, the IC manufacturer adds the IC embedded software in the non-volatile programmable memory using the certified loading mechanisms of the IC.

The IC is securely delivered from the IC manufacturer to the composite product manufacturer.

The IC may be delivered as a wafer, module or a packaged component.

370 Life cycle phase C "Composite Product Integration and Initialization"

Step 4 (optional): The composite product manufacturer

• produces modules, or packaged components, combined with hardware for the contactbased or contactless interfaces (e.g. inlays)

Step 5: The initializer

- equips the card's chip with pre-personalization data, and
 - \cdot creates the application(s).

The creation of the application(s) is conducted by the *Initialization* of the card using secured load scripts to create the object system(s) for the certified ePass and/or eSign application(s) on the card. The *Initialization* also optionally includes the creation of the SCD/SVD pair for the

signatory in the eSign application (cf. Application note 1 of [BSI-CC-PP-0068-V2-2011-MA-01] and [BSI-CC-PP-0056-V2-2012-MA-02]).

Observe that additional eID applications can be loaded in this step as well.

The *Initialization* can also be organizationally and or physically separated from the other card manufacturing steps.

³⁸⁵ After the *Initialization* the card is ready for import of user data (Personalization).

The pre-personalized TOE together with the IC identifier is securely delivered from the *Initializer* to the *Personalization*. The *Initializer* also provides the relevant parts of the guidance documentation. The Administrator Personalization Key is also delivered securely to the *Personalization*.

³⁹⁰ Life cycle phase D "Personalization"

Step 6: The Personalization of the card includes for the ePass application:

- 1) the survey of the card holder's biographical data,
- 2) the enrollment of the card holder's biometric reference data, such as a digitized portrait or other biometric reference data,
- ³⁹⁵ 3) printing the visual readable data onto the physical part of the card, and
 - 4) configuration of the TSF, if necessary.

and for the eSign application:

- 1) optional creation of the SCD/SVD pair for the signatory
- 2) export of the SVD to for creation and subsequent storage of the card holder certificate
- ⁴⁰⁰ Parts of the configuration of the TSF is performed during *Personalization* and includes, but is not limited to, the creation of the digitized version of the textual, printed data, the digitized version of e.g. a portrait, or a cryptographic signature of a cryptographic hash of the data that are stored on the chip. The personalized electronic document, if required together with appropriate guidance for TOE use, is handed over to the card holder for operational use.

- The TSF data (data created by and for the TOE, that affects the operation of the TOE; cf. [CC-Part1-V3.1] § 92) comprise (but are not limited to) the Personalization Agent Authentication Key(s), the Terminal Authentication trust anchor, the effective date and the Chip Authentication Private Key. (cf. Application note 2 of [BSI-CC-PP-0068-V2-2011-MA-01] and [BSI-CC-PP-0056-V2-2012-MA-02]).
- ⁴¹⁰ This ST distinguishes between the Personalization Agent as entity known to the TOE and the Document Signer as entity in the TOE IT environment signing the Document security object as described in [ICAO-9303-2015]. This approach allows but does not enforce the separation of these roles. (cf. Application note 3 of [BSI-CC-PP-0068-V2-2011-MA-01] and [BSI-CC-PP-0056-V2-2012-MA-02])
- From a hardware point of view, this cycle phase is already an operational use of the composite product and not a personalization of the hardware. The hardware's "Personalization" (cf. [Infineon-ST-SLC52-H13]) ends with the *Installation* of the TOE (installation of the object system).

The Personalization with User Data, e.g. card holder identification data, may be separated from the personalization of the TOE as Qualified Signature Creation Device, e.g. the generation of a signature key.

The Personalization as a personalized SSCD includes the SVD certification for the intended user according to [EU-Reg-910-2014] and the delivery to the legitimate user.

Life cycle phase E "Operational Use"

⁴²⁵ Step 7: The chip of the TOE is used by the card and terminals that verify the chip's data during the phase operational use. The user data can be read and modified according to the security policy of the issuer.

This ST considers at least the phases A and B (i.e. Step1 to Step3) as part of the evaluation and therefore to define the TOE delivery according to CC after this phase. (cf. Application note 4 of [BSI-CC-PP-0068-V2-2011-MA-01] and [BSI-CC-PP-0056-V2-2012-MA-02]).

Correspondence to the Life-Cycle Description in the Protection Profile

Following the [BSI-CC-PP-0084-2014] Protection Profile, section 1.2.3 the life cycle phases of a smart card can be divided into the following seven phases:

Phase 1: IC Embedded Software Development

435 Phase 2: IC Development

430

- Phase 3: IC Manufacturing
- Phase 4: IC Packaging
- Phase 5: Composite Product Integration
- Phase 6: Personalization
- 440 Phase 7: Operational Use

Phase A "Development", step 1 and step 2 cover exactly phase 1 and phase 2 of [BSI-CC-PP-0084-2014].

Phase B "IC Manufacturing" covers phase 3 of [BSI-CC-PP-0084-2014] completely and is conducted based on the certified production procedures of the IC.

The TOE can be delivered in various form factors. Thus, IC packaging i.e. phase 4 of [BSI-CC-PP-0084-2014] is conducted either in the IC Manufacturing already (phase B) or at a later stage during the composite product integration (phase C). Phase C also covers phase 5 of [BSI-CC-PP-0084-2014] completely.

Phase D "Personalization" directly corresponds to phase 6 of [BSI-CC-PP-0084-2014].

⁴⁵⁰ Observe, that the TOE has reached its secure state already at the delivery point which is between phase B to phase C. Up to this point, the secure handling is controlled by the guidelines and security mechanisms provided by the IC manufacturer. After this point, the secure handling during *Initialization* and *Personalization* is controlled by the guidelines and security mechanisms provided by the TOE developer. In particular, observe that both

the *Initialization* and the *Personalization* must be conducted in a trusted environment (c.f. OE.Env_Admin).

The security environment for the TOE and the ST of the underlying platform match, the IC life cycle phases up to 6 are covered by a controlled environment as required in [Infineon-ST-SLC52-H13], section 7.3.1.2. In IC life cycle phase 7 no restrictions apply.

⁴⁶⁰ The last life cycle phase E corresponds to the first step of Phase 7 of [BSI-CC-PP-0084-2014].

2.4.2 TOE Boundaries

2.4.2.1 TOE Physical Boundaries

Smart card as used in this ST means an integrated circuit containing a microprocessor, (CPU), a coprocessor for special (cryptographic) operations, a random number generator, volatile and non-volatile memory, and associated software, packaged and embedded in a carrier. The integrated circuit is a single chip incorporating CPU and memory, which include RAM, ROM, and non-volatile memory.

The chip is embedded in a module, which provides the capability for standardized connection to systems separate from the chip through TOE's interfaces in accordance with ISO standards.

⁴⁷⁰ The physical constituent of the TOE is IC with the operating system loaded using the certified loading processes of the IC manufacturer and a set of load scripts which allow for installing the object system in a dedicated configuration.

The IC can be physically delivered on wafers, or as modules, or inlays but the physical boundary of the TOE is the IC itself excluding the connection technology.

⁴⁷⁵ After the *Installation* of the object system, the TOE can be personalized for the end-usage phase for the document holder as a card.

2.4.2.2 TOE Logical Boundaries

All card accepting devices (Host Applications) will communicate through the I/O interface of the operating system by sending and receiving octet strings. The logical boundaries of the TOE are given by the complete set of commands of the CardOS operating system for access,

reading, writing, updating or erasing data.

The input to the TOE is transmitted over the physical interface as an octet string that has the structure of Command Application Protocol Data Unit (CAPDU). The output octet string from the TOE has the structure of a Response Application Protocol Data Unit (RAPDU).

⁴⁸⁵ The Application Protocol Data Units or CardOS commands that can be used in the operating systems are described in more detail in the guidance [Eviden-V61-ADM], [Eviden-V61-USR].

2.4.2.3 TOE Delivery Format

In summary the delivery of the TOE consists of:

- \cdot the integrated circuit (IC) with the operation system pre-loaded
- the administrator and user guidance documentation [Eviden-V61-ADM], [Eviden-V61-USR]
 - personalization information package, required for the secure personalization of the TOE. Further details about the secure personalization are provided in the guidance documentation.

3 Conformance Claim

3.1 CC Conformance Claims

This Security Target claims conformance to Common Criteria for Information Technology Security Evaluation [CC],

Part 1: Introduction and general model; CCMB-2017-04-001, Version 3.1, Revision 5, April 2017, [CC-Part1-V3.1]

Part 2: Security functional components; CCMB-2017-04-002, Version 3.1, Revision 5, April 2017, [CC-Part2-V3.1]

Part 3: Security assurance components; CCMB-2017-04-003, Version 3.1, Revision 5, April 2017, [CC-Part3-V3.1]

505 as follows:

500

535

Part 2 extended, Part 3 conformant.

The Common Methodology for Information Technology Security Evaluation, Evaluation methodology; CCMB-2017-04-004, Version 3.1, Revision 5, April 2017, [CEM-V3.1] has to be taken into account.

510 3.2 PP Claims

This ST claims strict conformance to

- Common Criteria Protection Profile 'Machine Readable Travel Document with "ICAO Application", Extended Access Control with PACE (EAC PP)', [BSI-CC-PP-0056-V2-2012-MA-02]
- Since this PP claims strict conformance to [BSI-CC-PP-0068-V2-2011-MA-01], this ST implicitly also claims *strict* conformance to
 - Common Criteria Protection Profile 'Machine Readable Travel Document using Standard Inspection Procedure with PACE', [BSI-CC-PP-0068-V2-2011-MA-01].

However, since [BSI-CC-PP-0056-V2-2012-MA-02] already claims strict conformance to [BSI-CC-PP-0068-V2-2011-MA-01], and basically extends this PP by the use of PACE within the EAC protocol this implicit conformance claim is not always made explicit for the sake of presentation. Nonetheless, if necessary to yield a better overview, references to this Protection Profile are given or the relation with this PP is explained.

This ST claims also strict conformance to

- Common Criteria Protection Profiles for Secure Signature Creation Device Part 2: Device with key generation, EN 419211-2:2013, [BSI-CC-PP-0059-2009-MA-02]
 - Common Criteria Protection Profiles for Secure Signature Creation Device Part 4: Extension for device with key generation and trusted communication with certificate generation application, EN 419211-4:2013, [BSI-CC-PP-0071-2012-MA-01]
- Common Criteria Protection Profiles for Secure Signature Creation Device Part 5: Extension for device with key generation and trusted communication with signature creation application, EN 419211-5:2013, [BSI-CC-PP-0072-2012-MA-01]

Application Note 6: The conformance claim to the Secure Signature Creation Device protection profiles covers the part of the security policy for the eSign application of the TOE, and hence are applicable, if the eSign application is operational.

3.3 Package Claims

545

550

555

565

570

575

580

The evaluation of the TOE is a composite evaluation and uses the results of the CC evaluation provided by [Infineon-ST-SLC52-H13]. The IC hardware platform and its primary embedded software are evaluated at level EAL 6+.

⁵⁴⁰ The evaluation assurance level of the TOE is EAL4 as defined in [CC-Part3-V3.1] augmented with ALC_DVS.2, ATE_DPT.2 and AVA_VAN.5.

3.4 Conformance Claim Rationale

The TOE type is a chip consistent with the TOE type of the claimed PPs [BSI-CC-PP-0056-V2-2012-MA-02] and [BSI-CC-PP-0059-2009-MA-02], [BSI-CC-PP-0071-2012-MA-01], and [BSI-CC-PP-0072-2012-MA-01]. This implies for this ST:

- 1. The TOE type of this ST is the same as the TOE type of the claimed PPs: The Target of Evaluation (TOE) is an electronic document implemented as a smart card programmed according to TR-03110, and additionally representing for the eSign application a combination of hardware and software configured to securely create, use and manage signature-creation data.
- 2. The implementation standards have developed further since the last publication of the PACE/EAC Protection Profiles. However, the standards contain primarily extensions that are not related to the PACE and EAC protocol steps. The only exception is the introduction of the PACE-Chip Authentication Mapping but this is just a combination of the existing mechanisms for optimization purposes. Therefore, this ST assumes that the protection profile can still be used "mutatis mutandis" also with newer versions of the implementation standards. Some clarifications have been added to the various elements of the security problem definitions, security objectives and the security functional requirements but all of these do not change the original definitions.
- The security problem definition (SPD) of this ST contains the SPD of the claimed PPs. The SPD contains all threats, organizational security policies and assumptions of the claimed PPs. Two assumptions have been added to the ST:
 - A.Env_Admin and A.Env_Mass_Signature capture assumptions on the specific use of TOE functions in the Initialization and Personalization as well as using the TOE for mass signature generation. These assumptions do not contradict the original security problem definition.
 - 4. The security objectives for the TOE in this ST include all the security objectives for the TOE of the claimed PPs. One additional security objective is added to the ST:
 - OT.AA_Proof models the additional objective of the TOE to provide the Active Authentication feature. There are no corresponding additions to the SPD because Active Authentication is just another mean (in addition to the Chip Authentication modelled in the PP) to counter the threat T.Counterfeit. Therefore, this extension does not contradict the protection profiles this ST claims conformance to.
 - 5. The security objectives for the operational environment in this ST include all security objectives for the operational environment of the claimed PPs. The following objectives for the environment have been added or refined in this ST:
 - OE.Env_Admin and OE.Env_Mass_Signature capture the additional assumptions A.Env_Admin and A.Env_Mass_Signature and therefore, don't contradict the protection profiles.
 - OE.AA_Key_Travel_Document has been added and OE.Exam_Travel_Document has been refined to mandate that the Inspection system uses Active Authentication (c.f. OT.AA_Proof) when supported in the configuration and Chip Authentication is not

used. This extension obviously does not contradict to the objectives definitions in the PPs.

- 585 6. The SFRs specified in this ST include all security functional requirements (SFRs) specified in the claimed PPs. There are several refined or added SFRs within this ST:
 - The SFR FIA_UAU.1/SSCDPP is redefined from [BSI-CC-PP-0059-2009-MA-02] by additional assignments, this does not violate strict conformance to [BSI-CC-PP-0059-2009-MA-02].
- Multiple iterations of FDP_ACF.1 and FMT_SMR.1 exist from imported PPs to define the access control SFPs and security roles for (common) user data and EAC1 protected user data. These access control SFPs and security roles are unified to FDP_ ACF.1/TRM and FMT_SMR.1

595

605

- The SFRs FIA_API.1/AA, FMT_MTD.1/CA_AA_PK, FCS_COP.1/AA_SGEN_EC, and FCS_ COP.1/AA_SGEN_RSA are added to model the additional Active Authentication feature for the ePass application. Since this feature does not interfere with the other security features this extension does not contradict to the definitions in the protection profiles
- The SFR FIA_UAU.6/Signature_Creation was added to model the specific behavior of the TOE when generating mass signatures. This extensions does not contradict the definitions in the protection profiles because the TOE offers this functionality under control of the signatory.
 - The SFRs FIA_AFL.1/Suspend_PIN and FIA_AFL.1/Block_PIN have been added to explicitly include the suspend and blocking mechanisms for PACE-PINs. Since these SFRs have been directly taken over from the PP [BSI-CC-PP-0086-2015] which updates the PPs that this ST claims conformance to including newer protocol variants, the addition does not contradict the conformance claims.
 - 7. The SARs specified in this ST are the same as specified in the claimed PPs or extend them.
- The TOE type definitions of the claimed PPs ([BSI-CC-PP-0056-V2-2012-MA-02], [BSI-CC-PP-0059-2009-MA-02]) differ slightly, however the TOE type definitions are not inconsistent. To avoid renaming in this ST all the notations of the different PPs are taken over here.

4 Security Problem Definition

4.1 Assets and External Entities

615 Primary Assets

user data stored on the TOE All data (being not authentication data) stored in the context of the ePassport application of the travel document as defined in [ICAO-TR-110] and being allowed to be read out solely by an authenticated terminal acting as Basic Inspection System with PACE (in the sense of [ICAO-TR-110]). This asset covers 'User Data on the MRTD's chip', 'Logical MRTD Data' and 'Sensitive User Data' in [BSI-CC-PP-0055-110].

620

625

635

- **user data transferred between the TOE and the terminal connected** All data (being not authentication data) being transferred in the context of the ePassport application of the travel document as defined in [ICAO-TR-110] between the TOE and an authenticated terminal acting as Basic Inspection System with PACE (in the sense of [ICAO-TR-110]). User data can be received and sent (exchange <=> {receive, send}).
- **travel document tracing data** Technical information about the current and previous locations of the travel document gathered unnoticeable by the travel document holder recognising the TOE not knowing any PACE password. TOE tracing data can be provided / gathered.
- ⁶³⁰ Logical travel document sensitive User Data Sensitive biometric reference data (EF.DG3, EF.DG4)

Due to interoperability reasons the ICAO standard [ICAO-TR-110] requires that Basic Inspection Systems may have access to logical travel document data DG1, DG2, DG5 to DG16. The TOE is not in certified mode, if it is accessed using BAC. Note that the BAC mechanism cannot resist attacks with high attack potential. If supported, it is therefore recommended to used PACE instead of BAC. If nevertheless BAC has to be used, it is recommended to perform Chip Authentication v.1 before getting access to data (except DG14), as this mechanism is resistant to high potential attacks.

- Authenticity of the travel document's chip The authenticity of the travel document's chip personalised by the issuing State or Organisation for the travel document holder is used by the traveller to prove his possession of a genuine travel document.
 - SCD private key used to perform an electronic signature operation.

The confidentiality, integrity and signatory's sole control over the use of the SCD shall be maintained.

⁶⁴⁵ **SVD** public key linked to the SCD and used to perform electronic signature verification.

The integrity of the SVD when it is exported shall be maintained.

DTBS, DTBS/R set of data, or its representation, which the signatory intends to sign.

Their integrity and the unforgeability of the link to the signatory provided by the electronic signature shall be maintained.

⁶⁵⁰ In order to achieve a sufficient protection of the primary assets listed above, the following secondary assets are also protected by the TOE. The secondary assets represent TSF and TSF data in the sense of CC.

Secondary Assets

Accessibility to the TOE functions and data only for authorised subjects Property of the PACE TOE to restrict access to TSF and TSF-data stored in the TOE to authorised subjects only. 655

Genuineness of the TOE Property of the TOE to be authentic in order to provide claimed security functionality in a proper way. This asset also covers 'Authenticity of the MRTD's chip' in [BSI-CC-PP-0055-110].

EAC

PACE

EAC

SSCD CGA

SCA

SSCD

CGA SCA

SSCD

CGA

SCA

- **TOE internal non-secret cryptographic material** Permanently or temporarily stored nonsecret cryptographic (public) keys and other non-secret material (Document Security Object SO_D containing digital signature) used by the TOE in order to enforce its security functionality.
- travel document communication establishment authorisation data Restrictedrevealable¹ authorisation information for a human user being used for verification of the authorisation attempts as authorised user (PACE password). These data are stored in the TOE and are not to be send to it.

Since the travel document does not support any secret travel document holder authentication data and the latter may reveal, if necessary, his or her verification values of the PACE password to an authorised person or device, a successful PACE authentication of a terminal does not unambiguously mean that the travel document holder is using TOE (cf. Application note 7 of [BSI-CC-PP-0068-V2-2011-MA-01]).

travel document communication establishment authorisation data are represented by
 two different entities: (i) reference information being persistently stored in the TOE and
 (ii) verification information being provided as input for the TOE by a human user as
 an authorisation attempt. The TOE shall secure the reference information as well as
 together with the terminal connected² – the verification information in the 'TOE <->
 terminal' channel, if it has to be transferred to the TOE. Please note that PACE passwords
 are not to be send to the TOE (cf. Application note 8 of [BSI-CC-PP-0068-V2-2011-MA-01]).

Subjects and external entities

- **travel document holder** A person for whom the travel document Issuer has personalised the travel document³. This entity is commensurate with 'MRTD Holder' in [BSI-CC-PP-0055-110].
- Please note that a travel document holder can also be an attacker (s. below).

travel document presenter

- **traveller** A person presenting the travel document to a terminal⁴ and claiming the identity of the travel document holder. This external entity is commensurate with 'Traveller' in [BSI-CC-PP-0055-110].
- ⁶⁹⁰ Please note that a travel document presenter can also be an attacker (s. below).
 - **Terminal** A terminal is any technical system communicating with the TOE through the contactless/contact interface. The role 'Terminal' is the default role for any terminal being recognised by the TOE as not being PACE authenticated ('Terminal' is used by the travel document presenter). This entity is commensurate with 'Terminal' in [BSI-CC-PP-0055-110].
- 695

700

660

Basic Inspection System with PACE

BIS-PACE A technical system being used by an inspecting authority⁵ and verifying the travel document presenter as the travel document holder (for ePassport: by comparing the real biometric data (face) of the travel document presenter with the stored biometric data (DG2) of the travel document holder). BIS-PACE implements the terminal's part of the PACE protocol and authenticates itself to the travel document using a shared password (PACE password) and supports Passive Authentication.

Document Signer

- ¹ The travel document holder may reveal, if necessary, his or her verification values of CAN and MRZ to an authorised person or device who definitely act according to respective regulations and are trustworthy. ² the input device of the terminal
 - ³ i.e. this person is uniquely associated with a concrete electronic Passport
 - ⁴ in the sense of [ICAO-TR-110]
 - ⁵ concretely, by a control officer



PACE

PACE

EAC

PACE

PACE

EAC



18

DS An organisation enforcing the policy of the CSCA and signing the Document Security PACE Object stored on the travel document for passive authentication. A Document Signer 705 EAC is authorised by the national CSCA issuing the Document Signer Certificate (C_{DS}), see [ICAO-9303-2015]. This role is usually delegated to a Personalisation Agent.

Country Signing Certification Authority

710

715

720

725

745

CSCA An organisation enforcing the policy of the travel document Issuer with respect to confirming correctness of user and TSF data stored in the travel document. The CSCA represents the country specific root of the PKI for the travel document and creates the Document Signer Certificates within this PKI. The CSCA also issues the self-signed CSCA Certificate (C_{CSCA}) having to be distributed acc. to [ICAO-9303-2015], Part 12, 5

Personalisation Agent An organisation acting on behalf of the travel document Issuer to personalise the travel document for the travel document holder by some or all of the following activities:

- (i) establishing the identity of the travel document holder for the biographic data in the travel document.
- (ii) enrolling the biometric reference data of the travel document holder,
- (iii) writing a subset of these data on the physical travel document (optical personalisation) and storing them in the travel document (electronic personalisation) for the travel document holder as defined in [ICAO-9303-2015],
 - (iv) writing the document details data,
 - (v) writing the initial TSF data,
- (vi) signing the Document Security Object defined in [ICAO-9303-2015] (in the role of DS).

Please note that the role 'Personalisation Agent' may be distributed among several institutions according to the operational policy of the travel document Issuer. This entity is commensurate with 'Personalisation agent' in [BSI-CC-PP-0055-110].

Manufacturer Generic term for the IC Manufacturer producing integrated circuit and the 730 travel document Manufacturer completing the IC to the travel document. The Manufacturer is the default user of the TOE during the manufacturing life cycle phase. The TOE itself does not distinguish between the IC Manufacturer and travel document Manufacturer using this role Manufacturer. This entity is commensurate with 'Manufacturer' in [BSI-CC-PP-0055-110]. 735

Attacker A threat agent (a person or a process acting on his behalf) trying to undermine the security policy defined by the current PP, especially to change properties of the assets having to be maintained. The attacker is assumed to possess an at most high attack potential. Please note that the attacker might 'capture' any subject role recognised by the TOE. This external entity is commensurate with 'Attacker' in [BSI-CC-PP-0055-110]. 740

A threat agent trying

- (i) to manipulate the logical travel document without authorization,
- (ii) to read sensitive biometric reference data (i.e. EF.DG3, EF.DG4),
- (iii) to forge a genuine travel document, or
- (iv) to trace a travel document.

Human or process acting on their behalf located outside the TOE. The main goal of the attacker is to access the SCD or to falsify the electronic signature. The attacker has got a **SCA** high attack potential and knows no secret.

Country Verifying Certification Authority

CVCA The Country Verifying Certification Authority (CVCA) enforces the privacy policy of 750 EAC the issuing State or Organisation with respect to the protection of sensitive biometric

PACE

EAC

PACE EAC

PACE

EAC

PACE

EAC

SSCD

CGA

reference data stored in the travel document. The CVCA represents the country specific root of the PKI of Inspection Systems and creates the Document Verifier Certificates within this PKI. The updates of the public key of the CVCA are distributed in the form of Country Verifying CA Link- Certificates.

DV

755

760

765

775

780

Document Verifier The Document Verifier (DV) enforces the privacy policy of the receiving State with respect to the protection of sensitive biometric reference data to be handled by the Extended Inspection Systems. The Document Verifier manages the authorization of the Extended Inspection Systems for the sensitive data of the travel document in the limits provided by the issuing States or Organisations in the form of the Document Verifier Certificates.

Inspection system

IS A technical system used by the border control officer of the receiving State

- (i) examining an travel document presented by the traveller and verifying its authenticity and
- (ii) verifying the traveller as travel document holder.

Extended Inspection System

EIS The Extended Inspection System (EIS) performs the Advanced Inspection Procedure and therefore

- (i) contains a terminal for the communication with the travel document's chip,
- (ii) implements the terminals part of PACE and/or BAC;
- (iii) gets the authorization to read the logical travel document either under PACE or BAC by optical reading the travel document providing this information.
- (iv) implements the Terminal Authentication and Chip Authentication Protocols both Version 1 according to [BSI-TR-03110-1-V220] and
 - (v) is authorized by the issuing State or Organisation through the Document Verifier of the receiving State to read the sensitive biometric reference data.

Security attributes of the EIS are defined by means of the Inspection System Certificates. BAC may only be used if supported by the TOE. If both PACE and BAC are supported by the TOE and the *BIS-PACE*, PACE must be used.

User End user of the TOE who can be identified as administrator or signatory.

The subject S.User may act as S.Admin in the role R.Admin or as S.Sigy in the role R.Sigy.

Administrator User who is in charge to perform the TOE initialisation, TOE personalisation or other TOE administrative functions.

The subject S.Admin is acting in the role R.Admin for this user after successful authenti- **SCA** cation as administrator.

- **Signatory** User who hold the TOE and use it on their own behalf or on behalf of the natural or legal person or entity they represent.
- ⁷⁹⁰ The subject S.Sigy is acting in the role R.Sigy for this user after successful authentication **SCA** as signatory.

EAC

SSCD

CGA

4.2 Threats

This section describes the threats to be averted by the TOE independently or in collaboration with its IT environment. These threats result from the assets protected by the TOE and the method of TOE's use in the operational environment.

800

810

815

825

4.2.1 T.Skimming (Skimming travel document / Capturing Card-Terminal Communication)

Adverse action An attacker imitates an inspection system in order to get access to the user data stored on or transferred between the TOE and the inspecting authority connected via the contactless/contact interface of the TOE.

PACE EAC

Threat agent having high attack potential, cannot read and does not know the correct value of the shared password (PACE password) in advance.

Asset confidentiality of logical travel document data

805 Notes

- 1. This TOE does not support BAC.
- 2. A product using *BIS-BAC* cannot avert this threat in the context of the security policy defined in this ST. (cf. application note 10 of [BSI-CC-PP-0068-V2-2011-MA-01]).
- MRZ is printed and CAN is printed or stuck on the travel document. Please note that neither CAN nor MRZ effectively represent secrets, but are restricted-revealable, cf. OE.Travel_Document_Holder (Travel document holder Obligations). (cf. application note 11 of [BSI-CC-PP-0068-V2-2011-MA-01]).

4.2.2 T.Eavesdropping (Eavesdropping on the communication between the TOE and the PACE terminal)

Adverse action An attacker is listening to the communication between the travel document and the PACE authenticated *BIS-PACE* in order to gain the user data transferred between the TOE and the terminal connected.

PACE EAC

- **Threat agent** having high attack potential, cannot read and does not know the correct value of the shared password (PACE password) in advance.
- Asset confidentiality of logical travel document data

Notes

- 1. This TOE does not support BAC.
- A product using BIS-BAC cannot avert this threat in the context of the security policy defined in this ST. (cf. application note 10 of [BSI-CC-PP-0068-V2-2011-MA-01]).

4.2.3 T.Tracing (Tracing travel document)

Adverse action An attacker tries to gather *TOE tracing data* (i.e. to trace the movement of the travel document) unambiguously identifying it remotely by establishing or listening to a communication via the contactless/contact interface of the TOE.

Threat agent having high attack potential, cannot read and does not know the correct value of the shared password (PACE password) in advance.

Asset privacy of the travel document holder

835 Notes

830

- 1. This threat completely covers and extends "T.Chip-ID" from BAC PP [BSI-CC-PP-0055-110], (cf. application note 13 of [BSI-CC-PP-0068-V2-2011-MA-01]).
- 2. A product using *BAC* (whatever the type of the inspection system is: *BIS-BAC*) cannot avert this threat in the context of the security policy defined in this ST. (cf. application note 14 of [BSI-CC-PP-0068-V2-2011-MA-01]).

4.2.4 T.Forgery (Forgery of Data)

Adverse action An attacker fraudulently alters the User Data or/and TSF-data stored on the travel document or/and exchanged between the TOE and the terminal connected in order to outsmart

845

840

- (i) the PACE authenticated *BIS-PACE* or
- (ii) the authenticated Extended Inspection System⁶

by means of changed travel document holder's related reference data (like biographic or biometric data). The attacker does it in such a way that the terminal connected perceives these modified data as authentic one.

850 **Threat agent** having high attack potential

Asset integrity of the travel document

4.2.5 T.Abuse-Func (Abuse of Functionality)

Adverse action An attacker may use functions of the TOE which shall not be used in TOE operational phase in order

855

860

865

- (i) to manipulate or to disclose the User Data stored in the TOE,
- (ii) to manipulate or to disclose the TSF-data stored in the TOE or
- (iii) to manipulate (bypass, deactivate or modify) *soft-coded security functionality of the TOE.*

This threat addresses the misuse of the functions for the initialisation and personalisation in the operational phase after delivery to the travel document holder.

Threat agent having high attack potential, being in possession of one or more legitimate travel documents

Asset integrity and authenticity of the travel document, availability of the functionality of the travel document PACE EAC

PACE

EAC

EAC

PACE

EAC

⁶ T.Forgery is extended by (ii) due to PP [BSI-CC-PP-0056-V2-2012-MA-02] Application note 8.

Note

 Details of the relevant attack scenarios depend, for instance, on the capabilities of the test features provided by the IC Dedicated Test Software being not specified here (cf. application note 16 of [BSI-CC-PP-0068-V2-2011-MA-01]).

4.2.6 T.Information_Leakage (Information Leakage from travel document)

Adverse action An attacker may exploit information leaking from the TOE during its usage in order to disclose confidential User Data or/and TSF-data stored on the travel document or/and exchanged between the TOE and the terminal connected. The information leakage may be inherent in the normal operation or caused by the attacker.

875

885

890

870

Threat agent having high attack potential

Asset confidentiality of User Data and TSF-data of the travel document

4.2.7 T.Phys-Tamper (Physical Tampering)

Adverse action An attacker may perform physical probing of the travel document in order

- (i) to disclose the TSF-data, or
- (ii) to disclose/reconstruct the TOE's Embedded Software.
- An attacker may physically modify the travel document in order to alter
- (i) its security functionality (hardware and software part, as well),
- (ii) the User Data or the TSF-data stored on the travel document.
- **Threat agent** having high attack potential, being in possession of one or more legitimate travel documents

Asset integrity and authenticity of the travel document, availability of the functionality of the travel document, confidentiality of User Data and TSF-data of the travel document

Note

 Physical tampering may be focused directly on the disclosure or manipulation of the user data (e.g. the biometric reference data for the inspection system) or the TSF data (e.g. authentication key of the travel document) or indirectly by preparation of the TOE to following attack methods by modification of security features (e.g. to enable information leakage through power analysis). Physical tampering requires a direct interaction with the travel document's internals. Techniques commonly employed in IC failure analysis and IC reverse engineering efforts may be used. Before that, hardware security mechanisms and layout characteristics need to be identified. Determination of software design including treatment of the user data and the TSF data may also be a pre-requisite. The modification may result in the deactivation of a security function. Changes of circuitry or data can be permanent or temporary. (cf. application note 18 of [BSI-CC-PP-0068-V2-2011-MA-01]).

PACE EAC

PACE

EAC

4.2.8 T.Malfunction (Malfunction due to Environmental Stress)

Adverse action An attacker may cause a malfunction the travel document's hardware and Embedded Software by applying environmental stress in order to PACE EAC

- deactivate or modify security features or functionality of the TOE' hardware or to
- (ii) circumvent, deactivate or modify security functions of the TOE's Embedded Software.

This may be achieved e.g. by operating the travel document outside the normal operating conditions, exploiting errors in the travel document's Embedded Software or misusing administrative functions. To exploit these vulnerabilities an attacker needs information about the functional operation.

Threat agent having high attack potential, being in possession of one or more legitimate travel documents, having information about the functional operation

Note

925

930

935

940

910

915

920

 A malfunction of the TOE may also be caused using a direct interaction with elements on the chip surface. This is considered as being a manipulation (refer to the threat T.Phys-Tamper) assuming a detailed knowledge about TOE's internals. (cf. application note 19 of [BSI-CC-PP-0068-V2-2011-MA-01]).

4.2.9 T.Read_Sensitive_Data (Read the sensitive biometric reference data)

EAC

Adverse action An attacker tries to gain the sensitive biometric reference data through the communication interface of the travel document's chip. The attack T.Read_Sensitive_Data is similar to the threat T.Skimming (cf. [BSI-CC-PP-0055-110]) in respect of the attack path (communication interface) and the motivation (to get data stored on the travel document's chip) but differs from those in the asset under the attack (sensitive biometric reference data vs. digital MRZ, digitized portrait and other data), the opportunity (i.e. knowing the PACE Password) and therefore the possible attack methods.

Note, that the sensitive biometric reference data are stored only on the travel document's chip as private sensitive personal data whereas the MRZ data and the portrait are visually readable on the physical part of the travel document as well.

- **Threat agent** having high attack potential, knowing the PACE Password, being in possession of a legitimate travel document
 - Asset confidentiality of logical travel document sensitive user data (i.e. biometric reference)

Asset integrity and authenticity of the travel document, availability of the functionality of the travel document, confidentiality of User Data and TSF-data of the travel document

4.2.10 T.Counterfeit (Counterfeit of travel document chip data)

Adverse action An attacker with high attack potential produces an unauthorized copy or reproduction of a genuine travel document's chip to be used as part of a counterfeit travel document. This violates the authenticity of the travel document's chip used for authentication of a traveller by possession of a travel document. The attacker may generate a new data set or extract completely or partially the data from a genuine travel document's chip and copy them to another appropriate chip to imitate this genuine travel document's chip.

Threat agent having high attack potential, being in possession of one or more legitimate travel documents

4.2.11 T.SCD_Divulg (Storing, copying and releasing of the signature creation data)

Adverse action An attacker stores or copies the SCD outside the TOE. An attacker can obtain the SCD during generation, storage and use for signature creation SCA SCA

4.2.12 T.SCD_Derive (Derive the signature creation data)

Adverse action An attacker derives the SCD from publicly known data, such as	CGA
SVD corresponding to the SCD or signatures created by means of the SCD or	SCA
any other data exported outside the TOE, which is a threat against the secrecy	JUA
of the SCD.	

965

970

960

950

4.2.13 T.Hack_Phys (Physical attacks through the TOE interfaces)

Adverse action An attacker interacts physically with the TOE to exploit vulnerabilities, resulting in arbitrary security compromises. This threat is directed against SCD, SVD and DTBS.

Note

 This threat is also directed against the PACE session keys (PACE-K_{MAC}, PACE-K_{Enc}), the ephemeral private key ephem-SK_{PICC}-PACE, Chip Authentication private key, Administrator Personalization Key and Chip Authentication session keys (CA-K_{MAC}, CA-K_{Enc}).

975 4.2.14 T.SVD_Forgery (Forgery of the signature verification data)

Adverse actionAn attacker forges the SVD presented by the CSP to the CGA. ThisSSCDresults in loss of SVD integrity in the certificate of the signatory.SCA

EAC

PACE

SSCD

Asset authenticity of user data stored on the TOE

4.2.15 T.SigF_Misuse (Misuse of the signature creation function of the TOE)

980

Adverse action An attacker misuses the signature creation function of the TOE to create SDO for data the signatory has not decided to sign. The TOE is subject to deliberate attacks by experts possessing a high attack potential with advanced knowledge of security principles and concepts employed by the TOE.

4.2.16 T.DTBS_Forgery (Forgery of the DTBS/R)

985

990

Adverse action An attacker modifies the DTBS/R sent by the SCA. Thus the DTBS/R used by the TOE for signing does not match the DTBS the signatory intended to sign.

4.2.17 T.Sig_Forgery (Forgery of the electronic signature)

Adverse action An attacker forges a signed data object, maybe using an electronic signature that has been created by the TOE, and the violation of the integrity of the signed data object is not detectable by the signatory or by third parties. The signature created by the TOE is subject to deliberate attacks by experts possessing a high attack potential with advanced knowledge of security principles and concepts employed by the TOE.

4.3 Organizational Security Policies

⁹⁹⁵ The TOE and/or its environment shall comply with the following Organizational Security Policies (OSP) as security rules, procedures, practices, or guidelines imposed by an organization upon its operations (see [CC-Part1-V3.1], sec. A.6.3). This ST includes the OSPs from the claimed protection profiles as listed below and provides no further OSPs.

4.3.1 P.Manufact (Manufacturing of the travel document's chip)

¹⁰⁰⁰ The Initialization Data are written by the IC Manufacturer to identify the IC uniquely. The travel document Manufacturer writes the Pre-personalisation Data which contains at least the Personalisation Agent Key.

Note

1. OSP P.Manufact covers OSP "P.Process-TOE" of [Infineon-ST-SLC52-H13] which inherits OSP "P.Process-TOE" from PP [BSI-CC-PP-0084-2014].

4.3.2 P.Pre-Operational (Pre-operational handling of the travel document)

- 1) The travel document Issuer issues the travel document and approves it using the terminals complying with all applicable laws and regulations.
- The travel document Issuer guarantees correctness of the user data (amongst other of those, concerning the travel document holder) and of the TSF-data permanently stored in the TOE⁷.

SSCD

SSCD

CGA

SCA

SSCD

CGA

SCA

⁷ cf. Table 1 and Table 2 in [BSI-CC-PP-0068-V2-2011-MA-01]

- 3) The travel document Issuer uses only such TOE's technical components (IC) which enable traceability of the travel documents in their manufacturing and issuing life cycle phases, i.e. before they are in the operational phase, cf. sec. 1.2.3 in [BSI-CC-PP-0068-V2-2011-MA-01].
- 4) If the travel document Issuer authorises a Personalisation Agent to personalise the travel document for travel document holders, the travel document Issuer has to ensure that the Personalisation Agent acts in accordance with the travel document Issuer's policy.

4.3.3 P.Card_PKI (PKI for Passive Authentication (issuing branch))

Note

 The description below states the responsibilities of involved parties and represents the logical, but not the physical structure of the PKI. Physical distribution ways shall be implemented by the involved parties in such a way that all certificates belonging to the PKI are securely distributed / made available to their final destination, e.g. by using directory services.

- The travel document Issuer shall establish a public key infrastructure for the passive EAC authentication, i.e. for digital signature creation and verification for the travel document. For this aim, he runs a Country Signing Certification Authority (CSCA). The travel document Issuer shall publish the CSCA Certificate (C_{CSCA}).
- 2) The CSCA shall securely generate, store and use the CSCA key pair. The CSCA shall keep the CSCA Private Key secret and issue a self-signed CSCA Certificate (C_{CSCA}) having to be made available to the travel document Issuer by strictly secure means, [ICAO-9303-2015]. The CSCA shall create the Document Signer Certificates for the Document Signer Public
 - Keys (C_{DS}) and make them available to the travel document Issuer, see [ICAO-9303-2015].
- 3) A Document Signer shall
 - (i) generate the Document Signer Key Pair,
 - (ii) hand over the Document Signer Public Key to the CSCA for certification,
- 1040 (iii) keep the Document Signer Private Key secret and
 - (iv) securely use the Document Signer Private Key for signing the Document Security Objects of travel documents.

4.3.4 P.Trustworthy_PKI (Trustworthiness of PKI)

The CSCA shall ensure that it issues its certificates exclusively to the rightful organisations (DS) and DSs shall ensure that they sign exclusively correct Document Security Objects to be stored on the travel document.

4.3.5 P.Terminal (Abilities and trustworthiness of terminals)

The Basic Inspection Systems with PACE (BIS-PACE) shall operate their terminals as follows:

- 1050
- 1) The related terminals (basic inspection system, cf. above) shall be used by terminal operators and by travel document holders as defined in [ICAO-9303-2015].
- 2) They shall implement the terminal parts of the PACE protocol [ICAO-TR-110], of the Passive Authentication [ICAO-9303-2015] and use them in this order⁸. The PACE terminal shall use randomly and (almost) uniformly selected nonces, if required by the protocols (for generating ephemeral keys for Diffie-Hellmann).



PACE

1025

1030

1035

1015

⁸ This order is commensurate with [ICAO-TR-110].

- 3) The related terminals need not to use any own credentials. 1055
 - 4) They shall also store the Country Signing Public Key and the Document Signer Public Key (in form o fC_{CSCA} and C_{DS}) in order to enable and to perform Passive Authentication (determination of the authenticity of data groups stored in the travel document, [ICAO-9303-2015]).
- 5) The related terminals and their environment shall ensure confidentiality and integrity of 1060 respective data handled by them (e.g. confidentiality of PACE passwords, integrity of PKI certificates, etc.), where it is necessary for a secure operation of the TOE according to the current PP.

Note 1065

1. P.Terminal holds also for Extended Inspection System with PACE.

4.3.6 P.Sensitive Data (Privacy of sensitive biometric reference data)

1070

The biometric reference data of finger(s) (EF.DG3) and iris image(s) (EF.DG4) are sensitive private personal data of the travel document holder. The sensitive biometric reference data can be used only by inspection systems which are authorized for this access at the time the travel document is presented to the inspection system (Extended Inspection Systems). The issuing State or Organisation authorizes the Document Verifiers of the receiving States to manage the authorization of inspection systems within the limits defined by the Document Verifier Certificate. The travel document's chip shall protect the confidentiality and integrity of the sensitive private personal data even during transmission to the Extended Inspection System after Chip Authentication Version 1 or PACE Chip Authentication Mapping, respectively⁹.

1075

4.3.7 P.Personalisation (Personalisation of the travel document by issuing State or Organisation only)

1080

The issuing State or Organisation guarantees the correctness of the biographical data, the printed portrait and the digitized portrait, the biometric reference data and other data of the logical travel document with respect to the travel document holder.

The personalisation of the travel document for the holder is performed by an agent authorized by the issuing State or Organisation only.

4.3.8 P.CSP_QCert (Qualified certificate)

The CSP uses a trustworthy CGA to generate a qualified certificate or non-qualified certificate 1085 (cf. the directive, Article 2, Clause 9, and Annex I) for the SVD generated by the SSCD. The certificates contain at least the name of the signatory and the SVD matching the SCD implemented in the TOE under sole control of the signatory. The CSP ensures that the use of the TOE as SSCD is evident with signatures through the certificate or other publicly available information.

1090

EAC

EAC

SSCD

CGA

SCA

⁹ since Chip Authentication functionally is part of PACE Chip Authentication Mapping

4.3.9 P.QSign (Qualified electronic signatures)

The signatory uses a signature creation system to sign data with an advanced electronic signature (cf. the directive, Article 1, Clause 2), which is a gualified electronic signature if it SCA is based on a valid qualified certificate (according to the directive Annex I)¹⁰. The DTBS are presented to the signatory and sent by the SCA as DTBS/R to the SSCD. The SSCD creates 1095 the electronic signature created with a SCD implemented in the SSCD that the signatory maintain under their sole control and is linked to the DTBS/R in such a manner that any subsequent change of the data is detectable.

4.3.10 P.Sigy SSCD (TOE as secure signature creation device)

SSCD The TOE meets the requirements for an SSCD laid down in Annex III of the directive [DIR-1100 CGA 1999-93-EC]. This implies the SCD is used for digital signature creation under sole control of SCA the signatory and the SCD can practically occur only once.

4.3.11 P.Sig Non-Repud (Non-repudiation of signatures)

1105

SSCD The lifecycle of the SSCD, the SCD and the SVD shall be implemented in a way that the CGA signatory is not able to deny having signed data if the signature is successfully verified with SCA the SVD contained in their unrevoked certificate.

4.4 Assumptions

The assumptions describe the security aspects of the environment in which the TOE will be used or is intended to be used.

4.4.1 A.Passive_Auth (PKI for Passive Authentication)

The issuing and receiving States or Organisations establish a public key infrastructure for passive authentication i.e. digital signature creation and verification for the logical travel document. The issuing State or Organisation runs a Certification Authority (CA) which securely generates, stores and uses the Country Signing CA Key pair. The CA keeps the Country Signing CA Private Key secret and is recommended to distribute the Country Signing CA Public Key to ICAO, all receiving States maintaining its integrity. The Document Signer

- (i) generates the Document Signer Key Pair,
- (ii) hands over the Document Signer Public Key to the CA for certification,
- (iii) keeps the Document Signer Private Key secret and
- (iv) uses securely the Document Signer Private Key for signing the Document Security 1120 Objects of the travel documents.

The CA creates the Document Signer Certificates for the Document Signer Public Keys that are distributed to the receiving States and Organisations. It is assumed that the Personalisation Agent ensures that the Document Security Object contains only the hash values of genuine user data according to [ICAO-9303-2015].

1115



SSCD CGA

¹¹²⁵

¹⁰ It is a non-qualified advanced electronic signature if it is based on a non-qualified certificate for the SVD.

4.4.2 A.Insp_Sys (Inspection Systems for global interoperability)

The Extended Inspection System (EIS) for global interoperability

- (i) includes the Country Signing CA Public Key and
- (ii) implements the terminal part of PACE [ICAO-TR-110] and/or BAC [BSI-CC-PP-0055-110].
- BAC may only be used if supported by the TOE. If both PACE and BAC are supported by the TOE and the IS, PACE must be used. The *EIS* reads the logical travel document under PACE or BAC and performs the Chip Authentication v.1 to verify the logical travel document and establishes secure messaging. If PACE Chip Authentication Mapping is used, Chip Authentication v.1 may be skipped¹¹. EIS supports the Terminal Authentication Protocol v.1 in order to ensure access control and is authorized by the issuing State or Organisation through the Document Verifier of the receiving State to read the sensitive biometric reference

data. Optionally the Inspection Systems implements Active Authentication. $^{\mbox{\tiny 12}}$

Justification: The assumption A.Insp_Sys does not confine the security objectives of the [BSI-CC-PP-0068-V2-2011-MA-01] as it repeats the requirements of P.Terminal and adds only assumptions for the Inspection Systems for handling the the EAC functionality of the TOE.

4.4.3 A.Auth_PKI (PKI for Inspection Systems)

The issuing and receiving States or Organisations establish a public key infrastructure for card verifiable certificates of the Extended Access Control. The Country Verifying Certification Authorities, the Document Verifier and Extended Inspection Systems hold authentication key pairs and certificates for their public keys encoding the access control rights. The Country Verifying Certification Authorities of the issuing States or Organisations are signing the certificates of the Document Verifier and the Document Verifiers are signing the certificates of the Extended Inspection Systems of the receiving States or Organisations. The issuing States or Organisations distribute the public keys of their Country Verifying Certification Authority to their travel document's chip.

1150

1145

Justification: This assumption only concerns the EAC part of the TOE. The issuing and use of card verifiable certificates of the Extended Access Control is neither relevant for the PACE part of the TOE nor will the security objectives of the [BSI-CC-PP-0068-V2-2011-MA-01] be restricted by this assumption. For the EAC functionality of the TOE the assumption is necessary because it covers the pre-requisite for performing the Terminal Authentication Protocol Version 1.

1155

4.4.4 A.CGA (Trustworthy certificate generation application)

The CGA protects the authenticity of the signatory's name or pseudonym and the SVD in the (qualified) certificate by an advanced electronic signature of the CSP.

4.4.5 A.SCA (Trustworthy signature creation application)

The signatory uses only a trustworthy SCA. The SCA generates and sends the DTBS/R of the data the signatory wishes to sign in a form appropriate for signing by the TOE.
 SCA

 $\stackrel{11}{\scriptstyle \sim}$ since Chip Authentication functionally is part of PACE Chip Authentication Mapping

¹² cf. [BSI-TR-03110-1-V220], section 2.4

EAC

EAC

4.4.6 A.Env_Admin (Environment for administrator)

TOE initialization, TOE personalization by the Administrator only takes place within a trusted environment.

eSign update functions ((re-)generation of SCD/SVD pair, export of SVD and optional creation/update of EFs / DFs) are performed by the Administrator through a trusted channel as a trusted environment.

Notes

- "A.Env_Admin" is added to the security problem definitions of the claimed protection profiles.
 - 2. For initialization and personalization both TOE and Administrator reside in a trusted environment.
- 1175

1170

3. For eSign update functions the administrator resides in a trusted environment. After authentication and trusted channel establishment communication via trusted channel is considered to be a trusted environment.

4.4.7 A.Env_Mass_Signature (Environment for a mass signature TOE)

Mass signature generation only takes place within a trusted environment.

1180 Notes

- 1. "A.Env_Mass_Signature" is added to the security problem definitions of the claimed protection profiles.
- 2. Trusted Environment means for mass signature generation a physically trusted environment.

5 Security Objectives

This chapter describes the security objectives for the TOE and for the TOE environment. The security objectives for the TOE environment are separated into security objectives for the development, and production environment and security objectives for the operational environment.

5.1 Security Objectives for the TOE

The following TOE security objectives address the protection provided by the TOE *independent* of the TOE environment.

5.1.1 OT.Data_Integrity (Integrity of Data)

The TOE must ensure integrity of the User Data and the TSF-data¹ stored on it by protecting these data against unauthorised modification (physical manipulation and unauthorised modifying). The TOE must ensure integrity of the User Data and the TSF-data during their exchange between the TOE and the terminal connected (and represented by PACE authenticated BIS-PACE) after the PACE Authentication.

1200 **Note**

1. OT.Data_Integrity holds also for Extended Inspection System which has used an authenticated BIS-PACE for authentication.

5.1.2 OT.Data_Authenticity (Authenticity of Data)

1205

1210

The TOE must ensure authenticity of the User Data and the TSF-data² stored on it by enabling verification of their authenticity at the terminal-side³. The TOE must ensure authenticity of the User Data and the TSF-data during their exchange between the TOE and the terminal connected (and represented by PACE authenticated BIS-PACE) after the PACE Authentication. It shall happen by enabling such a verification at the terminal-side (at receiving by the terminal) and by an active verification by the TOE itself (at receiving by the TOE)⁴.

Note

1. REFINEMENT OT.Data_Authenticity holds also for Extended Inspection System which has used an authenticated BIS-PACE for authentication.

¹ where appropriate, see [BSI-CC-PP-0068-V2-2011-MA-01], Table 2

² where appropriate, see [BSI-CC-PP-0068-V2-2011-MA-01], Table 2

³ verification of SO_D

⁴ secure messaging after the PACE authentication, see also [ICAO-TR-110]

5.1.3 OT.Data_Confidentiality (Confidentiality of Data)

¹²¹⁵ The TOE must ensure confidentiality of the User Data and the TSF-data⁵ by granting read access only to the PACE authenticated BIS-PACE connected. The TOE must ensure confidentiality of the User Data and the TSF-data during their exchange between the TOE and the terminal connected (and represented by PACE authenticated BIS-PACE) after the PACE Authentication.

Note

1. REFINEMENT OT.Data_Confidentiality holds also for Extended Inspection System which has used an authenticated BIS-PACE for authentication.

5.1.4 OT.Tracing (Tracing travel document)

The TOE must prevent gathering TOE tracing data by means of unambiguous identifying the travel document remotely through establishing or listening to a communication via the contactless/contact interface of the TOE without knowledge of the correct values of shared passwords (PACE passwords) in advance.

5.1.5 OT.Prot_Abuse-Func (Protection against Abuse of Functionality)

- ¹²³⁰ The TOE must prevent that functions of the TOE, which may not be used in TOE operational phase, can be abused in order
 - (i) to manipulate or to disclose the User Data stored in the TOE,
 - (ii) to manipulate or to disclose the TSF-data stored in the TOE,
- (iii) to manipulate (bypass, deactivate or modify) soft-coded security functionality of the TOE.

5.1.6 OT.Prot_Inf_Leak (Protection against Information Leakage)

The TOE must provide protection against disclosure of confidential User Data or/and TSF-data stored and/or processed by the travel document

- 1240
- by measurement and analysis of the shape and amplitude of signals or the time between events found by measuring signals on the electromagnetic field, power consumption, clock, or I/O lines,
- \cdot by forcing a malfunction of the TOE and/or
- by a physical manipulation of the TOE.

1245 **Note**

 This objective pertains to measurements with subsequent complex signal processing due to normal operation of the TOE or operations enforced by an attacker (cf. application note 22 of [BSI-CC-PP-0068-V2-2011-MA-01]).



PACE

EAC

PACE

EAC



PACE

EAC

⁵ where appropriate, see [BSI-CC-PP-0068-V2-2011-MA-01], Table 2

5.1.7 OT.Prot_Phys-Tamper (Protection against Physical Tampering)

- ¹²⁵⁰ The TOE must provide protection of confidentiality and integrity of the User Data, the TSF-data and the travel document's Embedded Software by means of
 - measuring through galvanic contacts representing a direct physical probing on the chip's surface except on pads being bonded (using standard tools for measuring voltage and current) or
- 1255
- measuring not using galvanic contacts, but other types of physical interaction between electrical charges (using tools used in solid-state physics research and IC failure analysis),
- \cdot manipulation of the hardware and its security functionality, as well as
- · controlled manipulation of memory contents (User Data, TSF-data)

with a prior

• reverse-engineering to understand the design and its properties and functionality.

5.1.8 OT.Prot_Malfunction (Protection against Malfunctions)

The TOE must ensure its correct operation. The TOE must prevent its operation outside the normal operating conditions where reliability and secure operation have not been proven or tested. This is to prevent functional errors in the TOE. The environmental conditions may include external energy (esp. electromagnetic) fields, voltage (on any contacts), clock frequency or temperature.

The following two TOE security objectives (OT.Identification and OT.AC_Pers) address the aspects of identified threats to be countered involving TOE's environment.

5.1.9 OT.Identification (Identification of the TOE)

¹²⁷⁰ The TOE must provide means to store Initialisation⁶ and Pre-Personalisation Data in its nonvolatile memory. The Initialisation Data must provide a unique identification of the IC during the manufacturing and the card issuing life cycle phases of the travel document. The storage of the Pre-Personalisation data includes writing of the Personalisation Agent Key(s).

1275 **Note**

 The OT.AC_Pers implies that the data of the LDS groups written during personalization for travel document holder (at least EF.DG1 and EF.DG2) cannot be changed using write access after personalization. (cf. application note 23 of [BSI-CC-PP-0068-V2-2011-MA-01]).

5.1.10 OT.AC_Pers (Access Control for Personalisation of logical MRTD)

¹²⁸⁰ The TOE must ensure that the logical travel document data in EF.DG1 to EF.DG16, the Document Security Object according to LDS [ICAO-9303-2015] and the TSF data can be written by authorized Personalisation Agents only. The logical travel document data in EF.DG1 to EF.DG16 and the TSF data may be written only during and cannot be changed after personalisation of the document.



PACE

EAC

PACE EAC



⁶ amongst other, IC Identification data

5.1.11 OT.Sens Data Conf (Confidentiality of sensitive biometric reference 1285 data)

EAC

EAC

The TOE must ensure the confidentiality of the sensitive biometric reference data (EF.DG3 and EF.DG4) by granting read access only to authorized Extended Inspection Systems. The authorization of the inspection system is drawn from the Inspection System Certificate used for the successful authentication and shall be a non-strict subset of the authorization defined 1290 in the Document Verifier Certificate in the certificate chain to the Country Verifier Certification Authority of the issuing State or Organisation. The TOE must ensure the confidentiality of the logical travel document data during their transmission to the Extended Inspection System. The confidentiality of the sensitive biometric reference data shall be protected against attacks with high attack potential.

1295

1300

5.1.12 OT.Chip_Auth_Proof (Proof of the travel document's chip authenticitv)

The TOE must support the Inspection Systems to verify the identity and authenticity of the travel document's chip as issued by the identified issuing State or Organisation by means of the Chip Authentication Version 1 as defined in [BSI-TR-03110-1-V220] and by means of PACE Chip Authentication Mapping as defined in [ICAO-TR-110], [BSI-TR-03110-1-V220]. The authenticity proof provided by travel document's chip shall be protected against attacks with high attack potential.

Note 1305

The OT.Chip Auth Proof implies the travel document's chip to have

- (i) a unique identity as given by the travel document's Document Number,
- (ii) a secret to prove its identity by knowledge i.e. a private authentication key as TSF data.

The TOE shall protect this TSF data to prevent their misuse. The terminal shall have the reference data to verify the authentication attempt of travel document's chip i.e. 1310

- in the case of Chip Authentication v.1: a certificate for the Chip Authentication Public Key that matches the Chip Authentication Private Key of the travel document's chip. This certificate is provided by
 - (i) the Chip Authentication Public Key (EF.DG14) in the LDS defined in [ICAO-9303-2015] and
- 1315
- (ii) the hash value of DG14 in the Document Security Object signed by the Document Signer.
- in the case of PACE Chip Authentication Mapping: a certificate for the Public Key that matches the PACE-CAM Private Key of the travel document's chip. This certificate is provided by

1320

- (i) the Public Key (EF.CardSecurity) in the LDS defined in [ICAO-TR-110] and
- (ii) the hash value of EF.CardSecurity in the Document Security Object signed by the Document Signer.

5.1.13 OT.AA_Proof (Proof of the travel document's chip authenticity)

¹³²⁵ The TOE must support the Inspection Systems to verify the identity and authenticity of the travel document's chip as issued by the identified issuing State or Organization by means of the Active Authentication as defined in [ICAO-9303-2015]. The authenticity proof provided by travel document's chip shall be protected against attacks with high attack potential.⁷

5.1.14 OT.Lifecycle_Security (Lifecycle security)

The TOE shall detect flaws during the initialisation, personalisation and operational usage.
 The TOE shall securely destroy the SCD on demand of the signatory.
 SCA

Note

- 1335
- 1. This TOE can contain several SCDs (RSA or EC based). There is no need to destroy the SCD in case of repeated SCD generation. The signatory shall be able to destroy the SCD stored in the SSCD, e.g. after the (qualified) certificate for the corresponding SVD has been expired.

5.1.15 OT.SCD/SVD_Auth_Gen (Authorised SCD/SVD generation)

The TOE shall provide security features to ensure that authorised users only may invoke the generation of the SCD and the SVD.

Note

1. This objective is defined in [BSI-CC-PP-0059-2009-MA-02] as OT.SCD/SVD_Auth_Gen and referenced by [BSI-CC-PP-0071-2012-MA-01] and [BSI-CC-PP-0072-2012-MA-01] as OT.SCD/SVD Auth Gen.

1345

1340

5.1.16 OT.SCD_Unique (Uniqueness of the signature creation data)

The TOE shall ensure the cryptographic quality of an SCD/SVD pair it creates as suitable for the advanced or qualified electronic signature. The SCD used for signature creation shall practically occur only once and shall not be reconstructable from the SVD. In that context 'practically occur once' means that the probability of equal SCDs is negligible.

1350

5.1.17 OT.SCD_SVD_Corresp (Correspondence between SVD and SCD)

The TOE shall ensure the correspondence between the SVD and the SCD generated by the TOE. This includes unambiguous reference of a created SVD/SCD pair for export of the SVD and in creating an electronic signature creation with the SCD.

⁷ REFINEMENT

SSCD CGA SCA

SSCD

CGA

SCA

SSCD CGA SCA

37

5.1.18 OT.SCD Secrecy (Secrecy of the signature creation data)

The secrecy of the SCD (used for signature creation) shall be reasonably assured against attacks with a high attack potential.

Note

1. The TOE shall keep the confidentiality of the SCD at all times, in particular during SCD/SVD generation, signature creation operation, storage and secure destruction.

5.1.19 OT.Sig_Secure (Cryptographic security of the electronic signature)

1365

1355

The TOE shall create digital signatures that cannot be forged without knowledge of the SCD through robust encryption techniques. The SCD shall not be reconstructable using the digital signatures or any other data exportable from the TOE. The digital signatures shall be resistant against these attacks, even when executed with a high attack potential.

5.1.20 OT.Sigy_SigF (Signature creation function for the legitimate signatory only)

The TOE shall provide the digital signature creation function for the legitimate signatory only and protects the SCD against the use of others. The TOE shall resist attacks with high attack potential.

5.1.21 OT.DTBS_Integrity_TOE (DTBS/R integrity inside the TOE)

The TOE shall not alter the DTBS/R. As by definition of the DTBS/R this may consist of the DTBS themselves, this objective does not conflict with a signature creation process where the TOE hashes the provided DTBS (in part or entirely) for signature creation.

1375

1370

5.1.22 OT.EMSEC_Design (Provide physical emanations security)

The TOE shall be designed and built in such a way as to control the production of intelligible cca emanations within specified limits.

5.1.23 OT.Tamper_ID (Tamper detection)

¹³⁸⁰ The TOE shall provide system features that detect physical tampering of its components, and uses those features to limit security breaches. **SSCD CGA SCA**

5.1.24 OT.Tamper_Resistance (Tamper resistance)

The TOE shall prevent or resist physical tampering with specified system devices and components. SSCD CGA SCA

SSCD

CGA

SCA

SSCD

CGA

SCA

5.1.25 OT.TOE_SSCD_Auth (Authentication proof as SSCD)

The TOE shall hold unique identity and authentication data as SSCD and provide security mechanisms to identify and to authenticate itself as SSCD.

Note

5.1.26 OT.TOE_TC_SVD_Exp (TOE trusted channel for SVD export)

The TOE shall provide a trusted channel to the CGA to protect the integrity of the SVD exported to the CGA. The TOE shall enable the CGA to detect alteration of the SVD exported by the TOE.

Note

1395

1400

 This security objective only applies for the Life Cycle Phase "Usage/Operational" as the TOE provides a communication channel to the CGA (via trusted channel) only in the Life Cycle Phase "Usage/Operational".

5.1.27 OT.TOE_TC_VAD_Imp (Trusted channel of TOE for VAD import)

The TOE shall provide a trusted channel for the protection of the confidentiality and integrity of the VAD received from the HID as needed by the authentication method employed.

1405 **Note**

1410

1415

This security objective for the TOE is partly covering OE.HID_VAD (Protection of the VAD) from [BSI-CC-PP-0059-2009-MA-02]. While OE.HID_VAD in [BSI-CC-PP-0059-2009-MA-02] requires only the operational environment to protect VAD, [BSI-CC-PP-0072-2012-MA-01] requires the HID and the TOE to implement a trusted channel for the protection of the VAD: the HID exports the VAD and establishes one end of the trusted channel according to OE.HID_TC_VAD_Exp (Trusted channel of HID for VAD export), the TOE imports VAD at the other end of the trusted channel according to OT.TOE_TC_VAD_Imp. Therefore [BSI-CC-PP-0072-2012-MA-01] re-assigns partly the VAD protection from the operational environment as described by OE.HID_VAD to the TOE as described by OT.TOE_TC_VAD_Imp and leaves only the necessary functionality by the HID.

5.1.28 OT.TOE_TC_DTBS_Imp (Trusted channel of TOE for DTBS import)

The TOE shall provide a trusted channel to the SCA to detect alteration of the DTBS/R received from the SCA. The TOE shall not generate electronic signatures with the SCD for altered DTBS.

1420 **Note**

 This security objective for the TOE is partly covering OE.DTBS_Protect from [BSI-CC-PP-0059-2009-MA-02]. While OE.DTBS_Protect in [BSI-CC-PP-0059-2009-MA-02] requires only the operational environment to protect DTBS, [BSI-CC-PP-0072-2012-MA-01] requires the SCA and the TOE to implement a trusted channel for the protection of the

SCA

SCA

CGA

CGA

¹³⁹⁰ 1. This security objective only applies in case a communication channel to the CGA (via trusted channel) in the Life Cycle Phase "Usage/Operational" is needed.

DTBS: the SCA exports the DTBS and establishes one end of the trusted channel according to OE.SCA_TC_DTBS_Exp, [BSI-CC-PP-0072-2012-MA-01] TOE imports DTBS at the other end of the trusted channel according to OT.TOE_TC_DTBS_Imp. Therefore PP re-assigns partly the DTBS protection from the operational environment as described by OE.DTBS_Protect to the TOE as described by OT.TOE_TC_DTBS_Imp and leaves only the necessary functionality by the SCA.

5.2 Security Objectives for the Operational Environment

Travel document Issuer as the general responsible

The travel document Issuer as the general responsible for the global security policy related will implement the following security objectives for the TOE environment:

¹⁴³⁵ 5.2.1 OE.Legislative_Compliance (Issuing of the travel document)

The travel document Issuer must issue the travel document and approve it using the terminals complying with all applicable laws and regulations.

Travel document Issuer and CSCA: travel document's PKI (issuing) branch

¹⁴⁴⁰ The travel document Issuer and the related CSCA will implement the following security objectives for the TOE environment: (see also the note in the definition of *P.Card_PKI (PKI for Passive Authentication (issuing branch))* above)

5.2.2 OE.Passive_Auth_Sign (Authentication of travel document by Signature)

The travel document Issuer has to establish the necessary public key infrastructure as follows: the CSCA acting on behalf and according to the policy of the travel document Issuer must



PACE

EAC

- (i) generate a cryptographically secure CSCA Key Pair,
- (ii) ensure the secrecy of the CSCA Private Key and sign Document Signer Certificates in a secure operational environment, and
- $_{1450}$ (iii) publish the Certificate of the CSCA Public Key (C_{CSCA}).

Hereby authenticity and integrity of these certificates are being maintained.

A Document Signer acting in accordance with the CSCA policy must

- (i) generate a cryptographically secure Document Signing Key Pair,
- (ii) ensure the secrecy of the Document Signer Private Key,
- (iii) hand over the Document Signer Public Key to the CSCA for certification,
 - (iv) sign Document Security Objects of genuine travel documents in a secure operational environment only.

The digital signature in the Document Security Object relates to all hash values for each data group in use according to [6]. The Personalisation Agent has to ensure that the Document Security Object contains only the hash values of genuine user data according to [6]. The CSCA

Security Target 'CardOS V6.1 ID R1.0' Copyright © Eviden Germany GmbH. All rights reserved. **PUBLIC**

PACE

EAC

PACE

EAC

must issue its certificates exclusively to the rightful organisations (DS) and DSs must sign exclusively correct Document Security Objects to be stored on travel document.

5.2.3 OE.Personalisation (Personalisation of travel document)

The travel document Issuer must ensure that the Personalisation Agents acting on his behalf

- (i) establish the correct identity of the travel document holder and create the biographical data for the travel document,
 - (ii) enrol the biometric reference data of the travel document holder,
- (iii) write a subset of these data on the physical Passport (optical personalisation) and store them in the travel document (electronic personalisation) for the travel document holder as defined in [ICAO-9303-2015]⁸.

1470

1480

1490

1465

- (iv) write the document details data,
- (v) write the initial TSF data,
- (vi) sign the Document Security Object defined in [ICAO-9303-2015] (in the role of a DS).

Terminal operator: Terminal's receiving branch

5.2.4 OE.Terminal (Terminal operating)

The terminal operators must operate their terminals as follows:

- 1) The related terminals (basic inspection systems, cf. above) are used by terminal operators and by travel document holders as defined in [ICAO-9303-2015].
- 2) The related terminals implement the terminal parts of the PACE protocol [ICAO-TR-110], of the Passive Authentication [ICAO-TR-110] (by verification of the signature of the Document Security Object) and use them in this order⁹. The PACE terminal uses randomly and (almost) uniformly selected nonces, if required by the protocols (for generating ephemeral keys for Diffie-Hellmann).
 - 3) The related terminals need not to use any own credentials.
- 4) The related terminals securely store the Country Signing Public Key and the Document Signer Public Key (in form of C_{CSCA} and C_{DS}) in order to enable and to perform Passive Authentication of the travel document (determination of the authenticity of data groups stored in the travel document, [ICAO-9303-2015]).
 - 5) The related terminals and their environment must ensure confidentiality and integrity of respective data handled by them (e.g. confidentiality of the PACE passwords, integrity of PKI certificates, etc.), where it is necessary for a secure operation of the TOE according to the current PP.

Note

 DE.Terminal completely covers and extends "OE.Exam_MRTD", "OE.Passive_Auth_Verif" and "OE.Prot_Logical_MRTD" from BAC PP [BSI-CC-PP-0055-110]. (cf. application note 24 of [BSI-CC-PP-0068-V2-2011-MA-01]).

⁸ see also [ICAO-9303-2015], part 10

⁹ This order is commensurate with [ICAO-TR-110].

PACE

EAC

EAC

Travel document holder Obligations

5.2.5 OE.Travel_Document_Holder (Travel document holder Obligations)

¹⁵⁰⁰ The travel document holder may reveal, if necessary, his or her verification values of the PACE password to an authorized person or device who definitely act according to respective regulations and are trustworthy.

Issuing State or Organisation

The issuing State or Organisation will implement the following security objectives of the TOE environment.

5.2.6 OE.Auth_Key_Travel_Document (Travel document Authentication Key)

The issuing State or Organisation has to establish the necessary public key infrastructure in order to

- (i) generate the travel document's Chip Authentication Key Pair,
 - (ii) sign and store the Chip Authentication Public Key in the Chip Authentication Public Key data in EF.DG14 and
 - (iii) support inspection systems of receiving States or Organisations to verify the authenticity of the travel document's chip used for genuine travel document by certification of the Chip Authentication Public Key by means of the Document Security Object.

1515

5.2.7 OE.AA_Key_Travel_Document (Travel document Authentication Key)

The issuing State or Organization has to establish the necessary public key infrastructure in order to

- (i) generate the travel document's Active Authentication Key Pair,
 - (ii) sign and store the Active Authentication Public Key data in EF.DG15 and
 - (iii) support inspection systems of receiving States or Organizations to verify the authenticity of the travel document's chip used for genuine travel document by certification of the Active Authentication Public Key by means of the Document Security Object.¹⁰

5.2.8 OE.Authoriz_Sens_Data (Authorization for Use of Sensitive Biometric Reference Data)

EAC

The issuing State or Organisation has to establish the necessary public key infrastructure in order to limit the access to sensitive biometric reference data of travel document holders to authorized receiving States or Organisations. The Country Verifying Certification Authority of the issuing State or Organisation generates card verifiable Document Verifier Certificates for the authorized Document Verifier only.

¹⁰ REFINEMENT

1530

EAC

EAC

EAC

Receiving State or Organisation

The receiving State or Organisation will implement the following security objectives of the TOE environment.

5.2.9 OE.Exam Travel Document (Examination of the physical part of the 1535 travel document)

The inspection system of the receiving State or Organisation must examine the travel document presented by the traveller to verify its authenticity by means of the physical security measures and to detect any manipulation of the physical part of the travel document. The Basic Inspection System for global interoperability

- 1540
- (i) includes the Country Signing CA Public Key and the Document Signer Public Key of each issuing State or Organisation, and
- (ii) implements the terminal part of PACE [ICAO-TR-110] and/or the Basic Access Control [ICAO-9303-2015].
- Extended Inspection Systems perform additionally to these points the PACE Chip Authenti-1545 cation Mapping or/and Chip Authentication Protocol Version 1 to verify the Authenticity of the presented travel document's chip.

OE.Exam Travel Document also repeats partly the requirements from OE.Terminal in [BSI-CC-PP-0068-V2-2011-MA-01] and therefore also counters T.Forgery and A.Passive Auth from [BSI-CC-PP-0068-V2-2011-MA-01]. This is done because a new type of Inspection System is 1550 introduced in this PP as the Extended Inspection System is needed to handle the additional features of a travel document with Extended Access Control.

Inspection Systems not able to perform EAC perform additionally to these points Active Authentication (if optionally available and the terminal's ability allows to perform AA) to verify the Authenticity of the presented travel document's chip.¹¹

1555

1560

5.2.10 OE.Prot Logical Travel Document (Protection of data from the logical travel document)

The inspection system of the receiving State or Organisation ensures the confidentiality and integrity of the data read from the logical travel document. The inspection system will prevent eavesdropping to their communication with the TOE before secure messaging is successfully established based on the Chip Authentication Protocol Version 1.

5.2.11 OE.Ext_Insp_Systems (Authorization of Extended Inspection Systems)

The Document Verifier of receiving States or Organisations authorizes Extended Inspection 1565 Systems by creation of Inspection System Certificates for access to sensitive biometric reference data of the logical travel document. The Extended Inspection System authenticates themselves to the travel document's chip for access to the sensitive biometric reference data with its private Terminal Authentication Key and its Inspection System Certificate.

42

¹¹ REFINEMENT

Environmental security objectives for SSCD

5.2.12 OE.SVD_Auth (Authenticity of the SVD)

The operational environment shall ensure the integrity of the SVD sent to the CGA of the CSP. The CGA verifies the correspondence between the SCD in the SSCD of the signatory and the SVD in the qualified certificate.

5.2.13 OE.CGA_QCert (Generation of qualified certificates)

¹⁵⁷⁵ The CGA shall generate a qualified certificate that includes (amongst others):

- a) the name of the signatory controlling the TOE;
- b) the SVD matching the SCD stored in the TOE and being under sole control of the signatory;
- c) the advanced signature of the CSP.
- The CGA shall confirm with the generated qualified certificate that the SCD corresponding to the SVD is stored in a SSCD.

5.2.14 OE.SSCD_Prov_Service (Authentic SSCD provided by SSCDprovisioning service)

The SSCD-provisioning service shall initialise and personalise for the signatory an authentic SSCD copy of the TOE and deliver this copy as SSCD to the signatory.

5.2.15 OE.HID_VAD (Protection of the VAD)

If an external device provides the human interface for user authentication, this device shall ensure confidentiality and integrity of the VAD as needed by the authentication method employed from import through its human interface until import through the TOE interface. In particular, if the TOE requires a trusted channel for import of the VAD, the HID shall support usage of this trusted channel.

ι

1590

5.2.16 OE.HID_TC_VAD_Exp (Trusted channel of HID for VAD export)

SCA

SSCD

CGA

SSCD

CGA

SCA

The HID provides the human interface for user authentication. The HID will ensure confidentiality and integrity of the VAD as needed by the authentication method employed including export to the TOE by means of a trusted channel.

Note

This security objective for the TOE is partly covering *OE.HID_VAD (Protection of the VAD)* from the core [BSI-CC-PP-0059-2009-MA-02]. While OE.HID_VAD in [BSI-CC-PP-0059-2009-MA-02] requires only the operational environment to protect VAD, [BSI-CC-PP-0072-2012-MA-01] requires the HID and the TOE to implement a trusted channel for the protection of the VAD: the HID exports the VAD and establishes one end of the trusted channel according to OE.HID_TC_VAD_Exp, the TOE imports VAD at the other end of the trusted channel according to OT.TOE_TC_VAD_Imp (Trusted channel of TOE for VAD import). Therefore [BSI-CC-PP-0072-2012-MA-01] re-assigns partly the VAD protection from the operational environment as described by OE.HID_VAD to the TOE as described by OT.TOE_TC_VAD_Imp and leaves only the necessary functionality by the HID.

5.2.17 OE.DTBS_Intend (SCA sends data intended to be signed)

The signatory shall use a trustworthy SCA that:

- generates the DTBS/R of the data that has been presented as DTBS and which the signatory intends to sign in a form which is appropriate for signing by the TOE;
 - sends the DTBS/R to the TOE and enables verification of the integrity of the DTBS/R by the TOE;
 - attaches the signature produced by the TOE to the data or provides it separately.

Note

1610

1615

1620

The SCA should be able to support advanced electronic signatures. Currently, there
are three formats defined by ETSI recognized as meeting the requirements needed by
advanced electronic signatures: CadES, XadES and PadES. These three formats mandate
to include the hash of the signer's public key certificate in the data to be signed. In
order to support for the mobility of the signer, it is recommended to store the certificate
info on the SSCD for use by SCA and identification of the corresponding SCD if more
than one SCD is stored on the SSCD.

5.2.18 OE.DTBS_Protect (SCA protects the data intended to be signed)

¹⁶²⁵ The operational environment shall ensure that the DTBS/R cannot be altered in transit between the SCA and the TOE. In particular, if the TOE requires a trusted channel for import of the DTBS/R, the SCA shall support usage of this trusted channel.

5.2.19 OE.SCA_TC_DTBS_Exp (Trusted channel of SCA for DTBS export)

SCA

SSCD

CGA

SSCD

CGA

SCA

The SCA provides a trusted channel to the TOE for the protection of the integrity of the DTBS to ensure that the DTBS/R cannot be altered undetected in transit between the SCA and the TOE.

Note

 This security objective for the TOE is partly covering OE.DTBS_Protect (SCA protects the data intended to be signed) from the core [BSI-CC-PP-0059-2009-MA-02]. While OE.DTBS_Protect in [BSI-CC-PP-0059-2009-MA-02] requires only the operational environment to protect DTBS, [BSI-CC-PP-0072-2012-MA-01] requires the SCA and the TOE to implement a trusted channel for the protection of the DTBS: the SCA exports the DTBS and establishes one end of the trusted channel according to OE.SCA_TC_DTBS_ Exp, the TOE imports DTBS at the other end of the trusted channel according to OT.TOE_ TC_DTBS_Imp (Trusted channel of TOE for DTBS import). Therefore [BSI-CC-PP-0072-2012-MA-01] re-assigns partly the DTBS protection from the operational environment as described by OE.DTBS_Protect to the TOE as described by OT.TOE_TC_DTBS_Imp and leaves only the necessary functionality by the SCA.

5.2.20 OE.Signatory (Security obligation of the signatory)

The signatory shall check that the SCD stored in the SSCD received from SSCD-provisioning service is in non-operational state. The signatory shall keep their VAD confidential.

SSCD CGA SCA

CGA

Note

1. The signatory may reveal, if necessary, his or her verification values of the PACE password to an authorized person or device (PACE Terminal) who are trustworthy.

5.2.21 OE.Dev_Prov_Service (Authentic SSCD provided by SSCD Provisioning Service)

The SSCD Provisioning Service handles authentic devices that implement the TOE, prepares the TOE for proof as SSCD to external entities, personalizes the TOE for the legitimate user as signatory, links the identity of the TOE as SSCD with the identity of the legitimate user, and delivers the TOE to the signatory.

Notes

This objective replaces OE.SSCD_Prov_Service (Authentic SSCD provided by SSCD-provisioning service) from the core PP, which is possible as it does not imply any additional requirements for the operational environment when compared to OE.SSCD_Prov_Service (OE.Dev_Prov_Service is a subset of OE.SSCD_Prov_Service).

1665

2. The preparation of the TOE for proof as SSCD to external entities only applies in case a communication channel to the CGA (via trusted channel) in the Life Cycle Phase "Usage/Operational" is needed.

5.2.22 OE.CGA_SSCD_Auth (Pre-initialization of the TOE for SSCD authentication)

CGA

CGA

The CSP shall check by means of the CGA whether the device presented for application of a (qualified) certificate holds unique identification as SSCD, successfully proved this identity as SSCD to the CGA, and whether this identity is linked to the legitimate holder of the device as applicant for the certificate.

Note

1675 1. This security objective only applies in case a communication channel to the CGA (via trusted channel) in the Life Cycle Phase "Usage/Operational" is needed.

5.2.23 OE.CGA_TC_SVD_Imp (CGA trusted channel for SVD import)

The CGA shall detect alteration of the SVD imported from the TOE with the claimed identity of the SSCD.

The developer prepares the TOE by pre-initialization for the delivery to the customer (i.e. the SSCD provisioning service) in the development phase not addressed by a security objective for the operational environment. The SSCD Provisioning Service performs initialization and personalization as TOE for the legitimate user (i.e. the Device holder). If the TOE is delivered to the Device holder with SCD the TOE is a SSCD. This situation is addressed by *OE.SSCD*

¹⁶⁸⁵ Prov_Service (Authentic SSCD provided by SSCD-provisioning service) except the additional

initialization of the TOE for proof as SSCD and trusted channel to the CGA. If the TOE is delivered to the Device holder without a SCD the TOE will be a SSCD only after generation of the first SCD/SVD pair. Because this SCD/SVD pair generation is performed by the signatory in the Phase "Usage/Operational" the TOE provides additional security functionality addressed by

¹⁶⁹⁰ OT.TOE_SSCD_Auth (Authentication proof as SSCD) and OT.TOE_TC_SVD_Exp (TOE trusted channel for SVD export). But this security functionality shall be initialized by the SSCD Provisioning Service as described in OE.Dev_Prov_Service. Therefore [BSI-CC-PP-0071-2012-MA-01] substitutes OE.SSCD_Prov_Service by OE.Dev_Prov_Service allowing generation of the first SCD/SVD pair after delivery of the TOE to the Device holder and requiring initialization of

security functionality of the TOE. Nevertheless the additional security functionality shall be used by the operational environment as described in OE.CGA_SSCD_Auth and OE.CGA_TC_ SVD_Imp. This approach does not weaken the security objectives of and requirements to the TOE but enforce more security functionality of the TOE for additional method of use. Therefore it does not conflict with the CC conformance claim to the core [BSI-CC-PP-0059-2009-MA-02]

1700

1705

Note

 This security objective only applies for the Life Cycle Phase "Usage/Operational" as the TOE provides a communication channel to the CGA (via trusted channel) only in the Life Cycle Phase "Usage/Operational".

5.2.24 OE.Env_Admin (Administrator works in trusted environment)

The administrative functions of "Administrator" users are performed within a trusted environment.

1710 Notes

- 1. "OE.Env_Admin" is added to the contents of the claimed protection profiles.
- 2. After authentication and trusted channel establishment communication via trusted channel is considered to be a trusted environment.

5.2.25 OE.Env_Mass_Signature (Mass signatures are generated intrusted environment only)

Mass signature generation only takes place within a trusted environment.

Note

1715

1. "OE.Env_Mass_Signature" is added to the contents of the claimed protection profiles.

5.3 Security Objective Rationale

5.3.1 Security Objectives Backtracking

Fig. 5.1 shows that

- $\boldsymbol{\cdot}$ all threats and OSPs are addressed by the security objectives and
- · that all assumptions are addressed by the security objectives for the TOE environment.

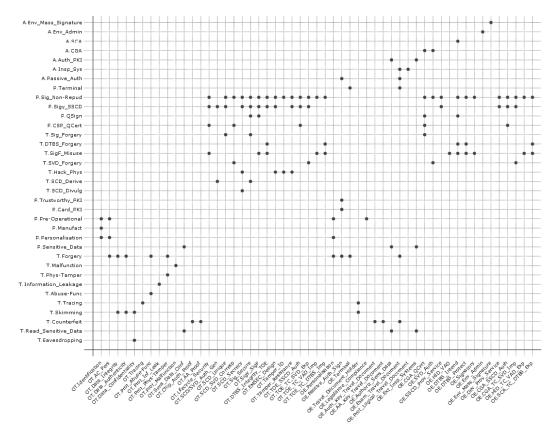


Fig. 5.1: Security Objective Rationale overview

5.3.2 Security Objectives Sufficiency

Countering of threats by security objectives

T.SCD_Divulg (Storing, copying and releasing of the signature creation data) addresses the threat against the legal validity of electronic signature due to storage and copying of SCD outside the TOE, as expressed in **the Directive**, recital (18). This threat is countered by

• OT.SCD_Secrecy (Secrecy of the signature creation data), which assures the secrecy of the SCD used for signature creation.

T.SCD_Derive (Derive the signature creation data) deals with attacks on the SCD via public known data produced by the TOE, which are the SVD and the signatures created with the SCD.

• OT.SCD/SVD_Auth_Gen (Authorised SCD/SVD generation) counters this threat by implementing cryptographically secure generation of the SCD/SVD pair.

SSCD

• OT.Sig_Secure (Cryptographic security of the electronic signature) ensures cryptographically secure electronic signatures.

T.Hack_Phys (Physical attacks through the TOE interfaces) deals with physical attacks exploiting physical vulnerabilities of the TOE.

- OT.SCD_Secrecy (Secrecy of the signature creation data) preserves the secrecy of the SCD.
- OT.EMSEC_Design (Provide physical emanations security) counters physical attacks through the TOE interfaces and observation of TOE emanations.
- OT.Tamper_ID (Tamper detection) and
 - OT.Tamper_Resistance (Tamper resistance) counter the threat T.Hack_Phys by detecting and by resisting tampering attacks.

T.SVD_Forgery (Forgery of the signature verification data) deals with the forgery of the SVD exported by the TOE to the CGA for the generation of the certificate¹². T.SVD_Forgery is addressed by

- OT.SCD_SVD_Corresp (Correspondence between SVD and SCD), which ensures correspondence between SVD and SCD and unambiguous reference of the SVD/SCD pair for the SVD export and signature creation with the SCD, and
- OE.SVD_Auth (Authenticity of the SVD) that ensures the integrity of the SVD exported by the TOE to the CGA and verification of the correspondence between the SCD in the SSCD of the signatory and the SVD in the input it provides to the certificate generation function of the CSP.

Additionally T.SVD_Forgery is addressed by

- OT.TOE_TC_SVD_Exp (TOE trusted channel for SVD export), which ensures that the TOE sends the SVD in a verifiable form through a trusted channel to the CGA, as well as by
 - OE.CGA_TC_SVD_Imp (CGA trusted channel for SVD import), which provides verification of SVD authenticity by the CGA.

SSCD

SSCD

CGA

T.SigF_Misuse (Misuse of the signature creation function of the TOE) addresses the threat of misuse of the TOE signature creation function to create SDO by others than the signatory to create an electronic signature on data for which the signatory has not expressed the intent to sign, as required by Annex III of **the Directive**, paragraph 1, literal (c).

- OT.Lifecycle_Security (Lifecycle security) requires the TOE to detect flaws during the initialization, personalization and operational usage including secure destruction of the SCD, which may be initiated by the signatory.
- OT.Sigy_SigF (Signature creation function for the legitimate signatory only) ensures that the TOE provides the signature creation function for the legitimate signatory only.
 - OE.DTBS_Intend (SCA sends data intended to be signed) ensures that the SCA sends the DTBS/R only for data the signatory intends to sign.
 - OT.DTBS_Integrity_TOE (DTBS/R integrity inside the TOE) prevents the DTBS/R from alteration inside the TOE.
 - OE.Signatory (Security obligation of the signatory) ensures that the signatory checks that an SCD stored in the SSCD when received from an SSCD-provisioning service provider is in non-operational state, i.e. the SCD cannot be used before the signatory becomes control over the SSCD. OE.Signatory ensures also that the signatory keeps their VAD confidential.

1780

1775

1750

1755

1760

The combination of

- OT.TOE_TC_DTBS_Imp (Trusted channel of TOE for DTBS import) and

SCA

¹² The TOE provides a communication channel to the CGA (via trusted channel) only in the Life Cycle Phase "Usage/Operational".

- OE.SCA TC DTBS Exp (Trusted channel of SCA for DTBS export) counters the undetected manipulation of the DTBS during the transmission from the SCA to the TOE

If the SCA provides a human interface for user authentication, OE.HID TC VAD Exp (Trusted channel of HID for VAD export) requires the HID to protect the confidentiality and the integrity of the VAD as needed by the authentication method employed. The HID and the TOE will protect the VAD by a trusted channel between HID and TOE according to

- OE.HID TC VAD Exp (Trusted channel of HID for VAD export) and
- OT.TOE TC VAD Imp (Trusted channel of TOE for VAD import).
- OE.DTBS Protect (SCA protects the data intended to be signed) counters manipulation of the DTBS during transmission over the channel between SCA and the TOE.

1795

1800

1805

1785

1790

- OE.HID VAD (Protection of the VAD) provides confidentiality and integrity of the VAD as needed by the authentication method employed.

T.DTBS Forgery (Forgery of the DTBS/R) addresses the threat arising from modifications of the data sent as input to the TOE's signature creation function that does not represent the DTBS as presented to the signatory and for which the signature has expressed its intent to sign.

The TOE IT environment addresses T.DTBS Forgery by the means of

- OE.DTBS Intend (SCA sends data intended to be signed), which ensures that the trustworthy SCA generates the DTBS/R of the data that has been presented as DTBS and which the signatory intends to sign in a form appropriate for signing by the TOE.

The TOE counters this threat by the means of

• OT.DTBS Integrity TOE (DTBS/R integrity inside the TOE) by ensuring the integrity of the DTBS/R inside the TOE.

SCA

SSCD

SSCD

- The threat T.DTBS Forgery (Forgery of the DTBS/R) is addressed by the security objectives
- 1810

1815

1820

- OT.TOE TC DTBS Imp (Trusted channel of TOE for DTBS import) and
- OE.SCA TC DTBS Exp (Trusted channel of SCA for DTBS export), which ensure that the DTBS/R is sent through a trusted channel and cannot be altered undetected in transit between the SCA and the TOE.

The TOE IT environment addresses T.DTBS Forgery by the means of

- OE.DTBS Protect (SCA protects the data intended to be signed), which ensures that the DTBS/R cannot be altered in transit between the SCA and the TOE.

T.Sig Forgery (Forgery of the electronic signature) deals with non-detectable forgery of the electronic signature.

- OT.Sig Secure (Cryptographic security of the electronic signature),
- OT.SCD_Unique (Uniqueness of the signature creation data) and
 - OE.CGA_QCert (Generation of qualified certificates) address this threat in general.
- OT.Sig Secure (Cryptographic security of the electronic signature) ensures by means of robust cryptographic techniques that the signed data and the electronic signature are securely linked together.
- OT.SCD Unique (Uniqueness of the signature creation data) and ensures that the 1825 same SCD cannot be generated more than once and the corresponding SVD cannot be included in another certificate by chance.

 OE.CGA_QCert (Generation of qualified certificates) prevents forgery of the certificate for the corresponding SVD, which would result in false verification decision concerning a forged signature.

PACE

T.Skimming (Skimming travel document / Capturing Card-Terminal Communication) addresses accessing the VAD (stored on the TOE or transferred between the TOE and the terminal) using the TOE's contactless/contact interface. This threat is countered by the security objective

• OT.TOE_TC_VAD_Imp (Trusted channel of TOE for VAD import) through the PACE authentication.

The objective

• OE.Signatory (Security obligation of the signatory) ensures that a PACE session can only be established either by the legitimate user itself or by an authorised person or device (PACE Terminal), and, hence, cannot be captured by an attacker.

1840

1830

T.Skimming (Skimming travel document / Capturing Card-Terminal Communication), T.Eavesdropping (Eavesdropping on the communication between the TOE and the PACE terminal), T.Tracing (Tracing travel document), are countered exactly by the same objectives according to the rationale in the protection profile [BSI-CC-PP-0068-V2-2011-MA-01].

The threat *T.Forgery (Forgery of Data)* addresses the fraudulent, complete or partial alteration of the User Data or/and TSF-data stored on the TOE or/and exchanged between the TOE and the terminal. Additionally to the security objectives from PACE PP [BSI-CC-PP-0068-V2-2011-MA-01] which counter this threat, the examination of the presented MRTD passport book according to *OE.Exam_Travel_Document (Examination of the physical part of the travel document)* shall ensure its authenticity by means of the physical security measures

and detect any manipulation of the physical part of the travel document.

T.Abuse-Func (Abuse of Functionality), T.Information_Leakage (Information Leakage from travel document), T.Phys-Tamper (Physical Tampering), and T.Malfunction (Malfunction due to Environmental Stress) are countered directly by one security objective namely OT.Prot_Abuse-Func, OT.Prot Inf Leaka, OT.Prot Phys-Tamper, and OT.Malfunction respectively all in

Abuse-Func, OT.Prot_Inf_Leaka, OT.Prot_Phys-Tamper, and OT.Malfunction respectively all i direct correspondence to [BSI-CC-PP-0068-V2-2011-MA-01].

T.Read_Sensitive_Data (Read the sensitive biometric reference data) is countered by OT.Sens_Data_Conf, OE.Ext_Insp_Systems, and OE.Authorized_Sens_Data in direct correspondence to [BSI-CC-PP-0068-V2-2011-MA-01].

- The threat *T.Counterfeit (Counterfeit of travel document chip data)* addresses the attack of unauthorized copy or reproduction of the genuine travel document's chip. This attack is thwarted by chip an identification and authenticity proof required by *OT.Chip_Auth_Proof (Proof of the travel document's chip authenticity)* using an authentication key pair to be generated by the issuing State or Organization. The Public Chip Authentication Key has
- to be written into EF.DG14 or, for PACE Chip Authentication Mapping, to EF.CardSecurity and signed by means of Documents Security Objects as demanded by OE.Auth_Key_Travel_Document (Travel document Authentication Key). According to OE.Exam_Travel_Document (Examination of the physical part of the travel document) the General Inspection system has to perform PACE Chip Authentication Mapping or the Chip Authentication Protocol Version
 1 to verify the authenticity of the travel document's chip.

Please note that the paragraph "The threat *T.Counterfeit* (Counterfeit of travel document chip data)..." above is copied due to optional Active Authentication because a refined copy can be read easier.

The threat *T.Counterfeit (Counterfeit of travel document chip data)* addresses the attack of unauthorized copy or reproduction of the genuine travel document's chip. This attack is thwarted by chip an identification and authenticity proof required by *OT.AA_Proof (Proof of the travel document's chip authenticity)*¹³ using an authentication key pair to be generated

EAC

PACE

PACE

EAC

¹³ REFINEMENT OT.Chip_Auth_Proof

by the issuing State or Organization. The Public Active¹⁴ Authentication Key has to be written into **EF.DG15**¹⁵ and signed by means of Documents Security Objects as demanded by OE.AA Key Travel Document (Travel document Authentication Key)¹⁶. According to 1880 OE.Exam Travel Document (Examination of the physical part of the travel document) the General Inspection system has to perform the **Active Authentication Protocol**¹⁷ to verify the authenticity of the travel document's chip.

Enforcement of OSPs by security objectives

- P.CSP_QCert (Qualified certificate) provides that the TOE and the SCA may be employed 1885 to sign data with (qualified) electronic signatures, as defined by the Directive, Article 5, paragraph 1. the Directive, recital (15) refers to SSCDs to ensure the functionality of advanced signatures. The
 - OE.CGA QCert (Generation of gualified certificates) addresses the requirement of guali-

1890

1895

1900

fied (or advanced) electronic signatures as being based on gualified (or non-gualified)

certificates.

According to

- OT.TOE SSCD Auth (Authentication proof as SSCD) the copies of the TOE will hold unique identity and authentication data as SSCD and provide security mechanisms enabling the CGA to identify and to authenticate the TOE as SSCD to prove this identity as SSCD to the CGA¹⁸.
 - The OE.CGA SSCD Auth (Pre-initialization of the TOE for SSCD authentication) ensures that the SP checks the proof of the device presented of the applicant that it is a SSCD¹⁹.
- The OT.SCD SVD Corresp (Correspondence between SVD and SCD) ensures that the SVD exported by the TOE to the CGA corresponds to the SCD stored in the TOE and used by the signatory.
- The OT.Lifecycle Security (Lifecycle security) ensures that the TOE detects flaws during the initialization, personalization and operational usage.

P.QSign (Qualified electronic signatures) provides that the TOE and the SCA may be employed to sign data with an advanced electronic signature, which is a qualified electronic signature 1905 if based on a valid gualified certificate.

- OT.Sigy SigF (Signature creation function for the legitimate signatory only) ensures signatory's sole control of the SCD by requiring the TOE to provide the signature creation function for the legitimate signatory only and to protect the SCD against the use of others.
- 1910

1915

- OT.Sig Secure (Cryptographic security of the electronic signature) ensures that the TOE creates electronic signatures, which cannot be forged without knowledge of the SCD through robust encryption techniques.
- OE.CGA OCert (Generation of qualified certificates) addresses the requirement of qualified or non-qualified electronic certificates building a base for the electronic signature.
 - OE.DTBS Intend (SCA sends data intended to be signed) ensures that the SCA provides only those DTBS to the TOE, which the signatory intends to sign.

P.Sigy_SSCD (TOE as secure signature creation device) requires the TOE to meet Annex III of the Directive. The paragraph 1(a) of Annex III of the Directive is ensured by

CGA SCA

CGA

¹⁴ REFINEMENT Chip

¹⁵ REFINEMENT EF.DG14

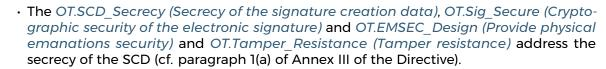
¹⁶ OE.Auth_Key_Travel_Document

¹⁷ Chip Authentication Protocol Version 1

¹⁸ This security objective only applies in case a communication channel to the CGA (via trusted channel) in the Life Cycle Phase "Usage/Operational" is needed.

¹⁹ This security objective only applies in case a communication channel to the CGA (via trusted channel) in the Life Cycle Phase "Usage/Operational" is needed.

• OT.SCD_Unique (Uniqueness of the signature creation data) requiring that the SCD used for signature creation can practically occur only once.



- OT.SCD_Secrecy (Secrecy of the signature creation data) and OT.Sig_Secure (Cryptographic security of the electronic signature) meet the requirement in paragraph 1(b) of Annex III of the Directive by the requirements to ensure that the SCD cannot be derived from SVD, the electronic signatures or any other data exported outside the TOE.
- OT.Sigy_SigF (Signature creation function for the legitimate signatory only) meets the requirement in paragraph 1(c) of Annex III of the Directive by the requirements to ensure that the TOE provides the signature creation function for the legitimate signatory only and protects the SCD against the use of others.
 - OT.DTBS_Integrity_TOE (DTBS/R integrity inside the TOE) meets the requirements in paragraph 2 of Annex III of the Directive as the TOE shall not alter the DTBS/R.

The usage of SCD under sole control of the signatory is ensured by

- OT.Lifecycle_Security (Lifecycle security),
- OT.SCD/SVD_Auth_Gen (Authorised SCD/SVD generation) and
- OT.Sigy_SigF (Signature creation function for the legitimate signatory only).

¹⁹⁴⁰ OE.Dev_Prov_Service (Authentic SSCD provided by SSCD Provisioning Service) ensures that the legitimate user obtains a TOE sample as an authentic, initialized and personalized TOE from an SSCD Provisioning Service through the TOE delivery procedure.

If the TOE implements SCD generated under control of the SSCD Provisioning Service the legitimate user receives the TOE as SSCD. If the TOE is delivered to the legitimate user without SCD in the operational phase he or she applies for the (qualified) certificate as the Device holder and legitimate user of the TOE. The CSP will use the TOE security feature (addressed by the security objectives

- OT.TOE_SSCD_Auth (Authentication proof as SSCD) and
- OT.TOE_TC_SVD_Exp (TOE trusted channel for SVD export)) to check whether the device
- presented is a SSCD linked to the applicant

as required by

• OE.CGA_SSCD_Auth (Pre-initialization of the TOE for SSCD authentication)

and the received SVD is sent by this SSCD as required by

- OE.CGA_TC_SVD_Imp (CGA trusted channel for SVD import).
- ¹⁹⁵⁵ Thus the obligation of the SSCD provision service for the first SCD/SVD pair is complemented in an appropriate way by the CSP for the SCD/SVD pair generated outside the secure preparation environment.

P.Sig_Non-Repud (Non-repudiation of signatures) deals with the repudiation of signed data by the signatory, although the electronic signature is successfully verified with the SVD contained in their certificate valid at the time of signature creation. This policy is implemented by the combination of the security objectives for the TOE and its operational environment, which ensures the aspects of signatory's sole control over and responsibility for the electronic signatures created with the TOE.

1965

1950

1925

1935

- OE.Dev_Prov_Service (Authentic SSCD provided by SSCD Provisioning Service) ensures that the signatory uses an authentic TOE, initialized and personalized for the signatory.
- OE.CGA_QCert (Generation of qualified certificates) ensures that the certificate allows to identify the signatory and thus to link the SVD to the signatory.

- OE.SVD_Auth (Authenticity of the SVD) and
- OE.CGA_QCert (Generation of qualified certificates) require the environment to ensure
- authenticity of the SVD as being exported by the TOE and used under sole control of the signatory.
 - OT.SCD_SVD_Corresp (Correspondence between SVD and SCD) ensures that the SVD exported by the TOE corresponds to the SCD that is implemented in the TOE.
 - OT.SCD_Unique (Uniqueness of the signature creation data) provides that the signatory's SCD can practically occur just once.
 - OE.Signatory (Security obligation of the signatory) ensures that the signatory checks that the SCD, stored in the SSCD received from an SSCD-provisioning service is in nonoperational state (i.e. the SCD cannot be used before the signatory becomes into sole control over the SSCD).
- **The TOE security feature addressed by the security objectives**

CCA

- · OT.TOE_SSCD_Auth and
- · OT.TOE_TC_SVD_Exp supported by
- · OE.Dev_Prov_Service

enables the verification whether the device presented by the applicant is a SSCD as required by OE.CGA_SSCD_Auth (Pre-initialization of the TOE for SSCD authentication) and the received SVD is sent by the device holding the corresponding SCD as required by OE.CGA_TC_SVD_Imp (CGA trusted channel for SVD import).

 OT.Sigy_SigF (Signature creation function for the legitimate signatory only) provides that only the signatory may use the TOE for signature creation. As prerequisite OE.Signatory (Security obligation of the signatory) ensures that the signatory keeps their VAD confidential.

The robust cryptographic techniques required by OT.Sig_Secure (Cryptographic security of the electronic signature) ensure that only this SCD may create a valid electronic signature that can be successfully verified with the corresponding SVD used for signature verification.

- OT.Lifecycle_Security (Lifecycle security),
 - OT.SCD_Secrecy (Secrecy of the signature creation data),
 - OT.EMSEC_Design (Provide physical emanations security),
 - OT.Tamper_ID (Tamper detection) and
 - OT.Tamper_Resistance (Tamper resistance) protect the SCD against any compromise.

2000

1990

1970

1975

The confidentiality of VAD is protected during the transmission between the HI device and TOE according to

- OE.HID_TC_VAD_Exp (Trusted channel of HID for VAD export) and
- OT.TOE_TC_VAD_Imp (Trusted channel of TOE for VAD import).
- OE.DTBS Intend (SCA sends data intended to be signed),
- OT.DTBS_Integrity_TOE (DTBS/R integrity inside the TOE),
- OE.SCA_TC_DTBS_Exp (Trusted channel of SCA for DTBS export) and
- OT.TOE_TC_DTBS_Imp (Trusted channel of TOE for DTBS import) ensure that the TOE generates electronic signatures only for a DTBS/R that the signatory has decided to sign as DTBS.
- 2010

2005

- OE.DTBS_Intend (SCA sends data intended to be signed),
- OE.DTBS_Protect (SCA protects the data intended to be signed) and

- OT.DTBS_Integrity_TOE (DTBS/R integrity inside the TOE) ensure that the TOE creates electronic signatures only for those DTBS/R, which the signatory has decided to sign as DTBS.
- ²⁰¹⁵ *P.Manufact (Manufacturing of the travel document's chip)* is covered directly by *OT.Identification (Identification of the TOE)* since the objective mandates that the TOE implements identification mechanisms that support the identification of the TOE during manufacturing.

PACE

P.Pre-Operational (Pre-operational handling of the travel document) is enforced by the security objectives:

• OT.Identification (Identification of the TOE)

2030

2035

2040

- OT.AC_Pers (Access Control for Personalisation of logical MRTD)
- OE.Personalisation (Personalisation of travel document)
- and OE.Legislative_Compliance (Issuing of the travel document)
- in direct correspondence to the protection profile [BSI-CC-PP-0068-V2-2011-MA-01].

PACE

PACE

EAC

EAC

P.Card_PKI (PKI for Passive Authentication (issuing branch)), P.Trustworthy_PKI (Trustworthiness of PKI), and are each directly enforced by a single security objective, namely OE.Passive_ Auth_Sign (Authentication of travel document by Signature), OE.Passive_Auth_Sign (Authentication of travel document by Signature), and in direct correspondence to the protection profile [BSI-CC-PP-0068-V2-2011-MA-01].

The *P.Terminal* (Abilities and trustworthiness of terminals) is countered by the security objective *OE.Exam_Travel_Document* (Examination of the physical part of the travel document) additionally to the security objectives from PACE PP [BSI-CC-PP-0068-V2-2011-MA-01]. *OE.Exam_Travel_Document* (Examination of the physical part of the travel document) enforces the terminals to perform the terminal part of the PACE protocol.

The OSP P.Personalisation (Personalisation of the travel document by issuing State or Organisation only) addresses the

- (i) the enrolment of the logical travel document by the Personalization Agent as described in the security objective for the TOE environment *OE.Personalisation* (*Personalisation of travel document*), and
- (ii) the access control for the user data and TSF data as described by the security objective OT.AC_Pers (Access Control for Personalisation of logical MRTD).

Note the manufacturer equips the TOE with the Personalization Agent Key(s) according to OT.Identification (Identification of the TOE). The security objective OT.AC_Pers (Access Control for Personalisation of logical MRTD) limits the management of TSF data and the management of TSF to the Personalization Agent.

The P.Sensitive_Data (Privacy of sensitive biometric reference data) is fulfilled and the threat T.Read_Sensitive_Data (Read the sensitive biometric reference data) is countered by the TOE-objective OT.Sens_Data_Conf (Confidentiality of sensitive biometric reference data)

- requiring that read access to EF.DG3 and EF.DG4 (containing the sensitive biometric reference data) is only granted to authorized inspection systems. Furthermore it is required that the transmission of these data ensures the data's confidentiality. The authorization bases on Document Verifier certificates issued by the issuing State or Organization as required by OE.Authoriz_Sens_Data (Authorization for Use of Sensitive Biometric Reference Data) by
- ²⁰⁵⁵ creating appropriate Inspection System certificates for access to the sensitive biometric reference data as demanded by OE.Ext_Insp_Systems (Authorization of Extended Inspection Systems).

Upkeep of assumptions by security objectives

2060

A.SCA (*Trustworthy signature creation application*) establishes the trustworthiness of the SCA with respect to generation of DTBS/R. This is addressed by

- OE.DTBS_Intend (SCA sends data intended to be signed) which ensures that the SCA generates the DTBS/R of the data that have been presented to the signatory as DTBS and which the signatory intends to sign in a form which is appropriate for being signed by the TOE.
- A.CGA (*Trustworthy certificate generation application*) establishes the protection of the authenticity of the signatory's name and the SVD in the qualified certificate by the advanced signature of the CSP by means of the CGA. This is addressed by
 - OE.CGA_QCert (Generation of qualified certificates), which ensures the generation of qualified certificates, and by
- 2070

 OE.SVD_Auth (Authenticity of the SVD), which ensures the protection of the integrity of the received SVD and the verification of the correspondence between the SVD and the SCD that is implemented by the SSCD of the signatory.

A.Env_Admin (Environment for administrator) establishes a trustworthy environment for the Administrator for setting up the initialization and personalization of the TOE after the Administrator is successfully authenticated. This is addressed by OE.Env_Admin (Administrator works in trusted environment) which ensures that the TOE initialization and TOE personalization is only started by the Administrator within a trusted environment and eSign update ((re-)generation of SCD/SVD pair, export of SVD and optional creation/update of EFs / DFs) is performed by the Administrator through a trusted channel as a trusted environment.

2080 Notes

2085

2090

- 1. "A.Env_Admin" and "OE.Env_Admin" are added to the contents of [BSI-CC-PP-0059-2009-MA-02].
- 2. After authentication and trusted channel establishment communication via trusted channel is considered to be a trusted environment.

A.Env_Mass_Signature (Environment for a mass signature TOE) establishes a trustworthy environment for the signatory for generating mass signatures after the signatory is successfully authenticated. This is addressed by OE.Env_Mass_Signature (Mass signatures are generated in trusted environment only) which ensures that generation of mass signatures takes place only in a trusted environment.

Note

- 1. "A.Env_Mass_Signature " and "OE.Env_Mass_Signature " are added to the contents of [BSI-CC-PP-0059-2009-MA-02].
- The examination of the travel document addressed by the assumption A.Insp_Sys (Inspection Systems for global interoperability) is covered by the security objectives for the TOE environment OE.Exam_Travel_Document (Examination of the physical part of the travel document) which requires the inspection system to examine physically the travel document, the Basic Inspection Systems to implement the Basic Access Control, and the Extended Inspection Systems to implement and to perform PACE Chip Authentication Mapping or

the Chip Authentication Protocol Version 1 to verify the Authenticity of the presented travel document's chip. The security objectives for the TOE environment *OE.Prot_Logical_Travel_ Document (Protection of data from the logical travel document)* require the Inspection System to protect the logical travel document data during the transmission and the internal handling. **"Travel document Authentication Key"**.²⁰

²⁰ REFINEMENT

The assumption A.Passive_Auth (PKI for Passive Authentication) is directly covered by the security objective for the TOE environment OE.Passive_Auth_Sign (Authentication of travel document by Signature) from PACE PP [BSI-CC-PP-0068-V2-2011-MA-01] covering the necessary procedures for the Country Signing CA Key Pair and the Document Signer Key Pairs. The implementation of the signature verification procedures is covered by OE.Exam Travel

²¹¹⁰ The implementation of the signature verification procedures is covered by OE.Exam_Tra Document (Examination of the physical part of the travel document).

The assumption A.Auth_PKI (PKI for Inspection Systems) is covered by the security objective for the TOE environment OE.Authoriz_Sens_Data (Authorization for Use of Sensitive Biometric Reference Data) requires the CVCA to limit the read access to sensitive biometrics by issuing

²¹¹⁵ Document Verifier certificates for authorized receiving States or Organizations only. The Document Verifier of the receiving State is required by *OE.Ext_Insp_Systems (Authorization of Extended Inspection Systems)* to authorize Extended Inspection Systems by creating Inspection System Certificates. Therefore, the receiving issuing State or Organization has to establish the necessary public key infrastructure.

2120 6 Extended Components Definition

This Security Target uses the components defined in

- chapter 5 of [BSI-CC-PP-0068-V2-2011-MA-01]
- chapter 5 of [BSI-CC-PP-0056-V2-2012-MA-02]

for the ePass and eID applications and

- chapter 8 of [BSI-CC-PP-0059-2009-MA-02]
 - chapter 8 of [BSI-CC-PP-0071-2012-MA-01]
 - chapter 8 of [BSI-CC-PP-0072-2012-MA-01]

for eSign applications.

2125

No other components are used.

7 Security Requirements (ASE_REQ)

Common Criteria allows several operations to be performed on functional requirements; refinement, selection, assignment, and iteration. Each of these operations is used in this ST.

This Security Target performs the missing operations and considers the Application Notes given in [BSI-CC-PP-0056-V2-2012-MA-02], [BSI-CC-PP-0068-V2-2011-MA-01], [BSI-CC-PP-0059-2009-MA-02], [BSI-CC-PP-0071-2012-MA-01] and [BSI-CC-PP-0072-2012-MA-01].

The following conventions have been applied to the set of operations that may be applied to functional requirements:

- · selections are indicated by **bold** text and by footnotes which lists the deleted text,
- assignments are indicated by **bold** text and by footnotes which lists the deleted text,
- 2140

2135

- iterations are indicated by appending a slash "/" with informative data following the component title (for example "/SHA-2") and
- refinements are indicated by **bold** text and by footnotes which identifies the refined text or by **bold** text and a leading [REFINEMENT] and in case of a longer section with a closing [END REFINEMENT].
- ²¹⁴⁵ If an operation of a security functional requirement has already been performed in the referenced PP(s) that is indicated by <u>underlined</u> text and by a footnote that states the operation.

If a security functional requirement is added to contents of PP [BSI-CC-PP-0059-2009-MA-02], this is described by a note which also states whether the SFR is "iterated" or "not iterated" from a PP SFR.

2150 7.1 Elliptic curves used

This TOE uses the following elliptic curves:

- 1. for 256 bits:
 - a) P-256 ([NIST-FIPS-186-4], chapter D.1.2.3 "Curve P-256", aka secp256r1 or prime256v1)
 - b) brainpoolP256r1 ([RFC-5639-2010-03] chapter 3.4)
- 2155 2. for 384 bits:
 - a. P-384 ([NIST-FIPS-186-4], chapter D.1.2.4 "Curve P-384", aka secp384rl)
 - b. brainpoolP384r1 ([RFC-5639-2010-03] chapter 3.6)
 - 3. for 512 bits:

brainpoolP512r1 ([RFC-5639-2010-03] chapter 3.7)

2160 4. for 521 bits:

P-521 ([NIST-FIPS-186-4], chapter D.1.2.5 "Curve P-521", aka secp521rl)

Notes

2165

- EC curves above are taken from [BSI-TR-03110-3-V221] Table 4: Standardized Domain Parameters.
- 2. This TOE uses the EC crypto library v2.09.002 of the underlying chip SLC52GDA448*.
- 3. For "ECDH" see [Infineon-ST-SLC52-H13] section "7.1.4.5.5 Elliptic Curve Diffie-Hellman (ECDH) key agreement".

- 4. For the "digital signature generation" see [Infineon-ST-SLC52-H13], "8.5.4 Elliptic Curves Cryptographic Library", section "Signature Generation and Verification".
- 2170
- 5. For the "cryptographic key generation algorithm" see [Infineon-ST-SLC52-H13], "7.1.4.5.4 Elliptic Curve (EC) key generation"
- 6. For the "digital signature verification" see [Infineon-ST-SLC52-H13], "8.5.4 Elliptic Curves Cryptographic Library", section "ECDSA Signature Verification".

7.2 RSA key support

The TOE supports the following RSA key sizes:

· 2048, 3072, and 4096 bits

Both the straight-forward and the CRT key representation are supported. The straight-forward key representation for private keys is limited to the 2048bit representation.

Notes

- 1. This TOE uses the RSA crypto library v2.09.002 of the underlying chip SLC52GDA448*.
- 2. For "DH" the TOE uses the Modular Arithmetic Operations listed in [Infineon-ST-SLC52-H13], "8.5.3 RSA Cryptographic Library", section "Encryption, Decryption, Signature Generation and Verification".

2185

2180

- 3. For the "digital signature generation" see [Infineon-ST-SLC52-H13], "8.5.3 RSA Cryptographic Library", section "Encryption, Decryption, Signature Generation and Verification".
- 4. For the "cryptographic key generation algorithm" see [Infineon-ST-SLC52-H13], "7.1.4.5.2 Rivest-Shamir-Adleman (RSA) key generation"
- ²¹⁹⁰ 5. For the "digital signature verification" see [Infineon-ST-SLC52-H13], "8.5.3 RSA Cryptographic Library", section "Encryption, Decryption, Signature Generation and Verification".

7.3 Hash functions implemented

This TOE provides the following hash algorithms

- 1. SHA-1
- 2195 2. SHA-{256, 384, 512}.

Notes

- 1. This TOE uses for SHA-{1, 256, 384, 512} the SHA crypto library v1.12.001 of the underlying chip SLC52GDA448*.
- 2200 2. For the implemented standards, see [Infineon-Chip-HCL52], "Annex D Reference list of implemented standards".

7.4 Security attributes

. .

This ST defines the following security attributes for the PACE/EAC based access control:

Table 7.1: Terminal Authentication Status		
Value	Meaning	
none (any terminal)	default role (i.e. without authorization after start-up)	
CVCA	terminal is authenticated as CVCA after successful CA v.1 and TA v.1	
DV (domestic)	terminal is authenticated as domestic <i>DV</i> after successful CA v.1 and TA v.1	
DV (foreign)	terminal is authenticated as foreign <i>DV</i> after successful CA v.1 and TA v.1	
IS	terminal is authenticated as <i>IS</i> after successful CA v.1 and TA v.1	

	Table 7.2: Terminal Authorization	
Values	Meaning	
none		
DG4 (Iris)	Read access to DG4 (cf. [BSI-TR-03110-4-V221] Table 2)	
DG3 (Fingerprint)	Read access to DG3 (cf. [BSI-TR-03110-4-V221] Table 2)	

2205 Notes

- 1. Security attribute Terminal Authentication Status is spelled differently in PP [BSI-CC-PP-0056-V2-2012-MA-02], e.g. FDP_ACF.1/TRM spells it *Terminal Authentication v.1.*
- 2. Security attribute Terminal Authorization is spelled differently in PP [BSI-CC-PP-0056-V2-2012-MA-02], e.g. FDP_ACF.1/TRM spells it Authorization of the Terminal.
- 2210 3. These diffent spellings are corrected by refinements to read always *Terminal Authentication Status* or *Terminal Authorization*.
 - 4. A combination of Terminal Authorization attributes DG4 and DG3 is allowed and thus not not stated explicitly in Table 7.2.

The security attributes and related status for the subjects and objects for the SSCD related access control policy are:

Subject or object the secu- rity attribute is associated with	Security attribute type	Value of the security at- tribute		
S.User	Role	R.Admin, R.Sigy		
S.User	SCD/SVD Management	authorized, not authorized		
SCD	SCD Operational	no, yes		
SCD	SCD identifier	arbitrary value		
SVD	(This ST does not define se- curity attributes for SVD)	(This ST does not define se- curity attributes for SVD)		

Table 7.3: Security Attributes for SSCD related SFPs

¹ **REFINEMENT** terminal authentication status

7.5 Keys and certificates

Table 7.4 provide an overview of the keys and certificates used including further keys and certificates from [BSI-CC-PP-0068-V2-2011-MA-01].

2220 **Note**

1. Where PP [BSI-CC-PP-0068-V2-2011-MA-01] is more specific than PP [BSI-CC-PP-0056-V2-2012-MA-02] name and data are taken from the former.

		Name	Data
		TOE intrinsic secret cryptographic keys	Permanently or temporarily stored secret crypto- graphic material by the TOE in order to enforce its security functionality.
receiving branch	PKI	SK.CVCA	The Country Verifying Certification Authority (CVCA) holds a private key (SK.CVCA) used for signing the DV Certificates.
		PK.CVCA	The TOE stores the CVCA Public Key (PK.CVCA) as part of the TSF data to verify the DV Certificates. The PK.CVCA has the security attribute Current Date as the most recent valid effective date of the CVCA or of a domestic DV Certificate.
		C.CVCA	The Country Verifying Certification Authority Cer- tificate may be a self-signed certificate or a link certificate (cf. [BSI-TR-03110-1-V220] and Glos- sary). It contains (i) the Country Verifying Certi- fication Authority Public Key (PK.CVCA) as au- thentication reference data, (ii) the coded access control rights of the Country Verifying Certifica- tion Authority, (iii) the Certificate Effective Date and the Certificate Expiration Date as security attributes.
		C.DV	The Document Verifier Certificate C.DV is issued by the Country Verifying Certification Author- ity. It contains (i) the Document Verifier Public Key (PK.DV) as authentication reference data (ii) identification as domestic or foreign Document Verifier, the coded access control rights of the Document Verifier, the Certificate Effective Date and the Certificate Expiration Date as security attributes.
		C.IS	The Inspection System Certificate (C.IS) is issued by the Document Verifier. It contains (i) as au- thentication reference data the Inspection Sys- tem Public Key (PK.IS), (ii) the coded access con- trol rights of the Extended Inspection System, the Certificate Effective Date and the Certificate Expiration Date as security attributes.
lssuing branch	PKI	Chip Authentication key pair	The Chip Authentication key pair (SK.ICC, PK.ICC) are used for Key Agreement Protocol: Diffie- Hellman (DH) according to RFC 2631 or Elliptic Curve Diffie-Hellman according to ISO 11770-3 [ISO-IEC-11770-3].

continues on next page

Table 7.4 - Conti	nued from previous page
Name	Data
PK.ICC	The Chip Authentication Public Key (PK.ICC) is stored in the EF.DC14 Chip Authentication Pub- lic Key of the TOE's logical travel document and used by the inspection system for Chip Authenti- cation Version 1 of the travel document's chip. It is part of the user data provided by the TOE for the IT environment.
SK.ICC	The Chip Authentication Private Key (SK.ICC) is used by the TOE to authenticate itself as authen- tic travel document's chip. It is part of the TSF data.
Active Authentica- tion key pair	The Active Authentication Key Pair (KPr.AA, KPu.AA) is used for Active Authentication Proto- col according to [ICAO-9303-2015] part 11 chapter "6.1 Active Authentication)" using EC or RSA.
KPu.AA	The Active Authentication Public Key (KPu.AA) is stored in the EF.DG15 of the TOE's logical travel document and used by the inspection system for Active Authentication of the travel document's chip. It is part of the user data provided by the TOE for the IT environment.
KPr.AA	The Active Authentication Private Key (KPr.AA) is used by the TOE to authenticate itself as authen- tic travel document's chip. It is part of the TSF data.
CSCA Key Pair and Certificate	CSCA of the travel document Issuer signs the Document Signer Public Key Certificate (C.DS) with the Country Signing Certification Author- ity Private Key (SK.CSCA) and the signature will be verified by receiving terminal with the Coun- try Signing Certification Authority Public Key (PK.CSCA). The CSCA also issues the self-signed CSCA Certificate (CCSCA) to be distributed by strictly secure diplomatic means, see. [ICAO- 9303-2015].
<i>DS</i> Key Pairs and Cer- tificates	The Document Signer Certificate C.DS is issued by the Country Signing Certification Authority. It contains the Document Signer Public Key (PK.DS) as authentication reference data. The Document Signer acting under the policy of the CSCA signs the Document Security Object (SO _D) of the travel document with the Document Signer Private Key (SK.DS) and the signature will be verified by a terminal as the Passive Authentication with the Document Signer Public Key (PK.DS).
PACE Chip Authenti- cation Mapping Pub- lic Key Pair	The PACE Chip Authentication Mapping Pub- lic Key Pair (SK.CAM, PK.CAM) are used for PACE Chip Authentication Mapping according to [ICAO-TR-110], [BSI-TR-03110-1-V220].

Table 7.4 - continued from previous page

continues on next page

		nued from previous page
	Name	Data
	PACE Chip Authen- tication Mapping Public Key (PK.CAM)	The PACE <i>Chip Authentication Mapping</i> Public Key (PK.CAM) is stored in the EF.CardSecurity of the TOE's logical travel document and used by the inspection system for PACE <i>Chip Authenti-</i> <i>cation Mapping</i> of the travel document's chip. It is part of the User Data provided by the TOE for the IT environment.
	PACE Chip Authenti- cation Mapping Pri- vate Key (SK.CAM)	The PACE Chip Authentication Mapping Private Key (SK.CAM) is used by the TOE to authenticate itself as authentic travel document's chip. It is part of the TSF data.
Session keys	CA-K.MAC, CA- K.ENC	Secure messaging encryption key and MAC com- putation key agreed between the TOE and an Inspection System as result of the Chip Authen- tication Protocol Version 1.
	PACE-K.MAC, PACE- K.ENC	Secure messaging AES keys for message authen- tication (CMAC-mode) and for message encryp- tion (CBC-mode) agreed between the TOE and a terminal as result of the PACE Protocol ([ICAO- TR-110]).
Ephemeral keys	ephem- SK.PICC.PACE, ephem- PK.PICC.PACE	The ephemeral PACE Authentication Key Pair {ephem-SK.PICC.PACE, ephem-PK.PICC-PACE} is used for Key Agreement Protocols Elliptic Curve Diffie-Hellman (ECDH; ECKA key agreement al- gorithm) according to [BSI-TR-03111-V210-ECC] / [ICAO-TR-110] or DH according to [RSA-PKCS-3- V1.4].

Table 7.4 - continued from previous page

Notes

2235

- The Country Verifying Certification Authority identifies a Document Verifier as "domestic" in the Document Verifier Certificate if it belongs to the same State as the Country Verifying Certification Authority. The Country Verifying Certification Authority identifies a Document Verifier as "foreign" in the Document Verifier Certificate if it does not belong to the same State as the Country Verifying Certification Authority. From travel document's point of view the domestic Document Verifier belongs to the issuing State or Organization.
 - 2. With the optional Active Authentication a key pair is stored in the chip.
 - 3. According to OE.AA_Key_Travel_Document the hash value of ACTIVE AUTHENTICATION PUBLIC KEY INFO (cf. [ICAO-9303-2015] part 11, section 6.1 is stored in the Document Security Object (SO_D) for verifying the key using Passive Authentication.
 - 4. The reference to the ISO 11770-3 which defines ECDH is taken over literally from the table in the protection profile [BSI-CC-PP-0056-V2-2012-MA-02]. All other parts of the ST reference different implementation standards.

Security Target 'CardOS V6.1 ID R1.0' Copyright $\ensuremath{\mathbb{O}}$ Eviden Germany GmbH. All rights reserved. **PUBLIC**

7.6 Security Functional Requirements for the TOE

2240 7.6.1 Class FCS Cryptographic support

The iterations of FCS_CKM.1/CA_EC Cryptographic key generation - EC Diffie-Hellman for Chip Authentication session keys and FCS_COP.1/EC (Cryptographic operation - EC) are caused by different cryptographic (key generation) algorithms to be implemented and keys to be generated by the TOE and shall meet their respective requirements as specified in [CC-Part2-V3.1].

2245 C

7.6.1.1 FCS_CKM.1/CA_EC Cryptographic key generation - EC Diffie-Hellman for Chip Authentication session keys

Hierarchical to No other components.

Dependencies

2250

2255

[FCS_CKM.2 Cryptographic key distribution or FCS_COP.1 Cryptographic operation] FCS_CKM.4 Cryptographic key destruction

FCS_CKM.1.1/CA_EC The TSF shall generate cryptographic keys in accordance with a specified cryptographic key generation algorithm **ECDH**² and specified cryptographic key sizes **128**, **192**, **256 bits (for AES)**³ that meet the following:

(1) based on an ECDH protocol compliant to [BSI-TR-03111-V210-ECC]

using curves

(2) see section Elliptic curves used.4

2260 Notes

- 1. FCS_CKM.1/CA_EC implicitly contains the requirements for the hashing functions used for key derivation by demanding compliance to [BSI-TR-03110-1-V220], section 3.1.
- 2. The TOE generates a shared secret value with the terminal during the Chip Authentication Protocol Version 1, see [BSI-TR-03110-1-V220] chapter "3.4 Chip Authentication
- Version 1". The protocol used by this TOE bases on the Diffie-Hellman-Protocol compliant to TR-03111 (i.e. an elliptic curve cryptography algorithm) (cf. [BSI-TR-03111-V210-ECC], for details). The shared secret value is used to derive the Chip Authentication Session Keys (CA-K.MAC, CA-K.Enc) used for encryption and MAC computation for secure messaging (defined in Key Derivation Function [BSI-TR-03110-1-V220]).
- 3. The TOE uses the hash functions SHA-1 and SHA-256 of the library SHA (HCL52 v1.12.001) provided by the underlying chip SLC52GDA448* for the cryptographic primitive to derive the keys for secure messaging from any shared secrets of the Authentication Mechanisms according to [BSI-TR-03110-3-V221] "A.2.3.2. AES".
 - 4. The TOE destroys any session keys in accordance with FCS_CKM.4 from [BSI-CC-PP-0068-V2-2011-MA-01] after

2275

- (i) detection of an error in a received command by verification of the MAC and
- (ii) after successful run of the Chip Authentication Protocol v.1.

EAC

² [assignment: cryptographic key generation algorithm]

³ [assignment: cryptographic key sizes]

⁴ [selection: based on the Diffie-Hellman key derivation protocol compliant to [BSI-TR-03110-1-V220] and [RSA-PKCS-3-V1.4] , based on an ECDH protocol compliant to [BSI-TR-03111-V210-ECC]]

- (iii) The TOE destroys the PACE Session Keys after generation of a Chip Authentication Session Keys and changes the secure messaging to the Chip Authentication Session Keys.
- 2280
- (iv) The TOE clears the memory area of any session keys before starting the communication with the terminal in a new after-reset-session as required by FDP RIP.1.

Concerning the Chip Authentication keys FCS_CKM.4 is also fulfilled by FCS_CKM.1/CA_EC.

- 5. See also FCS_COP.1/CA_ENC and FCS_COP.1/CA_MAC for the key sizes used.
 - 6. See also section Hash functions implemented.
 - 7. If PACE *Chip Authentication Mapping* is performed, the Secure Messaging session established by the PACE protocol is sustained. In this case FCS_CKM.1/DH_PACE_EC applies instead of FCS_CKM.1/CA_EC.

²²⁹⁰ 7.6.1.2 FCS_CKM.1/CA_RSA Cryptographic key generation - RSA DH for Chip Authentication session keys

Hierarchical to No other components.

Dependencies

- [FCS_CKM.2 Cryptographic key distribution or
- FCS_COP.1 Cryptographic operation]
 - FCS_CKM.4 Cryptographic key destruction
- **FCS_CKM.1.1/CA_RSA** The TSF shall generate cryptographic keys in accordance with a specified cryptographic key generation algorithm **DH**⁵ and specified cryptographic key sizes **128**, **192**, **256 bits (for AES)**⁶ that meet the following:
- 2300

2295

(1) based on the Diffie-Hellman key derivation protocol compliant to [RSA-PKCS-3-V1.4] and [BSI-TR-03110-1-V220].⁷

Notes

- 1. FCS_CKM.1/CA_RSA is iterated from FCS_CKM.1/CA_EC.
- 2305 2. For computing the shared secret the modular exponentation function provided by the RSA crypto library of SLC52GDA448* is used.
 - 3. FCS_CKM.1/CA_RSA implicitly contains the requirements for the hashing functions used for key derivation by demanding compliance to [BSI-TR-03110-1-V220], section 3.1.
 - 4. The TOE generates a shared secret value with the terminal during the Chip Authentication Protocol Version 1, see [BSI-TR-03110-1-V220] chapter "3.4 Chip Authentication Version 1". The protocol used by this TOE bases on the Diffie-Hellman-Protocol compliant to [RSA-PKCS-3-V1.4] (i.e. modulo arithmetic based cryptographic algorithm, cf. [RSA-PKCS-3-V1.4]). The shared secret value is used to derive the Chip Authentication Session Keys (CA-K.MAC, CA-K.Enc) used for encryption and MAC computation for secure messaging (defined in Key Derivation Function [BSI-TR-03110-1-V220]).

2315

2310

5. The TOE uses the hash functions SHA-1 and SHA-256 of the library SHA (HCL52 v1.12.001) provided by the underlying chip SLC52GDA448* for the cryptographic primitive to derive the keys for secure messaging from any shared secrets of the Authentication Mechanisms according to [BSI-TR-03110-3-V221] chapter "A.2.3.2. AES".

EAC

⁵ [assignment: cryptographic key generation algorithm]

⁶ [assignment: cryptographic key sizes]

⁷ [selection: based on the Diffie-Hellman key derivation protocol compliant to [BSI-TR-03110-1-V220] and [RSA-PKCS-3-V1.4] , based on an ECDH protocol compliant to [BSI-TR-03111-V210-ECC]]

- 6. The TOE destroys any session keys in accordance with FCS_CKM.4 from [BSI-CC-PP-0068-V2-2011-MA-01] after
 - (i) detection of an error in a received command by verification of the MAC and
 - (ii) after successful run of the Chip Authentication Protocol v.1.
 - (iii) The TOE destroys the PACE Session Keys after generation of a Chip Authentication Session Keys and changes the secure messaging to the Chip Authentication Session Keys.
 - (iv) The TOE clears the memory area of any session keys before starting the communication with the terminal in a new after-reset-session as required by FDP_RIP.1.

Concerning the Chip Authentication keys FCS_CKM.4 is also fulfilled by FCS_CKM.1/CA_RSA.

- 7. See also FCS COP.1/CA ENC and FCS COP.1/CA MAC for the key sizes used.
- 8. See also section Hash functions implemented.

7.6.1.3 FCS_CKM.1/DH_PACE_EC Cryptographic key generation - EC Diffie-Hellman for PACE session keys

Hierarchical to No other components.

Dependencies

2340

2325

2330

2335

[FCS_CKM.2 Cryptographic key distribution or FCS_COP.1 Cryptographic operation]

Justification: A Diffie-Hellman key agreement is used in order to have no key distribution, therefore FCS_CKM.2 makes no sense in this case.

FCS_CKM.4 Cryptographic key destruction: fulfilled by FCS_CKM.4

FCS_CKM.1.1/DH_PACE_EC The TSF shall generate cryptographic keys in accordance with a specified cryptographic key generation algorithm ECDH compliant to [BSI-TR-03111-V210-ECC]⁸ and specified cryptographic key sizes 128, 192, 256 bits (for AES)⁹ that meet the following:

(1) [ICAO-TR-110]

2350 using curves

(2) see section Elliptic curves used.¹⁰

Notes

2355

- 1. See also FCS_COP.1/CA_ENC and FCS_COP.1/CA_MAC for the key sizes used.
- The TOE generates a shared secret value K with the terminal during the PACE protocol, see [ICAO-TR-110]. The shared secret value K is used for deriving the AES session keys for message encryption and message authentication (PACE-K.MAC, PACE-K.Enc) according

PACE

^{9.} If PACE Chip Authentication Mapping is performed, the Secure Messaging session established by the PACE protocol is sustained. In this case FCS_CKM.1/DH_PACE_RSA applies instead of FCS_CKM.1/CA_RSA.

⁸ [selection: Diffie-Hellman-Protocol compliant to [RSA-PKCS-3-VI.4], ECDH compliant to [BSI-TR-03111-V210-ECC]]

⁹ [assignment: cryptographic key sizes]

¹⁰ REFINEMENT

to [ICAO-TR-110] for the TSF required by FCS_COP.1/PACE_ENC (see FCS_COP.1/CA_ENC Note 5) and FCS_COP.1/PACE_MAC (see FCS_COP.1/CA_MAC Note 5).

- FCS_CKM.1/DH_PACE_EC implicitly contains the requirements for the hashing functions used for key derivation by demanding compliance to [ICAO-TR-110].
 - 4. The TOE destroys any session keys in accordance with FCS_CKM.4 from [BSI-CC-PP-0068-V2-2011-MA-01] after
 - (i) detection of an error in a received command by verification of the MAC and
 - (ii) The TOE clears the memory area of any session keys before starting the communication with the terminal in a new after-reset-session as required by FDP RIP.1.
 - 5. See also section Hash functions implemented.
 - 6. If a configuration of the TOE uses FCS_CKM.1/DH_PACE_RSA for PACE session key, it must not use this SFR additionally.

²³⁷⁰ 7.6.1.4 FCS_CKM.1/DH_PACE_RSA Cryptographic key generation - RSA Diffie-Hellman for PACE session keys

Hierarchical to No other components.

Dependencies

- [FCS_CKM.2 Cryptographic key distribution or
 - FCS COP.1 Cryptographic operation]

Justification: A Diffie-Hellman key agreement is used in order to have no key distribution, therefore FCS_CKM.2 makes no sense in this case.

FCS_CKM.4 Cryptographic key destruction: fulfilled by FCS_CKM.4

FCS_CKM.1.1/DH_PACE_RSA The TSF shall generate cryptographic keys in accordance with a specified cryptographic key generation algorithm Diffie-Hellman-Protocol compliant to [RSA-PKCS-3-V1.4]¹¹ and specified cryptographic key sizes 128, 192, 256 bits (for AES)¹² that meet the following:

(1) [ICAO-TR-110] (section 3.4.1 Key Agreement Algorithms, table 1, Generic Mapping only)

2385 using bit lengths

- (2) 2048-bit MODP Group (p component) with 224-bit Prime Order Subgroup (q component) or
- (3) 2048-bit MODP Group (p component) with 256-bit Prime Order Subgroup (q component)¹³

Notes

2390

2395

- FCS_CKM.1/DH_PACE_RSA is iterated from FCS_CKM.1/DH_PACE_EC.
- 2. For computing the shared secret the modular exponentation function of the RSA crypto library provided by SLC52GDA448* is used.
- 3. See also FCS_COP.1/CA_ENC and FCS_COP.1/CA_MAC for the key sizes used.

67

PACE

2375

2380

2365

¹¹ [selection: Diffie-Hellman-Protocol compliant to [RSA-PKCS-3-V1.4], ECDH compliant to [BSI-TR-03111-V210-ECC]]

¹² [assignment: cryptographic key sizes]

¹³ REFINEMENT

- 4. The TOE generates a shared secret value K with the terminal during the PACE protocol, see [ICAO-TR-110]. The shared secret value K is used for deriving the AES session keys for message encryption and message authentication (PACE-K.MAC, PACE-K.Enc) according to [ICAO-TR-110] for the TSF required by FCS_COP.1/PACE_ENC (see FCS_COP.1/CA_ENC Note 5) and FCS_COP.1/PACE_MAC (see FCS_COP.1/CA_MAC Note 5).
- 5. FCS_CKM.1/DH_PACE_RSA implicitly contains the requirements for the hashing functions used for key derivation by demanding compliance to [ICAO-TR-110].
- 6. The TOE destroys any session keys in accordance with FCS_CKM.4 from [BSI-CC-PP-0068-V2-2011-MA-01] after

2405

2410

2415

2420

2425

2400

- (i) detection of an error in a received command by verification of the MAC and
 - (ii) The TOE clears the memory area of any session keys before starting the communication with the terminal in a new after-reset-session as required by FDP_RIP.1.
- 7. See also section Hash functions implemented.

8. If a configuration of the TOE uses FCS_CKM.1/DH_PACE_EC for PACE session key, it must not use this SFR additionally.

7.6.1.5 FCS_CKM.1/EC (Cryptographic key generation - EC)

Hierarchical to No other components.

Dependencies

[FCS_CKM.2 Cryptographic key distribution or FCS_COP.1 Cryptographic operation]

- FCS_CKM.4 Cryptographic key destruction
- **FCS_CKM.1.1/EC** The TSF shall generate an <u>SCD/SVD pair¹⁴</u> in accordance with a specified cryptographic key generation algorithm **Elliptic Curve EC Key Generation**¹⁵ and specified cryptographic key sizes **256**, **384**, **512**, **and 521 bits**¹⁶ that meet the following:

ECDSA Key Generation:

- (1) According to the appendix A4.3 in [ANSI-X9.62] the cofactor h is not supported.
- (2) According to section 6.4.2 in [ISO-IEC-14888-3]
- (3) According to Appendix A.16.9 in [IEEE-1363]

using curves

(4) see section Elliptic curves used.¹⁷

Notes

- FCS_CKM.1/EC amounts to requirement "FCS_CKM.1" with the selection of ECC key generation.
 - This TOE uses the crypto libraries RSA v2.09.002, EC v2.09.002, Toolbox v2.09.002, Base v2.09.002, SHA-2 v1.12.001 and Symmetric Crypto Library (SCL) v2.04.002 of the underlying chip SLC52GDA448*.

68

¹⁴ The refinement substitutes "cryptographic keys" by "SCD/SVD pairs" because it clearly addresses the SCD/SVD key generation.

¹⁵ [assignment: cryptographic key generation algorithm]

¹⁶ [assignment: cryptographic key sizes]

¹⁷ [assignment: list of standards]

SSCD

- 3. For the cryptographic key generation algorithm "Elliptic Curve EC Key Generation" see 2435 [Infineon-ST-SLC52-H13], 7.1.4.5.4 Elliptic Curve (EC) key generation.
 - 4. If a configuration of the TOE uses FCS CKM.1/RSA, it must not use this SFR additionally.

Hierarchical to No other components.
Dependencies
[FCS_CKM.2 Cryptographic key distribution or FCS_COP.1 Cryptographic operation] FCS_CKM.4 Cryptographic key destruction
FCS_CKM.1.1/RSA The TSF shall generate an <u>SCD/SVD pair¹⁸</u> in accordance with specified cryptographic key generation algorithm RSA key generation ¹⁹ and specified cryptographic key sizes 2048 , 3072 , and 4096 bits ²⁰ that meet the following:
(1) [RSA-PKCS1-v2.2], sections 3.1 and 3.2 for u=2, i.e., without any (r _i , d _i , t _i), > 2.:
• public key representation 3.1 supported for n < $2^{4096 + 128}$,
• private key representation 3.2(1) supported for n < $2^{2048 + 64}$,
• private key representation 3.2(2) supported for p × q < $2^{4096 + 128}$
(2) and [IEEE-1363], section 8.1.3.1:
• public key representation 8.1.3.1(1) supported for n < $2^{2048 + 64}$,
• private key representation 8.1.3.1(2) supported for $p \times q < 2^{4096 + 128}$,
• private key representation 8.1.3.1(3) supported for $p \times q < 2^{2048 + 6421}$

- 1. FCS CKM.1/RSA is added to contents of PP [BSI-CC-PP-0059-2009-MA-02] (iterated).
- 2. This TOE uses the crypto libraries RSA v2.09.002, EC v2.09.002, Toolbox v2.09.002, Base v2.09.002, SHA-2 v1.12.001 and Symmetric Crypto Library (SCL) v2.04.002 of the underlying chip SLC52GDA448*.
 - 3. For the cryptographic key generation algorithm "RSA Key Generation" see [Infineon-ST-SLC52-H13] 7.1.4.5 Rivest-Shamir-Adleman (RSA) key generation.
- 4. The standard PKCS #1 version 2.2 [RSA-PKCS1-v2.2] supersedes the standard PKCS #1 2465 version 2.1, which is referenced in the [Infineon-ST-SLC52-H13]. However, version 2.2 only includes compatible techniques; both versions are equivalent in this context.
 - 5. If a configuration of the TOE uses FCS_CKM.1/EC, it must not use this SFR additionally.

¹⁸ The refinement substitutes "cryptographic keys" by "SCD/SVD pairs" because it clearly addresses the SCD/SVD key generation.

¹⁹ [assignment: cryptographic key generation algorithm]

²⁰ [assignment: cryptographic key sizes]

²¹ [assignment: list of standards]

7.6.1.7 FCS_CKM.4 Cryptographic key destruction

2470 **Hierarchical to** No other components.

Dependencies

[FDP_ITC.1 Import of user data without security attributes, or FDP_ITC.2 Import of user data with security attributes, or FCS_CKM.1 Cryptographic key generation]

²⁴⁷⁵ **FCS_CKM.4.1** The TSF shall destroy cryptographic keys in accordance with a specified cryptographic key destruction method **overwriting with zeros**²² that meets the following: **none**²³.

Notes

2485

- The TOE shall destroy the PACE / CA session keys after detection of an error in a received command by verification of the MAC. The TOE shall clear the memory area of any session keys before starting the communication with the terminal in a new after-reset-session as required by FDP_RIP.1.
 - 2. The cryptographic key SCD will be destroyed on demand of the signatory or by the signatory himself. The signatory may want to destruct the SCD stored in the SSCD e.g. after the qualified certificate for the corresponding SVD is not valid anymore.
 - 3. The personalization key will be destroyed after the end of the personalization.

7.6.1.8 FCS_COP.1/EC (Cryptographic operation - EC)

Hierarchical to No other components.

2490 **Dependencies**

[FDP_ITC.1 Import of user data without security attributes, or FDP_ITC.2 Import of user data with security attributes, or FCS_CKM.1 Cryptographic key generation] FCS_CKM.4 Cryptographic key destruction

FCS_COP.1.1/EC The TSF shall perform <u>digital signature creation²⁴</u> in accordance with a specified cryptographic algorithm Elliptic Curve Digital Signature Algorithm (ECDSA)²⁵ and cryptographic key sizes 256, 384, 512, and 521 bits²⁶ that meet the following:

Signature Generation:

- According to section 7.3 in [ANSI-X9.62].
 - · Step d) and e) not supported.
 - The output of step e) has to be provided as input to our function by the caller.
 - Deviation of step c) and f):

2505

2500

 The jumps to step a) were substituted by a return of the function with an error code, the jumps are emulated by another call to our function.

²² [assignment: cryptographic key destruction method]

²³ [assignment: list of standards]

²⁴ [assignment: list of cryptographic operations]

²⁵ [assignment: cryptographic algorithm]

²⁶ [assignment: cryptographic key sizes]

2. According to section 6.4.3 in [ISO-IEC-14888-3].

· 6.4.3.3 not supported.

6.4.3.5 not supported:

- The hash-code H of the message has to be provided by the caller as input to our function.
- · 6.4.3.7 not supported.
- · 6.4.3.8 not supported.

3. According to section 7.2.7 in [IEEE-1363]:

- · Deviation of step (3) and (4):
 - The jump to step 1, were substituted by a return of the function with an error code, the jumps are emulated by another call to our function.

2520 using curves

4. see section Elliptic curves used.²⁷

Notes

2510

2515

- 1. FCS_COP.1/EC amounts to requirement "FCS_COP.1" with the selection of ECDSA.
- This TOE uses the crypto libraries RSA v2.09.002, EC v2.09.002, Toolbox v2.09.002, Base v2.09.002, SHA-2 v1.12.001 and Symmetric Crypto Library (SCL) v2.04.002 of the underlying chip SLC52GDA448*.
 - For the Elliptic Curve Digital Signature Algorithm (ECDSA) see [Infineon-ST-SLC52-H13], "7.1.4.6.4 Elliptic Curve DSA (ECDSA) operation", section "Signature Generation and Verification".
 - 4. If a configuration of the TOE uses FCS_COP.1/RSA, it must not use this SFR additionally.

7.6.1.9 FCS_COP.1/RSA (Cryptographic operation - RSA)

Hierarchical to No other components.

Dependencies

2535

2540

2530

[FDP_ITC.1 Import of user data without security attributes, or FDP_ITC.2 Import of user data with security attributes, or FCS_CKM.1 Cryptographic key generation] FCS_CKM.4 Cryptographic key destruction

FCS_COP.1.1/RSA The TSF shall perform <u>digital signature creation</u>²⁸ in accordance with a specified cryptographic algorithm **Rivest-Shamir-Adleman (RSA)**²⁹ and cryptographic key sizes **2048**, **3072**, **and 4096 bits**³⁰ that meet the following:

Signature Generation (with or without CRT):

1. According to section 5.2.1 RSASP1 in [RSA-PKCS1-v2.2], for u=2, i.e., without any (r_i, d_i, t_i), i > 2:

2545

• 5.2.1(1) not supported,

• 5.2.1(2.a) supported for $n < 2^{2048 + 64}$,

²⁷ [assignment: list of standards]

²⁸ [assignment: list of cryptographic operations]

²⁹ [assignment: cryptographic algorithm]

³⁰ [assignment: cryptographic key sizes]

- 5.2.1(2b) supported for p x q < $2^{4096 + 128}$,
- \cdot 5.2.1(2b) (ii)&(v) not applicable due to u = 2
- 2. According to section 8.2.4 in [IEEE-1363]:

2550

2560

- **8.2.1(I)** supported for n < 2^{2048 + 64},
- 8.2.1(II) supported for p x q < $2^{4096 + 128}$
- 8.2.1(III) not supported.³¹

Notes

1. FCS_COP.1/RSA is added to contents of PP [BSI-CC-PP-0059-2009-MA-02] (iterated).

- 2. This TOE uses the crypto libraries RSA v2.09.002, EC v2.09.002, Toolbox v2.09.002, Base v2.09.002, SHA-2 v1.12.001 and Symmetric Crypto Library (SCL) v2.04.002 of the underlying chip SLC52GDA448*.
- 3. For the "Rivest-Shamir-Adleman (RSA)" see [Infineon-ST-SLC52-H13], "7.1.4.6.1 Rivest-Shamir-Adleman (RSA) operation".
 - 4. The standard PKCS #1 version 2.2 [RSA-PKCS1-v2.2] supersedes the standard PKCS #1 version 2.1, which is referenced in the [Infineon-ST-SLC52-H13]. However, version 2.2 only includes compatible techniques; both versions are equivalent in this context.
 - 5. The padding is done according to RSASSA-PSS and RSASSA-PKCS1-v1_5.

²⁵⁶⁵ 6. If a configuration of the TOE uses FCS_COP.1/EC, it must not use this SFR additionally.

7.6.1.10 FCS_COP.1/SHA (Cryptographic operation - Hash calculation)

Hierarchical to No other components.

Dependencies

2570

[FDP_ITC.1 Import of user data without security attributes, or FDP_ITC.2 Import of user data with security attributes, or FCS_CKM.1 Cryptographic key generation] FCS_CKM.4 Cryptographic key destruction

fulfilled by Not fulfilled, but justified:

A hash function does not use any cryptographic key; hence

2575

2580

- \cdot neither a respective key import nor key generation can be expected here.
 - \cdot a respective key destruction cannot be expected here.
- FCS_COP.1.1/SHA The TSF shall perform hash-value calculation of user chosen data³² in accordance with a specified cryptographic algorithm SHA-1, SHA-256, SHA-384 and SHA-512³³ and cryptographic key sizes none³⁴ that meet the following:

[NIST-FIPS-180-4] with chapters 6.1 "SHA-1", 6.2 "SHA-256", 6.4 "SHA-512" and 6.5 "SHA-384". 35

Notes

- ³¹ [assignment: list of standards]
- ³² [assignment: list of cryptographic operations]
- ³³ [assignment: cryptographic algorithm]
- ³⁴ [assignment: cryptographic key sizes] ³⁵ [assignment: list of standards]

- 1. FCS_COP.1/SHA is added to contents of PP [BSI-CC-PP-0059-2009-MA-02] (not iterated).
 - 2. This TOE uses the SHA library (HCL52 v1.12.001) of the underlying chip SLC52GDA448*.
 - 3. The requirements for the hashing functions used for PACE are included in SFRs FCS_ CKM.1/DH_PACE_EC and FCS_CKM.1/DH_PACE_RSA.
 - 4. FCS_COP.1/SHA is used for internally calculated hash values which are used afterward for the signature creation including last round hash values.

7.6.1.11 FCS_COP.1/AES_MAC (Cryptographic operation - MACing with AES)

Hierarchical to No other components.

Dependencies

2595

2600

2605

2610

2590

[FDP_ITC.1 Import of user data without security attributes, or FDP_ITC.2 Import of user data with security attributes, or FCS_CKM.1 Cryptographic key generation] FCS_CKM.4 Cryptographic key destruction

fulfilled by FCS_CKM.4 is fulfilled. FCS_ITC.1/2 is not fulfilled, but **justified**: The key used here is managed in a similar way as other initialization data in the sense that it is imported during manufacturing (FMT_MTD.1/INI_ENA) and used only during personalisation and made unavailable afterwards ((FMT_MTD.1/INI_DIS). Therefore, no dedicated import policy is needed.

FCS_COP.1.1/AES_MAC The TSF shall perform **message authentication code in CMAC**³⁶ in accordance with a specified cryptographic algorithm **Advanced Encryption Standard (AES) in CMAC mode**³⁷ and cryptographic key sizes **192 bit**³⁸ that meet the following: [NIST-FIPS-197] and [ISO-IEC-9797-1-2011]³⁹.

Notes

 FCS_COP.1/AES_MAC is added to contents of [BSI-CC-PP-0059-2009-MA-02] (not iterated).

2. This SFR covers the cryptographic operation used during the Symmetric Authentication Mechanism with the Administrator Personalization Key. This key is imported by the administrator during the TOE initialization and is used to secure the TOE personalization.

7.6.1.12 FCS_COP.1/CA_ENC (Cryptographic operation - Symmetric Encryption / Decryption)

2615

Hierarchical to No other components.

Dependencies

2620

- [FDP_ITC.1 Import of user data without security attributes, or FDP_ITC.2 Import of user data with security attributes, or FCS_CKM.1 Cryptographic key generation]
- FCS CKM.4 Cryptographic key destruction

fulfilled by

- FCS_CKM.1/DH_PACE_EC
- ³⁶ [assignment: list of cryptographic operations]
- ³⁷ [assignment: cryptographic algorithm]
- ³⁸ [assignment: cryptographic key sizes]
- ³⁹ [assignment: list of standards]

73

EAC

- FCS_CKM.1/DH_PACE_RSA
- FCS_CKM.4.1
 - **FCS_COP.1.1/CA_ENC** The TSF shall perform <u>secure messaging encryption and</u> <u>decryption⁴⁰</u> in accordance with a specified cryptographic algorithm **AES in CBC mode**⁴¹ and cryptographic key sizes **using AES with 128, 192, 256 bits**⁴² that meet the following:

2630

2635

2625

- (1) (for CBC:) [NIST-800-38A-2001], chapter 6.2 THE CIPHER BLOCK CHAIN-ING MODE.
- (2) (for AES:) U.S. Department of Commerce, National Institute of Standards and Technology, Information Technology Laboratory (ITL), Advanced Encryption Standard (AES), FIPS PUB 197.⁴³

Notes

- 1. This TOE uses the Symmetric Crypto Library (SCL52 v2.04.002) provided by the underlying chip SLC52GDA448*.
- 2. This TOE uses the AES provided by the underlying chip SLC52GDA448*.
- ²⁶⁴⁰ 3. For the "Advanced Encryption Standard (AES)" see [Infineon-ST-SLC52-H13], 7.1.4.2.2 AES Operation.
 - 4. This SFR requires the TOE to implement the cryptographic primitives (AES) for secure messaging with encryption of the transmitted data. The keys are agreed between the TOE and the terminal as part of the Chip Authentication Protocol Version 1 according to the FCS CKM.1/CA EC (and FCS CKM.1/CA RSA).

2645

7.6.1.13 FCS_COP.1/CA_MAC (Cryptographic operation - MAC)

Hierarchical to No other components.

Dependencies

2650

2655

2660

[FDP_ITC.1 Import of user data without security attributes, or

FDP_ITC.2 Import of user data with security attributes, or

FCS_CKM.1 Cryptographic key generation]

FCS_CKM.4 Cryptographic key destruction

- FCS_COP.1.1/CA_MAC The TSF shall perform secure messaging message authentication code⁴⁴ in accordance with a specified cryptographic algorithm CMAC⁴⁵ and cryptographic key sizes using AES with 128, 192, 256 bits⁴⁶ that meet the following:
 - (1) (for CMAC:) [ISO-IEC-9797-1-2011], algorithm 5 and padding method 2.
 - (2) (for AES:) U.S. Department of Commerce, National Institute of Standards and Technology, Information Technology Laboratory (ITL), Advanced Encryption Standard (AES), [NIST-FIPS-197].⁴⁷

Notes

- ⁴⁰ [assignment: list of cryptographic operations]
- ⁴¹ [assignment: cryptographic algorithm]
- ⁴² [assignment: cryptographic key sizes]
- ⁴³ [assignment: list of standards]
- ⁴⁴ [assignment: list of cryptographic operations]
- ⁴⁵ [assignment: cryptographic algorithm]
- ⁴⁶ [assignment: cryptographic key sizes]
- ⁴⁷ [assignment: list of standards]

EAC

- 1. This TOE uses the Symmetric Crypto Library (SCL52 v2.04.002) provided by the underlying chip SLC52GDA448*.
- 2665 2. This TOE uses the AES provided by the underlying chip SLC52GDA448*.
 - 3. For the "Advanced Encryption Standard (AES)" see [Infineon-ST-SLC52-H13], 7.1.4.2.2 AES Operation.
 - 4. This SFR requires the TOE to implement the cryptographic primitive for secure messaging with encryption and message authentication code over the transmitted data. The key is agreed between the TSF by PACE Protocol according to the FCS_CKM.1/DH_PACE_EC and FCS_CKM.1/DH_PACE_RSA. Furthermore the SFR is used for authentication attempts of a terminal as Personalization Agent by means of the authentication mechanism.

7.6.1.14 FCS_COP.1/PACE_ENC (Cryptographic operation - Encryption / Decryption AES)

Hierarchical to No other components.

PACE

2675 Dependencies

2670

[FDP_ITC.1 Import of user data without security attributes, or FDP_ITC.2 Import of user data with security attributes, or FCS_CKM.1 Cryptographic key generation] FCS_CKM.4 Cryptographic key destruction

2680 fulfilled by

- FCS_CKM.1/DH_PACE_EC and FCS_CKM.1/DH_PACE_RSA
- FCS_CKM.4

FCS_COP.1.1/PACE_ENC The TSF shall perform secure messaging - encryption and decryption⁴⁸ in accordance with a specified cryptographic algorithm AES in CBC mode⁴⁹ and cryptographic key sizes **128**, **192**, **256** (for AES)⁵⁰ bit that meet the following:

compliant to [ICAO-TR-110]⁵¹.

Notes

- This TOE uses the Symmetric Crypto Library (SCL52 v2.04.002) provided by the underlying chip SLC52GDA448*.
 - This SFR requires the TOE to implement the cryptographic primitive AES for secure messaging with encryption of transmitted data and encrypting the nonce in the first step of PACE. The related session keys are agreed between the TOE and the terminal as part of the PACE protocol according to the FCS_CKM.1/DH_PACE_EC (PACE-K.Enc) and FCS_CKM.1/DH_PACE_RSA.
- 2695

2685

⁴⁸ [assignment: list of cryptographic operations]

⁴⁹ [assignment: cryptographic algorithm]

⁵⁰ [assignment: cryptographic key sizes]

⁵¹ [assignment: list of standards]

PACE

7.6.1.15 FCS_COP.1/PACE_MAC (Cryptographic operation - MAC)

Hierarchical to No other components.

Dependencies

- 2700
- [FDP_ITC.1 Import of user data without security attributes, or FDP_ITC.2 Import of user data with security attributes, or FCS_CKM.1 Cryptographic key generation] FCS_CKM.4 Cryptographic key destruction

fulfilled by

2705

2710

2715

• FCS_CKM.1/DH_PACE_EC and FCS_CKM.1/DH_PACE_RSA

- FCS_CKM.4
- **FCS_COP.1.1/PACE_MAC** The TSF shall perform secure messaging message authentication code⁵² in accordance with a specified cryptographic algorithm **(AES) CMAC**⁵³ and cryptographic key sizes **128**, **192**, **256** (for AES)⁵⁴ bit that meet the following:

compliant to [ICAO-TR-110]⁵⁵.

Notes

- 1. This TOE uses the Symmetric Crypto Library (SCL52 v2.04.002) provided by the underlying chip SLC52GDA448*.
- 2. This SFR requires the TOE to implement the cryptographic primitive for secure messaging with message authentication code over transmitted data. The related session keys are agreed between the TOE and the terminal as part of either the PACE protocol according to the FCS_CKM.1/DH_PACE_EC (PACE-K.MAC) and FCS_CKM.1/DH_PACE_RSA.

7.6.1.16 FCS_COP.1/SIG_VER_EC (Cryptographic operation - Signature verification by travel document with EC)

Hierarchical to No other components.

Dependencies

- [FDP_ITC.1 Import of user data without security attributes, or FDP_ITC.2 Import of user data with security attributes, or FCS_CKM.1 Cryptographic key generation] FCS_CKM.4 Cryptographic key destruction
- **FCS_COP.1.1/SIG_VER_EC** The TSF shall perform <u>digital signature verification</u>⁵⁶ in accordance with a specified cryptographic algorithm **ECDSA**⁵⁷ and cryptographic key sizes **256**, **384**, **512**, **and 521 bits**⁵⁸ that meet the following:
 - (1) According to section 7.4.1 in [ANSI-X9.62] Not implemented is step b) and c) thereof. The output of step c) has to be provided as input to our function by the caller. Deviation of step d): Beside noted calculation, our algorithm adds a random multiple of BasepointerOrder n to the calculated values u1 and u2.
- 2735

2725

2730

⁵² [assignment: list of cryptographic operations]

⁵³ [assignment: cryptographic algorithm]

- ⁵⁶ [assignment: list of cryptographic operations]
- ⁵⁷ [assignment: cryptographic algorithm]

EAC

⁵⁴ [assignment: cryptographic key sizes]

⁵⁵ [assignment: list of standards]

- (2) According to sections 6.4.4 in [ISO-IEC-14888-3]. Not supported are sections 6.4.4.2 and 6.4.4.3: The hash-code H of the message has to be provided by the caller as input to the function.
- (3) According to section 7.2.8 ECVP-DSA in [IEEE-1363].

using curves

(4) see section Elliptic curves used.⁵⁹

Notes

2740

2745

2750

- Due to the fact that there is a SFR added to this ST using RSA for signature verification the SFR "FCS_COP.1/SIG_VER" of [BSI-CC-PP-0056-V2-2012-MA-02] is renamed to "FCS_ COP.1/SIG_VER_EC" for mnemonic reason.
 - 2. This TOE uses the ECDSA (Signature Verification) provided by the underlying chip SLC52GDA448*.
 - 3. The signature verification is used to verify the card verifiable certificates and the authentication attempt of the terminal creating a digital signature for the TOE challenge.
 - 4. The TOE implements ECDSA (and RSA cf. FCS_COP.1/SIG_VER_RSA) for the Terminal Authentication Protocol v.1 (cf. [BSI-TR-03110-3-V221] A.6.4.Terminal Authentication with ECDSA).
 - 5. See also section Hash functions implemented.
- 6. If a configuration of the TOE uses FCS_COP.1/SIG_VER_RSA, it must not use this SFR additionally.

7.6.1.17 FCS_COP.1/SIG_VER_RSA (Cryptographic operation - Signature verification by travel document with RSA)

Hierarchical to No other components.

2760 Dependencies

- [FDP_ITC.1 Import of user data without security attributes, or FDP_ITC.2 Import of user data with security attributes, or FCS_CKM.1 Cryptographic key generation] FCS_CKM.4 Cryptographic key destruction
- FCS_COP.1.1/SIC_VER_RSA The TSF shall perform digital signature verification⁶⁰ in accordance with a specified cryptographic algorithm RSA⁶¹ and cryptographic key sizes 2048 and 3072 bits⁶² (cf. [BSI-TR-03110-3-V221] section A.7.3.2.Public Key Format) that meet the following:
 - (1) According to section 5.2.2 RSAVP1 in [RSA-PKCS1-v2.2]
 - (2) Padding according to RSASSA-PSS or
 - (3) Padding according to RSASSA-PKCS1-v1_5.63

Notes

1. SFR FCS_COP.1/SIG_VER_RSA is iterated from PP SFR FCS_COP.1/SIG_VER_EC ("FCS_ COP.1/SIG_VER").

2775

2770

- ⁶⁰ [assignment: list of cryptographic operations]
- ⁶¹ [assignment: cryptographic algorithm]
- ⁶² [assignment: cryptographic key sizes]
- ⁶³ [assignment: list of standards]

EAC

⁵⁹ [assignment: list of standards]

- 2. This TOE uses the RSA (Signature Verification) provided by the underlying chip SLC52GDA448*.
- 3. For the "digital signature verification" see [Infineon-ST-SLC52-H13], 7.1.4.6.1 Rivest-Shamir-Adleman (RSA) operation, section "Signature Verification:".
- 4. The signature verification is used to verify the card verifiable certificates and the authentication attempt of the terminal creating a digital signature for the TOE challenge
 - 5. See also section Hash functions implemented.
 - 6. The bit lengths for TA are taken over from [BSI-TR-03110-3-V221] section A.7.3.2. Public Key Format.
- The TOE implements RSA (and ECDSA cf. FCS_COP.1/SIG_VER_EC) for the Terminal Authentication Protocol v.1 (cf. [BSI-TR-03110-3-V221] section A.6.3.Terminal Authentication with RSA).
 - 8. If a configuration of the TOE uses FCS_COP.1/SIG_VER_EC, it must not use this SFR additionally.

7.6.1.18 FCS_COP.1/AA_SGEN_EC (Cryptographic operation - Signature generation for AA with EC)

Hierarchical to No other components.

Dependencies

EAC

2795	[FDP_ITC.1 Import of user data without security attributes, or FDP_ITC.2 Import of user data with security attributes, or FCS_CKM.1 Cryptographic key generation] FCS_CKM.4 Cryptographic key destruction
2800	FCS_COP.1.1/AA_SGEN_EC The TSF shall perform digital signature generation ⁶⁴ in accordance with a specified cryptographic algorithm ECDSA ⁶⁵ and cryptographic key sizes 256, 384, 512, and 521 bits ⁶⁶ that meet the following:
	Signature Generation:
	1. According to section 7.3 in [ANSI-X9.62].
	 Step d) and e) not supported.
2805	 The output of step e) has to be provided as input to our function by the caller.
	 Deviation of step c) and f):
	 The jumps to step a) were substituted by a return of the function with an error code, the jumps are emulated by another call to our function.
2810	2. According to section 6.4.3 in [ISO-IEC-14888-3].
	· 6.4.3.3 not supported.
	· 6.4.3.5 not supported:
	 The hash-code H of the message has to be provided by the caller as input to our function.
2815	· 6.4.3.7 not supported.
	⁶⁴ [assignment: list of cryptographic operations]

⁶⁶ [assignment: cryptographic key sizes]

- · 6.4.3.8 not supported.
- 3. According to section 7.2.7 in [IEEE-1363]:
 - Deviation of step (3) and (4):

 The jump to step 1, were substituted by a return of the function with an error code, the jumps are emulated by another call to our function.

using curves

4. see section Elliptic curves used.⁶⁷

2825 Notes

 SFR FCS_COP.1/AA_SGEN_EC is added to contents of PPs [BSI-CC-PP-0056-V2-2012-MA-02] and [BSI-CC-PP-0068-V2-2011-MA-01].

- 2. See also section Hash functions implemented.
- 3. The signature generation is used to perform Active Authentication.
- 4. The TOE implements ECDSA and RSA (cf. FCS_COP.1/AA_SGEN_RSA) for the Active Authentication Protocol (cf. [BSI-TR-03110-3-V221] section 1.2 Active Authentication).
 - If a configuration of the TOE uses FCS_COP.1/AA_SGEN_RSA, it must not use this SFR additionally.

7.6.1.19 FCS_COP.1/AA_SGEN_RSA (Cryptographic operation - Signature generation for AA with RSA)

Hierarchical to No other components.

Dependencies

- [FDP_ITC.1 Import of user data without security attributes, or FDP_ITC.2 Import of user data with security attributes, or FCS_CKM.1 Cryptographic key generation] FCS_CKM.4 Cryptographic key destruction
- **FCS_COP.1.1/AA_SGEN_RSA** The TSF shall perform **digital signature generation**⁶⁸ in accordance with a specified cryptographic algorithm **RSA**⁶⁹ and cryptographic key sizes **2048, 3072, and 4096 bits**⁷⁰ that meet the following:
 - Signature Generation (with or without CRT): According to section 5.2.1 RSASP1 in [RSA-PKCS1-v2.2] for u = 2, i.e., without any (r_i, d_i, t_i), i >2, therefore without 5.2.1.2.b (ii)&(v), without 5.2.1.1. 5.2.1.2.a.
 - (2) Padding according ISO/IEC 9796-2 Digital Signature scheme 1 according to [ICAO-9303-2015] part 11, section "6.1 Active Authentication".⁷¹

Notes

- 1. SFR FCS_COP.1/AA_SGEN_RSA is iterated from SFR FCS_COP.1/AA_SGEN_EC.
- 2. This TOE uses the RSA (Signature Generation) provided by the underlying chip SLC52GDA448*.

EAC

2820

2835

2840

2845

⁶⁷ [assignment: list of standards]

⁶⁸ [assignment: list of cryptographic operations]

⁶⁹ [assignment: cryptographic algorithm]

⁷⁰ [assignment: cryptographic key sizes]

⁷¹ [assignment: list of standards]

- 2855 3. For the "digital signature generation" see [Infineon-ST-SLC52-H13], 7.1.4.6.1 Rivest-Shamir-Adleman (RSA) operation, section "Signature Generation (with or without CRT):".
 - 4. See also section Hash functions implemented.
 - 5. The signature generation is used to perform Active Authentication.
 - 6. The TOE implements RSA and ECDSA (cf. FCS_COP.1/AA_SGEN_EC) for the Active Authentication Protocol (cf. [BSI-TR-03110-3-V221] section 1.2 Active Authentication).
 - 7. If a configuration of the TOE uses FCS_COP.1/AA_SGEN_EC, it must not use this SFR additionally.

7.6.1.20 FCS_RNG.1 (Random number generation)

Hierarchical to No other components.

- 2865 **Dependencies** No dependencies.
 - **FCS_RNG.1.1** The TSF shall provide a **hybrid deterministic**⁷² random number generator that implements:

(DRG.4.1) The internal state of the RNG shall use PTRNG of class PTG.2 as random source.

(DRG.4.2) The RNG provides forward secrecy.

(DRG.4.3) The RNG provides backward secrecy even if the current internal state is known.

(DRG.4.4) The RNG provides enhanced forward secrecy for every call.

(DRG.4.5) The internal state of the RNG is seeded by a PTRNG of class PTG.2 according to [BSI-AIS31-V3].⁷³

FCS_RNG.1.2 The TSF shall provide random numbers that meet:

(DRG.4.6) The RNG generates output for which 2^{12} strings of bit length 128 are mutually different with probability $1-2^{-105}$ (acc. to [NIST-SP800-90A] C.3).

(DRG.4.7) Statistical test suites cannot practically distinguish the random numbers from output sequences of an ideal RNG. The random numbers must pass test procedure A as defined in [BSI-AIS2031-RNG-CLASSES-V2].⁷⁴

Notes

- 1. This SFR has been adapted from [BSI-CC-PP-0084-2014] (FCS_RNG.1) to meet [BSI-AIS2031-RNG-CLASSES-V2]. It correlates with the SFR 'FCS_RND.1' from [BSI-CC-PP-0068-V2-2011-MA-01].
- 2. For the "random numbers generation Class PTG.2 according to [BSI-AIS31-V3]" see [Infineon-ST-SLC52-H13] "7.1.1.11 True Random Number Generation".
- Entropy source uses PTG.2 of the hardware as noise source and Block_Cipher_df as specified in [NIST-SP800-90A] using the AES block cipher as a conditioning component to implement CTR_DRBG as specified in [NIST-SP800-90A].
- 4. This SFR requires the TOE to generate random numbers (random nonce) used for the authentication protocol (PACE) as required by FIA_UAU.4/PACE (1).
- 5. This SFR requires the TOE to generate random numbers (random nonce) used also for Terminal Authentication Protocol v.1 as required by FIA_UAU.4/PACE (3).
- ⁷² [selection: physical, non-physical true, deterministic, hybrid physical, hybrid deterministic]

2860

2875

2880

2885

2890

⁷³ [assignment: list of security capabilities]

⁷⁴ [assignment: a defined quality metric]

7.6.2 Class FIA Identification and Authentication

Table 7.5 provides an overview on the authentication mechanisms used

Name	SFR for the TOE
Authentication Mechanism for Per- sonalization Agents	FIA_UAU.4/PACE
Chip Authentication Protocol v.1	FIA_API.1/CA FIA_UAU.5/PACE FIA_UAU.6/EAC
Active Authentication Protocol	FIA_UAU.5/PACE FIA_API.1/AA
Terminal Authentication Protocol v.1	FIA_UAU.5/PACE
PACE protocol ⁷⁷	FIA_UAU.1/PACE FIA_UAU.5/PACE FIA_UAU.6/PACE ⁷⁸ FIA_AFL.1/PACE
Passive Authentication	FIA_UAU.5/PACE

Table 7.5: Overview on authentication SFR

²⁹⁰⁰ Note the Chip Authentication Protocol Version 1 as used by this TOE includes

- the asymmetric key agreement to establish symmetric secure messaging keys between the TOE and the terminal based on the Chip Authentication Public Key and the Terminal Public Key used later in the Terminal Authentication Protocol Version 1,
- 2905

2920

• the check whether the TOE is able to generate the correct message authentication code with the expected key for any message received by the terminal.

The Chip Authentication Protocol v.1 may be used independent of the Terminal Authentication Protocol v.1. But if the Terminal Authentication Protocol v.1 is used the terminal shall use the same public key as presented during the Chip Authentication Protocol v.1.

If PACE *Chip Authentication Mapping* is used, the secure messaging keys established by the PACE protocol are sustained. A subsequent Terminal Authentication Protocol v.1 uses the PACE-CAM public key verified during the PACE protocol.

7.6.2.1 FIA_UID.1/PACE (Timing of identification)

Hierarchical to No other components.

Dependencies No dependencies.

²⁹¹⁵ **FIA_UID.1.1/PACE** The TSF shall allow

- 1. to establish the communication channel
- 2. carrying out the PACE Protocol according to [ICAO-TR-110]
- 3. to read the Initialization Data if it is not disabled by TSF according to FMT_ MTD.1/INI_DIS
- 4. to carry out the Chip Authentication Protocol v.1 according to [BSI-TR-03110-1-V220]
- 5. to carry out the Terminal Authentication Protocol v.1 according to [BSI-TR-03110-1-V220]⁷⁹

81

PACE

EAC

⁷⁷ Only listed for information purposes

⁷⁸ not listed in PP [BSI-CC-PP-0056-V2-2012-MA-02]

⁷⁹ [assignment: list of TSF-mediated actions]

- 6. to carry out the Active Authentication Protocol according to [ICAO-TR-110]
- 7. to carry out the PACE Chip Authentication Mapping protocol according to [ICAO-TR-110]
- 8. to run self tests according to FPT_TST.180

on behalf of the user to be performed before the user is identified.

FIA_UID.1.2/PACE The TSF shall require each user to be successfully identified before allowing any other TSF-mediated actions on behalf of that user.

Notes

2925

2930

2935

1. The SFR FIA_UID.1/PACE in the current ST covers the definition in PACE PP [BSI-CC-PP-0068-V2-2011-MA-01] and extends it by EAC aspect 4. This extension does not conflict with the strict conformance to PACE PP.

2. In the Phase 2 "Manufacturing of the TOE" the Manufacturer is the only user role known to the TOE which writes the Initialization Data and/or Pre-personalisation Data in the audit records of the IC. The travel document manufacturer may create the user role Personalisation Agent for transition from Phase 2 to Phase 3 "Personalisation of the travel 2940 document". The users in role Personalisation Agent identify themselves by means of selecting the authentication key. After personalisation in the Phase 3 the PACE domain parameters, the Chip Authentication data and Terminal Authentication Reference Data are written into the TOE. The Inspection System is identified as default user after power up or reset of the TOE i.e. the TOE will run the PACE protocol, to gain access to the Chip 2945 Authentication Reference Data and to run the Chip Authentication Protocol Version 1. After successful authentication of the chip the terminal may identify itself as (i) Extended Inspection System by selection of the templates for the Terminal Authentication Protocol Version 1 or (ii) if necessary and available by authentication as Personalisation Agent (using the Personalisation Agent Key). 2950

- 3. User identified after a successfully performed PACE protocol is a terminal. Please note that neither CAN nor MRZ effectively represent secrets, but are restricted revealable; i.e. it is either the travel document holder itself or an authorised other person or device (Basic Inspection System with PACE).
- 4. In the life-cycle phase "Manufacturing" the Manufacturer is the only user role known to the TOE. The Manufacturer writes the Initialisation Data and/or Pre-personalisation Data in the audit records of the IC.Please note that a Personalisation Agent acts on behalf of the travel document Issuer under his and CSCA and DS policies. Hence, they define authentication procedure(s) for Personalisation Agents. The TOE must functionally support these authentication procedures being subject to evaluation within the assurance components ALC_DEL.1 and AGD_PRE.1. The TOE assumes the user role "Personalisation Agent", when a terminal proves the respective Terminal Authorisation Level as defined by the related policy (policies).
 - 5. See FIA_AFL1/PACE how skimming is prevented by the TOE.
- 6. The notes above stem from the protection profile which uses the generic terminology of [BSI-CC-PP-0084-2014]. For a mapping of the concrete TOE life-cycle to the generic model refer to section *Life Cycle Phases Mapping*.

⁸⁰ [assignment: list of TSF-mediated actions]

7.6.2.2 FIA_UID.1 (Timing of identification)

Hierarchical to No other components.

Dependencies No dependencies.

FIA_UID.1.1 The TSF shall allow:

- 1. self-test according to FPT TST.1;81
- 2. carrying out the PACE protocol according to [ICAO-TR-110]
- 3. performing of the Symmetric Authentication Mechanism⁸²

on behalf of the user to be performed before the user is identified.

FIA_UID.1.2 The TSF shall require each user to be successfully identified before allowing any other TSF-mediated actions on behalf of that user.

Notes

- This SFR has been amended with item (2) from [BSI-CC-PP-0068-V2-2011-MA-01] and with (3) for authenticating the administrator before TOE personalization.
 - 2. User identified after a successfully performed PACE protocol is a PACE authenticated PACE Terminal. Please note that CAN does not effectively represent a secret (but other PACE passwords do so), but is restricted-revealable; i.e. it is either the legitimate user itself or an authorized other person or device (PACE Terminal).
 - 3. After successful PACE authentication using the PIN.ADMIN R.Admin or the IT entity (CGA or SSCD Issuing Application) on its behalf is identified.

7.6.2.3 FIA_UAU.1/PACE (Timing of authentication)

Hierarchical to No other components.

2990 **Dependencies** FIA_UID.1 Timing of identification.

- FIA_UAU.1.1/PACE The TSF shall allow
 - 1. to establish the communication channel,
 - 2. carrying out the PACE Protocol according to [ICAO-TR-110]83,
 - 3. to read the Initialization Data if it is not disabled by TSF according to FMT_ MTD.1/INI_DIS,
 - 4. to identify themselves by selection of the authentication key
 - 5. <u>to carry out the Chip Authentication Protocol Version 1 according to</u> [BSI-TR-03110-1-V220]
 - 6. to carry out the Terminal Authentication Protocol Version 1 according to [BSI-TR-03110-1-V220]⁸⁴
 - 7. to carry out the Active Authentication Protocol according to [ICAO-TR-110]
 - 8. to carry out the PACE *Chip Authentication Mapping* protocol according to [ICAO-TR-110]

PACE EAC

SSCD

•

2970

2975

2985

2995

⁸¹ [assignment: list of TSF mediated actions]

⁸² [assignment: list of additional TSF mediated actions]

⁸³ travel document identifies itself within the PACE protocol by selection of the authentication key ephem-PK.PICC-PACE

⁸⁴ [assignment: list of TSF-mediated actions]

9. to run self tests according to FPT_TST.1⁸⁵

on behalf of the user to be performed before the user is authenticated.

FIA_UAU.1.2/PACE The TSF shall require each user to be successfully authenticated before allowing any other TSF-mediated actions on behalf of that user.

3010 Notes

3005

3015

3025

3030

3035

3040

3045

- 1. The SFR FIA_UID.1/PACE in the current ST covers the definition in PACE PP [BSI-CC-PP-0068-V2-2011-MA-01] and extends it by EAC aspect 5. This extension does not conflict with the strict conformance to PACE PP.
- The user authenticated after a successfully performed PACE protocol is a terminal. Please note that neither CAN nor MRZ effectively represent secrets, but are restricted revealable; i.e. it is either the travel document holder itself or an authorized other person or device (BIS-PACE). If PACE was successfully performed, secure messaging is started using the derived session keys (PACE-K.MAC, PACE-K.Enc), cf. FTP_ITC.1/PACE.
 - 3. See FIA_AFL.1/PACE how skimming is prevented by the TOE.

3020 7.6.2.4 FIA_UAU.1 (Timing of authentication)

	Hierarchical to No other components.
	Dependencies FIA_UID.1 Timing of identification.
	FIA_UAU.1.1 The TSF shall allow:
	1. self-test according to FPT_TST.1;
	2. identification of the user by means of TSF required by FIA_UID.1; ⁸⁶
	 establishing a trusted channel between the CGA and the TOE by means of TSF required by FTP_ITC.1/SVD,
	 establishing a trusted channel between the HID and the TOE by means of TSF required by FTP_ITC.1/VAD,
	5. carrying out the PACE protocol according to [ICAO-TR-110]
	6. performing of the Symmetric Authentication Mechanism ⁸⁷
	on behalf of the user to be performed before the user is authenticated.
_	UAU.1.2 The TSF shall require each user to be successfully authenticated before allowing any other TSF-mediated actions on behalf of that user.

- 1. This SFR has been amended with item (5) from [BSI-CC-PP-0068-V2-2011-MA-01] and with item (6) for authenticating the administrator before TOE personalization.
- 2. Item (3) of this SFR only applies for the Life Cycle Phase "Usage/Operational" as the TOE provides a communication channel to the CGA (via trusted channel) only in the Life Cycle Phase "Usage/Operational".
- 3. The user authenticated after a successfully performed PACE protocol is a PACE authenticated PACE Terminal. Please note that CAN does not effectively represent a secret (but other PACE passwords do so), but are restricted-revealable; i.e. it is either the legitimate user itself or an authorized other person or device (PACE Terminal).
- ⁸⁵ [assignment: list of TSF-mediated actions]
- ⁸⁶ [assignment: list of TSF mediated actions]
- ⁸⁷ [assignment: list of additional TSF mediated actions]

4. After successful PACE authentication using the PIN.ADMIN R.Admin or the IT entity (CGA or SSCD Issuing Application) on its behalf is authenticated.

7.6.2.5 FIA_UAU.4/PACE (Single-use authentication mechanisms - Single-use authentication of the Terminal by the TOE)

3050 Hierarchical to No other components.

Dependencies No dependencies

FIA_UAU.4.1/PACE The TSF shall prevent reuse of authentication data related to

- 1. PACE Protocol according to [ICAO-TR-110]
- 2. Authentication Mechanism based on AES⁸⁸
- 3. Terminal Authentication Protocol v.1 according to [BSI-TR-03110-1-V220].89

Notes

 The SFR FIA_UAU.4.1/PACE in the current ST covers the definition in PACE PP [BSI-CC-PP-0068-V2-2011-MA-01] and extends it by the EAC aspect 3. This extension does not conflict with the strict conformance to PACE PP. The generation of random numbers (random nonce) used for the authentication protocol (PACE) and Terminal Authentication as required by FIA_UAU.4/PACE is required by FCS_RNG.1 from [BSI-CC-PP-0068-V2-2011-MA-01].

3065

3070

3075

3060

3055

- 2. The authentication mechanisms uses a challenge freshly and randomly generated by the TOE to prevent reuse of a response generated by a terminal in a successful authentication attempt.
- 3. Authentication data related to PACE Protocol according to [ICAO-TR-110] include authentication data related to PACE *Chip Authentication Mapping*.

7.6.2.6 FIA_UAU.5/PACE (Multiple authentication mechanisms)

Hierarchical to No other components.

Dependencies No dependencies.

FIA_UAU.5.1/PACE The TSF shall provide

- 1. PACE Protocol according to [ICAO-TR-110]
- 2. Passive Authentication according to [ICAO-9303-2015], part 11, section 5.1
- 3. Secure messaging in MAC-ENC mode according to [ICAO-TR-110]
- 4. Symmetric Authentication Mechanism based on AES⁹⁰
- 5. Terminal Authentication Protocol v.1 according to [BSI-TR-03110-1-V220]⁹¹
- 6. Active Authentication according to [ICAO-9303-2015], part 11 section 6.192

to support user authentication.

³⁰⁸⁰ **FIA_UAU.5.2/PACE** The TSF shall authenticate any user's claimed identity according to the following rules:

92 REFINEMENT

PACE EAC

PACE

EAC

⁸⁸ [selection: Triple- DES, AES or other approved algorithms]

⁸⁹ [assignment: identified authentication mechanism(s)]

⁹⁰ [selection: Triple-DES, AES or other approved algorithms]

⁹¹ [assignment: list of multiple authentication mechanisms]

3085	1. Having successfully run the PACE protocol the TOE accepts only received commands with correct message authentication code sent by means of secure messaging with the key agreed with the terminal by means of the PACE protocol.
	2. <u>The TOE accepts the authentication attempt as Personalization Agent by</u> the Authentication Mechanism with Personalization Agent Key(s) ⁹³ .
3090	3. After run of the Chip Authentication Protocol Version 1 the TOE accepts only received commands with correct message authentication code sent by means of secure messaging with key agreed with the terminal by means of the Chip Authentication Mechanism v1.
3095	4. The TOE accepts the authentication attempt by means of the Terminal Authentication Protocol v.1 only if the terminal uses the public key presented during the Chip Authentication Protocol v.1 and the secure messaging established by the Chip Authentication Mechanism v.1. ⁹⁴
3100	5. If PACE Chip Authentication Mapping has been performed instead of Chip Authentication Protocol Version 1 the TOE accepts the authenti- cation attempt by means of the Terminal Authentication Protocol v.1 only if the terminal uses the public key presented during the PACE Chip Authentication Mapping and the secure messaging established by the PACE Protocol. ⁹⁵

Notes

3105

3110

- The SFR FIA_UAU.5.1/PACE in the current ST covers the definition in PACE PP [BSI-CC-PP-0068-V2-2011-MA-01] and extends it by EAC aspects 4), 5), and 6). The SFR FIA_ UAU.5.2/PACE in the current ST covers the definition in PACE PP [BSI-CC-PP-0068-V2-2011-MA-01] and extends it by EAC aspects 2), 3), 4) and 5). These extensions do not conflict with the strict conformance to PACE PP.
- The Active Authentication has been added to the authentication mechanisms to cover it additionally in the evaluation. Adding new mechanisms does not impact the security claims of the Protection Profile.

7.6.2.7 FIA_UAU.6/EAC (Re-authenticating - Re-authenticating of Terminal by the TOE)

Hierarchical to No other components.

Dependencies No dependencies.

FIA_UAU.6.1/EAC The TSF shall re-authenticate the user under the conditions <u>each</u> command sent to the TOE after successful run of the Chip Authentication Protocol Version 1 shall be verified as being sent by the Inspection System.⁹⁶

Note

 The Password Authenticated Connection Establishment and the Chip Authentication Protocol specified in [ICAO-9303-2015], part 11, section 8, include secure messaging for all commands exchanged after successful authentication of the Inspection System. The TOE checks by secure messaging in MAC_ENC mode each command based on a corresponding MAC algorithm whether it was sent by the successfully authenticated terminal (see FCS_COP.1/CA_MAC for further details). The TOE does not execute any command with incorrect message authentication code. Therefore the TOE re-authenticates the

EAC

^{93 [}selection: the Authentication Mechanism with Personalization Agent Key(s)]

⁹⁴ [assignment: rules describing how the multiple authentication mechanisms provide authentication]

⁹⁵ [assignment: rules describing how the multiple authentication mechanisms provide authentication]

⁹⁶ [assignment: list of conditions under which re-authentication is required]

PACE

CGA

SCA

user for each received command and accepts only those commands received from the previously authenticated user.

7.6.2.8 FIA_UAU.6/PACE (Re-authenticating of Terminal by the TOE)

3130 Hierarchical to No other components.

Dependencies No dependencies.

FIA_UAU.6.1/PACE The TSF shall re-authenticate the user under the conditions each command sent to the TOE after successful run of the PACE protocol shall be verified as being sent by the PACE terminal.⁹⁷

Notes

3135

- 1. This SFR has been adapted from [BSI-CC-PP-0068-V2-2011-MA-01].
- 2. The PACE protocol specified in [ICAO-TR-110] starts secure messaging used for all commands exchanged after successful PACE authentication. The TOE checks each command by secure messaging in encrypt-then authenticate mode based on CMAC, whether it was sent by the successfully authenticated terminal (see FCS_COP.1/PACE_MAC for further details). The TOE does not execute any command with incorrect message authentication code. Therefore, the TOE re-authenticates the terminal connected, if a secure messaging error occurred, and accepts only those commands received from the initially authenticated terminal.

3145

3140

3. The SFR FIA_UAU.6/PACE also includes PACE Chip Authentication Mapping.

7.6.2.9 FIA_UAU.6/CA (Re-authenticating – Re-authenticating of Terminal by the TOE)

Hierarchical to No other components.

Dependencies No dependencies.

3150

FIA_UAU.6.1/CA The TSF shall re-authenticate the user under the conditions each command sent to the TOE after successful run of the Chip Authentication Protocol Version 1 shall be verified as being sent by the inspection system⁹⁸ or the R.Admin or the IT entity (CGA or SSCD Issuing Application) on its behalf.⁹⁹

3155 Notes

- This SFR has been adapted from the SFR FIA_UAU.6/EAC of [BSI-CC-PP-0056-V2-2012-MA-02].
- 2. The Password Authenticated Connection Establishment and the Chip Authentication Protocol specified in [ICAO-9303-2015] include secure messaging for all commands exchanged after successful authentication of R.Admin or the IT entity (CGA or SSCD Issuing Application) on its behalf. The TOE checks by secure messaging in MAC_ENC mode each command based on a corresponding MAC algorithm whether it was sent by the successfully authenticated terminal (see FCS_COP.1/CA_MAC for further details).

3165

3160

The TOE does not execute any command with incorrect message authentication code. Therefore the TOE re-authenticates the user for each received command and accepts only those commands received from the previously authenticated user.

⁹⁷ [assignment: list of conditions under which re-authentication is required]

⁹⁸ [assignment: list of conditions under which re-authentication is required]

⁹⁹ REFINEMENT, see associated note 2

7.6.2.10 FIA_UAU.6/Signature_Creation (Re-authenticating for Signature Creation)

Hierarchical to No other components.

- **Dependencies** No dependencies.
 - FIA_UAU.6.1/Signature_Creation The TSF shall re-authenticate the user under the conditions
 - **1. Single signature S.Sigy before every single DTBS/R signature.**
 - 2. Limited Mass signature S.Sigy before next signature after card reset or after Application QES was left or otherwise before (N+1)-th DTBS/R signature in a row when limit for consecutive signatures is N.
 - 3. Unlimited Mass signature S.Sigy before next signature after card reset or after Application QES was left¹⁰⁰.

3180 **Note**

3175

1. This SFR has been added to contents of PP [BSI-CC-PP-0059-2009-MA-02] (not iterated).

7.6.2.11 FIA_API.1/CA (Authentication Proof of Identity by Chip Authentication)

Hierarchical to No other components.

Dependencies No dependencies.

FIA_API.1.1/CA The TSF shall provide a <u>Chip Authentication Protocol Version 1</u> according to [BSI-TR-03110-1-V220]¹⁰¹ to prove the identity of the TOE¹⁰².

Notes

1. Due to the fact that there is a SFR added to this ST using AA for Authentication Proof of Identity the SFR "FIA_API.1" of [BSI-CC-PP-0056-V2-2012-MA-02] is renamed to "FIA_API.1/CA" for mnemonic reason.

 This SFR requires the TOE to implement the Chip Authentication Mechanism v.1 specified in [BSI-TR-03110-1-V220]. The TOE and the terminal generate a shared secret using the Diffie-Hellman Protocol (DH or EC-DH) and two session keys for secure messaging in ENC_MAC mode according to [ICAO-9303-2015].

3195

3190

The terminal verifies by means of secure messaging whether the travel document's chip was able or not to run his protocol properly using its Chip Authentication Private Key corresponding to the Chip Authentication Key (EF.DG14).

EAC

¹⁰⁰ [assignment: list of conditions under which re-authentication is required]

¹⁰¹ [assignment: authentication mechanism]

¹⁰² [assignment: authorized user or role]

7.6.2.12 FIA_API.1/AA (Authentication Proof of Identity by Active Authentication)

Hierarchical to No other components.

Dependencies No dependencies.

FIA_API.1.1/AA The TSF shall provide a Active Authentication Protocol according to [ICAO-9303-2015] part 11, section 6.1¹⁰³ to prove the identity of the TOE¹⁰⁴.

3205 Notes

- 1. SFR FIA_API.1/AA is iterated from PP SFR FIA_API.1/CA ("FIA_API.1").
- 2. This SFR requires the TOE to implement the Active Authentication Mechanism specified in [ICAO-9303-2015], part 11, section 6.1. The TOE computes a signature over a nonce received from the terminal, sends the signature to the terminal and the terminal verifies the signature.

3210

3200

7.6.2.13 FIA_AFL.1/PACE (Authentication failure handling - PACE authentication using non-blocking authorization data)

Hierarchical to No other components.

PACE

Dependencies FIA_UAU.1 Timing of authentication: fulfilled by FIA_UAU.1/PACE

FIA_AFL.1.1/PACE The TSF shall detect when **1**¹⁰⁵ unsuccessful authentication attempt occurs related to <u>authentication attempts using the PACE password as</u> shared password.¹⁰⁶

FIA_AFL.1.2/PACE When the defined number of unsuccessful authentication attempts has been met¹⁰⁷, the TSF shall **delay the next authentication attempt** at least 6 seconds.¹⁰⁸

3220

3215

Notes

1. With a delay at least 6 seconds a brute force attack lasts in the average more than 30 days even if the password consist only of 6 digits (e.g. the CAN might be so long and consists of digits only).

- 2. The delay applies also when a new session is restarted.
- 3. The MRZ is longer than 6 signs and consists of alpha numerical characters.

- ¹⁰⁶ [assignment: list of authentication events]
- ¹⁰⁷ [selection: met ,surpassed]
- ¹⁰⁸ [assignment: list of actions]

¹⁰³ [assignment: authentication mechanism]

¹⁰⁴ [assignment: authorized user or role]

¹⁰⁵ [selection: [assignment: positive integer number], an administrator configurable positive integer within [assignment: range of acceptable values]]

7.6.2.14 FIA_AFL.1/RAD (Authentication failure handling - for Signatory PIN)

Hierarchical to No other components.

- 3230 **Dependencies** FIA_UAU.1 Timing of authentication
 - **FIA_AFL.1.1/RAD** The TSF shall detect when **an administrator configurable positive integer within 3 up to floor(MINLEN/2) (see note 3. below)**¹⁰⁹ unsuccessful authentication attempts occur related to <u>consecutive failed authentication</u> <u>attempts</u>¹¹⁰.
- ³²³⁵ **FIA_AFL.1.2/RAD** When the defined number of unsuccessful authentication attempts has been met¹¹¹, the TSF shall block RAD¹¹² [REFINEMENT] of the signatory PIN (PIN.QES).

Notes

3245

- 1. FIA_AFL.1/RAD amounts to requirement "FIA_AFL.1".
 - 2. The minimal length of the signatory PIN has to be 6.
 - 3. The Administrator configurable positive integer shall not exceed floor(MINLEN/2) where MINLEN denotes the minimal length of the signatory PIN (PIN.QES).
 - With "The TOE stores signatory reference authentication data to authenticate a user as its signatory", see PP [BSI-CC-PP-0059-2009-MA-02], this requirement concerns the PIN of the Signatory (PIN.QES) only.

7.6.2.15 FIA_AFL.1/Suspend_PIN (Authentication failure handling - Suspending PIN)

Hierarchical to No other components.

Dependencies FIA_UAU.1 Timing of authentication

³²⁵⁰ **FIA_AFL.1.1/Suspend_PIN** The TSF shall detect when 2¹¹³ unsuccessful authentication attempts occur related to **consecutive failed authentication attempts using the PACE password as the shared password for PACE**¹¹⁴.

> FIA_AFL.1.2/Suspend_PIN When the defined number of unsuccessful authentication attempts has been met¹¹⁵, the TSF shall suspend the reference value of the PACE password according to [BSI-TR-03110-2-V221].¹¹⁶

Note

3255

1. FIA_AFL.1/Suspend_PIN has been adapted from [BSI-CC-PP-0086-2015], PIN has been changed to PACE password.

¹¹⁴ [assignment: list of authentication events]

¹⁰⁹ [selection: [assignment: positive integer number], an administrator configurable positive integer within [assignment: range of acceptable values]]

¹¹⁰ [assignment: list of authentication events]

¹¹¹ [selection: met ,surpassed]

¹¹² [assignment: list of actions]

¹¹³ [selection: [assignment: positive integer number], an administrator configurable positive integer within [assignment: range of acceptable values]]

¹¹⁵ [selection: met , surpassed]

¹¹⁶ [assignment: list of actions]

3260 7.6.2.16 FIA_AFL.1/Block_PIN (Authentication failure handling - Blocking PIN)

Hierarchical to No other components.

Dependencies FIA_UAU.1 Timing of authentication

FIA_AFL.1.1/Block_PIN The TSF shall detect when 1¹¹⁷ unsuccessful authentication attempts occur related to consecutive failed authentication attempts using the suspended¹¹⁸ PACE password as the shared password for PACE¹¹⁹.

3265

FIA_AFL.1.2/Block_PIN When the defined number of unsuccessful authentication attempts has been met¹²⁰, the TSF shall block the reference value of the PACE password according to [BSI-TR-03110-2-V221]¹²¹.

3270 Note

1. FIA_AFL.1/Block_PIN has been adapted from [BSI-CC-PP-0086-2015], PIN has been changed to PACE password.

7.6.2.17 FIA_AFL.1/AuthAdmin (Authentication failure handling – of administrator for personalization)

3275 Hierarchical to No other components.

Dependencies FIA_UAU.1 *Timing of authentication*

FIA_AFL.1.1/AuthAdmin The TSF shall detect when 5¹²² unsuccessful authentication attempts occur related to consecutive failed authentication attempts¹²³.

FIA_AFL.1.2/AuthAdmin When the defined number of unsuccessful authentication attempts has been met¹²⁴, the TSF shall delay the next authentication attempt at least 6 seconds¹²⁵.

Notes

 FIA_AFL.1/AuthAdmin is added to contents of [BSI-CC-PP-0059-2009-MA-02] (not iterated).

3285

3280

2. This SFR concerns the authentication of the administrator for personalization of the TOE using the Symmetric Authentication Mechanism with Administrator Personalization Key.

¹¹⁷ [selection: [assignment: positive integer number], an administrator configurable positive integer within [assignment: range of acceptable values]]

¹¹⁸ as required by FIA_AFL1/Suspend_PIN

¹¹⁹ [assignment: list of authentication events]

¹²⁰ [selection: met , surpassed]

¹²¹ [assignment: list of actions]

¹²² [selection: [assignment: positive integer number], an administrator configurable positive integer within [assignment: range of acceptable values]]

¹²³ [assignment: list of authentication events]

¹²⁴ [selection: met , surpassed]

¹²⁵ [assignment: list of actions]

7.6.2.18 FIA_API.1 (Authentication proof of identity)

Hierarchical to No other components.

Dependencies No dependencies.

FIA_API.1.1 The TSF shall provide a **Chip Authentication Protocol Version 1 according to** [BSI-TR-03110-1-V220]¹²⁶ to prove the identity of the SSCD¹²⁷.

3295 Notes

3290

 This SFR requires the TOE to implement the Chip Authentication Mechanism v.1 specified in [BSI-TR-03110-1-V220]. The TOE and the terminal generate a shared secret using the Diffie-Hellman Protocol (DH or EC-DH) and two session keys for secure messaging in ENC MAC mode according to [ICAO-9303-2015].

2. The terminal verifies by means of secure messaging whether the travel document's chip was able or not to run his protocol properly using its Chip Authentication Private Key corresponding to the Chip Authentication Key (EF.DG14).

7.6.3 Class FDP User Data Protection

The security attributes and related status for the subjects and objects are:

3305

Table 7.6: Subjects and security attributes for access control

Subject or object	Security attribute type	Value of the security attribute
S.User	Role	R.Admin, R.Sigy
S.User	SCD/SVD Management	authorized, not authorized
SCD	SCD Operational	no, yes
SCD	SCD identifier	arbitrary value

Note

1. This ST does not define security attributes for SVD.

3310 7.6.3.1 FDP_ACC.1/TRM (Subset access control)

Hierarchical to No other components.

Dependencies FDP ACF.1 Security attribute based access control

FDP_ACC.1.1/TRM The TSF shall enforce the <u>Access Control SFP¹²⁸ on terminals</u> gaining access to the User Data and data stored in EF.SOD of the¹²⁹ **TOE**¹³⁰.

Notes

3315

 The SFR FDP_ACC.1.1/TRM in the current ST covers the definition in PACE PP [BSI-CC-PP-0068-V2-2011-MA-01] and extends it by data stored in EF.SOD of the logical travel document. This extension does not conflict with the strict conformance to PACE PP.

CGA

¹²⁶ [assignment: authentication mechanism]

¹²⁷ [assignment: authorized user or role]

¹²⁸ [assignment: access control SFP]

¹²⁹ [assignment: list of subjects, objects, and operations among subjects and objects covered by the SFP]

¹³⁰ REFINEMENT, see note 2 below

PACE

EAC

2. This SFR has been adapted from [BSI-CC-PP-0068-V2-2011-MA-01]. The term *travel document* has been changed to *TOE*, because the access control policy also applies eSign applications.

7.6.3.2 FDP_ACF.1/TRM (Security attribute based access control)

Hierarchical to No other components.

3325 Dependencies

FDP_ACC.1 Subset access control FMT MSA.3 Static attribute initialization

FDP_ACF.1.1/TRM The TSF shall enforce the <u>Access Control SFP¹³¹</u> to objects based on the following:

3330

- 1. <u>Subjects</u>:
 - a. <u>Terminal</u>,
 - b. <u>BIS-PACE</u>
 - c. Extended Inspection System
- 2. Objects:
 - a. data in EF.DG1, EF.DG2 and EF.DG5 to EF.DG16, EF.SOD and EF.COM of the logical travel document,
 - b. data in EF.DG3 of the logical travel document,
 - c. data in EF.DG4 of the logical travel document,
 - d. <u>all TOE intrinsic secret cryptographic keys stored in the travel</u> document¹³²

3340

3335

e. data in EF.CardSecurity¹³³

- 3. Security attributes:
 - a. PACE Authentication¹³⁴
 - b. Terminal Authentication Status¹³⁵

c. Terminal Authorization.¹³⁶

FDP_ACF.1.2/TRM The TSF shall enforce the following rules to determine if an operation among controlled subjects and controlled objects is allowed:

A BIS-PACE is allowed to read data objects from FDP_ACF.1.1/TRM according to [ICAO-TR-110] after a successful PACE authentication as required by FIA_ UAU.1/PACE.¹³⁷

3350

3345

FDP_ACF.1.3/TRM The TSF shall explicitly authorize access of subjects to objects based on the following additional rules: <u>none</u>.¹³⁸

FDP_ACF.1.4/TRM The TSF shall explicitly deny access of subjects to objects based on the following additional rules:

¹³¹ [assignment: access control SFP]

¹³² e.g. Chip Authentication Version 1 and ephemeral keys

¹³³ [assignment: list of subjects and objects controlled under the indicated SFP, and for each, the SFP-relevant security attributes, or named groups of SFP-relevant security attributes]

¹³⁴ **REFINEMENT** access control to EF.CardSecurity is added to this SFR

¹³⁵ **REFINEMENT** Terminal Authentication v.1, see also Table 7.1 and associated notes

¹³⁶ **REFINEMENT** Authorization of the Terminal, , see also Table 7.2 and associated notes

¹³⁷ [assignment: rules governing access among controlled subjects and controlled objects using controlled operations on controlled objects]

¹³⁸ [assignment: rules, based on security attributes, that explicitly authorise access of subjects to objects]

- 1. Any terminal being not authenticated as PACE authenticated BIS-PACE 3355 is not allowed to read, to write, to modify, to use any User Data stored on the travel document. 2. Terminals not using secure messaging are not allowed to read, to write, to modify, to use any data stored on the travel document. 3. Any terminal being not successfully authenticated as Extended Inspection 3360 System with the Read access to DG 3 (Fingerprint) granted by the relative certificate holder authorization encoding is not allowed to read the data objects 2b) of FDP_ACF.1.1/TRM. 4. Any terminal being not successfully authenticated as Extended Inspection System with the Read access to DG 4 (Iris) granted by the relative 3365 certificate holder authorization encoding is not allowed to read the data objects 2c) of FDP ACF.1.1/TRM.
 - 5. Nobody is allowed to read the data objects 2d) of FDP_ACF.1.1/TRM.
 - 6. Terminals authenticated as CVCA or as DV are not allowed to read data in the EF.DG3 and EF.DG4.¹³⁹

Notes

3370

3375

- The SFR FDP_ACF.1.1/TRM in the current ST covers the definition in PACE PP [BSI-CC-PP-0068-V2-2011-MA-01] and extends it by additional subjects and objects. The SFRs FDP_ACF.1.2/TRM and FDP_ACF.1.3/TRM in the current ST cover the definition in PACE PP [BSI-CC-PP-0068-V2-2011-MA-01]. The SFR FDP_ACF.1.4/TRM in the current ST covers the definition in PACE PP [BSI-CC-PP-0068-V2-2011-MA-01] and extends it by 3) to 6). These extensions do not conflict with the strict conformance to PACE PP.
- The relative certificate holder authorization encoded in the CVC of the inspection system is defined in [BSI-TR-03110-1-V220]. The TOE verifies the certificate chain established by the Country Verifying Certification Authority, the Document Verifier Certificate and the Inspection System Certificate (cf. FMT_MTD.3). The Terminal Authorization is the intersection of the Certificate Holder Authorization in the certificates of the Country Verifying Certification Authority, the Document Verifier Certificate and the Inspection System Certificate in a valid certificate chain.
 - 3. Please note that the Document Security Object (SO_D) stored in EF.SOD (see [ICAO-9303-2015]) does not belong to the user data, but to the TSF data. The Document Security Object can be read out by Inspection Systems using PACE, see [ICAO-TR-110].
 - 4. FDP_UCT.1/TRM and FDP_UIT.1/TRM require the protection of the User Data transmitted from the TOE to the terminal by secure messaging with encryption and message authentication codes after successful Chip Authentication Version 1 to the Inspection System. The Password Authenticated Connection Establishment, and the Chip Authentication Protocol v.1 establish different key sets to be used for secure messaging (each set of keys for the encryption and the message authentication key).
- 5. Reading according to FDP_ACF.1.2/TRM includes for a TOE providing Active Authentication the AA public key in EF.DG15.
 - 6. EF.CardSecurity holds the public key needed for authenticating the SSCD during Chip Authentication Protocol Version 1.

¹³⁹ [assignment: rules, based on security attributes, that explicitly authorise access of subjects to objects]

7.6.3.3 FDP_RIP.1 (Subset residual information protection)

3400 Hierarchical to No other components.

Dependencies No dependencies.

FDP_RIP.1.1 The TSF shall ensure that any previous information content of a resource is made unavailable upon the <u>de-allocation of the resource from</u>¹⁴⁰ the following objects:

3405

3415

3435

- 1. Session Keys (immediately after closing related communication session),
- 2. <u>the ephemeral private key ephem-SK:sub:PICC</u>-PACE (by having generated a DH shared secret K)¹⁴¹
- 3. SCD¹⁴²

3410 Notes

- 1. The SFR FDP_RIP.1.1 just merges the definitions in PP [BSI-CC-PP-0059-2009-MA-02] and [BSI-CC-PP-0068-V2-2011-MA-01] to fulfill both requirements and thereby keeping the strict conformance to the claimed PPs.
- 2. The TOE shall destroy any session keys in accordance with FCS_CKM.4 after
- (i) detection of an error in a received command by verification of the MAC and
 - (ii) after successful run of the Chip Authentication Protocol v.1.
 - (iii) The TOE shall destroy the PACE Session Keys after generation of a Chip Authentication Session Keys and changing the secure messaging to the Chip Authentication Session Keys.
- (iv) The TOE shall clear the memory area of any session keys before starting the communication with the terminal in a new after-reset-session as required by FDP_ RIP.1. Concerning the Chip Authentication keys FCS_CKM.4 is also fulfilled by FCS_ CKM.1/CA.

The following data persistently stored by the TOE shall have the user data attribute "integrity 3425 checked persistent stored data":

1. SCD;

2. SVD (if persistently stored by the TOE).

The DTBS/R temporarily stored by the TOE has the user data attribute "integrity checked stored data".

7.6.3.4 FDP_UCT.1/TRM (Basic data exchange confidentiality - MRTD)

Hierarchical to No other components.

Dependencies

[FTP_ITC.1 Inter-TSF trusted channel, or

FTP_TRP.1 Trusted path] fulfilled by FTP_ITC.1/PACE

[FDP_ACC.1 Subset access control, or

FDP_IFC.1 Subset information flow control] fulfilled by FDP_ACC.1/TRM

¹⁴¹ [assignment: list of objects]

PACE

¹⁴⁰ [selection: allocation of the resource to, deallocation of the resource from]

¹⁴² [assignment: list of objects]

PACE

SSCD

SSCD

FDP_UCT.1.1/TRM The TSF shall enforce the <u>Access Control SFP¹⁴³</u> to be able to <u>transmit and receive¹⁴⁴</u> user data in a manner protected from unauthorized disclosure.

7.6.3.5 FDP_UIT.1/TRM (Data exchange integrity - Terminal)

Hierarchical to No other components.

Dependencies

[FTP_ITC.1 Inter-TSF trusted channel, or

FTP_TRP.1 Trusted path]

3445

[FDP_ACC.1 Subset access control, or

FDP_IFC.1 Subset information flow control]

fulfilled by FDP_ACC.1/TRM

FDP_UIT.1.1/TRM The TSF shall enforce the <u>Access Control SFP¹⁴⁵</u> to be able to <u>transmit and receive¹⁴⁶</u> user data in a manner protected from <u>modification</u>, deletion, insertion and replay¹⁴⁷ errors.

3450

FDP_UIT.1.2/TRM The TSF shall be able to determine on receipt of user data, whether modification, deletion, insertion and replay¹⁴⁸ has occurred.

7.6.3.6 FDP_ACC.1/SCD/SVD_Generation (Subset access control)

Hierarchical to No other component

- 3455 **Dependencies** FDP ACF.1 Security attribute based access control
 - FDP_ACC.1.1/ SCD/SVD_Generation The TSF shall enforce the <u>SCD/SVD</u> Generation_SFP¹⁴⁹ on:
 - 1. subjects: S.User,
 - 2. objects: SCD, SVD,

3460

3465

3. operations: generation of SCD/SVD pair.¹⁵⁰

7.6.3.7 FDP_ACF.1/SCD/SVD_Generation (Security attribute based access control)

Hierarchical to No other components.

Dependencies

FDP_ACC.1 Subset access control

FMT_MSA.3 Static attribute initialization

FDP_ACF.1.1/ SCD/SVD_Generation The TSF shall enforce the <u>SCD/SVD</u> <u>Generation_SFP</u>¹⁵¹ to objects based on the following:

the user S.User is associated with the security attribute "SCD/SVD Management".¹⁵²

¹⁴⁶ [selection: transmit, receive]

¹⁴⁹ [assignment: access control SFP]

¹⁵¹ [assignment: access control SFP]

¹⁴³ [assignment: access control SFP(s) and/or information flow control SFP(s)]

¹⁴⁴ [selection: transmit, receive]

¹⁴⁵ [assignment: access control SFP(s) and/or information flow control SFP(s)]

¹⁴⁷ [selection: modification, deletion, insertion, replay]

¹⁴⁸ [selection: modification, deletion, insertion, replay]

¹⁵⁰ [assignment: list of subjects, objects, and operations among subjects and objects covered by the SFP]

¹⁵² [assignment: list of subjects and objects controlled under the indicated SFP, and for each, the SFP-relevant security attributes, or named groups of SFP-relevant security attributes]

Security Target 'CardOS V6.1 ID R1.0' Copyright © Eviden Germany GmbH. All rights reserved.

FDP ACF.1.2/ SCD/SVD Generation The TSF shall enforce the following rules to 3470 determine if an operation among controlled subjects and controlled objects is allowed:

> S.User with the security attribute "SCD/SVD Management" set to "authorized" is allowed to generate SCD/SVD pair.¹⁵

After issuing the TOE S.User is allowed to generate SCD/SVD pair only after successful Chip Authentication Protocol Version 1 following PACE authentication using the PIN.ADMIN as the shared password or after successful EAC with strong certificate following PACE authentication using any PACE password as the shared password.¹⁵⁴

FDP ACF.1.3/ SCD/SVD Generation The TSF shall explicitly authorize access of 3480 subjects to objects based on the following additional rules: none¹⁵⁵

> FDP_ACF.1.4/ SCD/SVD_Generation The TSF shall explicitly deny access of subjects to objects based on the following additional rules:

S.User with the security attribute "SCD/SVD Management" set to "not authorized" is not allowed to generate SCD/SVD pair.¹⁵

Notes

- 1. The changes represent the need to secure communication between the SSCD Issuing Application and the TOE via trusted channel when generating SCD/SVD pair after issuing the TOE.
- 3490

3485

3475

2. After the TOE is issued the TOE is in phase OPERATIONAL.

7.6.3.8 FDP_ACC.1/SVD_Transfer (Subset access control)

Hierarchical to No other components.

Dependencies FDP ACF.1 Security attribute based access control

FDP_ACC.1.1/ SVD_Transfer The TSF shall enforce the SVD_Transfer_SFP¹⁵⁷ on:

3495

3505

- 1. subjects: S.User,
- 2. objects: SVD,
- 3. operations: export.¹⁵⁸

7.6.3.9 FDP ACF.1/SVD Transfer (Subset access control)

Hierarchical to No other components. 3500

Dependencies

FDP ACC.1 Subset access control FMT MSA.3 Static attribute initialization

FDP_ACF.1.1/SVD_Transfer The TSF shall enforce the SVD Transfer SFP¹⁵⁹ to objects based on the following:

¹⁵³ [assignment: rules governing access among controlled subjects and controlled objects using controlled operations on controlled objects]

154 REFINEMENT

- ¹⁵⁵ [assignment: rules, based on security attributes, that explicitly authorise access of subjects to objects]
- ¹⁵⁶ [assignment: rules, based on security attributes, that explicitly deny access of subjects to objects] ¹⁵⁷ [assignment: access control SFP]

SSCD

¹⁵⁸ [assignment: list of subjects, objects, and operations among subjects and objects covered by the SFP]

- 1. the S.User is associated with the security attribute Role;
- 2. the SVD.¹⁶⁰
- **FDP_ACF.1.2/ SVD_Transfer** The TSF shall enforce the following rules to determine if an operation among controlled subjects and controlled objects is allowed:

R.Admin¹⁶¹ is allowed to export SVD.¹⁶²

After issuing the TOE R.Admin is allowed to export SVD only after successful Chip Authentication Protocol Version 1 following PACE authentication using the PIN.ADMIN as the shared password or after successful EAC with strong certificate following PACE authentication using any PACE password as the shared password.¹⁶³

FDP_ACF.1.3/ SVD_Transfer The TSF shall explicitly authorize access of subjects to objects based on the following additional rules: none¹⁶⁴.

FDP_ACF.1.4/ SVD_Transfer The TSF shall explicitly deny access of subjects to objects based on the following additional rules: none¹⁶⁵.

Note

3510

3515

3520

1. The changes represent the need to secure communication between the CGA and the TOE via trusted channel when exporting the SVD in Life Cycle Phase "Usage/Operational".

7.6.3.10 FDP_ACC.1/Signature_Creation (Subset access control)

3525 Hierarchical to No other components.

Dependencies FDP_ACF.1 Security attribute based access control

FDP_ACC.1.1/ Signature_Creation The TSF shall enforce the <u>Signature_Creation_</u> <u>SFP</u>¹⁶⁶ on:

- 1. subjects: S.User,
- 3530
- 2. objects: DTBS/R, SCD,
- 3. operations: signature creation.¹⁶⁷

7.6.3.11 FDP_ACF.1/Signature_Creation (Security attribute based access control)

Hierarchical to No other components.

Dependencies

3535

FDP_ACC.1 Subset access control

FMT_MSA.3 Static attribute initialization

FDP_ACF.1.1/ Signature_Creation The TSF shall enforce the <u>Signature_Creation</u> <u>SFP¹⁶⁸</u> to objects based on the following:

¹⁶⁰ [assignment: list of subjects and objects controlled under the indicated SFP, and for each, the SFP-relevant security attributes, or named groups of SFP-relevant security attributes]

¹⁶⁸ [assignment: access control SFP]

SSCD

¹⁶¹ [selection: R.Admin, R.Sigy]

¹⁶² [assignment: rules governing access among controlled subjects and controlled objects using controlled operations on controlled objects]

¹⁶³ REFINEMENT

¹⁶⁴ [assignment: rules, based on security attributes, that explicitly authorise access of subjects to objects]

¹⁶⁵ [assignment: rules, based on security attributes, that explicitly deny access of subjects to objects]

¹⁶⁶ [assignment: access control SFP]

¹⁶⁷ [assignment: list of subjects, objects, and operations among subjects and objects covered by the SFP]

1. the user S.User is associated with the security attribute "Role"; and 2. the SCD with the security attribute "SCD Operational"¹⁶⁹ 3540 FDP_ACF.1.2/ Signature_Creation The TSF shall enforce the following rules to determine if an operation among controlled subjects and controlled objects is allowed: R.Sigy is allowed to create electronic signatures for DTBS/R with SCD which security attribute "SCD operational" is set to "ves".¹⁷⁰ 3545 R.Sigy is only allowed to create electronic signatures for DTBS/R with SCD only after successful PACE authentication using the PIN.CH or CAN as the shared password and successful authentication against RAD.¹⁷¹ FDP ACF.1.3/ Signature Creation The TSF shall explicitly authorize access of subjects to objects based on the following additional rules: none.¹⁷² 3550 FDP ACF.1.4/ Signature Creation The TSF shall explicitly deny access of subjects to objects based on the following additional rules: S.User is not allowed to create electronic signatures for DTBS/R with SCD which security attribute "SCD operational" is set to "no".¹⁷ 3555 Note

 The changes represent the need to secure communication between the SCA and the TOE via trusted channel for all communication interfaces for when creating electronic signatures for DTBS/R with SCD.

3560 7.6.3.12 FDP_UIT.1/DTBS (Data exchange integrity - DTBS)

Hierarchical to No other components.

Dependencies

[FDP_ACC.1 Subset access control, or

FDP_IFC.1 Subset information flow control]

[FTP_ITC.1 Inter-TSF trusted channel, or

FTP_TRP.1 Trusted path]

- **FDP_UIT.1.1/DTBS** The TSF shall enforce the <u>Signature_Creation_SFP</u>¹⁷⁴ to <u>receive</u>¹⁷⁵ user data in a manner protected from <u>modification and insertion</u>¹⁷⁶ errors.
- **FDP_UIT.1.2/DTBS** The TSF shall be able to determine on receipt of user data, whether modification and insertion¹⁷⁷ has occurred.

- ¹⁷³ [assignment: rules, based on security attributes, that explicitly deny access of subjects to objects]
- ¹⁷⁴ [assignment: access control SFP(s) and/or information flow control SFP(s)]
- ¹⁷⁵ [selection: transmit, receive]

SCA

3565

¹⁶⁹ [assignment: list of subjects and objects controlled under the indicated SFP, and for each, the SFP-relevant security attributes, or named groups of SFP-relevant security attributes]

¹⁷⁰ [assignment: rules governing access among controlled subjects and controlled objects using controlled operations on controlled objects]

¹⁷¹ REFINEMENT

¹⁷² [assignment: rules, based on security attributes, that explicitly authorise access of subjects to objects]

¹⁷⁶ [selection: modification, deletion, insertion, replay]

¹⁷⁷ [selection: modification, deletion, insertion, replay]

7.6.3.13 FDP_SDI.2/Persistent (Stored data integrity monitoring and action)

Hierarchical to FDP_SDI.1 Stored data integrity monitoring.

Dependencies No dependencies.

FDP_SDI.2.1/Persistent The TSF shall monitor user data stored in containers controlled by the TSF for <u>integrity error¹⁷⁸</u> on all objects, based on the following attributes: integrity checked stored data¹⁷⁹.

FDP_SDI.2.2/Persistent Upon detection of a data integrity error, the TSF shall:

- 1. prohibit the use of the altered data;
- 2. inform the S.Sigy about integrity error.¹⁸⁰

7.6.3.14 FDP_SDI.2/DTBS (Stored data integrity monitoring and action)

Hierarchical to FDP SDI.1 Stored data integrity monitoring.

Dependencies No dependencies.

FDP_SDI.2.1/DTBS The TSF shall monitor user data stored in containers controlled by the TSF for <u>integrity error¹⁸¹</u> on all objects, based on the following attributes: integrity checked stored DTBS¹⁸².

FDP_SDI.2.2/DTBS Upon detection of a data integrity error, the TSF shall:

- 1. prohibit the use of the altered data;
- inform the S.Sigy about integrity error.¹⁸³

Note

3575

3580

3585

3590

 The integrity of TSF data like RAD shall be protected to ensure the effectiveness of the user authentication. This protection is a specific aspect of the security architecture (cf. ADV_ARC.1).

3595 7.6.3.15 FDP_DAU.2/SVD (Data Authentication with Identity of Guarantor)

Hierarchical to FDP_DAU.1 Basic Data Authentication

Dependencies FIA_UID.1 Timing of identification

- **FDP_DAU.2.1/SVD** The TSF shall provide a capability to generate evidence that can be used as a guarantee of the validity of <u>SVD¹⁸⁴</u>.
- **FDP_DAU.2.2/SVD** The TSF shall provide CGA with the ability to verify evidence of the validity of the indicated information and the identity of the user that generated the evidence.

Note

- This SFR only applies for the Life Cycle Phase "Usage/Operational" as the TOE provides a communication channel to the CGA (via trusted channel) only in the Life Cycle Phase "Usage/Operational".
 - ¹⁷⁸ [assignment: integrity errors]
 - ¹⁷⁹ [assignment: user data attributes]
 - ¹⁸⁰ [assignment: action to be taken]
 - ¹⁸¹ [assignment: integrity errors]
 - ¹⁸² [assignment: user data attributes]
 - ¹⁸³ [assignment: action to be taken]
 ¹⁸⁴ [assignment: list of objects or information to be
 - ¹⁸⁴ [assignment: list of objects or information types]

CGA

SSCD

PACE

7.6.4 Class FTP Trusted Path/Channels

7.6.4.1 FTP_ITC.1/PACE (Inter-TSF trusted channel after PACE)

Hierarchical to No other components.

Dependencies No dependencies.

- **FTP_ITC.1.1/PACE** The TSF shall provide a communication channel between itself and another trusted IT product that is logically distinct from other communication channels and provides assured identification of its end points and protection of the channel data from modification or disclosure.
- **FTP_ITC.1.2/PACE** The TSF shall permit another trusted IT product to initiate communication via the trusted channel.
- **FTP_ITC.1.3/PACE** The TSF shall initiate enforce¹⁸⁵ communication via the trusted channel for any data exchange between the TOE and the Terminal.¹⁸⁶

Notes

3610

3615

3620

3625

3630

3635

- The trusted IT product is the terminal. In FTP_ITC.1.3/PACE, the word "initiate" is changed to "enforce", as the TOE is a passive device that can not initiate the communication. All the communication are initiated by the Terminal, and the TOE enforce the trusted channel.
- 2. The trusted channel is established after successful performing the PACE protocol (FIA_UAU.1/PACE). If the PACE was successfully performed, secure messaging is immediately started using the derived session keys (PACE-K.MAC, PACE-K.Enc):
- This secure messaging enforces preventing tracing while Passive Authentication and the required properties of operational trusted channel; the cryptographic primitives being used for the secure messaging are as required by FCS_COP.1/PACE_ENC and FCS_ COP.1/PACE_MAC. The establishing phase of the PACE trusted channel does not enable tracing due to the requirements FIA_AFL.1/PACE.
 - 3. Please note that the control on the user data stored in the TOE is addressed by FDP_ ACF.1/TRM
 - 4. If Chip Authentication is successfully performed, secure messaging is immediately started using the derived session keys (CA-K.MAC, CA-K.Enc):

this secure messaging enforces preventing tracing while the required properties of operational trusted channel; the cryptographic primitives being used for the secure messaging are as required by FCS COP.1/CA ENC and FCS COP.1/CA MAC.

5. If first PACE session keys are used for establishing the trusted channel and afterward a Chip Authentication is successfully performed, the sessions keys of the CA are used only for the trusted channel (the PACE session keys are not longer used).

 ¹⁸⁵ The word "initiate" is changed to "enforce", as the TOE is a passive device that can not initiate the communications.
 ¹⁸⁶ [assignment: list of functions for which a trusted channel is required]

7.6.4.2 FTP_ITC.1/SVD (Inter-TSF trusted channel)

³⁶⁴⁵ **Hierarchical to** No other components.

Dependencies No dependencies.

- **FTP_ITC.1.1/SVD** The TSF shall provide a communication channel between itself and another trusted IT product <u>CGA</u> that is logically distinct from other communication channels and provides ensured identification of its end points and protection of the channel data from modification or disclosure.
- **FTP_ITC.1.2/SVD** The TSF shall permit <u>another trusted IT product¹⁸⁷</u> to initiate communication via the trusted channel.
- **FTP_ITC.1.3/SVD** The TSF or the CGA shall initiate communication via the trusted channel for

3655

3665

3670

3675

3650

1. <u>data Authentication with Identity of Guarantor according to FIA_API.1 and</u> FDP_DAU.2/SVD,¹⁸⁸

2. **none**¹⁸⁹.

Note

 This SFR only applies for the Life Cycle Phase "Usage/Operational" as the TOE provides a communication channel to the CGA (via trusted channel) only in the Life Cycle Phase "Usage/Operational".

7.6.4.3 FTP_ITC.1/VAD (Inter-TSF trusted channel - TC Human Interface Device)

Hierarchical to No other components.

SCA

CGA

Dependencies No dependencies.

FTP_ITC.1.1/VAD The TSF shall provide a communication channel between itself and another trusted IT product <u>HID</u> that is logically distinct from other communication channels and provides ensured identification of its end points and protection of the channel data from modification or disclosure.

- **FTP_ITC.1.2/VAD** The TSF shall permit <u>the remote trusted IT product¹⁹⁰</u> to initiate communication via the trusted channel.
 - **FTP_ITC.1.3/VAD** The TSF or the HID shall initiate communication via the trusted channel for
 - 1. User authentication according to FIA_UAU.1,¹⁹¹
 - 2. **none**¹⁹²

Note

 The PACE protocol used for authentication is a zero-knowledge protocol and thus protects the confidentiality of the VAD implicitly.

¹⁸⁷ [selection: the TSF, another trusted IT product]

¹⁸⁸ [assignment: list of functions for which a trusted channel is required]

¹⁸⁹ [assignment: list of other functions for which a trusted channel is required]

¹⁹⁰ [selection: the TSF, another trusted IT product]

¹⁹¹ [assignment: list of functions for which a trusted channel is required]

¹⁹² [assignment: list of other functions for which a trusted channel is required]

7.6.4.4 FTP_ITC.1/DTBS (Inter-TSF trusted channel - Signature creation Application)

Hierarchical to No other components.

Dependencies No dependencies.

- **FTP_ITC.1.1/DTBS** The TSF shall provide a communication channel between itself and another trusted IT product <u>SCA</u> that is logically distinct from other communication channels and provides ensured identification of its end points and protection of the channel data from modification or disclosure.
- **FTP_ITC.1.2/DTBS** The TSF shall permit :ppassigned: the remote trusted IT product¹⁹³ to initiate communication via the trusted channel.

FTP_ITC.1.3/DTBS The TSF <u>or the SCA</u> shall initiate communication via the trusted channel for

3690

3685

- 1. signature creation,¹⁹⁴
- 2. none¹⁹⁵.

7.6.5 Class FMT Security Management

3695 **Note**

3700

3705

3715

 The SFR FMT_SMR.1/PACE provides basic requirements to the management of the TSF data

7.6.5.1 FMT_SMR.1/PACE (Security roles)

Hierarchical to No other components.

Dependencies FIA_UID.1 Timing of identification.

FMT_SMR.1.1/PACE The TSF shall maintain the roles

- 1. Manufacturer,
- 2. Personalization Agent,
- 3. Terminal,
- 4. PACE authenticated BIS-PACE,
- 5. Country Verifying Certification Authority,
- 6. Document Verifier,
- 7. Domestic Extended Inspection System
- 8. Foreign Extended Inspection System.¹⁹⁶
- **FMT_SMR.1.2/PACE** The TSF shall be able to associate users with roles.

Notes

- 1. The SFR FMT_SMR.1.1/PACE in the protection profile [BSI-CC-PP-0056-V2-2012-MA-02] covers the definition in PACE PP [BSI-CC-PP-0068-V2-2011-MA-01] and extends it by 5) to 2). This systematical deep net coefficient with the strict coefficiency to PACE PP.
- to 8). This extension does not conflict with the strict conformance to PACE PP.

SCA

103

¹⁹³ [selection: the TSF, another trusted IT product]

¹⁹⁴ [assignment: list of functions for which a trusted channel is required]

¹⁹⁵ [assignment: list of other functions for which a trusted channel is required]

¹⁹⁶ [assignment: the authorised identified roles]

2. The SFR FMT_LIM.1 and FMT_LIM.2 address the management of the TSF and TSF data to prevent misuse of test features of the TOE over the life-cycle phases.

7.6.5.2 FMT_SMR.1 (Security roles)

3720

3735

3745

Hierarchical to No other components.

Dependencies FIA_UID.1 Timing of identification.

FMT_SMR.1.1 The TSF shall maintain the roles <u>R.Admin and R.Sigy¹⁹⁷</u> [REFINE-MENT] and PACE Terminal.

FMT_SMR.1.2 The TSF shall be able to associate users with roles.

7.6.5.3 FMT_LIM.1 (Limited capabilities)

3725 **Hierarchical to** No other components.

Dependencies FMT_LIM.2 Limited availability.

FMT_LIM.1.1 The TSF shall be designed in a manner that limits their capabilities so that in conjunction with "Limited availability (FMT_LIM.2)" the following policy is enforced:

3730 Deploying Test Features after TOE Delivery does not allow,

- 1. User Data to be manipulated and disclosed,
- 2. TSF data to be disclosed or manipulated,
- 3. software to be reconstructed,
- substantial information about construction of TSF to be gathered which may enable other attacks and¹⁹⁸
- 5. sensitive User Data (EF.DG3 and EF.DG4) to be disclosed.¹⁹⁹

7.6.5.4 FMT_LIM.2 (Limited availability)

Hierarchical to No other components

Dependencies FMT_LIM.1 Limited capabilities.

FMT_LIM.2.1 The TSF shall be designed in a manner that limits their availability so that in conjunction with "Limited capabilities (FMT_LIM.1)" the following policy is enforced:

Deploying Test Features after TOE Delivery does not allow:

- 1. User Data to be manipulated and disclosed,
- 2. TSF data to be manipulated or disclosed
 - 3. software to be reconstructed,
 - 4. substantial information about construction of TSF to be gathered which may enable other attacks 200 and
 - 5. sensitive User Data (EF.DG3 and EF.DG4) to be disclosed.²⁰¹

PACE EAC

SSCD

PACE EAC

¹⁹⁷ [assignment: the authorised identified roles]

¹⁹⁸ [assignment: the authorised identified roles]

¹⁹⁹ [assignment: Limited capability and availability policy]

²⁰⁰ [assignment: Limited capability and availability policy]

²⁰¹ [assignment: Limited capability and availability policy]

3750 _____

1. The formulation of "Deploying Test Features ..." in FMT_LIM.2.1 might be a little bit misleading since the addressed features are no longer available (e.g. by disabling or removing the respective functionality). Nevertheless the combination of FMT_LIM.1 and FMT_LIM.2 is introduced to provide an optional approach to enforce the same policy.

2. Note that the term "software" in item 3 of FMT_LIM.1.1 and FMT_LIM.2.1 refers to both IC Dedicated and IC Embedded Software.

Note

The following SFR are iterations of the component Management of TSF data (FMT_MTD.1).

7.6.5.5 FMT_MTD.1/INI_ENA (Management of TSF data - Writing Initialization and Prepersonalization Data)

Hierarchical to No other components.

3765 Dependencies

FMT_SMF.1 Specification of management functions: fulfilled by FMT_SMF.1 FMT_SMR.1 Security roles: fulfilled by FMT_SMR.1/PACE

FMT_MTD.1.1/INI_ENA The TSF shall restrict the ability to write²⁰² the Initialization Data and Pre-personalization Data²⁰³ to the Manufacturer²⁰⁴.

770 7.6.5.6 FMT_MTD.1/INI_DIS (Management of TSF data - Reading and Using Initialization and Pre-personalization Data)

Hierarchical to No other components.

Dependencies

FMT_SMF.1 Specification of management functions: fulfilled by FMT_SMF.1 FMT_SMR.1 Security roles: fulfilled by FMT_SMR.1/PACE

FMT_MTD.1.1/INI_DIS The TSF shall restrict the ability to <u>read out</u>²⁰⁵ the <u>Initialization Data and the Pre-personalization Data</u>²⁰⁶ to <u>the Personalization</u> Agent²⁰⁷.

3780 Notes

3775

- The TOE restricts the ability to write the Initialization Data and the Pre-personalization Data by
 - (i) allowing writing these data only once and
 - (ii) blocking the role Manufacturer at the end of the manufacturing phase.

PACE

PACE

²⁰² [selection: change_default, query, modify, delete, clear, [assignment: other operations]]

²⁰³ [assignment: list of TSF data]

²⁰⁴ [assignment: the authorised identified roles]

²⁰⁵ [selection: change_default, query, modify, delete, clear, [assignment: other operations]]

²⁰⁶ [assignment: list of TSF data]

²⁰⁷ [assignment: the authorised identified roles]

- The Manufacturer writes the Initialization Data (as required by FAU_SAS.1) including, but being not limited to a unique identification of the IC being used to trace the IC in the life cycle phases 'manufacturing' and 'issuing', but being not needed and may be misused in the 'OPERATIONAL'. Therefore, read and use access to the Initialization Data and Pre-personalization Data is blocked by the Personalization Agent, before the card is handed out to the travel document holder.
 - 2. With "(i) allowing writing these data only once" the TOE allows to write the Initialization Data and Pre-personalization Data in more than one session but each data only once.

7.6.5.7 FMT_MTD.1/PA (Management of TSF data - Personalization Agent)

Hierarchical to No other components.

3795 Dependencies

FMT_SMF.1 Specification of management functions: fulfilled by FMT_SMF.1 FMT_SMR.1 Security roles: fulfilled by FMT_SMR.1/PACE

FMT_MTD.1.1/PA The TSF shall restrict the ability to write²⁰⁸ the Document Security Object $(SO_D)^{209}$ to the Personalization Agent²¹⁰.

Note

3800

3810

3815

3820

 By writing SO_D into the TOE, the Personalization Agent confirms (on behalf of DS) the correctness and genuineness of all the personalization data related. This consists of user -and TSF- data.

7.6.5.8 FMT_MTD.1/CVCA_INI (Management of TSF data - Initialization of CVCA Certificate and Current Date)

Hierarchical to No other components.

Dependencies

FMT_SMF.1 Specification of management functions FMT_SMR.1 Security roles

FMT_MTD.1.1/CVCA_INI The TSF shall restrict the ability to write²¹¹ the

- 1. initial Country Verifying Certification Authority Public Key: PK.CVCA,
- initial Country Verifying Certification Authority Certificate: C.CVCA,
- 3. initial Current Date,
- 4. **none**²¹²

to Personalization Agent²¹³.

Note

 The initial Country Verifying Certification Authority Public Keys (and their updates later on) are used to verify the Country Verifying Certification Authority Link-Certificates. The initial Country Verifying Certification Authority Certificate and the initial Current

²⁰⁸ [selection: change_default, query, modify, delete, clear, [assignment: other operations]]

- ²⁰⁹ [assignment: list of TSF data]
- ²¹⁰ [assignment: the authorised identified roles]

²¹¹ [selection: change_default, query, modify, delete, clear, [assignment: other operations]]

²¹² [assignment: list of TSF data]

PACE

EAC

²¹³ [assignment: the authorized identified roles]

Date is needed for verification of the certificates and the calculation of the Terminal Authorization.

Hierarchical to No other components.

Dependencies

FMT_SMF.1 Specification of management functions FMT_SMR.1 Security roles

³⁸³⁰ **FMT_MTD.1.1/CVCA_UPD** The TSF shall restrict the ability to <u>update</u>²¹⁴ the

- 1. Country Verifying Certification Authority Public Key: PK.CVCA,
- 2. Country Verifying Certification Authority Certificate²¹⁵: C.CVCA

to Country Verifying Certification Authority.216

3835 **Note**

3825

 The Country Verifying Certification Authority updates its asymmetric key pair and distributes the public key be means of the Country Verifying CA Link-Certificates (cf. [BSI-TR-03110-1-V220]). The TOE updates its internal trust-point if a valid Country Verifying CA Link-Certificates (cf. FMT_MTD.3) is provided by the terminal (cf. [BSI-TR-03110-1-V220]).

7.6.5.10 FMT_MTD.1/DATE (Management of TSF data - Current date)

Hierarchical to No other components.

Dependencies

FMT_SMF.1 Specification of management functions FMT_SMR.1 Security roles

FMT_MTD.1.1/DATE The TSF shall restrict the ability to modify²¹⁷ the Current date²¹⁸

to

- 1. Country Verifying Certification Authority,
- 2. Document Verifier,
- 3. Domestic Extended Inspection System.²¹⁹

Note

3845

3850

3855

- The authorized roles are identified in their certificate (cf. [BSI-TR-03110-1-V220]) and authorized by validation of the certificate chain (cf. FMT_MTD.3). The authorized role of the terminal is part of the Certificate Holder Authorization in the card verifiable certificate provided by the terminal for the identification and the Terminal Authentication v.1 (cf. to [BSI-TR-03110-1-V220]).
- ²¹⁴ [selection: change_default, query, modify, delete, clear, [assignment: other operations]]

EAC

EAC

²¹⁵ [assignment: list of TSF data]

²¹⁶ [assignment: the authorised identified roles]

²¹⁷ [selection: change_default, query, modify, delete, clear, [assignment: other operations]]

²¹⁸ [assignment: list of TSF data]

²¹⁹ [assignment: the authorised identified roles]

EAC

7.6.5.11 FMT_MTD.1/CA_AA_PK (Management of TSF data - CA and AA Private Key)

Hierarchical to No other components.

Dependencies

3860

3865

FMT_SMF.1 Specification of management functions FMT_SMR.1 Security roles

FMT_MTD.1.1/CA_AA_PK The TSF shall restrict the ability to load²²⁰ the Chip Authentication Private Key and Active Authentication Private Key²²¹ to Personalization Agent²²².

Notes

 Due to the fact that this SFR is refined with Active Authenticationthe SFR "FMT_ MTD.1/CAPK" of [BSI-CC-PP-0056-V2-2012-MA-02] is renamed to "FMT_MTD.1/CA_AA_ PK".

7.6.5.12 FMT_MTD.1/CAPK (Management of TSF data - Chip Authentication Private Key)

Hierarchical to No other components.

3875 Dependencies

FMT_SMF.1 Specification of management functions FMT_SMR.1 Security roles

FMT_MTD.1.1/CAPK The TSF shall restrict the ability to **load**²²³ the <u>Chip</u> <u>Authentication Private Key</u>²²⁴ to **R.Admin**²²⁵ [**REFINEMENT**] before issuing the TOE.

3880

3885

Notes

- 1. This SFR has been adapted from [BSI-CC-PP-0056-V2-2012-MA-02].
- [BSI-CC-PP-0056-V2-2012-MA-02] The verb "load" means here that the Chip Authentication Private Key is generated securely outside the TOE and written into the TOE memory.
- 3. The Chip Authentication Private Key mentioned here is used for performing **Chip Au**thentication Protocol Version 1.

- ²²³ [selection: change_default, query, modify, delete, clear, [assignment: other operations]]
- ²²⁴ [assignment: list of TSF data]
- ²²⁵ [assignment: the authorised identified roles]

The verb "load" means here that the Chip Authentication Private Key and the Active Authentication Private Key are generated securely outside the TOE and written into the TOE memory.

²²⁰ [selection: create, load]

²²¹ REFINEMENT

²²² [assignment: the authorized identified roles]

7.6.5.13 FMT_MTD.1/KEY_READ (Management of TSF data - Key Read)

3890 Hierarchical to No other components.

1. PACE passwords,

Dependencies

FMT_SMF.1 Specification of management functions **fulfilled by FMT_SMF.1** FMT_SMR.1 Security roles **fulfilled by FMT_SMR.1**

FMT_MTD.1.1/KEY_READ The TSF shall restrict the ability to read²²⁶ the

- 3895
- 2. Chip Authentication private key,
- 3. Personalization Agent Keys²²⁷
- 4. Electronic signature key
- 5. PACE Chip Authentication Mapping private key

3900

3905

6. Active Authentication Private Key²²⁸

to none²²⁹.

Notes

- The SFR FMT_MTD.1/KEY_READ in the current ST covers the definition in PACE PP [BSI-CC-PP-0068-V2-2011-MA-01] and extends it by additional TSF data. This extension does not conflict with the strict conformance to PACE PP.
 - 2. This SFR makes explicit that the same security function also protects the electronic signature key, the chip authentication mapping key and the active authentication key.

7.6.5.14 FMT_MTD.1/RAD (Management of TSF data)

3910 Hierarchical to No other components.

Dependencies

FMT_SMR.1 Security roles FMT_SMF.1 Specification of Management Functions

FMT_MTD.1.1/RAD The TSF shall restrict the ability to <u>create</u>²³⁰ the <u>RAD</u>²³¹ [RE-FINEMENT] of the Signatory once to R.Admin²³² **R.Sigy only after successful** authentication with the transport PIN (PIN.T).²³³

Note

3915

3920

 FMT_MTD.1/RAD captures the requirement "FMT_MTD.1/Admin" but clarifies that by using the transport PIN concept, the creation or the RAD can be bound to the signatory directly instead of using the administrator as an intermediary.

SSCD

PACE

EAC

²²⁶ [selection: change_default, query, modify, delete, clear, [assignment: other operations]]

²²⁷ [assignment: list of TSF data]

²²⁸ [assignment: list of TSF data]

²²⁹ [assignment: the authorised identified roles]

²³⁰ [selection: change_default, query, modify, delete, clear, [assignment: other operations]]

²³¹ [assignment: list of TSF data]

²³² [assignment: the authorised identified roles]

²³³ REFINEMENT of "R.Admin"

7.6.5.15 FMT_MTD.1/Signatory (Management of TSF data)

Hierarchical to No other components.

Dependencies

3925

FMT_SMR.1 Security roles

FMT_SMF.1 Specification of Management Functions

FMT_MTD.1.1/Signatory The TSF shall restrict the ability to modify²³⁴ or unblock²³⁵ the <u>RAD²³⁶</u> to <u>R.Sigy²³⁷</u>.

7.6.5.16 FMT_MTD.3 (Secure TSF data)

Hierarchical to No other components.
Dependencies FMT_MTD.1 Management of TSF data
FMT_MTD.3.1 The TSF shall ensure that only secure values of the certificate chain are accepted for TSF data of the Terminal Authentication Protocol v.1 and the Access Control. ²³⁸
Refinement: The certificate chain is valid if and only if
 the digital signature of the Inspection System Certificate can be verified as correct with the public key of the Document Verifier Certificate and the expiration date of the Inspection System Certificate is not before the Current Date of the TOE,
 the digital signature of the Document Verifier Certificate can be verified as correct with the public key in the Certificate of the Country Verifying Certification Authority and the expiration date of the Certificate of the Country Verifying Certification Authority is not before the Current Date of the TOE and the expiration date of the Document Verifier Certificate is not before the Current Date of the TOE,
 the digital signature of the Certificate of the Country Verifying Certification Authority can be verified as correct with the public key of the Country Verifying Certification Authority known to the TOE.
The Inspection System Public Key contained in the Inspection System Certificate in a valid certificate chain is a secure value for the authentication reference data of the Extended Inspection System.
The intersection of the Certificate Holder Authorizations contained in the certificates of a valid certificate chain is a secure value for Terminal Authorization of a successful authenticated Extended Inspection System.

1. The Terminal Authentication Version 1 is used for Extended Inspection System as required by FIA_UAU.4/PACE and FIA_UAU.5/PACE. The Terminal Authorization is used as TSF data for access control required by FDP_ACF.1/TRM.

SSCD

EAC

²³⁴ [selection: change_default, query, modify, delete, clear, [assignment: other operations]]

²³⁵ [assignment: other operations]

²³⁶ [assignment: list of TSF data]

²³⁷ [assignment: the authorised identified roles]

²³⁸ [assignment: list of TSF data]

³⁹⁶⁰ 7.6.5.17 FMT_SMF.1 (Specification of Management Functions)

Hierarchical to No other components.

Dependencies No dependencies.

FMT_SMF.1.1 The TSF shall be capable of performing the following management functions:

3965

1. Initialization,

- 2. Pre-personalization,
- 3. Personalization,
- 4. Configuration

operational;

5. creation and modification of RAD;

3970

- enabling the signature creation function;
 modification of the security attribute SCD/SVD management, SCD
- 8. change the default value of the security attribute SCD Identifier;²³⁹
- 9. none.²⁴⁰

Notes

1. For "configuration" see chapter *Life Cycle Phases Mapping* section "Phase 3 "Personalization of the travel document" step (v).

3980

3985

3975

2. Items 1. - 4. are defined in the [BSI-CC-PP-0068-V2-2011-MA-01] and items 5. to 8 are defined in [BSI-CC-PP-0059-2009-MA-02].

7.6.5.18 FMT_MOF.1 (Management of security functions behavior)

Hierarchical to No other components.

Dependencies

FMT SMR.1 Security roles

FMT_SMF.1 Specification of Management Functions

FMT_MOF.1.1 The TSF shall restrict the ability to <u>enable</u>²⁴¹ the functions <u>signature</u> creation function²⁴² to R.Sigy²⁴³.

²⁴¹ [selection: determine the behaviour of, disable, enable, modify the behaviour of]

²⁴² [assignment: list of functions]

²⁴³ [assignment: the authorised identified roles]

SSCD

PACE SSCD

²³⁹ [assignment: list of management functions to be provided by the TSF]

²⁴⁰ [assignment: list of other security management functions to be provided by the TSF]

7.6.5.19 FMT_MSA.1/Admin (Management of security attributes)

Hierarchical to No other components.

3990 Dependencies

[FDP_ACC.1 Subset access control, or FDP_IFC.1 Subset information flow control] FMT_SMR.1 Security roles FMT_SMF.1 Specification of Management Functions

³⁹⁹⁵ **FMT_MSA.1.1/Admin** The TSF shall enforce the <u>SCD/SVD_Generation_SFP</u>²⁴⁴ to restrict the ability to <u>modify</u>²⁴⁵ **and none**²⁴⁶ the security attributes <u>SCD/SVD</u> <u>management</u>²⁴⁷ to <u>R.Admin</u>²⁴⁸.

7.6.5.20 FMT_MSA.1/Signatory (Management of security attributes)

Hierarchical to No other components.

4000 Dependencies

[FDP_ACC.1 Subset access control, or FDP_IFC.1 Subset information flow control] FMT_SMR.1 Security roles FMT_SMF.1 Specification of Management Functions

FMT_MSA.1.1/Signatory The TSF shall enforce the Signature_Creation_SFP to restrict the ability to modify the security attributes SCD operational to R.Sigy.

7.6.5.21 FMT_MSA.2 (Secure security attributes)

Hierarchical to No other components.

Dependencies

4010

4015

4020

[FDP ACC.] Subset access control	, o
----------------------------------	-----

FDP_IFC.1 Subset information flow control]

FMT_MSA.1 Management of security attributes

FMT_MSA.2.1 The TSF shall ensure that only secure values are accepted for <u>SCD/SVD Management and SCD operational</u>²⁴⁹.

Security attribute "SCD/SVD Management" can only have the values "authorized" or "not authorized". Both values are secure, depending on the situation.

Security attribute "SCD operational" can only have the values "no" or "yes". Both values are secure, depending on the situation.

The security attribute values are not secure by themselves but in combinations.

The secure values of the combinations are shown in the table Secure values of the combinations of security attributes.

SSCD

SSCD

SSCD

FMT_SMR.1 Security roles

²⁴⁴ [assignment: access control SFP(s), information flow control SFP(s)]

²⁴⁵ [selection: change_default, query, modify, delete, [assignment: other operations]]

²⁴⁶ [assignment: other operations]

²⁴⁷ [assignment: list of security attributes]

²⁴⁸ [assignment: the authorised identified roles]

²⁴⁹ [selection: list of security attributes]

Therefore all combinations can be seen as secure.²⁵⁰

Table 7.7: Secure values of the combinations of security attributes

SCD/SVD Management	SCD operational	Secure
authorized	yes	YES
authorized	no	YES
not authorized	yes	YES
not authorized	no	YES

7.6.5.22 FMT_MSA.3 (Static attribute initialization)

Hierarchical to No other components.

4030 Dependencies

FMT_MSA.1 Management of security attributes FMT_SMR.1 Security roles

- **FMT_MSA.3.1** The TSF shall enforce the <u>SCD/SVD_Generation_SFP, SVD_Transfer_</u> <u>SFP and Signature_Creation_SFP²⁵¹</u> to provide <u>restrictive²⁵²</u> default values for security attributes that are used to enforce the SFP.
- **FMT_MSA.3.2** The TSF shall allow the <u>R.Admin²⁵³</u> to specify alternative initial values to override the default values when an object or information is created.

7.6.5.23 FMT_MSA.4 (Security attribute value inheritance)

Hierarchical to No other components.

4040 Dependencies

[FDP_ACC.1 Subset access control, or FDP_IFC.1 Subset information flow control]

FMT_MSA.4.1 The TSF shall use the following rules to set the value of security attributes:

4045

4050

4035

 If S.Admin successfully generates an SCD/SVD pair without S.Sigy being authenticated the security attribute "SCD operational of the SCD" shall be set to "no" as a single operation.

2) If S.Sigy successfully generates an SCD/SVD pair the security attribute "SCD operational of the SCD" shall be set to "yes" as a single operation.²⁵⁴

Note

1. Rule 2) is deleted, as the TOE does not support generating an SVD/SCD pair by the signatory alone.

250 REFINEMENT

SSCD

SSCD

4025

²⁵¹ [assignment: access control SFP, information flow control SFP]

²⁵² [selection, choose one of: restrictive, permissive, [assignment: other property]]

²⁵³ [assignment: the authorised identified roles]

²⁵⁴ [selection: change_default, query, modify, delete, clear, [assignment: other operations]]

7.6.6 Class FAU Security Audit

4055 7.6.6.1 FAU_SAS.1 (Audit storage)

Hierarchical to No other components.

Dependencies No dependencies.

FAU_SAS.1.1 The TSF shall provide the Manufacturer²⁵⁵ with the capability to store the Initialization and Pre-Personalization Data²⁵⁶ in the audit records.

Note

1060

4065

4080

4085

1. The Manufacturer role is the default user identity assumed by the TOE in the life cycle phase 'manufacturing'. The IC manufacturer and the travel document manufacturer in the Manufacturer role write the Initialization and/or Pre-personalization Data as TSF-data into the TOE. The audit records are usually write-only-once data of the travel document (see FMT_MTD.1/INI_ENA, FMT_MTD.1/INI_DIS). Please note that there could also be such audit records which cannot be read out, but directly used by the TOE.

7.6.7 Class FPT Protection of the Security Functions

The TOE shall prevent inherent and forced illicit information leakage for User Data and TSF Data. The security functional requirement FPT_EMS.1 addresses the inherent leakage.

The SFRs "Limited capabilities (FMT_LIM.1)", "Limited availability (FMT_LIM.2)" together with the SAR "Security architecture description" (ADV_ARC.1) prevent bypassing, deactivation and manipulation of the security features or misuse of TOE functions.

7.6.7.1 FPT_EMS.1 (TOE Emanation)

Hierarchical to No other components.

Dependencies No Dependencies.

FPT_EMS.1.1 The TOE shall not emit

shape and amplitude of signals, time between events found by measuring signals on the electromagnetic field, power consumption, clock, or I/O lines during internal operations or data transmissions²⁵⁷

in excess of unintelligible limits²⁵⁸ enabling access to

- 1. Chip Authentication Session Keys
- 2. PACE session Keys (PACE-K.MAC, PACE-K.Enc),
- 3. the ephemeral private key ephem-SK.PICC.PACE,
- 4. **none**²⁵⁹,
- 5. Personalization Agent Key(s),
- 6. Chip Authentication Private Key²⁶⁰ and
- 7. Active Authentication Private Key and

PACE EAC

²⁵⁵ [assignment: authorised users]

²⁵⁶ [assignment: list of audit information]

²⁵⁷ [assignment: types of emissions]

²⁵⁸ [assignment: specified limits]

²⁵⁹ [assignment: list of types of TSF data]

²⁶⁰ [assignment: list of types of TSF data]

8. PACE Chip Authentication Mapping private key²⁶¹.

FPT_EMS.1.2 The TSF shall ensure <u>any users²⁶²</u> are unable to use the following interface <u>smart card circuit contacts²⁶³</u> to gain access to

- 1. Chip Authentication Session Keys
- 2. PACE Session Keys (PACE-K.MAC, PACE-K.Enc),
- 3. the ephemeral private key ephem-SK.PICC.PACE,
- 4. **none**²⁶⁴
 - 5. Personalization Agent Key(s) and
 - 6. Chip Authentication Private Key²⁶⁵ and
 - 7. Active Authentication Private Key and
 - 8. PACE Chip Authentication Mapping private key²⁶⁶.

Notes

4095

4100

4110

4115

1. This SFR has been adapted from [BSI-CC-PP-0056-V2-2012-MA-02].

Active Authentication is taken into account in aspect 7, while PACE *Chip Authentication Mapping* has been added as aspect 8.

- ⁴¹⁰⁵ These extensions do not conflict with the strict conformance to [BSI-CC-PP-0068-V2-2011-MA-01] and [BSI-CC-PP-0056-V2-2012-MA-02].
 - 2. The TOE preventd attacks against the listed secret data where the attack is based on external observable physical phenomena of the TOE. Such attacks may be observable at the interfaces of the TOE or may be originated from internal operation of the TOE or may be caused by an attacker that varies the physical environment under which the TOE operates.

The set of measurable physical phenomena is influenced by the technology employed to implement the smart card. The travel document's chip can provide a smart card contactless interface and contact-based interface according to ISO/IEC 7816-2 [ISO-IEC-7816-part-2] as well (in case the package only provides a contactless interface the attacker might gain access to the contacts anyway). Examples of measurable phenomena include, but are not limited to variations in the power consumption, the timing of signals and the electromagnetic radiation due to internal operations or data transmissions.

7.6.7.2 FPT_EMS.1/SSCD (TOE Emanation of SCD and RAD)

4120 Hierarchical to No other components.

Dependencies No dependencies.

FPT_EMS.1.1/SSCD The TOE shall not emit

shape and amplitude of signals, time between events found by measuring signals on the electromagnetic field, power consumption, clock, or I/O lines during internal operations or data transmissions²⁶⁷

4125

²⁶² [assignment: type of users]

115

SSCD

²⁶¹ [assignment: list of types of user data]

²⁶³ [assignment: type of connection]

²⁶⁴ [assignment: list of types of TSF data]

²⁶⁵ [assignment: list of types of TSF data]

²⁶⁶ [assignment: list of types of user data]

²⁶⁷ [assignment: types of emissions]

in excess of **unintelligible limits**²⁶⁸ enabling access to <u>RAD</u>²⁶⁹ and <u>SCD</u>²⁷⁰.

FPT_EMS.1.2/SSCD The TSF shall ensure **any users**²⁷¹ are unable to use the following interface **smart card circuit contacts**²⁷² to gain access to <u>RAD</u>²⁷³ and SCD²⁷⁴.

7.6.7.3 FPT_FLS.1 (Failure with preservation of secure state)

Hierarchical to No other components.

Dependencies No dependencies.

- **FPT_FLS.1.1** The TSF shall preserve a secure state when the following types of failures occur:
 - 1. Exposure to operating conditions causing a TOE malfunction,
 - 2. Failure detected by TSF according to FPT_TST.1,²⁷⁵
 - 3. Failures during cryptographic operations
 - 4. Memory failures during TOE execution
 - 5. Out of range failures of temperature, clock and voltage sensors
 - 6. Failures during random number generation.²⁷⁶

7.6.7.4 FPT_TST.1 (TSF testing)

Hierarchical to No other components.

Dependencies No dependencies.

FPT_TST.1.1 The TSF shall run a suite of self tests **during initial start-up and at the** conditions

4145

4150

4135

4140

- 1. start-up
- 2. Reading Initialization and Pre-personalization Data according to FMT_ MTD.1/INI_DIS
- 3. Reading data of LDS groups and EF.SOD
- 4. Reading CA keys (secret key only internally)
 - 5. Cryptographic key generation according to
 - FCS_CKM.1/DH_PACE_EC and FCS_CKM.1/DH_PACE_RSA

FCS_CKM.1/CA_EC and FCS_CKM.1/CA_RSA

- 6. Reading certificates internally before Terminal Authentication Protocol v.1 according to FCS_COP.1/SIG_VER_EC or FCS_COP.1/SIG_VER_RSA
- 7. Generating random numbers according to FCS_RNG.1
- 8. Generation of the SCD/SVD key pair according to "FCS_CKM.1/EC" or "FCS_CKM.1/RSA"
- 9. Signature-creation according to "FCS_COP.1/EC" or "FCS_COP.1/RSA"

²⁶⁸ [assignment: specified limits]

²⁷⁴ [assignment: list of types of user data]

PACE SSCD

PACE

SSCD

4155

²⁶⁹ [assignment: list of types of TSF data]

²⁷⁰ [assignment: list of types of user data]

²⁷¹ [assignment: type of users]

²⁷² [assignment: type of connection]

²⁷³ [assignment: list of types of TSF data]

²⁷⁵ [assignment: list of types of failures in the TSF]

²⁷⁶ [assignment: list of other types of failures in the TSF]

10. VAD verification

11. RAD modification²⁷⁷

to demonstrate the correct operation of the TSF²⁷⁸.

- **FPT_TST.1.2** The TSF shall provide authorized users with the capability to verify the integrity of <u>the TSF data²⁷⁹</u>.
- **FPT_TST.1.3** The TSF shall provide authorized users with the capability to verify the integrity of stored TSF executable code <u>TSF</u>²⁸⁰.

Note

4170

4165

4160

1. This SFR covers both definitions from [BSI-CC-PP-0059-2009-MA-02] and [BSI-CC-PP-0068-V2-2011-MA-01] which differ only in the selection made in FPT_TST.1.3 by each PP; here the selection of TSF as a whole made by [BSI-CC-PP-0059-2009-MA-02] is the stronger one.

7.6.7.5 FPT_PHP.1 (Passive detection of physical attack)

Hierarchical to No other components.

SSCD

PACE

SSCD

- **Dependencies** No dependencies.
 - **FPT_PHP.1.1** The TSF shall provide unambiguous detection of physical tampering that might compromise the TSF.
 - **FPT_PHP.1.2** The TSF shall provide the capability to determine whether physical tampering with the TSF's devices or TSF's elements has occurred.

7.6.7.6 FPT_PHP.3 Resistance to physical attack

Hierarchical to No other components.

Dependencies No dependencies.

FPT_PHP.3.1 The TSF shall resist <u>physical manipulation and physical probing</u>²⁸¹ to the <u>TSF</u>²⁸² by responding automatically such that the SFRs are always enforced.

Note

 The TOE implements appropriate measures to continuously counter physical manipulation and physical probing. Due to the nature of these attacks (especially manipulation) the TOE can by no means detect attacks on all of its elements. Therefore, permanent protection against these attacks is required ensuring that the TSP could not be violated at any time. Hence, 'automatic response' means here

4190

4185

- (i) assuming that there might be an attack at any time and
- (ii) countermeasures are provided at any time.

²⁷⁸ [selection: [assignment: parts of TSF], the TSF]

²⁷⁷ [selection: during initial start-up, periodically during normal operation, at the request of the authorized user, at the conditions [assignment: conditions under which self test should occur]]

²⁷⁹ [selection: [assignment: parts of TSF], TSF data]

²⁸⁰ [selection: [assignment: parts of TSF], TSF]

²⁸¹ [assignment: physical tampering scenarios]

²⁸² [assignment: list of TSF devices/elements]

7.7 Security Assurance Requirements for the TOE

- ⁴¹⁹⁵ The assurance requirements for the evaluation of the TOE and its development and operating environment are those taken from the
 - Evaluation Assurance Level 4 (EAL4)

and augmented by taking the following components:

- ALC_DVS.2,
- ATE_DPT.2 and
 - AVA_VAN.5.

Table 7.8: Security assurance requirements: EAL4 augmented with ALC_DVS.2, ATE-DPT.2 and AVA_VAN.5

Assurance Class	Assurance components
ADV: Development	ADV_ARC.1 Security architecture description
	ADV_FSP.4 Complete functional specification
	ADV_IMP.1 Implementation representation of the TSF
	ADV_TDS.3 Basic modular design
AGD: Guidance documents	AGD_OPE.1 Operational user guidance
	AGD_PRE.1 Preparative procedures
ALC: Life-cycle support	ALC_CMC.4 Production support, acceptance procedures and automation
	ALC_CMS.4 Problem tracking CM coverage
	ALC_DEL.1 Delivery procedures
	ALC_DVS.2 Sufficiency of security measures
	ALC_LCD.1 Developer defined life-cycle model
	ALC_TAT.1 Well-defined development tools
ASE: Security Target evaluation	ASE_CCL1 Conformance claims
	ASE_ECD.1 Extended components definition
	ASE_INT.1 ST introduction
	ASE_OBJ.2 Security objectives
	ASE_REQ.2 Derived security requirements
	ASE_SPD.1 Security problem definition
	ASE_TSS.1 TOE summary specification
ATE: Tests	ATE_COV.2 Analysis of coverage
	ATE_DPT.2 Testing: security enforcing modules
	ATE_FUN.1 Functional testing
	ATE_IND.2 Independent testing - sample
AVA: Vulnerability assessment	AVA_VAN.5 Advanced methodical vulnerability analysis

4205 **Note**

1. The TOE shall protect the assets against high attack potential. This includes intermediate storage in the chip as well as secure channel communications established using the Chip Authentication Protocol v.1 (OE.Prot_Logical_Travel_Document). If the TOE is operated in non-certified mode using the BAC-established communication channel, the confidentiality of the standard data shall be protected against attackers with at least Enhanced-Basic attack potential (AVA_VAN.3).

4210

Security Target 'CardOS V6.1 ID R1.0' Copyright © Eviden Germany GmbH. All rights reserved. **PUBLIC**

7.8 Security Requirements Rationale

7.8.1 Security Functional Requirements Coverage

The following table provides an overview for security functional requirements coverage.

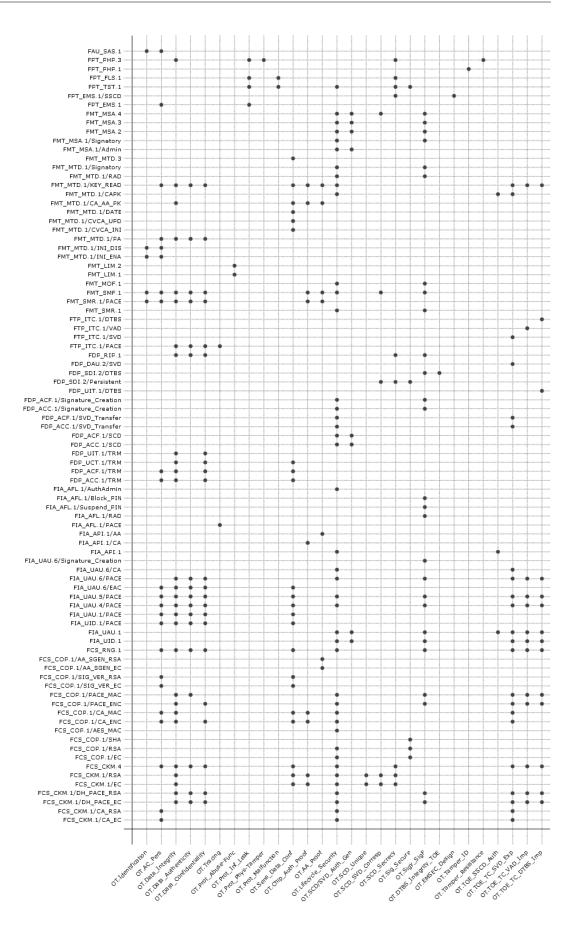


Fig. 7.1: Functional Requirement to TOE security objective mapping

7.8.2 TOE Security Requirements Sufficiency

OT.Identification (Identification of the TOE)

addresses the storage of Initialization and Pre-Personalization Data in its non-volatile memory, whereby they also include the IC Identification Data uniquely identifying the TOE's chip. This will be ensured by TSF according to FAU_SAS.1. The SFR FMT_MTD.1/INI_ENA allows only the Manufacturer to write Initialization and Pre-personalization Data (including the Personalization Agent key). The SFR FMT_MTD.1/INI_DIS requires the Personalization Agent to disable access to Initialization and Pre-personalization Data in the life cycle phase 'operational use'. The SFRs FMT_SMF.1 and FMT_SMR.1/PACE support the functions and roles related.

OT.AC_Pers (Access Control for Personalisation of logical MRTD)

- ⁴²²⁵ addresses the access control of the writing the logical travel document. The justification for the SFRs FAU_SAS.1, FMT_MTD.1/INI_ENA and FMT_MTD.1/INI_DIS arises from the justification for OT.Identification above with respect to the Pre-personalization Data. The write access to the logical travel document data are defined by the SFR FIA_UID.1/PACE, FIA_UAU.1/PACE, FDP_ACC.1/TRM and FDP_ACF.1/TRM in the same way: only the successfully authenticated
- Personalization Agent is allowed to write the data of the groups EF.DG1 to EF.DG16 of the logical travel document only once. FMT_MTD.1/PA covers the related property of OT.AC_Pers (writing S.OD and, in generally, personalization data). The SFR FMT_SMR.1/PACE lists the roles (including Personalization Agent) and the SFR FMT_SMF.1 lists the TSF management functions (including Personalization). The SFRs FMT_MTD.1/KEY_READ and FPT_EMS.1 restrict the access to the Personalization Agent Keys and the Chip Authentication Private Key.

The authentication of the terminal as Personalization Agent shall be performed by TSF according to SFR FIA_UAU.4/PACE and FIA_UAU.5/PACE.

If the Personalization Terminal want to authenticate itself to the TOE by means of the Terminal Authentication Protocol v.1 (after Chip Authentication v.1) with the Personalization Agent

⁴²⁴⁰ Keys the TOE will use TSF according to the FCS_RNG.1 (for the generation of the challenge), FCS_CKM.1/CA_EC or FCS_CKM.1/CA_RSA²⁸³ (for the derivation of the new session keys after Chip Authentication v.1), and FCS_COP.1/CA_ENC and FCS_COP.1/CA_MAC (for the ENC_MAC_ Mode secure messaging), FCS_COP.1/SIG_VER_EC or FCS_COP.1/SIG_VER_RSA²⁸⁴ (as part of the Terminal Authentication Protocol v.1) and FIA_UAU.6/EAC (for the re-authentication).

⁴²⁴⁵ If the Personalization Terminal wants to authenticate itself to the TOE by means of the Authentication Mechanism with Personalization Agent Key the TOE will use TSF according to the FCS_RNG.1 (for the generation of the challenge) and FCS_COP.1/CA_ENC (to verify the authentication attempt). The session keys are destroyed according to FCS_CKM.4 after use.

OT.Data_Integrity (Integrity of Data)

requires the TOE to protect the integrity of the logical travel document stored on the travel document's chip against physical manipulation and unauthorized writing. Physical manipulation is addressed by FPT_PHP.3. Logical manipulation of stored user data is addressed by (FDP_ACC.1/TRM, FDP_ACF.1/TRM):

Only the Personalization Agent is allowed to write the data in EF.DG1 to EF.DG16 of the logical travel document (FDP_ACF.1.2/TRM, rule 1) and terminals are not allowed to modify any of the data in EF.DG1 to EF.DG16 of the logical travel document (cf. FDP_ACF.1.4/TRM). FMT_ MTD.1/PA requires that SO_D containing signature over the User Data stored on the TOE and used for the Passive Authentication is allowed to be written by the Personalization Agent only and, hence, is to be considered as trustworthy. The Personalization Agent must identify and authenticate themselves according to FIA_UID.1/PACE and FIA_UAU.1/PACE before accessing

these data. FIA_UAU.4/PACE, FIA_UAU.5/PACE and FCS_CKM.4 represent some required

²⁸³ REFINEMENT FCS_CKM.1/CA_RSA is added to this ST
 ²⁸⁴ REFINEMENT FCS_COP.1/SIG_VER_RSA is added to this ST

specific properties of the protocols used. The SFR FMT_SMR.1/PACE lists the roles and the SFR ||PP0068 FMT_SMF.1|| lists the TSF management functions.

Unauthorized modifying of the exchanged data is addressed, in the first line, by FTP_ITC.1/PACE using FCS_COP.1/PACE_MAC. For PACE secured data exchange, a prerequisite for establishing this trusted channel is a successful PACE Authentication (FIA_UID.1/PACE, FIA_UAU.1/PACE) using FCS_CKM.1/DH_PACE_EC **and** FCS_CKM.1/DH_PACE_RSA²⁸⁵ and possessing the special properties FIA_UAU.5/PACE, FIA_UAU.6/PACE resp. FIA_UAU.6/EAC. The trusted channel is established using PACE, Chip Authentication v.1, and Terminal Authentication v.1. FDP_RIP.1 requires erasing the values of session keys (here: for K.MAC).

The TOE supports the inspection system detect any modification of the transmitted logical travel document data after Chip Authentication v.1. The SFR FIA_UAU.6/EAC and FDP_UIT.1/TRM requires the integrity protection of the transmitted data after Chip Authentication v.1 by means of secure messaging implemented by the cryptographic functions according to

⁴²⁷⁵ FCS_CKM.1/CA_EC **or** FCS_CKM.1/CA_RSA²⁸⁶ (for the generation of shared secret and for the derivation of the new session keys), and FCS_COP.1/CA_ENC and FCS_COP.1/CA_MAC for the ENC_MAC_Mode secure messaging. The session keys are destroyed according to FCS_CKM.4 after use.

The SFR FMT_MTD.1/CA_AA_PK and FMT_MTD.1/KEY_READ requires that the Chip Authentication Key cannot be written unauthorized or read afterward. The SFR FCS_RNG.1 represents a general support for cryptographic operations needed.

The SFR FCS_RNG.1 represents a general support for cryptographic operations needed.²⁸⁷

OT.Data_Authenticity (Authenticity of Data)

4290

4305

aims ensuring authenticity of the User- and TSF data (after the PACE Authentication) by enabling its verification at the terminal-side and by an active verification by the TOE itself.

This objective is mainly achieved by FTP_ITC.1/PACE using FCS_COP.1/PACE_MAC. A prerequisite for establishing this trusted channel is a successful PACE or Chip and Terminal Authentication v.1 (FIA_UID.1/PACE, FIA_UAU.1/PACE) using FCS_CKM.1/DH_PACE_EC **and** FCS_ CKM.1/DH_PACE_RSA²⁸⁸ resp. FCS_CKM.1/CA_EC **and** FCS_CKM.1/CA_RSA²⁸⁹ and possessing the special properties FIA_UAU.5/PACE, FIA_UAU.6/PACE resp. FIA_UAU.6/EAC.

FDP_RIP.1 requires erasing the values of session keys (here: for KMAC).

FIA_UAU.4/PACE, FIA_UAU.5/PACE and FCS_CKM.4 represent some required specific properties of the protocols used. The SFR FMT_MTD.1/KEY_READ restricts the access to the PACE passwords and the Chip Authentication Private Key.

⁴²⁹⁵ FMT_MTD.1/PA requires that S.OD containing signature over the User Data stored on the TOE and used for the Passive Authentication is allowed to be written by the Personalization Agent only and, hence, is to be considered as trustworthy.

The SFR FCS_RNG.1 represents a general support for cryptographic operations needed. The SFRs FMT_SMF.1 and FMT_SMR.1/PACE support the functions and roles related.

4300 OT.Data_Confidentiality (Confidentiality of Data)

aims that the TOE always ensures confidentiality of the User- and TSF-data stored and, after the PACE Authentication resp. Chip Authentication, of these data exchanged.

This objective for the data stored is mainly achieved by (FDP_ACC.1/TRM, FDP_ACF.1/TRM). FIA_UAU.4/PACE, FIA_UAU.5/PACE and FCS_CKM.4 represent some required specific properties of the protocols used.

²⁸⁵ REFINEMENT
 ²⁸⁶ REFINEMENT FCS_CKM.1/CA_RSA is added to this ST
 ²⁸⁷ REFINEMENT
 ²⁸⁸ REFINEMENT
 ²⁸⁹ REFINEMENT

This objective for the data exchanged is mainly achieved by FDP_UCT.1/TRM, FDP_UIT.1/TRM and FTP ITC.1/PACE using FCS COP.1/PACE ENC resp. FCS COP.1/CA ENC. A prerequisite for establishing this trusted channel is a successful PACE or Chip and Terminal Authentication v.1 (FIA_UID.1/PACE, FIA_UAU.1/PACE) using FCS_CKM.1/DH_PACE_EC and FCS_CKM.1/DH_

PACE RSA²⁹⁰ resp. FCS CKM.1/CA EC and FCS CKM.1/CA RSA²⁹¹ and possessing the special 4310 properties FIA UAU.5/PACE, FIA UAU.6/PACE resp. FIA UAU.6/EAC. FDP RIP.1 requires erasing the values of session keys (here: for K.enc). The SFR FMT MTD.1/KEY READ restricts the access to the PACE passwords and the Chip Authentication Private Key. FMT MTD.1/PA requires that SO_D containing signature over the User Data stored on the TOE and used for the Passive Authentication is allowed to be written by the Personalization Agent only and, hence, is to be

4315

4345

considered trustworthy.

The SFR FCS RNG.1 represents the general support for cryptographic operations needed. The SFRs FMT SMF.1 and FMT SMR.1/PACE support the functions and roles related.

OT.Sens_Data_Conf (Confidentiality of sensitive biometric reference data)

- is enforced by the Access Control SFP defined in FDP ACC.1/TRM and FDP ACF.1/TRM allowing 4320 the data of EF.DG3 and EF.DG4 only to be read by successfully authenticated Extended Inspection System being authorized by a valid certificate according FCS COP.1/SIG VER EC or FCS COP.1/SIG VER RSA²⁹².
- The SFRs FIA UID.1/PACE and FIA UAU.1/PACE require the identification and authentication of the inspection systems. The SFR FIA UAU.5/PACE requires the successful Chip Authenti-4325 cation (CA) v.1 or PACE Chip Authentication Mapping before any authentication attempt as Extended Inspection System. During the protected communication following the CA v.1 the reuse of authentication data is prevented by FIA_UAU.4/PACE. The SFR FIA_UAU.6/EAC and FDP_UCT.1/TRM requires the confidentiality protection of the transmitted data after Chip
- Authentication v.1 by means of secure messaging implemented by the cryptographic func-4330 tions according to FCS RNG.1 (for the generation of the terminal authentication challenge), FCS CKM.1/CA EC and FCS CKM.1/CA RSA²⁹³ (for the generation of shared secret and for the derivation of the new session keys), and FCS_COP.1/CA_ENC and FCS_COP.1/CA_MAC for the ENC MAC Mode secure messaging. The session keys are destroyed according to FCS CKM.4
- after use. The SFR FMT MTD.1/CA AA PK and FMT MTD.1/KEY READ requires that the Chip 4335 Authentication Key cannot be written unauthorized or read afterward.

To allow a verification of the certificate chain as in FMT MTD.3 the CVCA's public key and certificate as well as the current date are written or update by authorized identified role as of FMT MTD.1/CVCA INI, FMT MTD.1/CVCA UPD and FMT MTD.1/DATE.

OT.Chip Auth Proof (Proof of the travel document's chip authenticity) 4340

is ensured by the Chip Authentication Protocol v.1 provided by FIA API.1/CA proving the identity of the TOE. The Chip Authentication Protocol v.1 defined by FCS CKM.1/CA EC and FCS CKM.1/CA RSA²⁹⁴ is performed using a TOE internally stored confidential private key as required by FMT MTD.1/CA AA PK and FMT MTD.1/KEY READ. The Chip Authentication Protocol v.1 [BSI-TR-03110-1-V220] requires additional TSF according to FCS CKM.1/CA EC and FCS_CKM.1/CA_RSA²⁹⁵ (for the derivation of the session keys), FCS_COP.1/CA_ENC and FCS_ COP.1/CA MAC (for the ENC MAC Mode secure messaging).

The SFRs FMT_SMF.1 and FMT_SMR.1/PACE support the functions and roles related.

290 REFINEMENT ²⁹¹ REFINEMENT ²⁹² REFINEMENT FCS_COP.1/SIG_VER_RSA is added to this ST ²⁹³ REFINEMENT ²⁹⁴ REFINEMENT ²⁹⁵ REFINEMENT

The SFR FMT_MTD.1/CA_AA_PK requires that the Chip Authentication Key used for Chip 4350 Authentication Protocol v.1 cannot be imported unauthorized.²⁹⁶

OT.AA_Proof (Proof of the travel document's chip authenticity)

is ensured by the Active Authentication Protocol provided by FIA_API.1/AA proving the identity of the TOE. The Active Authentication Protocol is performed using a TOE internally stored confidential private key as required by FMT_MTD.1/CA_AA_PK and FMT_ MTD.1/KEY_READ. The Active Authentication Protocol [ICAO-9303-2015] requires additional TSF according to FCS_COP.1/AA_SGEN_EC and FCS_COP.1/AA_SGEN_RSA (for the generation ot the digital signatures).

The SFRs FMT_SMF.1 and FMT_SMR.1/PACE support the functions and roles related.

The SFR FMT_MTD.1/CA_AA_PK requires that the Active Authentication Key used for Active Authentication Protocol cannot be imported unauthorized.

OT.Prot_Abuse-Func (Protection against Abuse of Functionality)

is ensured by the SFR FMT_LIM.1 and FMT_LIM.2 which prevent misuse of test functionality of the TOE or other features which may not be used after TOE Delivery.

OT.Prot_Inf_Leak (Protection against Information Leakage)

- requires the TOE to protect confidential TSF data stored and/or processed in the travel document's chip against disclosure
 - by measurement and analysis of the shape and amplitude of signals or the time between events found by measuring signals on the electromagnetic field, power consumption, clock, or I/O lines which is addressed by the SFR FPT_EMS.1,
- by forcing a malfunction of the TOE which is addressed by the SFR FPT_FLS.1 and FPT_ TST.1, and/or
 - by a physical manipulation of the TOE which is addressed by the SFR FPT_PHP.3.

OT.Tracing (Tracing travel document)

aims that the TOE prevents gathering TOE tracing data by means of unambiguous identifying the travel document remotely through establishing or listening to a communication via the contactless interface of the TOE without a priori knowledge of the correct values of shared passwords (CAN, MRZ). This objective is achieved as follows:

- (i) while establishing PACE communication with CAN or MRZ (non-blocking authorization data) by FIA_AFL1/PACE;
- (ii) for listening to PACE communication (is of importance for the current ST, since S.OD is card-individual) FTP_ITC.1/PACE.

OT.Prot_Phys-Tamper (Protection against Physical Tampering)

is covered by the SFR FPT_PHP.3.

OT.Prot_Malfunction (Protection against Malfunctions)

4385 is covered by

296 REFINEMENT

- (i) the SFR FPT_TST.1 which requires self tests to demonstrate the correct operation and tests of authorized users to verify the integrity of TSF data and TSF code, and
- (ii) the SFR FPT_FLS.1 which requires a secure state in case of detected failure or operating conditions possibly causing a malfunction.

4390 OT.Lifecycle_Security (Lifecycle security) is provided by the SFRs

- FCS_CKM.1/EC (for EC SCD/SVD generation),
- FCS_CKM.1/RSA (for RSA SCD/SVD generation),
- FCS_COP.1/EC (for SCD usage using EC),
- $\cdot\,$ FCS_COP.1/RSA (for SCD usage using RSA) and
- FCS_CKM.4 (for SCD destruction)

ensuring cryptographically secure life cycle of the SCD.

The SCD/SVD generation is controlled by TSF according to

- FDP_ACC.1/SCD/SVD_Generation and
- FDP_ACF.1/SCD/SVD_Generation.
- 4400 The SVD transfer for certificate generation is controlled by TSF according to
 - FDP_ACC.1/SVD_Transfer and
 - FDP_ACF.1/SVD_Transfer.

The SCD usage is ensured by access control

- FDP_ACC.1/Signature_Creation,
- FDP_ACF.1/Signature_Creation,

which is based on the security attribute secure TSF management according to

- FMT_MOF.1,
- FMT_MSA.1/Admin,
- FMT_MSA.1/Signatory,
- 4410 FMT_MSA.2,
 - FMT_MSA.3,
 - FMT_MSA.4,
 - FMT_MTD.1/RAD,
 - FMT_MTD.1/Signatory,
- FMT_SMF.1 and
 - FMT_SMR.1.

The test functions

FPT_TST.1

provides failure detection throughout the life cycle.

- (Life cycle security) in the Phase "Usage/Preparation" is provided by the SFRs
 - FCS_COP.1/AES_MAC,
 - FIA_UID.1,
 - FIA_UAU.1,

 FIA_AFL.1/AuthAdmin provides protection against brute force attacks against authentication.

(Life cycle security) in the Phase "Usage/Operational" is provided by the SFRs which essentially reflect the fact that the eSign application uses the PACE and Chip Authentication as elementary mechanisms to control the access to the application. The general access control to EF.CardSecurity (references to FDP_ACx.1/TRM) arises from the fact that this EF contains the public key needed to authenticate the SSCD.

• FCS_CKM.1/DH_PACE_EC,

- FCS_CKM.1/DH_PACE_RSA,
- FCS_CKM.1/CA_EC,
- FCS_CKM.1/CA_RSA,

FCS_CKM.4 (for session key destruction),

- FCS_COP.1/PACE_ENC,
- · FCS_COP.1/PACE_MAC,
- FCS_COP.1/CA_ENC,
- FCS_COP.1/CA_MAC,

• FCS RNG.1,

4425

4430

4435

- · FDP_ACC.1/TRM,
- · FDP_ACF.1/TRM,
- FIA_UID.1,
- FIA_UAU.1,
- 4445
- FIA_UAU.4/PACE,
- FIA_UAU.5/PACE,
- FIA_UAU.6/PACE,
- FIA_UAU.6/CA,
- FIA_API.1,
- FMT_MTD.1/KEY_READ,
 - FMT_MTD.1/CAPK.

SCD destruction (FCS_CKM.4) can be performed on request of the signatory by the administrator or by the signatory itself by irreversibly blocking the PIN and the (optional) PUK.

OT.SCD/SVD_Auth_Gen (Authorised SCD/SVD generation) addresses that generation of a SCD/SVD pair requires proper user authentication. The TSF specified by

- FIA_UID.1 and
- FIA_UAU.1

provide user identification and user authentication prior to enabling access to authorized functions. The SFR

4460

- FDP_ACC.1/SCD/SVD_Generation and
 - \cdot FDP_ACF.1/SCD/SVD_Generation

provide access control for the SCD/SVD generation. The security attributes of the authenticated user are provided by

• FMT_MSA.1/Admin,

• FMT_MSA.2 and

• FMT_MSA.3

for static attribute initialization. The SFR

• FMT_MSA.4

defines rules for inheritance of the security attribute "SCD operational" of the SCD.

⁴⁴⁷⁰ OT.SCD_Unique (Uniqueness of the signature creation data) implements the requirement of practically unique SCD as laid down in Annex III of the Directive, paragraph 1(a), which is provided by the cryptographic algorithms specified by

- FCS_CKM.1/EC and
- FCS_CKM.1/RSA.
- ⁴⁴⁷⁵ OT.SCD_SVD_Corresp (Correspondence between SVD and SCD) addresses that the SVD corresponds to the SCD implemented by the TOE. This is provided by the algorithms specified by
 - FCS_CKM.1/EC and
 - FCS_CKM.1/RSA
- 4480 to generate corresponding SVD/SCD pairs. The security functions specified by
 - FDP_SDI.2/Persistent

ensure that the keys are not modified, so to retain the correspondence. Moreover, the SCD Identifier allows the environment to identify the SCD and to link it with the appropriate SVD. The management functions identified by

- FMT_SMF.1 and by
 - FMT_MSA.4

allow R.Admin to modify the default value of the security attribute SCD Identifier.

OT.SCD_Secrecy (Secrecy of the signature creation data) is provided by the security functions specified by the following SFRs.

- FCS_CKM.1/EC and
 - FCS_CKM.1/RSA

ensure the use of secure cryptographic algorithms for SCD/SVD generation. Cryptographic quality of SCD/SVD pair shall prevent disclosure of SCD by cryptographic attacks using the publicly known SVD.

- ⁴⁴⁹⁵ The security functions specified by
 - FDP_RIP.1 and
 - FCS_CKM.4

ensure that residual information on SCD is destroyed after the SCD has been used for signature creation and that destruction of SCD leaves no residual information.

- ⁴⁵⁰⁰ The security functions specified by
 - FDP_SDI.2/Persistent

ensure that no critical data is modified which could alter the efficiency of the security functions or leak information of the SCD.

• FPT_TST.1

4505 tests the working conditions of the TOE and

• FPT_FLS.1

guarantees a secure state when integrity is violated and thus assures that the specified security functions are operational. An example where compromising error conditions are countered by FPT_FLS.1 is fault injection for differential fault analysis (DFA).

• FPT_EMS.1/SSCD and

• FPT_PHP.3

require additional security features of the TOE to ensure the confidentiality of the SCD.

OT.Sig_Secure (Cryptographic security of the electronic signature) is provided by the cryptographic algorithms specified by

- FCS_COP.1/EC,
 - FCS_COP.1/RSA and
 - FCS_COP.1/SHA

which ensures the cryptographic robustness of the signature algorithms,

FDP_SDI.2/Persistent

4520 corresponds to the integrity of the SCD implemented by the TOE and

• FPT_TST.1

4525

4540

ensures self-tests ensuring correct signature creation.

FCS_COP.1/SHA is used before FCS_COP.1/EC and FCS_COP.1/RSA if DTBS or an intermediate hash value with the remainder of DTBS (last round hash value) is sent to the TOE for signature creation.

OT.Sigy_SigF (Signature creation function for the legitimate signatory only) is provided by an SFR for identification, authentication and access control.

- \cdot FIA_UAU.1 and
- FIA_UID.1
- ensure that no signature creation function can be invoked before the signatory is identified and authenticated.

The security functions specified by

- FMT_MTD.1/RAD and
- FMT_MTD.1/Signatory
- 4535 manage the authentication function.
 - FIA_AFL.1/RAD

provides protection against a number of attacks, such as cryptographic extraction of residual information, or brute force attacks against authentication.

- FIA_AFL1/PACE provides protection against brute force attacks against authentication.
- FIA_AFL.1/Suspend_PIN provides protection against denial-of-service attacks.
 - FIA_AFL.1/Block_PIN provides protection against brute force attacks against authentication.

The security functions specified by

- FDP_SDI.2/DTBS
- ensures the integrity of stored DTBS and
 - FDP_RIP.1

prevents misuse of any resources containing the SCD after de-allocation (e.g. after the signature creation process).

The security functions specified by

- FDP_ACC.1/Signature_Creation and
 - FDP_ACF.1/Signature_Creation

provide access control based on the security attributes managed according to the SFRs

- FMT_MTD.1/Signatory,
- FMT_MSA.2,
- FMT_MSA.3 and
 - FMT_MSA.4.

The SFRs

- FMT_SMF.1 and
- FMT_SMR.1
- list these management functions and the roles. These ensure that the signature process is restricted to the signatory.
 - FMT_MOF.1

restricts the ability to enable the signature creation function to the signatory.

- FMT_MSA.1/Signatory
- ⁴⁵⁶⁵ restricts the ability to modify the security attributes SCD operational to the signatory.

In the Phase "Usage/Operational" Signature creation function for the legitimate signatory only is additionally provided by the SFRs, which essentially reflects that the PACE protocol is used to protect the signature creation function.

- FCS_CKM.1/DH_PACE_RSA,
- FCS_CKM.1/DH_PACE_EC,
 - FCS_COP.1/PACE_ENC,
 - FCS_COP.1/PACE_MAC,
 - FCS_RNG.1,
 - FDP_UCT.1/TRM,
- 4575 FDP_UIT.1/TRM,

4580

- FIA_UID.1,
- FIA UAU.1,
- FIA_UAU.4/PACE,
- FIA_UAU.5/PACE,
- FIA_UAU.6/PACE and
 - FIA_UAU.6/Signature_Creation

OT.DTBS_Integrity_TOE (DTBS/R integrity inside the TOE) ensures that the DTBS/R is not altered by the TOE. The integrity functions specified by

FDP_SDI.2/DTBS

require that the DTBS/R has not been altered by the TOE.

OT.EMSEC_Design (Provide physical emanations security) covers that no intelligible information is emanated. This is provided by

- FPT_EMS.1/SSCD and
- FPT_EMS.1.

4590 OT.Tamper_ID (Tamper detection) is provided by

• FPT PHP.1

by the means of passive detection of physical attacks.

OT.Tamper_Resistance (Tamper resistance) is provided by

- FPT_PHP.3
- 4595 to resist physical attacks.

OT.TOE_SSCD_Auth (Authentication proof as SSCD) requires the TOE to provide security mechanisms to identify and to authenticate themselves as SSCD²⁹⁷, which is directly provided by

• FIA_API.1.

4600 The SFR

4605

• FIA_UAU.1

allows (additionally to PP SSCD KG) establishment of the trusted channel before (human) user is authenticated.

Furthermore

FMT_MTD.1/CAPK

provides the Chip Authentication private key.

OT.TOE_TC_SVD_Exp (TOE trusted channel for SVD export) requires the TOE to provide a trusted channel to the CGA to protect the integrity of the SVD exported to the CGA²⁹⁸, which is directly provided by

 \cdot the SVD transfer for certificate generation controlled by TSF according to

- FDP_ACC.1/SVD_Transfer and
- FDP_ACF.1/SVD_Transfer.
- The SFR
 - FDP_DAU.2/SVD
- requires the TOE to provide CGA with the ability to verify evidence of the validity of the SVD and the identity of the user that generated the evidence.

CGA

CCA

²⁹⁷ This security objective only applies in case a communication channel to the CGA (via trusted channel) in the Life Cycle Phase "Usage/Operational" is needed.

²⁹⁸ The TOE provides a communication channel to the CGA (via trusted channel) only in the Life Cycle Phase "Usage/Operational".

- The SFR
 - FTP_ITC.1/SVD

requires the TOE to provide a trusted channel to the CGA.

- ⁴⁶²⁰ The functionality for integrity and confidentiality is provided by the following SFRs, which reflects that the PACE and CA protocols are used to establish the trusted channel to the CGA.
 - FCS_CKM.1/DH_PACE_RSA,
 - FCS_CKM.1/DH_PACE_EC,
 - FCS_CKM.1/CA_RSA,
- ⁴⁶²⁵ FCS_CKM.1/CA_EC,
 - FCS_CKM.4 (for session key destruction),
 - FCS_COP.1/PACE_ENC,
 - · FCS_COP.1/PACE_MAC,
 - FCS_COP.1/CA_ENC,
- FCS_COP.1/CA_MAC,
 - FCS_RNG.1,
 - · FDP_ACC.1/TRM,
 - · FDP_ACF.1/TRM,
 - · FDP_UCT.1/TRM,
- 4635 FDP_UIT.1/TRM,
 - FIA_UID.1,
 - FIA_UAU.1,
 - FIA_UAU.4/PACE,
 - FIA_UAU.5/PACE,
- FIA_UAU.6/PACE,
 - FIA_UAU.6/CA,
 - FMT_MTD.1/KEY_READ and
 - FMT_MTD.1/CAPK.

FDP_RIP.1 requires erasing the values of session keys

4645 OT.TOE_TC_VAD_Imp (Trusted channel of TOE for VAD import) is provided by

• FTP_ITC.1/VAD

to provide a trusted channel to protect the VAD provided by the HID to the TOE.

The functionality for integrity and confidentiality is provided by the following SFRs which essentially reflects that the PACE protocol is used to protect the VAD

- 4650
- FCS_CKM.1/DH_PACE_RSA,
- FCS_CKM.1/DH_PACE_EC,
- FCS_CKM.4 (for session key destruction),
- FCS_COP.1/PACE_ENC,
- FCS_COP.1/PACE_MAC,

SCA

- FCS_RNG.1,
 - FDP_UCT.1/TRM,
 - FDP_UIT.1/TRM,
 - FIA_UAU.1,
 - FIA_UAU.4/PACE,
- 4660
- FIA_UAU.5/PACE,
 FIA_UAU.6/PACE and
- FMT MTD.1/KEY READ.

FDP_RIP.1 requires erasing the values of session keys

OT.TOE_TC_DTBS_Imp (Trusted channel of TOE for DTBS import) is provided by

SCA

• FTP_ITC.1/DTBS

to provide a trusted channel to protect the DTBS provided by the SCA to the TOE and by

FDP_UIT.1/DTBS

which requires the TSF to verify the integrity of the received DTBS.

The functionality for integrity and confidentiality is provided by the following SFRs which essentially reflects that the DTBS is protected using the PACE protocol.

- FCS_CKM.1/DH_PACE_RSA,
- FCS_CKM.1/DH_PACE_EC,
- FCS_CKM.4 (for session key destruction),
- FCS_COP.1/PACE_ENC,
- FCS_COP.1/PACE_MAC,
 - FCS_RNG.1,
 - FDP_UCT.1/TRM,
 - FDP_UIT.1/TRM,
 - FIA_UID.1,
- FIA_UAU.1,
 - FIA_UAU.4/PACE,
 - FIA_UAU.5/PACE,
 - FIA_UAU.6/PACE and
 - FMT_MTD.1/KEY_READ.
- ⁴⁶⁸⁵ FDP_RIP.1 requires erasing the values of session keys

7.9 Satisfaction of Dependencies of Security Requirements

The dependency analysis for the security functional requirements shows that the basis for mutual support and internal consistency between all defined functional requirements is satisfied. All dependencies between the chosen functional components are analyzed, and non-dissolved dependencies are appropriately explained.

Please note that

4690

• the dependency analysis for SFRs taken over from [BSI-CC-PP-0068-V2-2011-MA-01] has directly been made within the description of each SFR in chapter Security Functional Requirements for the TOE and

• these SFRs are not listed in the following table.

Table 7.9 shows the dependencies between the SFR of the TOE.

Functional requirements	Dependencies	Satisfied by	
FCS_CKM.1/CA_EC	[FCS_CKM.2 or FCS_ COP.1], FCS_CKM.4	COP.1/CA_MAC, FCS_ CKM.4	
FCS_CKM.1/CA_RSA	[FCS_CKM.2 or FCS_ COP.1], FCS_CKM.4	FCS_COP.1/CA_ENC, FCS_ COP.1/CA_MAC, FCS_ CKM.4	
FCS_CKM.1/EC	[FCS_CKM.2 or FCS_ COP.1], FCS_CKM.4	CKM.4	
FCS_CKM.1/RSA	[FCS_CKM.2 or FCS_ COP.1], FCS_CKM.4	CKM.4	
FCS_CKM.1/DH_PACE_EC	[FCS_CKM.2 or FCS_ COP.1], FCS_CKM.4	FCS_COP.1/PACE_MAC, FCS_CKM.4	
FCS_CKM.1/DH_PACE_RSA	[FCS_CKM.2 or FCS_ COP.1], FCS_CKM.4	FCS_COP.1/PACE_ENC, FCS_COP.1/PACE_MAC, FCS_CKM.4	
FCS_CKM.4	[FDP_ITC.1 or FDP_ITC.2 or FCS_CKM.1]	FCS_CKM.1/DH_PACE_ EC, FCS_CKM.1/CA_EC, FCS_CKM.1/DH_PACE_ RSA, FCS_CKM.1/CA_RSA	
FCS_COP.1/CA_ENC	[FDP_ITC.1 or FDP_ITC.2 or FCS_CKM.1], FCS_ CKM.4		
FCS_COP.1/CA_MAC	[FDP_ITC.1 or FDP_ITC.2 or FCS_CKM.1], FCS_ CKM.4		
FCS_COP.1/SIG_VER_EC	[FDP_ITC.1 or FDP_ITC.2 or FCS_CKM.1], FCS_ CKM.4		
FCS_COP.1/SIG_VER_RSA	[FDP_ITC.1 or FDP_ITC.2 or FCS_CKM.1], FCS_ CKM.4		
FCS_COP.1/AA_SGEN_RSA	[FDP_ITC.1 or FDP_ITC.2 or FCS_CKM.1], FCS_ CKM.4	FCS_CKM.4	
FCS_COP.1/AA_SGEN_EC	[FDP_ITC.1 or FDP_ITC.2 or FCS_CKM.1], FCS_ CKM.4		
		continues on next page	

Table 7.9: Dependencies between the SFR for the TOE

Functional requirements	continued from previous p Dependencies	Satisfied by
FCS COP.1/EC	[FDP_ITC.1 or FDP_ITC.2	
	or FCS_CKM.1], FCS	
	CKM.4	
FCS_COP.1/RSA	[FDP ITC.1 or FDP ITC.2	FCS CKM.1/RSA, FCS
	or FCS_CKM.1], FCS_	
	CKM.4	
FCS_COP.1/SHA	[FDP_ITC.1 or FDP_ITC.2	see Justification 3 below
_	or FCS_CKM.1], FCS_	
	CKM.4	
FCS_COP.1/PACE_ENC	[FDP_ITC.1 or FDP_ITC.2	
	or FCS_CKM.1], FCS_	
	CKM.4	PACE_RSA, FCS_CKM.4
FCS_COP.1/PACE_MAC	[FDP_ITC.1 or FDP_ITC.2	
	or FCS_CKM.1], FCS_	
	CKM.4	PACE_RSA, FCS_CKM.4
FCS_COP.1/AES_MAC		see Justification 4 below
	or FCS_CKM.1], FCS_	FCS_CKM.4
	CKM.4	
FCS_RNG.1 FIA_UID.1 ²⁹⁹	No dependencies	n.a.
	No dependencies	n.a.
	FIA_UID.1	FIA_UID.1
FIA_UAU.6/PACE	No dependencies	n.a.
FIA_UAU.6/CA	No dependencies	n.a.
FIA_AFL.1/RAD	FIA_UAU.1	FIA_UAU.1
FIA_AFL.1/PACE	FIA_UAU.1	FIA_UAU.1/PACE
FIA_AFL.1/Suspend_PIN	FIA_UAU.1	FIA_UAU.1
FIA_AFL.1/Block_PIN	FIA_UAU.1	FIA_UAU.1
FIA_AFL.1/AuthAdmin	FIA_UAU.1	FIA_UAU.1
FIA_API.1	No dependencies	n.a.
FIA_UID.1/PACE	No dependencies	n.a.
FIA_UAU.1/PACE	FIA_UID.1	FIA_UID.1/PACE
FIA_UAU.4/PACE	No dependencies	n.a.
FIA_UAU.5/PACE	No dependencies	n.a.
FIA_UAU.6/EAC	No dependencies	n.a.
FIA_API.1/CA	No dependencies	n.a.
FIA_API.1/AA	No dependencies	n.a.
FDP_ACC.1/TRM	FDP_ACF.1	FDP_ACF.1/TRM
FDP_ACF.1/TRM	FDP_ACC.1, FMT_MSA.3	FDP_ACC.1/TRM, see Jus
		tification 1 below
FDP_ACC.1/SCD/SVD_Generation	FDP_ACF.1	FDP_ACF.1/SCD/SVD_
		Generation
FDP_ACF.1/SCD/SVD_Generation	FDP_ACF.1, FMT_MSA.3	FDP_ACC.1/SCD/SVD_
		Generation, FMT_MSA.3
FDP_ACC.1/SVD_Transfer	FDP_ACF.1	FDP_ACF.1/SVD_Transfer
FDP_ACF.1/SVD_Transfer	FDP_ACF.1, FMT_MSA.3	FDP_ACC.1/SVD_
FDD ACC1/Signatives Creation		Transfer, FMT_MSA.3
FDP_ACC.1/Signature_Creation	FDP_ACF.1	FDP_ACF.1/Signature_ Creation
EDD ACE1/Signature Creation		
FDP_ACF.1/Signature_Creation	FDP_ACF.1, FMT_MSA.3	FDP_ACC.1/Signature_

Functional requirements	Dependencies	Satisfied by
FDP_UCT.1/TRM	[FTP_ITC.1 or FTP_TRP.1], [FDP_ACC.1 or FDP_IFC.1]	ITC.1/VAD, F1 ITC.1/DTBS, FE ACC.1/TRM
FDP_UIT.1/TRM	[FTP_ITC.1 or FTP_TRP.1], [FDP_ACC.1 or FDP_IFC.1]	FTP_ITC.1/SVD, F1 ITC.1/VAD, F1 ITC.1/DTBS, FE ACC.1/TRM
FDP_UIT.1/DTBS	[FTP_ITC.1 or FTP_TRP.1], [FDP_ACC.1 or FDP_IFC.1]	FTP_ITC.1/DTBS, FE ACC.1/Signature_ Creation
FDP_RIP.1	No dependencies	n.a.
FDP_SDI.2/Persistent	No dependencies	n.a.
FDP_SDI.2/DTBS	No dependencies	n.a.
FDP DAU.2/SVD	FIA UID.1	FIA UID.1
FMT_SMR.1	FIA UID.1	FIA_UID.1
FMT_SMF.1	No dependencies	n.a.
FMT_MOF.1	FMT SMR.1, FMT SMF.1	FMT SMR.1, FMT SMF
FMT_MSA.1/Admin	[FDP_ACC.1 or FDP_IFC.1], FMT_SMR.1, FMT_SMF.1	FDP_ACC.1/SCD/SVD_ Generation, FMT_SM FMT_SMF.1
FMT_MSA.1/Signatory	[FDP_ACC.1 or FDP_IFC.1], FMT_SMR.1, FMT_SMF.1	FDP_ACC.1/Signature Creation, FMT_SM FMT_SMF.1
FMT_MSA.2	[FDP_ACC.1 or FDP_IFC.1], FMT_SMR.1, FMT_MSA.1	FDP_ACC.1/SCD/SVD_ Generation, FE ACC.1/Signature_ Creation, FMT_SM FMT_MSA.1/Admin, FN MSA.1/Signatory
FMT_MSA.3	FMT_SMR.1, FMT_MSA.1	FMT_SMR.1, FN MSA.1/Admin, FN MSA.1/Signatory
FMT_MSA.4	[FDP_ACC.1 or FDP_IFC.1]	FDP_ACC.1/SCD/SVD_ Generation, FD ACC.1/Signature_ Creation
FMT_MTD.1/RAD	FMT_SMF.1, FMT_SMR.1	FMT_SMF.1, FMT_SMR
FMT_MTD.1/Signatory	FMT_SMF.1, FMT_SMR.1	FMT_SMF.1, FMT_SMR
FMT_MTD.1/KEY_READ	FMT_SMF.1, FMT_SMR.1	FMT_SMF.1, FN SMR.1/PACE
FMT_MTD.1/CAPK	FMT_SMF.1, FMT_SMR.1	FMT_SMF.1, FN SMR.1/PACE
FMT_SMR.1/PACE	FIA_UID.1	FIA_UID.1/PACE
FMT_LIM.1	FMT_LIM.2	FMT_LIM.2
FMT_LIM.2	FMT_LIM.1	FMT_LIM.1
FMT_MTD.1/CVCA_INI	FMT_SMF.1, FMT_SMR.1	FMT_SMF.1, FN SMR.1/PACE
FMT_MTD.1/CVCA_UPD	FMT_SMF.1, FMT_SMR.1	FMT_SMF.1, FN SMR.1/PACE
FMT_MTD.1/DATE	FMT_SMF.1, FMT_SMR.1	FMT_SMF.1, FN SMR.1/PACE

Functional requirements	Dependencies	Satisfied by
FMT_MTD.1/CA_AA_PK	FMT_SMF.1, FMT_SMR.1	FMT_SMF.1, FMT_ SMR.1/PACE
FMT_MTD.1/PA	FMT_SMF.1, FMT_SMR.1	FMT_SMF.1, FMT_ SMR.1/PACE
FMT_MTD.3	FMT_MTD.1	FMT_MTD.1/CVCA_INI and FMT_MTD.1/CVCA_ UPD
FPT_EMS.1	No dependencies	n.a.
FPT_EMS.1/SSCD	No dependencies	n.a.
FPT_FLS.1	No dependencies	n.a.
FPT_PHP.1	No dependencies	n.a.
FPT_PHP.3	No dependencies	n.a.
FPT_TST.1	No dependencies	n.a.
FTP_ITC.1/SVD	No dependencies	n.a.
FTP_ITC.1/VAD	No dependencies	n.a.
FTP_ITC.1/DTBS	No dependencies	n.a.

Table 79 - continued from previous page

Justification for non-satisfied dependencies between the SFR for TOE:

- 4700
- 1. The access control TSF according to FDP_ACF.1/TRM uses security attributes which are defined during the personalization and are fixed over the whole life time of the TOE. No management of these security attribute (i.e. SFR FMT MSA.1 and FMT MSA.3) is necessary here.
 - (i) Dependency FCS_CKM.1 is not useful since all keys for Terminal Authentication 2. are generated outside of the TOE, see A.Auth_PKI (PKI for Inspection Systems).
- (ii) Dependencies "FDP_ITC.1 Import of user data without security attributes" and 4705 "FDP ITC.2 Import of user data with security attributes" are not necessary because all keys are written using FMT MTD.1/CVCA INI (Management of TSF data - Initialization of CVCA Certificate and Current Date) regardless whether the keys are EC or RSA keys.³⁰¹
- 3. Justification of "FCS COP.1/SHA" can be found in FCS COP.1/SHA (Cryptographic opera-4710 tion – Hash calculation).
 - 4. Justification of "FCS COP.1/AES MAC" can be found in FCS COP.1/AES MAC (Cryptographic operation - MACing with AES)
 - 5. The Chip Authentication and Active Authentication Keys are permanently stored during personalisation in accordance to FMT MTD.1/CA AA PK. Therefore, no key generation or import policy is needed.

4715

²⁹⁹ This SFR is amended with an item from [BSI-CC-PP-0068-V2-2011-MA-01].

³⁰⁰ This SFR is amended with items from PP SSCD KG TCCGA, PP SSCD KG TCSCA and [BSI-CC-PP-0068-V2-2011-MA-011.

³⁰¹ REFINEMENT

7.10 Rationale for Chosen Security Assurance Requirements

Assurance requirements	Dependencies	Satisfied by
EAL4 package	(dependencies of EAL4 package are not repro- duced here)	By construction, all de- pendencies are satisfied in a CC EAL package
ALC_DVS.2	No dependencies	
AVA_VAN.5	ADV_TDS.3, ADV_IMP.1,	ADV_ARC.1, ADV_FSP.4, ADV_TDS.3, ADV_IMP.1, AGD_OPE.1, AGD_PRE.1, ATE_DPT.1 (all are in- cluded in EAL4 package)
ATE_DPT.2	ADV_ARC.1, ADV_TDS.3, ATE_FUN.1	All of these are met or ex- ceeded in the EAL4 assur- ance package.

Table 7.10: Satisfaction of dependencies of security assurance requirements

The assurance level for PP SSCD KG, PP SSCD KG TCCGA and PP SSCD KG TCSCA is EAL4 augmented. EAL4 allows a developer to attain a reasonably high assurance level without the need for highly specialized processes and practices. It is considered to be the highest level that could be applied to an existing product line without undue expense and complexity. As such, EAL4 is appropriate for commercial products that can be applied to moderate to high security functions. The TOE described in this ST is just such a product. Augmentation results from the selection of:

- ALC_DVS.2 which provides a higher assurance of the security of the travel document's development and manufacturing especially for the secure handling of the travel document's material.
 - ATE_DPT.2 which provides a higher assurance than the pre-defined EAL4 package due to requiring the functional testing of SFR-enforcing modules.
- AVA_VAN.5 which provides a higher assurance of the security by vulnerability analysis to assess the resistance to penetration attacks performed by an attacker possessing a high attack potential.

The TOE is intended to function as

4725

- \cdot an ePassport (with user data stored in an ICAO-compliant ePass application) or
- a SSCD (with user data stored in an eSign application) or
 - an eID (with user data stored in an ICAO compliant ePass, an eSign and optionally other eID applications).

Due to the nature of its intended application, i.e. the TOE may be issued to users and may not be directly under the control of trained and dedicated administrators. As a result, it is imperative that misleading, unreasonable and conflicting guidance is absent from the guidance documentation, and that secure procedures for all modes of operation have been addressed. Insecure states should be easy to detect.

The TOE shall be shown to be highly resistant to penetration attacks.

The requirements of the claimed protection profiles are met or exceeded and the dependencies are fulfilled as shown in Table 7.10.

7.11 Security Requirements - Mutual Support and Internal Consistency

4750

4765

4770

The following part of the security requirements rationale shows that the set of security requirements for the TOE consisting of the security functional requirements (SFRs) and the security assurance requirements (SARs) together form a mutually supportive and internally consistent whole.

The analysis of the TOE's security requirements with regard to their mutual support and internal consistency demonstrates:

The dependency analysis in section *Satisfaction of Dependencies of Security Requirements* for the security functional requirements shows that the basis for mutual support and internal consistency between all defined functional requirements is satisfied. All dependencies between the chosen functional components are analyzed, and non-satisfied dependencies are appropriately explained.

All subjects and objects addressed by more than one SFR in section Security Functional Requirements for the TOE are also treated in a consistent way: the SFRs impacting them do not require any contradictory property and behaviour of these 'shared' items.

The assurance class EAL4 is an established set of mutually supportive and internally consistent assurance requirements. The dependency analysis for the sensitive assurance components in section *Rationale for Chosen Security Assurance Requirements* shows that the assurance requirements are mutually supportive and internally consistent as all (sensitive) dependencies are satisfied and no inconsistency appears.

Inconsistency between functional and assurance requirements could only arise if there are functional-assurance dependencies which are not met, a possibility which has been shown not to arise in sections Satisfaction of Dependencies of Security Requirements and Rationale for Chosen Security Assurance Requirements. Furthermore, as also discussed in section Rationale for Chosen Security Assurance Requirements, the chosen assurance components

are adequate for the functionality of the TOE. So the assurance requirements and security functional requirements support each other and there are no inconsistencies between the goals of these two groups of security requirements.

4775 8 TOE Summary Specification (ASE_TSS)

8.1 TOE Security Services

8.1.1 User Identification and Authentication (ePass)

This Security Service is responsible for maintaining of the following roles

- 1. Manufacturer,
- 4780 2. Personalization Agent,
 - 3. Terminal,
 - 4. PACE authenticated BIS-PACE,
 - 5. Country Verifying Certification Authority,
 - 6. Document Verifier,
- 4785 7. Domestic Extended Inspection System
 - 8. Foreign Extended Inspection System

according to FMT_SMR.1/PACE.

The TOE allows

4790

 \cdot identification of the user according to FIA_UID.1/PACE before the authentication takes place according to FIA_UAU.1/PACE

- \cdot the execution of following TSF-mediated actions before the user is identified and associated with one of maintained roles
 - 1. to establish the communication channel
 - 2. carrying out the PACE Protocol according to
- 3. to read the Initialization Data if it is not disabled by TSF
 - 4. to carry out the Chip Authentication Protocol v.1
 - 5. to carry out the Terminal Authentication Protocol v.1
 - 6. to carry out the Active Authentication Protocol
 - 7. to run self tests
- the execution of following TSF-mediated actions before the user is authenticated
 - 1. to establish the communication channel
 - 2. carrying out the PACE Protocol
 - 3. to read the Initialization Data if it is not disabled by TSF
 - 4. to identify themselves by selection of the authentication key
 - 5. to carry out the Chip Authentication Protocol Version 1
 - 6. to carry out the Terminal Authentication Protocol Version 1
 - 7. to carry out the Active Authentication Protocol
 - 8. to run self tests.

4810 **Note**

1. If a user acts as (Travel Document) Manufacturer or Personalization Agent, the user acts as Administrator according to [Eviden-V61-ADM].

8.1.1.1 Travel document manufacturer Identification and Authentication

4815

4835

After the card leaves the Infineon site the IC Identification Data (a unique IC identifier) written by the IC Manufacturer according to

• FMT_SMF.1 (1)

allows tracing of the travel document.

The travel document manufacturer needs a procedure provided by the developer of the TOE to start his tasks (the card is secured as modeled by FMT_MTD.1/INI_ENA) according to

• FMT_SMF.1 (1) + (2)

which includes import the Initialization Data and Pre-personalization Data in the audit records (FAU_SAS.1) which contains at least the Personalization Agent Key(s) used for the symmetric authentication mechanism (c.f. FCS_COP.1/AES_MAC).

The travel document manufacturer creates also

- 4825 file system including MF and ICAO.DF and
 - the ePassport application.

Writing the Initialization Data and Pre-personalization Data are managed by FMT_MTD.1/INI_ENA.

With FMT_SMR.1/PACE (1) the TOE maintains the role of the Manufacturer.

⁴⁸³⁰ Reading of the PACE passwords is not allowed according to FMT_MTD.1/KEY_READ.

8.1.1.2 Personalization Agent Identification and Authentication

With FMT_SMR.1/PACE (2) the TOE maintains the role of the Personalization Agent.

The Personalization Agent is identified and authenticated according to

- FIA_UAU.1/PACE (4)
- and the authentication data is not reused according to
 - FIA_UAU.4/PACE (2)

using the Symmetric Authentication Mechanism provided by

• FIA_UAU.5.1/PACE (4)

and the authentication attempt is accepted according to

• FIA_UAU.5.2/PACE rule (2).

The usage of the

Personalization Agent Key(s)

emit no information about IC power consumption in excess of unintelligible limits and any user is unable to gain access by the card interfaces to this keys according to FPT_EMS.1 (5).

The Personalization Agent performs MRTD Configuration for files (e.g. LDS data groups and EF.SOD) and for objects (e.g. for keys).

The tasks of the Personalization Agent are specified by FMT_SMF.1 (3) + (4).

The Personalization Agent is allowed to read out

 \cdot the Initialization Data and the Pre-personalization Data according to FMT_MTD.1/INI_DIS

- and he is allowed to read the Initialization Data before he is identificated and authenticated according to
 - FIA_UID.1/PACE (3)
 - FIA_UAU.1/PACE (3).

Personalization Agent is identified using FIA_UAU.1/PACE (4) by selecting his key.

- ⁴⁸⁵⁵ If the Personalization Agent is identificated and authenticated successfully, he is allowed to perform following tasks:
 - 1. Writing
 - (i) initial Country Verifying Certification Authority Public Key: PK.CVCA,
 - (ii) initial Country Verifying Certification Authority Certificate: C.CVCA,
- (iii) initial Current Date,
 - according to FMT_MTD.1/CVCA_INI

(iv) the Document Security Object (SO_D)

according to FMT_MTD.1/PA.

2. Loading

4865

4870

(v) Chip Authentication Private Key and Active Authentication Private Key

according to FMT_MTD.1/CA_AA_PK.

No one is able to read the Chip Authentication Private Key or Active Authentication Private Key after loading it according to FMT_MTD.1/KEY_READ.

3. Loading

(vi) Chip Authentication Private Key

according to FMT_MTD.1/CA_AA_PK

(vii) Active Authentication Private Key

according to FMT_MTD.1/CA_AA_PK.

No one is able to read the Chip Authentication Private Key or Active Authentication Private Key after loading it according to FMT_MTD.1/KEY_READ.

With FPT_TST.1 the TOE checks previously the correct functioning of the cryptographic routines.

Before issuing the TOE to the travel document holder the Personalization Agent

- \cdot has to block the read and use access to the Initialization Data.
- ⁴⁸⁸⁰ This is done to prevent misuse, see [BSI-CC-PP-0068-V2-2011-MA-01] application note 49.

Additionally the Personalization Agent shall invalidate his key(s).

8.1.1.3 PACE Terminal Identification and Authentication

With FMT_SMR.1/PACE (3) + (4) the TOE maintains the role of a Terminal and PACE authenticated BIS-PACE.

- 4885 A user in the role terminal is
 - a PACE Terminal after the PACE or "PACE with CAM" protocol is successfully performed

using secure messaging in MAC-ENC mode according

• FIA_UAU.5.1/PACE (3).

After the PACE protocol is successfully performed the TOE accepts only commands sent by means of secure messaging according to

• FIA_UAU.5.2/PACE (1).

With FIA_UAU.4/PACE (1) the TOE prevents reuse of authentication data and with FIA_UAU.6/PACE the TOE re-authenticate the PACE Terminal by verifying each commands sent.

A user in the role terminal is allowed to carry out the PACE protocol according to

• FIA_UID.1.1/PACE (2)

• FIA_UAU.1.1/PACE (2)

before the user is identification or authenticated.

After performing PACE protocol the terminal shall perform (depending on it's ability)

- the Advanced Inspection Procedure with PACE
- the Active Authentication Protocol.

8.1.1.4 Establishing the trusted channel

With FTP_ITC.1/PACE the TOE

- provides a communication channel between itself and another trusted IT product
- permits another trusted IT product to initiate communication via the trusted channel
- enforces communication via the trusted channel for any data exchange between the TOE and the Terminal

which is supported in case of a PACE protocol by

 FCS_CKM.1/DH_PACE_EC or FCS_CKM.1/DH_PACE_RSA for PACE session key derivation (with MRZ or CAN as password)

4910

4900

FIA_UAU.5.1/PACE (3) for secure messaging using

- 1. FCS_COP.1/PACE_ENC for confidentiality (by encrypting the data)
- 2. FCS_COP.1/PACE_MAC for integrity (by MACing the commands).

or in case of a Chip Authentication protocol v.1 by

• FCS_CKM.1/CA_EC and FCS_CKM.1/CA_RSA for Chip Authentication session key derivation (using the Chip Authentication Public Key)

and

and

FIA_UAU.5.1/PACE (3) for secure messaging using

- 1. FCS_COP.1/CA_ENC for confidentiality (by encrypting the data)
- 2. FCS_COP.1/CA_MAC for integrity (by MACing the commands).

and (when transmitting and receiving user data)

- FDP_UCT.1/TRM by protecting from unauthorized disclosure
- FDP_UIT.1/TRM by protecting from modification, deletion, insertion and replay errors and by determining on receipt of user data, whether modification, deletion, insertion and replay has occurred.

4925

4920

After the trusted channel is established the TOE does not execute any command with incorrect message authentication code according to

• FIA_UAU.6/EAC in case of a Chip Authentication protocol v.1

• FIA_UAU.6/PACE in case of a PACE protocol.

4930 The usage of session keys

- {CA-K.MAC, CA-K.Enc} (generated during Chip Authentication)
- {PACE-K.MAC, PACE-K.Enc} (generated during PACE)

and

4935

 ephemeral domain parameters {ephem-SK.PICC.PACE, ephem-PK.PICC.PACE} (used for starting of ECDH for PACE)

emit no information about IC power consumption in excess of unintelligible limits and any user is unable to gain access by the card interfaces to these keys according to FPT_EMS.1 (1) + (2) + (3).

After the trusted channel is terminated the session keys and the ephemeral private key ephem-SK.PICC.PACE are invalidated according to

- FCS_CKM.4
- FDP_RIP.1.

and

- the security attribute PACE Authentication (see FDP_ACF.1.1/TRM) is unset
- the security attribute Terminal Authentication Status is set to "none".

8.1.2 User Identification and Authentication (eSign)

This security function is responsible for the identification and authentication of the user roles (FMT_SMR.1)

Administrator

• Signatory

• PACE Terminal

- It uses

by the methods:

 PACE authentication method¹ according to [BSI-TR-03110-1-V220] and [BSI-TR-03110-2-V221] (FIA_UID.1.1(2), FIA_UAU.1.1(5) and FIA_UAU.5/PACE)

4955

a. PIN.CH,

- b. optionally PUK.CH,
- c. PIN.T,
- d. PIN.ADMIN or

4960

- e. CAN as passwords.
- In the first step of the method a random nonce (FCS_RNG.1) encrypted with the password using the cryptographic algorithm AES is transmitted from the TOE to a terminal (FIA_UAU.4/PACE).
- The method is configured to set the card to a suspended state before the password is finally blocked (only PIN.CH, PUK.CH, PIN.T and PIN.ADMIN) (FIA_AFL.1/Suspend_ PIN and FIA_AFL.1/Block_PIN) or to delay the processing of the authentication command after a failed authentication (CAN) (FIA_AFL.1/PACE).

¹ The PACE authentication method is only applicable in cases where the communication between the TOE and another entity via trusted channel is mandatory.

- The cryptographic method for confidentiality is AES/CBC (supplied by FCS COP.1/PACE ENC). - The cryptographic method for authenticity is CMAC (supplied by FCS COP.1/PACE 4970 MAC). - On error (wrong MAC, wrong challenge) the user role is not identified/authenticated. - A usage counter of 15-60 prevents the unlimited usage of PUK.CH. - On success the session keys are created and stored for Secure Messaging (FCS CKM.1/DH_PACE). 4975 - Keys and data in transient memory are overwritten after usage (FCS CKM.4). Secure Messaging (FIA UAU.1.1(3), FIA UAU.1.1(4) and FIA UAU.5/PACE) - The cryptographic method for confidentiality is AES/CBC (supplied by FCS COP.1/PACE ENC, FCS COP.1/CA ENC). - The cryptographic method for authenticity is CMAC (supplied by FCS COP.1/PACE 4980 MAC, FCS COP.1/CA MAC). - In a Secure Messaging protected command the method for confidentiality and the method for authenticity must be present. - A derived session key is used. - Any command protected correctly with the session keys is considered to be sent by 4985 the successfully authenticated user (FIA UAU.6/PACE, FIA UAU.6/CA). - On any command that is not protected correctly with the session keys these are overwritten and a new PACE authentication is required. - Keys and data in transient memory are overwritten after usage (FCS CKM.4). PIN authentication mechanism using 4990 - the PIN for qualified signature (PIN.QES) as PIN * PIN.QES is a password with a minimum length of 6 digits for authentication data that is blocked after an administrator configurable positive integer within 3 up to floor(MINLEN/2) consecutive failed authentication attempts (FIA AFL.1/RAD) 4995 * The transmission of the PIN.QES must be protected by Secure Messaging with PACE for all communication interfaces. Symmetric Authentication Mechanism (FIA UID.1.1(3), FIA UAU.1.1(6), FIA UAU.4.1/PACE(2), FIA_UAU.5.1/PACE(4) and FIA_UAU.5.2/PACE(2)) - The cryptographic method for authenticity is CMAC (supplied by FCS COP.1/AES 5000 MAC). - The method is configured to **delay the processing** of the authentication command after consecutive failed authentication attempts (FIA_AFL1/AuthAdmin). · Chip Authentication Protocol Version 1² according to [BSI-TR-03110-1-V220] (FIA UAU.5/PACE) 5005 - The cryptographic method for confidentiality is AES/CBC (supplied by FCS COP.1/CA ENC). - The cryptographic method for authenticity is CMAC (supplied by FCS COP.1/CA MAC). - On error the user role is not identified/authenticated. 5010

² The Chip Authentication Protocol Version 1 is only applicable in cases where the communication between the TOE and another entity via trusted channel is mandatory.

- On success the session keys are created and stored for Secure Messaging (FCS_CKM.1/CA).
- Keys and data in transient memory are overwritten after usage (FCS_CKM.4).

 Passive Authentication³ for the verification of the authenticity of EF.CardSecurity (FIA_ UAU.5/PACE)

5015

5030

- EF.CardSecurity is signed by the SSCD-provisioning service provider allowing a PACE terminal to verify the authenticity of the TOE.
- It contains the Chip Authentication Public Key which is used for identifying the SSCD.
- ⁵⁰²⁰ The access control methods allow the execution of certain security relevant actions (e.g. self-tests) without successful user identification (FIA_UID.1) and authentication (FIA_UAU.1).

8.1.2.1 Administrator Identification and Authentication

Depending on the life cycle phase the administrator can gain access to the TOE in two different ways:

5025 For the Life Cycle Phase "Personalization":

The administrator is implicitly identified at the beginning of the Phase "Personalization" represented by the TOE life cycle phase MANUFACTURING. Before the administrator is able to start the TOE initialization, the command sequence received by the TOE software developer has to be performed, since the initial StartKey is not known to the administrator. The command sequence changes the secret StartKey (initial StartKey) to a default value ("default" in the sense of "the same value for each SSCD-provisioning service provider") which is known to the administrator. It is mandatory that the administrator change this default value to a value only known to him.

⁵⁰³⁵ With this administrator-known (but otherwise secret) value for the StartKey, the TOE's life cycle can be switched from the MANUFACTURING to the ADMINISTRA-TION phase in order to carry out the TOE initialization and TOE personalization which comprises all the tasks performed by an SSCD-provisioning service provider during preparation of the TOE (see section *Life Cycle Phases Mapping* Phase "Personalization").

> In order to separate the TOE initialization from the TOE personalization a reauthentication of the administrator is necessary. The TOE is switched from phase ADMINISTRATION to phase OPERATIONAL (permanently) after TOE initialization. The TOE personalization is secured by using the Symmetric Authentication Mechanism with the Administrator Personalization Key which is used to re-authenticate the administrator in order to allow the TOE to be switched back to phase ADMIN-ISTRATION before the personalization tasks can be performed.

> This TOE behavior is modeled by the SFRs FMT_MTD.1/INI_ENA, FMT_MTD.1/INI_DIS and FMT_MTD.1/PA.

5050

5055

5045

Notes

- 1. After the TOE has been (permanently) switched to phase OPERATIONAL it is only possible to switch it temporarily to phase ADMINISTRATION. In this sense ADMINISTRATION can be seen rather as a state than as a life cycle phase of the TOE. After a reset the TOE is always in phase OPERATIONAL.
- 2. The TOE initialization and TOE personalization may only take place in a trusted environment. (A.Env_Admin)

³ Passive Authentication is only applicable in cases where the communication between the TOE and another entity via trusted channel is mandatory.

me	e administrator is identified and authenticated by using the PACE authentication thod using the PIN.ADMIN as the shared password in the Phase "Operationa e" represented by the TOE life cycle phase OPERATIONAL .
Not	te
1.	. By successfully authenticating himself using the PACE authentication method with PIN.ADMIN as the shared password the administrator sets the securit attribute "SCD/SVD management" to "authorized" (FMT_SMF.1 and FMT_MSA.2
cer	fore performing any management operations including the generation of the tificate thus including the SVD export from the TOE, the CGA or SSCD Issuing plication establishes the identity of the TOE as SSCD by
	 reading and verifying EF.CardSecurity using Passive Authentication (FIA UAU.5/PACE)
	 using the Public Key from EF.CardSecurity together with Chip Authentication Protocol Version 1 to authenticate the SSCD (FIA_API.1).
tio (CS	D/SVD generation, SVD export from the TOE in this phase require an interact n with the SSCD-provisioning service provider or certification service provide P) acting as administrator through a trusted channel established by the Chip thentication Protocol Version 1 (FTP_ITC.1/SVD). (A.Env_Admin and A.CGA).
pha as a	ditionally management operations, e.g. store certificate info to the SSCD in thi ase also require an interaction with the SSCD-provisioning service provider actin administrator through a trusted channel established by the Chip Authentication btocol Version 1.

Within the Phase "Operational Use" **represented by the TOE life cycle** phase OPERATIONAL the signatory is identified and authenticated either

- by using the transport PIN (PIN.T) **as the shared password** with the PACE authentication method on first usage upon receiving the TOE from the SSCD-provisioning service provider in order to disable the transport protection and activate (FMT_SMF.1)
 - the PIN for qualified signature (PIN.QES),
 - optionally the personal unblocking key (PUK.CH), if present and not already activated. $^{\!\!\!\!\!^4}$

Notes

5090

- 1. The transport PIN (PIN.T) cannot be modified and can be used only once.
- 2. The ability to activate the PIN of the Signatory (PIN.QES) is restricted to the signatory only after disabling the transport protection (FMT_MTD.1/RAD).
- 3. If the transport PIN is not entered successfully or the transport PIN is blocked, the Signatory cannot be identified or authenticated.
- 4. If the transport PIN is entered successfully, it is not possible to enter a transport PIN again.

⁴ If provision comprises a PUK letter, PUK.CH is already activated.

- If the PIN of the Signatory (PIN.QES) is not set, it is not possible to enter the PIN of the Signatory (PIN.QES) successfully and it is not possible to block the PIN of the Signatory (PIN.QES) with unsuccessful consecutive authentication attempts.
- by using the **optional** personal unblocking key (PUK.CH) as the shared password with the PACE authentication method in order to establish a trusted channel between the HID and the TOE for the management environment (FTP_ITC.1/VAD) allowing
 - to unblock the PIN for qualified signature (PIN.QES) while ensuring the confidentiality and integrity of the VAD (FMT_MTD.1/Signatory).
 - to unblock the transport PIN (PIN.T⁵) and the card holder PIN (PIN.CH) while ensuring the confidentiality and integrity of the **VAD**.
 - the modification of the personal unblocking key (PUK.CH) and the card holder PIN (PIN.CH) while ensuring the confidentiality and integrity of the VAD.

5115

5100

5105

5110

- 1. PUK.CH must be used as shared password for the PACE authentication method.
- $\cdot\,$ by verifying the PIN for qualified signature (PIN.QES) with the PIN authentication mechanism in order to

5120

5125

- create qualified electronic signatures,
- modify the PIN for qualified signature (PIN.QES) itself (FMT_SMF.1 and FMT_ MTD.1/Signatory),

Note

Note

 By successfully authenticating himself using PIN verification with the PIN for qualified signature (PIN.QES) the signatory sets the security attribute "SCD operational" to "yes" (FMT_SMF.1 and FMT_MSA.2).

The TOE ensures re-authentication of the signatory for signature creation (FIA_ UAU.6/Signature_Creation)

- a) after each signature
 - if the personalization allows only a single signature,
 - b) after card reset or after Application QES was left or before the (N+1)-th signature in a row when limit for consecutive signatures is N
 if the personalization allows a limited number of mass signatures in a row,
- c) after card reset or after Application QES was left
 - if the personalization allows an unlimited number of mass signatures in a row.

⁵ While PIN.T can only be used successfully once, it is still subject to the PIN suspend and block mechanism. Hence, to avoid denial-of-service attacks on PIN.T, it may be unblocked using PUK.CH.

8.1.2.3 PACE Terminal Identification and Authentication

Within the Phase "Operational Use" represented by the TOE life cycle phase OPERATIONAL the PACE Terminal is identified and authenticated by using the PACE authentication method using any of the available shared passwords (PIN.T, PIN.CH, optional PUK.CH, PIN.ADMIN and CAN) in order to establish a trusted channel between the HID and the TOE for both the signing and management environments or between the CGA or an issuer SSCD management application and the TOE for the management environment.

An identified and authenticated PACE Terminal is allowed to access EF.CardSecurity and ⁵¹⁴⁵ exchange data with the TOE.

Depending on the shared password used with the PACE authentication method an additional user may be identified and authenticated and additional operations are allowed:

- by using the PACE authentication method using the transport PIN (PIN.T) as the shared password on first usage upon receiving the TOE from the SSCD-provisioning service provider in order to additionally identify and authenticate the Signatory and establish a trusted channel between the HID and the TOE for disabling the transport protection and activating the RAD (FTP_ITC.1/VAD and FMT_SMF.1).
- by using the PACE authentication method using the card holder PIN (PIN.CH) as the shared password in order to establish a trusted channel between the HID and the TOE for both the signing and management environments (FTP_ITC.1/VAD and FTP_ITC.1/DTBS) allowing
 - the verification of the PIN for qualified signature (PIN.QES) while ensuring the confidentiality and integrity of the **VAD**,
 - the creation of qualified electronic signatures⁶ while ensuring the integrity of the DTBS respective DTBS/R (A.SCA),
 - the modification of the PIN for qualified signature (PIN.QES)⁷ and the card holder PIN (PIN.CH) itself while ensuring the confidentiality and integrity of the VAD (FMT_ SMF.1).

5165 Notes

5150

5155

5160

- 1. Using PIN.CH as shared password used with the PACE authentication method only identifies and authenticates the PACE Terminal.
- 2. For the TOE PIN.CH is only used as shared password for the PACE authentication method.
- by using the PACE authentication method **using the optional** personal unblocking key (PUK.CH) **as the shared password** in order to additionally identify and authenticate the Signatory and establish a trusted channel between the HID and the TOE for the management environment (FTP_ITC.1/VAD) allowing
 - to unblock the PIN for qualified signature (PIN.QES) while ensuring the confidentiality and integrity of the VAD (FMT_MTD.1/Signatory),
 - to unblock the transport PIN (PIN.T) and the card holder PIN (PIN.CH) while ensuring the confidentiality and integrity of the **VAD**,
 - the modification of the personal unblocking key (PUK.CH) and the card holder PIN (PIN.CH) while ensuring the confidentiality and integrity of the **VAD**.
- by using the PACE authentication method **using the** administrator PIN (PIN.ADMIN) **as the shared password** in order to additionally identify and authenticate the Administrator and establish a trusted channel between the CGA or an issuer SSCD management

⁶ Additionally requires verification of PIN.QES

⁷ Additionally requires verification of PIN.QES

application and the TOE for management environment (FTP_ITC.1/SVD, FTP_ITC.1/VAD and FTP_ITC.1/DTBS) allowing the execution of Chip Authentication Protocol Version 1.

- by using the PACE authentication method using any PACE password as the shared password in order to additionally identify and authenticate the Administrator and establish a trusted channel between the CGA or an issuer SSCD management application and the TOE for management environment (FTP_ITC.1/SVD, FTP_ITC.1/VAD and FTP_ITC.1/DTBS) allowing the execution of EAC with strong certificate.
- by using the PACE authentication method **using the** CAN **as the shared password** in order to establish a trusted channel between the HID and the TOE for both the signing and management environments (FTP_ITC.1/VAD and FTP_ITC.1/DTBS) allowing
 - the verification of the PIN for qualified signature (PIN.QES) while ensuring the confidentiality and integrity of the **VAD**,
- 5195

5200

5215

5220

- the creation of qualified electronic signatures⁸ while ensuring the integrity of the **DTBS** respective **DTBS/R** (A.SCA),
- the modification of the PIN for qualified signature (PIN.QES)⁹ while ensuring the confidentiality and integrity of the **VAD** (FMT_SMF.1),
- the execution of EAC with strong certificate and the unblocking and modification of the card holder PIN (PIN.CH).
- to authenticate against PIN.CH, PUK.CH, PIN.T or PIN.ADMIN for the very last retry after setting the relevant password into a suspended state as protection against denial-of-service attacks.

5205

Note

1. The CAN is a non-blocking password with a minimum length of 6 digits that does not effectively represent a secret, but is restricted-revealable.

8.1.2.4 EIS-AIP-PACE Identification and Authentication

An Extended Inspection System (EIS) using successfully the Advanced Inspection Procedure with PACE is a EIS-AIP-PACE using a PACE Terminal.

8.1.3 Advanced Inspection Procedure with PACE

An Inspection System is an Extended Inspection System after performing the all parts of the Advanced Inspection Procedure (AIP) successfully in this order:

- 1. The Inspection System uses an identified and authenticated PACE Terminal, see PACE Terminal Identification and Authentication,
- 2. the chip is authenticated successfully to the inspection system, see Chip Authentication Protocol v.1
- 3. the genuineness of the TOE is verified, see Passive Authentication
- 4. the terminal used by inspection system is authenticated successfully to the TOE, see *Terminal Authentication Protocol v.1*

If Advanced Inspection Procedure is performed successfully, the TOE sets the security attributes below (see FDP_ACF.1.1/TRM (3)):

PACE Authentication

⁸ Additionally requires verification of PIN.QES

⁹ Additionally requires verification of PIN.QES

- the security attribute Terminal Authentication Status accordingly to the roles defined in the certificate used for authentication.
- the security attribute Terminal Authorization to the intersection of the Certificate Holder Authorizations defined by the Inspection System Certificate, the Document Verifier Certificate and Country Verifying Certification Authority which shall be all valid for the Current Date.

5230 8.1.4 Protocols

The TOE support the following protocols.

8.1.4.1 PACE or "PACE with CAM" protocol

The TOE accepts authentication using the PACE protocol according to

- FIA_UAU.5.1/PACE (1)
- 5235 using

5225

FCS_CKM.1/DH_PACE_EC or FCS_CKM.1/DH_PACE_RSA for PACE session keys

which are also used for establishing the trusted channel, see Establishing the trusted channel.

If the terminal uses a wrong password (not derived from MRZ or CAN), the TOE delays the next attempt to establish the PACE protocol at least 5 seconds according to

• FIA_AFL.1/PACE.

This prevents skimming of the passwords because the passwords are non-blocking authorization data.

If the PACE protocol is performed successfully, the TOE sets the security attribute PACE Authentication (FDP_ACF.1.1/TRM (3.a)).

⁵²⁴⁵ Observe, that the TOE also support the chip-authentication mapping for PACE which combines PACE and the chip authentication protocol into a shorter command exchange between the terminal and the TOE.

8.1.4.2 Chip Authentication Protocol v.1

The terminal proves the identify of the TOE using Chip Authentication Protocol v.1 according to [BSI-TR-03110-1-V220] section "3.4 Chip Authentication Version 1" using

- FIA_API.1/CA and
- FCS_CKM.1/CA_EC and FCS_CKM.1/CA_RSA for Chip Authentication session keys

which are also used for establishing the trusted channel, see Establishing the trusted channel.

After the Chip Authentication Protocol v.1 is successfully performed the TOE accepts only commands sent by means of secure messaging according to

• FIA_UAU.5.2/PACE (3).

With FMT_MTD.1/KEY_READ no user is able to read the Chip Authentication Private Key.

After Chip Authentication Protocol v.1 the terminal has to validate the Chip Authentication Public Key by

• performing *Passive Authentication* to verify the genuineness of the TOE.

The usage of the

Chip Authentication Private Key

emit no information about IC power consumption in excess of unintelligible limits and any user is unable to gain access by the card interfaces to this keys according to FPT_EMS.1 (6).

⁵²⁶⁵ See Personalization Agent Identification and Authentication for the task loading the CA key pair.

8.1.4.3 Active Authentication Protocol

The terminal proves the identify of the TOE using Active Authentication Protocol according to [ICAO-9303-2015] part 11, section 6.1, using

5270 • FIA_API.1/AA

for providing the protocol and

- FCS_COP.1/AA_SGEN_RSA
- · FCS_COP.1/AA_SGEN_EC

for signing the terminal's nonce.

⁵²⁷⁵ With FMT_MTD.1/KEY_READ no user is able to read the Active Authentication Private Key.

The TOE accepts Active Authentication according to

• FIA_UAU.5.1/PACE (6).

After Active Authentication Protocol the terminal has to validate the Active Authentication Public Key by

• performing *Passive Authentication* to verify the genuineness of the TOE.

The usage of the

Active Authentication Private Key

emit no information about IC power consumption in excess of unintelligible limits and any user is unable to gain access by the card interfaces to this keys according to FPT_EMS.1 (7).

⁵²⁸⁵ See Personalization Agent Identification and Authentication for the task loading the AA key pair.

8.1.4.4 Terminal Authentication Protocol v.1

A terminal authenticates itself to the TOE using the Terminal Authentication Protocol v.1 according to [BSI-TR-03110-1-V220] section "3.5 Terminal Authentication Version 1" using

• FIA_UAU.5.1/PACE (5)

and

• FCS_COP.1/SIG_VER_EC or FCS_COP.1/SIG_VER_RSA

for verifying the certificate chain which is managed by

- FMT_MTD.3 (the certificate chain to the trust anchor must be valid).
- ⁵²⁹⁵ With FIA_UAU.5.2/PACE (4) the TOE accepts only authentication attempts using the Chip Authentication Public Key presented during the Chip Authentication Protocol v.1 and the secure messaging established by the Chip Authentication Mechanism v.1, see *Chip Authentication Protocol v.1* and *Establishing the trusted channel*.

With FIA_UAU.4/PACE (3) the TOE prevents reuse of authentication data.

The random nonce is generated using FCS_RNG.1.

With FPT_TST.1 reading of a certificate and the generation of a random nonce is checked previously.

If Terminal Authentication Protocol v.1 is performed successfully, the TOE

- sets the security attribute Terminal Authentication Status (see FDP_ACF.1.1/TRM) accordingly to the roles defined in the certificate used for authentication. It is possible that the security attribute contains more than one value, e.g. CVCA and IS.
 - 2. sets the security attribute Terminal Authorization to the intersection of the Certificate Holder Authorizations defined by the Inspection System Certificate, the Document Verifier Certificate and Country Verifying Certification Authority which shall be all valid for the Current Date.
- 5310

5305

3. updates the Current Date and trust anchor if necessary, see :Write access to data of the ePass application at phase Operational Use

Note

1. Terminal Authentication v.1 can only be performed if Chip Authentication v.1 has been successfully executed.

8.1.4.5 Passive Authentication

The terminal verifies the genuineness of the TOE (MRTD) according to [BSI-TR-03110-1-V220] section "1.1 Passive Authentication" by

- verifying the signature of the SO_D
 - reading the hash value of the Chip Authentication public key or the hash value of the Active Authentication public key stored on the chip (LDS data fields)
 - comparing the hash values with the hash values computed by the terminal / inspection system over the public keys received from the chip during the respective protocol.
- ⁵³²⁵ If the hash values are equal and signature is verified, the Passive Authentication is performed successfully.

The TOE accepts Passive Authentication according to

• FIA_UAU.5.1/PACE (2).

```
For accessing the SO<sub>D</sub> and the LDS data fields see Read access to the data of the ePass application at phase Operational Use.
```

Note

1. Performing Passive Authentication by verifying the signature of SO_D and comparing the stored values with hash value computed by the terminal / inspection system cannot be enforced by the TOE.

5335

8.1.5 Access Control (General and ePass)

This security enforces the Access Control SFP on general and ePass application related data.

8.1.5.1 Read access to the data of the ePass application at phase Operational Use

Access to the Logical Travel Document (LTD) and SO_D (EF.SOD) is allowed according to

• FDP_ACC.1/TRM

then

• FDP_ACF.1/TRM

after Establishing the trusted channel according to FDP_ACF.1.4/TRM (2):

1. If security attribute PACE Authentication (FDP_ACF.1.1/TRM (3.a)) is set (i.e. the PACE or "PACE with CAM" protocol is performed successfully)

5345

• the inspection system is allowed to read data objects ((FDP_ACF.1.2/TRM):

DG1, DG2, DG14, DG15, DG16 and the Security Object SO_D.

2. If security attribute Terminal Authentication Status (FDP_ACF.1.1/TRM (3.b)) has the value "IS" (i.e. the *Advanced Inspection Procedure with PACE* is performed successfully), the inspection system is a Extended Inspection System and allowed to read data objects:

- \cdot DG1, DG2, DG14, DG15, DG16 and the Security Object SO_D
- \cdot DG3 if security attribute Terminal Authorization equals DG3
- \cdot DG4 if security attribute Terminal Authorization equals DG4
- DG3 and DG4 if security attribute Terminal Authorization equals DG3 / DG4.

Notes

1. If the security attribute Terminal Authorization is set to one of the values "DG3" or "DG4" of "DG3 / DG4" and the terminal is not successfully authenticated as Extended Inspection System, the TOE denies access to data objects 2b) of FDP_ACF.1.1/TRM or data objects 2c) of FDP_ACF.1.1/TRM.

5360

5355

2. If security attribute Terminal Authentication Status is set to one of the values "CVCA" or "DV (domestic)" or "DV (foreign)", the TOE denies any inspection system the access to EF.DG3 or EF.DG4 (FDP_ACF.1.4/TRM (6)).

8.1.5.2 Write access to data of the ePass application at phase Operational Use

⁵³⁶⁵ With FMT_SMR.1/PACE (5), (6) + (7) the TOE maintains the roles of Country Verifying Certification Authority, Document Verifier and Domestic Extended Inspection System.

The write access to the TOE phase Operational Use depends on role encoded in certificates.

1. A terminal in the role Country Verifying Certification Authority (security attribute terminal authentication status has the value CVCA) is allowed to update (the trust anchor)

- Country Verifying Certification Authority Public Key,
 - Country Verifying Certification Authority Certificate

according to FMT_MTD.1/CVCA_UPD if the Country Verifying CA Link-Certificates are valid (FMT_MTD.3) after

- Terminal Authentication Protocol v.1 is successfully performed.
- 5375 2. A terminal in the role
 - Country Verifying Certification Authority (security attribute terminal authentication status has the value CVCA)

or

• Document Verifier (security attribute terminal authentication status has the value DV (domestic) or DV (foreign))

or

5380

• Domestic Extended Inspection System¹⁰ (security attribute terminal authentication status has the value IS)

is allowed to modify

• the Current Date

according to FMT_MTD.1/DATE if the Country Verifying CA Link-Certificates are valid (FMT_MTD.3) after

Terminal Authentication Protocol v.1 is successfully performed

and

• if the Current Date is before the effective date of the respective certificate.

The Current Date is set to the maximum of the effective dates of valid CVCA, DV and domestic Inspection System certificates used during performing *Terminal Authentication Protocol v.1*.

If operations (1) and (2) have to be performed both after *Terminal Authentication Protocol v.1*, they are implemented as an atomic operation, see [BSI-TR-03110-3-V221] section "2.5.1 General Procedure".

5395

5405

Please note that a prerequisite for performing successfully TA is a successfully performed *Chip Authentication Protocol v.*1.

8.1.5.3 General access to data

This aspect of the security function controls

- access to EF.CardSecurity of the TOE and
 - data exchange with the TOE.

The TOE allows the access to EF.CardSecurity and data exchange with the TOE if and only if (FDP_ACC.1/TRM, FDP_ACF.1/TRM, FDP_UCT.1/TRM and FDP_UIT.1/TRM):

- 1. the access request is sent by an authorized PACE Terminal, see also section PACE Terminal Identification and Authentication
- 2. the access request is sent in a manner protected from unauthorized disclosure, modification, deletion, insertion and replay errors.

8.1.6 Access Control (eSign)

This security function regulates all access by external entities to operations of the TOE which are only executed after the TSF allowed access. The identification, authentication and association of users to roles is realized by section *User Identification and Authentication (eSign)*.

This security functions also

- restricts the ability to read any keys or passwords (FMT_MTD.1/KEY_READ)
- · denies any access not explicitly allowed

¹⁰ From travel document's point of view an Extended Inspection System is a domestic one if the Extended Inspection System is authorized by the issuing State or Organization.

5415 8.1.6.1 Access Control provided by the Signature_Creation_SFP

This aspect of the security function is responsible for the realization of the signature creation security function policy (Signature_Creation_SFP) and controls access to the signature creation functionality of the TOE.

The Signature_Creation_SFP is based on the security attribute "SCD operational" which is managed by

- FMT_MSA.1/Signatory
- FMT_MSA.2
- FMT_MSA.3

5425

5435

The TOE allows the creation of electronic signatures for **DTBS/R** with SCD if and only if (FDP_ACC.1/Signature_Creation, FDP_ACF.1/Signature_Creation, FDP_UIT.1/DTBS, FMT_MOF.1 and FMT_MSA.1/Signatory and FMT_MSA.2):

- 1. the transport protection is disabled
- 2. PACE authentication using PIN.CH or CAN as the shared password has been successfully performed
- 5430 3. the security attribute "SCD/SVD Management" is set to "not authorized" or "authorized"
 - 4. the security attribute "SCD operational" is set to "yes"
 - 5. the signature request is sent by an authorized signatory, see also section *Signatory Identification and Authentication*
 - 6. the signature request is sent in a manner protected from modification and insertion errors

8.1.6.2 Access Control provided by the SCD/SVD_Generation_SFP

This aspect of the security function is responsible for the realization of the SCD/SVD pair generation security function policy (SCD/SVD_Generation_SFP) and controls access to the SCD/SVD pair generation functionality of the TOE.

- ⁵⁴⁴⁰ The SCD/SVD_Generation_SFP is based on the security attribute "SCD/SVD Management" which is managed by
 - FMT_MSA.1/Admin
 - FMT_MSA.2
 - FMT_MSA.3
- ⁵⁴⁴⁵ Depending on the life cycle phase the TOE allows the generation of SCD/SVD pair either by the administrator alone or by the administrator together with the signatory:

For the Life Cycle Phase "Composite Product Integration and Initialization" or "Personalization":

During the preparation of the TOE (see section *Life Cycle Phases Mapping* Phase "Initialization" and "Personalization") the TOE allows the (optional) generation of SCD/SVD pair if and only if (FDP_ACC.1/SCD/SVD_Generation, FDP_ACF.1/SCD/SVD_Generation, FMT_MSA.1/Admin, FMT_ MSA.2 and FMT_MSA.4):

- 1. the security attribute "SCD/SVD Management" is set to "authorized"
- 2. the security attribute "SCD operational" is set to "no"
- 5455 3. the generation request is sent by an authorized administrator, see also Administrator Identification and Authentication

The (re-)generation of the SCD/SVD key pair is also possible in the Phase "Operational use" as detailed in the following section.

For the Life Cycle Phase "Operational use":

- ⁵⁴⁶⁰ During the operation of the TOE (see section *Life Cycle Phases Mapping* Phase "Operational Use") the TOE allows the (re-)generation of SCD/SVD pair if and only if (FDP_ACC.1/SCD/SVD_Generation, FMT_MSA.1/Admin and FMT_MSA.2):
 - 1. PACE authentication using PIN.ADMIN as the shared password has been successfully performed
- ⁵⁴⁶⁵ 2. Chip Authentication Protocol Version 1 has been successfully performed
 - 3. the security attribute "SCD/SVD Management" is set to "authorized"
 - 4. the generation request is sent by an authorized administrator, see also section Administrator Identification and Authentication

or

- ⁵⁴⁷⁰ 1. PACE authentication using any PACE password as the shared password has been successfully performed
 - 2. EAC with strong certificate has been successfully performed
 - 3. the security attribute "SCD/SVD Management" is set to "authorized"
 - 4. the generation request is sent by an authorized administrator, see also section Administrator Identification and Authentication

Note

1. Strong Certificate contains Certificate Holder Authorization Template (effective authorization) with right "Install Qualified Certificate" set - see [BSI-TR-03110-4-V221], chapter 2.2.3.2 Table 4 "Authorization of Authentication Terminals".

5480

5475

8.1.6.3 Access Control provided by the SVD_Transfer_SFP

This aspect of the security function is responsible for the realization of the SVD transfer security function policy (SVD_Transfer_SFP) and controls access to the SVD export functionality of the TOE.

- The TOE allows the export of the SVD if and only if (FDP_ACC.1/SVD_Transfer and FDP_ACF.1/SVD_Transfer):
 - 1. PACE authentication using PIN.ADMIN as the shared password has been successfully performed
 - 2. Chip Authentication Protocol Version 1 has been successfully performed
- 5490 3. the export request is sent by an authorized administrator, see also section Administrator Identification and Authentication
 - 4. the exported SVD is sent in a manner to provide the CGA with the ability to verify evidence of the validity of the SVD (FDP_DAU.2/SVD).

5495 **Note**

1. Chip Authentication Protocol Version 1 shall be used in order to provide the CGA with the ability to verify the identity of the SSCD.

or

- 1. PACE authentication using any PACE password as the shared password has been successfully performed
- 2. EAC with strong certificate has been successfully performed
- 3. the export request is sent by an authorized administrator, see also section Administrator Identification and Authentication
- 5505

5500

4. the exported SVD is sent in a manner to provide the CGA with the ability to verify evidence of the validity of the SVD (FDP DAU.2/SVD).

Note

1. Strong Certificate contains Certificate Holder Authorization Template (effective authorization) with right "Install Qualified Certificate" set - see [BSI-TR-03110-4-V221], chapter 2.2.3.2 Table 4 "Authorization of Authentication Terminals".

5510

8.1.7 Key management

This security function is responsible for the management of

- the SCD/SVD pair which is used by the signatory to create electronic signatures. This includes the correct generation and the termination of the SCD/SVD pair.
- the Chip Authentication Private Key which is used during Chip Authentication Protocol Version 1 in order to prove the identity of the SSCD.

The TOE supports onboard generation of

- a) EC signature key pairs for keys as detailed in *Elliptic curves used* (FCS_CKM.1/EC) and
- b) RSA signature key pairs for key as detailed in RSA key support (FCS_CKM.1/RSA).
- ⁵⁵²⁰ The generation is done with secure values for SCD/SVD parameters so that the key pairs fulfill the corresponding requirements of the standards:
 - EC key pairs [ANSI-X9.62], [ISO-IEC-14888-3] and [IEEE-1363] (FCS_CKM.1/EC)
 - RSA key pairs [RSA-PKCS1-v2.2] and [IEEE-1363] (FCS_CKM.1/RSA).
- The TOE uses the hybrid deterministic random number generator specified by FCS_RNG.1 for the generation of the SCD/SVD pair. The generation is furthermore protected against electromagnetic emanation, power analysis, timing and other side channel attacks, see also section *Protection* below.

In the case that a signature key pair is terminated on request of the signatory, the signature key pair will be deleted by the TOE (FCS_CKM.4).

⁵⁵³⁰ The signatory is also able to terminate the signature key pair by blocking the signature key.

The SCD is identified by security attribute "SCD identifier". The security attribute "SCD identifier" may have arbitrary values. The Administrator can set/change security attribute "SCD identifier" to a desired value (FMT_SMF.1). The Administrator is thus able to override the default values when an object or information (here: SCD) is created (FMT_MSA.3).

⁵⁵³⁵ Only during the preparation of the TOE (see section *Life Cycle Phases Mapping* Phase "Personalization") the TOE allows to load the Chip Authentication Private Key if and only if the import request is sent by an authorized administrator, see also section *Administrator Identification and Authentication* (FMT_MTD.1/CAPK).

8.1.8 Signature Creation

⁵⁵⁴⁰ This security function is responsible for signature creation using the SCD of the signatory. Before a signature is created by the TOE, the signatory has to be authenticated successfully, see also section *Signatory Identification and Authentication*.

Depending on its configuration the TOE allows to create **single** or **mass** signatures¹¹.

5545 **Note**

1. Mass signatures are allowed only in a trusted environment (A.Env_Mass_Signature).

8.1.8.1 Signature Creation with EC

This aspect of the security function creates EC signatures (FCS_COP.1/EC) for hash values using the SCD of the signatory. The signatures created meet the following standards:

5550

- section 7.3 in [ANSI-X9.62],
 - section 6.4.3 in [ISO-IEC-14888-3] and
 - section 7.2.7 in [IEEE-1363]

The security function supports EC key lengths of **256**, **384**, **512**, **and 521 bits** bits using curves as detailed in section *Elliptic curves used*.

8.1.8.2 Signature Creation with RSA

This aspect of the security function creates RSA signatures (FCS_COP.1/RSA) for hash values with PKCS1 or PSS padding using the SCD of the signatory. The signatures created meet the following standards:

- section 5.2.1 RSASP1 in [RSA-PKCS1-v2.2] and
- section 8.2.4 in [IEEE-1363]

The padding is done according to RSASSA-PSS and RSASSA-PKCS1-v1_5.

The security function supports RSA key lengths of the supported key detailed in section RSA key support (FCS_COP.1/RSA).

8.1.8.3 TOE IT environment generated hash values

⁵⁵⁶⁵ The hash value used for the signature creation is calculated over the DTBS in the TOE IT environment and sent to the TOE under the control of the Signature_Creation_SFP, see section Access Control provided by the Signature_Creation_SFP.

¹¹ Mass signature generation is used to create either a limited or unlimited number of electronic signatures in a row for an automated process.

8.1.8.4 TOE generated hash values

5570

In case that DTBS instead of a hash value (DTBS/R) is sent to the TOE under the control of the Signature_Creation_SFP, see section Access Control provided by the Signature_Creation_SFP, the TOE directly generates a hash value (FCS_COP.1/SHA) over the sent DTBS first which is used afterward for the signature creation.

8.1.8.4.1 Hash last round

In case that the hash value (DTBS/R) is only partly computed in the IT environment an intermediate hash value with the remainder of DTBS is sent to the TOE under the control of the Signature_Creation_SFP, see section Access Control provided by the Signature_Creation_SFP. The TOE first computes the 'last round(s)' over the remainder of DTBS and the intermediate hash value (FCS_COP.1/SHA). The final hash value is used afterward for the signature creation.

5580

5590

5600

5575

1. Last round hash values may be used if a signature for large data shall be generated as the IT environment is able to hash much faster than the card.

8.1.9 Test features

According to FMT_LIM.1 and FMT_LIM.2 the TOE is designed in a manner that limits the

- capabilities of TSF
- availability of TSF
- to enforce the following policy

Deploying Test Features after TOE Delivery does not allow,

- 1. User Data to be manipulated and disclosed,
- 2. TSF data to be disclosed or manipulated,
- 3. software to be reconstructed,
- substantial information about construction of TSF to be gathered which may enable other attacks and
 - 5. sensitive User Data (EF.DG3 and EF.DG4) to be disclosed.

The Test Features are disabled before the card leaves IC Manufacturer's site.

8.1.10 Protection

⁵⁵⁹⁵ This Security Service is responsible for the protection of the TSF, TSF data and user data. The TOE runs a suite of tests to demonstrate the correct operation of the security assumptions provided by the IC platform that underlies the TSF. The following tests are performed during initial start-up (FPT_TST.1):

 The SLC52GDA448* provides a high security initialization software concept. The self test software (STS) is activated by the chip after a cold or warm reset (ISO-reset with I/O=1). It contains diagnostic routines for the chip, see [Infineon-Chip-HW-Ref-16bit-V01], 6.2.4 Power-up and references to *High-security boot-up software (BOS)*.

- After erasure of RAM the state of the User EEPROM is tested and, if not yet initialized, this will be done.
- The User EEPROM heap is checked for consistency. If it is not valid, the TOE will preserve a secure state (life cycle DEATH).
 - The backup buffer is checked and its data is restored to User EEPROM, if they were saved because of a command interruption.

- The integrity of stored TSF executable code is verified. If this check fails, the TOE will preserve a secure state (life cycle DEATH).
- \cdot The integrity of stored data (objects and files) is verified before their use.
- The hardware sensors, the symmetric coprocessor and the random number generator are tested. If one of the tests fails, the chip platform will perform a security reset.
- The TOE will furthermore run tests during
- 5615 1. start-up

5610

5620

5630

- 2. Reading Initialization and Pre-personalization Data according to "FMT_MTD.1/INI_DIS"
- 3. Reading data of LDS groups and EF.SOD
- 4. Reading CA keys (secret key is used only internally by the TOE)
- 5. Cryptographic key generation according to "FCS_CKM.1/DH_PACE_EC", "FCS_CKM.1/DH_ PACE_RSA", "FCS_CKM.1/CA_EC" and "FCS_CKM.1/CA_RSA"
- 6. Reading certificates internally before Terminal Authentication Protocol v.1 according to "FCS_COP.1/SIG_VER_EC" or "FCS_COP.1/SIG_VER_RSA"
- 7. Generating random numbers according to "FCS_RNG.1"
- 8. the generation of the SCD/SVD pair
- ⁵⁶²⁵ 9. and during signature creation

according to FPT_TST.1.

The correct operation of generation of the key pairs is demonstrated by performing the following checks:

 Before a random number is used for the generation of a key pair the correct functioning of the random number generator is checked by enforcing all self-test and re-seeding requirements in accordance to FCS_RNG.1.

Furthermore the TOE checks

- · all command parameters for consistency
- access rights.
- ⁵⁶³⁵ If a critical failure occurs during these tests, the TOE will preserve a secure state according to FPT_FLS.1. This comprises the following types of failures:
 - \cdot Failure of sensors
 - Failure of Active Shield
 - $\cdot\,$ Failure of cryptographic operation, e.g. during key creation
- Memory failures during TOE execution
 - \cdot Out of range failures of temperature, clock and voltage sensors
 - Failures during random number generation

The TOE is furthermore able to detect physical manipulation and physical probing (FPT_PHP.1 and FPT_PHP.3). This comprises tampering attempts before start-up and during operation. ⁵⁶⁴⁵ If the underlying IC hardware is attacked by physical or mechanical means, the TOE will respond automatically in form of a continuously generated reset and the TOE functionality will be blocked.

The TOE protects itself against interference and logical tampering by the following measures:

Each application removes its own data from the used memory area at the latest after execution of a command.

Clearance of sensitive data, as soon as possible (when they are dispensable) according to FCS_CKM.4 and FDP_RIP.1

- · No parallel but only serial execution of commands
- Encapsulation of context data (security relevant status variables, etc.)
- Use of the chips MMU (Memory Management Unit)
 - Separation of User ROM and Test ROM, where the chip's self test software is located, and to which entries are not possible (apart from cold or warm reset)
 - \cdot Removal of channel data, when the channel is closed

The TOE protects itself against bypass by not allowing any function in the TSF to proceed if a prior security enforcement function was not executed successfully. The TOE always checks that the appropriate user is successfully authenticated (cf. User Identification and Authentication (ePass) and User Identification and Authentication (eSign)) for a certain action.

With FPT_EMS.1 and FPT_EMS.1/SSCD the TOE ensures any users are unable to use the following interface smart card circuit contacts to gain access to

- Chip Authentication Session Keys
- PACE Session Keys (PACE-K.MAC, PACE-K.Enc),
- the ephemeral private key ephem-SK.PICC.PACE,
- · Personalization Agent Key(s) and
- Chip Authentication Private Key and
 - Active Authentication Private Key
 - Signature Creation Keys
 - \cdot the RAD

The TOE provides contact-based and contactless interfaces and is able to connect itself

- (i) with terminals which provide a contactless interface
 - (ii) with terminals which provide a contact-based interface.

In the case that the TOE is connected using it's contactless interface the TOE accepts attempts to establish a connection using it's contact-based interface by

(i) resetting first it's contactless interface

SDI.2/Persistent and FDP SDI.2/DTBS).

(ii) restarting using it's contact-based interface only.

If the TOE is connected using it's contact-based interface, the TOE does not accept any attempt to establish a connection using it's contactless interface.

The following data persistently stored by TOE has the user data attribute "integrity checked persistent stored data" (FDP_RIP.1):

5685 • SCD

· SVD

Also the DTBS/R temporarily stored by the TOE has the user data attribute "integrity checked stored data" (FDP_RIP.1).

If the integrity of SCD, SVD or DTBS/R is violated, the TOE will prohibit the usage of the altered data and inform the signatory about the integrity error by means of an error code (FDP

5690

161

Copyright $\ensuremath{\textcircled{O}}$ Eviden Germany GmbH. All rights reserved. $\ensuremath{\textbf{PUBLIC}}$

5675

8.2 Compatibility between the Composite ST and the Platform-ST

IP_SFR Irrelevant Platform SFR

⁵⁶⁹⁵ **RP_SFR-SERV** Relevant Platform-SFRs being used by the Composite-ST to implement a security service with associated TSFI.

RP_SFR-MECH Relevant Platform SFRs being used by the Composite-ST because of its security properties providing protection against attack to the TOE as a whole

- IrOE Objectives for the environment not being relevant for the Composite-ST
- ⁵⁷⁰⁰ **CfPOE** Objectives for the environment being fulfilled by the Composite-ST automatically, i.e. they can be assigned to TOE security objectives.
 - **SgOE** Remaining security objectives for the environment of the Platform-ST not belonging to the group IrOE nor CfPOE and thus need to be addressed in the Composite-ST

The sections

• Assurance requirements of the composite evaluation

- Security objectives for the environment of the platform
- Usage of platform TSF by TOE TSF

show the compatibility of this Composite ST and the Platform-ST as required by [BSI-AIS36-V5].

The Platform-ST is the security target of all controllers SLC52GDA448* used by this TOE as platform.

8.2.1 Assurance requirements of the composite evaluation

The Platform-ST requires

- Common Criteria version v3.1 part 1, part 2 and part 3 and
- EAL6 augmented with the component ALC_FLR.1.
- 5715 The Composite-ST requires:
 - Common Criteria version 3.1, cf. [CC-Part1-V3.1], [CC-Part2-V3.1], and [CC-Part3-V3.1] and
 - EAL4 augmented with ALC_DVS.2, ATE_DPT.2 and AVA_VAN.5.

Therefore the Composite-SAR is a subset of the Platform-SAR.

8.2.2 Security objectives for the environment of the platform

5720 The Platform-ST defined the following objectives for the environment:

- OE.Process-Sec-IC is directly supported by the P.Manufact and the implementing objective OT.Identification which provides means to identify the TOE. Thus, the objective falls in both classes CfPOE and SgOE because it is partially fulfilled by the TOE but also remains partially significant of the composite ST objectives for the environment.
- OE.Lim_Block_Loader, OE.TOE_Auth, and OE.Loader_Usage are not relevant because they are concerned with the authentication of the TOE and the usage of the flash loader in early production phases at the IC manufacturer. Therefore, they are irrelevant objectives fir the environment (IrOE)
- OE.Resp-Appl concerns the treatment of the user data by the Composite-TOE and is enforced intrinsically by the security architecture of the Composite-TOE. Thus, this objective belongs to the automatically fulfilled objectives (CfPOE).

Overall, the objectives for the environment of the platform are fully captured by the Composite-ST.

Thus, the objectives of the Platform-TOE and the Composite-TOE are not contradictory.

8.2.3 Usage of platform TSF by TOE TSF

The relevant SFRs (*RP_SFR-SERV*, *RP_SFR-MECH*) of the platform being used by the Composite ST are listed in the following table.

Table 8.1: Relevant Platform SFRs used as services					
RP_SFR-SERV	Meaning	Used by TOE SFR			
FRU_FLT.2	Limited Fault Tolerance	FPT_TST.1			
FPT_FLS.1	Failure with Preservation of Secure State	FPT_FLS.1			
FPT_PHP.3	Resistance to Physical At- tack	FPT_PHP.3, FPT_PHP.1			
FDP_ITT.1	Basic Internal Transfer Protection	FPT_EMS.1, FPT_EMS.1/SSCD			
FDP_IFC.1	Subset Information Flow Control	FPT_EMS.1/SSCD			
FPT_ITT.1	Basic Internal TSF Data Transfer Protection	FPT_EMS.1/SSCD			
FCS_RNG.1/TRNG	Quality Metric for Ran- dom Numbers	FCS_RNG.1			
FPT_TST.2	Subset TOE Security Test- ing	FPT_PHP.3 (active shield and sensors)			
FCS_CKM.1/EC-0	Cryptographic Key Gener- ation (EC)	FCS_CKM.1/EC			
FCS_CKM.1/RSA-0	Cryptographic Key Gener- ation (RSA)	FCS_CKM.1/RSA			
FCS_COP.1/ECDH-0	Cryptographic Support (ECDH)	FCS_CKM.1/CA_EC, FCS_CKM.1/DH_PACE_EC			
FCS_COP.1/ECDSA- 0	Cryptographic Support (ECDSA)	FCS_COP.1/SIG_VER_EC, FCS_COP.1/AA_SGEN_EC, FCS_COP.1/EC			
FCS_COP.1/RSA-0	Cryptographic Support (RSA)	FCS_COP.1/SIG_VER_RSA, FCS_CKM.1/DH_PACE_RSA, FCS_CKM.1/CA_RSA, FCS_COP.1/AA_SGEN_RSA, FCS_COP.1/RSA			
FCS_COP.1/AES- SCL- 1 FCS_CKM.4/AES- SCL-1	Cryptographic Support (AES)	FCS_COP.1/CA_ENC (AES), FCS_COP.1/PACE_ENC (AES),			
FCS_COP.1/CMAC- SCL-1 FCS_CKM.4/CMAC- SCL-1		FCS_COP.1/CA_MAC (AES), FCS_COP.1/PACE_MAC (AES), FCS_COP.1/AES_MAC			
FCS_COP.1/AES		FCS_RNG.1			
		continues on next nage			

Table 8.1: Relevant Platform SFRs used as services

Table 8.1 - continued from previous page							
RP_SFR-SERV	Meaning	Used by TOE SFR					
(FCS_COP.1/HCL)	The SHA implementa- tion is functionally de- pendent on the under- lying crypto library but addressed in the scope of this evaluation as re- flected by the addition of FCS_COP.1/SHA in this ST	FCS_CKM.1/DH_PACE_EC, FCS_CKM.1/DH_PACE_RSA,					
FAU_SAS.1	Audit Storage	FAU_SAS.1					
FMT_LIM.1	Limited Capabilities	FMT_LIM.1					
FMT_LIM.2	Limited Availability	FMT_LIM.2					

Table 8.2: Relevant Platform SFRs used as mechanisms

RP_SFR-MECH	Meaning	Used by TOE SFR
FDP_ACC.1	Subset Access Control	used as supporting mechanism
FDP_ACF.1	Security Attribute Based Access Control	used as supporting mechanism
FDP_SDC.1	Stored date confidential- ity	used as supporting mechanism
FDP_SDI.2	Stored data integrity monitoring and action	used as supporting mechanism
FDP_UCT.1	Basic data exchange con- fidentiality	used as supporting mechanism
FDP_UIT.1	Data exchange integrity	used as supporting mechanism
FDP_LIM.1/Loader	Limited Capabilities Loader	used as supporting mechanism
FDP_LIM.2/Loader	Limited Availability Loader	used as supporting mechanism

Any platform SFR neither listed in Table 8.1 nor Table 8.2 is not being used by the Composite ST and thus an irrelevant SFRs (*IP_SFR*).

5740 8.2.4 Conclusion

Overall there is **no conflict** between **security requirements** of this Composite-ST and the Platform-ST.

A Overview of Cryptographic Algorithms

5745

This TOE is a composite product and uses for cryptographic mechanism listed only mechanism provided by the underlying chip SLC52GDA448*. The "Standard of Implementation" is a citation of the ST of the underlying chip SLC52GDA448* only, cf. [Infineon-ST-SLC52-H13].

The following cryptographic algorithms are used by the TOE to enforce its security policy:

#	Purpose	Cryptographic Mechanism	Standard of Imple- menta- tion	Key size in bits	Standard of Appli- cation	Comments and ST Reference	
1	Authenticity	RSA-signature generation (RSA PKCS1_ v1_5, RSA PSS), using SHA-256, SHA-384 or SHA-512	[RSA- PKCS1- v2.2], [IEEE- 1363]	2048, 3072 and 4096 bits	N/A	Digital sig- nature cre- ation FCS_ COP.1/RSA (see note 2)	
2	Authenticity	ECDSA- signature generation, using SHA-256, SHA-384 or SHA-512 (de- pending on curve)	[ANSI- X9.62], [ISO-IEC- 14888-3], [IEEE- 1363], [NIST- FIPS-186- 4], [RFC- 5639- 2010-03]	corresp. to the used elliptic curves: NIST P- 256, NIST P-384, NIST P-521, BP P256r1, BP P384r1, BP P512r1	N/A	Digital sig- nature cre- ation FCS_ COP.1/EC (see note 2)	
3	Authenticity, Authentica- tion	Terminal Authentica- tion Version 1, ECDSA- signature verification using SHA-256, SHA-384 or SHA-512	[ANSI- X9.62] sec- tion 7.4.1, [ISO-IEC- 14888-3] section 6.4.4, and [IEEE- 1363] section 7.2.8 (Refer to Cryp- tographic Primitives for the def- inition of the hash- functions)	corresp. to the used elliptic curves: NIST P- 256, NIST P-384, NIST P-521, BP P256r1, BP P384r1, BP P512r1	[ICAO- 9303- 2015], [BSI-TR- 03110-3- V221]	FCS_ COP.1/SIC_ VER_EC (see notes 1 and 9)	

Table A.1: Used Algorithms

		Table A.1 - co	ntinued from		le	
#	Purpose	Cryptographic Mechanism	Standard of Imple- menta- tion	Key size in bits	Standard of Appli- cation	Comments and ST Reference
4	Authenticity, Authentica- tion	Terminal Au- thentication Version 1, RSA-signature verification using SHA-256, SHA-384 or SHA-512	[RSA- PKCS1- v2.2], sec- tion 5.2.2 RSAVP1, padding accord- ing to RSASSA- PSS or RSASSA- PKCS1-v1_ 5 (Refer to Cryp- tographic Primitives for the def- inition of the hash- functions)	2048 and 3072 bits	[ICAO- 9303- 2015], [BSI-TR- 03110-3- V221]	FCS_ COP.1/SIG_ VER_RSA (see notes 1 and 10)
5	Authentication	(Generic Mapping, Integrated Mapping (with ECDH), Chip Authentication Mapping ¹), PACE	[BSI-TR- 03110- 1-V220] (PACE v2)	128 (nonce), 160 (<i>MRZ</i>), PINs: 48.128 (PIN.CH, <i>CAN</i>), 64.128 (PUK.CH), 40 (PIN.T), 192256 (PIN.ADMIN)	[ICAO- TR-110], [BSI-TR- 03110-1- V220]	FCS_ CKM.1/DH_ PACE_ RSA, FCS_ CKM.1/DH_ PACE_EC (see notes 3 and 11)
6	Authentication	Symmetric Au- thentication, AES in CMAC mode	[NIST- FIPS-197] (AES), [ISO- IEC-9797- 1-2011] algorithm 5 and padding method 2 (CMAC)	192	[ICAO- TR-110], [BSI-TR- 03110-1- V220]	FCS_ COP.1/AES_ MAC (see note 4)

	Table A.1 - continued from previous page						
#	Purpose	Cryptographic Mechanism	Standard of Imple- menta- tion	Key size in bits	Standard of Appli- cation	Comments and ST Reference	
7	Authentication	Active Au- thentication, ECDSA signa- ture generation using SHA-256, SHA-384 or SHA-512	According to [ANSI- X9.62] section 7.3 and ac- cording to [ISO-IEC- 14888-3], section 6.4.3, and [IEEE- 1363], sec- tion 7.2.7. (Refer to Crypto- graphic Primitives for the def- inition of the hash- functions)	corresp. to the used elliptic curves: NIST P- 256, NIST P-384, NIST P-521, BP P256r1, BP P384r1, BP P512r1	[ICAO- 9303- 2015]	FCS_ COP.1/AA_ SCEN_EC (see notes 2 and 9)	
8	Authentication	Active Authen- tication, RSA signature gen- eration using SHA-256	According to sec- tion 5.2.1 RSASP1 in PKCS v2.1 RFC3447 for u = 2; padding according to ISO/IEC 9796-2 see Cryp- tographic Primitive No. 16 for SHA-2	2048, 3072, and 4096 bits	[ICAO- 9303- 2015]	FCS_ COP.1/AA_ SGEN_RSA (see notes 2 and 10)	
9	Key Genera- tion	EC signature key pair gener- ation	ECDSA Key Gen- eration [ANSI- X9.62], appendix A4.3, [ISO- IEC-14888- 3], section 6.4.2 and [IEEE- 1363], appendix A.16.9	corresp. to the used elliptic curves: NIST P- 256, NIST P-384, NIST P-521, BP P256r1, BP P384r1, BP P512r1	N/A	FCS_ CKM.1/EC (see note 3)	

	Table A.1 - continued from previous page						
#	Purpose	Cryptographic Mechanism	Standard of Imple- menta- tion	Key size in bits	Standard of Appli- cation	Comments and ST Reference	
10	Key Genera- tion	RSA signature key pair gener- ation	Proprietary. Generated keys meet [RSA- PKCS1- v2.2], sections 3.1 and 3.2 and [IEEE- 1363], section 8.1.3.1	2048, 3072 and 4096 bits	N/A	FCS_ CKM.1/RSA (see note 3)	
11	Key Agree- ment	PACE Key derivation ECDH using SHA-1 and SHA-256	[ICAO- TR-110], [BSI-TR- 03111- V210-ECC]	128 (AES), 192 (AES), 256 (AES)	[ICAO- TR-110], [BSI-TR- 03110-1- V220]	FCS_ CKM.1/DH_ PACE_EC	
12	Key Agree- ment	PACE Key derivation DH using SHA-1 and SHA-256	[RSA- PKCS-3- V1.4] (Refer to Cryp- tographic Primitives for the def- inition of the hash- functions)	128 (AES), 192 (AES), 256 (AES)	[ICAO- TR-110], [BSI-TR- 03110-1- V220]	FCS_ CKM.1/DH_ PACE_RSA	
13	Key Agree- ment, Au- thentication	Chip Authenti- cation Version 1, ECDH Key agreement and key derivation using SHA-1 and SHA-256	[ICAO- TR-110] [BSI-TR- 03111- V210-ECC] (Refer to Crypto- graphic Primitives for the def- inition of the hash- functions)	128 (AES), 192 (AES), 256 (AES), 256 (EC), 384 (EC), 512 (EC), 521 (EC)	[ICAO- TR-110], [BSI-TR- 03110-1- V220]	FCS_ CKM.1/CA_ EC	
14	Key Agree- ment, Au- thentication	Chip Authenti- cation Version 1, DH Key agree- ment and key derivation us- ing SHA-1 and SHA-256	[RSA- PKCS-3- V1.4] (Refer to Cryp- tographic Primitives for the def- inition of the hash- functions)	128 (AES), 192 (AES), 256 (AES), 2048 (RSA)	[BSI-TR- 03110-1- V220]	FCS_ CKM.1/CA_ RSA (see note 8)	
	continues on next page						

	Table A.1 - continued from previous page						
#	Purpose	Cryptographic Mechanism	Standard of Imple- menta- tion	Key size in bits	Standard of Appli- cation	Comments and ST Reference	
15	Confidentiality	Secure Messag- ing, AES in CBC mode	[NIST- FIPS-197] (AES), [NIST-800- 38A-2001], section 6.2 (CBC)	128, 192, 256	[ICAO- TR-110], [BSI-TR- 03110-1- V220]	FCS_ COP.1/PACE_ ENC, FCS_ COP.1/CA_ ENC (see note 4)	
16	Integrity	Secure Mes- saging, AES in CMAC mode	[NIST- FIPS-197] (AES), [ISO- IEC-9797- 1-2011] algorithm 5 and padding method 2 (CMAC)	128, 192, 256	[ICAO- TR-110], [BSI-TR- 03110-1- V220]	FCS_ COP.1/PACE_ MAC, FCS_ COP.1/CA_ MAC (see note 4)	
17	Trusted Chan- nel	Secure Mes- saging in ENC MAC mode established during PACE	[BSI-TR- 03110-1- V220]	see lines "PACE Key Derivation DH" and "PACE Key Derivation ECDH" of this table	[ICAO- TR-110], [BSI-TR- 03110-1- V220]	FTP_ ITC.1/SVD, FTP_ ITC.1/VAD, FTP_ ITC.1/DTBS, FTP_ ITC.1/PACE	
18	Trusted Chan- nel	Secure Mes- saging in ENC MAC mode established during CA after PACE	[BSI-TR- 03110-1- V220]	see lines "CA DH Key agree- ment and key deriva- tion" and "CA ECDH Key agree- ment and key deriva- tion" of this table	[ICAO- TR-110], [ICAO- 9303- 2015], [BSI-TR- 03110-1- V220]	FTP_ ITC.1/SVD, FTP_ ITC.1/PACE	
19	Cryptographic Primitive	DRG.4 random number gener- ator	[NIST- SP800- 90A] CTR_ DRBG, using AES as block cipher, random source of class PTG.2 according to [BSI- AIS31-V3]	./.	N/A	FCS_RNC.1 (see note 5)	

#	Purpose	Cryptographic Mechanism	Standard of Imple- menta- tion	Key size in bits	Standard of Appli- cation	Comments and ST Reference
20	Cryptographic Primitive	SHA-1, SHA- 256, SHA-384, SHA-512	[NIST- FIPS-180- 4]	./.	[BSI-TR- 03110-1- V220]	Signature verification, signature generation, key deriva- tion (see notes 6 and 7)

Notes

5760

5765

- This TOE uses the Infineon libraries RSA, ECC and Toolbox (ACL52 v2.09.002), SHA (HCL52 v1.12.001) and Symmetric Crypto Library (SCL52 v2.04.002) of the underlying chip SLC52GDA448*. For the standard of implementation of "digital signature verification" using RSA or EC see [Infineon-ST-SLC52-H13].
- 2. This TOE uses the Infineon libraries RSA, ECC and Toolbox (ACL52 v2.09.002), SHA (HCL52 v1.12.001) and Symmetric Crypto Library (SCL52 v2.04.002) of the underlying chip SLC52GDA448*. For the standard of implementation of "digital signature generation" using RSA or EC see [Infineon-ST-SLC52-H13].
 - 3. This TOE uses the Infineon libraries RSA, ECC and Toolbox (ACL52 v2.09.002), SHA (HCL52 v1.12.001) and Symmetric Crypto Library (SCL52 v2.04.002) of the underlying chip SLC52GDA448*. For the "cryptographic key generation algorithm" for RSA, EC and ECDH see [Infineon-ST-SLC52-H13].
 - This TOE uses the Infineon libraries RSA, ECC and Toolbox (ACL52 v2.09.002), SHA (HCL52 v1.12.001) and Symmetric Crypto Library (SCL52 v2.04.002) of the underlying chip SLC52GDA448*. For the standard of implementation of "Advanced Encryption Standard (AES)" see [Infineon-ST-SLC52-H13].
 - 5. This TOE uses the random numbers generation provided by the underlying chip SLC52GDA448* as random source for the hybrid deterministic random number generator. For the standard of implementation of "random numbers generation Class DRC.4 according to [BSI-AIS2031-RNG-CLASSES-V2]" see [Infineon-ST-SLC52-H13].
- 6. This TOE uses the Infineon libraries RSA, ECC and Toolbox (ACL52 v2.09.002), SHA (HCL52 v1.12.001) and Symmetric Crypto Library (SCL52 v2.04.002) of the underlying chip SLC52GDA448*. For the standard of implementation of hash algorithms SHA-{256, 384, 512} see [Infineon-Chip-HCL52].
- 7. This TOE uses the Infineon libraries RSA, ECC and Toolbox (ACL52 v2.09.002), SHA (HCL52 v1.12.001) and Symmetric Crypto Library (SCL52 v2.04.002) of the underlying chip SLC52GDA448*. For the standard of implementation of hash algorithms SHA-1 see [Infineon-Chip-HCL52].
 - 8. This TOE uses the Infineon libraries RSA, ECC and Toolbox (ACL52 v2.09.002), SHA (HCL52 v1.12.001) and Symmetric Crypto Library (SCL52 v2.04.002) of the underlying chip SLC52GDA448*. For computing the shared secret via the modular exponentiation function (CryptoRsaSignExpMask()) of the RSA crypto library is used. Function CryptoRsaSignExpMask() of RSA crypto library is used also for signing.

¹ Integrated Mapping is a licensed technology protected by IDEMIA under the patents FR2946818 and FR2946819 and their foreign extensions. Chip Authentication Mapping is a licensed technology protected by the BSI under the patent DE 10 2011 013 562.8 and foreign extensions.

- 9. EC curves for TA and AA are taken from [BSI-TR-03110-3-V221] Table 4: Standardized Domain Parameters.
- 5785

10. The RSA bit lengths for TA and AA are taken over from [BSI-TR-03110-3-V221] section A.7.3.2. Public Key Format.

11. Regarding the supported lengths for PIN.CH (6..16 Byte), PUK.CH (8..16 Byte), PIN.T (5 Byte), CAN (6..16 Byte) and PIN_ADMIN (24..32 Byte) refer to the guidance documentation.

Bibliography

5795

5800

5805

5815

5825

- ⁵⁷⁹⁰ [CC-Part1-V3.1] CCMB-2017-04-001, Common Criteria for Information Technology Security Evaluation, Part 1: Introduction and General Model, Common Criteria Maintenance Board, Version 3.1, Revision 5, 2017-04.
 - [CC-Part2-V3.1] CCMB-2017-04-002, Common Criteria for Information Technology Security Evaluation, Part 2: Security Functional Components, Common Criteria Maintenance Board, Version 3.1, Revision 5, 2017-04.
 - [CC-Part3-V3.1] CCMB-2017-04-003, Common Criteria for Information Technology Security Evaluation, Part 3: Security Assurance Components, Common Criteria Maintenance Board, Version 3.1, Revision 5, 2017-04.
 - [CEM-V3.1] CCMB-2017-04-004, Common Methodology for Information Technology Security Evaluation, Evaluation Methodology, Version 3.1, Revision 5, 2017-04.
 - [CC-CompositeEval-Smart-Cards] Composite product evaluation for Smart Cards and similar devices, September 2007, Version 1.0 Revision 1, CCDB-2007-09-001.
 - [BSI-AIS2031-RNG-CLASSES-V2] AIS 20 / AIS 31, A proposal for: Functionality classes for random number generators, Bundesamt für Sicherheit in der Informationstechnik (BSI), Version 2.0, 2011-09-18.
 - [BSI-AIS36-V5] AIS 36, Anwendungshinweise und Interpretationen zum Schema, AIS36: Kompositionsevaluierung, Bundesamt für Sicherheit in der Informationstechnik (BSI), Version 5, 2017-03-15.
- [BSI-AIS31-V3] AIS 31, Anwendungshinweise und Interpretationen zum Schema, AIS31: Funktionalitätsklassen und Evaluationsmethodologie für physikalische Zufallszahlengeneratoren, Bundesamt für Sicherheit in der Informationstechnik (BSI), Version 3, 2013-05-15.
 - [BSI-CC-PP-0055-110] Common Criteria Protection Profile Machine Readable Travel Document with "ICAO Application" Basic Access Control, BSI-CC-PP-0055 Version 1.10, Bundesamt für Sicherheit in der Informationstechnik (BSI), 2009-03-25.
 - [BSI-CC-PP-0059-2009-MA-02] Protection profiles for Secure signature creation device -Part 2: Device with key generation, Information Society Standardization System CEN/ISSS, EN 419211-2:2013, 2013-07-17.
- [BSI-CC-PP-0071-2012-MA-01] Protection profiles for Secure signature creation device Part
 4: Extension for device with key generation and trusted communication with certificate generation application, Information Society Standardization System CEN/ISSS, EN 419211-4:2013, 2013-11-27
 - [BSI-CC-PP-0072-2012-MA-01] Protection profiles for Secure signature creation device Part 5: Extension for device with key generation and trusted communication with signature creation application, Information Society Standardization System CEN/ISSS, EN 419211-5:2013, 2013-12-04.
 - [BSI-CC-PP-0056-V2-2012-MA-02] Assurance Continuity Maintenance Report BSI-CC-PP-0056-V2-2012-MA-02 for Common Criteria Protection Profile Machine Readable Travel Document with "ICAO Application" Extended Access Control with PACE (EAC PP) Version 1.3.2, Bundesamt für Sicherheit in der Informationstechnik (BSI), 2012-12-05.
 - [BSI-CC-PP-0068-V2-2011-MA-01] Machine Readable Travel Document using Standard Inspection Procedure with PACE(PACE PP), BSI-CC-PP-0068-V2-2011-MA-01, Version 1.0.1, Bundesamt für Sicherheit in der Informationstechnik (BSI), 2014-07-22.
- ⁵⁸³⁵ [BSI-CC-PP-0084-2014] Security IC Platform Protection Profile with Augmentation Packages, Bundesamt für Sicherheit in der Informationstechnik (BSI), Version 1.0, 2014-01-13.

[BSI-CC-PP-0086-2015] Common Criteria Protection Profile / Electronic document implementing Extended Access Control Version 2 defined in BSI TR-03110 [EAC2-PP], Bundesamt für Sicherheit in der Informationstechnik (BSI), Version 1.01, 2015-05-20.

⁵⁸⁴⁰ [BSI-TR-03110-1-V220] Technical Guideline TR-03110-1, Advanced Security Mechanisms for Machine Readable Travel Documents and eIDAS Token - Part 1 - eMRTDs with BAC/PACEv2 and EACv1, Bundesamt für Sicherheit in der Informationstechnik (BSI), Version 2.20, 2015-02-26.

[BSI-TR-03110-2-V221] Technical Guideline TR-03110, Advanced Security Mechanisms for Machine Readable Travel Documents and eIDAS Token ü Part 2 - Protocols for electronic IDentification, Authentication and trust Services (eIDAS), Bundesamt für Sicherheit in der Informationstechnik (BSI), Version 2.21, 2016-12-21.

[BSI-TR-03110-3-V221] BSI, Technical Guideline TR-03110, Advanced Security Mechanisms for Machine Readable Travel Documents and eIDAS Token - Part 3 - Common Specifications, Bundesamt für Sicherheit in der Informationstechnik (BSI), Version 2.21, 2016-12-21.

[BSI-TR-03110-4-V221] BSI, Technical Guideline TR-03110, Advanced Security Mechanisms for Machine Readable Travel Documents and eIDAS Token - Part 4: Applications and Document Profiles, Bundesamt für Sicherheit in der Informationstechnik (BSI), Version 2.21, 2016-12-21

[BSI-TR-03111-V210-ECC] TR-03111, Technical Guideline TR-03111: Elliptic Curve Cryptography, Bundesamt für Sicherheit in der Informationstechnik (BSI), Version 2.10, 2018-06-01.

[BSI-TR-03116-2] TR-03116-2, Technische Richtlinie BSI TR-03116 - Kryptographische Verfahren für Projekte der Bundesregierung - Teil 2: Hoheitliche Dokumente, Bundesamt für Sicherheit in der Informationstechnik (BSI), Stand 2021, 2021-02-23.

[EU-Reg-910-2014] eIDAS Regulation (Regulation (EU) No 910/2014), REGULATION (EU) No 910/2014 OF THE EUROPEAN PARLIAMENT AND OF THE COUNCIL of 23 July 2014 on electronic identification and trust services for electronic transactions in the internal market and repealing Directive 1999/93/EC. Official Journal of the European Communities, L257:73 - 114, 2014-08-28.

[ICAO-9303-2015] ICAO Doc 9303, Machine Readable Travel Documents - Machine Readable Passports, (this includes the latest supplemental for ICAO Doc 9303 which also should be considered), International Civil Aviation Organization (ICAO), Seventh Edition, 2015.

⁵⁸⁷⁰ [ICAO-TR-110] ICAO SAC v1.1, Machine Readable Travel Documents, TECHNICAL REPORT, Supplemental Access Control for Machine Readable Travel Documents, International Civil Aviation Organization (ICAO), Version 1.1, 2014-04-15.

[NIST-FIPS-180-4] FIPS PUB 180-4, Secure Hash Standard (SHS), Information Technology Laboratory, National Institute of Standards and Technology (NIST), August 2015.

⁵⁸⁷⁵ [NIST-FIPS-186-4] FIPS PUB 186-4, DIGITAL SIGNATURE STANDARD (DSS), Information Technology Laboratory, National Institute of Standards and Technology (NIST), 2013-07.

[NIST-FIPS-197] FIPS PUB 197, ADVANCED ENCRYPTION STANDARD (AES), Information Technology Laboratory, National Institute of Standards and Technology (NIST), 2001-11-26

[ISO-IEC-7816-part-2] ISO/IEC 7816: Identification cards - Integrated circuit(s) cards with contacts - Part 2: Dimensions and location of contacts, Version Second Edition, ISO/IEC, 2008.

[ISO-IEC-7816-part-4] ISO/IEC 7816-4:2013, Identification cards – Integrated circuit cards – Part 4: Organization, security and commands for interchange, ISO/IEC, 2013-04.

[ISO-IEC-14443-2018] ISO/IEC 14443 Identification cards - Contactless integrated circuit cards - Contactless proximity objects, ISO/IEC, 2018.

5855

5860

5865

5880

5885

5845

- [ISO-IEC-9797-1-2011] ISO/IEC 9797-1:2011, Information technology Security techniques Message Authentication Codes (MACs) – Part 1: Mechanisms using a block cipher, ISO/IEC, 2011-03.
- [RFC-5639-2010-03] RFC 5639, Elliptic Curve Cryptography (ECC) Brainpool Standard Curves and Curve Generation, 2010-03.
- [NIST-800-38A-2001] NIST Special Publication 800-38A, Recommendation for Block Cipher Modes of Operation: Methods and Techniques, National Institute of Standards and Technology (NIST), 2001 Edition, 2001-12.
- [NIST-SP800-67] NIST Special Publication 800-67, Recommendation for the Triple Data Encryption Algorithm (TDEA) Block Cipher, National Institute of Standards and Technology (NIST), Revision 2, 2012-01.
 - [NIST-SP800-90A] NIST Special Publication 800-90A, Recommendation Random Number Generation Using Deterministic Random Bit Generators, National Institute of Standards and Technology (NIST), Revision 1, 2015-06.
- ⁵⁹⁰⁰ [RSA-PKCS1-v2.2] PKCS #1 v2.2: RSA Cryptography Standard, Version 2.2, 2012-10-27.

5890

5905

- [RSA-PKCS-3-V1.4] PKCS #3: Diffie-Hellman Key-Agreement Standard, An RSA Laboratories Technical Note, Version 1.4, Revised, 1993-11-01.
- [Infineon-ST-SLC52-H13] Security Target IFX_CCI_000003h, IFX_CCI_000005h, IFX_CCI_ 00008h IFX_CCI_00000Ch, IFX_CCI_000013h, IFX_CCI_000014h, IFX_CCI_ 000015h, IFX_CCI_00001Ch, IFX_CCI_00001Dh, IFX_CCI_000021h, IFX_CCI_ 000022h with Options, Common Criteria EAL6 augmented / EAL6+, Infineon, Revision 5.1, 2024-09-11.
- [Infineon-Chip-HW-Ref-16bit-V01] 16-bit Security Controller Family V01, Hardware Reference Manual (HRM), Revision 7.0, 2019-06-11
- ⁵⁹¹⁰ [Infineon-Chip-HCL52] HCL52-CPU-C65 Hash Crypto Library for CPU SHA, 16-bit Security Controller, User interface manual, v1.12.001, 2020-01-14.
 - [ANSI-X9.62] American National Standard X9.62-2005, Public Key Cryptography for the Financial Services Industry, The Elliptic Curve Digital Signature Algorithm (ECDSA), ANSI, 2005-11-16.
- ⁵⁹¹⁵ [ANSI-X9.63] American National Standard X9.63-2001, Public Key Cryptography for the Financial Services Industry: Key Agreement and Key Transport Using Elliptic Curve Cryptography, ANSI, 2001-11-20.
 - [ISO-IEC-14888-3] ISO/IEC 14888_3:2006 Information technology Security techniques -Digital signatures with appendix - Part 3: Discrete logarithm based mechanisms, ISO/IEC, 2006-11.
 - [ISO-IEC-11770-3] ISO/IEC 11770-3:2015, Information technology Security techniques Key management Part 3: Mechanisms using asymmetric techniques, ISO/IEC, 2015-08.
 - [IEEE-1363] IEEE 1363A-2004, IEEE Standard Specifications for Public-Key Cryptography, IEEE Standards Board, 2004-07-22.
- ⁵⁹²⁵ [SOG-IS-Crypto-Catalog-V1.3] SOG-IS Crypto Evaluation Scheme Agreed Cryptographic Mechanisms, Version 1.3, 2023-02.
 - [DIR-1999-93-EC] DIRECTIVE 1999/93/EC OF THE EUROPEAN PARLIAMENT AND OF THE COUNCIL of 13 December 1999 on a Community framework for electronic signatures. Official Journal of the European Communities, L13:12 20, 2000-01-19.
- [Eviden-V61-ADM] Administrator Guidance 'CardOS V6.1 ID R1.0' and 'CardOS V6.1 ID R1.0 (BAC)', Eviden Germany GmbH
 - [Eviden-V61-USR] User Guidance 'CardOS V6.1 ID R1.0' and 'CardOS V6.1 ID R1.0 (BAC)', Eviden Germany GmbH

Index

A

```
Accessibility to the TOE functions
and data only for authorised
subjects, 17
Administrator, 20
Advanced Inspection Procedure, 3
5940 AIP, 3
Attacker, 19
Authenticity of the travel
document's chip, 17
```

В

5945 BAC, 2 Basic Inspection System with PACE, 18 BIS-BAC, 2 BIS-PACE, 18

5950 C

```
CAN, 2

CfPOE, 162

Common Criteria, 3

Country Signing Certification

Authority, 19

Country Verifying Certification

Authority, 19

CSCA, 19

CVCA, 19
```

5960 D

Document Signer, 18 Document Verifier, 20 DS, 19 DTBS, 2 5965 DTBS, DTBS/R, 17 DV, 20

Ε

EAC, 2 EIS, 20 5970 Evaluation Assurance Level, 3 Extended Inspection System, 20

G

Genuineness of the TOE,17

I

5975 Inspection system, **20** IrOE, **162** IS. **20**

L

Logical travel document sensitive 5980 User Data,**17**

Μ

MRZ.2 Ρ 5985 PACE, 2 Personalisation Agent, 19 PIN, 2 PP0056 FCS CKM.1; CA EC, 64 5990 FCS_CKM.1; CA RSA, 65 FCS_CKM.4; CA Session Keys, 70 FCS_COP.1; AA_SGEN_EC, 78 FCS_COP.1; AA_SGEN_RSA, 79 FCS_COP.1; CA_ENC, 73 5995 FCS_COP.1; CA_MAC, 74 FCS_COP.1; SIG_VER_EC, 76 FCS_COP.1; SIG_VER_RSA, 77 FDP_ACC.1; TRM, 92 FDP_ACF.1; TRM, 93 6000 PP0059 FCS_CKM.1; SCD/SVD EC KeyPair, 68 FCS_CKM.1; SCD/SVD RSA KeyPair, 69 FCS_CKM.4; SCD,70 6005 FCS COP.1; AES MAC, 73 FCS_COP.1; EC digital signature creation,70 FCS_COP.1; RSA digital signature creation, 71 6010 FCS_COP.1; SHA, 72 FDP RIP.1,95 PP0068 FAU_SAS.1,114 FCS_CKM.1; DH_PACE_EC, 66 6015 FCS_CKM.1; DH_PACE_RSA, 67 FCS_CKM.4; PACE Session Keys, 70 FCS_COP.1; PACE_ENC, 75 FCS_COP.1; PACE_MAC, 76 FDP_ACC.1; TRM, 92 6020 FDP ACF.1; TRM. 93 FDP_RIP.1,95 FDP UCT.1; TRM, 95 FDP_UIT.1; TRM, 96 6025 Protection Profile, 3 PTRNG. 2 Q QES, 2

Manufacturer, 19

MRTD, 2

R

6030 RAD, 2 Reference Authentication Data, 3

S

SCD, 17 Security Target, 3

```
SgOE, 162
Signatory, 20
Signature Creation Data, 3
Signature Verification Data, 3
SIP, 3
Standard Inspection Procedure, 3
SVD, 2, 17
```

Т

```
Target of Evaluation, 3
Terminal, 18
6045 TOE, 2
TOE internal non-secret
cryptographic material, 18
TOE internal secret cryptographic
keys, 18
6050 TOE Security Functions, 3
travel document communication
establishment authorisation
data, 18
travel document holder, 18
6055 travel document presenter, 18
travel document tracing data, 17
traveller, 18
```

U

User, **20** ⁶⁰⁶⁰ user data stored on the TOE, **17** user data transferred between the TOE and the terminal connected, **17**

V

6065 VAD, 2 Verification Authentication Data, 3