



www.hidglobal.com

www.arjo-systems.com

HID Global / Arjo Systems viale Remo De Feo, 1 80022 Arzano (NA), ITALY

## SOMA-c007 Machine Readable Electronic Document

Security Target
ICAO Application
Basic Access Control

**Public Version** 

Common Criteria version 3.1 revision 4
Assurance Level EAL4+

Version 1.0

Date 2017-09-21

Reference TCAE160019

Classification PUBLIC



# **Table of Contents**

| Ak | Abbreviations and Notations7 |       |  |    |  |
|----|------------------------------|-------|--|----|--|
| 1. | . Introduction               |       |  | 9  |  |
|    | 1.1                          | ST    | overview   | 9  |  |
|    | 1.2                          | ST    | reference  | 10 |  |
|    | 1.3                          | TOI   | E reference  | 10 |  |
|    | 1.4                          | TOI   | E overview   | 11 |  |
|    | 1.                           | 4.1   | TOE definition   | 11 |  |
|    | 1.                           | 4.2   | TOE usage and security features for operational use    | 11 |  |
|    | 1.                           | 4.3   | Non-TOE hardware/software/firmware required by the TOE | 14 |  |
|    | 1.5                          | TOI   | E Life-cycle   | 14 |  |
|    | 1.                           | 5.1   | Phase 1: Development                                   | 18 |  |
|    | 1.                           | 5.2   | Phase 2: Manufacturing                                 | 19 |  |
|    | 1.                           | 5.3   | Phase 3: Personalization                               | 20 |  |
|    | 1.                           | 5.4   | Phase 4: Operational use                               | 21 |  |
|    | 1.6                          | TOI   | E Description  | 22 |  |
|    | 1.                           | 6.1   | Physical scope of the TOE                              | 22 |  |
|    | 1.                           | 6.2   | Other non-TOE physical components                      | 22 |  |
|    | 1.                           | 6.3   | Logical scope of the TOE                               | 23 |  |
| 2. | Cor                          | nforn | nance claims   | 26 |  |
|    | 2.1                          | Cor   | mmon Criteria Conformance                              | 26 |  |
|    | 2.2                          | Pro   | tection Profile Conformance                            | 26 |  |
|    | 2.3                          | Pac   | ckage Conformance                                      | 26 |  |
|    | 2.4                          | Cor   | nformance Rationale                                    | 26 |  |

SOMA-c007



| 3.         | Sec | urity | Problem Definition                               | 30        |
|------------|-----|-------|--|-----------|
|            | 3.1 | Intro | oduction   | 30        |
|            | 3.  | 1.1   | Assets   | 30        |
|            | 3.  | 1.2   | Subjects   | 30        |
|            | 3.2 | Ass   | umptions   | 32        |
|            | 3.3 | Thre  | eats   | 34        |
|            | 3.4 | Org   | anizational Security Policies                    | 38        |
| <b>4</b> . | Sec | urity | Objectives                                       | 40        |
|            | 4.1 | Sec   | urity Objectives for the TOE                     | 40        |
|            | 4.2 | Sec   | urity Objectives for the Operational Environment | 44        |
|            | 4.3 | Sec   | urity Objective Rationale                        | 47        |
| <b>5</b> . | Ext | ende  | d Components Definition                          | <b>51</b> |
|            | 5.1 | Defi  | nition of the family FAU_SAS                     | 51        |
|            | 5.2 | Defi  | nition of the family FCS_RND                     | 51        |
|            | 5.3 | Defi  | nition of the family FMT_LIM                     | <b>52</b> |
|            | 5.4 | Defi  | nition of the family FPT_EMSEC                   | 54        |
| <b>6</b> . | Sec | urity | Requirements                                     | <b>56</b> |
|            | 6.1 | Sec   | urity Functional Requirements for the TOE        | <b>56</b> |
|            | 6.  | 1.1   | Class FAU Security Audit                         | <b>56</b> |
|            | 6.  | 1.2   | Class FCS Cryptographic Support                  | <b>57</b> |
|            | 6.  | 1.3   | Class FIA Identification and Authentication      | 63        |
|            | 6.  | 1.4   | Class FDP User Data Protection                   | 71        |
|            | 6.  | 1.5   | Class FMT Security Management                    | 75        |
|            | 6.  | 1.6   | Class FPT Protection of the Security Functions   | 81        |
|            | 6.2 | Sec   | urity Assurance Requirements for the TOE         | 84        |

SOMA-c007

Reference: TCAE160019





|            | 6.3   | Sec  | curity Requirements Rationale                                     | 85   |
|------------|-------|------|---|------|
|            | 6.3   | 3.1  | Security functional requirements rationale                        | 85   |
|            | 6.3   | 3.2  | Dependency Rationale  | 90   |
|            | 6.3   | 3.3  | Security Assurance Requirements Rationale                         | 93   |
|            | 6.3   | 3.4  | Security Requirements – Mutual Support and Internal Consistency . | 93   |
| <b>7</b> . | TO    | E Su | mmary Specification   | 95   |
|            | 7.1   | Cov  | /erage of SFRs  | 95   |
|            | 7.    | 1.1  | SS.AG_ID_AUTH Agents Identification & Authentication              | 95   |
|            | 7.    | 1.2  | SS.SEC_MSG Data exchange with Secure Messaging                    | 96   |
|            | 7.    | 1.3  | SS.ACC_CNTRL Access Control of stored Data Objects                | 97   |
|            | 7.    | 1.4  | SS.LFC_MNG Life cycle management                                  | 97   |
|            | 7.    | 1.5  | SS.SW_INT_CHECK Software integrity check of TOE's assets          | 98   |
|            | 7.    | 1.6  | SS.SF_HW Security features provided by the hardware               | 98   |
|            | 7.2   | Ass  | surance Measures  | 101  |
| 8.         | Ref   | eren | ces   | 104  |
|            | 8.1   | Acr  | onyms   | 104  |
|            | 8.2   | Glo  | ssary   | 105  |
|            | 8.3   | Tec  | hnical References   | 112  |
| A          | opend | ix A | Platform identification   | .116 |



# **List of Tables**

| Table 1-1  | ST reference   | .10 |
|------------|--|-----|
| Table 1-2  | TOE reference  | .10 |
| Table 1-3  | Legend for deliveries not occurring between consecutive actors           | .15 |
| Table 1-4  | Roles Identification   | .17 |
| Table 1-5  | Identification of recipient actors for the guidance documentation of the | !   |
| TOE        |  | .18 |
| Table 2-1  | Modified elements in the security problem definition and security        |     |
| objectives |  | .27 |
| Table 2-2  | SFRs iterations and refinements  | .29 |
| Table 4-1  | Security Objective Rationale   | .47 |
| Table 5-1  | Family FAU_SAS   | .51 |
| Table 5-2  | Family FCS_RND   | .52 |
| Table 5-3  | Family FMT_LIM   | .53 |
| Table 5-4  | Family FPT_EMSEC   | .55 |
| Table 6-1  | Overview of the authentication mechanisms used                           | .63 |
| Table 6-2  | Assurance requirements at EAL4+  | .85 |
| Table 6-3  | Coverage of Security Objectives for the TOE by SFR                       | .85 |
| Table 6-4  | Dependencies between the SFR for the TOE                                 | .90 |
| Table 7-1  | Summary of authentication mechanisms                                     | .95 |
| Table 7-2  | Coverage of SFRs by security services                                    | 00  |
| Table 7-3  | Assurance Requirements documentation1                                    | 02  |

SOMA-c007





# **List of Figures**

| Figure 1-1 | TOE life cycle                 | .16 |
|------------|--------------------------------|-----|
| Figure 1-2 | Smart card physical components | .23 |
| Figure 1-3 | TOE architectural overview     | .24 |

## **Abbreviations and Notations**

#### Numerical values

Numbers are printed in decimal, hexadecimal or binary notation.

Hexadecimal values are indicated with a 'h' suffix as in XXh, where X is a hexadecimal digit from 0 to F.

Decimal values have no suffix.

Example: the decimal value 179 may be noted as the hexadecimal value B3h.

#### Denoted text

The text added to provide details on how the TOE implementation fulfils some security requirements is written in italics and is preceded by the numbered tag "Application Note".

Any terms replacing the one used in the PP are printed blue.

Example: e-Document instead of MRTD.

#### Key words

The words "MUST", "MUST NOT", "REQUIRED", "SHALL", "SHALL NOT", "SHOULD", "SHOULD NOT", "RECOMMENDED", "MAY" and "OPTIONAL" are to be interpreted as described in RFC2119 [R24].

#### Diagram legend

The following legend applies to the diagrams that illustrate the high-level objects present in the TOE persistent memory at the completion of the various stages of the TOE life cycle (cf. section 1.5):

Version: 1.0 Date: 2017-09-21 Reference: TCAE160019 page 7 of 116

**Security Target** 


**Basic Access Control** 

Elementary File

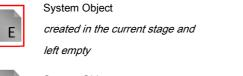
left empty

created in the current stage and





E





Version: 1.0 Date: 2017-09-21 Reference: TCAE160019 page 8 of 116

# 1. Introduction

#### 1.1 ST overview

This Security Target (ST) document defines the security objectives and requirements, as well as the scope of the Common Criteria evaluation of SOMA-c007 Machine Readable Electronic Document.

SOMA-c007

The Target Of Evaluation (TOE) is the integrated circuit chip Infineon *M7892 G12* equipped with the operating system SOMA-c007 and with e-Document applications, namely an International Civil Aviation Organization (ICAO) application compliant with ICAO Doc 9303 [R22][R23], and a Secure Signature Creation Device (SSCD) application compliant with European Commission Directive 1999/93/ec [R20]. The SSCD application can optionally be configured as a PKCS #15 application [R40].

The TOE adds security features to a document booklet or card, providing machine-assisted identity confirmation and machine-assisted verification of document security, as well as secure signature creation.

This ST addresses the Basic Access Control (BAC) security mechanism, featured by the ICAO application according to ICAO Doc 9303 [R23].

The ICAO application also supports the following advanced security methods:

- Extended Access Control (EAC), which includes Chip Authentication according to ICAO Doc 9303 7<sup>th</sup> ed. Part 11 [R23], and Terminal Authentication according to BSI TR-03110 [R14][R15],
- Password Authenticated Connection Establishment (PACE), according to ICAO Doc 9303 7<sup>th</sup> ed. Part 11 [R23] and
- Active Authentication according to ICAO Doc 9303 7<sup>th</sup> ed. Part 11 [R23]

which are addressed by another ST [R1].

The SSCD application requirements are addressed by still another ST [R2].

Version: 1.0 Date: 2017-09-21 Reference: TCAE160019 page 9 of 116



#### ST reference 1.2

#### Table 1-1 ST reference

SOMA-c007

| Title     | Security Target SOMA-c007 Machine Readable Electronic Document - ICAO Application - Basic Access Control - Public Version |
|-----------|---|
| Version   | 1.0   |
| Authors   | Marco EVANGELISTA, Pasquale NOCE  |
| Reference | TCAE160019  |

#### 1.3 **TOE** reference

Table 1-2 TOE reference

| TOE name                | SOMA-c007 Machine Readable Electronic Document Basic Access Control |  |
|-------------------------|---|--|
| TOE version             | 2   |  |
| TOE developer           | HID Global/Arjo Systems   |  |
| TOE identifier          | SOMA-c007_2   |  |
| TOE identification data | 53h 4Fh 4Dh 41h 2Dh 63h 30h 30h 37h 5Fh 32h                         |  |

The TOE is delivered as a chip ready for initialization. It is identified by the following string, which constitutes the TOE identifier:

### SOMA-c007 2

(ASCII codes 53h 4Fh 4Dh 41h 2Dh 63h 30h 30h 37h 5Fh 32h)

#### where:

- "SOMA-c007" is the product name,
- the underscore character is a separator, and
- "2" is the TOE version number.

The ASCII encoding of the TOE identifier constitutes the TOE identification data, located in the persistent memory of the chip. Instructions for reading these data are provided by the guidance documentation [R3] [R4] [R5] [R6].

Version: 1.0 Date: 2017-09-21 Reference: TCAE160019 page 10 of 116



#### 1.4 **TOE** overview

#### 1.4.1 TOE definition

The TOE is the integrated circuit chip of machine readable electronic documents programmed according to the Logical Data Structure (LDS) [R22] and providing the Basic Access Control (BAC) according to ICAO Doc 9303 7th edition Part 11 [R23].

SOMA-c007

The TOE is composed of:

- the circuitry of the dual-interface e-Document's chip Infineon M7892 G12 (see Appendix A),
- the IC Dedicated Software with the parts IC Dedicated Test Software and IC Dedicated Support Software,
- the smart card operating system SOMA-c007,
- an ICAO application compliant with ICAO Doc 9303-10 [R22] and Doc 9303-11 [R23],
- a SSCD application compliant with European Parliament Directive 1999/93/EC [R20] (this application is not in the scope of this ST),
- the associated guidance documentation [R3] [R4] [R5] [R6].

On account of its composite nature, the TOE evaluation builds on the evaluation of the integrated circuit.

The TOE supports wired communication, through the IC contacts exposed to the outside, as well as wireless communication through an antenna connected to the IC. Both the TOE and the antenna are embedded in a paper or plastic substrate, that provides mechanical support and protection.

Once personalized with the data of the legitimate holder and with security data, the e-Document can be inspected by authorized agents.

The TOE is meant for "global interoperability". According to ICAO the term is understood as "the capability of inspection systems (either manual or automated) in different States throughout the world to exchange data, to process data received from systems in other States, and to utilize that data in inspection operations in their respective States".

The TOE is supplied with a file system, that contains all the data used in the context of the ICAO application as described in the Protection Profile [R11].

### 1.4.2 TOE usage and security features for operational use

A State or Organization issues e-Documents to be used by the holder. The user presents an e-Document to the inspection system to prove his or her identity.

The e-Document in context of this protection profile contains

i. visual (eye readable) biographical data and portrait of the holder,

Version: 1.0 Date: 2017-09-21 Reference: TCAE160019 page 11 of 116



- ii. a separate data summary (MRZ data) for visual and machine reading using OCR methods in the Machine readable zone (MRZ) and
- iii. data elements on the e-Document's chip according to LDS for machine reading.

The authentication of the presenter<sup>1</sup> is based on:

- the possession of a valid e-Document personalized for the holder with the claimed identity as given on the biographical data page and
- biometrics using the reference data stored in the e-Document chip.

The Issuing State or Organization ensures the authenticity of the data of genuine e-Documents, The receiving State or Organization trusts a genuine e-Document of an Issuing State or Organization.

For this security target the e-Document is viewed as the unit of:

- the physical e-Document as electronic document in the form of paper, plastic and chip. It presents visual readable data including (but not limited to) personal data of the e-Document holder:
  - the biographical data on the biographical data page of the e-Document booklet.
  - ii. the printed data in the Machine-Readable Zone (MRZ),
  - iii. the printed portrait
- the logical e-Document as data of the e-Document holder stored according to the Logical Data Structure [R12] as specified by ICAO on the integrated circuit. It presents machine readable data including (but not limited to) personal data of the e-Document holder:
  - i. the digital Machine Readable Zone Data (digital MRZ data, EF.DG1),
  - ii. the digitized portraits (EF.DG2),
  - iii. the biometric reference data of finger(s) (EF.DG3) or iris image(s) (EF.DG4) or both<sup>2</sup>;
  - iv. the other data according to LDS (EF.DG5 to EF.DG16)
  - v. the Document security object (SO<sub>D</sub>),
  - vi. security data objects required for product management.

**Application Note 1** *EF.DG15* is out of the scope of this ST as Active Authentication is not included in the TOE.

Version: 1.0 Date: 2017-09-21 Reference: TCAE160019 page 12 of 116

<sup>&</sup>lt;sup>1</sup> The person presenting the eDocument to the Inspection System.

<sup>&</sup>lt;sup>2</sup> These biometric reference data are optional according to [R16]. These data are protected by means of extended access control, which is out of scope of this ST.



The Issuing State or Organization implements security features of the e-Document to maintain the authenticity and integrity of the e-Document and its data. The e-Document as the book or card and the e-Document's chip are uniquely identified by the Document Number.

The physical e-Document is protected by physical security measures (e.g. watermark on paper, security printing), logical (e.g. authentication keys of the e-Document's chip) and organizational security measures (e.g. control of materials, personalization procedures). These security measures include the binding of the e-Document's chip to the book or card.

The logical e-Document delivered by the IC Manufacturer to the Initialization Agent is protected by a mechanism requiring decrypting of a cryptogram by means of AES 256 cryptography, until completion of the initialization process. After completion, the decryption of the cryptogram is no longer possible.

The logical e-Document delivered by the Initialization Agent to the Pre-personalization Agent is protected by a mutual authentication mechanism based on symmetric cryptography until completion of the pre-personalization processes. After completion the authentication keys are disabled.

The logical e-Document is protected in authenticity and integrity by a digital signature created by the document signer acting for the issuing State or Organization and the security features of the e-Document's chip.

The ICAO defines the baseline required security methods Passive Authentication and the following optional advanced security methods:

- Basic Access Control to the logical e-Document,
- Active Authentication of the e-Document's chip,
- Extended Access Control to and
- the Data Encryption of sensitive biometrics as an optional security measure in the ICAO Doc 9303 [R23].

The Passive Authentication and the Data Encryption are performed completely and independently of the TOE by the TOE environment.

This security target addresses the protection of the logical e-Document:

- i. in integrity by write-only-once access control and by physical means and
- ii. in confidentiality by the Basic Access Control Mechanism.

This security target does not address the Active Authentication and the Extended Access Control as optional security mechanisms.

Version: 1.0 Date: 2017-09-21 Reference: TCAE160019 page 13 of 116



The Basic Access Control is a security feature which is mandatory supported by the TOE. The inspection system:

- i. reads optically the e-Document,
- ii. authenticates itself as inspection system by means of Document Basic Access Keys.

After successful authentication of the inspection system, the e-Document chip provides read access to the logical e-Document by means of private communication (secure messaging) with this inspection system [R23], section 9.8.

## 1.4.3 Non-TOE hardware/software/firmware required by the TOE

There is no explicit non-TOE hardware, software or firmware required by the TOE to perform its claimed security features. The TOE is defined to comprise the chip and the complete operating system and application. Note, the substrate holding the chip as well as the antenna (if any) and the booklet or plastic card (holding the printed MRZ) are needed to represent a complete e-Document, nevertheless these parts are not essential for the secure operation of the TOE.

## 1.5 TOE Life-cycle

The TOE life cycle is described in terms of the following four life cycle phases, each divided in one or more steps:

- 1. Phase 1: Development, composed of
  - Step 1) the development of the operating system software by the Embedded Software Developer and
  - Step 2) the development of the integrated circuit by the IC Manufacturer;
- 2. Phase 2: Manufacturing, composed of
  - Step 3) the fabrication of the integrated circuit by the IC Manufacturer,
  - Step 4) the embedding of the chip in a substrate with an antenna. The antenna may be omitted if the IC contacts are exposed.
  - Step 5) the initialization and OS configuration and
  - Step 6) the pre-personalization of the e-Document;
- 3. Phase 3: Personalization, comprising
  - Step 7) Personalization of the e-Document for the holder
- 4. Phase 4: Operational Use, comprising
  - Step 8) Inspection of the e-Document

**Application Note 2** The entire Development phase, as well as Step 3 "fabrication of the

Version: 1.0 Date: 2017-09-21 Reference: TCAE160019 page 14 of 116



integrated circuit" of the Manufacturing phase are the only phases covered by assurance as during these phases the TOE is under construction in a protected environment.

Figure 1-1 shows life cycle phases and steps. The picture also identifies the actors involved in each life cycle step. Direct deliveries of items between actors are represented with continuous lines, while deliveries in which intermediate actors may be in charge of receiving the exchanged items and forwarding them to the subsequent actors are represented with dotted lines.

Deliveries of items not occurring between consecutive actors are just marked with letters in order to preserve the clarity of the diagram. A legend for these deliveries, which identifies the exchanged items for each of them, is provided in Table 1-3.

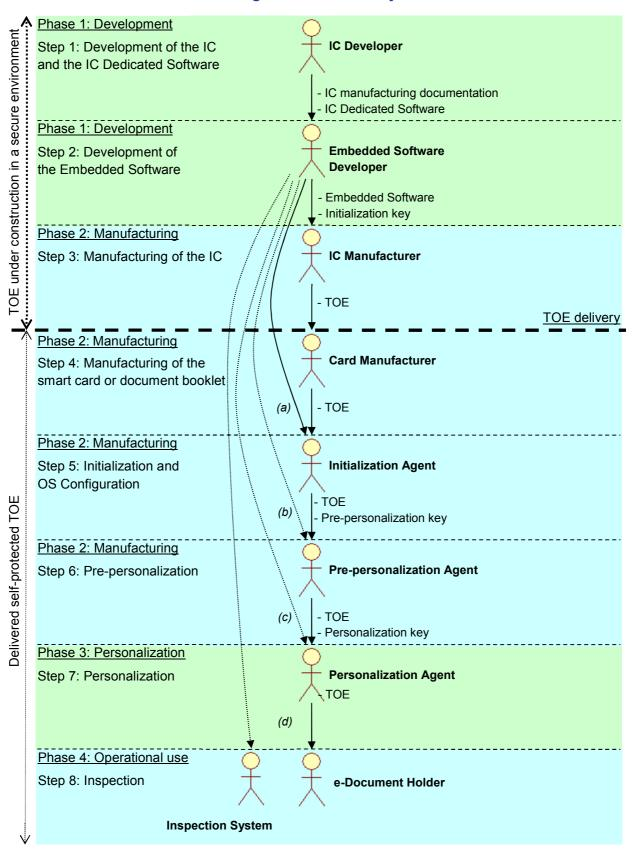
Table 1-3 Legend for deliveries not occurring between consecutive actors

| Delivery | Delivered items              |  |
|----------|------------------------------|--|
| (2)      | Initialization cryptograms   |  |
| (a)      | Initialization guidance      |  |
| (b)      | Pre-personalization key      |  |
| (b)      | Pre-personalization guidance |  |
| (c)      | Personalization guidance     |  |
| (d)      | Operational user guidance    |  |

Version: 1.0 Date: 2017-09-21 Reference: TCAE160019 page 15 of 116



Figure 1-1 TOE life cycle



Version: 1.0 Date: 2017-09-21 Reference: TCAE160019 page 16 of 116



Detailed information about the operations available in each life cycle phase of the TOE is provided in the guidance documentation.

Table 1-4 identifies the roles in each phase of the TOE life cycle.

**Table 1-4 Roles Identification** 

| Phase | Role                              | Identification  | Data loaded   |
|-------|-----------------------------------|---|---|
| 1     | IC Developer                      | Infineon  | N/A   |
| 1     | Embedded<br>Software<br>Developer | Arjo Systems  | N/A   |
| 2     | IC<br>Manufacturer                | Infineon  | Initialization key<br>Initial data for internal objects.  |
| 2     | Card<br>Manufacturer              | The agent who is acting on behalf of the Issuing State or Organization to assemble the booklet or plastic card by embedding the TOE and antenna into the substrate. | N/A   |
| 2     | Initialization<br>Agent           | The agent who is acting on behalf of the Issuing State or Organization to configure the OS and load the Prepersonalization key.                                     | Initial OS parameters (initialization cryptogram). Further details are provided by the Initialization Guidance [R3].  |
| 2     | Pre-<br>personalization<br>Agent  | The agent who is acting on behalf of the Issuing State or Organization to assemble the document book embedding the TOE, and to pre-personalize the e-Document       | Personalization keys, Chip Authentication keys, Active Authentication keys, Initial LDS configuration. Further details are provided by the Pre-personalization Guidance [R4]. |
| 3     | Personalization<br>Agent          | The agent who is acting on the behalf of the Issuing State or Organization to personalize the e-Document for the holder   | PACE keys, BAC keys, Trustpoint, Certificates, Initial LDS configuration. Further details are provided by the Personalization Guidance [R5].                                  |
| 4     | e-Document<br>Holder              | The rightful owner of the e-<br>Document  | N/A   |

Version: 1.0 Date: 2017-09-21 Reference: TCAE160019 page 17 of 116



| Phase | Role                       | Identification   | Data loaded |
|-------|----------------------------|--|-------------|
|       | e-Document<br>Manufacturer | Role that collectively identifies the Initialization Agent and the Prepersonalization Agent.   | N/A         |
|       | Manufacturer               | Role that collectively identifies the roles acting in Phase 2, i.e. IC Manufacturer, Card Manufacturer and Prepersonalization Agent. | N/A         |

Table 1-5 identifies, for each guidance document, the actors who are the intended recipients of that item.

Table 1-5 Identification of recipient actors for the guidance documentation of the TOE

| Guidance document            | Recipient actors          |  |
|------------------------------|---------------------------|--|
| Initialization guidance      | Initialization Agent      |  |
| Pre-personalization guidance | Pre-personalization Agent |  |
| Personalization guidance     | Personalization Agent     |  |
| Operational user guidance    | Inspection System         |  |

The phases and steps of the TOE life cycle are described in what follows. The names of the involved actors are emphasized using boldface.

## 1.5.1 Phase 1: Development

(Step 1) The **IC Developer** develops the integrated circuit, the IC Dedicated Software, and the guidance documentation associated with these TOE components.

Finally, the following items are securely delivered to the **Embedded Software Developer** and the **IC Manufacturer**:

- the IC manufacturing documentation,
- the IC Dedicated Software.

(Step 2) The **Embedded Software Developer** uses the guidance documentation for the integrated circuit and for relevant parts of the IC Dedicated Software and develops the Embedded Software (consisting of the operating system, the ICAO application, and the

Version: 1.0 Date: 2017-09-21 Reference: TCAE160019 page 18 of 116



SSCD application), as well as the guidance documentation associated with these TOE components.

Furthermore, the **Embedded Software Developer** generates the initialization key and the pre-personalization key, and makes use of the former key to encrypt the latter one, as well as (optionally) a bitmap encoding configuration data for the operating system.

Finally, the following items are securely delivered to the **IC Manufacturer**:

- the Embedded Software,
- the initialization key.

Moreover, the cryptograms enciphered using the initialization key are securely delivered to the **Initialization Agent**, while the pre-personalization key is securely delivered to either the **Initialization Agent** or the **Pre-personalization Agent**.

As regards TOE guidance documentation, either all documents are securely delivered to the **Initialization Agent**, or each document is securely delivered to the recipient actors as identified in Table 1-5.

## 1.5.2 Phase 2: Manufacturing

(Step 3) The **IC Manufacturer** produces the TOE integrated circuit, containing the IC Dedicated Software and the Embedded Software, and creates in the IC persistent memory the high-level objects.

Particularly, the initialization key is stored into the IC persistent memory.

Finally, the TOE is securely delivered to the **Card Manufacturer**.

**Application Note 3** The point of delivery of the TOE coincides with the completion of Step 3, i.e. with the delivery of the TOE from the IC Manufacturer to the Card Manufacturer, in the form of an IC not yet embedded. That is to say, this is the event upon which the construction of the TOE in a secure environment ends, and the TOE begins to be self-protected.

(Step 4) The **Card Manufacturer** embeds the programmed IC into a plastic or paper substrate, optionally equipping it with an antenna (for ISO 14443 interface), and optionally exposing IC contacts (for ISO 7816-2 interface).

Finally, the TOE is securely delivered to the **Initialization Agent**.

Version: 1.0 Date: 2017-09-21 Reference: TCAE160019 page 19 of 116



(Step 5) The **Initialization Agent** sends the encrypted configuration data (if any), as well as the encrypted pre-personalization key, to the TOE. Then, the TOE deciphers the cryptograms using the initialization key, verifies the correctness of the resulting plaintexts, and stores the data into persistent memory.

**Application Note 4** During TOE initialization, the Initialization Agent establishes a trusted channel with the TOE through a GIM authentication, which consists of sending the configuration data (if any) and the pre-personalization key, encrypted with the initialization key, to the TOE. For further information, cf. the initialization guidance [R3].

Finally, the TOE is securely delivered to the **Pre-personalization Agent**, along with the pre-personalization key if it was delivered to the **Initialization Agent** rather than directly to the **Pre-personalization Agent**.

As regards TOE guidance documentation, if the **Initialization Agent** also received the documents intended for the subsequent actors, then either all of these documents are securely delivered to the **Pre-personalization Agent**, or each document is securely delivered to the recipient actors as identified in Table 1-5.

(Step 6) The **Pre-personalization Agent** generates the personalization key, and then creates/modifies the high-level objects relevant for the ICAO application in the IC persistent memory.

**Application Note 5** In this step the Pre-personalization Agent shall perform a mutual authentication using the Pre-personalization keys (stored by the Initialization Agent in Step 5).

Once the pre-personalization is finished, the TOE and the personalization key are securely delivered to the **Personalization Agent**.

As regards TOE guidance documentation, if the **Pre-personalization Agent** also received the documents intended for the subsequent actors, then either all of these documents are securely delivered to the **Personalization Agent**, or each document is securely delivered to the recipient actors as identified in Table 1-5.

#### 1.5.3 Phase 3: Personalization

(Step 7) The personalization of the e-Document includes:

- (i) the survey of the e-Document holder's biographical data,
- (ii) the enrolment of the e-Document holder biometric reference data (i.e. the digitized portraits and the optional biometric reference data),
- (iii) the personalization of the visual readable data onto the physical part of the e-Document.
- (iv) the writing of the TOE User Data and TSF Data into the logical e-Document and

Version: 1.0 Date: 2017-09-21 Reference: TCAE160019 page 20 of 116



configuration of the TSF if necessary. (v)

The step (iv) is performed by the Personalization Agent and includes but is not limited to the creation of

SOMA-c007

- the digital MRZ data (EF.DG1), (i)
- the digitized portrait (EF.DG2), and (ii)
- the Document security object. (iii)

The signing of the Document security object by the Document signer [R22] finalizes the personalization of the genuine e-Document for the document holder.

**Application Note 6** The authenticated Personalization Agent shall additionally verify an Application Secret Code (ASC<sub>RASD</sub>) to have read access to some user data stored in Step 6.

The personalized e-Document (together with appropriate guidance for TOE use if necessary) is handed over to the e-Document holder for operational use.

**Application Note 7** The TSF data (data created by and for the TOE, that might affect the operation of the TOE; cf. [R16], section 92) comprise (but are not limited to) the Initialization key, the Pre-personalization key, the Personalization key and the Basic Access Control Key.

**Application Note 8** This security target distinguishes between the Personalization Agent as an entity known to the TOE and the Document Signer as an entity in the TOE IT environment signing the Document security object as described in [R22]. This approach allows but does not enforce the separation of these roles.

### 1.5.4 Phase 4: Operational use

(Step 8) "Inspection of the e-Document"

The TOE is used as e-Document's chip by the presenter and the inspection systems in the "Operational Use" phase. The user data can be read according to the security policy of the issuing State or Organization and can be used according to the security policy of the issuing State, but they can never be modified.

This ST considers the phases 1 and parts of phase 2 (i.e. Step1 to **Application Note 9** Step3) as part of the evaluation and therefore defines the TOE delivery according to CC after this phase. Since specific production steps of phase 2 are of minor security relevance (e.g. card manufacturing and antenna integration) these are not part of the CC evaluation under ALC. Nevertheless, the decision about this has to be taken by the certification body resp. the national body of the issuing State or Organization. In this case the national body of the issuing State or Organization is responsible for these specific production steps.

Version: 1.0 Date: 2017-09-21 Reference: TCAE160019 page 21 of 116



Note that the personalization process and its environment may depend on specific security needs of an issuing State or Organization. All production, generation and installation procedures, after TOE delivery up to the "Operational Use" (phase 4) have to be considered in the product evaluation process under AGD assurance class. Therefore this security target outlines the split up of P.Manufact, P.Personalization and the related security objectives into aspects relevant before vs. after TOE delivery.

Some production steps, e.g. Step 6 in Phase 2 may also take place in the Phase 3.

#### 1.6 **TOE Description**

### 1.6.1 Physical scope of the TOE

The physical TOE is comprised of the following parts:

- the integrated circuit chip M7892 G12 (microcontroller) programmed with the operating system and with the ICAO application (Embedded Software).
- the guidance documentation, composed by:
  - o the Initialization Guidance [R3] for the Initialization Agent,
  - o the Pre-personalization guidance [R4] for the Pre-personalization Agent,
  - o the Personalization Guidance [R5] for the Personalization Agent, and
  - o The Operational User Guidance [R6] for the User (Inspection System).

The Embedded Software of the TOE comprises the following software components stored in the non-volatile memory units of the microcontroller:

- operating system
- file system
- e-Document applications
- security data objects

The microcontroller family M7892 G12 on which the SOMA-c007 operating system builds is described in Appendix A.

The TOE will be distributed according to the Secure Delivery Procedure [R7].

## 1.6.2 Other non-TOE physical components

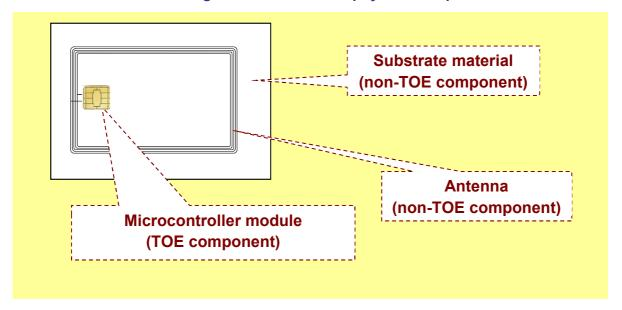
The antenna and the substrate are not part of the TOE.

Figure 1-2 shows the smart card components, distinguishing between TOE components and non-TOE components.

Version: 1.0 Date: 2017-09-21 Reference: TCAE160019 page 22 of 116



Figure 1-2 Smart card physical components



### 1.6.3 Logical scope of the TOE

The SOMA-c007 operating system manages all the resources of the integrated circuit that equips the e-Document, providing secure access to data and functions. Major tasks performed by the operating system are:

- Communication between internal objects
- Communication with external devices
- Data storage in the file system
- Execution of commands
- Cryptographic operations
- Management of the security policies

Figure 1-3 shows an overview of the TOE architecture. In particular:

- The **Hardware Abstraction Layer** acts as the interface with the IC platform;
- The **Security Manager** provides the cryptographic services (Triple-DES, AES, SHA, MAC), as well as the authentication mechanisms (GIM, CPS, BAC).
- The **Communication Manager** manages both the contact and the contactless communication with the terminal.
- The **Data Manager** provides services for the management of the file system and of data objects, as well as the security status associated with data objects.
- The Command Manager provides for the interpretation and execution of commands as well as the management of the security status associated with commands.
- The **File System** holds the LDS application, the data groups and other ISO 7816 dedicated files and elementary files.
- Internal Data Objects include the following data:
  - Initialization key,

Version: 1.0 Date: 2017-09-21 Reference: TCAE160019 page 23 of 116



- o Retry counters,
- o Failure counter,
- Contact and contactless communication parameters,
- o Memory size information,
- o Life cycle status information,
- o Command enabling bitmask,
- o File system information,
- Card information.

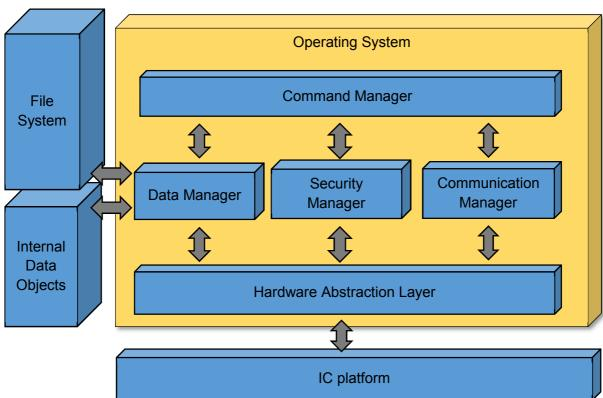


Figure 1-3 TOE architectural overview

In each life cycle phase/step access to functions and data is restricted by means of cryptographic mechanisms as follows:

- In Step 5 "Initialization" of Phase 2, the Initialization Agent must prove his/her identity by means of an authentication mechanism based on AES with 256-bit key.
- In Step 6 "Pre-personalization" of Phase 2, the Pre-personalization Agent must prove his/her identity by means of an authentication mechanism based on Triple-DES with 112-bit keys.
- In Phase 3 "Personalization", the Personalization Agent must prove his/her identity by means of an authentication mechanism based on Triple-DES with 112-bit keys.
- In Phase 4 "Operational use", the user must prove his entitlement to access less sensitive data, i.e. DG1, DG2 and DG5 to DG16, by means of the BAC mechanism compliant to ICAO Doc 9303-11 [R23].

Version: 1.0 Date: 2017-09-21 Reference: TCAE160019 page 24 of 116



After a successful authentication, the communication between the e-Document and the terminal is protected by the Secure Messaging mechanism defined in section 6 of the ISO 7816-4 specification [R26].

The integrity of data stored under the LDS is checked by means of the Passive Authentication mechanism defined in [R23]. The BAC and Passive Authentication mechanisms are described in more detail in the following sections.

#### 1.6.3.1 Passive Authentication

Passive Authentication consists of the following steps (cf. [R23]):

- 1. The inspection system reads the Document Security Object (SO<sub>D</sub>), which contains the Document Signer Certificate (C<sub>DS</sub>, cf. [R22]), from the IC.
- 2. The inspection system builds and validates a certification path from a Trust Anchor to the Document Signer Certificate used to sign the Document Security Object (SO<sub>D</sub>) according to [R22].
- 3. The inspection system uses the verified Document Signer Public Key (KPu<sub>DS</sub>) to verify the signature of the Document Security Object (SO<sub>D</sub>).
- 4. The inspection system reads relevant data groups from the IC.
- 5. The inspection system ensures that the contents of the data groups are authentic and unchanged by hashing the contents and comparing the result with the corresponding hash value in the Document Security Object (SO<sub>D</sub>).

#### 1.6.3.2 Basic Access Control

Basic Access Control provides mutual authentication and session key establishment by means of a three-step challenge-response protocol according to [R42], Key Establishment Mechanism 6, using Triple DES [R35] as block cipher. A cryptographic checksum according to [R27], MAC Algorithm 3, is calculated over and appended to the ciphertexts. The modes of operation described in [R23] are used. Exchanged nonces must be 8 bytes long, exchanged keying material must be 16 bytes long.

Version: 1.0 Date: 2017-09-21 Reference: TCAE160019 page 25 of 116



## 2. Conformance claims

#### 2.1 Common Criteria Conformance

This Security Target claims conformance to:

- <u>Common Criteria</u> version 3.1 revision 4, International English Version [R16][R17][R18], as follows:
  - o Part 2 (security functional requirements) extended
  - o Part 3 (security assurance requirements) conformant

The software part of the TOE runs on the chip Infineon *M7892 G12* (Appendix A). This integrated circuit is certified against Common Criteria at the assurance level EAL6+ (cf. [R8]).

#### 2.2 Protection Profile Conformance

This ST claims strict conformance to:

 BSI-CC-PP-0055 Common Criteria Protection Profile Machine Readable Travel Document with "ICAO Application" Basic Access Control version 1.10 25<sup>th</sup> March, 2009 [R11].

## 2.3 Package Conformance

This Security Target claims conformance to:

EAL4 assurance package augmented by ALC\_DVS.2 defined in CC part 3 [R18]

### 2.4 Conformance Rationale

This ST claims strict conformance to the BAC PP [R11]. The parts of the TOE listed in that Protection Profile correspond to the ones listed in section 1.4.1 of this ST.

This ST adopts as a reference the ICAO Doc 9303 Seventh Edition 2015. Due to this update, any references to the ICAO Doc 9303 2006 specification in the BAC PP have been replaced with references to the ICAO Doc 9303 2015.

Being the TOE a general purpose electronic document, all references in the PP to the use of the TOE for travel have been removed in this ST. For the same reason, with respect to the PP, in this ST the acronym "MRTD" has been replaced by the term "e-Document", the term "travel document" has been replaced by the terms "e-Document" or "electronic document", and the term "traveler" has been replaced by the terms "user" or "presenter". Such changed terms are printed blue.

Version: 1.0 Date: 2017-09-21 Reference: TCAE160019 page 26 of 116



With respect to the PP, the role "MRTD Manufacturer" has been split into the roles "Card Manufacturer", "Initialization Agent" and "Pre-personalization Agent", acting in Phase 2 "Manufacturing respectively in Step 4 "Card Manufacturing", Step 5 "Initialization" and Step 6 "Pre-personalization". Note the Card Manufacturer is a role performing only the physical preparation of the TOE.

In some parts of this ST the Initialization Agent and the Pre-personalization Agent are collectively referred to as "e-Document Manufacturers".

In some parts of this ST the roles acting in Phase 2, i.e. the IC Manufacturer, the Card Manufacturer, the Initialization Agent and the Pre-personalization Agent are collectively referred to as the Manufacturer.

In this ST, the TOE will be delivered from the IC Manufacturer to the Card Manufacturer after Step 3 "IC Manufacturing" of Phase 2, as a chip, in accordance with Application Note 5 of the PP [R11]. At TOE delivery, there is no user data or machine readable data available. The EF.DG14 file, containing part of the user data, is written by the Pre-personalization Agent in Step 6 "Pre-Personalization" of Phase 2. The remaining user data as well as applicative files are written by the Personalization Agent, during Phase 3 "Personalization".

Concerning Initialization Data, this ST distinguishes between IC Initialization Data written in Step 3 by the IC Manufacturer and TOE Initialization Data written in Step 5 by the Initialization Agent.

The TOE provides a contact interface according to ISO/IEC 7816-2 [R32]; therefore, in addition to the contactless interface referred in the PP, this ST makes also references to the contact interface.

Table 2-1 describes the changes and additions made to the security problem definition and to the security objectives with respect to the PP [R11].

Table 2-1 Modified elements in the security problem definition and security objectives

| Security Objective | Definition                          | Operation  |
|--------------------|-------------------------------------|--|
| A.Pers_Agent       | Personalization of the MRTD's chip  | The sentence "if stored on the MRTD's chip" has been removed as EF.DG14 is stored on the chip in Step 6 "Pre-personalization". |
| T.Chip_ID          | Identification of e-Document's chip | The definition has been extended to take into account the presence of a contact interface.                                     |

Version: 1.0 Date: 2017-09-21 Reference: TCAE160019 page 27 of 116





| Security Objective     | Definition   | Operation   |
|------------------------|--|---|
| T.Skimming             | Skimming the logical e-Document                              | The definition has been extended to take into account the presence of a contact interface.  |
| P.Manufact             | Manufacturing of the e-Document's chip                       | Modified to clarify the responsibility of the Issuing state or organization in pre-personalization, and to distinguish between IC Initialization Data and TOE Initialization Data.  |
| OT.AC_Init             | Access control for Initialization of logical e-Document      | Added to take into account access control in Step 5 Initialization.   |
| OT.AC_Pre-pers         | Access control for Pre-personalization of logical e-Document | Added to take into account access control in Step 6 Pre-personalization.  |
| OT.AC_Pers             | Access Control for Personalization of logical e-Document.    | Modified in a more restrictive way as data addition is not allowed at all after personalization   |
| OT.Identification      | Identification and Authentication of the TOE                 | Modified in a more restrictive way as access to TOE identification data in Phase 4 is restricted to a BAC authenticated Inspection System only (the Personalization Agent cannot access identification data after personalization). It also states that the IC initialization data include the Initialization key. This Objective now specify that the Initialization Data are split into IC Initialization Data and the TOE Initialization Data include the Initialization Data include the Initialization Data include the Initialization Data include the Prepersonalization Keys. |
| OE.Initialization      | Initialization of logical e-Document                         | Added to take into account responsabilities in Step 5 Initialization  |
| OE.Pre-personalization | Pre-personalization of logical e-<br>Document                | Added to take into account responsibilities in Step 6 Prepersonalization  |

SOMA-c007

The functional requirements described in section 6 of this ST correspond to the ones in section 5 of the PP [R12].

Table 2-2 shows assignment changes or refinements/iterations/additions with respect to the PP security functional requirements for the TOE. These changes do not lower the TOE

Version: 1.0 Date: 2017-09-21 Reference: TCAE160019 page 28 of 116



security and, in some cases, changed requirements are more restrictive than the ones from the PP.

SOMA-c007

Table 2-2 SFRs iterations and refinements

| Security Functional Requirement  | Operation   |
|--|---|
| FCS_CKM.1/CPS  | Iteration Iteration that specifies the generation of the session keys for the Pre-personalization Agent and for the Personalization Agent.  |
| FCS_CKM.1/GIM  | Iteration Iteration that specifies the generation of the Initialization Key.  |
| FCS_CKM.1/BAC  | Iteration  Due to the addition of FCS_CKM.1/CPS and FCS_CKM.1/GIM, an iteration label "BAC" has been added to this SFR to distinguish the generation of the Document BAC keys.  |
| FIA_UAU.5.2  | Refinement A technical reference to the symmetric authentication mechanism with Personalization keys has been added. The Initialization Agent and the Pre-personalization Agent have been added as users allowed to authenticate to the e-Document. Now this SFR refers the respective authentication mechanisms. |
| FIA_AFL.1/Init FIA_AFL.1/Pre-pers FIA_AFL.1/Pers FIA_AFL.1/BAC             | Iteration Iterations have been added to distinguish between authentication failure handling throughout the TOE life cycle.  |
| FMT_MTD.1/INI_DIS  | Refinement This SFR has been refined with respect to the PP to indicate that read access to initialization data may be granted by the Pre-personalization Agent only.   |
| FMT_MTD.1/KEY_READ/BAC FMT_MTD.1/KEY_READ/Init FMT_MTD.1/KEY_READ/Pre-pers | Iteration Iterations have been added to indicate that read access restriction applies also to the Initialization key and to the Pre-personalization keys. The iteration label "BAC" has been added to the original SFR from the PP to distinguish it from the other iterations.                                   |
| FMT_SMF.1  | Refinement The management function "Configuration" has been added.  |

Version: 1.0 Date: 2017-09-21 Reference: TCAE160019 page 29 of 116

#### **Security Problem Definition 3**.

#### 3.1 Introduction

#### **3.1.1 Assets**

The assets to be protected by the TOE include the User Data on the e-Document's chip.

SOMA-c007

#### Logical e-Document sensitive User Data

The logical e-Document data consists of the EF.COM, EF.DG1 to EF.DG16 (with different security needs) and the Document Security Object EF.SOD according to LDS [R22]. These data are user data of the TOE. The EF.COM lists the existing elementary files (EF) with the user data. The EF.DG1 to EF.DG13 and EF.DG16 contain personal data of the e-Document holder. The Chip Authentication Public Key (EF.DG 14) is used by the inspection system for the Chip Authentication. The Active Authentication public key (EF.DG.15) is used by the inspection system for the Active Authentication (note that both Chip Authentication and Active Authentication are out of the scope of this ST). The EF.SOD is used by the inspection system for Passive Authentication of the logical e-Document.

Due to interoperability reasons as the ICAO Doc 9303 [R23] the TOE described in this security target specifies only the BAC mechanism with resistance against enhanced basic attack potential granting access to

- Logical e-Document standard User Data (i.e. Personal Data) of the e-Document holder (EF.DG1, EF.DG2, EF.DG5 to EF.DG16),
- Chip Authentication Public Key in EF.DG14,
- Active Authentication Public Key in EF.DG15,
- Document Security Object (SOD) in EF.SOD,
- Common Data in EF:COM.

The TOE prevents read access to sensitive USER Data

• Sensitive biometric reference data (EF.DG3, EF.DG4).

A sensitive asset is the following more general one.

## Authenticity of the e-Document's chip

The authenticity of the e-Document's chip personalized by the issuing State or Organization for the e-Document's holder is used by the latter to prove his possession of a genuine e-Document.

### 3.1.2 Subjects

This security target considers the following subjects:

Version: 1.0 Date: 2017-09-21 Reference: TCAE160019 page 30 of 116



- Manufacturer: The generic term for the IC Manufacturer, the Card Manufacturer, the Initialization Agent and the Pre-personalization Agent. The Manufacturer is the default user of the TOE during the Phase 2 Manufacturing. This ST also refers to the subjects acting in each of the four steps of the manufacturing phase, namely:
  - o IC Manufacturer in Step 3,
  - o Card Manufacturer in Step 4,
  - o Initialization Agent in Step 5 and
  - o Pre-personalization Agent in Step 6.

The subject Manufacturer collectively identifies the above subjects (see also section 2.4).

- **Personalization Agent**: The agent who is acting on behalf of the issuing State or Organization to personalize the e-Document for the holder by some or all the following activities:
  - I. establishing the identity of the holder for the biographic data in the e-Document,
  - II. enrolling the biometric reference data of the e-Document holder i.e. the portrait, the encoded finger image(s) and/or the encoded iris image(s),
  - III. writing these data on the physical and logical e-Document for the holder as defined for global, international and national interoperability,
  - IV. writing the initial TSF data and
  - V. signing the Document Security Object (SO<sub>D</sub>) as defined in the ICAO Doc 9303 [R22].
- **Terminal**: A terminal is any technical system communicating with the TOE through the contact or contactless interface.
- Inspection system (IS): A technical system used by the control officer of the
  receiving State or Organization (i) in examining an e-Document presented by the
  holder and verifying its authenticity and (ii) verifying the presenter as e-Document
  holder.

#### The Basic Inspection System (BIS):

- i. contains a terminal for the contact or contactless communication with the e-Document's chip,
- ii. implements the terminals part of the BAC Mechanism and
- iii. gets the authorization to read the logical e-Document under the BAC by optically reading the printed data in the MRZ or other parts of the e-Document book or card providing this information.

The **General Inspection System** (GIS) is a Basic Inspection System which implements additionally the Chip Authentication Mechanism.

Version: 1.0 Date: 2017-09-21 Reference: TCAE160019 page 31 of 116



The **Extended Inspection System** (EIS) in addition to the General Inspection System

- i. implements the Terminal Authentication protocol and
- ii. is authorized by the issuing State or Organization through the Document Verifier of the receiving State or Organization to read the sensitive biometric reference data.

The security attributes of the EIS are defined by the Inspection System Certificates.

**Application Note 10** This security target does not distinguish between the BIS, GIS and EIS because the Chip Authentication and the Extended Access Control mechanisms are out of the scope of this ST.

- **e-Document Holder**: The rightful holder of the **e-Document** for whom the issuing State or Organization personalized the **e-Document**.
- **Presenter**: A person presenting the e-Document to the inspection system and claiming the identity of the e-Document holder.
- Attacker: A threat agent trying:
  - I. To identify and to trace the movement of the e-Document's chip remotely (i.e. without knowing or optically reading the printed MRZ data),
  - II. To read or manipulate the logical e-Document without authorization, or
  - III. To forge a genuine e-Document

**Application Note 11** An impostor is attacking the inspection system as TOE IT environment independent on using a genuine, counterfeit or forged e-Document. Therefore, the impostor may use results of successful attacks against the TOE but the attack itself is not relevant for the TOE.

## 3.2 Assumptions

The assumptions describe the security aspects concerning the TOE.

• A.e-Document\_Manufact e-Document manufacturing on steps 4 to 7
It is assumed that appropriate functionality testing of the e-Document is used. It is assumed that security procedures are used during all manufacturing and test operations to maintain confidentiality and integrity of the e-Document and of its manufacturing and test data (to prevent any possible copy, modification, retention, theft of unauthorized use).

Version: 1.0 Date: 2017-09-21 Reference: TCAE160019 page 32 of 116



## • A.e-Document\_Delivery e-Document delivery during steps 4 to 7

Procedures shall guarantee the control of the TOE delivery and storage process and conformance to its objectives:

- Procedures shall ensure protection of TOE material/information under delivery and storage.
- Procedures shall ensure that corrective actions are taken in case of improper operation in the delivery process and storage.
- Procedures shall ensure that people dealing with the procedure for delivery have got the required skill.

### • A.Pers\_Agent Personalization of the e-Document's chip

The Personalization Agent ensures the correctness of:

- i. the logical e-Document with respect to the e-Document holder,
- ii. the Document BAC Keys,
- iii. the Chip Authentication Public Key (EF.DG14)
- iv. the Document Signer Public Key Certificate (is stored on the e-Document's chip).

The Personalization Agent signs the Document Security Object. The Personalization Agent bears the Personalization Agent Authentication to authenticate himself to the TOE by symmetric cryptographic mechanisms.

## • A.Insp\_Sys Inspection Systems for global interoperability

The Inspection System is used by a control officer of the receiving State or Organization

- i. examining an e-Document presented by the user and verifying its authenticity and
- ii. verifying the presenter as e-Document holder.

The Basic Inspection System for global interoperability

- includes the Country Signing CA Public Key and the Document Signer Public Key of each issuing State or Organization, and
- ii. implements the terminal part of the Basic Access Control [R23].

The Basic Inspection System reads the logical e-Document being under Basic Access Control and performs the Passive Authentication to verify the logical e-Document.

**Application Note 12** According to [R23] the support of Passive Authentication mechanism is mandatory whereas the Basic Access Control is optional. This ST does not address Primary Inspection Systems therefore the BAC is mandatory within this ST.

A.BAC-Keys Cryptographic quality of Basic Access Control Keys

Version: 1.0 Date: 2017-09-21 Reference: TCAE160019 page 33 of 116



The Document Basic Access Control Keys being generated and imported by the issuing State or Organization have to provide sufficient cryptographic strength. As a consequence of the 'ICAO Doc 9303' [R23], the Document Basic Access Control Keys are derived from a defined subset of the individual printed MRZ data. It has to be ensured that these data provide sufficient entropy to withstand any attack based on the decision that the inspection system has to derive Document Access Keys from the printed MRZ data with enhanced basic attack potential.

SOMA-c007

**Application Note 13** When assessing the MRZ data resp. the BAC keys entropy potential dependencies between these data (especially single items of the MRZ) have to be considered and taken into account. E.g. there might be a direct dependency between the Document Number when chosen consecutively and the issuing date.

#### 3.3 **Threats**

This section describes the threats to be averted by the TOE independently or in collaboration with its IT environment. These threats result from the TOE method of use in the operational environment and the assets stored in or protected by the TOE.

The TOE in collaboration with its IT environment shall avert the threats as specified below.

#### T.Chip\_ID Identification of e-Document's chip

Adverse action: An attacker trying to trace the movement of the e-Document by

identifying the e-Document's chip directly by establishing a communication through the contact interface or remotely by establishing or listening to communications through the contactless

communication interface.

having enhanced basic attack potential, not knowing the optically Threat agent:

readable MRZ data printed on the e-Document data page in advance.

Anonimity of user Asset:

#### T.Skimming Skimming the logical e-Document

Adverse action: An attacker imitates an inspection system trying to establish a

communication to read the logical e-Document or parts of it via the

contact or contactless communication channels of the TOE.

Threat agent: having enhanced basic attack potential, not knowing the optically

readable MRZ data printed on the e-Document data page in advance.

Version: 1.0 Date: 2017-09-21 Reference: TCAE160019 page 34 of 116



Asset: confidentiality of logical e-Document data

# T.Eavesdropping Eavesdropping to the communication between TOE and inspection system

SOMA-c007

Adverse action: An attacker is listening communication between the e-Document's chip

and an inspection system to gain the logical e-Document or parts of it. The inspection system uses the MRZ data printed on the e-Document data page but the attacker does not know these data in advance.

Threat agent: having enhanced basic attack potential, not knowing the optically

readable MRZ data printed on the e-Document data page in advance.

Asset: confidentiality of logical e-Document data

### • T.Forgery Forgery of data on e-Document's chip

Adverse action: An attacker alters fraudulently the complete stored logical e-Document or any part of it including its security related data in order to deceive on an inspection system by means of the changed e-Document holder's identity or biometric reference data. This threat comprises several attack scenarios of e-Document forgery. The attacker may alter the biographical data on the biographical data page or section of the e-Document book or card, in the printed MRZ and in the digital MRZ to claim another identity of the presenter. The attacker may alter the printed portrait and the digitized portrait to overcome the visual inspection of the inspection officer and the automated biometric authentication mechanism by face recognition. The attacker may alter the biometric reference data to defeat automated biometric authentication mechanism of the inspection system. The attacker may combine data groups of different logical e-Documents to create a new forged e-Document, e.g. the attacker write the digitized portrait and optional biometric reference finger data read from the logical e-Document of a holder into an other MTRD's chip leaving their digital MRZ unchanged to claim the identity of the holder this e-Document. The attacker may also copy the complete unchanged logical e-Document to another chip.

Threat agent: having enhanced basic attack potential, being in possession of one or

more legitimate e-Documents

Version: 1.0 Date: 2017-09-21 Reference: TCAE160019 page 35 of 116

Asset: authenticity of logical e-Document data

The TOE shall avert the threat as specified below.

### • T.Abuse-Func Abuse of Functionality

Adverse action: An attacker may use functions of the TOE which shall not be used in the phase "Operational Use" in order:

- i. to manipulate User Data,
- ii. to manipulate (explore, bypass, deactivate or change) security features or functions of the TOE or
- iii. to disclose or to manipulate TSF Data.

This threat addresses the misuse of the functions for the initialization and the personalization in the operational state after delivery to e-Document holder.

Threat agent: having enhanced basic attack potential, being in possession of a

legitimate e-Document

Asset: confidentiality and authenticity of logical e-Document and TSF data,

correctness of TSF

#### • T.Information Leakage Information Leakage from e-Document's chip

Adverse action: An attacker may exploit information which is leaked from the TOE

during its usage in order to disclose confidential TSF data. The information leakage may be inherent in the normal operation or caused by the attacker. Leakage may occur through emanations, variations in power consumption, I/O characteristics, clock frequency, or by changes in processing time requirements. This leakage may be interpreted as a covert channel transmission but is more closely related to measurement of operating parameters, which may be derived either from measurements of the contactless interface (emanation) or direct measurements by contact to the chip, and can then be related to the specific operation being performed. Examples are the Differential Electromagnetic Analysis (DEMA) and the Differential Power Analysis (DPA). Moreover the attacker may try actively to enforce information leakage by fault injection (e.g. Differential Fault Analysis).

Version: 1.0 Date: 2017-09-21 Reference: TCAE160019 page 36 of 116



Threat agent: having enhanced basic attack potential, being in possession of a

legitimate e-Document

Asset: confidentiality logical e-Document and TSF data

#### T.Phys\_Tamper Physical Tampering

Adverse action: An attacker may perform physical probing of the e-Document's chip in order:

i.to disclose TSF Data, or

ii.to disclose/reconstruct the e-Document's chip Embedded Software.

**Security Target** 

**Basic Access Control** 

An attacker may physically modify the e-Document's chip in order to:

- i. modify security features or functions of the e-Document's chip,
- ii. modify security functions of the e-Document's chip Embedded Software.
- iii. modify User Data or
- iv. modify TSF data.

The physical tampering may be focused directly on the disclosure or manipulation of TOE User Data (e.g. the biometric reference data for the inspection system) or TSF Data (e.g. authentication key of the e-Document's chip) or indirectly by preparation of the TOE to following attack methods by modification of security features (e.g. to enable information leakage through power analysis). Physical tampering requires direct interaction with the e-Document's chip internals. Techniques commonly employed in IC failure analysis and IC reverse engineering efforts may be used. Before that, the hardware security mechanisms and layout characteristics need to be identified. Determination of software design including treatment of User Data and TSF Data may also be a pre-requisite. The modification may result in the deactivation of a security function. Changes of circuitry or data can be permanent or temporary.

Threat agent: having enhanced basic attack potential, being in possession of a

legitimate e-Document

Asset: confidentiality and authenticity of logical e-Document and TSF data,

correctness of TSF

T.Malfunction Malfunction due to Environmental Stress

Version: 1.0 Date: 2017-09-21 Reference: TCAE160019 page 37 of 116



Adverse action: An attacker may cause a malfunction of TSF or of the e-Document's chip Embedded Software by applying environmental stress in order to:

- i. deactivate or modify security features or functions of the TOE or
- circumvent or deactivate or modify security functions of the e-Document's chip Embedded Software.

This may be achieved e.g. by operating the e-Document's chip outside the normal operating conditions, exploiting errors in the e-Document's chip Embedded Software or misusing administration function. To exploit these vulnerabilities an attacker needs information about the functional operation.

Threat agent: having enhanced basic attack potential, being in possession of a

legitimate e-Document

Asset: confidentiality and authenticity of logical e-Document and TSF data,

correctness of TSF

### 3.4 Organizational Security Policies

The TOE shall comply to the following organization security policies (OSP) as security rules, procedures, practices, or guidelines imposed by an organization upon its operations (see CC part 1, sec. 3.2 [R16]).

#### • P.Manufact Manufacturing of the e-Document's chip

The IC Initialization Data are written by the IC Manufacturer to identify the IC uniquely, to set the initial configuration, to create the Master File and to provide the key for the authentication of the Initialization Agent.

The Initialization Agent completes the configuration of the OS (TOE Initialization Data) and provide the key for the authentication of the Pre-personalization Agent.

The Pre-personalization Agent writes the Pre-Personalization Data which contains at least the Personalization key, the Chip Authentication public key (EF.DG14) and the Active Authentication public key (EF.DG.15).

The Pre-personalization Agent is an agent authorized by the Issuing State or Organization only.

Version: 1.0 Date: 2017-09-21 Reference: TCAE160019 page 38 of 116



## P.Personalization

# Personalization of the e-Document by issuing State or Organization only

The issuing State or Organization guarantees the correctness of the biographical data, the printed portrait and the digitized portrait, the biometric reference data and other data of the logical e-Document with respect to the e-Document holder. The personalization of the e-Document for the holder is performed by an agent authorized by the Issuing State or Organization only.

SOMA-c007

#### P.Personal\_Data Personal data protection policy

The biographical data and their summary printed in the MRZ and stored on the e-Document's chip (EF.DG1), the printed portrait and the digitized portrait (EF.DG2), the biometric reference data of finger(s) (EF.DG3), the biometric reference data of iris image(s) (EF.DG4)<sup>3</sup> and data according to LDS (EF.DG5 to EF.DG13, EF.DG16) stored on the e-Document's chip are personal data of the e-Document holder. These data groups are intended to be used only with agreement of the e-Document holder by inspection systems to which the e-Document is presented. The e-Document's chip shall provide the possibility for the Basic Access Control to allow read access to these data only for terminals successfully authenticated based on knowledge of the Document Basic Access Keys as defined in [R23].

**Application Note 14** The organizational security policy P.Personal\_Data is drawn from the ICAO 'ICAO Doc 9303' [R23]. Note that the Document Basic Access Key is defined by the TOE environment and loaded to the TOE by the Personalization Agent.

<sup>3</sup> Note, that EF.DG3 and EF.DG4 are only readable after successful EAC authentication not being covered by this Protection Profile.

Version: 1.0 Date: 2017-09-21 Reference: TCAE160019 page 39 of 116



## 4. Security Objectives

This chapter describes the security objectives for the TOE and the security objectives for the TOE environment. The security objectives for the TOE environment are separated into security objectives for the development and production environment and security objectives for the operational environment.

## 4.1 Security Objectives for the TOE

This section describes the security objectives for the TOE addressing the aspects of identified threats to be countered by the TOE and organizational security policies to be met by the TOE.

## • OT.AC\_Init Access Control for Initialization of logical e-Document

The TOE must ensure that the TOE Initialization data, which include at least the OS configuration data and the Pre-personalization key, can be written in Step 5 Initialization by an authorized Initialization Agent only. The above data may be written only during and can not be changed after initialization.

#### OT.AC\_Pre-pers Access Control for Pre-personalization of logical e-Document

The TOE must ensure that the logical e-Document data in EF.DG14 and EF.DG15 under the LDS, as well as other TSF data can be written in Step 6 Pre-personalization by an authorized Pre-personalization Agent only. The logical e-Document data under the LDS, which includes at least the EF.DG14 and EF.DG15, may be written only during and can not be changed after pre-personalization.

## • OT.AC\_Pers Access Control for Personalization of logical e-Document

The TOE must ensure that the logical e-Document data in EF.DG1 to EF.DG16, the Document security object according to LDS [R12] and the TSF data can be written by an authorized Personalization Agent only. The logical e-Document data in EF.DG1 to EF.DG16 and the TSF data may be written only during and can not be changed after its personalization.

#### **Application Note 15** The OT.AC\_Pers implies that

(1) The data of the LDS groups written during personalization for the e-Document holder (at least EF.DG1 and EF.DG2) cannot be changed by write access after personalization,

Version: 1.0 Date: 2017-09-21 Reference: TCAE160019 page 40 of 116



(2) The Personalization Agents may (i) add (fill) data into the LDS data groups not written yet, and (ii) update and sign the Document Security Object accordingly. The support for adding data in the "Operational Use" phase is not provided.

#### OT.Data\_Int Integrity of personal data

The TOE must ensure the integrity of the logical e-Document stored on the e-Document's chip against physical manipulation and unauthorized writing. The TOE must ensure that the inspection system is able to detect any modification of the transmitted logical e-Document data.

#### • OT.Data\_Conf Confidentiality of personal data

The TOE must ensure the confidentiality of the logical e-Document data groups EF.DG1 to EF.DG16. Read access to EF.DG1 to EF.DG16 is granted to terminals successfully authenticated as Personalization Agent. Read access to EF.DG1, EF.DG2 and EF.DG5 to EF.DG16 is granted to terminals successfully authenticated as Basic Inspection System. The Basic Inspection System shall authenticate itself by means of the Basic Access Control based on knowledge of the Document Basic Access Key. The TOE must ensure the confidentiality of the logical e-Document data during their transmission to the Basic Inspection System.

Application Note 16 The holder grants the authorization for reading the personal data in EF.DG1, EF.DG2 and EF.DG5 to EF.DG16 to the inspection system by presenting the e-Document. The e-Document's chip shall provide read access to these data for terminals successfully authenticated by means of the Basic Access Control based on knowledge of the Document Basic Access Keys. The security objective OT.Data\_Conf requires the TOE to ensure the strength of the security function Basic Access Control Authentication. The Document Basic Access Keys are derived from the MRZ data defined by the TOE environment and are loaded into the TOE by the Personalization Agent. Therefore the sufficient quality of these keys has to result from the MRZ data's entropy. Any attack based on decision of the 'ICAO Doc 9303' [R23] that the inspection system derives Document Basic Access is ensured by OE.BAC-Keys. Note that the authorization for reading the biometric data in EF.DG3 and EF.DG4 is only granted after successful Enhanced Access Control not covered by this protection profile. Thus the read access must be prevented even in case of a successful BAC Authentication.

#### OT.Identification Identification and Authentication of the TOE

The TOE must provide means to store IC Identification and other Initialization data, as well as Pre-Personalization Data in its non-volatile memory. The IC Identification Data

Version: 1.0 Date: 2017-09-21 Reference: TCAE160019 page 41 of 116



must provide a unique identification of the IC during Phase 2 "Manufacturing" and Phase 3 "Personalization of the e-Document". The storage of the IC Initialization data includes writing of the Initialization key. The storage of the TOE Initialization data includes writing of the Pre-personalization key(s). The storage of the Pre-Personalization data includes writing of the Personalization key(s). In phase 4 "Operational Use", when using the ICAO application, the TOE shall identify itself only to a successful authenticated Basic Inspection System.

**Application Note 17** The TOE security objective OT.Identification addresses security features of the TOE to support the life cycle security in the manufacturing and personalization phases. The IC Identification Data are used for TOE identification in Phase 2 "Manufacturing" and for traceability and/or to secure shipment of the TOE from Phase 2 "Manufacturing" into the Phase 3 "Personalization of the e-Document". The OT.Identification addresses security features of the TOE to be used by the TOE manufacturing. In the Phase 4 "Operational Use" the TOE is identified by the Document Number as part of the printed and digital MRZ. The OT.Identification forbids the output of any other IC (e.g. integrated circuit card serial number ICCSN) or e-Document identifier through the contact or contactless interfaces before successful authentication as Basic Inspection System or as Personalization Agent.

The following TOE security objectives address the protection provided by the e-Document's chip independent on the TOE environment.

### OT.Prot\_Abuse-Func Protection against Abuse of Functionality

After delivery of the TOE to the e-Document Holder, the TOE must prevent the abuse of test and support functions that may be maliciously used to:

- i. disclose critical User Data.
- ii. manipulate critical User Data of the IC Embedded Software,
- iii. manipulate Soft-coded IC Embedded Software or
- iv. bypass, deactivate, change or explore security features or functions of the TOE.

Details of the relevant attack scenarios depend, for instance, on the capabilities of the Test Features provided by the IC Dedicated Test Software which are not specified here.

#### OT.Prot Inf Leak Protection against Information Leakage

The TOE must provide protection against disclosure of confidential TSF data stored and/or processed in the e-Document's chip

 by measurement and analysis of the shape and amplitude of signals or the time between events found by measuring signals on the electromagnetic field, power consumption, clock, or I/O lines and

Version: 1.0 Date: 2017-09-21 Reference: TCAE160019 page 42 of 116

- - by forcing a malfunction of the TOE and/or
  - by a physical manipulation of the TOE.

This objective pertains to measurements with subsequent complex Application Note 18 signal processing due to normal operation of the TOE or operations enforced by an attacker. Details correspond to an analysis of attack scenarios which is not given here.

#### OT.Prot\_Phys-Tamper **Protection against Physical Tampering**

SOMA-c007

The TOE must provide protection of the confidentiality and integrity of the User Data, the TSF Data, and the e-Document's chip Embedded Software. This includes protection against attacks with high attack potential by means of

- measuring through galvanic contacts which is direct physical probing on the chips surface except on pads being bonded (using standard tools for measuring voltage and current) or
- measuring not using galvanic contacts but other types of physical interaction between charges (using tools used in solid-state physics research and IC failure analysis),
- manipulation of the hardware and its security features, as well as,
- controlled manipulation of memory contents (User Data, TSF Data)

with a prior

reverse-engineering to understand the design and its properties and functions.

#### OT.Prot\_Malfunction **Protection against Malfunctions**

The TOE must ensure its correct operation. The TOE must prevent its operation outside the normal operating conditions where reliability and secure operation has not been proven or tested. This is to prevent errors. The environmental conditions may include external energy (esp. electromagnetic) fields, voltage (on any contacts), clock frequency, or temperature.

**Application Note 19** A malfunction of the TOE may also be caused using a direct interaction with elements on the chip surface. This is considered as being a manipulation (refer to the objective OT.Prot\_Phys-Tamper) provided that detailed knowledge about the TOE's internals.

Version: 1.0 Date: 2017-09-21 Reference: TCAE160019 page 43 of 116



## 4.2 Security Objectives for the Operational Environment

#### **Issuing State or Organization**

The issuing State or Organization will implement the following security objectives of the TOE environment.

#### • OE.e-Document\_Manufact Protection of the e-Document Manufacturing

Appropriate functionality testing of the TOE shall be used in step 4 to 7. During all manufacturing and test operations, security procedures shall be used through phases 4, 5, 6 and 7 to maintain confidentiality and integrity of the TOE and its manufacturing and test data.

#### • OE.e-Document\_Delivery Protection of the e-Document delivery

Procedures shall ensure protection of TOE material/information under delivery including the following objectives:

- non-disclosure of any security relevant information,
- identification of the element under delivery,
- meet confidentiality rules (confidentiality level, transmittal form, reception acknowledgment),
- physical protection to prevent external damage,
- secure storage and handling procedures (including rejected TOE's),
- traceability of TOE during delivery including the following parameters:
  - o origin and shipment details,
  - o reception, reception acknowledgement,
  - location material/information.

Procedures shall ensure that corrective actions are taken in case of improper operation in the delivery process (including if applicable any non-conformance to the confidentiality convention) and highlight all non-conformance to this process.

Procedures shall ensure that people (shipping department, carrier, reception department) dealing with the procedure for delivery have got the required skill, training and knowledge to meet the procedure requirements and be able to act fully in accordance with the above expectations.

#### • OE.Initialization Initialization of e-Document

Version: 1.0 Date: 2017-09-21 Reference: TCAE160019 page 44 of 116



The issuing State or Organization must ensure that the Initialization Agent acting on behalf of the issuing State or Organization

- i. Create the OS configuration data and TSF data for the e-Document,
- ii. initialize the e-Document together with the defined physical and logical security measures to protect the confidentiality and integrity of these data.

#### • OE.Pre-personalization Pre-personalization of logical e-Document

The issuing State or Organization must ensure that the Pre-personalization Agent acting on behalf of the issuing State or Organization

- iii. Create DG14, DG15 and TSF data for the e-Document,
- iv. pre-personalize the e-Document together with the defined physical and logical security measures to protect the confidentiality and integrity of these data.

#### • OE.Personalization Personalization of logical e-Document

The issuing State or Organization must ensure that the Personalization Agent acting on behalf of the issuing State or Organization

- v. establish the correct identity of the holder and create biographical data for the e-Document,
- vi. enroll the biometric reference data of the e-Document holder i.e. the portrait, the encoded finger image(s) and/or the encoded iris image(s) and
- vii. personalize the e-Document for the holder together with the defined physical and logical security measures to protect the confidentiality and integrity of these data.

## • OE.Pass\_Auth\_Sign Authentication of logical e-Document by Signature

The issuing State or Organization must:

- i. generate a cryptographic secure Country Signing CA Key Pair,
- ii. ensure the secrecy of the Country Signing CA Private Key and sign Document Signer Certificates in a secure operational environment and
- iii. distribute the Country Signing CA Public Key to receiving States and Organizations maintaining its authenticity and integrity.

The issuing State or Organization must:

- i. generate a cryptographic secure Document Signing Key Pair and ensure the secrecy of the Document Signer Private Keys,
- ii. sign Document Security Objects of genuine e-Document in a secure operational environment only, and
- iii. distribute the Certificate of the Document Signer Public Key to receiving States and Organizations.

Version: 1.0 Date: 2017-09-21 Reference: TCAE160019 page 45 of 116



The digital signature in the Document Security Object relates to all data in the data groups EF.DG1 to EF.DG16 if stored in the LDS according to [R22].

# • OE.BAC-Keys Cryptographic quality of Basic Access Control Keys

The Document Basic Access Control Keys being generated and imported by the issuing State or Organization have to provide sufficient cryptographic strength. As a consequence of the 'ICAO Doc 9303' [6] the Document Basic Access Control Keys are derived from a defined subset of the individual printed MRZ data. It has to be ensured that these data provide sufficient entropy to withstand any attack based on the decision that the inspection system has to derive Document Basic Access Keys from the printed MRZ data with enhanced basic attack potential.

#### **Receiving State or Organization**

The Receiving State or Organization will implement the following security objectives of the TOE environment.

## • OE.Exam\_e-Document Examination of the e-Document book or card

The inspection system of the receiving State or Organization must examine the e-Document presented by the user to verify its authenticity by means of the physical security measures and to detect any manipulation of the physical e-Document. The Basic Inspection System for global interoperability

- i. includes the Country Signing Public Key and the Document Signer Public Key of each issuing State or Organization, and
- ii. implements the terminal part of the Basic Access Control [R23].

## • OE.Passive\_Auth\_Verif Verification by Passive Authentication

The control officer of the receiving State or Organization uses the inspection system to verify the presenter as e-Document holder. The inspection systems must have successfully verified the signature of the Document Security Objects and the integrity data elements of the logical e-Document before they are used. The Receiving States and Organizations must manage the Country Signing Public Key and the Document Signer Public Key maintaining their authenticity and availability in all inspection systems.

 OE.Prot\_Logical\_e-Document
 Protection of data from the logical e-Document

Version: 1.0 Date: 2017-09-21 Reference: TCAE160019 page 46 of 116



The inspection system of the Receiving State or Organization ensures the confidentiality and integrity of the data read from the logical e-Document. The receiving State or Organization examining the logical e-Document being under Basic Access Control will use inspection systems which implement the terminal part of the Basci Access Control and use the secure messaging with fresh generated keys for the protection of the transmitted data (i.e. Basic Inspection Systems).

## 4.3 Security Objective Rationale

Table 4-1 provides an overview for security objectives coverage.

OE.e-Document\_Manufact OE.Prot\_Logical\_e-Docum Delivery OE.Passive\_Auth\_Verif OE. Pre-personalization OT.Prot\_Phys-Tamper OE.Exam\_e-Documen OT.Prot\_Abuse-Func OT.Prot\_Malfunction DE.Pass\_Auth\_Sign OE. Personalization OT.Prot\_Inf\_Leak OT.AC\_Pre-pers OT.Identification **DE.Initialization** OT.Data\_Conf OE.BAC-Keys OT.AC\_Pers OT.Data\_Int **DT.AC Init** T.Chip-ID Х Х T.Skimming Х Х T.Eavesdropping Х T.Forgery Х Х Х Х Х Х Х Х T.Abuse-Func Х Х Χ T.Information\_Leakage Χ T.Phys-Tamper Х T.Malfunction Х P.Manufact P.Personalization Х P.Personal Data Х Х A.e-Document\_Manufact Х Х Х A.e-Document Delivery Х A.Pers Agent Х A.Insp\_Sys Х Χ A.BAC\_Keys Х

**Table 4-1 Security Objective Rationale** 

Version: 1.0 Date: 2017-09-21 Reference: TCAE160019 page 47 of 116



The OSP **P.Manufact** "Manufacturing of the **e-Document**'s chip" requires a unique identification of the IC by means of the Initialization Data and the writing of the Prepersonalization Data as being fulfilled by **OT.Identification**. Note that:

- the IC Manufacturer equips the TOE with the Initialization key according to OT.Identification "Identification and Authentication of the TOE". The security objective OT.AC\_Init limits the management of TSF to the Initialization Agent.
- the Initialization Agent equips the TOE with the Pre-personalization key according to OT.Identification "Identification and Authentication of the TOE". The security objective OT.AC\_Pre-pers limits the management of TSF data and the management of TSF to the Pre-personalization Agent.

The OSP **P.Personalization** "Personalization of the e-Document by issuing State or Organization only" addresses the

- i. the enrolment of the logical e-Document by the Personalization Agent as described in the security objective for the TOE environment **OE.Personalization** "Personalization of logical e-Document", and
- ii. the access control for the user data and TSF data as described by the security objective OT.AC\_Pers "Access Control for Personalization of logical e-Document".

#### Note that:

the Pre-personalization Agent equips the TOE with the Personalization key(s) according to OT.Identification "Identification and Authentication of the TOE". The security objective OT.AC\_Pers limits the management of TSF data and the management of TSF to the Personalization Agent.

The OSP P.Personal Data "Personal data protection policy" requires the TOE

- (i) to support the protection of the confidentiality of the logical e-Document by means of the Basic Access Control and
- (ii) enforce the access control for reading as decided by the issuing State or Organization.

This policy is implemented by the security objectives **OT.Data\_Int** "Integrity of personal data" describing the unconditional protection of the integrity of the stored data and during transmission. The security objective **OT.Data\_Conf** "Confidentiality of personal data" describes the protection of the confidentiality.

The threat T.Chip\_ID "Identification of e-Document's chip" addresses the trace of the e-Document movement by identifying the e-Document's chip directly through the contact communication interface, or remotely through the contactless communication interface. This threat is countered as described by the security objective OT.Identification by Basic Access Control using sufficiently strong derived keys as required by the security objective for the environment OE.BAC-Keys.

Version: 1.0 Date: 2017-09-21 Reference: TCAE160019 page 48 of 116



The threat T.Skimming "Skimming digital MRZ data or the digital portrait" and T.Eavesdropping "Eavesdropping to the communication between TOE and inspection system" address the reading of the logical e-Document through the contact or contactless interfaces or listening the communication between the e-Document's chip and a terminal. This threat is countered by the security objective OT.Data\_Conf "Confidentiality of personal data" through Basic Access Control using sufficiently strong derived keys as required by the security objective for the environment OE.BAC-Keys.

The threat T.Forgery "Forgery of data on e-Document's chip" addresses the fraudulent alteration of the complete stored logical e-Document or any part of it. The security objectives OT.AC Init "Initialization of logical e-Document", OT.AC Pre-pers "Access Control for Prepersonalization of logical e-Document" and OT.AC Pers "Access Control for Personalization of logical e-Document" require the TOE to limit the write access for the logical e-Document to the trustworthy Initialization Agent (cf. OE.Initialization), Pre-personalization Agent (cf. OE.Pre-personalization) and Personalization Agent (cf. OE.Personalization). The TOE will protect the integrity of the stored logical e-Document according the security objective OT.Data Int "Integrity of personal data" and OT.Prot Phys-Tamper "Protection against Physical Tampering". The examination of the presented e-Document book or card according to OE.Exam e-Document "Examination of the e-Document book or card" shall ensure that the book or card does not contain a sensitive chip which may present the complete unchanged logical e-Document. The TOE environment will detect partly forged logical e-Document data by means of digital signature which will be created according to OE.Pass Auth Sign "Authentication of logical e-Document by Signature" and verified by the inspection system according to OE.Passive Auth Verif "Verification by Passive Authentication".

The threat **T.Abuse-Func** "Abuse of Functionality" addresses attacks using the e-Document's chip as production material for the e-Document and misuse of the functions for personalization in the operational state after delivery to e-Document holder to disclose or to manipulate the logical e-Document. This threat is countered by **OT.Prot\_Abuse-Func** "Protection against Abuse of Functionality". Additionally this objective is supported by the security objectives for the TOE environment: **OE.Initialization** "Initialization of logical e-Document" and **OE.Personalization** "Personalization of logical e-Document" ensuring that the TOE security functions for the initialization, the pre-personalization and the personalization are disabled and the security functions for the operational state after delivery to e-Document holder are enabled according to the intended use of the TOE.

The threats T.Information\_Leakage "Information Leakage from e-Document's chip", T.Phys-Tamper "Physical Tampering" and T.Malfunction "Malfunction due to Environmental Stress" are typical for integrated circuits like smart cards under direct attack with high attack potential. The protection of the TOE against these threats is addressed by the directly related security objectives OT.Prot Inf Leak "Protection against Information Leakage",

Version: 1.0 Date: 2017-09-21 Reference: TCAE160019 page 49 of 116



OT.Prot\_Phys-Tamper "Protection against Physical Tampering" and OT.Prot\_Malfunction "Protection against Malfunctions".

The assumption A.e-Document\_Manufact "e-Document manufacturing on step 4 to 6" is covered by the security objectives for the TOE environment **OE.Initialization** "Initialization of the logical e-Document", **OE.Pre-personalization** "Pre-personalization of the logical e-Document" and **OE.e-Document\_Manufact** "Protection of the e-Document Manufacturing" that requires to use security procedures during all manufacturing steps.

The assumption A.e-Document\_Delivery "e-Document delivery during step 4 to 7" is covered by the security objective for the TOE environment OE.e-Document\_ Delivery "Protection of the e-Document delivery" that requires to use security procedures during delivery steps of the e-Document.

The assumption **A.Pers\_Agent** "Personalization of the e-Document's chip" is covered by the security objective for the TOE environment **OE.Personalization** "Personalization of logical e-Document" including the enrolment, the protection with digital signature and the storage of the e-Document holder personal data.

The examination of the e-Document book or card addressed by the assumption A.Insp\_Sys "Inspection Systems for global interoperability" is covered by the security objectives for the TOE environment OE.Exam\_e-Document "Examination of the e-Document book or card". The security objectives for the TOE environment OE.Prot\_Logical\_e-Document "Protection of data from the logical e-Document" will require the Basic Inspection System to implement the Basic Access Control and to protect the logical e-Document data during the transmission and the internal handling.

The assumption **A.BAC-Keys** "Cryptographic quality of Basic Access Control Keys" is directly covered by the security objective for the TOE environment **OE.BAC-Keys** "Cryptographic quality of Basic Access Control Keys" ensuring the sufficient key quality to be provided by the issuing State or Organization.

Version: 1.0 Date: 2017-09-21 Reference: TCAE160019 page 50 of 116



## 5. Extended Components Definition

This ST uses components defined as extensions to CC part 2 [R17]. Some of these components are defined in [R10], other components are defined in the protection profile [R11].

## 5.1 Definition of the family FAU\_SAS

To define the security functional requirements of the TOE an additional family (FAU\_SAS) of the Class FAU (Security Audit) is defined in the PP [R11]. This family describes the functional requirements for the storage of audit data. It has a more general approach than FAU\_GEN, because it does not necessarily require the data to be generated by the TOE itself and because it does not give specific details of the content of the audit records.

The family "Audit data storage (FAU SAS)" is specified in the following table.

**FAU SAS Audit data storage** This family defines functional requirements for the storage of Family behavior. audit data. Component leveling: FAU SAS Audit data storage FAU SAS.1 Requires the TOE to provide the possibility to store audit data. There are no management activities foreseen. Management There are no actions defined to be auditable. **Audit** FAU SAS.1 Audit storage Hierarchical to: No other components Dependencies: No Dependencies. The TSF shall provide [assignment: authorized users] with the capability to store [assignment: list of audit information] in the FAU\_SAS.1.1 audit records.

Table 5-1 Family FAU SAS

### 5.2 Definition of the family FCS\_RND

To define the IT security functional requirements of the TOE an additional family (FCS\_RND) of the Class FCS (cryptographic support) is defined in the PP [R12]. This family describes

Version: 1.0 Date: 2017-09-21 Reference: TCAE160019 page 51 of 116



the functional requirements for random number generation used for cryptographic purposes. The component FCS\_RND is not limited to generation of cryptographic keys unlike the component FCS\_CKM.1. The similar component FIA\_SOS.2 is intended for non-cryptographic use.

The family "Generation of random numbers (FCS RND)" is specified in the following table.

**FCS RND Generation of random numbers** This family defines quality requirements for the generation of Family behavior. random numbers which are intended to be used for cryptographic purposes. FCS RND Generation of random numbers Component leveling: Generation of random numbers requires that random numbers FCS\_RND.1 meet a defined quality metric. Management: There are no management activities foreseen. Audit: There are no actions defined to be auditable. FCS RND.1 Quality metric for random numbers Hierarchical to: No other components Dependencies: No Dependencies. The TSF shall provide a mechanism to generate random FCS RND.1.1 numbers that meet [assignment: a defined quality metric].

Table 5-2 Family FCS\_RND

## 5.3 Definition of the family FMT\_LIM

The family FMT\_LIM describes the functional requirements for the Test Features of the TOE. The new functional requirements were defined in the class FMT because this class addresses the management of functions of the TSF. The examples of the technical mechanism used in the TOE show that no other class is appropriate to address the specific issues of preventing the abuse of functions by limiting the capabilities of the functions and by limiting their availability.

The family "Limited capabilities and availability (FMT LIM)" is specified as follows.

Version: 1.0 Date: 2017-09-21 Reference: TCAE160019 page 52 of 116

SOMA-c007

Table 5-3 Family FMT\_LIM

| FMT_LIM Limited capabilities and availability  |   |  |  |  |  |  |  |
|--|---|--|--|--|--|--|--|
| Family behavior.   | This family defines requirements that limit the capabilities and availability of functions in a combined manner. Note that FDP_ACF restricts the access to functions whereas the Limited capability of this family requires the functions themselves to be designed in a specific manner. |  |  |  |  |  |  |
| Component<br>leveling:   | FMT_LIM Limited capabilities and availability 2   |  |  |  |  |  |  |
| FMT_LIM.1  | Limited capabilities requires that the TSF is built to provide only the capabilities (perform action, gather information) necessary for its genuine purpose.  |  |  |  |  |  |  |
| Management:  | There are no management activities foreseen.  |  |  |  |  |  |  |
| Audit:   | There are no actions defined to be auditable.   |  |  |  |  |  |  |
| FMT_LIM.2  Limited availability requires that the TSF restrict the functions (refer to Limited capabilities (FMT_LIM.1)). The beachieved, for instance, by removing or by disabling further in a specific phase of the TOE's life-cycle. |   |  |  |  |  |  |  |
| Management:  | There are no management activities foreseen.  |  |  |  |  |  |  |
| Audit:   | There are no actions defined to be auditable.   |  |  |  |  |  |  |

To define the IT security functional requirements of the TOE a sensitive family (FMT\_LIM) of the Class FMT (Security Management) is defined here. This family describes the functional requirements for the Test Features of the TOE. The new functional requirements were defined in the class FMT because this class addresses the management of functions of the TSF. The examples of the technical mechanism used in the TOE show that no other class is appropriate to address the specific issues of preventing the abuse of functions by limiting the capabilities of the functions and by limiting their availability.

The TOE Functional Requirement "Limited capabilities (FMT\_LIM.1)" is specified as follows.

Version: 1.0 Date: 2017-09-21 Reference: TCAE160019 page 53 of 116



| FMT_LIM.1        | Limited capabilities   |  |  |  |  |  |
|------------------|--|--|--|--|--|--|
| Hierarchical to: | No other components  |  |  |  |  |  |
| Dependencies:    | FMT_LIM.2 Limited availability.  |  |  |  |  |  |
| FMT_LIM.1.1      | The TSF shall be designed in a manner that limits their capabilities so that in conjunction with "Limited availability (FMT_LIM.2)" the following policy is enforced [assignment: Limited capability and availability policy]. |  |  |  |  |  |

The TOE Functional Requirement "Limited availability (FMT\_LIM.2)" is specified as follows.

| FMT_LIM.2        | Limited availability   |  |  |  |  |  |
|------------------|--|--|--|--|--|--|
| Hierarchical to: | No other components  |  |  |  |  |  |
| Dependencies:    | FMT_LIM.1 Limited capabilities.  |  |  |  |  |  |
| FMT_LIM.2.1      | The TSF shall be designed in a manner that limits their availability so that in conjunction with "Limited capabilities (FMT_LIM.1)" the following policy is enforced [assignment: Limited capability and availability policy]. |  |  |  |  |  |

**Application Note 20** the functional requirements FMT\_LIM.1 and FMT\_LIM.2 assume that there are two types of mechanisms (limited capabilities and limited availability) which together shall provide protection in order to enforce the policy. This also allows that

• the TSF is provided without restrictions in the product in its user environment but its capabilities are so limited that the policy is enforced

or conversely

• the TSF is designed with test and support functionality that is removed from, or disabled in, the product prior to the Operational Use Phase.

The combination of both requirements shall enforce the policy.

## 5.4 Definition of the family FPT\_EMSEC

The additional family FPT\_EMSEC (TOE Emanation) of the Class FPT (Protection of the TSF) is defined in the PP [R12] to describe the IT security functional requirements of the TOE. The TOE shall prevent attacks against the SCD and other secret data where the attack is based on external observable physical phenomena of the TOE. Examples of such attacks are evaluation of TOE's electromagnetic radiation, simple power analysis (SPA), differential power analysis (DPA), timing attacks, etc. This family describes the functional requirements

Version: 1.0 Date: 2017-09-21 Reference: TCAE160019 page 54 of 116



for the limitation of intelligible emanations which are not directly addressed by any other component of CC part 2 [R17].

The family "TOE Emanation (FPT\_EMSEC)" is specified as follows.

Table 5-4 Family FPT\_EMSEC

| FPT_EMSEC TOE Emanation |  |  |  |  |  |  |  |
|-------------------------|--|--|--|--|--|--|--|
| Family behavior.        | This family defines requirements to mitigate intelligible emanations.  |  |  |  |  |  |  |
| Component leveling:     | FPT_EMSEC TOE emanation 1  |  |  |  |  |  |  |
| FPT_EMSEC.1             | <ul> <li>FPT_EMSEC.1.1 Limit of Emissions requires to not emit intelligible emissions enabling access to TSF data or user data.</li> <li>FPT_EMSEC.1.2 Interface Emanation requires to not emit interface emanation enabling access to TSF data or user data.</li> </ul> |  |  |  |  |  |  |
| Management:             | There are no management activities foreseen.   |  |  |  |  |  |  |
| Audit:                  | There are no actions defined to be auditable.  |  |  |  |  |  |  |
| FPT_EMSEC.1             | Toe Emanation  |  |  |  |  |  |  |
| Hierarchical to:        | No other components  |  |  |  |  |  |  |
| Dependencies:           | No dependencies.   |  |  |  |  |  |  |
| FPT_EMSEC.1.1           | The TOE shall not emit [assignment: types of emissions] in excess of [assignment: specified limits] enabling access to [assignment: list of types of TSF data] and [assignment: list of types of user data].   |  |  |  |  |  |  |
| FPT_EMSEC.1.2           | The TSF shall ensure [assignment: type of users] are unable to use the following interface [assignment: type of connection] to gain access to [assignment: list of types of TSF data] and [assignment: list of types of user data].                                      |  |  |  |  |  |  |

Version: 1.0 Date: 2017-09-21 Reference: TCAE160019 page 55 of 116

## 6. Security Requirements

The CC allows several operations to be performed on functional requirements; *refinement*, *selection*, *assignment*, and *iteration* are defined in paragraph C.4 of Part 1 [R16] of the CC. Each of these operations is used in this PP.

SOMA-c007

The **refinement** operation is used to add detail to a requirement, and thus further restricts a requirement. Refinement of security requirements is denoted by the word "**Refinement**" in bold text and the added/changed words are in **bold** text. In cases where words from a CC requirement were deleted, a separate attachment indicates the words that were removed.

The **selection** operation is used to select one or more options provided by the CC in stating a requirement. Selections that have been made by the PP authors are denoted as <u>underlined text</u> and the original text of the component is given by a footnote. Selections made by the ST author appear in <u>underlined bold</u> text.

The assignment operation is used to assign a specific value to an unspecified parameter, such as the length of a password. Assignments that have been made by the PP authors are denoted by showing as <u>underlined text</u> and the original text of the component is given by a footnote. Assignments made by the ST author appear in <u>underlined bold</u> text.

The **iteration** operation is used when a component is repeated with varying operations. Iteration is denoted by showing a slash "/", and the iteration indicator after the component identifier.

The definition of the subjects "Manufacturer", "Personalization Agent", "Basic Inspection System" and "Terminal" used in the following chapter is given in section 3.1. Note, that all these subjects are acting for homonymous external entities. All used objects are defined either in section 7 or in the following table. The operations "write", "modify", "read" and "disable read access" are used in accordance with the general linguistic usage. The operations "transmit", "receive" and "authenticate" are originally taken from [R17].

## **6.1 Security Functional Requirements for the TOE**

This section on security functional requirements for the TOE is divided into sub-section following the main security functionality.

## **6.1.1 Class FAU Security Audit**

#### 6.1.1.1 FAU SAS.1 Audit storage

The TOE shall meet the requirement "Audit storage (FAU\_SAS.1)" as specified below (CC part 2).

Version: 1.0 Date: 2017-09-21 Reference: TCAE160019 page 56 of 116



#### FAU SAS.1 Audit storage

Hierarchical to: No other components.

Dependencies: No dependencies.

| FAU_SAS.1.1 | The TSF shall provide the Manufacturer4 with the capability to store |
|-------------|--|
|             | the IC Identification Data <sup>5</sup> in the audit records.        |
|             |  |

**Application Note 21** The Manufacturer role is the default user identity assumed by the TOE in the Phase 2 Manufacturing. The IC manufacturer, the Initialization Agent and the Pre-personalization Agent in the Manufacturer role write the Initialization Data and Pre-personalization Data as TSF Data of the TOE. The audit records are write-only-once data of the e-Document's chip (see FMT\_MTD.1/INI\_DIS).

#### 6.1.2 Class FCS Cryptographic Support

#### 6.1.2.1 FCS\_CKM.1 Cryptographic key generation

The TOE shall meet the requirement "Cryptographic key generation (FCS\_CKM.1)" as specified below (CC part 2). The iterations are caused by different cryptographic key generation algorithms to be implemented and key to be generated by the TOE.

# FCS\_CKM.1/BAC Cryptographic key generation – Generation of Document Basic Access Key by the TOE

Hierarchical to: No other components.

Dependencies: [FCS CKM.2 Cryptographic key distribution or

FCS\_COP.1 Cryptographic operation]

FCS CKM.4 Cryptographic key destruction

<sup>4</sup> [assignment: authorised user]

Version: 1.0 Date: 2017-09-21 Reference: TCAE160019 page 57 of 116

<sup>&</sup>lt;sup>5</sup> [assignment: *list of audit information*]



| FCS_CKM.1.1/ | The TSF shall generate cryptographic keys in accordance with a                           |  |  |  |  |  |  |  |
|--------------|--|--|--|--|--|--|--|--|
| BAC          | specified cryptographic key generation algorithm: Document Basic                         |  |  |  |  |  |  |  |
|              | Access Key Derivation Algorithm <sup>6</sup> and specified cryptographic key             |  |  |  |  |  |  |  |
|              | sizes 112 bit <sup>7</sup> , that meet the following: [R23], appendix D.1 <sup>8</sup> . |  |  |  |  |  |  |  |
|              |  |  |  |  |  |  |  |  |

**Application Note 22** The TOE is equipped with the Document Basic Access Key generated and downloaded by the Personalization Agent. The Basic Access Control Authentication Protocol described in [R23], section 4.3, produces agreed parameters to generate the Triple-DES key and the Retail-MAC message authentication keys for secure messaging by the algorithm in [R23], section 9.7.4. The algorithm uses the random number RND.ICC generated by TSF as required by FCS\_RND.1.

## FCS\_CKM.1/CPS Cryptographic key generation – Generation of CPS session Keys for Pre-personalization and Personalization by the TOE

Hierarchical to: No other components.

Dependencies: [FCS\_CKM.2 Cryptographic key distribution or

FCS\_COP.1 Cryptographic operation]
FCS\_CKM.4 Cryptographic key destruction

| FCS_CKM.1.1/ | The TSF shall generate cryptographic keys in accordance with a              |  |  |  |  |  |  |  |
|--------------|---|--|--|--|--|--|--|--|
| CPS          | specified cryptographic key generation algorithm CPS Keys                   |  |  |  |  |  |  |  |
|              | Generation Algorithm <sup>9</sup> and specified cryptographic key sizes 112 |  |  |  |  |  |  |  |
|              | bit <sup>10</sup> that meet the following: [R19], section 5.2 <sup>11</sup> |  |  |  |  |  |  |  |
|              | <u> </u>  |  |  |  |  |  |  |  |

**Application Note 23** the TSF allows to generate the session keys for the prepersonalization and personalization processes by the algorithm described in section 5.2 of the EMV CPS specification, [R19], using the keys stored on the chip (the Pre-personalization key in phase 2 and the Personalization keys in phase 3) and a sequence counter provided

Version: 1.0 Date: 2017-09-21 Reference: TCAE160019 page 58 of 116

<sup>&</sup>lt;sup>6</sup> [assignment: *cryptographic key generation algorithm*]

<sup>&</sup>lt;sup>7</sup> [assignment: *cryptographic key sizes*]

<sup>8 [</sup>assignment: list of standards]

<sup>&</sup>lt;sup>9</sup> [assignment: cryptographic key generation algorithm]

<sup>&</sup>lt;sup>10</sup> [assignment: cryptographic key sizes

<sup>&</sup>lt;sup>11</sup> [assignment: *list of standards*]



by the IC card to the pre-personalization terminal or to the personalization terminal in response to an INITIALIZE UPDATE command.

## FCS\_CKM.1/GIM Cryptographic key generation – Generation of the Initialization Key by the TOE

Hierarchical to: No other components.

Dependencies: [FCS CKM.2 Cryptographic key distribution or

FCS\_COP.1 Cryptographic operation]
FCS CKM.4 Cryptographic key destruction

| FCS_CKM.1.1/ | The TSF shall generate cryptographic keys in accordance with a               |
|--------------|--|
| GIM          | specified cryptographic key generation algorithm Initialization Key          |
|              | Generation Algorithm <sup>12</sup> and specified cryptographic key sizes 256 |
|              | bit <sup>13</sup> that meet the following: none <sup>14</sup>                |
|              | <u> </u>   |

**Application Note 24** the TSF allows to generate the diversified 256-bit AES Initialization key in Step 5 "Initialization" of Phase 2 "Manufacturing" by the algorithm described in the Initialization Guidance [R3], using the key stored on the chip.

#### 6.1.2.2 FCS CKM.4 Cryptographic key destruction

The TOE shall meet the requirement "Cryptographic key destruction (FCS\_CKM.4)" as specified below (CC part 2).

#### FCS\_CKM.4 Cryptographic key destruction - e-Document

Hierarchical to: No other components.

Dependencies: [FDP ITC.1 Import of user data without security attributes, or

FDP ITC.2 Import of user data with security attributes, or

FCS CKM.1 Cryptographic key generation]

Version: 1.0 Date: 2017-09-21 Reference: TCAE160019 page 59 of 116

<sup>&</sup>lt;sup>12</sup> [assignment: cryptographic key generation algorithm]

<sup>&</sup>lt;sup>13</sup> [assignment: cryptographic key sizes

<sup>&</sup>lt;sup>14</sup> [assignment: *list of standards*]



| FCS_CKM.4.1 | The TSF shall destroy cryptographic keys in accordance with a          |  |  |  |  |  |  |
|-------------|--|--|--|--|--|--|--|
|             | specified cryptographic key destruction method: physical deletion      |  |  |  |  |  |  |
|             | by overwriting the memory data with zeros <sup>15</sup> that meets the |  |  |  |  |  |  |
|             | following: none <sup>16</sup> .  |  |  |  |  |  |  |

**Application Note 25** The TOE shall destroy the Initialization Key as well as the Triple-DES encryption key and the Retail-MAC message authentication keys for secure messaging.

#### 6.1.2.3 FCS\_COP.1 Cryptographic operation

The TOE shall meet the requirement "Cryptographic operation (FCS\_COP.1)" as specified below (CC part 2). The iterations are caused by different cryptographic algorithms to be implemented by the TOE.

## FCS\_COP.1/SHA Cryptographic operation – Hash for Key Derivation

Hierarchical to: No other components.

Dependencies: [FDP ITC.1 Import of user data without security attributes, or

FDP ITC.2 Import of user data with security attributes, or

FCS\_CKM.1 Cryptographic key generation] FCS\_CKM.4 Cryptographic key destruction

| FCS_COP.1.1/ SHA | The TSF shall perform <u>hashing</u> <sup>17</sup> in accordance with a specified |  |  |  |  |  |
|------------------|---|--|--|--|--|--|
|                  | cryptographic algorithm SHA-1, SHA-256 <sup>18</sup> and cryptographic            |  |  |  |  |  |
|                  | key sizes none 19 that meet the following: FIPS 180-2 [R36] 20.                   |  |  |  |  |  |
|                  |   |  |  |  |  |  |

**Application Note 26** This SFR requires the TOE to implement the hash function SHA-1 for the cryptographic primitive Basic Access Control Authentication Mechanism (see also FIA\_UAU.4) according to [R23], as well as the hash function SHA-256 for the Initialization Agent Authentication Mechanism according to [R3].

#### FCS\_COP.1/ENC Cryptographic operation – Encryption/Decryption Triple DES

Version: 1.0 Date: 2017-09-21 Reference: TCAE160019 page 60 of 116

<sup>&</sup>lt;sup>15</sup> [assignment: *cryptographic key destruction method*]

<sup>&</sup>lt;sup>16</sup> [assignment: *list of standards*]

<sup>&</sup>lt;sup>17</sup> [assignment: list of cryptographic operations]

<sup>&</sup>lt;sup>18</sup> [selection: SHA-1, SHA-224, SHA-256 or other approved algorithms]

<sup>&</sup>lt;sup>19</sup> [assignment: *cryptographic key sizes*]

<sup>&</sup>lt;sup>20</sup> [selection: FIPS 180-2 or other approved standards]

Hierarchical to: No other components.

Dependencies: [FDP ITC.1 Import of user data without security attributes, or

SOMA-c007

FDP ITC.2 Import of user data with security attributes, or

FCS\_CKM.1 Cryptographic key generation] FCS CKM.4 Cryptographic key destruction

FCS\_COP.1.1/ ENC The TSF shall perform secure messaging – encryption and decryption<sup>21</sup> in accordance with a specified cryptographic

algorithm <u>Triple-DES in CBC mode<sup>22</sup></u> and cryptographic key sizes 112 bit<sup>23</sup> that meet the following: <u>FIPS 46-3 [R35] and [R23]</u>

section 9.8<sup>24</sup>.

**Application Note 27** This SFR requires the TOE to implement the cryptographic primitive Triple-DES for secure messaging with encryption of the transmitted data. The keys are agreed between the TOE and the terminal as part of the Basic Access Control Mechanism according to the FCS\_CKM.1 and FIA\_UAU.4.

FCS\_COP.1/AUTH Cryptographic operation – Authentication

Hierarchical to: No other components.

Dependencies: [FDP\_ITC.1 Import of user data without security attributes, or

FDP\_ITC.2 Import of user data with security attributes, or

FCS\_CKM.1 Cryptographic key generation] FCS\_CKM.4 Cryptographic key destruction

<sup>21</sup> [assignment: list of cryptographic operations]

Version: 1.0 Date: 2017-09-21 Reference: TCAE160019 page 61 of 116

<sup>&</sup>lt;sup>22</sup> [assignment: cryptographic algorithm]

<sup>&</sup>lt;sup>23</sup> [assignment: *cryptographic key sizes*]

<sup>&</sup>lt;sup>24</sup> [assignment: *list of standards*]



| FCS_COP.1.1/AUTH | The TSF shall perform symmetric authentication – encryption                    |  |  |  |  |  |  |
|------------------|--|--|--|--|--|--|--|
|                  | and decryption <sup>25</sup> in accordance with a specified cryptographic      |  |  |  |  |  |  |
|                  | algorithm <b>Triple-DES and AES</b> <sup>26</sup> and cryptographic key sizes: |  |  |  |  |  |  |
|                  | 112 bit for Triple-DES and 256 bit for AES <sup>27</sup> that meet the         |  |  |  |  |  |  |
|                  | following: FIPS 46-3 and FIPS 197 <sup>28</sup>                                |  |  |  |  |  |  |

**Application Note 28** This SFR requires the TOE to implement the cryptographic primitive AES in CBC mode for authentication attempt of a terminal as Initialization Agent in Step 5: Initialization of Phase 2: Manufacturing, according to the Initialization Guidance [R3].

**Application Note 29** This SFR requires the TOE to implement the cryptographic primitive Triple-DES for authentication attempt of a terminal as Pre-personalization Agent or as Personalization Agent by means of the CPS mechanism (cf. FIA\_UAU.4).

#### FCS\_COP.1/MAC Cryptographic operation – Retail MAC

Hierarchical to: No other components.

Dependencies: [FDP ITC.1 Import of user data without security attributes, or

FDP ITC.2 Import of user data with security attributes, or

FCS\_CKM.1 Cryptographic key generation] FCS CKM.4 Cryptographic key destruction

| FCS_COP.1.1/ | The TS  | SF shall   | perform                       | secure   | messaging       | _              | message    |  |
|--------------|---|------------|-------------------------------|----------|-----------------|----------------|------------|--|
| MAC          | authentic   | cation cod | <u>e<sup>29</sup> in acco</u> | rdance w | ith a specified | cry            | ptographic |  |
|              | algorithm Retail MAC <sup>30</sup> and cryptographic key sizes 112 bit <sup>31</sup> that |            |                               |          |                 |                |            |  |
|              | meet the following: ISO 9797 (MAC algorithm 3, block cipher DES,                          |            |                               |          |                 |                |            |  |
|              | Sequenc   | e Messag   | e Counter,                    | padding  | mode 2) [R27    | '] <u>32</u> . |            |  |

**Application Note 30** This SFR requires the TOE to implement the cryptographic primitive for secure messaging with encryption and message authentication code over the transmitted

Version: 1.0 Date: 2017-09-21 Reference: TCAE160019 page 62 of 116

<sup>&</sup>lt;sup>25</sup> [assignment: list of cryptographic operations]

<sup>&</sup>lt;sup>26</sup> [selection: *Triple-DES, AES*]

<sup>&</sup>lt;sup>27</sup> [selection: 112, 128, 168, 19, 256]

<sup>&</sup>lt;sup>28</sup> [selection: FIPS 46-3, FIPS 197]

<sup>&</sup>lt;sup>29</sup> [assignment: list of cryptographic operations]

<sup>&</sup>lt;sup>30</sup> [assignment: *cryptographic algorithm*]

<sup>&</sup>lt;sup>31</sup> [assignment: *cryptographic key sizes*]

<sup>&</sup>lt;sup>32</sup> [assignment: listo f standards]



data. The key is agreed between the TSF by the Basic Access Control Authentication Mechanism according to the FCS\_CKM.1and FIA\_UAU.4.

#### 6.1.2.4 FCS\_RND.1 Quality metrics for random numbers

The TOE shall meet the requirement "Quality metric for random numbers (FCS\_RND.1)" as specified below (CC part 2 extended).

#### FCS\_RND.1 Quality metric for random numbers

Hierarchical to: No other components.

Dependencies: No dependencies.

| FCS_RND.1.1 | The TSF shall provide a mechanism to generate random        |
|-------------|---|
|             | numbers that meet BSI AIS-31 functionality class PTG.2 [R9] |
|             | (see Application Note 32) 33.                               |
|             |   |

**Application Note 31** This SFR requires the TOE to generate random numbers used for the authentication protocols as required by FIA\_UAU.4.

**Application Note 32** The TOE makes use of the true random number generator (TRNG) of the IC M7892 G12. The TRNG has already been evaluated as conformant to class PTG.2 of BSI-AIS31 with strength of mechanism: high.

#### 6.1.3 Class FIA Identification and Authentication

**Application Note 33** Table 6-1 provides an overview on the authentication mechanisms

Table 6-1 Overview of the authentication mechanisms used

| Mechanism   | SFR for the TOE                         | Algorithms and key sizes according to [R23] and [R14]   |
|---|---|---|
| Basic Access Control Authentication<br>Mechanism  | FIA_UAU.4<br>FIA_UAU.6<br>FIA_AFL.1/BAC | Triple-DES, 112 bit keys (cf. FCS_COP.1/ENC) and Retail-MAC, 112 bit keys (cf. FCS_COP.1/MAC) |
| Authentication Mechanism for Initialization Agent | FIA_UAU.4<br>FIA_AFL.1/Init             | AES with 256-bit key (cf. FCS_COP.1/AUTH)   |

<sup>33</sup> [assignment: a defined quality metric]

Version: 1.0 Date: 2017-09-21 Reference: TCAE160019 page 63 of 116



| °         |     |
|-----------|-----|
| ArjoSyste | ems |

| CPS mechanism for<br>Pre-personalization Agent | FIA_UAU.4<br>FIA_AFL.1/Pre-<br>pers | Triple-DES with 112 bit keys (cf. FCS_COP.1/AUTH) |
|--|-------------------------------------|---|
| CPS Authentication Mechanism for               | FIA_UAU.4                           | Triple-DES with 112 bit keys (cf.                 |
| Personalization Agent                          | FIA_AFL.1/Pers                      | FCS_COP.1/AUTH)                                   |

SOMA-c007

#### 6.1.3.1 FIA UID.1 Timing of identification

The TOE shall meet the requirement "Timing of identification (FIA\_UID.1)" as specified below (CC part 2).

#### FIA UID.1 Timing of identification

Hierarchical to: No other components.

Dependencies: No dependencies.

| FIA_UID.1.1 | The TSF shall allow:   |
|-------------|--|
|             | <ol> <li>to read the IC Initialization Data in Phase 2 "Manufacturing",</li> </ol>   |
|             | 2. to read the random identifier in Phase 3 "Personalization of the e-   |
|             | Document",   |
|             | 3. to read the random identifier in Phase 4 "Operational Use" 34   |
|             | on behalf of the user to be performed before the user is identified.   |
| FIA_UID.1.2 | The TSF shall require each user to be successfully identified before allowing any other TSF-mediated actions on behalf of that user. |
|             | allowing any other TSF-mediated actions on behalf of that user.  |

**Application Note 34** In the Phase 2 "Manufacturing of the TOE" the Manufacturer is the only user role available for the TOE. The Pre-personalization Agent may create the user role Personalization Agent for transition from Phase 2 to Phase 3 "Personalization of the e-Document". The users in role Personalization Agent identify by themselves by means of selecting the authentication key. After personalization in the Phase 3 (i.e. writing the digital MRZ and the Document Basic Access Keys) the user role Basic Inspection System is created by writing the Document Basic Access Keys. The Basic Inspection System is identified as default user after power up or reset of the TOE i.e. the TOE will use the Document Basic Access Key to authenticate the user as Basic Inspection System.

<sup>34</sup> [assignment: *list of TSF-mediated actions*]

Version: 1.0 Date: 2017-09-21 Reference: TCAE160019 page 64 of 116



**Application Note 35** In the "Operational Use" phase the e-Document must not allow anybody to read the ICCSN, the e-Document identifier or any other unique identification before the user is authenticated as Basic Inspection System (cf. T.Chip\_ID). Note that the terminal and the e-Document's chip use a (randomly chosen) identifier for the communication channel to allow the terminal to communicate with more than one RFID. If this identifier is randomly selected it will not violate the OT.Identification.

#### 6.1.3.2 FIA UAU.1 Timing of authentication

The TOE shall meet the requirement "Timing of authentication (FIA\_UAU.1)" as specified below (Common Criteria part 2).

#### FIA UAU.1 Timing of authentication

Hierarchical to: No other components.

Dependencies: FIA UID.1 Timing of identification.

| FIA_UAU.1.1 | The TSF shall allow:   |
|-------------|--|
|             | <ol> <li>to read the IC Initialization data in Phase 2 "Manufacturing",</li> </ol> |
|             | 2. to read the random identifier in Phase 3 "Personalization of the e-             |
|             | Document",   |
|             | 3. to read the random identifier in Phase 4 "Operational Use" 35.                  |
|             | on behalf of the user to be performed before the user is authenticated.            |
| FIA_UAU.1.2 | The TSF shall require each user to be successfully authenticated before            |
|             | allowing any other TSF-mediated actions on behalf of that user.                    |

**Application Note 36** The Basic Inspection System and the Personalization Agent authenticate themselves.

#### 6.1.3.3 FIA UAU.4 Single-use authentication mechanisms

The TOE shall meet the requirements of "Single-use authentication mechanisms (FIA\_UAU.4)" as specified below (CC part 2).

<sup>35</sup> [assignment: *list of TSF-mediated actions*]

Version: 1.0 Date: 2017-09-21 Reference: TCAE160019 page 65 of 116



## FIA\_UAU.4 Single-use authentication mechanisms - Single-use authentication of the Terminal by the TOE

Hierarchical to: No other components.

Dependencies: No dependencies.

| FIA_UAU.4.1 | The TSF shall prevent reuse of authentication data |
|-------------|--|
|             | related to   |
|             | 1. Basic Access Control Authentication Mechanism,  |
|             | 2. Authentication Mechanism based on Triple-DES    |
|             | and AES <sup>36</sup> .                            |
|             |  |

**Application Note 37** The Basic Access Control Mechanism is a mutual device authentication mechanism defined in [6]. In the first step the terminal authenticates itself to the e-Document's chip and the e-Document's chip authenticates to the terminal in the second step. In this second step the e-Document's chip provides the terminal with a challenge-response-pair which allows a unique identification of the e-Document's chip with some probability depending on the entropy of the Document Basic Access Keys. Therefore the TOE shall stop further communications if the terminal is not successfully authenticated in the first step of the protocol to fulfill the security objective OT. Identification and to prevent T.Chip ID.

#### 6.1.3.4 FIA UAU.5 Multiple authentication mechanisms

The TOE shall meet the requirement "Multiple authentication mechanisms (FIA\_UAU.5)" as specified below (CC part 2).

#### FIA\_UAU.5 Multiple authentication mechanisms

Hierarchical to: No other components.

Dependencies: No dependencies.

<sup>36</sup> [selecion: Triple-DES, AES or another approved algorithms]

Version: 1.0 Date: 2017-09-21 Reference: TCAE160019 page 66 of 116



| FIA_UAU.5.1 | The TSF shall provide   |
|-------------|---|
|             | Basic Access Control Authentication Mechanism,                          |
|             | 2. Symmetric authentication mechanism based on Triple-DES [R19]         |
|             | and AES [R3] <sup>37</sup>  |
|             |   |
|             | to support user authentication.   |
| FIA_UAU.5.2 | The TSF shall authenticate any user's claimed identity according to the |
|             | following rules:  |
|             |   |
|             | 1. the TOE accepts the authentication attempt as Personalization Agent  |
|             | by one of the following mechanisms: the Symmetric Authentication        |
|             | Mechanism with Personalization keys,                                    |
|             | Refinement: according to [R19]  |
|             |   |
|             | 2. The TOE accepts the authentication attempt as Basic Inspection       |
|             | System only by means of the Basic Access Control Authentication         |
|             | Mechanism with the Document Basic Access Keys <sup>38</sup>             |
|             |   |
|             | Refinement:   |
|             | 3. the TOE accepts the authentication attempt as Initialization Agent   |
|             | by the following mechanisms: Symmetric Authentication                   |
|             | Mechanism based on AES with Initialization key, according to            |
|             | [R3],   |
|             | 4 the TOE econts the quithantication attained as Dur                    |
|             | 4. the TOE accepts the authentication attempt as Pre-                   |
|             | personalization Agent by the following mechanisms: the CPS              |
|             | Mechanism with Pre-personalization keys, according to [R19],            |
|             |   |

**Application Note 38** The Symmetric Authentication Mechanism for the Initialization Agent is based on AES with 256-bit key as described in [R3].

**Application Note 39** The Symmetric Authentication Mechanism for the Prepersonalization Agent and Personalization Agent is based on the CPS protocol [R19] based on Triple-DES. This mechanism uses a key diversification algorithm based on data randomly chosen by the card. Note that Application Note 31 in the BAC PP [R11] is subordinated to the compliance with the EAC PP. However, the formulation of FIA\_UAU.5 in both the EAC PP [R12] and the PACE PP [R13], to which the EAC ST [R1] claims compliance, does not forbid the use of Triple-DES for the agent authentication in the manufacturing phase.

<sup>37</sup> [selection: *Triple-DES, AES or other approved mechanisms*]

Version: 1.0 Date: 2017-09-21 Reference: TCAE160019 page 67 of 116

<sup>&</sup>lt;sup>38</sup> [assignment: rules describing how the multiple authentication mechanisms provide authentication]



**Application Note 40** The authentication mechanisms for the Pre-personalization Agent and for the Personalization Agent, as well as the Basic Access Control Mechanism include the secure messaging for all commands exchanged after successful authentication of the inspection system.

SOMA-c007

FIA\_UAU.6 Re-authenticating – Re-authenticating of Terminal by the TOE 6.1.3.5 The TOE shall meet the requirement "Re-authenticating (FIA UAU.6)" as specified below (CC part 2).

#### FIA\_UAU.6 Re-authenticating – Re-authenticating of Terminal by the TOE

Hierarchical to: No other components.

Dependencies: No dependencies.

| FIA_UAU.6.1 | The TSF shall re-authenticate the user under the conditions each         |
|-------------|--|
|             | command sent to the TOE during a BAC mechanism based                     |
|             | communication after successful authentication of the terminal with Basic |
|             | Access Control Authentication Mechanism <sup>39</sup> .                  |
|             |  |

Application Note 41 The Basic Access Control Mechanism specified in [R23] includes the secure messaging for all commands exchanged after successful authentication of the Inspection System. The TOE checks by secure messaging in MAC ENC mode each command based on Retail-MAC whether it was sent by the successfully authenticated terminal (see FCS\_COP.1/MAC for further details). The TOE does not execute any command with incorrect message authentication code. Therefore the TOE re-authenticates the user for each received command and accepts only those commands received from the previously authenticated BAC user.

Application Note 42 Note that in case the TOE should also fulfil [R12] the BAC communication might be followed by a Chip Authentication mechanism establishing a new secure messaging that is distinct from the BAC based communication. In this case the condition in FIA UAU.6 above should not contradict to the option that commands are sent to the TOE that are no longer meeting the BAC communication but are protected by a more secure communication channel established after a more advanced authentication process.

<sup>39</sup> [assignment: list of conditions under which re-authentication is required]

Version: 1.0 Date: 2017-09-21 Reference: TCAE160019 page 68 of 116



#### 6.1.3.6 FIA AFL.1 Authentication failure handling

The TOE shall meet the requirement "Authentication failure handling (FIA\_AFL.1)" as specified below (CC part 2).

### FIA\_AFL.1/Init Authentication failure handling in Step 5 "Initialization"

Hierarchical to: No other components.

Dependencies: FIA UAU.1 Timing of authentication

| FIA_AFL.1.1/Init | The TSF shall detect when <u>31</u> <sup>40</sup> unsuccessful authentication attempts occur related to <u>consecutive failed authentication attempts with</u>                    |
|------------------|---|
|                  | respect to the Initialization key <sup>41</sup> .   |
| FIA_AFL.1.2/Init | When the defined number of consecutive unsuccessful authentication attempts has been <u>met</u> <sup>42</sup> , the TSF shall <u>block the Initialization key</u> <sup>43</sup> . |

# FIA\_AFL.1/Pre-pers Authentication failure handling in Step 6 "Pre-personalization"

Hierarchical to: No other components.

Dependencies: FIA\_UAU.1 Timing of authentication

| FIA_AFL.1.1/Pre- | The TSF shall detect when <u>3</u> 44 unsuccessful authentication attempts |
|------------------|--|
| pers             | occur related to consecutive failed authentication attempts with           |
|                  | respect to the Pre-personalization key <sup>45</sup> .                     |
|                  |  |

Version: 1.0 Date: 2017-09-21 Reference: TCAE160019 page 69 of 116

<sup>&</sup>lt;sup>40</sup> [selection: [assignment: positive integer number], an administrator configurable positive integer within [assignment: range of acceptable values]

<sup>&</sup>lt;sup>41</sup> [assignment: list of authentication events]

<sup>&</sup>lt;sup>42</sup> [assignment: *met or surpassed*]

<sup>&</sup>lt;sup>43</sup> [assignment: *list of actions*]

<sup>&</sup>lt;sup>44</sup> [selection: [assignment: positive integer number], an administrator configurable positive integer within [assignment: range of acceptable values]

<sup>&</sup>lt;sup>45</sup> [assignment: list of authentication events]



| FIA_AFL.1.2/Pre- | When the defined number of consecutive unsuccessful                          |
|------------------|--|
| pers             | authentication attempts has been met <sup>46</sup> , the TSF shall block the |
|                  | Pre-personalization key <sup>47</sup> .                                      |
|                  |  |

## FIA\_AFL.1/Pers Authentication failure handling in Step 7 "Personalization"

Hierarchical to: No other components.

Dependencies: FIA\_UAU.1 Timing of authentication

| FIA_AFL.1.1/Pers | The TSF shall detect when an administrator configurable positive integer within the range between 1 and 15 <sup>48</sup> unsuccessful |
|------------------|---|
|                  | authentication attempts occur related to consecutive failed   |
|                  | authentication attempts with respect to the Personalization key <sup>49</sup> .   |
|                  | Rey .   |
| FIA_AFL.1.2/Pers | When the defined number of consecutive unsuccessful authentication  |
|                  | attempts has been <u>met</u> <sup>50</sup> , the TSF shall <u>block the Personalization</u> <u>key</u> <sup>51</sup> .                |

## FIA\_AFL.1/BAC Authentication failure handling in Step 8 "Operational Use"

Hierarchical to: No other components.

Dependencies: FIA UAU.1 Timing of authentication

Version: 1.0 Date: 2017-09-21 Reference: TCAE160019 page 70 of 116

<sup>&</sup>lt;sup>46</sup> [assignment: *met or surpassed*]

<sup>&</sup>lt;sup>47</sup> [assignment: *list of actions*]

<sup>&</sup>lt;sup>48</sup> [selection: [assignment: positive integer number], an administrator configurable positive integer within [assignment: range of acceptable values]]

<sup>&</sup>lt;sup>49</sup> [assignment: list of authentication events]

<sup>&</sup>lt;sup>50</sup> [assignment: *met or surpassed*]

<sup>&</sup>lt;sup>51</sup> [assignment: *list of actions*]



| FIA_AFL.1.1/BAC | The TSF shall detect when an administrator configurable positive integer within the range between 1 and 255 <sup>52</sup> unsuccessful authentication attempts occur related to consecutive failed authentication attempts with respect to the BAC key <sup>53</sup> . |
|-----------------|--|
| FIA_AFL.1.2/BAC | When the defined number of consecutive unsuccessful authentication attempts has been <u>met</u> <sup>54</sup> , the TSF shall <u>issue the result of the authentication with a few seconds delay</u> <sup>55</sup> .   |

**Application Note 43** The count of consecutive unsuccessful authentications is stored in non-volatile memory and is preserved across power-up and power-down cycles. After a successful authentication the count is reset to zero.

#### 6.1.4 Class FDP User Data Protection

#### 6.1.4.1 FDP ACC.1 Subset access control

The TOE shall meet the requirement "Subset access control (FDP\_ACC.1)" as specified below (Common Criteria part 2).

#### FDP\_ACC.1 Subset access control

Hierarchical to: No other components.

Dependencies: FDP\_ACF.1 Security attribute based access control

| FDP_ACC.1.1 | The TSF shall enforce the Basic Access Control SFP <sup>56</sup> on |
|-------------|---|
|             | terminals gaining write, read and modification access to data       |
|             | in the EF.COM, EF.SOD, EF.DG1 to EF.DG16 of the logical e-          |
|             | Document <sup>57</sup> .  |
|             |   |

**Application Note 44** *EF.DG15* is out of the scope of this SFR as Active Authentication is not included in the TOE.

Version: 1.0 Date: 2017-09-21 Reference: TCAE160019 page 71 of 116

<sup>&</sup>lt;sup>52</sup> [selection: [assignment: positive integer number], an administrator configurable positive integer within [assignment: range of acceptable values]

<sup>&</sup>lt;sup>53</sup> [assignment: list of authentication events]

<sup>&</sup>lt;sup>54</sup> [assignment: *met or surpassed*]

<sup>&</sup>lt;sup>55</sup> [assignment: *list of actions*]

<sup>&</sup>lt;sup>56</sup> [assignment: access control SFP]

<sup>&</sup>lt;sup>57</sup> [assignment: list of subjects, objects, and operations among subjects and objects covered by the SFP]



### 6.1.4.2 FDP\_ACF.1 Basic Security attribute based access control

The TOE shall meet the requirement "Security attribute based access control (FDP\_ACF.1)" as specified below (CC part 2).

## FDP\_ACF.1 Basic Security attribute based access control

Hierarchical to: No other components.

Dependencies: FDP ACC.1 Subset access control

FMT\_MSA.3 Static attribute initialization

| FDP_ACF.1.1 | The TSF shall enforce the <u>Basic Access Control SFP</u> 58 to |
|-------------|---|
|             | objects based on the following:                                 |
|             | 1. Subjects:  |
|             | a. Personalization Agent,                                       |
|             | b. Basic Inspection System,                                     |
|             |   |
|             | c. <u>Terminal.</u>   |
|             |   |
|             | 2. Objects:   |
|             | a. data EF.DG1 to EF.DG16 of the logical e-Document,            |
|             | b. data in EF.COM,  |
|             |   |
|             | c. <u>data in EF.SOD.</u>                                       |
|             |   |
|             | 3. Security attributes:   |
|             | a. authentication status of terminals <sup>59</sup> .           |
|             | a. <u>aar.ontoation otatao of tominiato</u> .                   |
|             | -   |

<sup>58</sup> [assignment: access control SFP]

Version: 1.0 Date: 2017-09-21 Reference: TCAE160019 page 72 of 116

<sup>&</sup>lt;sup>59</sup> [assignment: list of subjects and objects controlled under the indicated SFP, and, for each, the SFP-relevant security attributes, or named groups of SFP-relevant security attributes]



| FDP_ACF.1.2 | The TSF shall enforce the following rules to determine if an operation among controlled subjects and controlled objects is allowed:  1. the successfully authenticated Personalization Agent is |
|-------------|---|
|             | allowed to write and to read the data of the EF.COM,  EF.SOD, EF.DG1 to EF.DG16 of the logical e-Document,  |
|             | the successfully authenticated Basic Inspection System is allowed to read the data in EF.COM, EF.SOD, EF.DG1, EF.DG2 and EF.DG5 to EF.DG16 of the logical e-Document 60.                        |
| FDP_ACF.1.3 | The TSF shall explicitly authorize access of subjects to objects based on the following additional rules: none <sup>61</sup> .  |
| FDP_ACF.1.4 | The TSF shall explicitly deny access of subjects to objects based on the rule:  |
|             | Any Terminal is not allowed to modify any of the EF.DG1     to EF.DG16 of the logical e-Document  |
|             | Any Terminal is not allowed to read any of the EF.DG1 to<br>EF.DG16 of the logical e-Document   |
|             | 3. The Basic Inspection System is not allowed to read the data in EF.DG3 and EF.DG4 <sup>62</sup>   |

**Application Note 45** The inspection system needs special authentication and authorization for read access to DG3 and DG4 not defined in this security target (cf. [R1] for details).

**Application Note 46** The read access to user data in the personalization phase is protected by a Restricted Application Secret Code.

Version: 1.0 Date: 2017-09-21 Reference: TCAE160019 page 73 of 116

<sup>&</sup>lt;sup>60</sup> [assignment: rules governing access among controlled subjects and controlled objects using controlled operations or controlled objects]

<sup>&</sup>lt;sup>61</sup> [assignment: rules, based on security attributes, that explicitly authorise access of subjects to objects]

<sup>&</sup>lt;sup>62</sup> [assignment: rules, based on security attributes, that explicitly deny access of subjects to objects]



**Application Note 47** Access to EF.DG.15 is not listed in FDP\_ACF.1 because this ST does not address Active Authentication.

#### **Inter-TSF-Transfer**

**Application Note 48** FDP\_UCT.1 and FDP\_UIT.1 require the protection of the User Data transmitted from the TOE to the terminal by secure messaging with encryption and message authentication codes after successful authentication of the terminal. The authentication mechanisms as part of Basic Access Control Mechanism include the key agreement for the encryption and the message authentication key to be used for secure messaging.

#### 6.1.4.3 FDP\_UCT.1 Basic data exchange confidentiality

The TOE shall meet the requirement "Basic data exchange confidentiality (FDP\_UCT.1)" as specified below (CC part 2).

#### FDP\_UCT.1 Basic data exchange confidentiality - e-Document

Hierarchical to: No other components.

Dependencies: [FTP ITC.1 Inter-TSF trusted channel, or

FTP\_TRP.1 Trusted path]

[FDP\_ACC.1 Subset access control, or FDP\_IFC.1 Subset information flow control]

| FDP_UCT.1.1 | The TSF shall enforce the Basic Access Control SFP <sup>63</sup> to be |
|-------------|--|
|             | able to transmit and receive 64 user data in a manner protected        |
|             | from unauthorized disclosure.  |

#### 6.1.4.4 FDP UIT.1 Data exchange integrity

The TOE shall meet the requirement "Basic data exchange integrity (FDP\_UIT.1)" as specified below (CC part 2).

#### FDP\_UIT.1 Data exchange integrity - e-Document

Hierarchical to: No other components.

Version: 1.0 Date: 2017-09-21 Reference: TCAE160019 page 74 of 116

<sup>63 [</sup>assignment: access control SFP(s) and/or information flow control SFP(s)]

<sup>64 [</sup>selection: *transmit, receive*]



Dependencies: [FDP ACC.1 Subset access control, or

FDP\_IFC.1 Subset information flow control] [FTP\_ITC.1 Inter-TSF trusted channel, or

FTP\_TRP.1 Trusted path]

| FDP_UIT.1.1 | The TSF shall enforce the <u>Basic Access Control SFP</u> 65 to be able to |  |
|-------------|--|--|
|             | transmit and receive 66 user data in a manner protected from               |  |
|             | modification, deletion, insertion and replay <sup>67</sup> errors.         |  |
| FDP_UIT.1.2 | The TSF shall be able to determine on receipt of user data, whether        |  |
|             | modification, deletion, insertion and replay <sup>68</sup> has occurred.   |  |
|             |  |  |

#### **6.1.5 Class FMT Security Management**

**Application Note 49** The SFR FMT\_SMF.1 and FMT\_SMR.1 provide basic requirements to the management of the TSF data.

#### 6.1.5.1 FMT SMF.1 Specification of Management Functions

The TOE shall meet the requirement "Specification of Management Functions (FMT\_SMF.1)" as specified below (Common Criteria part 2).

#### **FMT\_SMF.1 Specification of Management Functions**

Hierarchical to: No other components.

Dependencies: No Dependencies

Version: 1.0 Date: 2017-09-21 Reference: TCAE160019 page 75 of 116

<sup>65 [</sup>assignment: access control SFP(s) and/or information flow control SFP(s)]

<sup>66 [</sup>selection: transmit, receive]

<sup>67 [</sup>selection: modification, deletion, insertion, replay]

<sup>68 [</sup>selection: modification, deletion, insertion, replay]



| FMT_SMF.1.1 | The TSF shall be capable of performing the following security management functions:   |
|-------------|---|
|             | <ol> <li>Initialization,</li> <li>Pre-Personalization,</li> <li>Personalization,</li> <li>Refinement:</li> <li>Configuration.<sup>69</sup></li> </ol> |

**Application Note 50** The ability to initialize, personalize and configure the TOE is restricted to a successfully authenticated Initialization Agent or Pre-personalization Agent or Personalization Agent by means of symmetric keys. Initialization keys are only active on uninitialized products. Pre-personalization Keys are only active in products already initialized but not pre-personalized yet. Personalization keys are only active in pre-personalized but not personalized products. The e-Document locks out after a programmable number of consecutive unsuccessful authentication attempts. After the completion of the initialization, the Initialization key is no longer usable. The Pre-personalization Keys are disabled once pre-personalization is complete.

#### 6.1.5.2 FMT SMR.1 Security roles

The TOE shall meet the requirement "Security roles (FMT\_SMR.1)" as specified below (CC part 2).

#### **FMT\_SMR.1 Security roles**

Hierarchical to: No other components.

Dependencies: FIA UID.1 Timing of identification.

| FMT_SMR.1.1 | <ol> <li>The TSF shall maintain the roles:</li> <li>Manufacturer,</li> <li>Personalization Agent,</li> <li>Basic Inspection System <sup>70</sup>.</li> </ol> |
|-------------|--|
| FMT_SMR.1.2 | The TSF shall be able to associate users with roles.   |

Version: 1.0 Date: 2017-09-21 Reference: TCAE160019 page 76 of 116

<sup>&</sup>lt;sup>69</sup> [assignment: list of security management functions to be provided by the TSF]

<sup>&</sup>lt;sup>70</sup> [assignment: the authorised identified roles]

**Application Note 51** The role Manufacturer collectively refers to the IC Manufacturer, the Initialization Agent and the Pre-personalization Agent.

The SFR FMT\_LIM.1 and FMT\_LIM.2 address the management of the TSF and TSF data to prevent misuse of test features of the TOE over the life cycle phases.

#### 6.1.5.3 FMT LIM.1 Limited capabilities

The TOE shall meet the requirement "Limited capabilities (FMT\_LIM.1)" as specified below (CC part 2 extended).

#### **FMT LIM.1 Limited capabilities**

Hierarchical to: No other components.

Dependencies: FMT\_LIM.2 Limited availability.

| FMT_LIM.1.1 | The TSF shall be designed in a manner that limits their capabilities |  |
|-------------|--|--|
|             | so that in conjunction with "Limited availability (FMT_LIM.2)" the   |  |
|             | following policy is enforced:  |  |
|             | Deploying Test Features after TOE Delivery does not allow:           |  |
|             | User Data to be disclosed or manipulated,                            |  |
|             | 2. TSF data to be disclosed or manipulated,                          |  |
|             | 3. software to be reconstructed and                                  |  |

4. substantial information about construction of TSF to be gathered which may enable other attacks.

#### 6.1.5.4 FMT\_LIM.2 Limited availability

The TOE shall meet the requirement "Limited availability (FMT\_LIM.2)" as specified below (CC part 2 extended).

#### FMT\_LIM.2 Limited availability

Hierarchical to: No other components.

Dependencies: FMT LIM.1 Limited capabilities.

Version: 1.0 Date: 2017-09-21 Reference: TCAE160019 page 77 of 116



| FMT_LIM.2.1 | The TSF shall be designed in a manner that limits their availability |
|-------------|--|
|             | so that in conjunction with "Limited capabilities (FMT_LIM.1)" the   |
|             | following policy is enforced:  |
|             | Deploying Test Features after TOE Delivery does not allow:           |
|             | User Data to be disclosed or manipulated,                            |
|             | 2. TSF data to be disclosed or manipulated,                          |
|             | 3. software to be reconstructed and                                  |
|             | 4. substantial information about construction of TSF to be gathered  |
|             | which may enable other attacks.                                      |

**Application Note 52** The formulation of "Deploying Test Features ..." in FMT\_LIM.2.1 might be a little bit misleading since the addressed features are no longer available (e.g. by disabling or removing the respective functionality). Nevertheless the combination of FMT\_LIM.1 and FMT\_LIM.2 is introduced to provide an optional approach to enforce the same policy.

Note that the term "software" in item 3 of FMT\_LIM.1.1 and FMT\_LIM.2.1 refers to both IC Dedicated and IC Embedded Software.

#### 6.1.5.5 FMT\_MTD.1 Management of TSF data

The TOE shall meet the requirement "Management of TSF data (FMT\_MTD.1)" as specified below (CC part 2). The iterations address different management functions and different TSF data.

# FMT\_MTD.1/INI\_ENA Management of TSF data – Writing of Initialization Data and Prepersonalization Data

Hierarchical to: No other components.

Dependencies: FMT SMF.1 Specification of management functions

FMT\_SMR.1 Security roles

| FMT_MTD.1.1/ | The TSF shall restrict the ability to write 11 the Initialization Data and |
|--------------|--|
| INI_ENA      | Pre-personalization Data <sup>72</sup> to the Manufacturer <sup>73</sup> . |
|              |  |

Version: 1.0 Date: 2017-09-21 Reference: TCAE160019 page 78 of 116

<sup>&</sup>lt;sup>71</sup> [selection: change\_default, query, modify, delete, clear, [assignment: other operations]]

<sup>&</sup>lt;sup>72</sup> [assignment: *list of TSF data*]

<sup>&</sup>lt;sup>73</sup> [assignment: the authorised identified roles]



**Application Note 53** the initialization Data may be classified into IC initialization data and TOE initialization data. The IC initialization data includes but is not limited to the authentication reference data for the Initialization Agent, which is the symmetric cryptographic Initialization key. The TOE initialization data includes, but is not limited, to the authentication reference data for the Pre-personalization Agent, which is the symmetric cryptographic Pre-personalization key.

**Application Note 54** the pre-personalization Data includes but is not limited to the authentication reference data for the Personalization Agent, which is the symmetric cryptographic Personalization Agent Authentication Key.

**Application Note 55** IC Initialization Data are written by the IC Manufacturer in Step 3, TOE Initialization Data are written by the Initialization Agent in Step 5 and Prepersonalization Data are written by the Pre-personalization Agent in Step 6, according to the life cycle description given in section 1.5.

# FMT\_MTD.1/INI\_DIS Management of TSF data — Disabling of Read Access to Initialization Data and Pre-personalization Data

Hierarchical to: No other components.

Dependencies: FMT SMF.1 Specification of management functions

FMT SMR.1 Security roles

| FMT_MTD.1.1/ | The TSF shall restrict the ability to disable read access for users to 74 |
|--------------|---|
| INI_DIS      | the <u>Initialization Data</u> <sup>75</sup> to                           |
|              | Refinement:   |
|              | the Pre-personalization Agent <sup>76</sup> .                             |
|              |   |

#### FMT MTD.1/KEY WRITE Management of TSF data – Key Write

Hierarchical to: No other components.

Dependencies: FMT\_SMF.1 Specification of management functions

Version: 1.0 Date: 2017-09-21 Reference: TCAE160019 page 79 of 116

<sup>&</sup>lt;sup>74</sup> [selection: change\_default, query, modify, dolete, clear, [assignment: other operations]]

<sup>&</sup>lt;sup>75</sup> [assignment: *list of TSF data*]

<sup>&</sup>lt;sup>76</sup> [assignment: the authorised identified roles]



#### FMT SMR.1 Security roles

| FMT_MTD.1.1/ | The TSF shall restrict the ability to write 77 the Document Basic      |
|--------------|--|
| KEY_WRITE    | Access Keys <sup>78</sup> to the Personalization Agent <sup>79</sup> . |
|              |  |

# FMT\_MTD.1/KEY\_READ/BAC Management of TSF data – BAC Keys and Personalization keys Read

Hierarchical to: No other components.

Dependencies: FMT\_SMF.1 Specification of management functions

FMT SMR.1 Security roles

| FMT_MTD.1.1/ | The TSF shall restrict the ability to read the Document Basic                  |
|--------------|--|
| KEY_READ/BAC | Access Keys and the Personalization keys <sup>81</sup> to none <sup>82</sup> . |
|              |  |

#### FMT\_MTD.1/KEY\_READ/Init Management of TSF data – Initialization Key Read

Hierarchical to: No other components.

Dependencies: FMT\_SMF.1 Specification of management functions

FMT SMR.1 Security roles

| FMT_MTD.1.1/  | The TSF shall restrict the ability to read <sup>83</sup> the Initialization |
|---------------|---|
| KEY_READ/Init | Key 84 to none 85.  |
|               |   |

# FMT\_MTD.1/KEY\_READ/Pre-pers Management of TSF data – Pre-personalization Keys Read

Version: 1.0 Date: 2017-09-21 Reference: TCAE160019 page 80 of 116

<sup>&</sup>lt;sup>77</sup> [selection: change\_default, query, modify, delete, clear, [assignment: other operations]]

<sup>&</sup>lt;sup>78</sup> [assignment: *list of TSF data*]

<sup>&</sup>lt;sup>79</sup> [assignment: the authorised identified roles]

<sup>80 [</sup>selection: change\_default, query, modify, delete, clear, [assignment: other operations]]

<sup>81 [</sup>assignment: *list of TSF data*]

<sup>82 [</sup>assignment: the authorised identified roles]

<sup>83 [</sup>selection: change\_default, query, modify, delete, clear, [assignment: other operations]]

<sup>84 [</sup>assignment: list of TSF data]

<sup>85 [</sup>assignment: the authorised identified roles]



Hierarchical to: No other components.

Dependencies: FMT\_SMF.1 Specification of management functions

FMT SMR.1 Security roles

FMT MTD.1.1/ The TSF shall restrict the ability to read<sup>86</sup> personalization Keys 87 to none88. KEY\_READ/Pre-pers

**Application Note 56** The Personalization Agent generates, stores and ensures the correctness of the Document Basic Access Keys.

#### 6.1.6 Class FPT Protection of the Security Functions

The TOE shall prevent inherent and forced illicit information leakage for User Data and TSF Data. The security functional requirement FPT EMSEC.1 addresses the inherent leakage. With respect to the forced leakage they have to be considered in combination with the security functional requirements "Failure with preservation of secure state (FPT FLS.1)" and "TSF testing (FPT\_TST.1)" on the one hand and "Resistance to physical attack (FPT PHP.3)" on the other. The SFRs "Limited capabilities (FMT LIM.1)", "Limited availability (FMT LIM.2)" and "Resistance to physical attack (FPT PHP.3)" together with the SAR "Security architecture description" (ADV ARC.1) prevent bypassing, deactivation and manipulation of the security features or misuse of TOE functions.

#### 6.1.6.1 FPT EMSEC.1 TOE emanation

The TOE shall meet the requirement "TOE emanation (FPT EMSEC.1)" as specified below (CC part 2 extended):

#### **FPT EMSEC.1 TOE Emanation**

Hierarchical to: No other components.

Dependencies: No dependencies.

86 [selection: change\_default, query, modify, delete, clear, [assignment: other operations]]

Version: 1.0 Date: 2017-09-21 Reference: TCAE160019 page 81 of 116

<sup>87 [</sup>assignment: list of TSF data]

<sup>88 [</sup>assignment: the authorised identified roles]



| FPT_EMSEC.1.1 | The TOE shall not emit <u>electromagnetic and current emissions</u> <sup>89</sup> in excess of <u>intelligible threshold</u> <sup>90</sup> enabling access to <u>Personalization key</u> <sup>91</sup> and <u>Initialization key</u> , <u>Pre-personalization</u> <u>Key</u> <sup>92</sup>             |
|---------------|--|
| FPT_EMSEC.1.2 | The TSF shall ensure <u>any unauthorized users</u> <sup>93</sup> are unable to use the following interface <u>smart card circuits contacts</u> <sup>94</sup> to gain access to <u>Personalization keys</u> <sup>95</sup> and <u>Initialization key</u> , <u>Pre-personalization keys</u> <sup>96</sup> |

Application Note 57 The TOE shall prevent attacks against the listed secret data where the attack is based on external observable physical phenomena of the TOE. Such attacks may be observable at the interfaces of the TOE or may origin from internal operation of the TOE or may origin by an attacker that varies the physical environment under which the TOE operates. The set of measurable physical phenomena is influenced by the technology employed to implement the smart card. The e-Document's chip may provide either a smart card contactless interface or contacts according to ISO/IEC 7816-2 or both (both may be used by an attacker, even if not used even if not used by the terminal). Examples of measurable phenomena include, but are not limited to variations in the power consumption, the timing of signals and the electromagnetic radiation due to internal operations or data transmissions.

#### 6.1.6.2 FPT\_FLS Failure with preservation of secure state

The following security functional requirements address the protection against forced illicit information leakage including physical manipulation.

The TOE shall meet the requirement "Failure with preservation of secure state (FPT\_FLS.1)" as specified below (Common Criteria part 2).

#### FPT\_FLS.1 Failure with preservation of secure state

Version: 1.0 Date: 2017-09-21 Reference: TCAE160019 page 82 of 116

<sup>89 [</sup>assignment: type of emissions]

<sup>90 [</sup>assignment: specified limits]

<sup>91 [</sup>assignment: list of types of TSF data]

<sup>92 [</sup>assignment: list of types of user data]

<sup>93 [</sup>assignment: type of users]

<sup>&</sup>lt;sup>94</sup> [assignment: *type of connection*]

<sup>95 [</sup>assignment: list of types of TSF data]

<sup>96 [</sup>assignment: list of types of user data]



Hierarchical to: No other components.

Dependencies: No dependencies

| FPT_FLS.1.1 | The TSF shall preserve a secure state when the following types of failures |
|-------------|--|
|             | occur:   |
|             | 1. exposure to operating conditions where therefore a malfunction could    |
|             | occur,   |
|             | 2. failure detected by TSF according to FPT_TST.197                        |

#### 6.1.6.3 FPT\_TST.1 TSF testing

The TOE shall meet the requirement "TSF testing (FPT\_TST.1)" as specified below (Common Criteria part 2).

#### FPT\_TST.1 TSF testing

Hierarchical to: No other components.

Dependencies: No dependencies.

| FPT_TST.1.1 | The TSF shall run a suite of self tests during initial start-up98, and at |
|-------------|---|
|             | the conditions: before any use of TSF data99 to demonstrate the correct   |
|             | operation of the <u>TSF</u> <sup>100</sup> .                              |
| FPT_TST.1.2 | The TSF shall provide authorized users with the capability to verify the  |
|             | integrity of <u>TSF data<sup>101</sup></u> .                              |
| FPT_TST.1.3 | The TSF shall provide authorized users with the capability to verify the  |
|             | integrity of stored TSF executable code.                                  |

**Application Note 58** A dedicated software in the protected ROM of the IC M7892 G12 provides full test capabilities (operating system for test, "OST"), not accessible by the Security IC Embedded Software after delivery.

**Application Note 59** At start-up the OS checks whether a reset has been triggered by a sensor. If this is the case, a reset counter is incremented. If the count exceeds 32, then the

Version: 1.0 Date: 2017-09-21 Reference: TCAE160019 page 83 of 116

<sup>&</sup>lt;sup>97</sup> [assignment: *list of types of failures in the TSF*]

<sup>&</sup>lt;sup>98</sup> [selection: during initial start-up, periodically during normal operation, at the request of the authorised user, at the conditions [assignment: conditions under which self test should occur]]

<sup>&</sup>lt;sup>99</sup> [assignment: conditions under which self test should occur]]

<sup>100 [</sup>selection: [assignment: parts of TSF], the TSF]

<sup>&</sup>lt;sup>101</sup> [selection: [assignment: parts of TSF], TSF data]



chip is irreversibly blocked. Before any read of the TSF data, the EEPROM memory is checked for possible fault injection events. If this is the case, the reset counter is incremented and the chip goes into an endless loop. During normal operation, tests of the random number generation and integrity checks are also executed.

**Application Note 60** FPT\_TST.1.3 protects the integrity of the code by physical means, using the mechanisms of the underlying IC. After delivery, the TOE does not use logical means to check the integrity of the code, as it relies on the IC security features to provide verification of the code integrity.

#### 6.1.6.4 FPT PHP.3 Resistance to physical attack

The TOE shall meet the requirement "Resistance to physical attack (FPT\_PHP.3)" as specified below (CC part 2).

#### FPT\_PHP.3 Resistance to physical attack

Hierarchical to: No other components.

Dependencies: No dependencies.

| FPT_PHP.3.1 | The TSF shall resist physical manipulation and physical probing 102 to the   |  |  |  |  |  |  |  |  |
|-------------|--|--|--|--|--|--|--|--|--|
|             | TSF <sup>103</sup> by responding automatically such that the SFRs are always |  |  |  |  |  |  |  |  |
|             | enforced.  |  |  |  |  |  |  |  |  |

**Application Note 61** The TOE will use appropriate countermeasures implemented by the IC manufacturer to continuously counter physical manipulation and physical probing. Due to the nature of these attacks (especially manipulation) the TOE can by no means detect attacks on all of its elements. Therefore, permanent protection against these attacks is required ensuring that the TSP could not be violated at any time. Hence, "automatic response" means here:

- · assuming that there might be an attack at any time and
- countermeasures are provided at any time.

### **6.2** Security Assurance Requirements for the TOE

The components for the evaluation of the TOE and its development and operating environment are those taken from the Evaluation Assurance Level 4 (EAL4) and augmented by taking the component ALC\_DVS.2.

Version: 1.0 Date: 2017-09-21 Reference: TCAE160019 page 84 of 116

<sup>&</sup>lt;sup>102</sup> [assignment: physical tampering scenarios]

<sup>&</sup>lt;sup>103</sup> [assignment: *list of TSF devices/elements*]



Table 6-2 summarizes the assurance components that define the security assurance requirements for the TOE.

Table 6-2 Assurance requirements at EAL4+

| Assurance Class | Assurance Components                        |
|-----------------|---|
| ADV             | ADV_ARC.1, ADV_FSP.4, ADV_IMP.1, ADV_TDS.3  |
| AGD             | AGD_OPE.1, AGD_PRE.1                        |
| ALC             | ALC_CMC.4, ALC_CMS.4, ALC_DEL.1, ALC_DVS.2, |
| ALC             | ALC_LCD.1, ALC_TAT.1                        |
| ASE             | ASE_CCL.1, ASE_ECD.1, ASE_INT.1, ASE_OBJ.2, |
| AGL             | ASE_REQ.2, ASE_SPD.1, ASE_TSS.1             |
| ATE             | ATE_COV.2, ATE_DPT.1, ATE_FUN.1, ATE_IND.2  |
| AVA             | AVA_VAN.3                                   |

## 6.3 Security Requirements Rationale

#### **6.3.1 Security functional requirements rationale**

Table 6-3 provides an overview for security functional requirements coverage of security objectives.

Table 6-3 Coverage of Security Objectives for the TOE by SFR

|                | OT.AC_Init | OT.AC_Pre-pers | OT.AC_Pers | OT.Data_Int | OT.Data_Conf | OT.Identification | OT.Prot_Inf_Leak | OT.Prot_Phys-Tamper | OT.Prot_Malfunction | OT.Prot_Abuse-Func |
|----------------|------------|----------------|------------|-------------|--------------|-------------------|------------------|---------------------|---------------------|--------------------|
| FAU_SAS.1      |            |                |            |             |              | Χ                 |                  |                     |                     |                    |
| FCS_CKM.1/BAC  |            |                |            | Х           | Х            |                   |                  |                     |                     |                    |
| FCS_CKM.1/CPS  |            | Х              | Х          | Х           |              |                   |                  |                     |                     |                    |
| FCS_CKM.1/GIM  | Х          |                |            | Х           |              |                   |                  |                     |                     |                    |
| FCS_CKM.4      | Х          | Х              | Х          |             | Х            |                   |                  |                     |                     |                    |
| FCS_COP.1/SHA  |            | Х              | Х          | Х           | Х            |                   |                  |                     |                     |                    |
| FCS_COP.1/ENC  | Х          | Х              | Х          | Х           | Х            |                   |                  |                     |                     |                    |
| FCS_COP.1/AUTH |            | Х              | Х          | Х           |              |                   |                  |                     |                     |                    |
| FCS_COP.1/MAC  | Х          | Х              | Х          | Χ           | Х            |                   |                  |                     |                     |                    |
| FCS_RND.1      |            | Х              | Х          | Х           | Х            |                   |                  |                     |                     |                    |
| FIA_UID.1      |            |                |            |             | Χ            | Х                 |                  |                     |                     |                    |

Version: 1.0 Date: 2017-09-21 Reference: TCAE160019 page 85 of 116



|                             | OT.AC_Init | OT.AC_Pre-pers | OT.AC_Pers | OT.Data_Int | OT.Data_Conf | OT.Identification | OT.Prot_Inf_Leak | OT.Prot_Phys-Tamper | OT.Prot_Malfunction | OT.Prot_Abuse-Func |
|-----------------------------|------------|----------------|------------|-------------|--------------|-------------------|------------------|---------------------|---------------------|--------------------|
| FIA_AFL.1/Init              |            |                |            |             |              | Х                 |                  |                     |                     |                    |
| FIA_AFL.1/Pre-pers          |            |                |            |             |              | Х                 |                  |                     |                     |                    |
| FIA_AFL.1/Pers              |            |                |            |             |              | Х                 |                  |                     |                     |                    |
| FIA_AFL.1/BAC               |            |                |            |             | Х            | Х                 |                  |                     |                     |                    |
| FIA_UAU.1                   |            |                |            |             | Х            | Х                 |                  |                     |                     |                    |
| FIA_UAU.4                   | Χ          | Χ              | Χ          | Χ           | Χ            |                   |                  |                     |                     |                    |
| FIA_UAU.5                   | Х          | Х              | Х          | Χ           | Х            |                   |                  |                     |                     |                    |
| FIA_UAU.6                   |            |                | Χ          | Χ           | Χ            |                   |                  |                     |                     |                    |
| FDP_ACC.1                   | Х          | Χ              | Х          | Χ           | Х            |                   |                  |                     |                     |                    |
| FDP_ACF.1                   | Х          | Χ              | Χ          | Χ           | Χ            |                   |                  |                     |                     |                    |
| FDP_UCT.1                   |            |                |            | Χ           | Х            |                   |                  |                     |                     |                    |
| FDP_UIT.1                   |            |                |            | Χ           | Х            |                   |                  |                     |                     |                    |
| FMT_SMF.1                   | Х          | Χ              | Χ          | Х           | Χ            |                   |                  |                     |                     |                    |
| FMT_SMR.1                   | Х          | Χ              | Χ          | Χ           | Χ            |                   |                  |                     |                     |                    |
| FMT_LIM.1                   |            |                |            |             |              |                   |                  |                     |                     | Х                  |
| FMT_LIM.2                   |            |                |            |             |              |                   |                  |                     |                     | Х                  |
| FMT_MTD.1/INI_ENA           |            |                |            |             |              | Х                 |                  |                     |                     |                    |
| FMT_MTD.1/INI_DIS           |            |                |            |             |              | Χ                 |                  |                     |                     |                    |
| FMT_MTD.1/KEY_WRITE         |            |                | Х          | Х           | Х            |                   |                  |                     |                     |                    |
| FMT_MTD.1/KEY_READ/BAC      |            |                | Х          | Х           | Х            |                   |                  |                     |                     |                    |
| FMT_MTD.1/KEY_READ/Init     | Х          |                |            |             |              |                   |                  |                     |                     |                    |
| FMT_MTD.1/KEY_READ/Pre-pers |            | Х              |            |             |              |                   |                  |                     |                     |                    |
| FPT_EMSEC.1                 | Х          | Х              | Х          |             |              |                   | Х                |                     |                     |                    |
| FPT_TST.1                   |            |                |            |             |              |                   | Х                |                     | Х                   |                    |
| FPT_FLS.1                   | Х          | Х              | Х          |             |              |                   | Х                |                     | Χ                   |                    |
| FPT_PHP.3                   | Х          | Х              | Х          |             |              |                   | Х                | Х                   |                     |                    |

The security objective OT.AC\_Init "Access Control for Initialization of logical e-Document" addresses the access control of the writing the logical e-Document in Step 5 "Initialization". The write access to the logical e-Document data are defined by the SFR FDP\_ACC.1 and FDP\_ACF.1 as follows: only the successfully authenticated Initialization Agent is allowed to write the OS configuration data of the logical e-Document only once.

The authentication of the terminal as Initialization Agent shall be performed by TSF according to SRF FIA\_UAU.4 and FIA\_UAU.5. The Initialization Agent is authenticated by means of AES-256 cryptography (FCS\_COP.1/AUTH) with the Initialization key (FCS\_CKM.1/GIM).

The SFR FMT\_SMR.1 lists the roles (including Initialization Agent) and the SFR FMT\_SMF.1 lists the TSF management functions (including Initialization). The SFR FMT\_MTD.1/KEY\_READ/Init prevents read access to the secret key of the Initialization

Version: 1.0 Date: 2017-09-21 Reference: TCAE160019 page 86 of 116



Agent and ensure together with the SFR FCS\_CKM.4, FPT\_EMSEC.1, FPT\_FLS.1 and FPT\_PHP.3 the confidentially of these keys.

The security objective OT.AC\_Pre-pers "Access Control for Pre-personalization of logical e-Document" addresses the access control of the writing the logical e-Document in Step 6 "Pre-personalization". The write access to the logical e-Document data are defined by the SFR FDP\_ACC.1 and FDP\_ACF.1 as follows: only the successfully authenticated Pre-personalization Agent is allowed to write the data groups EF.DG14 and EF.DG15 of the logical e-Document only once.

The authentication of the terminal as Pre-personalization Agent shall be performed by TSF according to SRF FIA\_UAU.4 and FIA\_UAU.5. The Pre-personalization Agent is authenticated by using the CPS mechanism based on Triple-DES (FCS\_CKM.1/CPS, FCS\_COP.1/SHA, FCS\_RND.1 (for key generation), and FCS\_COP.1/ENC as well as FCS\_COP.1/MAC) with the Pre-personalization keys by using the CPS mechanism (FCS\_COP.1/AUTH).

The SFR FMT\_SMR.1 lists the roles (including Pre-personalization Agent) and the SFR FMT\_SMF.1 lists the TSF management functions (including Pre-personalization). The SFR FMT\_MTD.1/KEY\_READ/Pre-pers prevents read access to the secret key of the Pre-personalization Agent and ensure together with the SFR FCS\_CKM.4, FPT\_EMSEC.1, FPT\_FLS.1 and FPT\_PHP.3 the confidentially of these keys. The SFR FCS\_CKM.1/CPS allows to protect the transmitted data by means secure messaging during the pre-personalization process.

The security objective OT.AC\_Pers "Access Control for Personalization of logical e-Document" addresses the access control of the writing the logical e-Document in Step 7 "Personalization". The write access to the logical e-Document data are defined by the SFR FDP\_ACC.1 and FDP\_ACF.1 as follows: only the successfully authenticated Personalization Agent is allowed to write the data of the groups EF.DG1 to EF.DG13, EF.DG16 of the logical e-Document only once.

The authentication of the terminal as Personalization Agent shall be performed by TSF according to SRF FIA\_UAU.4 and FIA\_UAU.5. The Personalization Agent can be authenticated by using the CPS mechanism based on Triple-DES (FCS\_CKM.1/CPS, FCS\_COP.1/SHA, FCS\_RND.1 (for key generation), and FCS\_COP.1/ENC as well as FCS\_COP.1/MAC) with the personalization key by using the CPS mechanism (FCS\_COP.1/AUTH).

The SFR FMT\_SMR.1 lists the roles (including Personalization Agent) and the SFR FMT\_SMF.1 lists the TSF management functions (including Personalization) setting the Document Basic Access Keys according to the SFR FMT\_MTD.1/KEY\_WRITE as authentication reference data. The SFR FMT\_MTD.1/KEY\_READ/BAC prevents read access to the secret key of the Personalization keys and ensure together with the SFR FCS\_CKM.4, FPT\_EMSEC.1, FPT\_FLS.1 and FPT\_PHP.3 the confidentially of these keys.

Version: 1.0 Date: 2017-09-21 Reference: TCAE160019 page 87 of 116



The SFR FCS\_CKM.1/CPS allows to protect the transmitted data by means secure messaging during the initialization and personalization processes.

**Application Note 62** The TOE does not allow addition of data in the operational use phase. Therefore, the BAC mechanism is not used by the Personalization Agent.

The security objective OT.Data\_Int "Integrity of personal data" requires the TOE to protect the integrity of the logical e-Document stored on the e-Document's chip against physical manipulation and unauthorized writing. The write access to the logical e-Document data is defined by the SFR

FDP\_ACC.1 and FDP\_ACF.1 in the same way: only the Personalization Agent is allowed to write the data of the groups EF.DG1 to EF.DG16 of the logical e-Document (FDP\_ACF.1.2, rule 1) and terminals are not allowed to modify any of the data groups EF.DG1 to EF.DG16 of the logical e-Document (cf. FDP\_ACF.1.4). The SFR FMT\_SMR.1 lists the roles (including Personalization Agent) and the SFR FMT\_SMF.1 lists the TSF management functions (including Personalization). The authentication of the terminal as Personalization Agent shall be performed by TSF according to SRF FIA\_UAU.4, FIA\_UAU.5 and FIA\_UAU.6 using either FCS\_COP.1/ENC and FCS\_COP.1/MAC or FCS\_COP.1/AUTH.

The security objective OT.Data\_Int "Integrity of personal data" requires the TOE to ensure that the inspection system is able to detect any modification of the transmitted logical e-Document data by means of the BAC mechanism. The SFR FIA\_UAU.6, FDP\_UCT.1 and FDP\_UIT.1 requires the protection of the transmitted data by means of secure messaging implemented by the cryptographic functions according to FCS\_CKM.1, FCS\_COP.1/SHA, FCS\_RND.1 (for key generation), FCS\_CKM.1/GIM (for the generation of the Initialization Key), FCS\_CKM.1/CPS (for the generation of the personalization keys) and FCS\_COP.1/ENC and FCS\_COP.1/MAC for the ENC\_MAC\_Mode. The SFR FMT\_MTD.1/KEY\_WRITE requires the Personalization Agent to establish the Document Basic Access Keys in a way that they cannot be read by anyone in accordance to FMT\_MTD.1/KEY\_READ/BAC.

The security objective OT.Data\_Conf "Confidentiality of personal data" requires the TOE to ensure the confidentiality of the logical e-Document data groups EF.DG1 to EF.DG16. The SFR FIA\_UID.1 and FIA\_UAU.1 allow only those actions before identification respective authentication which do not violate OT.Data\_Conf. In case of failed authentication attempts FIA\_AFL.1 enforces additional waiting time prolonging the necessary amount of time for facilitating a brute force attack. The read access to the logical e-Document data is defined by the FDP\_ACC.1 and FDP\_ACF.1.2: the successful authenticated Personalization Agent is allowed to read the data of the logical e-Document (EF.DG1 to EF.DG16). The successful authenticated Basic Inspection System is allowed to read the data of the logical e-Document (EF.DG1, EF.DG2 and EF.DG5 to EF.DG16). The SFR FMT\_SMR.1 lists the roles (including Personalization Agent and Basic Inspection System) and the SFR FMT\_SMF.1 lists the TSF management functions (including Personalization for the key management for the Document Basic Access Keys).

Version: 1.0 Date: 2017-09-21 Reference: TCAE160019 page 88 of 116



The SFR FIA\_UAU.4 prevents reuse of authentication data to strengthen the authentication of the user. The SFR FIA\_UAU.5 enforces the TOE to accept the authentication attempt as Basic Inspection System only by means of the Basic Access Control Authentication Mechanism with the Document Basic Access Keys. Moreover, the SFR FIA\_UAU.6 requests secure messaging after successful authentication of the terminal with Basic Access Control Authentication Mechanism which includes the protection of the transmitted data in ENC\_MAC\_Mode by means of the cryptographic functions according to FCS\_COP.1/ENC and FCS\_COP.1/MAC (cf. the SFR FDP\_UCT.1 and FDP\_UIT.1). (for key generation), and FCS\_COP.1/ENC and FCS\_COP.1/MAC for the ENC\_MAC\_Mode. The SFR FCS\_CKM.1, FCS\_CKM.4, FCS\_COP.1/SHA and FCS\_RND.1 establish the key management for the secure messaging keys. The SFR FMT\_MTD.1/KEY\_WRITE addresses the key management and FMT\_MTD.1/KEY\_READ/BAC prevents reading of the Document Basic Access Keys.

Note, neither the security objective OT.Data\_Conf nor the SFR FIA\_UAU.5 requires the Personalization Agent to use the Basic Access Control Authentication Mechanism or secure messaging.

The security objective **OT.Identification** "Identification and Authentication of the TOE" address the storage of the IC Identification Data uniquely identifying the e-Document's chip in its non-volatile memory. This will be ensured by TSF according to SFR FAU\_SAS.1. Furthermore, the TOE shall identify itself only to a successful authenticated Basic Inspection System in Phase 4 "Operational Use". The SFR FMT\_MTD.1/INI\_ENA allows only the Manufacturer to write Initialization Data and Pre-personalization Data (including the Personalization key). The SFR FMT\_MTD.1/INI\_DIS allows the Personalization Agent to disable Initialization Data if their usage in the phase 4 "Operational Use" violates the security objective OT.Identification. The SFR FIA\_UID.1 and FIA\_UAU.1 do not allow reading of any data uniquely identifying the e-Document's chip before successful authentication of the Basic Inspection Terminal and will stop communication after unsuccessful authentication attempt (cf. Application Note 37). In case of failed authentication attempts FIA\_AFL.1/Init, FIA\_AFL.1/Pre-pers, FIA\_AFL.1/Pers block the authentication key, whilst FIA\_AFL.1/BAC enforces additional waiting time prolonging the necessary amount of time for facilitating a brute force attack.

The security objective OT.Prot\_Abuse-Func "Protection against Abuse of Functionality" is ensured by the SFR FMT\_LIM.1 and FMT\_LIM.2 which prevent misuse of test functionality of the TOE or other features which may not be used after TOE Delivery.

The security objective **OT.Prot\_Inf\_Leak** "Protection against Information Leakage" requires the TOE to protect confidential TSF data stored and/or processed in the e-Document's chip against disclosure:

Version: 1.0 Date: 2017-09-21 Reference: TCAE160019 page 89 of 116



- by measurement and analysis of the shape and amplitude of signals or the time between events found by measuring signals on the electromagnetic field, power consumption, clock, or I/O lines, which is addressed by the SFR FPT EMSEC.1,
- by forcing a malfunction of the TOE, which is addressed by the SFR FPT\_FLS.1 and FPT\_TST.1, and/or
- by a physical manipulation of the TOE, which is addressed by the SFR FPT PHP.3.

The security objective **OT.Prot\_Phys-Tamper** "Protection against Physical Tampering" is covered by the SFR FPT PHP.3.

The security objective **OT.Prot\_Malfunction** "Protection against Malfunctions" is covered by:

- i. the SFR FPT\_TST.1 which requires self tests to demonstrate the correct operation and tests of authorized users to verify the integrity of TSF data and TSF code,
- ii. the SFR FPT\_FLS.1 which requires a secure state in case of detected failure or operating conditions possibly causing a malfunction.

#### 6.3.2 Dependency Rationale

The dependency analysis for the security functional requirements shows that the basis for mutual support and internal consistency between all defined functional requirements is satisfied. All dependencies between the chosen functional components are analyzed, and non-dissolved dependencies are appropriately explained.

Table 6-4 shows the dependencies between the SFR of the TOE.

Table 6-4 Dependencies between the SFR for the TOE

| SFR           | Dependencies   | Support of the Dependencies   |
|---------------|--|---|
| FAU_SAS.1     | No dependencies  | n.a.  |
| FCS_CKM.1/BAC | [FCS_CKM.2 Cryptographic key distribution or FCS_COP.1 cryptographic operation], FCS_CKM.4 Cryptographic key destruction                                       | Fulfilled by FCS_COP.1/ENC and FCS_COP.1/MAC Fulfilled by FCS_CKM.4,    |
| FCS_CKM.1/CPS | [FCS_CKM.2 Cryptographic key distribution or FCS_COP.1 cryptographic operation], FCS_CKM.4 Cryptographic key destruction                                       | Fulfilled by FCS_COP.1/ENC,<br>FCS_COP.1/MAC<br>Fulfilled by FCS_CKM.4, |
| FCS_CKM.1/GIM | [FCS_CKM.2 Cryptographic key distribution or FCS_COP.1 cryptographic operation], FCS_CKM.4 Cryptographic key destruction                                       | Fulfilled by FCS_COP.1/SHA Fulfilled by FCS_CKM.4,                      |
| FCS_CKM.4     | [FDP_ITC.1 Import of user data without security attributes, FDP_ITC.2 Import of user data with security attributes, or FCS_CKM.1 Cryptographic key generation] | Fulfilled by FCS_CKM.1/BAC,<br>FCS_CKM.1/CPS and<br>FCS_CKM.1/GIM.      |

Version: 1.0 Date: 2017-09-21 Reference: TCAE160019 page 90 of 116





| FCS_COP.1/SHA      | [FDP_ITC.1 Import of user data without security attributes, FDP_ITC.2 Import of user data with security attributes, or FCS_CKM.1Cryptographic key generation],  | Justification 1 for non-satisfied dependencies  |  |  |  |
|--------------------|---|---|--|--|--|
|                    | FCS_CKM.4 Cryptographic key destruction   | Fulfilled by FCS CMK.4  |  |  |  |
| FCS_COP.1/ENC      | [FDP_ITC.1 Import of user data without security attributes, FDP_ITC.2 Import of user data with security attributes, or FCS_CKM.1Cryptographic key generation], FCS_CKM.4 Cryptographic key destruction  | Fulfilled by FCS_CKM.1/BAC, FCS_CKM.1/CPS and FCS_CKM.1/GIM. Fulfilled by FCS_CKM.4                     |  |  |  |
|                    | [FDP_ITC.1 Import of user data without security   | Justification 2 for non-satisfied   |  |  |  |
| FCS_COP.1/AUTH     | attributes, FDP_ITC.2 Import of user data with security attributes, or FCS_CKM.1 Cryptographic key generation], FCS_CKM.4 Cryptographic key destruction   | dependencies  Justification 2 for non-satisfied dependencies  |  |  |  |
| FCS_COP.1/MAC      | [FDP_ITC.1 Import of user data without security attributes, FDP_ITC.2 Import of user data with security attributes, or FCS_CKM.1 Cryptographic key generation], FCS_CKM.4 Cryptographic key destruction | Fulfilled by FCS_CKM.1/BAC and FCS_CKM.1/CPS.  Fulfilled by FCS_CKM.4                                   |  |  |  |
| FCS_RND.1          | No dependencies   | n.a.  |  |  |  |
| FIA UID.1          | No dependencies   | n.a.  |  |  |  |
| FIA UAU.1          | FIA_UID.1 Timing of identification  | Fulfilled by FIA_UID.1  |  |  |  |
| FIA UAU.4          | No dependencies   | n.a.  |  |  |  |
| FIA_UAU.5          | No dependencies   | n.a.  |  |  |  |
| FIA UAU.6          | No dependencies   | n.a.  |  |  |  |
| FIA AFL.1/Init     | FIA_UAU.1 Timing of authentication  | Fulfilled by FIA UAU.1  |  |  |  |
| FIA AFL.1/Pre-pers | FIA_UAU.1 Timing of authentication  | Fulfilled by FIA_UAU.1  |  |  |  |
| FIA AFL.1/Pers     | FIA UAU.1 Timing of authentication  | Fulfilled by FIA_UAU.1  |  |  |  |
| FIA AFL.1/BAC      | FIA UAU.1 Timing of authentication  | Fulfilled by FIA UAU.1  |  |  |  |
| FDP_ACC.1          | FDP_ACF.1 Security attribute based access control   | Fulfilled by FDP_ACF.1  |  |  |  |
| FDP_ACF.1          | FDP_ACC.1 Subset access control, FMT_MSA.3 Static attribute initialization  | Fulfilled by FDP_ACC.1 Justification 3 for non-satisfied dependencies Justification 4 for non-satisfied |  |  |  |
| FDP_UCT.1          | [FTP_ITC.1 Inter-TSF trusted channel, or FTP_TRP.1 Trusted path], [FDP_ACC.1 Subset access control, or FDP_IFC.1 Subset information flow control]   |   |  |  |  |
| FDP_UIT.1          | [FTP_ITC.1 Inter-TSF trusted channel, or FTP_TRP.1 Trusted path], [FDP_ACC.1 Subset access control, or FDP_IFC.1 Subset information flow control]   | Justification 4 for non-satisfied dependencies Fulfilled by FDP_ACC.1                                   |  |  |  |
| FMT_SMF.1          | No dependencies   | n.a.  |  |  |  |
| FMT_SMR.1          | FIA_UID.1 Timing of identification  | Fulfilled by FIA_UID.1  |  |  |  |
| FMT_LIM.1          | FMT_LIM.2   | Fulfilled by FMT_LIM.2  |  |  |  |
| FMT_LIM.2          | FMT_LIM.1   | Fulfilled by FMT_LIM.1  |  |  |  |
| FMT_MTD.1/INI_ENA  | FMT_SMF.1 Specification of management functions,  | Fulfilled by FMT_SMF.1  |  |  |  |
|                    | FMT_SMR.1 Security roles  | Fulfilled by FMT_SMR.1  |  |  |  |

SOMA-c007

Version: 1.0 Date: 2017-09-21 Reference: TCAE160019 page 91 of 116



|  | FMT_SMF.1 Specification of manageme | nt Fulfilled by FMT_SMF.1 |
|--|-------------------------------------|---------------------------|
| FMT_MTD.1/INI_DIS                      | functions,                          |                           |
|  | FMT_SMR.1 Security roles            | Fulfilled by FMT_SMR.1    |
| FMT MTD.1/KEY READ/                    | FMT_SMF.1 Specification of manageme | nt Fulfilled by FMT_SMF.1 |
| —————————————————————————————————————— | functions,                          |                           |
| BAC                                    | FMT_SMR.1 Security roles            | Fulfilled by FMT_SMR.1    |
| FMT MTD.1/KEY READ/I                   | FMT_SMF.1 Specification of manageme | nt Fulfilled by FMT_SMF.1 |
|  | functions,                          |                           |
| nit                                    | FMT_SMR.1 Security roles            | Fulfilled by FMT_SMR.1    |
| FMT_MTD.1/KEY_READ/                    | FMT_SMF.1 Specification of manageme | nt Fulfilled by FMT_SMF.1 |
|  | functions,                          |                           |
| Pre-pers                               | FMT_SMR.1 Security roles            | Fulfilled by FMT_SMR.1    |
|  | FMT_SMF.1 Specification of manageme | nt Fulfilled by FMT_SMF.1 |
| FMT_MTD.1/KEY_WRITE                    | functions,                          |                           |
|  | FMT_SMR.1 Security roles            | Fulfilled by FMT_SMR.1    |
| FPT_EMSEC.1                            | No dependencies                     | n.a.                      |
| FPT_FLS.1                              | No dependencies                     | n.a.                      |
| FPT_PHP.3                              | No dependencies                     | n.a.                      |
| FPT_TST.1                              | No dependencies                     | n.a.                      |

SOMA-c007

Justifications for non-satisfied dependencies between the SFR for TOE:

**Justification 1**: The hash algorithm required by the SFR FCS\_COP.1/SHA does not need any key material. Therefore neither a key generation (FCS\_CKM.1) nor an import (FDP ITC.1/2) is necessary.

**Justification 2**: The SFR FCS\_COP.1/AUTH uses the symmetric Initialization Key, Prepersonalization Key and Personalization Key permanently stored, respectively, during the IC Manufacturing, Initialization and Pre-personalization processes (cf. FMT\_MTD.1/INI\_ENA) by the manufacturer. Thus there is neither the necessity to generate or import a key during the addressed TOE lifecycle by the means of FCS\_CKM.1 or FDP\_ITC. Since the key is permanently stored within the TOE, there is no need for FCS\_CKM.4, too.

**Justification 3**: The access control TSF according to FDP\_ACF.1 uses security attributes which are defined during the personalization and are fixed over the whole life time of the TOE. No management of these security attribute (i.e. SFR FMT\_MSA.1 and FMT\_MSA.3) is necessary here.

**Justification 4**: The SFR FDP\_UCT.1 and FDP\_UIT.1 require the use secure messaging between the e-Document and the BIS. There is no need for the SFR FTP\_ITC.1, e.g. to require this communication channel to be logically distinct from other communication channels since there is only one channel. Since the TOE does not provide a direct human interface a trusted path as required by FTP TRP.1 is not applicable here.

Version: 1.0 Date: 2017-09-21 Reference: TCAE160019 page 92 of 116



#### **6.3.3 Security Assurance Requirements Rationale**

The EAL4 was chosen to permit a developer to gain maximum assurance from positive security engineering based on good commercial development practices which, though rigorous, do not require substantial specialist knowledge, skills, and other resources. EAL4 is the highest level at which it is likely to be economically feasible to retrofit to an existing product line. EAL4 is applicable in those circumstances where developers or users require a moderate to high level of independently assured security in conventional commodity TOEs and are prepared to incur sensitive security specific engineering costs.

The TOE assurance level is augmented with respect to the EAL4 package for what refers to development security (ALC DVS.2 instead of ALC DVS.1).

The selection of the component ALC\_DVS.2 provides a higher assurance of the security of the e-Document's development and manufacturing, especially for the secure handling of the e-Document's material.

The component ALC\_DVS.2 augmented to EAL4 has no dependencies to other security requirements.

#### 6.3.4 Security Requirements – Mutual Support and Internal Consistency

The following part of the security requirements rationale shows that the set of security requirements for the TOE consisting of the security functional requirements (SFRs) and the security assurance requirements (SARs) together form a mutually supportive and internally consistent whole.

The analysis of the TOE's security requirements with regard to their mutual support and internal consistency demonstrates:

- The dependency analysis in section 6.3.2 Dependency Rationale for the security functional requirements shows that the basis for mutual support and internal consistency between all defined functional requirements is satisfied. All dependencies between the chosen functional components are analyzed, and nonsatisfied dependencies are appropriately explained.
- The assurance class EAL4 is an established set of mutually supportive and internally consistent assurance requirements. The dependency analysis for the sensitive assurance components in section 6.3.3 Security Assurance Requirements Rationale shows that the assurance requirements are mutually supportive and internally consistent as all (sensitive) dependencies are satisfied and no inconsistency appears.

Version: 1.0 Date: 2017-09-21 Reference: TCAE160019 page 93 of 116





Inconsistency between functional and assurance requirements could only arise if there are functional assurance dependencies which are not met, a possibility which has been shown not to arise in section 6.3.2 "Dependency Rationale" and 6.3.3 Security Assurance Requirements Rationale. Furthermore, as also discussed in section 6.3.3 Security Assurance Requirements Rationale, the chosen assurance components are adequate for the functionality of the TOE. So the assurance requirements and security functional requirements support each other and there are no inconsistencies between the goals of these two groups of security requirements.

SOMA-c007

Version: 1.0 Date: 2017-09-21 Reference: TCAE160019 page 94 of 116



### 7. TOE Summary Specification

The following sections provide a general understanding of how the TOE is implemented. To facilitate reading, the description of the security features of the TOE is organized in security services. A requirements traceability matrix against each security service is given in Table 7-2.

### 7.1 Coverage of SFRs

#### 7.1.1 SS.AG\_ID\_AUTH Agents Identification & Authentication

This security service meets the following SFRs:

FCS\_CKM.1/GIM, FCS\_CKM.4, FCS\_COP.1/SHA, FCS\_COP.1/ENC, FCS\_COP.1/MAC, FCS\_COP.1/AUTH, FIA\_UID.1, FIA\_UAU.1, FIA\_UAU.4, FIA\_UAU.5, FIA\_AFL.1/Init, FIA\_AFL.1/Pre-pers, FIA\_AFL.1/Pers, FIA\_AFL.1/BAC.

Access to functions and data of the TOE is only allowed to authenticated users. The authentication mechanism applied depends on the system used for operations. Table 7-1 summarizes the authentication mechanisms for the various systems, later detailed in this section.

| System type                | e-Document Life-<br>Cycle status | Authentication Mechanism   |  |  |  |  |
|----------------------------|----------------------------------|--|--|--|--|--|
| Initialization system      | Non-initialized                  | Decryption of initialization cryptograms based on AES with 256-bit Initialization key, as described in [R3]. |  |  |  |  |
| Pre-personalization system | Non-Initialized                  | CPS authentication based on Triple-<br>DES with 112-bit Pre-personalization<br>Keys                          |  |  |  |  |
| Personalization<br>System  | Initialized                      | CPS authentication based on Triple-<br>DES with 112-bit Personalization keys                                 |  |  |  |  |
| Basic Inspection System    | Operational                      | BAC based on Triple-DES with 112-bit Document Basic Access Keys  |  |  |  |  |

Table 7-1 Summary of authentication mechanisms

The Initialization Agent authenticates to the e-Document by decrypting the initialization cryptograms (FCS\_CKM.1/GIM, FCS\_COP.1/AUTH) using the algorithm described in [R3] based on AES in CBC mode with 256-bit key. The Initialization Agent has a limited number of authentication attempts after which the Initialization Agent authentication mechanism is disabled (FIA AFL.1/Init).

Version: 1.0 Date: 2017-09-21 Reference: TCAE160019 page 95 of 116



The Pre-personalization Agent and the Personalization Agent authenticate themselves to the e-Document by means of a mutual authentication mechanism based on the protocol defined in EMV CPS specification, section 4.1, 5.2. [R19] (FIA\_UID.1, FIA\_UAU.1, FIA\_UAU.5). The algorithm used for encryption/decryption is a Triple-DES in CBC mode with key sizes 112 bits (FIPS 46-3 and ICAO Doc 9303, normative appendix 5) (FCS\_COP.1/ENC) and the message authentication code computation accords to Retail MAC algorithm and cryptographic key sizes 112 bit (ISO 9797 - MAC algorithm 3, block cipher DES, Sequence Message Counter, padding mode 2) (FCS\_COP.1/MAC).

This function detects each unsuccessful authentication attempt. The Pre-personalization Agent and the Personalization Agent have only a limited number of authentication attempts after which the related keys are blocked.

In case of regular termination of the protocol, both parties possess authentic keying materials only known to them. The user may establish a secure messaging session (FCS\_CKM.1/CPS) and at the end of the session, the session keys are securely erased (FCS\_CKM.4).

The Basic Access System and the e-Document mutually authenticate by means of a Basic Access Control mechanism based on a three pass challenge-response protocol (FIA\_UID.1, FIA\_UAU.1, FIA\_UAU.5). The challenge is the random number sent from one party to the other. This random number will be enciphered with the secret symmetric key by the receiver and then will be verified by the sender. This security service manages the session keys exchanged between the terminal and the TOE and provides the means to identify and authenticate the users in a secure way. The algorithm used for encryption/decryption is a Triple-DES in CBC mode with key sizes 112 bits (FIPS 46-3 and ICAO Doc 9303 [R23]) (FCS\_COP.1/ENC), while the message authentication code is computed according to Retail MAC algorithm and cryptographic key sizes 112 bit (ISO 9797 - MAC algorithm 3, block cipher DES, Sequence Message Counter, padding mode 2) (FCS\_COP.1/MAC). These authentication keys are derived by the SHA-1 algorithm (FIPS 180-2) as described in the ICAO Doc 9303 [R23] (FCS\_COP.1/SHA).

After a successful BAC authentication, the Basic Access System is able to read less sensitive data, such as the MRZ, the facial image and other data easily available from other sources.

In the operational use phase, the TOE identification data can be obtained by an authenticated BIS only. A BAC-like mechanism is used for this authentication (FIA\_UAU.5).

### 7.1.2 SS.SEC\_MSG Data exchange with Secure Messaging

This security service meets the following SFRs:

FCS\_CKM.1/BAC, FCS\_CKM.1/CPS, FCS\_COP.1/SHA, FCS\_CKM.1/ENC, FCS\_CKM.4, FCS\_COP.1/MAC, FCS\_COP.1/AUTH, FIA\_UAU.6.

Version: 1.0 Date: 2017-09-21 Reference: TCAE160019 page 96 of 116



This security service concerns the creation and the management of a secure communication channel for the sensitive data exchange between the TOE and the Inspection System. On this channel the data will be encrypted and authenticated with session keys (data Triple-DES-encryption and MAC computation) such that the TOE is able to verify the integrity and authenticity of received data. The algorithm used for encryption/decryption is a Triple-DES in CBC mode with key sizes 112 bits (FIPS 46-3 and ICAO Doc 9303, normative appendix 5), while the message authentication code is according to Retail MAC algorithm and cryptographic key sizes 112 bit (ISO 9797 - MAC algorithm 3, block cipher DES, Sequence Message Counter, padding mode 2). The session keys are calculated during the authentication phase. The secure messaging channel will be closed in case of a received message with:

- inconsistent or missing MAC,
- · wrong sequence counter,
- · plain access.

Session keys are overwritten after usage (FCS\_CKM.4).

#### 7.1.3 SS.ACC\_CNTRL Access Control of stored Data Objects

This security service meets the following SFRs:

FAU\_SAS.1, FDP\_ACC.1, FDP\_ACF.1, FDP\_UCT.1, FDP\_UIT.1, FMT\_SMF.1, FMT\_SMR.1, FMT\_LIM.1, FMT\_LIM.2, FMT\_MTD.1/INI\_ENA, FMT\_MTD.1/INI\_DIS, FMT\_MTD.1/KEY\_WRITE, FMT\_MTD.1/KEY\_READ/BAC, FMT\_MTD.1/KEY\_READ/Init, FMT\_MTD.1/KEY\_READ/Pre-pers.

As required in FDP\_ACF.1, read and write access to stored data must be controlled in different phases of the production and during operational use.

This security service ensures that the assets (user data and TSF data) can only be accessed as defined by the access right written during the personalization process and allows the access to the TOE identification data in the Personalization phase. Furthermore, the access conditions allow to differentiate the roles based on the knowledge of secret keys. Any access not explicitly allowed is denied.

The Document Basic Access Keys, the Document Number and the Security Environment object will be written during the personalization phase by the Personalization Agent.

After keys have been written any type of direct access to any key is not allowed (FMT\_MTD.1/KEY\_WRITE, FMT\_MTD.1/KEY\_READ/BAC, FMT\_MTD.1/KEY\_READ/Init, FMT\_MTD.1/KEY\_READ/Pre-pers).

### 7.1.4 SS.LFC\_MNG Life cycle management

This security service meets the following SFRs:

Version: 1.0 Date: 2017-09-21 Reference: TCAE160019 page 97 of 116

FMT SMF.1, FMT SMR.1

It ensures that the TOE life cycle status is set in an irreversible way to mark the following phases in the given order: manufacturing, personalization and operational use. The only role allowed to set the life cycle status is the Manufacturer.

The transition between the manufacturing phase and personalization phase is performed disabling the Pre-personalization Keys.

#### 7.1.5 SS.SW\_INT\_CHECK Software integrity check of TOE's assets

This security service meets the following SFRs:

FMT\_LIM.1, FMT\_LIM.2, FPT\_TST.1

The TOE doesn't allow to analyze, debug or modify TOE's software during the operational use. In phase 3 and 4 no commands are allowed to load executable code. Self tests will be executed at initial start-up on ROM area (this functionality is implemented by the underlying hardware).

This security service also checks the integrity of the following assets:

- · application files,
- security data objects.

Integrity checks will be executed before any use of TSF data.

This SF warns the entity connected upon detection of an integrity error of the sensitive data stored within the TOE Scope of Control and preserves a secure state when failure is detected by TSF.

### 7.1.6 SS.SF\_HW Security features provided by the hardware

This security service meets the following SFRs: FCS\_RND.1, FMT\_LIM.1, FMT\_LIM.2, FPT\_EMSEC.1, FPT\_TST.1, FPT\_FLS.1, FPT\_PHP.3.

The TOE benefits of a set of features provided by the integrated circuit to enforce security. The security features of the hardware platform are reported in [R25]. These security functions have already been evaluated and certified being the chips already certified; a more detailed formulation of the security functions provided by the chip can be found in the related security target [R25].

Version: 1.0 Date: 2017-09-21 Reference: TCAE160019 page 98 of 116



Table 7-2 shows the coverage of SFR by the security services described above.

SOMA-c007

Version: 1.0 Date: 2017-09-21 Reference: TCAE160019 page 99 of 116

Table 7-2 Coverage of SFRs by security services

| Table 7-2               | Coverage   | e of SFRS                                      | by secur  | ity servic                          | ces  |   |
|-------------------------|--|--|---|-------------------------------------|--|---|
|                         | SS.AG_ID_AUTH<br>Agents Identification &<br>Authentication | SS.SEC_MSG Data exchange with Secure Messaging | SS.ACC_CNTRL Access Control of Stored Data Object | SS.LFC_MNG<br>Life Cycle Management | SS.SW_INT_CHECK SW Integrity check of TOE's Assets | SS.SF_HW Security features provided by the hardware |
| FAU_SAS.1               |  |  | Х   |                                     |  |   |
| FCS_CKM.1/BAC           |  | Х  |   |                                     |  |   |
| FCS_CKM.1/CPS           |  | Х  |   |                                     |  |   |
| FCS_CKM.1/GIM           | Х  |  |   |                                     |  |   |
| FCS_CKM.4               | Х  | Х  |   |                                     |  |   |
| FCS_COP.1/SHA           |  | X  |   |                                     |  |   |
| FCS_COP.1/ENC           |  | X  |   |                                     |  |   |
| FCS_COP.1/AUTH          | X  | X  |   |                                     |  |   |
| FCS_COP.1/MAC           |  | X  |   |                                     |  |   |
| FCS_RND.1               |  |  |   |                                     |  | Х   |
| FIA_UID.1               | X  |  |   |                                     |  | ,   |
| FIA_UAU.1               | X  |  |   |                                     |  |   |
| FIA_UAU.4               | X  |  |   |                                     |  |   |
| FIA_UAU.5               | X  |  |   |                                     |  |   |
| FIA_UAU.6               | Λ  | X  |   |                                     |  |   |
| FIA_AFL.1/Init          | X  |  |   |                                     |  |   |
| FIA_AFL.1/Pre-perso     | X  |  |   |                                     |  |   |
| FIA_AFL.1/Perso         | X  |  |   |                                     |  |   |
| FIA_AFL.1/BAC           | X  |  |   |                                     |  |   |
| FDP_ACC.1               | Λ  |  | Х   |                                     |  |   |
| FDP_ACF.1               |  |  | X   |                                     |  |   |
| FDP_UCT.1               |  |  | X   |                                     |  |   |
| FDP_UIT.1               |  |  | X   |                                     |  |   |
| FMT_SMF.1               |  |  | X   | Х                                   |  |   |
| FMT_SMR.1               |  |  | X   | X                                   |  |   |
| FMT_LIM.1               |  |  | X   |                                     | X  | Х   |
| FMT_LIM.2               |  |  | X   |                                     | X  | X   |
| FMT_MTD.1/INI_ENA       |  |  | X   |                                     | ^  | ^   |
| FMT_MTD.1/INI_DIS       |  |  | X   |                                     |  |   |
| FMT_MTD.1/KEY_WRITE     |  |  | X   |                                     |  |   |
| FMT MTD.1/KEY_WRITE     |  |  | X   |                                     |  |   |
| FMT_MTD.1/KEY_READ/Init |  |  | X   |                                     |  |   |
| FMT_MTD.1/KEY_READ/Pre- |  |  | ^   |                                     |  |   |
| pers                    |  |  | Х   |                                     |  |   |
|                         |  |  |   |                                     |  | Х   |
| FPT_EMSEC.1             |  |  |   |                                     | V  |   |
| FPT_TST.1               |  |  |   |                                     | Х  | X   |
| FPT_FLS.1               |  |  |   |                                     |  |   |
| FPT_PHP.3               |  |  |   |                                     |  | Χ   |

Version: 1.0 Date: 2017-09-21 Reference: TCAE160019 page 100 of 116





#### 7.2 **Assurance Measures**

Assurance measures applied to the TOE are fully compliant to those described in part 3 of the Common Criteria v3.1 [R18].

SOMA-c007

The implementation is based on a description of the security architecture of the TOE and on an informal high-level and low-level design of the components of the TOE. The description is sufficient to generate the TOE without other design requirements. These documents, together with the source code of the software, address the ADV ARC, ADV FSP, ADV TDS and ADV IMP families.

The configuration management plan addresses the ALC CMC and ALC CMS families, and enforces good practices to securely manage configuration items including, but not limiting to, design documentation, user documentation, source code, test documentation and test data.

The configuration management process guarantees the separation of the development configuration libraries from the configuration library containing the releases and also supports the generation of the TOE.

All the configuration items are managed with the help of automated tools. In particular configuration items regarding security flaws are managed with the support of an issue tracking system, while all the other configuration items are managed with the help of a version control system.

The software test process, addressing the class ATE, is machine-assisted to guarantee a repeatable error-free execution of the same test chains in both the system test and in the validation phases.

A secure delivery of the TOE is guaranteed by the application of dedicated procedures. The prevention measures, the checks and all the actions to be performed at the developer's site are described in the secure delivery procedure addressing the family ALC DEL, while the security measures related to delivery to be applied at the user's site are defined in the prepersonalization guidance. The latter document also addresses the family AGD PRE.

The necessary information for the e-Document personalization is provided by a dedicated guidance and the information for its usage after delivery to the legitimate holder is provided by the guidance for the operational user. These documents address the AGD OPE assurance family.

To protect the confidentiality and integrity of the TOE design and implementation, the development and production environment and tools conform to the security policies defined in the documentation dedicated to the development security, which addresses the family ALC DVS.

Version: 1.0 Date: 2017-09-21 Reference: TCAE160019 page 101 of 116



The life-cycle model adopted in the manufacturing phases and the tools supporting the development and production of the TOE are described in a dedicated document addressing the families ALC\_LCD and ALC\_TAT.

An independent vulnerability analysis, meeting requirements of the family AVA\_VAN, is conducted by a third party.

Due to the composite nature of the evaluation, which is based on the CC evaluation of the hardware, the assurance measures related to the platform (IC) will be covered in documents from the IC manufacturer. Security procedures described in such documents have been taken into consideration.

Table 7-3 shows the documentation that provides the necessary information related to the assurance requirements defined in this security target.

**Table 7-3 Assurance Requirements documentation** 

| Security Assurance Requirements | Documents  |
|---------------------------------|--|
| ADV_ARC.1                       | Description of the Security Architecture of the SOMA-c007 embedded software  |
| ADV_FSP.4                       | Functional Specification for the SOMA-c007 embedded software   |
| ADV_IMP.1                       | Source code of the SOMA-c007 embedded software   |
| ADV_TDS.3                       | Description of the Design of the SOMA-c007 embedded software   |
| AGD_OPE.1                       | Personalization Guidance for the SOMA-c007 electronic document User Guidance for the SOMA-c007 electronic document |
| AGD_PRE.1                       | Pre-personalization guidance for the SOMA-c007 electronic document.  |
| ALC_CMC.4, ALC_CMS.4            | Configuration Management Plan, configuration list evidences of configuration management                            |
| ALC_DEL.1                       | Secure Delivery procedure Delivery documentation   |
| ALC_DVS.2                       | Development security description Development security documentation  |
| ALC_LCD.1                       | Life-cycle definition  |
| ALC_TAT.1                       | Tools and techniques definition  |
| ATE_COV.2                       | Coverage of Test Analysis for the SOMA-c007 Electronic document  |
| ATE_DPT.1                       | Depth of Test Analysis for the SOMA-c007 Electronic document   |

Version: 1.0 Date: 2017-09-21 Reference: TCAE160019 page 102 of 116





| Security Assurance Requirements | Documents  |
|---------------------------------|--|
| ATE_FUN.1                       | Functional Test Specification for the SOMA-c007 Electronic document Evidences of tests |
| ATE_IND.2                       | Documentation related to an independent test.  |
| AVA_VAN.3                       | Documentation related to an independent vulnerability analysis.                        |

SOMA-c007

Assurance measures described in this section cover the assurance requirements in section 6.3.3.

Version: 1.0 Date: 2017-09-21 Reference: TCAE160019 page 103 of 116

## 8. References

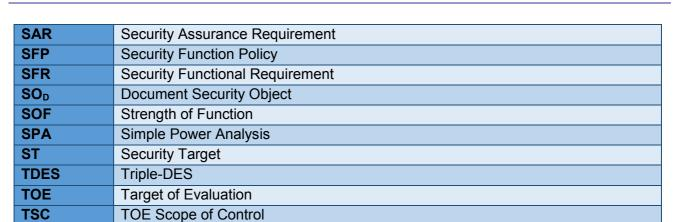
## 8.1 Acronyms

| BAC             | Basic Access Control                                   |
|-----------------|--|
| BIS             | Basic Inspection System                                |
| C <sub>DS</sub> | DS Public Key Certificate                              |
| CBC             | Cipher-block Chaining (block cipher mode of operation) |
| CC              | Common Criteria  |
| COM             | Common data group of the LDS (ICAO Doc 9303)           |
| CPS             | Common Personalization System                          |
| CPU             | Central Processing Unit                                |
| CSCA            | Country Signing Certification Authority                |
| CVCA            | Country Verifying Certification Authority              |
| DF              | Dedicated File (ISO 7816)                              |
| DG              | Data Group (ICAO Doc 9303)                             |
| DPA             | Differential Power Analysis                            |
| DS              | Document Signer  |
| DV              | Document Verifier                                      |
| EAC             | Extended Access Control                                |
| ECB             | Electronic Codebook (block cipher mode of operation)   |
| EEPROM          | Electrically Erasable Read Only Memory                 |
| EF              | Elementary File (ISO 7816)                             |
| EIS             | Extended Inspection System                             |
| ESW             | Embedded Software                                      |
| GIM             | Generic Initialization Mechanism                       |
| GIS             | General Inspection System                              |
| IC              | Integrated Circuit                                     |
| IS              | Inspection System                                      |
| LDS             | Logical Data Structure                                 |
| LCS             | Life Cycle Status                                      |
| MAC             | Message Authentication Code                            |
| MF              | Master File (ISO 7816)                                 |
| MMU             | Memory Management Unit                                 |
| MRZ             | Machine Readable Zone                                  |
| N/A             | Not Applicable   |
| n.a.            | Not Applicable   |
| OCR             | Optical Character Recognition                          |
| OS              | Operating System                                       |
| OSP             | Organization Security Policy                           |
| PP              | Protection Profile                                     |
| RAM             | Random Access Memory                                   |
| RNG             | Random Number Generator                                |
| ROM             | Read Only Memory                                       |
| ROM             | Read Only Memory                                       |

SOMA-c007

Version: 1.0 Date: 2017-09-21 Reference: TCAE160019 page 104 of 116





SOMA-c007

## 8.2 Glossary

**TOE Security Functions** 

Visual Inspection Zone

Technical Report

TSF

TR

VIZ

| Active Authentication   | Security mechanism defined in ICAO Doc 9303 [R23] option by which means the MTRD's chip proves and the inspection system verifies the identity and authenticity of the MTRD's chip as part of a genuine e-Document issued by a known state or organization. |
|-------------------------|---|
| application note        | Additional information that is considered relevant or useful for the construction, evaluation, or use of the TOE.   |
| audit records           | Write-only-once non-volatile memory area of the e-<br>Documents chip to store the Initialization Data and Pre-<br>personalization Data.   |
| authenticity            | Ability to confirm the e-Document and its data elements on the e-Document's chip were created by the Issuing State or Organization.   |
| Basic Access Control    | Security mechanism defined by ICAO [R23] by which means the MTRD's chip proves and the inspection system protect their communication by means of secure messaging with the Document BAC Keys.   |
| Basic Inspection System | An inspection system which implements the terminals part of the BAC Mechanism and authenticates themselves to the e-Document's chip using the Document BAC Keys derived from the printed MRZ data for reading the logical e-Document.                       |

Version: 1.0 Date: 2017-09-21 Reference: TCAE160019 page 105 of 116



|  | The personalized details of the bearer of the document  |
|--|---|
| biographical data  | appearing as text in the Visual Inspection Zone (VIZ) and Machine Readble Zone (MRZ) on the biographical data of an e-Document [R22].   |
| biometric reference data   | Data stored for biometric authentication of the e-<br>Document holder in the e-Document's chip as (i) digital<br>portrait and (ii) optional biometric reference data.   |
| Certificate chain  | Hierarchical sequence of Inspection System Certificate (lowest level), Document Verifier Certificate and Country Verifying Certification Authority Certificates (highest level), where the certificate of a lower level is signed with the private key corresponding to the public key in the certificate of the next higher level. The Country Verifying Certification Authority Certificate is signed with the private key corresponding to the public key it contains (self-signed certificate). |
| Chip Authentication  | Authentication protocol used to verify the genuinity of the e-Document chip.  |
| counterfeit  | An unauthorized copy or reproduction of a genuine security document made by whatever means.   |
| Country Signing Certification<br>Authority (CSCA)                        | Certification Authority of the Issuing State or Organization which attests the validity of certificates and digital signatures issued by the Document Signer.   |
| Country Signing Certification Authority Certificate (C <sub>CSCA</sub> ) | Certificate of the Country Signing Certification Authority Public Key (PKcsca) issued by Country Signing Certification Authority stored in the inspection system.   |
| Country Verifying Certification<br>Authority (CVCA)                      | The country specific root of the PKI of Inspection Systems and creates the Document Verifier Certificates within this PKI. It enforces the Privacy policy of the issuing Country or Organization in respect to the protection of sensitive biometric reference data stored in the e-Document.   |
| Current Date   | The maximum of the effective dates of valid CVCA, DV and domestic Inspection System certificates known to the TOE. It is used the validate card verifiable certificates.  |
| CVCA link Certificate  | Certificate of the new public key of the Country Verifying Certification Authority signed with the old public key of the Country Verifying Certification Authority where the certificate effective date for the new keys is before the certificate expiration date of the certificate for the old key.  |
| Document Basic Access Keys   | Pair of symmetric Triple-DES keys used for secure messaging with encryption and message authentication of data transmitted between the e-Document's chip and  |

Version: 1.0 Date: 2017-09-21 Reference: TCAE160019 page 106 of 116

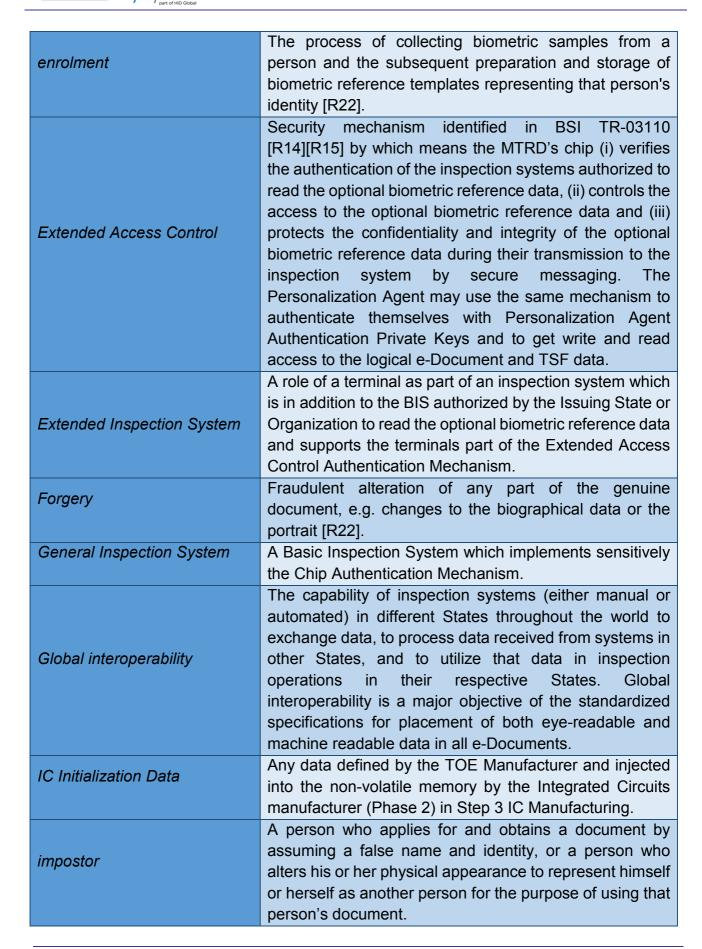




|  | the inspection system [R23]. It is derived from the printed MRZ of the e-Document book or card to authenticate an entity able to read the printed MRZ of the e-Document book or card.  |
|--|--|
| Document Security Object               | A RFC3369 CMS Signed Data Structure, signed by the Document Signer. It carries the hash values of the LDS DG's and is stored in the e-Document's chip. It may carry the Document Signer Certificate (CDS) [R22].   |
| Document Signer                        | Entity delegated by the Issuing State or Organization to digitally sign the DG's present in the LDS.   |
| eavesdropper                           | A threat agent with low attack potential reading the communication between the e-Document's chip and the inspection system to gain the data on the e-Document's chip.  |
| e-Document                             | An official document of identity issued by a State or organization, which may be used by the rightful holder.  |
| e-Document application                 | Non-executable data defining the functionality of the operating system on the IC as the e-Document's chip. It includes:  i. the file structure implementing the LDS [R22], ii. the definition of the User Data, but does not include the User Data itself (i.e. content of EF.DG1 to EF.DG 16) and iii. the TSF Data including the definition the authentication data but except the authentication data itself. |
| e-Document Basic Access<br>Control     | Mutual authentication protocol followed by secure messaging between the inspection system and the e-Document's chip based on MRZ information as a key seed and access condition to data stored on e-Document's chip according to LDS.  |
| e-Document holder                      | The rightful holder of the e-Document for whom the issuing State or Organization personalized the e-Document.  |
| e-Document's chip                      | An integrated circuit chip complying with ISO/IEC 14443 and programmed according to the LDS [R22].   |
| e-Document's chip Embedded<br>Software | Software embedded in a e-Document's chip and not being developed by the IC Designer. The e-Document's chip Embedded Software is designed in phase 1 and embedded into the e-Document's chip in Phase 2 of the TOE life-cycle.  |

Version: 1.0 Date: 2017-09-21 Reference: TCAE160019 page 107 of 116





Version: 1.0 Date: 2017-09-21 Reference: TCAE160019 page 108 of 116





| Initialization Agent   | The agent who initializes the e-Document by writing Initialization Data.  |
|------------------------|---|
| Initialization Data    | Any data defined by the TOE Manufacturer and injected into the non-volatile memory by the Integrated Circuits Manufacturer or by the Initialization Agent (Phase 2). These data are, for instance, used for OS configuration, for traceability and for IC identification as e-Document's material (IC identification data). |
| inspection             | The act of a State examining an e-Document presented to it by a user (the e-Document holder) and verifying its authenticity.  |
| Inspection System      | A technical system used by the control officer of the receiving State or Organization (i) examining an e-Document presented by the user and verifying its authenticity and (ii) verifying the user as e-Document holder.  |
| Integrated Circuit     | Electronic component(s) designed to perform processing and/or memory functions. The e-Document's chip is an integrated circuit.   |
| integrity              | Ability to confirm the e-Document and its data elements on the e-Document's chip have not been altered from that created by the Issuing State or Organization   |
| Issuing Organization   | Organization authorized to issue an official e-Document (e.g. the United Nations Organization, issuer of a passport) [R22].   |
| Issuing State          | The Country issuing the e-Document [R22]  |
| Logical Data Structure | The collection of groupings of DG's stored in the optional capacity expansion technology [R22]. The capacity expansion technology used is the e-Document's chip.  |

SOMA-c007

Version: 1.0 Date: 2017-09-21 Reference: TCAE160019 page 109 of 116





| Logical e-Document                    | Data of the e-Document holder stored according to the LDS [R22] as specified by ICAO on the IC. It presents machine readable data including (but not limited to):  i. personal data of the e-Document holder  ii. the digital Machine Readable Zone Data (digital MRZ data, EF.DG1),  iii. the digitized portraits (EF.DG2),  iv. the biometric reference data of finger(s) (EF.DG3) or iris image(s) (EF.DG4) or both and v. the other data according to LDS (EF.DG5 to EF.DG16). |
|---------------------------------------|--|
| Machine Readable Electronic document  | Official document issued by a State or Organization which is used by the holder (e.g. passport, visa, official document of identity) and which contains mandatory visual (eye readable) data and a separate mandatory data summary, intended for global use, reflecting essential data elements capable of being machine read [R22].   |
| Machine Readable Zone                 | Fixed dimensional area located on the front of the e-<br>Document Data Page or, in the case of the TD1, the back<br>of the e-Document, containing mandatory and optional<br>data for machine reading using OCR methods [R22].  |
| machine-verifiable biometrics feature | A unique physical personal identification feature (e.g. an iris pattern, fingerprint or facial characteristics) stored on an e-Document in a form that can be read and verified by machine.  |
| Optional biometric reference data     | Data stored for biometric authentication of the e-Document holder in the e-Document's chip as (i) encoded finger image(s) (EF.DG3) or (ii) encoded iris image(s) (EF.DG4) or (iii) both. Note that the European commission decided to use only finger print and not to use iris images as optional biometric reference data.   |
| Passive Authentication                | Passive Authentication is a mechanism that ensures the authenticity of the DG's present in the LDS by:  i. the verification of the digital signature of the SOD and  ii. comparing the hash values of the read LDS data fields with the hash values contained in the SOD.  |
| Personalization                       | The process by which the portrait, signature and biographical data are applied to the document [R22].  |

Version: 1.0 Date: 2017-09-21 Reference: TCAE160019 page 110 of 116



|  | The exact delegated by the least of Old and Old and  |
|--|--|
| Personalization Agent                  | The agent delegated by the Issuing State or Organization to personalize the e-Document for the holder by  i. establishing the identity the holder for the biographic data in the e-Document,  ii. enrolling the biometric reference data of the e-Document holder i.e. the portrait, the encoded finger image(s) or the encoded iris image(s) and iii. writing these data on the physical and logical e-Document for the holder. |
| Personalization Agent                  | TSF data used for authentication proof and verification of   |
| Authentication Information             | the Personalization Agent.   |
| Physical e-Document                    | Electronic document in the form of paper, plastic and chip using secure printing to present data including (but not limited to):  i. biographical data, ii. data of the MRZ, iii. photographic image and iv. other data.   |
| Pre-personalization Agent              | The agent who performs pre-personalization by writing Pre-personalizatino Data.  |
| Pre-personalization Data               | Any data that is injected into the non-volatile memory of the TOE by the Pre-personalization Agent (Phase 2) for traceability of non-personalized e-Document's and/or to secure shipment within or between life cycle phases 2 and 3. It contains (but is not limited to) the Active   |
| Pre-personalized e-<br>Document's chip | Authentication Key Pair and the Personalization key pair. e-Document's chip equipped with a unique identifier, the Personalization keys, and a unique asymmetric Active  |
| Presenter                              | Authentication Key Pair of the chip.  A person presenting the e-Document to the inspection system and claiming the identity of the e-Document holder.  |
| Primary Inspection System              | An inspection system that contains a terminal for the contact or contactless communication with the e-Document's chip and does not implement the terminals part of the Basic Access Control Mechanism.   |
| Receiving State or<br>Organization     | The Country or the Organization to which the e-Document holder is applying for entry or control [R22].   |
| reference data                         | Data enrolled for a known identity and used by the verifier to check the verification data provided by an entity to prove this identity in an authentication attempt.  |

Version: 1.0 Date: 2017-09-21 Reference: TCAE160019 page 111 of 116





| secure messaging          | Secure messaging using encryption and message              |
|---------------------------|--|
|                           | authentication code according to ISO/IEC 7816-4 [R26].     |
|                           | Imitation of the inspection system to read the logical e-  |
| skimming                  | Document or parts of it via the contact or contactless     |
|                           | communication channels of the TOE without knowledge        |
|                           | of the printed MRZ data.                                   |
| TOE Initialization Data   | Any data defined by the TOE Manufacturer and injected      |
| TOE William Edition Bata  | into the non-volatile memory by the Initialization Agent   |
|                           | (Phase 2) in Step 5 Initialization.                        |
| TSF data                  | Data created by and for the TOE, that might affect the     |
|                           | operation of the TOE [R16].                                |
| Unpersonalized e-Document | e-Document material prepared to produce an                 |
|                           | personalized e-Document containing an initialized and      |
|                           | pre-personalized e-Document's chip.                        |
| User data                 | Data created by and for the user, that does not affect the |
|                           | operation of the TSF [R16].                                |
|                           | The process of comparing a submitted biometric sample      |
| Verification              | against the biometric reference template of a single       |
|                           | enrollee whose identity is being claimed, to determine     |
|                           | whether it matches the enrollee's template [R22].          |
|                           | Data provided by an entity in an authentication attempt to |
| Verification data         | prove their identity to the verifier. The verifier checks  |
|                           | whether the verification data match the reference data     |
|                           | known for the claimed identity.                            |

SOMA-c007

#### 8.3 **Technical References**

- [R1] Arjo Systems: Security Target SOMA-c007 Machine Readable Electronic Document, EAC-PACE-AA, ref. TCAE160002
- [R2] Arjo Systems: Security Target SOMA-c007 Machine Readable Electronic Document, Secure Signature Creation, ref. TCAE160003
- [R3] Arjo Systems: Initialization Guidance for SOMA-c007 Machine Readable Electronic Document v2.1, ref. TCAE160012
- [R4] Arjo Systems: Pre-personalization Guidance for SOMA-c007 Machine Readable Electronic Document ICAO Application v2.0, ref. TCAE160016
- Arjo Systems: Personalization Guidance for SOMA-c007 Machine Readable Electronic Document ICAO Application v2.0, ref. TCAE160017

Version: 1.0 Date: 2017-09-21 Reference: TCAE160019 page 112 of 116



- [R6] Arjo Systems: User Guidance for SOMA-c007 Machine Readable Electronic Document ICAO Application v2.0, ref. TCAE160018
- [R7] Arjo Systems: Secure Delivery Procedure, ref. TCAE110027
- [R8] BSI: Certification report BSI-DSZ-CC-0891-V2-2016 for Infineon Security Controller M7892 design steps D11 and G12, with optional RSA2048/4096 v2.03.008, EC v2.03.008, SHA-2 v1.01 and Toolbox v2.03.008 libraries, symmetric crypto library v2.02.010 and with specific IC dedicated software (firmware) from Infineon Technologies AG, 20 December 2016
- [R9] BSI: Functionality classes and evaluation methodology for physical random number generators, AIS31, Version 1, 25.9.2001
- [R10] BSI: Security IC Platform Protection Profile version 1.0 15 June, 2007; registered and certified by Bundesamt für Sicherheit in der Informationstechnik (BSI) under the reference BSI-PP-0035
- [R11] BSI: Common Criteria Protection Profile Machine Readable Travel Document with "ICAO Application", Basic Access Control, Version 1.10, 25<sup>th</sup> March 2009, BSI-CC-PP-0055.
- [R12] BSI: Common Criteria Protection Profile Machine Readable Travel Document with "ICAO Application ", Extended Access Control with PACE, Version 1.3.2, 5<sup>th</sup> December 2012, BSI-CC-PP-0056-V2-2012.
- [R13] BSI: Common Criteria Protection Profile Machine Readable Travel Document using Standard Inspection Procedure with PACE (PACE PP), Version 1.0, 2<sup>nd</sup> November 2011, BSI-CC-PP-0068-V2-2011.
- [R14] BSI: Technical Guideline TR-03110 Advanced Security Mechanisms for Machine Readable Travel Documents and eIDAS Token, part 1 eMRTDs with BAC/PACEv2 and EACv1, version 2.20, 26. February 2015
- [R15] BSI: Technical Guideline TR-03110 Advanced Security Mechanisms for Machine Readable Travel Documents and eIDAS Token, part 3 Common Specifications, version 2.21, 21. December 2016
- [R16] CCMB: Common Criteria for Information Technology Security Evaluation, Part 1: Introduction and general model, September 2012, version 3.1 rev.4, CCMB-2012-09-001
- [R17] CCMB: Common Criteria for Information Technology Security Evaluation, Part 2: Security Functional Components, September 2012, version 3.1 rev.4, CCMB-2012-09-002

Version: 1.0 Date: 2017-09-21 Reference: TCAE160019 page 113 of 116



- [R18] CCMB: Common Criteria for Information Technology Security Evaluation, Part 3: Security Assurance Components, September 2012, version 3.1 rev 4, CCMB-2012-09-003
- [R19] EMV: Card Personalization Specification version 1.0, July 2003
- [R20] European Parliament: Directive 1999/93/EC on a "Community framework for electronic signatures", December 1999
- [R21] EuroSmart: Security IC Platform Protection Profile with Augmentation Packages version 1.0, ref. BSI-CC-PP-0084-2014, 13 01 2014
- [R22] ICAO: Doc 9303 Machine Readable Travel Documents, Seventh Edition, 2015, Part 10: Logical Data Structure (LDS) for Storage of Biometrics and Other Data in the Contactless Integrated Circuit (IC)
- [R23] ICAO: Doc 9303 Machine Readable Travel Documents, Seventh Edition, 2015, Part 11: Security Mechanisms for MRTDs
- [R24] IETF Network Working Group: Request For Comments 2119, Key words for use in RFCs to Indicate Requirement Levels, March 1997.
- [R25] Infineon: Public Security Target M7892 Design Steps D11 and G12, revision 1.7 as of 2016-11-16
- [R26] ISO/IEC: International Standard 7816-4 2005 Information Technology Integrated circuit(s) cards with contacts Part 4: Interindustry commands for interchange January 15, 2005
- [R27] ISO/IEC: International Standard 9797-1 1999 nformation Technology Security Techniques Message Authentication Codes Part 1: Mechanisms using a block cipher, 1999
- [R28] ISO/IEC: International Standard 14443-1 Identification cards Contactless Integrated circuit cards Proximity cards. Part 1: Physical characteristics.
- [R29] ISO/IEC: International Standard 14443-2 Identification cards Contactless Integrated circuit cards Proximity cards. Part 2: Radio frequency interface power and signal interface.
- [R30] ISO/IEC: International Standard 14443-3 Identification cards Contactless Integrated circuit cards Proximity cards. Part 3: Initialization and anticollision.
- [R31] ISO/IEC: International Standard 14443-4 Identification cards Contactless Integrated circuit cards Proximity cards. Part 4: Transmission protocol.

Version: 1.0 Date: 2017-09-21 Reference: TCAE160019 page 114 of 116

[R32] ISO/IEC: International Standard 7816-2:2007 Identification cards - Integrated circuit cards - Part 2: Cards with contacts - Dimension and location of the contacts

SOMA-c007

- [R33] ISO/IEC: International Standard 10116:2006 Information technology Security techniques Modes of operation for a n-bit block cipher, third edition 2006-02-01
- [R34] JIWG: Joint Interpretation Library, Composite product evaluation for Smart Cards and similar devices, version 1.4, August 2015
- [R35] NIST: FEDERAL INFORMATION PROCESSING STANDARDS PUBLICATION FIPS PUB 46-3, DATA ENCRYPTION STANDARD (DES), Reaffirmed 1999 October 25, U.S. DEPARTMENT OF COMMERCE/National Institute of Standards and Technology
- [R36] NIST: FEDERAL INFORMATION PROCESSING STANDARDS PUBLICATION FIPS PUB 180-2, SECURE HASH STANDARD, U.S. DEPARTMENT OF COMMERCE/National Institute of Standards and Technology 2002 August 1
- [R37] NIST: Federal Information Processing Standards Publication FIPS PUB 197, Specification fot the Advanced Encryption Standard (AES), 2001
- [R38] RSA Laboratories: PKCS #3 Diffie-Hellman Key-Agreement Standard, An RSA Laboratories Technical Note, version 1.4 November 1993.
- [R39] RSA Laboratories: PKCS#1 RSA cryptography standard, An RSA Laboratories Technical Note, version 2.1 June 2002.
- [R40] RSA Laboratories: PKCS #15 v1.1: Cryptographic Token Information Syntax Standard
- [R41] ICAO: Doc 9303, Machine Readable Travel Documents, Part 12: Public Key Infrastructure for MRTDs, Seventh Edition, 2015
- [R42] ISO/IEC: International Standard 11770-2, Information technology Security techniques Key management Part 2: Mechanisms using symmetric techniques
- [R43] NIST: FIPS PUB 180-4, Federal Information Processing Standards Publication, Secure Hash Standard (SHS), March 2012

Version: 1.0 Date: 2017-09-21 Reference: TCAE160019 page 115 of 116



# Appendix A Platform identification

The IC on which the TOE is based, constituting the platform for its composite evaluation (cf. [R34]), consists of the secure microcontroller M7892 G12 with RSA2048/4096 v2.03.008, EC v2.03.008, SHA-2 v1.01, and Toolbox v2.03.008 libraries, developed and manufactured by Infineon. This IC has obtained a Common Criteria certification at Evaluation Assurance Level EAL6 augmented with ALC\_FLR.1.

SOMA-c007

The current certification report of chip M7892 G12 is identified in the bibliography (cf. [R8]), and is associated with the following reference code:

#### BSI-DSZ-CC-0891-V2-2016

The current version of the public security target of the chip is identified in the bibliography, too (cf. [R25]).

**END OF DOCUMENT** 

Version: 1.0 Date: 2017-09-21 Reference: TCAE160019 page 116 of 116