

Samsung SCX-8030 SCX-8040 SCX-8038 SCX-8048 CLX-9250 CLX-9350 CLX-9258 CLX-9358 Multi-Function Printers

Security Target

Version 1.6

Samsung Electronics Company



This is proprietary information of Samsung Electronics. No part of the information contained in this document may be reproduced without the prior consent of Samsung Electronics

Document History

VERSION	DATE	DESCRIPTION OF CHANGE	SECTIONS AFFECTED	REVISED BY
1.0	2010-05-06	- Initial version	ALL	SEC
1.1	2010-06-29	- EOR-01 revision	ALL	SEC
1.2	2010-07-13	- EOR-01 revision2	ALL	SEC
1.3	2010-08-23	- EOR-04 revision	ALL	SEC
1.4	2011-06-28	- Modify the conformance to Protection Profiles	ALL	SEC
1.5	2011-10-14	- Add the conformance to Protection Profiles	ALL	SEC
1.6	2012-02-07	- EOR-01 revision	ALL	SEC

CONTENTS

1	Introdu	action	7
	1.1	SECURITY TARGET REFERENCES	
	1.2	TOE REFERENCES.	
	1.3	TOE Overview	
	1.3.1	TOE Type, Usage and Security features	
	1.4	TOE DESCRIPTION	
	1.4.1	TOE Operational Environment	
	1.4.2	Non-TOE Hardware/Software required by the TOE	
	1.4.3	Physical Scope	
	1.4.4	Logical Scope	
	1.5	CONVENTIONS	19
	1.6	TERMS AND DEFINITIONS	21
	1.7	ACRONYMS	24
	1.8	Organization	
2	Confor	mance Claims	26
_	2.1	CONFORMANCE TO COMMON CRITERIA	
	2.2	CONFORMANCE TO PROTECTION PROFILES.	
	2.3	CONFORMANCE TO PACKAGES	
	2.4	CONFORMANCE CLAIM RATIONALE	
	2.4.1	Security Problem Definition Related Conformance Claim Rationale	
	2.4.2	Security Objectives Related Conformance Claim Rationale	28
	2.4.3	Security Functional Requirements related Conformance Claim Rationale	
	2.4.4	Security Assurance Requirements related Conformance Claim Rationale	
	2.4.5	TOE type related Conformance Claim Rationale	
3	Securit	y Problem Definition	33
	3.1	THREATS AGENTS	
	3.1.1	Threats to TOE Assets	33
	3.2	ORGANIZATIONAL SECURITY POLICIES	34
	3.3	ASSUMPTIONS	34
	3.3.1	Assumptions for the TOE	
	3.3.2	Assumptions for the TOE (Additional)	35
4	Securit	y Objectives	36
	4.1	SECURITY OBJECTIVES FOR THE TOE	36
	4.1.1	Security Objectives for the TOE	36
	4.1.2	Security Objectives for the TOE (Additional)	37
	4.2	SECURITY OBJECTIVES FOR OPERATIONAL ENVIRONMENT	37
	4.2.1	Security Objectives for Operational Environment	37
	4.2.2	Security Objectives for Operational Environment (Additional)	
	4.3	SECURITY OBJECTIVES RATIONALE	39
5	Extend	ed Component Definition	43
	5.1	FPT_FDI_EXP RESTRICTED FORWARDING OF DATA TO EXTERNAL INTERFACES	43
6	Securit	y Requirements	45
	6.1	SECURITY FUNCTIONAL REQUIREMENTS	
	6.1.1	Class FAU: Security Audit	
	6.1.2	Class FCS: Cryptographic support	

Samsung SCX-8030 SCX-8040 SCX-8038 SCX-8048 CLX-9250 CLX-9350 CLX-9258 CLX-9358 Multi-Function Printers Security Target

6.1.3	Class FDP: User data protection	54
6.1.4	Class FIA: Identification and authentication	61
6.1.5	Class FMT: Security management	64
6.1.6	Class FPT: Protection of the TSF	
6.1.7	Class FTA: TOE access	68
6.1.8	Class FTP: Trusted path/channels	69
6.2	SECURITY ASSURANCE REQUIREMENTS	69
6.2.1	Class ASE: Security Target evaluation	70
6.2.2	Class ADV: Development	74
6.2.3	Class AGD: Guidance documents	76
6.2.4	Class ALC: Life-cycle support	
6.2.5	Class ATE: Tests	81
6.2.6	Class AVA: Vulnerability assessment	82
6.3	SECURITY REQUIREMENTS RATIONALE	83
6.3.1	Security Functional Requirements' Rationale	83
6.3.2	Security Assurance Requirements Rationale	88
6.4	DEPENDENCY RATIONALE	89
6.4.1	SFR Dependencies	89
6.4.2	SAR Dependencies	
7 TOE S	Summary Specification	92
7.1	TOE SECURITY FUNCTIONS	
7.1.1	Identification & Authentication (TSF_FIA)	92
7.1.2	Network Access Control (TSF_NAC)	
7.1.3	Security Management (TSF_FMT)	
7.1.4	Security Audit (TSF_FAU)	
7.1.5	Image Overwrite (TSF_IOW)	97
7.1.6	Data Encryption (TSF_NVE)	
7.1.7	Fax Data Control (TSF_FLW)	99
7.1.8	Self Testing (TSF_STE)	100
7.1.9	Secure Communication (TSF_SCO)	101

LIST OF FIGURES

Figure 1: Operational Environment of the TOE	9
Figure 2: Physical Structure of MFP	
Figure 3: Logical Scope	
Figure 4: The process of Image Overwrite	
Figure 5: Information Flow Summary	

LIST OF TABLES

Table 1: General Specification for TOE	10
Table 2: Non-TOE Hardware	
Table 3: Non-TOE Software	12
Table 4: Firmware version	14
Table 5: Notational Prefix Conventions	20
Table 6: Acronyms	24
Table 7: Security Problem Definition Related Conformance Claim Rationale - Threats	27
Table 8: Security Problems Definition Related Conformance Claim Rationale - Organizational Security Policies	
Table 9: Security Problems Definition Related Conformance Claim Rationale - Assumptions	
Table 10: Security Objectives Related Conformance Claim Rationale – Security Objectives for the TOE	
Table 11: Security Objectives related Conformance Claim Rationale – Security Objectives for the Operational	
Environment	29
Table 12: Security Functional Requirements related Conformance Claim Rationale	
Table 13: Security Assurance Requirements related Conformance Claim Rationale	
Table 14: Threats to User Data for the TOE	
Table 15: Threats to TSF Data for the TOE	
Table 16: Organizational Security Policies	
Table 17: Assumptions for the TOE	
Table 18: Assumptions for the TOE (Additional)	
Table 19: Security Objectives for the TOE	
Table 20: Security Objectives for the TOE (Additional)	
Table 21: Security Objectives for Operational Environment	
Table 22: Security Objectives for the IT Environment	
Table 23: Completeness of Security Objectives	
Table 24: Sufficiency of Security Objectives	
Table 25: Users	
Table 26: User Data	
Table 27: TSF Data	
Table 28: Functions	
Table 29: Attributes	
Table 30: External Entities	
Table 31: Security Functional Requirements	
Table 32: Audit data	
Table 33: Cryptographic Operations	
Table 34: Custom Access Control SFP	
Table 35: TOE Function Access Control SFP	
Table 36: Management of Security Functions Behavior	64
Table 37: Management of Security Attributes	65
Table 38: Management of TSF data	
Table 39: Management Functions	
Table 40: Security Assurance Requirements (EAL3 augmented by ALC_FLR.2)	
Table 41: Completeness of security functional requirements	
Table 42: Security Requirements Rationale	85
Table 43: Dependencies on the TOE Security Functional Components	
Table 44: Management of Security Functions Behavior	
Table 45: Management of Security Attributes	
Table 46: Management of TSF data	
Table 47: Security Audit Event	
Table 48: The options for Image Overwrite	98
Table 49 : Audit Event for TST	100

1 Introduction

This document describes Samsung SCX-8030 SCX-8040 SCX-8038 SCX-8048 CLX-9250 CLX-9350 CLX-9258 CLX-9358 Multi-Function Printers for the Common Criteria EAL3+.

1.1 Security Target References

Security Target Title Samsung SCX-8030 SCX-8040 SCX-8038 SCX-8048 CLX-9250 CLX-9350

CLX-9258 CLX-9358 Multi-Function Printers Security Target

Security Target VersionVersion 1.6Publication DateFebruary 7, 2012AuthorsSamsung Electronics

Certification body IT Security Certification Center (ITSCC)

CC Identification Common Criteria for Information Technology Security

(CC Version 3.1 Revision 3)

Keywords Samsung Electronics, Multifunction Peripheral, Security, IEEE Std 2600.1-2009

1.2 TOE References

Developer Samsung Electronics

Name Samsung SCX-8030 SCX-8040 SCX-8038 SCX-8048 CLX-9250 CLX-9350

CLX-9258 CLX-9358 Multi-Function Printers

Version SCX-8030_V11.11.01.04.CCC

SCX-8038_V11.11.01.04.CCC SCX-8040_V11.11.01.04.CCC SCX-8048_V11.11.01.04.CCC CLX-9250_V11.11.01.15.CCC CLX-9258_V11.11.01.15.CCC CLX-9350_V11.11.01.15.CCC CLX-9358_V11.11.01.15.CCC

Product SCX-8030, SCX-8040, CLX-9250, CLX-9350 SCX-8038 SCX-8048 CLX-

9258 CLX-9358

1.3 TOE Overview

1.3.1 TOE Type, Usage and Security features

This TOE is MFPs (Multi-Function Peripherals) as an IT product. It controls the operation of the entire MFP, including copy, print, scan, and fax functions on the MFP controller.

The TOE provides the following security features:

• Identification & Authentication

The TOE receives U.USER's information (e.g. ID, password, domain, etc.) through either the LUI or the RUI, and performs identification & authentication functions using the acquired information. Then the TOE authorizes U.USER according to the identification & authentication result. The TOE also provides the Custom Access Control & TOE Function Access Control based on the user role assigned to User group ID by U.ADMINISTRATOR

Network Access Control

The TOE provides a network access control function to control ports and protocols used in network protocol services provided by the MFP. Through this function, U.ADMINISTRATOR can control access from external network by enabling/disabling or altering port numbers of various protocols. And The TOE also provides IP filtering /Mac filtering functions to control access from external network.

• Security Management

The TOE provides a management function to manage security functions (e.g. security audit, image overwrite, etc.) provided by the TOE. Through this function, U.ADMINISTRATOR can enable/disable security functions, manage TSF data and the security attributes, and maintain security roles.

• Security Audit

The TOE stores and manages internal events occurring in the MFP. Audit logs are stored on the hard disk drive and can be reviewed or exported by U.ADMINISTRATOR through the remote user interface.

• Image Overwrite

The TOE provides an image overwrite function to securely delete temporary files and job files (e.g. printing, copying, scanning, and faxing jobs). This function is classified as two functions: automatic image overwriting and manual image overwriting. U.ADMINISTRATOR can execute the image overwriting function only through the local user interface.

• Data Encryption

The TOE provides a data encryption function to protect data (e.g. job information, configuration information, audit logs, etc.) stored on the hard disk drive from unauthorized access.

• Fax Data Control

The TOE provides a fax data control function to examine fax image data formats (MMR, MR, or MH of T.4 specification) received via the PSTN port and check whether received data is suitable.

• Self-testing

The TOE provides a self-testing function to verify the TSF's correct operation and the integrity of TSF data and executable code.

Secure Communication

The TOE provides a trusted channel between itself and another trusted IT product to protect user data or TSF data that are transmitted or received over network.

1.4 TOE Description

This section provides detailed information for the TOE evaluator and latent customer about TOE security functions. It includes descriptions of the physical scope and logical scope of the TOE.

1.4.1 TOE Operational Environment

In general, the MFP can be used in a wide variety of environments, which means each environment may place a different value on the assets, make different assumptions about security-relevant factors, face threats of differing approaches, and be subject to different policy requirements.

The TOE is operated in an internal network protected by a firewall. U.USER is connected to the TOE and may perform jobs that are allowed.

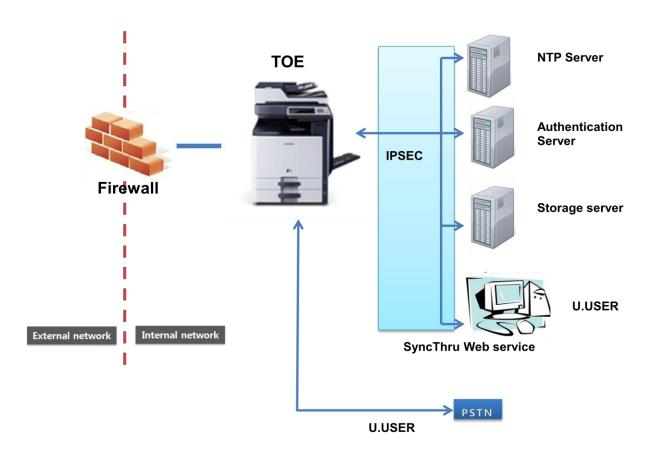


Figure 1: Operational Environment of the TOE

The TOE is intended to operate in a network environment that is protected by a firewall from external malicious attacks (e.g., DoS attack), and with reliable PCs and authenticated servers. A user is able to access the TOE by using a local user interface, U.NORMAL PC from a remote user, or a Remote User Interface (Refer to Figure 1: Operational Environment of the TOE). The local user interface (LUI) is designed to be accessed by users and a local administrator. The users can operate copy, scan, and fax functions through the LUI. In the case of a scanning job, users can operate the scanning job using the LUI and transfer the scanned data to a certain destination by email addresses, server PCs, or

client PCs. Users can also use their PCs to print out documents or to access the TOE through the internal network. The administrator can enable/disable Automatic Image Overwrite, start/stop Manual Image Overwrite, and change a Password via the LUI. The administrator can access TOE through the Remote User Interface (RUI) using a web browser through IPSEC protocol (refer to Table 3). If IPSEC is not enabled, all of network would be blocked. From there, they can add/change/delete user accounts, change the web administrator's ID and password, enable/disable the security audit service, and download the security audit report. The user account information that requires asking for internal authentication by TOE (only for network-scan services such as scan manager, scan to e-mail, scan to FTP, scan to SMB, or scan to WebDAV) can be stored on the hard disk drive of the MFP. All of the information stored on the hard disk drive is protected by the TOE. In the case of external authentication by trusted authentication servers (Kerberos, LDAP, SMB server), all the account information stored on a network authentication server is assumed to be protected from external environmental space.

• NTP server

The NTP (Network Time Protocol) server synchronizes the operating system's clock of MFP, which is crucial for audit logs.

Storage server

The SMTP, FTP server, SMB server, and WebDAV server as storage devices of received fax and scan data from the TOE.

• Authentication server

There are several authentication servers: Kerberos, LDAP, and SMB servers. The authentication server identifies and authenticates U.NORMAL if remote authentication mode is enabled.

• Web browser

A web browser allows U.ADMINISTRATOR to connect to the TOE to use security management functions (e.g., audit log review, network access control, etc.) and allows U.NORMAL to use basic functions (e.g., print information, direct print, etc.)

1.4.1.1 General Specification for TOE

Table 1: General Specification for TOE

Categories				
	Mono		Color	
Features	SCX-8030 SCX-8038	SCX-8040 SCX-8048	CLX-9250 CLX-9258	CLX-9350 CLX-9358
	Produ	ictivity		
CPU	SPGPv4,	800 MHz	PowerPC, 800 MHz	PowerPC, 1.0 GHz
Printing Speed (A4) (Color/Mono)	30ppm/- 40ppm/-		25ppm/25ppm	35ppm/35ppm
FCOT (Color/Mono)	< 7.5 sec / -	< 6.5 sec / -	10.5 (color) / < 9.5 (mono)	<8.5 (color) / < 7.5 (mono)
Warm-up Time (Color/Mono)	< 25 sec / -		< 45 sec	
Duplex Printing Speed		Same	as rated engine speed	
Scanning Speed (A4) (Color)	50ipm @ 300 dpi		0 dpi	60ipm @ 300 dpi
Memory (Standard /Max)	768MB/1.7GB		1GB/2GB	
HDD	250GB			

Scanning				
Optical Resolution	600) x 600 dpi (Color)		
Scan Resolution Enhancement	4800 x 4800 dpi (Network Scan)			
Output File Type	PDF	F, TIFF, JPEG, XPS		
	Printing			
Max. Imaging Area (mm (inch))	297 x 432 (11.7 x 17)	310 x 452 (12.2 x 18)		
Max. Effective Imaging Area (mm)	297 x 432 (11.7 x 17) 297 x 452 (11.7 x 18)			
Margin ² (Leading Edge/L-R, mm)	3mm / 2mm	3mm / 2mm		
Emulation	Postscript 3, PCL 6, PDF 1.7+, XPS	Postscript 3, PCL 6, PDF 1.7+, XPS		
Interface	10/100/100	00 BaseTX, USB 2.0 3EA		
	Faxing			
Resolution	203 x 98, 203 x 196, 203 x	392, 300 x 300, 400 x 400, 600 x 600 dpi		
Data Transmission Speed		33.6kbps		
Communication Mode	Super G3			
Compression Method	JBIG, MMR, MR, MH, JPEG			
Memory	HDD 250G			

1.4.2 Non-TOE Hardware/Software required by the TOE

1.4.2.1 Non-TOE Hardware

Table 2: Non-TOE Hardware

Item	Objective	Specifications (Minimum)	
PC for	PC for U.USER to access TOE	NIC: 10/100 Mbps * 1	
U.USER	through Web Browser.		
		• Windows 2000	
		- CPU: Pentium II 400 MHz or higher	
		- Memory: 64 MB or higher	
		- HDD: 0.6 GB or higher	
		Windows XP	
		- CPU: Pentium III 933 MHz or higher	
		- Memory: 128 MB or higher	
		- HDD: 1.5 GB or higher	
		Windows 2003 Server	
		- CPU: Pentium III 933 MHz or higher	
		- Memory: 128 MB or higher	
		- HDD: 1.25 GB or higher	
		• Windows Vista(32bits/64bits)	
		- CPU: Pentium IV 3 GHz or higher	
		- Memory: 512 MB or higher	
		- HDD:15 GB or higher	
		• Windows 7(32bits/64bits)	
		- CPU: Pentium IV 1 GHz or higher	
		- Memory: 1 GB or higher	
		- HDD:16 GB or higher	

PC for	PC for U.NORMAL to print or	NIC: 10/100 Mbps * 1
U.NORM	scan or fax with TOE	_
AL		• Windows 2000
		- CPU: Pentium II 400 MHz or higher
		- Memory: 64 MB or higher
		- HDD: 0.6 GB or higher
		Windows XP
		- CPU: Pentium III 933 MHz or higher
		- Memory: 128 MB or higher
		- HDD: 1.5 GB or higher
		Windows 2003 Server
		- CPU: Pentium III 933 MHz or higher
		- Memory: 128 MB or higher
		- HDD: 1.25 GB or higher
		Windows Vista
		- CPU: Pentium IV 3 GHz or higher
		- Memory: 512 MB or higher
		- HDD:15 GB or higher
		• Windows 7
		- CPU: Pentium IV 1 GHz or higher
		- Memory: 1 GB or higher
		- HDD:16 GB or higher
		• Mac OS X
		- CPU: Power PC G4/G5, Intel Processors
		- Memory: 128 MB Macintosh based on Power PC
		- HDD: 1 GB or higher
		• Mac OS X 10.5
		- CPU: 867 MHz or Power PC G4/G5
		- Memory: 512 MB or higher
		- HDD: 1 GB or higher
		• Linux
		- CPU: Pentium IV 2.4 GHz or higher
		- Memory: 512 MB
		- HDD: 1 GB or higher

1.4.2.2 Non-TOE Software

Table 3: Non-TOE Software

Item	Objective	Specification
Web browser	Web browser that serves communication	Web browser
	among U.ADMINISTRATOR/U.NORMAL's	- Internet Explorer 7.0
	PC, and TOE.	- Internet Explorer 8.0
Printer driver	Printer driver application software for U.USER	PCL 6 Driver V3.10.79
	to install in their PC. U.NORMAL can	
	configure properties and start printing jobs	
	through this printer driver.	
SmarThru	SmarThru Office is an integrated management	SmarThru office V2.06.06
Office	application program. U.USER can install this	
	program on their PC, then edit scanned images	
	or send email through this program.	
Smart Panel	Smart Panel monitors the state of the MFP	SmartPanel V1.23.34
	connected to U.USER's PC. When an event	
	occurs, Smart Panel notifies U.USER of the	
	event.	

	- Toner Remaining Status, Paper Size, and	
	orientation information	
	- Several error status	
Scan Manager	Scan Manager receives scanned data from the	Scan Manager V2.00.26
	MFP and stores it in U.USER's PC.	_

1.4.3 Physical Scope

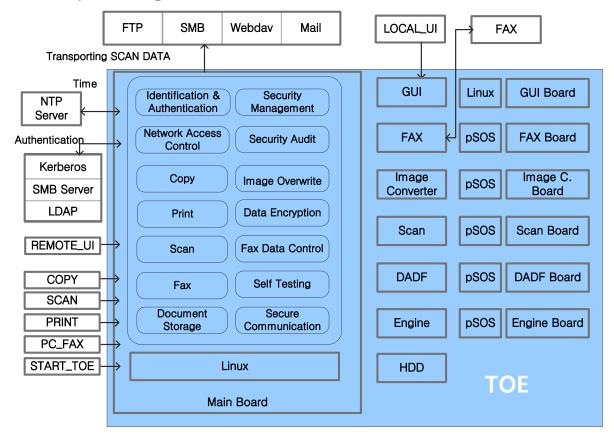


Figure 2: Physical Structure of MFP

The physical scope of the TOE is as follows:

1) The physical scope of the TOE consists of all hardware and firmware of the MFP.

2) Instructions

- CLX-9250 9350 9258 9358 Series Multi-Functional Printer Administrator's Guide
- SCX-8030 8040 8038 8048 Series Multi-Functional Printer Administrator's Guide
- CLX-9250 9350 9258 9358 Series Color Multi-Functional Printer User's Guide
- SCX-8030 8040 8038 8048 Series Multi-Functional Printer User's Guide
- CLX-9250 9350 9258 9358 Series Installation Guide
- SCX-8030 8040 8038 8048 Series Installation Guide

The versions of firmware which are included in the physical scope are as follows:

Table 4: Firmware version

Software Version	SCX-8030	SCX-8040	CLX-9250	CLX-9350
	SCX-8038	SCX-8048	CLX-9258	CLX-9358
Main Firmware	V11.11.01.04.CCC	V11.11.01.04.CCC	V11.11.01.15.CCC	V11.11.01.15.CCC

1.4.4 Logical Scope

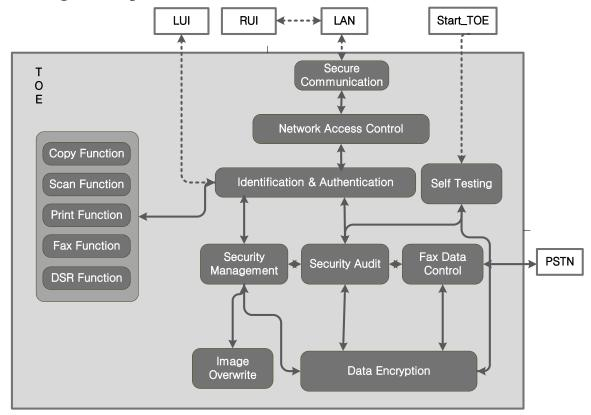


Figure 3: Logical Scope

1.4.4.1 TOE Security Functions

The following security functions are provided by the TOE:

Identification & Authentication (TSF_FIA)

The TOE can restrict U.USER from accessing the machine or application.

U.USER should be identified and authenticated by entering both ID and Password to access to the TOE management functions. If U.USER fails to login specific times, the system blocks the session of the U.USER during predefined duration.

U. ADMINISTRATOR can configure Identification & Authentication Policy by using LUI or RUI.

U. ADMINISTRATOR can also give specific permission for U.USER to only use certain feature of the machine.

The TOE provides the Custom Access Control & TOE Function Access Control based on the user role assigned to a user group ID by U.ADMINISTRATOR when U.NORMAL performs read/delete/modify operations on the data owned by U.NORMAL or when U.NORMAL accesses print/scan/copy/fax/document storage retrieval functions offered by the MFP.

The TOE shall terminate an interactive session after predefined time interval of user inactivity.

Network Access Control (TSF_NAC)

The MFP system including the TOE has a network interface card (network card) connected to an external network. The MFP system can send/receive data and MFP configuration information and thus is able to configure MFP settings.

There are a couple of methods to access and communicate with the MFP from outside of the TOE through the network, and the TOE manages all incoming packets via a network interface.

1) Protocol and Port Control:

The TOE can only allow protocols and ports configured by U.ADMINISTRATOR.

U.ADMINISTRATOR can configure this information via the LUI or RUI.

2) IP and Mac address filtering:

U.ADMINISTRATOR can make filtering rules for IPv4/IPv6 addresses and MAC addresses.

After that, packets are only allowed as per the IP filtering rule registered by U.ADMINISTRATOR.

Packets via MAC addresses registered by U.ADMINISTRATOR are not allowed.

Security Management (TSF_FMT)

The TOE accomplishes security management for the security function, TSF data, and security attribute.

Only U.ADMINISTRATOR can manage the security functions: security functions can be activated and deactivated by U.ADMINISTRATOR.

TSF data and their possible operations are specified by U.ADMINISTRATOR.

Security attributes can be operated by U.ADMINISTRATOR.

Security Audit Data (TSF_FAU)

The TOE creates an audit record security audit event including job log, security event log, and operation log.

Job log includes print, scan, copy, fax, and document storage and retrieval jobs.

Security event log includes authentication, log data access, and self testing.

Operation log includes enablement of each log function (job log, security event log) except for the operation log.

The audit data consist of the type of event, date and time of the event, success or failure, log out, access of log data, and enablement and disablement of the log function.

Only U.ADMINISTRATOR is authorized to view (or export) the audit data selectively but even U.ADMINISTRATOR shall not delete log data manually.

The TOE protects Security Audit Data stored on the hard disk drive. It prevents any unauthorized alteration to the Security Audit Data, and when each log events exceeds the maximum number, the TOE deletes the oldest stored audit records (10% of each log data) and generates an audit record of deletion.

Image Overwrite (TSF_IOW)

The TOE provides Image Overwrite functions that delete the stored file from the MFP's hard disk drive. The Image Overwrite function consists of Automatic Image Overwrite and Manual Image Overwrite. The TOE implements an Automatic Image Overwrite to overwrite temporary files created during the copying, printing, faxing and scanning(scan to e-mail, scan to FTP, scan to SMB, or scan to WebDAV task processes). Also, users can delete their own files stored in the TOE. The image overwrite security function can also be invoked manually only by U.ADMINISTRATOR (Manual Image Overwrite) through the LUI. Once invoked, the Manual Image Overwrite cancels all print and scan jobs, halts the printer interface (network), overwrites the contents of the reserved section on the hard disk according to the procedures set by U. ADMINISTRATOR, which are DoD 5200.28-M, Australian ACSI 33, German standard (VSITR) standard, and Custom. Then the main controller reboots. If there are any problems during overwriting, the Manual Image Overwrite job automatically restarts to overwrite the remaining area.

Data Encryption (TSF_NVE)

The TOE provides an encryption function during the data storage procedure and a decryption function in the process of accessing stored data from hard disk drive.

The TOE generates cryptographic keys (private key, public key, secure key) when the TOE is initialized at the first setout. Private and public keys are used for encrypting and decrypting secure key being stored in the EEPROM, and the secure key (256 bits) is used for encrypting and decrypting user data and TSF data that is stored on the HDD. Access to this key is not allowed to any U.USER including U.ADMINISTRATOR.

The TSF shall destroy cryptographic keys in accordance with overwriting a used cryptographic key with a newly generated cryptographic key when a used cryptographic key is broken.

Before storing temporary data, document data, and system data on the HDD of the MFP, the TOE encrypts the data using AES 256 algorithm and cryptographic key.

When accessing stored data, the TOE decrypts the data using the same algorithm and key.

Therefore, the TOE protects data from unauthorized reading and falsification even if the HDD is stolen.

Fax Data Control (TSF_FLW)

In the TOE, the memory areas for the fax board and for the network port on the main controller board are separated. If the received fax data includes malicious content, it may threaten the TOE asset such as the TOE itself or internal network components. To prevent this kind of threat, the TOE inspects whether the received fax image is standardized with MMR, MR, or MH of T.4 specification or not before forwarding the received fax image to email or SMB/FTP/WebDAV. When the data is considered to be safe, the memory copy continues from the fax memory area to network memory area. The fax data in network memory is transmitted using SMTP, SMB, FTP, WebDAV servers through the internal network. U. ADMINISTRATOR can restrict this forwarding function. When non-standardized format data are discovered, the TOE destroys the fax image. Fax security functions follow the Information Flow policy.

Self Testing (TSF_STE)

The TOE goes through self testing procedure on each initial system boot examining.

U.ADMINISTRATOR can enable the self tests for TSF function, TSF data, TSF executable code.

Self testing executes TSF function to verify the correct operation of TSF function.

And the TOE verifies the integrity of TSF data and all of TSF executable code by the self testing.

Secure Communication (TSF_SCO)

The TOE also provides secure communication between the TOE and the other trusted IT product to protect communicated data from modification or disclosure by IPSEC.

The external network which connected without IPSEC shall not be allowed to communicate with MFP.

Evaluated Configuration

- No additional Java applications are loaded into the MFP by Administrators. These applications are referred to as XOA applications in end user documentation.
- Local Authentication method requires to be set both User ID and Password.
- Local Authentication method requires to be set Strong Password Policy following below;
- * A minimum of 9 characters
- * At least 1 alphabetical letter, at least 1 number, at least 1 special character (#, \$, +, etc.)
- * Authentication attempts shall be set below 5

1.4.4.2 MFP Basic Functions

Printing Function: producing a hardcopy document from its electronic form

Scanning Function: producing an electronic document from its hardcopy form

Copying Function: duplicating a hardcopy document

Faxing Function: scanning documents in hardcopy form and transmitting them in electronic form over telephone lines and receiving documents in electronic form over telephone lines and printing them in hardcopy form

Document storage and retrieval Function: storing an electronic document during one document processing job for access during one or more subsequent document processing jobs, and retrieving an electronic document that was stored during a previous document processing job

Shared-medium Interfaces: transmitting or receiving User Data or TSF Data between the HCD and external devices over communications media which, in conventional practice, is or can be simultaneously accessed by multiple users

1.5 Conventions

This section describes the conventions used to denote Common Criteria (CC) operations on security functional components and to distinguish text with special meaning. The notation, formatting, and conventions used in this ST are largely consistent with those used in the CC. Four presentation choices are discussed here.

Refinement

The refinement operation is used to add detail to a requirement, and, thus, further restricts a requirement. Refinement of security requirements is denoted by **bold text.**

Selection

The selection operation is used to select one or more options provided by the CC in stating a requirement. Selections are denoted by *underlined italicized text*.

• Assignment

The assignment operation is used to assign a specific value to an unspecified parameter such as the length of a password. Showing the value in square brackets [assignment_value(s)] indicates an assignment.

• Iteration

Iterated functional components are given unique identifiers by appending to the component name, short name, and functional element name from the CC an iteration number inside parenthesis, for example, FIA_AFL.1 (1) and FIA_AFL.1 (2).

The following is notational conventions used by the PP:

• The following prefixes in Table 5 are used to indicate different entity types:

Table 5: Notational Prefix Conventions

Prefix	Type of Entity
U.	User
D.	Data
F.	Function
T.	Threat
P.	Policy
A.	Assumption
O.	Objective
OE.	Environmental objective
+	Security attribute

The following is an additional convention used to denote this Security Target:

Application Note

Application note clarifies the definition of requirement. It also can be used when an additional statement except for the four presentations previously mentioned. Application notes are denoted by <u>underlined text</u>.

1.6 Terms and Definitions

Basically, this security target shall follow the terms and definitions specified in common criteria and the protection profile. They will not be additionally described in this document.

Network Scan Service

This is a service that transmits scanned data to a PC on an internal network, email, or FTP server through the network. It includes scan-to-email, scan-to-FTP, scan-to-SMB, or scan-to-WebDAV.

LUI, Local User Interface

Interface for general users or system administrators to access, use, or manage the MFP directly.

Secure printing

When a user stores files in an MFP from a remote client PC, the user must set secure printing configuration and assign a PIN to the file. Then the user can access to the file by entering the PIN through the LUI of the MFP.

Preserved file

To store a file on the hard disk drive of TOE, two types are provided: Public and Secured. When a user stores a document as Public, all users can access and use the file. A file stored as Secured can only be accessed by the user who stored the file. When storing a file as Secured, the user must set a PIN required to access the file. Then the file can only be accessed by entering the PIN.

Multi-Function Printer, MFP

MFP is a machine that incorporates the functionality of multiple devices (copy, print, scan, or fax) in one.

Human User

User who only refers to a human being

Manual Image Overwrite

The Manual Image Overwrite function overwrites all stored files, including image files and preserved files on the hard disk drive, and the function should only be manually performed by a local administrator through the LUI. The image data is completely overwritten $1 \sim 9$ times by using DoD 5200.28-M, Australian ACSI 33, VSITR (German standard) standard, and Custom setting methods.

Scan-to-server

This is a function that transmits scanned data to a remote server from the LUI. Only authorized network scan service users can use this function.

Scan-to-email

This is a function that transmits scanned data to a remote email server from the LUI. Only authorized network scan service users can use this function.

System Administrator

This is an authorized user who manages the TOE. System administrator manages the TOE through LUI and RUI. The main roles are to configure system information and check MFP status for general use. The other roles for security service are enable/disable Automatic Image Overwrite / Manual Image Overwrite for security, start/stop Manual Image Overwrite, change Password. The main roles are to create/change/delete the information of scan manager service users, manage/change administrator's ID and password, enable/disable the security audit function, and download security audit logs.

Image Overwrite

This is a function to delete all stored files on the hard disk drive. There are two kinds of image overwriting: Automatic Image Overwrite and Manual Image Overwrite.

RUI, Remote UI, Remote User Interface

Interface for general users or system administrators to access, use, or manage the MFP through a web service.

Image file

Temporarily stored file that is created during scan, copy, or fax job processing.

Stored file

Every file stored on the hard disk drive. It includes image files and preserved files.

Automatic Image Overwrite

The Automatic Image Overwrite automatically carries out overwriting operations on temporary image files at the end of each job such as copy, scan, scan-to-email, scan-to-FTP, scan-to-SMB, or scan-to-WebDAV. Or the Automatic Image Overwrite overwrites the files on the hard disk drive when a user initiates a delete operation.

FAX

This is a function that transmits data scanned in the MFP through a fax line and receives fax data directly from a fax line on the MFP.

Fax image

The data received or transmitted through a fax line

DoD 5200.28-M

DoD 5200.28-M is an image overwriting standard that Department of Defense recommends. The image data in a storage device is completely overwritten three times with overwriting '0x35' the first time, then '0xCA' the second time, and finally overwriting '0x97'.

Australlian ACSI 33

The Australian Government Information and Communications Technology Security Manual (also known as ACSI 33) has been developed by the Defence Signals Directorate (DSD) to provide policies and guidance to Australian Government agencies on how to protect their Information Technology, and Communications systems.

The Protective Security Manual, issued by the Attorney-General's Department, provides guidance on protective security policies, principles, standards, and procedures to be followed by all Australian Government agencies for the protection of official resources.

VSITR

The German Federal office for IT Security released the VSITR standard, which overwrites the hard drive with 7 passes. For the first 6 passes, each overwrite reverses the bit pattern of the previous pass, inverting the bits in order to destabilize the remnants of data that may exist on the edges of the track of the disk to which the data is written. The final pass

amplifies the effect, overwriting the entire disk with "01010101": this is widely considered to be a secure method of erasing data.

T.4

Data compression specification for fax transmissions by ITU-T (International Telecommunication Union).

MH

Abbreviation of Modified Huffman coding. This is an encoding method to compress for storing TIFF type files. It is mainly used for fax transmission.

MR

Abbreviation of Modified Relative Element Address Designate MH coding.

MMR

Abbreviation of Modified Modified Relative Element Address Designate MH coding. More advanced type than MR coding.

1.7 Acronyms

This section defines the meanings of acronyms used throughout this Security Target (ST) document.

Table 6: Acronyms

	Definition	
CC	Common Criteria for Information Technology Security Evaluation	
CEM	Common Methodology for Information Technology Security Evaluation	
EAL	Evaluation Assurance Level	
HDD	Hard Disk Drive	
ISO	International Standards Organization	
IT	Information Technology	
LUI	Local User Interface	
MFP	Multi-Function Peripheral	
OSP	Organizational Security Policy	
PP	Protection Profile	

PPM	Pages Per Minute	
PSTN	Public Switched Telephone Network	
SAR	Security Assurance Requirement	
SFP	Security Function Policy	
SFR	Security Functional Requirement	
ST	Security Target	
TOE	Target of Evaluation	
TSF	TOE Security Functionality	
UI	User Interface	
RUI, Remote UI	Remote User Interface	
MMR	Modified Modified READ coding	
MR	Modified READ Coding	
МН	Modified Huffman coding	

1.8 Organization

Chapter 1 introduces the overview of Security Target, which includes references of Security Target, reference of the TOE, the TOE overview, and the TOE description.

Chapter 2 includes conformance claims on the Common Criteria, Protection Profile, package, and provides a rationale on the claims.

Chapter 3 defines security problems based on the TOE, security threats, security policies of the organization, and assumptions from the TOE or the TOE operational environment point of view.

Chapter 4 describes TOE security objectives for corresponding with recognized threats, performing the security policy of the organization, and supporting the assumptions. It also describes security objectives about the TOE operational environment.

Chapter 5 describes the extended component definition.

Chapter 6 describes security functional requirements and security assurance requirements that satisfy the security objectives.

Chapter 7 describes how the TOE satisfies the security functional requirements.

2 Conformance Claims

This chapter describes how the Security Target conforms to the Common Criteria, Protection Profile and Package.

2.1 Conformance to Common Criteria

This Security Target conforms to the following Common Criteria:

Common Criteria Identification

- Common Criteria for information Technology Security Evaluation, Part 1: Introduction and general model, version 3.1r3, 2009. 7, CCMB-2009-07-001
- Common Criteria for Information Technology Security Evaluation, Part 2: SFR (Security Functional Requirement), version 3.1r3, 2009. 7, CCMB-2009-07-002
- Common Criteria for Information Technology Security Evaluation, Part 3: SAR (Security Assurance Requirement), version 3.1r3, 2009. 7, CCMB-2009-07-003

Common Criteria Conformance

- Common Criteria for Information Technology Security Evaluation, Part 2 extended
- Common Criteria for Information Technology Security Evaluation, Part 3 conformant

2.2 Conformance to Protection Profiles

This Security Target conforms to the following Protection Profile:

Protection Profile Identification

 IEEE Std 2600.1-2009 Version 1.0 (CCEVS-VR-VID10340-2009, June 12, 2009) as known as U.S. Government Protection Profile for Hardcopy Devices in Basic Robustness Environments [PP]

Protection Profile Conformance

- IEEE Std 2600.1-2009 Version 1.0 "demonstrable conformance"
 - 2600.1-PP, Protection Profile for Hardcopy Devices, Operational Environment A
 - 2600.1-PRT, SFR Package for Hardcopy Device Print Functions, Operational Environment A
 - 2600.1-SCN, SFR Package for Hardcopy Device Scan Functions, Operational Environment A
 - 2600.1-CPY, SFR Package for Hardcopy Device Copy Functions, Operational Environment A
 - 2600.1-FAX, SFR Package for Hardcopy Device Fax Functions, Operational Environment A
 - 2600.1-DSR, SFR Package for Hardcopy Device Document Storage and Retrieval (DSR) Functions, Operational Environment A
 - 2600.1-SMI, SFR Package for Hardcopy Device Shared-medium Interface Functions, Operational Environment A

2.3 Conformance to Packages

This Security Target conforms to the following Package.

- Assurance Package: EAL3 augmented by ALC_FLR.2
- 2600.1-PRT, SFR Package conformant
- 2600.1-SCN, SFR Package conformant
- 2600.1-CPY, SFR Package conformant
- 2600.1-FAX, SFR Package conformant
- 2600.1-DSR, SFR Package conformant
- 2600.1-SMI, SFR Package conformant

2.4 Conformance Claim Rationale

Protection Profile conformance method: "Demonstrable Conformance to the Security Problem Definition (APE_SPD), Security Objectives (APE_OBJ), Extended Components Definitions (APE_ECD), and the Common Security Functional Requirements (APE_REQ)"

[Note] This ST must provide adequate rationale to demonstrate that the ST is "equivalent or more restrictive" than the PP to which this ST is claiming conformance.

The PP conformance claim rationale is as follows:

2.4.1 Security Problem Definition Related Conformance Claim Rationale

The security problem related conformance claim rationale is as shown in Table 7, Table 8 and Table 9 below:

Table 7: Security Problem Definition Related Conformance Claim Rationale - Threats

Threat	Rationale
T.DOC.DIS	Equal to the PP: the threats in this ST are defined the same as the PP. Therefore, it satisfies the "demonstrable conformance".
T.DOC.ALT	11. Therefore, it satisfies the demonstratic comormance.
T.FUNC.ALT	
T.PROT.ALT	
T.CONF.DIS	
T.CONF.ALT	

Threat	Rationale	
T.FAX.MAL	The threats are additionally defined in this ST and enforce security functionality of TOE. It satisfies the "demonstra	
T.DATA.MAL	conformance".	

Table 8: Security Problems Definition Related Conformance Claim Rationale
- Organizational Security Policies

Organizational Security Policy	Rationale	
P.USER.AUTHORIZATION	Equal to the PP: the security policies in this ST are defined the same as the PP. Therefore, it satisfies the "demonstrable	
P.SOFTWARE.VERIFICATION	conformance".	
P.AUDIT.LOGGING		
P.INTERFACE.MANAGEMENT		

Table 9: Security Problems Definition Related Conformance Claim Rationale - Assumptions

Assumption	Rationale	
A.ACCESS.MANAGED	Equal to the PP: the assumptions in this ST are defined the same as the PP. Therefore, it satisfies	
A.USER.TRAINING	the "demonstrable conformance".	
A.ADMIN.TRAINING		
A.ADMIN.TRUST		
A.NETWORK.TRUST	The assumptions that should be satisfied in this	
A.AUTH_SERVER.SECURE	TOE environment are additionally defined in this ST. It satisfies the "demonstrable conformance".	
A.EXT_SERVER.SECURE		
A.IPSEC_EXT.SERVER		

2.4.2 Security Objectives Related Conformance Claim Rationale

The security objectives related conformance claim rationale is as shown in Table 10 and Table 11 below:

Table 10: Security Objectives Related Conformance Claim Rationale
- Security Objectives for the TOE

Security Objectives for TOE	Rationale
O.DOC.NO_DIS	Equal to the PP: the security objectives in this ST are defined the same as the PP. Therefore, it satisfies the "demonstrable
O.DOC.NO_ALT	conformance".
O.FUNC.NO_ALT	
O.PROT.NO_ALT	
O.CONF.NO_DIS	
O.CONF.NO_ALT	
O.USER.AUTHORIZED	
O.INTERFACE.MANAGED	
O.SOFTWARE.VERIFIED	
O.AUDIT.LOGGED	
O.DATA.ENCRYPTED	The security objectives are additionally defined in this ST. Therefore, it enforces the security functionality of the TOE. It
O.DATA.OVERWRITTEN	satisfies the "demonstrable conformance".
O.AUDIT_STORAGE.PROTECTED	
O.AUDIT_ACCESS.AUTHORIZED	
O.FAX_DATA.FORMAT	
O.INFO.FLOW_CONTROLED	
O.TIME_STAMP.RELIABLE	

Table 11: Security Objectives related Conformance Claim Rationale
- Security Objectives for the Operational Environment

Security Objectives for Operational Environment	Rationale
OE.PHYSICAL.MANAGED	Equal to the PP: the security objectives in this ST are defined the same as the PP. Therefore, it satisfies the "demonstrable conformance".
OE.USER.AUTHORIZED	
OE.USER.TRAINED	
OE.ADMIN.TRAINED	
OE.ADMIN.TRUSTED	

Security Objectives for Operational Environment	Rationale	
OE.AUDIT.REVIEWED		
OE.AUDIT_STORAGE.PROTECTED		
OE.AUDIT_ACCESS.AUTHORIZED		
OE.INTERFACE.MANAGED		
OE.NETWORK.TRUST	Additionally defined in this ST and these security	
OE.AUTH_SERVER.SECURE	 objectives for operational environment enhanced the security of the operational environment of the TOE. It satisfies the "demonstrable conformance". 	
OE.EXT_SERVER.SECURE		
OE.IPSEC_EXT.SERVER		

2.4.3 Security Functional Requirements related Conformance Claim Rationale

The security functional requirements related conformance claim rationale is as shown in Table 12 below:

Table 12: Security Functional Requirements related Conformance Claim Rationale

Category	PP SFR	ST SFR	Rationale
Common Requirements from the PP	FAU_GEN.1	FAU_GEN.1	Equal to the PP: in this ST, the
the FF	FAU_GEN.2	FAU_GEN.2	operations allowed in the PP on SFR
	FDP_ACC.1(a)	FDP_ACC.1(1)	were performed. It satisfies the
	FDP_ACC.1(b)	FDP_ACC.1(2)	"demonstrable conformance".
	FDP_ACF.1(a)	FDP_ACF.1(1)	
	FDP_ACF.1(b)	FDP_ACF.1(2)	
	FDP_RIP.1	FDP_RIP.1	
	FIA_ATD.1	FIA_ATD.1	
	FIA_UAU.2	FIA_UAU.2	
	FIA_UID.2	FIA_UID.2	
	FIA_USB.1	FIA_USB.1	
	FMT_MSA.1(a)(b)	FMT_MSA.1	
	FMT_MSA.3(a)(b)	FMT_MSA.3(1)(2)	

Category	PP SFR	ST SFR	Rationale
	FMT_MTD.1	FMT_MTD.1	
	FMT_SMF.1	FMT_SMF.1	
	FMT_SMR.1	FMT_SMR.1	
	FPT_TST.1	FPT_TST.1	
	FTA_SSL.3	FTA_SSL.3	
	FPT_STM.1	FPT_STM.1	
PRT Package Requirements from the PP	FDP_ACC.1	FDP_ACC.1(1)(2)	Equal to the PP: in
from the PP	FDP_ACF.1	FDP_ACF.1(1)(2)	this ST, the operations allowed in the PP on SFR
SCN Package Requirements	FDP_ACC.1	FDP_ACC.1(1)(2)	were performed. It satisfies the
from the PP	FDP_ACF.1	FDP_ACF.1(1)(2)	"demonstrable conformance".
CPY Package Requirements from the PP	FDP_ACC.1	FDP_ACC.1(1)(2)	
from the PP	FDP_ACF.1	FDP_ACF.1(1)(2)	
FAX Package Requirements from the PP	FDP_ACC.1	FDP_ACC.1(1)(2)	
from the PP	FDP_ACF.1	FDP_ACF.1(1)(2)	
DSR Package Requirements from the PP	FDP_ACC.1	FDP_ACC.1(1)(2)	
from the PP	FDP_ACF.1	FDP_ACF.1(1)(2)	
SMI Package Requirements from the PP	FAU_GEN.1	FAU_GEN.1	
from the PP	FPT_FDI_EXP.1	FPT_FDI_EXP.1	
	FTP_ITC.1	FTP_ITC.1	
Addition	-	FAU_SAR.1	These SFRs do not exist in PP. We
	-	FAU_SAR.2	added SFRs. Therefore, it
	-	FAU_SEL.1	satisfies the "demonstrable
	-	FAU_STG.1	conformance" since we enforce the
	-	FAU_STG.4	SFRs.
		FCS_CKM.1(1)(2)	
	-	FCS_CKM.4(1)(2)	
	-	FCS_COP.1(1)(2)	

Category	PP SFR	ST SFR	Rationale
	-	FIA_AFL.1	
	-	FIA_UAU.7	
	-	FDP_ETC.1	
	-	FDP_IFC.1(1)(2)(3)(4)	
	-	FDP_IFF.1(1)(2)(3)(4)	
	-	FMT_MOF.1	

2.4.4 Security Assurance Requirements related Conformance Claim Rationale

The security assurance requirements related conformance claim rationale is as shown in Table 13 below:

Table 14: Security Assurance Requirements related Conformance Claim Rationale

PP SAR	ST SAR	Rationale
Assurance Package: EAL3 augmented by ALC_FLR.2	Assurance Package: EAL3 augmented by ALC_FLR.2	Equal to the PP. Therefore, it satisfies the "demonstrable conformance".

2.4.5 TOE type related Conformance Claim Rationale

This section demonstrates that the TOE type is consistent with the TOE type in the PPs for which conformance is being claimed.

TOE Type [PP]	ТОЕ Туре	Rationale
The Hardcopy Devices (HCDs) considered in this Protection Profile are used for the purpose of converting hardcopy documents into digital form (scanning), converting digital documents into hardcopy form (printing), transmitting hardcopy documents over telephone lines (faxing), or duplicating hardcopy documents (copying). Hardcopy documents are commonly in paper form, but they can also take other forms, such as positive or negative transparencies or film.	The TOE is MFPs (Multi-Function Peripherals) as an IT product	The TOE controls the operation of the whole MFP including copy, print, scan, and fax jobs on the MFP controller. Therefore, the TOE type is consistent with the PP, and satisfies the "demonstrable conformance".

3 Security Problem Definition

This chapter defines assumptions, organizational security policies, and threats intended for the TOE and TOE operational environments to manage.

3.1 Threats agents

The threats agents are users that can adversely access the internal asset or harm the internal asset in an abnormal way. The threats have an attacker possessing a basic attack potential, standard equipment, and motive. The threats that are described in this chapter will be resolved by security objectives in chapter 4.

The following are the threat agents defined in this ST:

- Persons who are not permitted to use the TOE who may attempt to use the TOE.
- Persons who are authorized to use the TOE who may attempt to use TOE functions for which they are not authorized.
- Persons who are authorized to use the TOE who may attempt to access data in ways for which they are not authorized.
- Persons who unintentionally cause a software malfunction that may expose the TOE to unanticipated threats.

3.1.1 Threats to TOE Assets

The threats taken from the PP and addition to PP to which this Security Target conforms are as shown in Table 15 and Table 16 (Refer to chapter 6 about affected asset):

Table 15: Threats to User Data for the TOE

Threats	Affected Asset	Description
T.DOC.DIS	D.DOC	User Document Data may be disclosed to unauthorized persons
T.DOC.ALT	D.DOC	User Document Data may be altered by unauthorized persons
T.FUNC.ALT	D.FUNC	User Function Data may be altered by unauthorized persons
T.FAX.MAL	D.FUNC	The malicious fax data may be inflowing into the TOE by threats
T.DATA.MAL	TOE	The malicious data may be inflowing into the internal network of the TOE by threats.

Table 16: Threats to TSF Data for the TOE

Threats	Affected Asset	Description
T.PROT.ALT	D.PROT	TSF Protected Data may be altered by unauthorized persons
T.CONF.DIS	D.CONF	TSF Confidential Data may be disclosed to unauthorized persons

Threats	Affected Asset	Description
T.CONF.ALT	D.CONF	TSF Confidential Data may be altered by unauthorized persons

3.2 Organizational Security Policies

This chapter describes the Organizational Security Policies (OSPs) that apply to the TOE. OSPs are used to provide a basis for Security Objectives that are commonly desired by TOE Owners in this operational environment but for which it is not practical to universally define the assets being protected or the threats to those assets.

This Security Target conforms to all organizational security policies mentioned in the PP. There are no additional organizational security policies in this Security Target.

Table 17: Organizational Security Policies

Name	Definition
P.USER.AUTHORIZATION	To preserve operational accountability and security, Users will be authorized to use the TOE only as permitted by the TOE Owner.
P.SOFTWARE.VERIFICATION	To detect corruption of the executable code in the TSF, procedures will exist to self-verify executable code in the TSF.
P.AUDIT.LOGGING	To preserve operational accountability and security, records that provide an audit trail of TOE use and security-relevant events will be created, maintained, and protected from unauthorized disclosure or alteration, and will be reviewed by authorized personnel.
P.INTERFACE.MANAGEMENT	To prevent unauthorized use of the external interfaces of the TOE, operation of those interfaces will be controlled by the TOE and its IT environment.

3.3 Assumptions

The following conditions are assumed to exist in the operational environment of the TOE.

This Security Target conforms to all assumptions in the PP.

3.3.1 Assumptions for the TOE

The assumptions taken from the PP to which this Security Target conforms are as shown in the following Table 18.

Table 18: Assumptions for the TOE

Assumption	Definition
------------	------------

Assumption	Definition
A.ACCESS.MANAGED	The TOE is located in a restricted or monitored environment that provides protection from unmanaged access to the physical components and data interfaces of the TOE.
A.USER.TRAINING	TOE Users are aware of the security policies and procedures of their organization and are trained and competent to follow those policies and procedures.
A.ADMIN.TRAINING	Administrators are aware of the security policies and procedures of their organization, are trained and competent to follow the manufacturer's guidance and documentation, and to correctly configure and operate the TOE in accordance with those policies and procedures.
A.ADMIN.TRUST	Administrators do not use their privileged access rights for malicious purposes.

3.3.2 Assumptions for the TOE (Additional)

The assumptions for the TOE additionally defined are as follows:

Table 19: Assumptions for the TOE (Additional)

Objective	Definition
A.NETWORK.TRUST	A firewall is installed between the internal network and the external network to protect the TOE from intrusion from outside.
A.AUTH_SERVER.SECURE	The authentication servers (i.e. LDAP, Kerberos, and SMB Server) provide a secure remote authentication for U.NORMAL.
A.EXT_SERVER.SECURE	The storage servers (FTP, SMB, WebDAV, and mail servers) that store fax and scan data transmitted from the TOE are managed securely.
A.IPSEC_EXT.SERVER	All of the external servers(NTP, Storage, Authentication Server) that connected with the TOE via network supports IPSEC Protocol using IPv4/IPv6

4 Security Objectives

The security objectives are categorized into two parts:

- The security objectives for the TOE are to meet the goal to counter all threats and enforce all organizational security policies defined in this ST.
- The security objectives for the operational environment are based on technical/ procedural measures supported by the IT environment and the non-IT environment for the TOE to provide the security functionalities correctly.

4.1 Security Objectives for the TOE

This section identifies and describes the security objectives for the TOE. This Security Target takes all the security objectives for the TOE from the PP.

4.1.1 Security Objectives for the TOE

This section describes the Security Objectives that the TOE shall fulfill. They are completely the same as the PP.

Table 20: Security Objectives for the TOE

Objective	Definition
O.DOC.NO_DIS	The TOE shall protect User Document Data from unauthorized disclosure.
O.DOC.NO_ALT	The TOE shall protect User Document Data from unauthorized alteration.
O.FUNC.NO_ALT	The TOE shall protect User Function Data from unauthorized alteration.
O.PROT.NO_ALT	The TOE shall protect TSF Protected Data from unauthorized alteration.
O.CONF.NO_DIS	The TOE shall protect TSF Confidential Data from unauthorized disclosure.
O.CONF.NO_ALT	The TOE shall protect TSF Confidential Data from unauthorized alteration.
O.USER.AUTHORIZED	The TOE shall require identification and authentication of Users and shall ensure that Users are authorized in accordance with security policies before allowing them to use the TOE.
O.INTERFACE.MANAGED	The TOE shall manage the operation of external interfaces in accordance with security policies.
O.SOFTWARE.VERIFIED	The TOE shall provide procedures to self-verify executable code in the TSF.
O.AUDIT.LOGGED	The TOE shall create and maintain a log of TOE use and security-relevant events and prevent its unauthorized disclosure or alteration.

4.1.2 Security Objectives for the TOE (Additional)

The security objectives for the TOE additionally defined are as follows:

Table 21: Security Objectives for the TOE (Additional)

Objective	Definition
O.AUDIT_STORAGE.PROTECTED	The TOE shall protect audit records from unauthorized access, deletion and modification.
O.AUDIT_ACCESS.AUTHORIZED	The TOE shall allow access to audit records only by authorized persons.
O.DATA.ENCRYPTED	The TOE shall encrypt the data to be stored on the HDD so that they cannot be analyzed even if retrieved.
O.DATA.OVERWRITTEN	The TOE shall provide image overwrite to protect the used document data on the HDD from being recovered.
O. FAX_DATA.FORMAT	The TOE shall block incoming fax data if received fax data does not qualify as a fax image standard.
O.INFO.FLOW_CONTROLED	The TOE shall control inflowing information data that are not allowed from external networks.
O.TIME_STAMP.RELIABLE	The TOE shall provides a reliable time stamp for recording correct security audit log entries

4.2 Security Objectives for Operational Environment

This section describes the Security Objectives that must be fulfilled by technical and procedural measures in the operational environment of the TOE. This Security Target conforms to the security objectives for the operational environment included in the PP.

4.2.1 Security Objectives for Operational Environment

The security objectives for the operational environment taken from the PP to which this Security Target conforms are as shown in the following Table 22 (they are completely the same as the PP):

Table 22: Security Objectives for Operational Environment

Objective	Definition
OE.AUDIT_STORAGE.PROTECTED	If audit records are exported from the TOE to another trusted IT product, the TOE Owner shall ensure that those records are protected from unauthorized access, deletion, and modification.
OE.AUDIT_ACCESS.AUTHORIZED	If audit records generated by the TOE are exported from the TOE to another trusted IT product, the TOE Owner shall ensure that those

Objective	Definition
	records can be accessed in order to detect potential security violations and only by authorized persons.
OE.INTERFACE.MANAGED	The IT environment shall provide protection from unmanaged access to TOE external interfaces.
OE.PHYSICAL.MANAGED	The TOE shall be placed in a secure or monitored area that provides protection from unmanaged physical access to the TOE.
OE.USER.AUTHORIZED	The TOE Owner shall grant permission to Users to be authorized to use the TOE according to the security policies and procedures of their organization.
OE.USER.TRAINED	The TOE Owner shall ensure that TOE Administrators are aware of the security policies and procedures of their organization and have the training and competency to follow those policies and procedures.
OE.ADMIN.TRAINED	The TOE Owner shall ensure that TOE Administrators are aware of the security policies and procedures of their organization; have the training, competency, and time to follow the manufacturer's guidance and documentation; and correctly configure and operate the TOE in accordance with those policies and procedures.
OE.ADMIN.TRUSTED	The TOE Owner shall establish trust that TOE Administrators will not use their privileged access rights for malicious purposes.
OE.AUDIT.REVIEWED	The TOE Owner shall ensure that audit logs are reviewed at appropriate intervals for security violations or unusual patterns of activity.

4.2.2 Security Objectives for Operational Environment (Additional)

The security objectives for operational environments additionally defined are as follows:

Table 23: Security Objectives for the IT Environment

Objective	Definition
OE.NETWORK.TRUST	A firewall system shall be installed between the internal network and external networks to protect the TOE from intrusion from outside.
OE.AUTH_SERVER.SECURE	The authentication servers (LDAP, Kerberos, and SMB Servers) shall provide secure remote authentication for U.NORMAL.
OE.EXT_SERVER.SECURE	The storage servers (FTP server, WebDAV, and mail servers) that store fax and scan data transmitted from the TOE shall be managed securely.
OE.IPSEC_EXT.SERVER	All of the external servers (NTP, Storage, Authentication Server) that connected with the TOE via network shall provide secure channel via IPSEC.

4.3 Security Objectives Rationale

This section demonstrates that each threat, organizational security policy, and assumption is mitigated by at least one security objective and that those security objectives counter the threats, enforce the policies, and uphold the assumptions. Table 24 shows the correspondences of security objectives, assumptions, threats, and organizational security policies. Table 25 shows that each security problem is covered by the defined security objectives.

Table 24: Completeness of Security Objectives

Threats/ Policies/ Assumptions	O.DOC.NO_DIS	O.DOC.NO_ALT	O.FUNC.NO_ALT	O.PROT.NO_ALT	O.CONF.NO_DIS	O.CONF.NO_ALT	O.USER.AUTHORIZED	OE.USER.AUTHORIZED	O.SOFTWARE.VERIFIED	O.AUDIT.LOGGED	O.AUDIT_STORAGE.PROTECTED	O.AUDIT_ACCESS.AUTHORIZED	O.DATA.ENCRYPTED	O.DATA.OVERWRITTEN	O.FAX.DATA.FORMAT	O.INFO.FLOW_CONTROLED	O.TIME_STAMP.RELIABLE	OE.AUDIT.REVIEWED	O.INTERFACE.MANAGED	OE.PHYSICAL.MANAGED	OE.INTERFACE.MANAGED	OE.ADMIN.TRAINED	OE.ADMIN.TRUSTED	OE.USER.TRAINED	OE.AUDIT_STORAGE.PROTECTED	OE.AUDIT_ACCESS.AUTHORIZED	OE.NETWORK.TRUST	OE.AUTH_SERVER.SECURE	OE.EXT_SERVER.SECURE	OE.IPSEC_EXT.SERVER
T.DOC.DIS	✓						✓	✓					1	✓																\vdash
T.DOC.ALT		√					√	✓																						П
T.FUNC.ALT			✓				✓	✓																						
T.FAX.MAL															✓															
T.PROT.ALT				✓			✓	✓																						
T.CONF.DIS					✓		✓	\					✓	✓																
T.CONF.ALT						✓	✓	✓																						
T.DATA.MAL																✓														Ш
P.USER.AUTHORI ZATION							\	\																						
P.SOFTWARE.VER IFICATION									✓																					
P.AUDIT.LOGGIN G										✓	✓	✓					✓	✓							✓	✓				
P.INTERFACE.																			_											\vdash
MANAGEMENT																			✓		✓									
A.ACCESS.MANA GED																				✓										
A.ADMIN.TRAINI NG																						✓								
A.ADMIN.TRUST																							√							\Box
A.USER.TRAININ G																								✓						
A.NETWORK.TRU ST																											✓			
A.AUTH_SERVER.																												✓		
SECURE SERVER S																													✓	Щ
A.EXT_SERVER.S ECURE																													Y	

A.IPSEC_EXT.SE															✓
RVER															

Table 25: Sufficiency of Security Objectives

Threats, Policies, and Assumptions	Summary	Objectives and Rationale
T.DOC.DIS	User Document Data may be	O.DATA.ENCRYPTED protects D.DOC from
	disclosed to unauthorized persons	unauthorized disclosure
		O.DATA.OVERWRITTEN protects D.DOC
		from unauthorized disclosure
		O.DOC.NO_DIS protects D.DOC from
		unauthorized disclosure
		O.USER.AUTHORIZED establishes user
		identification and authentication as the basis for
		authorization
		OE.USER.AUTHORIZED establishes
		responsibility of the TOE Owner to appropriately
mpog vym		grant authorization
T.DOC.ALT	User Document Data may be	O.DOC.NO_ALT protects D.DOC from
	altered by unauthorized persons	unauthorized alteration
		O.USER.AUTHORIZED establishes user
		identification and authentication as the basis for
		authorization
		OE.USER.AUTHORIZED establishes
		responsibility of the TOE Owner to appropriately
T.FUNC.ALT	Hear Function Data may be	grant authorization O.FUNC.NO_ALT protects D.FUNC from
1.FUNC.AL1	User Function Data may be altered by unauthorized persons	unauthorized alteration
	aftered by unauthorized persons	O.USER.AUTHORIZED establishes user
		identification and authentication as the basis for
		authorization
		OE.USER.AUTHORIZED establishes
		responsibility of the TOE Owner to appropriately
		grant authorization
T. FAX.MAL	D.FUNC may be affected by	O. FAX.DATA.FORMAT protect D.FUNC from
	malicious fax-input data.	malicious data through a fax line
T.PROT.ALT	TSF Protected Data may be	O.PROT.NO_ALT protects D.PROT from
	altered by unauthorized persons	unauthorized alteration
		O.USER.AUTHORIZED establishes user
		identification and authentication as the basis for
		authorization
		OE.USER.AUTHORIZED establishes
		responsibility of the TOE Owner to appropriately
		grant authorization
T.CONF.DIS	TSF Confidential Data may be	O.DATA.ENCRYPTED protects TSF data from
	disclosed to unauthorized persons	unauthorized disclosure
		O.DATA.OVERWRITTEN protects D.DOC
		from unauthorized disclosure.
		O.CONF.NO_DIS protects D.CONF from
		unauthorized disclosure.
		O.USER.AUTHORIZED establishes user
		identification and authentication as the basis for
		authorization.
		OE.USER.AUTHORIZED establishes
		responsibility of the TOE Owner to appropriately
		grant authorization.

Threats, Policies, and Assumptions	Summary	Objectives and Rationale
T.CONF.ALT	TSF Confidential Data may be	O.CONF.NO_ALT protects D.CONF from
	altered by unauthorized persons	unauthorized alteration.
	_	O.USER.AUTHORIZED establishes user
		identification and authentication as the basis for
		authorization.
		OE.USER.AUTHORIZED establishes
		responsibility of the TOE Owner to appropriately
		grant authorization.
T. DATA.MAL	TOE may be affected by	O.INFO.FLOW_CONTROLED protects
	malicious input data.	Malicious data through network.
P.USER.AUTHORIZ	Users will be authorized to use	O.USER.AUTHORIZED establishes user
ATION	the TOE	identification and authentication as the basis for
		authorization to use the TOE.
		OE.USER.AUTHORIZED establishes
		responsibility of the TOE Owner to appropriately
		grant authorization
P.SOFTWARE.VERIF	Procedures will exist to self-	O.SOFTWARE.VERIFIED provides procedures
ICATION	verify executable code in the TSF	to self-verify executable code in the TSF.
P.AUDIT.LOGGING	An audit trail of TOE use and	O.AUDIT.LOGGED creates and maintains a log
	security-relevant events will be	of TOE use and security-relevant events, and
	created, maintained, protected,	prevents unauthorized disclosure or alteration
	and reviewed	O.AUDIT_STORAGE.PROTEDTED protects
		audit records from unauthorized access, deletion,
		and modification.
		O.AUDIT_ACCESS.AUTHORIZED allows the
		access of audit records only by authorized
		persons,
		O.TIME_STAMP.RELIABLE allows the
		reliable time stamp for recording correct security
		audit log entries
		OE.AUDIT_STORAGE.PROTECTED protects
		exported audit records from unauthorized access,
		deletion and modification,
		OE.AUDIT_ACCESS.AUTHORIZED
		establishes responsibility of the TOE Owner to
		provide appropriate access to exported audit
		records.
		OE.AUDIT.REVIEWED establishes
		responsibility of the TOE Owner to ensure that
D DIFFEDEA CAE MA		audit logs are appropriately reviewed.
P.INTERFACAE.MA	Operation of external interfaces	O.INTERFACE.MANAGED manages the
NAGEMENT	will be controlled by the TOE and its IT environment	operation of external interfaces in accordance
	its 11 environment	with security policies. OE.INTERFACE.MANAGED establishes a
		protected environment for TOE external interfaces
A.ACCESS.MANAGE	The TOE environment marriage	Interfaces
A.ACCESS.MANAGE D	The TOE environment provides protection from unmanaged	OE.PHYSICAL.MANAGED establishes a
D .	access to the physical components	protected physical environment for the TOE.
	and data interfaces of the TOE	protected physical environment for the TOE.
A.ADMIN.TRAININ	Administrators are aware of and	OE.ADMIN.TRAINED establishes
G.ADWIIN.TRAININ	trained to follow security policies	responsibility of the TOE Owner to provide
3	and procedures	appropriate Administrator training.
A.ADMIN.TRUST	Administrators do not use their	OE.ADMIN.TRUST establishes responsibility of
73.73DWIII V. I KUSI	privileged access rights for	the TOE Owner to have a trusted relationship
	malicious purposes	with Administrators.
	manerous purposes	Will Hammonacolo.

Threats, Policies, and Assumptions	Summary	Objectives and Rationale
A.USER.TRAINING	TOE Users are aware of and	OE.USER.TRAINED establishes responsibility
	trained to follow security policies	of the TOE Owner to provide appropriate user
	and procedures	training.
A.NETWORK.TRUST	A firewall system is installed	OE.NETWORK.TRUST ensures that a firewall
	between internal network and	system is installed between the internal network
	external network to protect the	and external networks.
	TOE from inward intrusion from	
	outside.	
A.AUTH_SERVER.S	The authentication servers	OE.AUTH_SERVER.SECURE ensures that the
ECURE	(LDAP, Kerberos, and SMB	authentication servers (i.e. LDAP, Kerberos, and
	Servers) provide a secure remote	SMB Servers) provide a secure remote
	authentication for U.NORMAL.	authentication for U.NORMAL.
A.EXT_SERVER.SEC	The storage servers (FTP server,	OE.EXT_SERVER.SECURE ensures that the
URE	WebDAV, and mail servers)	storage servers (FTP server, WebDAV, and mail
	which store fax and scan data	servers) that store fax and scan data transmitted
	transmitted from the TOE are	from the TOE are managed securely.
	managed securely.	
A.IPSEC_EXT.SERV	All of the external servers that	OE.IPSEC_EXT.SERVER ensures that all of the
ER	communicate with the TOE	external servers that communicate with the TOE
	support IPSEC.	support IPSEC.

5 Extended Component Definition

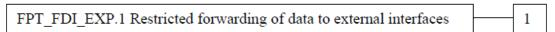
5.1 FPT FDI EXP Restricted forwarding of data to external interfaces

Family behaviour:

This family defines requirements for the TSF to restrict direct forwarding of information from one external interface to another external interface.

Many products receive information on specific external interfaces and are intended to transform and process this information before it is transmitted on another external interface. However, some roducts may provide the capability for attackers to misuse external interfaces to violate the security of the TOE or devices that are connected to the TOE's external interfaces. Therefore, direct forwarding of unprocessed data between different external interfaces is forbidden unless explicitly allowed by an authorized administrative role. The family FPT_FDI_EXP has been defined to specify this kind of functionality.

Component leveling:



FPT_FDI_EXP.1 Restricted forwarding of data to external interfaces provides for the functionality to require TSF controlled processing of data received over defined external interfaces before these data are sent out on another external interface. Direct forwarding of data from one external interface to another one requires explicit allowance by an authorized administrative role.

Management: FPT_FDI_EXP.1

The following actions could be considered for the management functions in FMT:

- a) Definition of the role(s) that are allowed to perform the management activities
- b) Management of the conditions under which direct forwarding can be allowed by an administrative role
- c) Revocation of such an allowance

Audit: FPT_FDI_EXP.1

The following actions should be auditable if FAU_GEN Security Audit Data Generation is included in the ST:

There are no auditable events foreseen.

Rationale:

Quite often, a TOE is supposed to perform specific checks and process data received on one external interface before such (processed) data are allowed to be transferred to another external interface. Examples are firewall systems but also other systems that require a specific work flow for the incoming data before it can be transferred. Direct forwarding of such data (i.e., without processing the

data first) between different external interfaces is therefore a function that—if allowed at all—can only be allowed by an authorized role.

It has been viewed as useful to have this functionality as a single component that allows specifying the property to disallow direct forwarding and require that only an authorized role can allow this. Since this is a function that is quite common for a number of products, it has been viewed as useful to define an extended component.

The Common Criteria defines attribute-based control of user data flow in its FDP class. However, in this Protection Profile, the authors needed to express the control of both user data and TSF data flow using administrative control instead of attribute-based control. It was found that using FDP_IFF and FDP_IFC for this purpose resulted in SFRs that were either too implementation-specific for a Protection Profile or too unwieldy for refinement in a Security Target. Therefore, the authors decided to define an extended component to address this functionality.

This extended component protects both user data and TSF data, and it could therefore be placed in either the FDP or the FPT class. Since its purpose is to protect the TOE from misuse, the authors believed that it was most appropriate to place it in the FPT class. It did not fit well in any of the existing families in either class, and this led the authors to define a new family with just one member.

FPT_FDI_EXP.1 Restricted forwarding of data to external interfaces

Hierarchical to: No other components

Dependencies: FMT_SMF.1 Specification of Management Functions

FMT_SMR.1 Security roles

FPT_FDI_EXP.1.1 The TSF shall provide the capability to restrict data received on [assignment: *list of external interfaces*] from being forwarded without further processing by the TSF to [assignment: *list of external interfaces*].

6 Security Requirements

This Security Target defines the subjects (user), objects, operations, security attributes, external entities, and other conditions used in the security requirements as follows:

Users

Users are entities that are external to the TOE and interact with the TOE. There may be two types of Users: Normal and Administrator.

Table 26: Users

	Designation	Definition
U.US	SER	Any authorized User
	U.NORMAL	A User who is authorized to perform User Document Data processing functions of the TOE
	U.ADMINISTRATOR	A User who has been specifically granted the authority to manage some portion or all of the TOE and whose actions may affect the TOE security policy (TSP). Administrators may possess special privileges that provide capabilities to override portions of the TSP.

Objects (Assets)

Objects are passive entities in the TOE, that contain or receive information, and upon which Subjects perform Operations. In this ST, Objects are equivalent to TOE Assets. There are three types of Objects: User Data, TSF Data, and Functions.

User Data

User Data are data created by and for Users and do not affect the operation of the TOE Security Functionality (TSF). This type of data is composed of two objects: User Document Data and User Function Data.

Table 27: User Data

Designation	Definition
D.DOC	User Document Data consist of the information contained in a user's document. This includes the original document itself (in either hardcopy or electronic form), image data, or residually-stored data created by the hardcopy device while processing an original document and printed hardcopy output.
D.FUNC	User Function Data are the information about a user's document or job to be processed by the TOE.

TSF Data

TSF Data are data created by and for the TOE and that might affect the operation of the TOE. This type of data is composed of two objects: TSF Protected Data and TSF Confidential Data.

Table 28: TSF Data

Designation	Definition
D.PROT	TSF Protected Data are assets for which alteration by a User who is neither an Administrator nor the owner of the data would have an effect on the operational security of the TOE but for which disclosure is acceptable.
D.CONF	TSF Confidential Data are assets for which neither disclosure nor alteration by a User who is neither an Administrator nor the owner of the data would have an effect on the operational security of the TOE.

Functions

Functions perform processing, storage, and transmission of data that may be present in the MFP products.

Table 29: Functions

	Definition
F.PRT	Printing: a function in which electronic document input is converted to physical document output
F.SCN	Scanning: a function in which physical document input is converted to electronic document output
F.CPY	Copying: a function in which physical document input is duplicated to physical document output
F.FAX	Faxing: a function in which physical document input is converted to a telephone-based document facsimile (fax) transmission, and a function in which a telephone-based document facsimile (fax) reception is converted to physical document output
F.DSR	Document storage and retrieval: a function in which a document is stored during one job and retrieved during one or more subsequent jobs
F.SMI	Shared-medium interface: a function that transmits or receives User Data or TSF Data over a communications medium which, in conventional practice, is or can be simultaneously accessed by multiple users, such as wired network media and most radio-frequency wireless media

Attributes

When a function is performing processing, storage, or transmission of data, the identity of the function is associated with that particular data as a security attribute. This attribute in the TOE model makes it possible to distinguish differences in Security Functional Requirements that depend on the function being performed.

Table 30: Attributes

Designation	Definition
+PRT	Indicates data that are associated with a print job.
+SCN	Indicates data that are associated with a scan job.

+CPY	Indicates data that are associated with a copy job.
+FAXIN	Indicates data that are associated with an inbound (received) fax job.
+FAXOUT	Indicates data that are associated with an outbound (sent) fax job.
+DSR	Indicates data that are associated with a document storage and retrieval job.
+SMI	Indicates data that are transmitted or received over a shared-medium interface.

Operations

Operations are a specific type of action performed by a Subject on an Object. In this ST, five types of operations are considered: those that result in disclosure of information (Read), those that result in alteration of information (Create, Modify, Delete), and those that invoke a function (Execute).

External Entities

Table 31: External Entities

Designation	Definition				
NTP Server	The NTP (Network Time Protocol) server synchronizes the clock of the operating system of the MFP, which is crucial for audit logs.				
Authentication Server	The authentication servers (Kerberos, LDAP and SMB servers) identify and authenticate U.NORMAL if remote authentication mode is enabled				
Storage Server	The MFP sends received fax and scan data to the storage servers (FTP, WebDAV, and SMTP)				

Channels

Channels are the mechanisms through which data can be transferred into and out of the TOE.

- Private Medium Interface: mechanisms for exchanging information that use (1) wired or wireless electronic methods over a communications medium which, in conventional practice, is not accessed by multiple simultaneous Users; or, (2) Operator Panel and displays that are part of the TOE. It is an input-output channel.
- Shared Media Interface: Mechanism for transmitting or receiving data that uses wired
 or wireless network or non-network electronic methods over a communications medium
 which, in conventional practice, is or can be simultaneously accessed by multiple users.
- **Original Document Handler**: mechanisms for transferring User Document Data into the TOE in hardcopy form. It is an input channel.
- **Hardcopy Output Handler**: mechanisms for transferring User Document Data out of the TOE in hardcopy form. It is an output channel.

6.1 Security Functional Requirements

The security functional requirements defined in this Security Target conform to the PP. Additional security functional requirements in this ST not defined in the PP are based on the functional requirements in Part 2 of the Common Criteria.

Table 31 summarizes the security functional requirements defined by this ST.

Table 32: Security Functional Requirements

Class		Component	Defined in		
Security Audit	FAU_GEN.1	Audit data generation	PP		
	FAU_GEN.2	User identity association	PP		
	FAU_SAR.1	Audit review	This ST additionally		
	FAU_SAR.2	Restricted audit review	This ST additionally		
	FAU_SEL.1	Selective audit	This ST additionally		
	FAU_STG.1	Protected audit trail storage	This ST additionally		
	FAU_STG.4	Prevention of audit data loss	This ST additionally		
Cryptographic	FCS_CKM.1(1)(2)	Cryptographic key generation	This ST additionally		
Support	FCS_CKM.4(1)(2)	FCS_CKM.4(1)(2) Cryptographic key destruction T			
	FCS_COP.1(1)(2) Cryptographic operation		This ST additionally		
User Data Protection FDP_ACC.1(1)(2)		Subset access control	PP PRT package SCN package CPY package FAX package DSR package		
	FDP_ACF.1(1)(2)	Security attribute based access control	PP PRT package SCN package CPY package FAX package DSR package		
	FDP_ETC.1	FDP_ETC.1 Export of user data without security attributes			
	FDP_IFC.1(1)(2)(3)(4)	P_IFC.1(1)(2)(3)(4) Subset information flow control			
	FDP_IFF.1(1)(2)(3)(4)	1(1)(2)(3)(4) Simple security attributes			
	FDP_RIP.1	Subset residual information protection	PP		

Class		Component	Defined in
Identification and	FIA_AFL.1	Authentication failure handling	This ST additionally
Authentication	FIA_ATD.1	User attribute definition	PP
	FIA_UAU.2	User authentication before any action	PP UAU.1 → UAU.2
	FIA_UAU.7	Protected authentication feedback	This ST additionally
	FIA_UID.2	User identification before any action	PP UID.1 → UID.2
	FIA_USB.1	User-subject binding	PP
Security Management	FMT_MOF.1	Management of functions in TSF	This ST additionally
Wanagement	FMT_MSA.1 Management of security attributes F		PP
	FMT_MSA.3(1)(2) Static attribute initialisation		PP
	FMT_MTD.1	Management of TSF data	PP
	FMT_SMF.1	Specification of management functions	PP
	FMT_SMR.1	Security roles	PP
Protection of the TSF	FPT_STM.1	Reliable time stamps	PP
	FPT_TST.1	FPT_TST.1 TSF testing	
	interfaces		PP SMI package
TOE Access	FTA_SSL.3	TSF-initiated termination	PP
Trusted paths/channels	FTP_ITC.1	Inter-TSF trusted channel	PP SMI package

6.1.1 Class FAU: Security Audit

6.1.1.1 FAU_GEN.1 Audit data generation

Hierarchical to: No other components.

Dependencies: FPT_STM.1 Reliable time stamps

FAU_GEN.1.1 The TSF shall be able to generate an audit record of the following auditable events:

- a) Start-up and shutdown of the audit functions;
- b) All auditable events for the *not specified* level of audit; and
- c) All Auditable Events as each is defined for its Audit Level (if one is specified) for the Relevant SFR in Table 32; [The Auditable Events specified in Table 32 below].

FAU_GEN.1.2 The TSF shall record within each audit record at least the following information:

- a) Date and time of the event, type of event, subject identity (if applicable), and the outcome (success or failure) of the event; and
- b) For each audit event type, based on the auditable event definitions of the functional components included in the PP/ST, for each Relevant SFR listed in Table 32: (1) information as defined by its Audit Level (if one is specified), and (2) all Additional Information (if any is required); [none].

Table 33: Audit data

Relevant SFR	Auditable Events	Additional Information
FDP_ACF.1(1)(2)	Job completion	-Type of job
FIA_UAU.2	Both successful and unsuccessful use of the authentication mechanism	-
FIA_UID.2	Both successful and unsuccessful use of the identification mechanism	-
FTA_SSL.3	Termination of an interactive session by the session termination mechanism	-
FMT_MTD.1	Log data access	-
FMT_MOF.1	Modification of the setting of the audit log generation function items	-
FPT_TST.1	Execution of the TSF self tests and the results of the tests	-

6.1.1.2 FAU GEN.2 User identity association

Hierarchical to: No other components.

Dependencies: FAU_GEN.1 Audit data generation

FIA_UID.1 Timing of identification

FAU_GEN.2.1 For audit events resulting from actions of identified users, the TSF shall be able to associate each auditable event with the identity of the user that caused the event.

6.1.1.3 FAU_SAR.1 Audit review

Hierarchical to: No other components.

Dependencies: FAU_GEN.1 Audit data generation

FAU_SAR.1.1 The TSF shall provide [authorized system administrator] with the capability to read

[all of audit information] from the audit records.

FAU_SAR.1.2 The TSF shall provide the audit records in a manner suitable for the user to interpret

the information.

6.1.1.4 FAU_SAR.2 Restricted audit review

Hierarchical to: No other components.

Dependencies: FAU_SAR.1 Audit review

FAU_SAR.2.1 The TSF shall prohibit all users read access to the audit records, except those users

that have been granted explicit read-access.

6.1.1.5 FAU_SEL.1 Selective audit

Hierarchical to: No other components.

Dependencies: FAU_GEN.1 Audit data generation

FMT_MTD.1 Management of TSF data

FAU_SEL.1.1 The TSF shall be able to select the set of events to be audited from the set of all

auditable events based on the following attributes:

a) <u>event type</u>

b) [none]

6.1.1.6 FAU_STG.1 Protected audit trail storage

Hierarchical to: No other components.

Dependencies: FAU_GEN.1 Audit data generation

FAU_STG.1.1 The TSF shall protect the stored audit records in the audit trail from unauthorised deletion.

FAU_STG.1.2 The TSF shall be able to <u>prevent</u> unauthorised modifications to the stored audit records in the audit trail.

6.1.1.7 FAU_STG.4 Prevention of audit data loss

Hierarchical to: FAU_STG.3 Action in case of possible audit data loss

Dependencies: FAU_STG.1 Protected audit trail storage

FAU_STG.4.1 The TSF shall <u>"overwrite the oldest stored audit records"</u> and [none] if the audit trail is full.

6.1.2 Class FCS: Cryptographic support

6.1.2.1 FCS_CKM.1(1) Cryptographic key generation

Hierarchical to: No other components.

Dependencies: [FCS_CKM.2 Cryptographic distribution or

FCS_COP.1 Cryptographic operation]

FCS_CKM.4 Cryptographic key destruction

FCS_CKM.1.1(1) The TSF shall generate cryptographic keys in accordance with a specified cryptographic key generation algorithm [random key generation method] and specified cryptographic key sizes [256-bit] that meet the following: [None].

6.1.2.2 FCS_CKM.1(2) Cryptographic key generation

Hierarchical to: No other components.

Dependencies: [FCS_CKM.2 Cryptographic distribution or

FCS_COP.1 Cryptographic operation]

FCS CKM.4 Cryptographic key destruction

FCS_CKM.1.1(2) The TSF shall generate cryptographic keys in accordance with a specified cryptographic key generation algorithm [Diffie-Hellman algorithm] during communication and

specified cryptographic key sizes [1024 or 1536 or 2048 or 3072 or 4096 or 6144 or 8192] that meet the following: [None].

6.1.2.3 FCS_CKM.4(1) Cryptographic key destruction

Hierarchical to: No other components.

Dependencies: [FDP_ITC.1 or FDP_ITC.2 or

FCS_CKM.1Cryptographic key generation]

FCS_CKM.4.1(1) The TSF shall destroy cryptographic keys in accordance with a specified cryptographic key destruction method [previous cryptographic key will be overwritten with a newly generated key] that meets the following: [None].

6.1.2.4 FCS_CKM.4(2) Cryptographic key destruction

Hierarchical to: No other components.

Dependencies: [FDP_ITC.1 or FDP_ITC.2 or

FCS_CKM.1Cryptographic key generation]

FCS_CKM.4.1(2) The TSF shall destroy cryptographic keys in accordance with a specified cryptographic key destruction method [previous cryptographic keys will be overwritten with a newly generated key] that meets the following: [None].

6.1.2.5 FCS_COP.1(1) Cryptographic operation

Hierarchical to: No other components.

Dependencies: [FDP_ITC.1 or FDP_ITC.2 or

FCS_CKM.1Cryptographic key generation]

FCS_CKM.4 Cryptographic key destruction

FCS_COP.1.1(1) The TSF shall perform [encryption/decryption of data in HDD] in accordance with a specified cryptographic algorithm [AES] and cryptographic key sizes [256-bit] that meet the following: [FIPS PUB 197].

6.1.2.6 FCS_COP.1(2) Cryptographic operation

Hierarchical to: No other components.

Dependencies: [FDP_ITC.1 or FDP_ITC.2 or

FCS_CKM.1Cryptographic key generation]

FCS_COP.1.1(2) The TSF shall perform [cryptographic operation of the data listed below Table 33] in accordance with a specified cryptographic algorithm and cryptographic key sizes that meet the following: [table 33]

FCS_COP.1.1(2) The TSF shall perform [Cryptographic Operations in Table 33] in accordance with a specified cryptographic algorithm [Cryptographic Algorithm in Table 33] and cryptographic key sizes [Key Size in Table 33] that meet the following: [Standards in Table 33].

Table 34: Cryptographic Operations

Standards	Algorithm	Operations	Key Size in Bits
FIPS 46-3	Triple-DES	Encryption, Decryption	168
FIPS 197	AES	Encryption, Decryption	128
FIPS 180-2	SHA-1	Hashing	160
PKCS #3	Diffie-Hellman	Key agreement	1024 2048 1536 3072 4096 6144 8192

6.1.3 Class FDP: User data protection

6.1.3.1 FDP_ACC.1(1) Subset access control

Hierarchical to: No other components.

Dependencies: FDP_ACF.1 Security attribute based access control

FDP_ACC.1.1(1) The TSF shall enforce the [Custom Access Control SFP in Table 34] on [the list of users as subjects, objects, and operations among subjects and objects covered by the Custom Access Control SFP in Table 34].

6.1.3.2 FDP_ACC.1(2) Subset access control

Hierarchical to: No other components.

Dependencies: FDP_ACF.1 Security attribute based access control

FDP_ACC.1.1(2) The TSF shall enforce the [TOE Function Access Control SFP in Table 35] on [the list of users as subjects, TOE Functions as objects, and the right to use the functions as operations among subjects and objects covered by the TOE Function Access Control SFP in Table 35].

6.1.3.3 FDP_ACF.1(1) Security attribute based access control

Hierarchical to: No other components.

Dependencies: FDP_ACC.1 Subset access control

FMT_MSA.3 Static attribute initialisation

FDP_ACF.1.1(1) The TSF shall enforce the [Custom Access Control SFP in Table 34] to objects based on the following: [the list of users as subjects and objects controlled under the Custom Access Control SFP in Table 34, and for each, the indicated security attributes in Table 34].

FDP_ACF.1.2(1) The TSF shall enforce the following rules to determine if an operation among controlled subjects and controlled objects is allowed: [rules specified in the Custom Access Control SFP in Table 34 governing access among controlled users as subjects and controlled objects using controlled operations on controlled objects].

FDP_ACF.1.3(1) The TSF shall explicitly authorise access of subjects to objects based on the following additional rules: [none].

FDP_ACF.1.4(1) The TSF shall explicitly deny access of subjects to objects based on the following additional rules: [none].

Table 35: Custom Access Control SFP

Custom Access Control SFP	Object	Attribute (Object)	Operation(s)	Subject	Attribute (Subject)	Access control rule
Common Access	D.DOC	+PRT +SCN	Delete	U.NORMAL	User group ID	Denied, except for his/her own

Control		+FAXIN +FAXOUT				documents
	D.FUNC	+PRT +SCN +FAXIN +FAXOUT	Modify, Delete	U.NORMAL	User group ID	Denied, except for his/her own function data
PRT Access Control	D.DOC	+PRT	Read	U.NORMAL	User group ID	Denied, except for his/her own documents
SCN Access Control	D.DOC	+SCN	Read	U.NORMAL	User group ID	Denied, except for his/her own documents
FAX Access Control	D.DOC	+FAXIN +FAXOUT	Read	U.NORMAL	User group ID	Denied, except for his/her own documents
CPY Access Control	D.DOC	+CPY	Read	Not specify any	access control	restriction
DSR Access Control	D.DOC	+DSR	Read	U.NORMAL	User group ID	Denied, except for his/her own documents

Application Note:

Operation(s)	Attribute (Object)	Description
	+PRT	Refers (as a minimum) to the release of pending hardcopy output to a Hardcopy Output Handler. It may also be used to refer to previewing documents on a display device, if such a feature is present in a conforming TOE.
	+SCN	Refers (as a minimum) to the transmission of User Document Data through an Interface to a destination of the user's choice. It may also be used to refer to previewing documents on a display device, if such a feature is present in a conforming TOE.
Read	+ CPY	Refers to the release of pending hardcopy output to a Hardcopy Output Handler. It may also be used to refer to previewing documents on a display device, if such a feature is present in a conforming TOE.
	+FAXIN +FAXOUT	Refers (as a minimum) to the release of pending hardcopy output to a Hardcopy Output Handler for receiving faxes (+FAXIN) and to the transmission of User Document Data through an Interface for sending or receiving faxes (+FAXOUT or +FAXIN). It may also be used to refer to previewing documents on a display device, if such a feature is present in a conforming TOE.
	+DSR	Refers (as a minimum) to the transmission of User Document Data through an Interface to a destination of the user's choice. It may also be used to refer to previewing documents on a display device, if such a feature is present in a conforming TOE.

6.1.3.4 FDP_ACF.1(2) Security attribute based access control

Hierarchical to: No other components.

Dependencies: FDP_ACC.1 Subset access control

FMT_MSA.3 Static attribute initialisation

FDP_ACF.1.1(2) The TSF shall enforce the [TOE Function Access Control SFP in Table 35] to objects based on the following: [the list of users as subjects and objects controlled under the TOE Function Access Control SFP in Table 35, and for each, the indicated security attributes in Table 35].

FDP_ACF.1.2(2) The TSF shall enforce the following rules to determine if an operation among controlled subjects and controlled objects is allowed: [rules specified in the TOE Function Access Control SFP in Table 35 governing access among controlled users as subjects and controlled objects using controlled operations on controlled objects].

FDP_ACF.1.3(2) The TSF shall explicitly authorise access of subjects to objects based on the following additional rules: [the user acts in the role U.ADMINISTRATOR].

FDP_ACF.1.4(2) The TSF shall explicitly deny access of subjects to objects based on the following additional rules: [none].

Table 36: TOE Function Access Control SFP

Access Control SFP	Object	Attribute (Object)	Operation(s)	Subject	Attribute (Subject)	Access control rule
TOE Function	F.PRT					
Access Control	F.SCN					Denied, except for the U.NORMAL explicitly
	F.CPY	Permission	Execution	U.NORMAL	User group ID	authorized by
	F.FAX					U.ADMINISTRATOR to use a function
	F.DSR					

6.1.3.5 FDP_ETC.1 Export of user data without security attributes

Hierarchical to: No other components.

Dependencies: [FDP_ACC.1 Subset access control, or

FDP_IFC.1 Subset information flow control]

FDP_ETC.1.1 The TSF shall enforce the [SCN Access Control, FAX Access Control, DSR Access Control] when exporting user data, controlled under the SFP(s), outside of the TOE.

FDP_ETC.1.2 The TSF shall export the user data without the user data's associated security attributes.

6.1.3.6 FDP_IFC.1(1) Subset information flow control

Hierarchical to: No other components.

Dependencies: FDP_IFF.1 Simple security attributes

FDP_IFC.1.1(1) The TSF shall enforce the [MAC filtering rule] on [list of subjects (External IT entities), list of information (packet), operations (allow, deny)].

6.1.3.7 FDP_IFC.1(2) Subset information flow control

Hierarchical to: No other components.

Dependencies: FDP_IFF.1 Simple security attributes

FDP_IFC.1.1(2) The TSF shall enforce the [IP filtering rule] on [list of subjects (External IT entities), list of information (packet), operations (allow, deny)].

6.1.3.8 FDP_IFC.1(3) Subset information flow control

Hierarchical to: No other components.

Dependencies: FDP_IFF.1 Simple security attributes

FDP_IFC.1.1(3) The TSF shall enforce the [FAX data control] on [list of subjects (External IT entities), list of information (fax data), operations (discard)].

6.1.3.9 FDP_IFC.1(4) Subset information flow control

Hierarchical to: No other components.

Dependencies: FDP_IFF.1 Simple security attributes

FDP_IFC.1.1(4) The TSF shall enforce the [Protocol/Port information flow control] on [list of subjects (External IT entities), list of information (packet), operation (allow)].

6.1.3.10 FDP_IFF.1(1) Simple security attributes

Hierarchical to: No other components.

Dependencies: FDP_IFC.1 Subset information flow control

FMT_MSA.3 Static attribute initialisation

FDP IFF.1.1(1) The TSF shall enforce the [MAC filtering rule] based on the following types of

subject and information security attributes: [list of subjects (External IT entities), list of information

(packet), security attributes of subjects (MAC Address), security attributes of information (MAC

Address)].

FDP_IFF.1.2(1) The TSF shall permit an information flow between a controlled subject and

controlled information via a controlled operation if the following rules hold:

a) All packets are allowed if there is no MAC filtering rule registered by U.ADMINISTRATOR

b) If U.ADMINISTRATOR registers specific MAC filtering rules, all packets via MAC address

registered by U.ADMINISTRATOR are not allowed]

FDP_IFF.1.3(1) The TSF shall enforce the [none].

FDP_IFF.1.4(1) The TSF shall explicitly authorise an information flow based on the following rules:

[none].

FDP_IFF.1.5(1) The TSF shall explicitly deny an information flow based on the following rules:

[none].

6.1.3.11 FDP_IFF.1(2) Simple security attributes

Hierarchical to: No other components.

Dependencies:

FDP IFC.1 Subset information flow control

FMT_MSA.3 Static attribute initialisation

FDP IFF.1.1(2) The TSF shall enforce the [IP filtering rule] based on the following types of subject

and information security attributes: [list of subjects (External IT entities), list of information (packet),

security attributes of subjects(IP Address), security attributes of information(IP Address)].

FDP_IFF.1.2(2) The TSF shall permit an information flow between a controlled subject and

controlled information via a controlled operation if the following rules hold: [

a) All packets are allowed if there is no IP filtering rule registered by U.ADMINISTRATOR

59

b) If U.ADMINISTRATOR registers specific IP filtering rules, all packets are only allowed as IP filtering rule registered by U.ADMINISTRATOR.]

FDP_IFF.1.3(2) The TSF shall enforce the [none].

FDP_IFF.1.4(2) The TSF shall explicitly authorise an information flow based on the following rules: [none].

FDP_IFF.1.5(2) The TSF shall explicitly deny an information flow based on the following rules: [none].

6.1.3.12 FDP_IFF.1(3) Simple security attributes

Hierarchical to: No other components.

Dependencies: FDP_IFC.1 Subset information flow control

FMT_MSA.3 Static attribute initialisation

FDP_IFF.1.1(3) The TSF shall enforce the [FAX data control] based on the following types of subject and information security attributes: [list of subjects (External IT entities), list of information (fax data), security attributes of subjects (none), security attributes of information (fax image format)].

FDP_IFF.1.2(3) The TSF shall permit an information flow between a controlled subject and controlled information via a controlled operation if the following rules hold: [

a) Discard the fax data if the incoming fax data is not standardized MMR, MR, or MH of T.4 specification]

FDP_IFF.1.3(3) The TSF shall enforce the [none].

FDP_IFF.1.4(3) The TSF shall explicitly authorise an information flow based on the following rules: [none].

FDP_IFF.1.5(3) The TSF shall explicitly deny an information flow based on the following rules: [none].

6.1.3.13 FDP_IFF.1(4) Simple security attributes

Hierarchical to: No other components.

Dependencies: FDP_IFC.1 Subset information flow control

FMT MSA.3 Static attribute initialisation

FDP_IFF.1.1(4) The TSF shall enforce the [Protocol/Port information flow control] based on the

following types of subject and information security attributes: [list of subjects (External IT entities),

list of information (packet), security attributes of subjects (none), security attributes of information

(Protocol type, Port number)].

FDP IFF.1.2(4) The TSF shall permit an information flow between a controlled subject and

controlled information via a controlled operation if the following rules hold: [

a) All packets are denied except for the Protocol/Port explicitly enabled by U.ADMINISTRATOR]

FDP_IFF.1.3(4) The TSF shall enforce the [none].

FDP_IFF.1.4(4) The TSF shall explicitly authorize an information flow based on the following rules:

[none].

FDP_IFF.1.5(4) The TSF shall explicitly deny an information flow based on the following rules:

[none].

6.1.3.14 FDP RIP.1 Subset residual information protection

Hierarchical to: No other components.

Dependencies:

No dependencies.

FDP_RIP.1.1 The TSF shall ensure that any previous information content of a resource is made

unavailable upon the deallocation of the resource from the following objects: [D.DOC, temporary

data, system data].

6.1.4 Class FIA: Identification and authentication

61

6.1.4.1 FIA_AFL.1 Authentication failure handling

Hierarchical to: No other components.

Dependencies: FIA_UAU.1 Timing of authentication

FIA_AFL.1.1 The TSF shall detect when <u>U.ADMINSTRATOR configurable</u> positive integer within [1]

~ 99(default value: 3)] unsuccessful authentication attempts occur related to [U.USER authentication]

FIA_AFL.1.2 When the defined number of unsuccessful authentication attempts has been <u>surpassed</u>

the TSF shall [disabling of the account for 3 minutes (default value; can be set to 1-59 minutes)].

6.1.4.2 FIA_ATD.1 User attribute definition

Hierarchical to: No other components.

Dependencies: No dependencies.

FIA_ATD.1.1 The TSF shall maintain the following list of security attributes belonging to individual

users: [User ID, User Name, Password, Email, Fax No, and Group ID].

6.1.4.3 FIA_UAU.2 User authentication before any action

Hierarchical to: FIA_UAU.1 Timing of authentication

Dependencies: FIA_UID.1 Timing of identification

FIA_UAU.2.1 The TSF shall require each user to be successfully authenticated before allowing any

other TSF-mediated actions on behalf of that user.

Application Note: U.ADMINISTRATOR authentication is performed internally by the TOE.

However, U.NORMAL authentication is performed internally by the TOE or externally by

authentication servers (SMB, Kerberos, LDAP server) in the operational environment of the TOE.

6.1.4.4 FIA_UAU.7 Protected authentication feedback

62

Copyright[©] 2012 Samsung Electronics Co., Ltd., All rights reserved

Hierarchical to: No other components.

Dependencies: FIA_UAU.1 Timing of authentication

FIA_UAU.7.1 The TSF shall provide only [*, •] to the user while the authentication is in progress.

6.1.4.5 FIA_UID.2 User identification before any action

Hierarchical to: FIA_UID.1 Timing of identification

Dependencies: No dependencies.

FIA_UID.2.1 The TSF shall require each user to be successfully identified before allowing any other

TSF-mediated actions on behalf of that user.

Application Note: U.ADMINISTRATOR identification is performed internally by the TOE. However,

U.NORMAL identification is performed internally by the TOE or externally by identification servers

(SMB, Kerberos, LDAP server) in the operational environment of the TOE.

6.1.4.6 FIA_USB.1 User-subject binding

Hierarchical to: No other components.

Dependencies:

FIA_ATD.1 User attribute definition

FIA_USB.1.1 The TSF shall associate the following user security attributes with subjects acting on

the behalf of that user: [User ID, Group ID].

FIA_USB.1.2 The TSF shall enforce the following rules on the initial association of user security

attributes with subjects acting on the behalf of users: [U.ADMINISTRATOR associates subjects with

Group ID (including role) assigned to User ID when U.USER logs in].

FIA_USB.1.3 The TSF shall enforce the following rules governing changes to the user security

attributes associated with subjects acting on the behalf of users: [TSF re-associates subjects with User

ID in a group when U.ADMINISTRATOR changes group ID including role].

63

Copyright[©] 2012 Samsung Electronics Co., Ltd., All rights reserved

6.1.5 Class FMT: Security management

6.1.5.1 FMT_MOF.1 Management of security functions behavior

Hierarchical to: No other components.

Dependencies: FMT_SMR.1 Security roles

FMT_SMF.1 Specification of Management Functions

FMT_MOF.1.1 The TSF shall restrict the ability to <u>determine the behavior of, disable, and enable</u> the functions [list of security functions in Table 36] to [U.ADMINISTRATOR].

Table 37: Management of Security Functions Behavior

Cooperty Eupation	Selection Operation					
Security Function	determine the behavior of	disable	enable			
System Reboot			0			
Authentication Mode	0		0			
Log in Identification	0	0	0			
Log in Restriction	0	0	0			
Log out Policy	0	0	0			
Log Configuration		0	0			
Secure HTTP		0	0			
IP/MAC Filtering	0	0	0			
Image Overwrite	0	0	0			
Data Encryption			0			
Self Testing		0	0			

6.1.5.2 FMT_MSA.1 Management of security attributes

Hierarchical to: No other components.

Dependencies: [FDP_ACC.1 Subset access control, or

FDP_IFC.1 Subset information flow control

FMT_SMR.1 Security roles

FMT_SMF.1 Specification of Management Functions

FMT_MSA.1.1 The TSF shall enforce the [Custom access control SFP, TOE Function Access Control SFP, MAC filtering rule, IP filtering rule, Protocol/Port information flow control] to restrict

the ability to *query, modify, delete, [add]* the security attributes [list of security attributes in Table 37] to [U.ADMINISTRATOR].

Table 38: Management of Security Attributes

Security Attributes	Selection Operation						
Security Attributes	query	modify	delete	[add]			
MAC Address	0	0	0	0			
IPv4 or IPv6 Address	0	0	0	0			
Protocol (to deny)	0	0					
Port	0	0					
User group ID	0	0	0	0			

6.1.5.3 FMT_MSA.3(1) Static attribute initialisation

Hierarchical to: No other components.

Dependencies: FMT_MSA.1 Management of security attributes

FMT_SMR.1 Security roles

FMT_MSA.3.1(1) The TSF shall enforce the [FAX data control, Protocol/Port information flow control] to provide <u>restrictive</u> default values for security attributes that are used to enforce the SFP.

FMT_MSA.3.2(1) The TSF shall allow the [U.ADMINISTRATOR] to specify alternative initial values to override the default values when an object or information is created.

6.1.5.4 FMT MSA.3(2) Static attribute initialisation

Hierarchical to: No other components.

Dependencies: FMT_MSA.1 Management of security attributes

FMT_SMR.1 Security roles

FMT_MSA.3.1(2) The TSF shall enforce the [Custom access control SFP, TOE Function Access Control SFP, MAC filtering rule, IP filtering rule] to provide *permissive* default values for security attributes that are used to enforce the SFP.

FMT_MSA.3.2(2) The TSF shall allow the [U.ADMINISTRATOR] to specify alternative initial values to override the default values when an object or information is created.

6.1.5.5 FMT_MTD.1 Management of TSF data

Hierarchical to: No other components.

Dependencies: FMT_SMR.1 Security roles

FMT_SMF.1 Specification of Management Functions

FMT_MTD.1.1 The TSF shall restrict the ability to *query, modify, [add]* the [list of TSF data in Table 38] to [the authorized identified roles in Table 38]

Table 39: Management of TSF data

TSF data	Selection Operation			1	the authorized identified roles
	query	modify	delete	[add]	
Password of Secured Box		0	0	\circ	
Kerberos Server Configuration	0	0	0	\circ	
SMB Server Configuration	\circ	\circ	\circ	\circ	
LDAP Server Configuration	0	0	0	\circ	
FTP Server Configuration	\circ	\circ			
Webdav Server Configuration	0	\circ			
SMTP Server Configuration	0	\circ			
Address Box	0	\circ	0	\circ	
Log in Identification	0	\circ			
Log in Restriction	0	\circ			
Log out Policy	0	\circ			
User Role (Authority)	0	\circ	0	\circ	U.ADMINISTRATOR
External User Role	0	0	0	0	C.MDIVIN VISTRATION
User Profile (Id, Password, PIN Code,	0	0	0	0	
Group)					
Group Profile (Name, Role)	0	0	0	0	
Audit Log Data	0				
Network Protocol and Port Configuration	\circ	0			
Digital Certificate	\circ	0	0	\circ	
IPv4/6 filtering Address	0	0	0	\circ	
Mac filtering Address	0	0	0	\circ	
Image Overwrite configuration	\circ	\circ			
Encryption Key data			0	\circ	
Application Management	0	0	0	\circ	
Password(U.NORMAL)	_	0			U.NORMAL

6.1.5.6 FMT_SMF.1 Specification of Management Functions

Hierarchical to: No other components.

Dependencies: No dependencies.

FMT_SMF.1.1 The TSF shall be capable of performing the following management functions: [the list of Management Functions in Table 39].

Table 40: Management Functions

Management Functions	Relevant SFR
Management of Audit data (review)	FAU_GEN.1, FAU_SEL.1
Management of Custom Access Control rules	FDP_ACC.1(1), FDP_ACF.1(1)
Management of TOE Function Access Control rules	FDP_ACC.1(2), FDP_ACF.1(2)
Management of export of user data	FDP_ETC.1
Management of MAC filtering rules	FDP_IFC.1(1), FDP_IFF.1(1)
Management of IP filtering rules	FDP_IFC.1(2), FDP_IFF.1(2)
Management of Protocol/Port information flow control	FDP_IFC.1(4), FDP_IFF.1(4)
rules	
Management of Image overwrite function	FDP_RIP.1
Management of login restriction	FIA_AFL.1
Management of User attributes (User ID, User Name,	FIA_ATD.1, FIA_UID.2, FIA_UAU.2
Password, Email, Fax No, and Group ID)	
Management of security functions behavior	FMT_MOF.1
Management of security attributes	FMT_MSA.1
Management of TSF data	FMT_MTD.1
Management of security roles (User Group ID)	FMT_SMR.1
Management of TSF testing (initiation)	FTP_TST.1
Management of TSF-initiation termination (SWS	FTA_SSL.3
session inactivity time)	
Management of fax forward functions	FPT_FDI_EXP.1

6.1.5.7 FMT_SMR.1 Security roles

Hierarchical to: No other components.

Dependencies: FIA_UID.1 Timing of identification

FMT_SMR.1.1 The TSF shall maintain the roles [U.ADMINISTRATOR, U.NORMAL].

FMT_SMR.1.2 The TSF shall be able to associate users with roles, except for the role "Nobody" to which no user shall be associated.

6.1.6 Class FPT: Protection of the TSF

6.1.6.1 FPT_FDI_EXP.1 Restricted forwarding of data to external interfaces

Hierarchical to: No other components

Dependencies: FMT_SMF.1 Specification of Management Functions

FMT_SMR.1 Security roles

FPT_FDI_EXP.1.1 The TSF shall provide the capability to restrict data received on [any external

Interface] from being forwarded without further processing by the TSF to [any Shared-medium

Interface].

6.1.6.2 FPT_STM.1 Reliable time stamps

Hierarchical to: No other components.

Dependencies: No dependencies.

FPT_STM.1.1 The TSF shall be able to provide reliable time stamps.

Application Note: TOE can use internal and external time-stamps. If the TOE uses an external NTP

server to obtain time-stamps, TOE shall communicate with NTP server via IPSEC.

6.1.6.3 FPT_TST.1 TSF testing

Hierarchical to: No other components.

Dependencies:

No dependencies.

FPT_TST.1.1 The TSF shall run a suite of self tests during initial start-up to demonstrate the correct

operation of the TSF.

FPT_TST.1.2 The TSF shall provide authorised users with the capability to verify the integrity of

[Encryption Key data].

FPT_TST.1.3 The TSF shall provide authorized users with the capability to verify the integrity of

TSF.

6.1.7 Class FTA: TOE access

6.1.7.1 FTA_SSL.3 TSF-initiated termination

Hierarchical to: No other components.

68

Copyright[©] 2012 Samsung Electronics Co., Ltd., All rights reserved

Dependencies: No dependencies.

FTA_SSL.3.1 The TSF shall terminate an interactive session after a [1-120 minutes of U.ADMINISTRATOR and U.NORMAL inactivity (default: 5 minutes)].

6.1.8 Class FTP: Trusted path/channels

6.1.8.1 FTP ITC.1 Inter-TSF trusted channel

Hierarchical to: No other components. Dependencies: No dependencies.

FTP_ITC.1.1 The TSF shall provide a communication channel between itself and another trusted IT product that is logically distinct from other communication channels and provides assured identification of its end points and protection of the communicated data from modification or disclosure.

FTP_ITC.1.2 The TSF shall permit *the TSF*, *another trusted IT product* to initiate communication via the trusted channel.

FTP_ITC.1.3 The TSF shall initiate communication via the trusted channel for [communication of D.DOC, D.FUNC, D.PROT, and D.CONF over any Shared-medium Interface]

6.2 Security Assurance Requirements

Security assurance requirements (SAR) defined in this document consists of assurance component in Common Criteria for Information Technology Security Evaluation, Part 3. The Evaluation Assurance Levels (EALs) is EAL3 augmented by ALC_FLR.2. Following table shows the summary of assurance components. The SARs are not iterated or refined from Common Criteria for Information Technology Security Evaluation Part 3.

Table 41: Security Assurance Requirements (EAL3 augmented by ALC_FLR.2)

Assurance Class	Assurance components				
ASE: Security Target evaluation	ASE_CCL.1	Conformance claims			
	ASE_ECD.1	Extended components definition			
	ASE_INT.1	ST Introduction			
	ASE_OBJ.2	Security objectives			
	ASE_REQ.2	Derived security requirements			
	ASE_SPD.1	Security problem definition			

Assurance Class	Assurance components			
	ASE_TSS.1 TOE summary specification			
	ADV_ARC.1	Security architecture description		
ADV: Development	ADV_FSP.3	Functional specification with complete summary		
	ADV_TDS.2	Architectural design		
ACD. College de comente	AGD_OPE.1	Operational user guidance		
AGD: Guidance documents	AGD_PRE.1	Preparative procedures		
	ALC_CMC.3	Authorisation controls		
	ALC_CMS.3	Implementation representation CM coverage		
ALC: Life avale support	ALC_DEL.1	Delivery procedures		
ALC: Life-cycle support	ALC_DVS.1	Identification of security measures		
	ALC_FLR.2	Flaw reporting procedures (augmentation of EAL3)		
	ALC_LCD.1	Developer defined life-cycle model		
	ATE_COV.2	Analysis of coverage		
ATE: Tests	ATE_DPT.1	Testing: basic design		
	ATE_FUN.1	Functional testing		
	ATE_IND.2	Independent testing - sample		
AVA: Vulnerability Assessment	AVA_VAN.2	Vulnerability analysis		

6.2.1 Class ASE: Security Target evaluation

6.2.1.1 ASE_CCL.1 Conformance claims

Dependencies: ASE_INT.1 ST introduction

ASE_ECD.1 Extended components definition

ASE_REQ.1 Stated security requirements

Developer action elements:

ASE_CCL.1.1D The developer shall provide a conformance claim.

ASE_CCL.1.2D The developer shall provide a conformance claim rationale.

Content and presentation elements:

ASE_CCL.1.1C The conformance claim shall contain a CC conformance claim that

identifies the version of the CC to which the ST and the TOE claim

conformance.

ASE_CCL.1.2C The CC conformance claim shall describe the conformance of the ST

to CC Part 2 as either CC Part 2 conformant or CC Part 2 extended.

ASE_CCL.1.3C The CC conformance claim shall describe the conformance of the ST

to CC Part 3 as either CC Part 3 conformant or CC Part 3 extended.

ASE_CCL.1.4C	The CC conformance claim shall be consistent with the extended components definition.
ASE_CCL.1.5C	The conformance claim shall identify all PPs and security requirement packages to which the ST claims conformance.
ASE_CCL.1.6C	The conformance claim shall describe any conformance of the ST to a package as either package-conformant or package-augmented.
ASE_CCL.1.7C	The conformance claim rationale shall demonstrate that the TOE type is consistent with the TOE type in the PPs for which conformance is being claimed.
ASE_CCL.1.8C	The conformance claim rationale shall demonstrate that the statement of the security problem definition is consistent with the statement of the security problem definition in the PPs for which conformance is being claimed.
ASE_CCL.1.9C	The conformance claim rationale shall demonstrate that the statement of security objectives is consistent with the statement of security objectives in the PPs for which conformance is being claimed.
ASE_CCL.1.10C	The conformance claim rationale shall demonstrate that the statement of security requirements is consistent with the statement of security requirements in the PPs for which conformance is being claimed.

Evaluator action elements:

ASE_CCL.1.1E The evaluator shall confirm that the information provided meets all requirements for content and presentation of evidence.

6.2.1.2 ASE_ECD.1 Extended components definition

Dependencies: No dependencies.

Developer action elements:

ASE_ECD.1.1D The developer shall provide a statement of security requirements.

ASE_ECD.1.2D The developer shall provide an extended components definition.

Content and presentation elements:

ASE_ECD.1.1C	The statement of s	security	requirements	shall	identify	all	extended
	security requiremen	nts.					

ASE_ECD.1.2C The extended components definition shall define an extended component for each extended security requirement.

ASE_ECD.1.3C The extended components definition shall describe how each extended component is related to the existing CC components, families, and classes.

ASE_ECD.1.4C The extended components definition shall use the existing CC components, families, classes, and methodology as a model for presentation.

ASE_ECD.1.5C The extended components shall consist of measurable and objective elements such that conformance or non-conformance to these elements can be demonstrated.

Evaluator action elements:

ASE ECD.1.1E The evaluator shall confirm that the information provided meets all

requirements for content and presentation of evidence.

ASE ECD.1.2E The evaluator shall confirm that no extended component can be

clearly expressed using existing components.

6.2.1.3 ASE_INT.1 ST introduction

Dependencies: No dependencies.

Developer action elements:

ASE_INT.1.1D The developer shall provide an ST introduction.

Content and presentation elements:

ASE_INT.1.1C The ST introduction shall contain an ST reference, a TOE reference,

a TOE overview, and a TOE description.

ASE_INT.1.2C The ST reference shall uniquely identify the ST.

ASE_INT.1.3C The TOE reference shall identify the TOE.

ASE_INT.1.4C The TOE overview shall summarise the usage and major security

features of the TOE.

ASE_INT.1.5C The TOE overview shall identify the TOE type.

ASE INT.1.6C The TOE overview shall identify any non-TOE

hardware/software/firmware required by the TOE.

ASE_INT.1.7C The TOE description shall describe the physical scope of the TOE.

ASE_INT.1.8C The TOE description shall describe the logical scope of the TOE.

Evaluator action elements:

ASE_INT.1.1E The evaluator shall confirm that the information provided meets all

requirements for content and presentation of evidence.

ASE_INT.1.2E The evaluator shall confirm that the TOE reference, the TOE

overview, and the TOE description are consistent with each other.

6.2.1.4 ASE_OBJ.2 Security objectives

Dependencies: ASE_SPD.1 Security problem definition

Developer action elements:

ASE_OBJ.2.1D The developer shall provide a statement of security objectives.

ASE_OBJ.2.2D The developer shall provide a security objectives' rationale.

Content and presentation elements:

ASE_OBJ.2.1C The statement of security objectives shall describe the security

objectives for the TOE and the security objectives for the operational

environment.

ASE_OBJ.2.2C The security objectives rationale shall trace each security objective

for the TOE back to threats countered by that security objective and

OSPs enforced by that security objective.

ASE_OBJ.2.3C	The security objectives rationale shall trace each security objective for the operational environment back to threats countered by that security objective, OSPs enforced by that security objective, and assumptions upheld by that security objective.
ASE_OBJ.2.4C	The security objectives rationale shall demonstrate that the security objectives counter all threats.
ASE_OBJ.2.5C	The security objectives rationale shall demonstrate that the security objectives enforce all OSPs.
ASE_OBJ.2.6C	The security objectives rationale shall demonstrate that the security objectives for the operational environment uphold all assumptions.

Evaluator action elements:

ASE_OBJ.2.1E The evaluator shall confirm that the information provided meets all requirements for content and presentation of evidence.

6.2.1.5 ASE_REQ.2 Derived security requirements

Dependencies: ASE_OBJ.2 Security objectives

ASE_ECD.1 Extended components definition

Developer action elements:

ASE_REQ.2.1D	The developer shall provide a statement of security requirements.
ASE_REQ.2.2D	The developer shall provide a security requirements' rationale.

Content and presentation elements:

	•	
ASE_REQ	Q.2.1C	The statement of security requirements shall describe the SFRs and the SARs.
ASE_REQ	Q.2.2C	All subjects, objects, operations, security attributes, external entities and other terms that are used in the SFRs and the SARs shall be defined.
ASE_REQ	Q.2.3C	The statement of security requirements shall identify all operations on the security requirements.
ASE_REQ	Q.2.4C	All operations shall be performed correctly.
ASE_REQ).2.5C	Each dependency of the security requirements shall either be satisfied, or the security requirements rationale shall justify the dependency not being satisfied.
ASE_REQ	Q.2.6C	The security requirements rationale shall trace each SFR back to the security objectives for the TOE.
ASE_REQ	Q.2.7C	The security requirements rationale shall demonstrate that the SFRs meet all security objectives for the TOE.
ASE_REQ	Q.2.8C	The security requirements rationale shall explain why the SARs were chosen.
ASE_REQ	Q.2.9C	The statement of security requirements shall be internally consistent.

Evaluator action elements:

ASE_REQ.2.1E The evaluator shall confirm that the information provided meets all requirements for content and presentation of evidence.

6.2.1.6 ASE_SPD.1 Security problem definition

Dependencies: No dependencies.

Developer action elements:

ASE_SPD.1.1D The developer shall provide a security problem definition.

Content and presentation elements:

ASE_SPD.1.1C The security problem definition shall describe the threats.

ASE_SPD.1.2C All threats shall be described in terms of a threat agent, an asset, and

an adverse action.

ASE_SPD.1.3C The security problem definition shall describe the OSPs.

ASE_SPD.1.4C The security problem definition shall describe the assumptions about

the operational environment of the TOE.

Evaluator action elements:

ASE SPD.1.1E The evaluator shall confirm that the information provided meets all

requirements for content and presentation of evidence.

6.2.1.7 ASE_TSS.1 TOE summary specification

Dependencies: ASE_INT.1 ST introduction

ASE_REQ.1 Stated security requirements

ADV_FSP.1 Basic functional specification

Developer action elements:

ASE_TSS.1.1D The developer shall provide a TOE summary specification.

Content and presentation elements:

ASE_TSS.1.1C The TOE summary specification shall describe how the TOE meets

each SFR.

Evaluator action elements:

ASE_TSS.1.1E The evaluator shall confirm that the information provided meets all

requirements for content and presentation of evidence.

ASE_TSS.1.2E The evaluator shall confirm that the TOE summary specification is

consistent with the TOE overview and the TOE description.

6.2.2 Class ADV: Development

6.2.2.1 ADV_ARC.1 Security architecture description

Dependencies: ADV_FSP.1 Basic functional specification

ADV_TDS.1 Basic design

Developer action elements:

ADV_ARC.1.1D The developer shall design and implement the TOE so that the

security features of the TSF cannot be bypassed.

ADV ARC.1.2D The developer shall design and implement the TSF so that it is

able to protect itself from tampering by untrusted active entities.

ADV_ARC.1.3D The developer shall provide a security architecture description of the TSF.

Content and presentation elements:

ADV_ARC.1.1C	The security architecture description shall be at a level of detail commensurate with the description of the SFR-enforcing
	abstractions described in the TOE design document.
ADM ADC 12C	The constitution of the constitution of the state of the

ADV_ARC.1.2C The security architecture description shall describe the security domains maintained by the TSF consistently with the SFRs.

ADV_ARC.1.3C The security architecture description shall describe how the TSF initialisation process is secure.

ADV_ARC.1.4C The security architecture description shall demonstrate that the TSF protects itself from tampering.

ADV_ARC.1.5C The security architecture description shall demonstrate that the TSF prevents bypass of the SFR-enforcing functionality.

Evaluator action elements:

ADV_ARC.1.1E The evaluator shall confirm that the information provided meets all requirements for content and presentation of evidence.

6.2.2.2 ADV_FSP.3 Functional specification with complete summary

Dependencies: ADV_TDS.1 Basic design

Developer action elements:

ADV_FSP.3.1D The developer shall provide a functional specification.

ADV_FSP.3.2D The developer shall provide a tracing from the functional specification to the SFRs.

Content and presentation elements:

ADV_FSP.3.1C	The functional specification shall completely represent the TSF.
ADV_FSP.3.2C	The functional specification shall describe the purpose and method of use for all TSFI.
ADV_FSP.3.3C	The functional specification shall identify and describe all parameters associated with each TSFI.
ADV_FSP.3.4C	For each SFR-enforcing TSFI, the functional specification shall

describe the SFR-enforcing actions associated with the TSFI.

ADV_FSP.3.5C For each SFR-enforcing TSFI, the functional specification shall describe direct error messages resulting from SFR-enforcing actions and exceptions associated with invocation of the TSFI.

ADV_FSP.3.6C The functional specification shall summarise the SFR-supporting and SFR-non-interfering actions associated with each TSFI.

ADV_FSP.3.7C The tracing shall demonstrate that the SFRs trace to TSFIs in the functional specification.

Evaluator action elements:

ADV_FSP.3.1E The evaluator shall confirm that the information provided meets all

requirements for content and presentation of evidence.

ADV_FSP.3.2E The evaluator shall determine that the functional specification is an

accurate and complete instantiation of the SFRs.

6.2.2.3 ADV_TDS.2 Architectural design

Dependencies: ADV_FSP.3 Functional specification with complete summary

Developer action elements:

ADV_TDS.2.1D The developer shall provide the design of the TOE.

ADV_TDS.2.2D The developer shall provide a mapping from the TSFI of the

functional specification to the lowest level of decomposition

available in the TOE design.

Content and presentation elements:

ADV_TDS.2.1C The design shall describe the structure of the TOE in terms of

subsystems.

ADV TDS.2.2C The design shall identify all subsystems of the TSF.

ADV TDS.2.3C The design shall describe the behaviour of each SFR non-interfering

subsystem of the TSF in detail sufficient to determine that it is SFR

non-interfering.

ADV_TDS.2.4C The design shall describe the SFR-enforcing behaviour of the SFR-

enforcing subsystems.

ADV_TDS.2.5C The design shall summarise the SFR-supporting and SFR-non-

interfering behavior of the SFR-enforcing subsystems.

ADV_TDS.2.6C The design shall summarise the behaviour of the SFR-supporting

subsystems.

ADV_TDS.2.7C The design shall provide a description of the interactions among all

subsystems of the TSF.

ADV_TDS.2.8C The mapping shall demonstrate that all TSFIs trace to the behaviour

described in the TOE design that they invoke.

Evaluator action elements:

ADV TDS.2.1E The evaluator shall confirm that the information provided meets all

requirements for content and presentation of evidence.

ADV TDS.2.2E The evaluator shall determine that the design is an accurate and

complete instantiation of all security functional requirements.

6.2.3 Class AGD: Guidance documents

6.2.3.1 AGD_OPE.1 Operational user guidance

Dependencies: ADV_FSP.1 Basic functional specification

Developer action elements:

AGD_OPE.1.1D The developer shall provide operational user guidance.

Content and presentation elements:

AGD_OPE.1.1C The operational user guidance shall describe, for each user role, the user-accessible functions and privileges that should be controlled in a secure processing environment, including appropriate warnings.

AGD_OPE.1.2C The operational user guidance shall describe, for each user role, how to use the available interfaces provided by the TOE in a secure manner.

AGD_OPE.1.3C The operational user guidance shall describe, for each user role, the available functions and interfaces, in particular all security parameters under the control of the user, indicating secure values as appropriate.

AGD_OPE.1.4C The operational user guidance shall, for each user role, clearly present each type of security-relevant event relative to the user-accessible functions that need to be performed, including changing the security characteristics of entities under the control of the TSF.

AGD_OPE.1.5C The operational user guidance shall identify all possible modes of operation of the TOE (including operation following failure or operational error), their consequences and implications for maintaining secure operation.

AGD_OPE.1.6C The operational user guidance shall, for each user role, describe the security measures to be followed in order to fulfill the security objectives for the operational environment as described in the ST.

AGD_OPE.1.7C The operational user guidance shall be clear and reasonable.

Evaluator action elements:

AGD_OPE.1.1E The evaluator shall confirm that the information provided meets all requirements for content and presentation of evidence.

6.2.3.2 AGD_PRE.1 Preparative procedures

Dependencies: No dependencies.

Developer action elements:

AGD_PRE.1.1D The developer shall provide the TOE including its preparative procedures.

Content and presentation elements:

AGD_PRE.1.1C The preparative procedures shall describe all the steps necessary for secure acceptance of the delivered TOE in accordance with the developer's delivery procedures.

AGD_PRE.1.2C The preparative procedures shall describe all the steps necessary for secure installation of the TOE and for the secure preparation of the operational environment in accordance with the security objectives for the operational environment as described in the ST.

Evaluator action elements:

AGD_PRE.1.1E The evaluator shall confirm that the information provided meets all requirements for content and presentation of evidence.

AGD_PRE.1.2E The evaluator shall apply the preparative procedures to confirm that the TOE can be prepared securely for operation.

6.2.4 Class ALC: Life-cycle support

6.2.4.1 ALC CMC.3 Authorisation controls

Dependencies: ALC_CMS.1 TOE CM coverage

ALC_DVS.1 Identification of security measures
ALC LCD.1 Developer defined life-cycle model

Developer action elements:

ALC_CMC.3.1D The developer shall provide the TOE and a reference for the TOE.

ALC_CMC.3.2D The developer shall provide the CM documentation.

ALC_CMC.3.3D The developer shall use a CM system.

Content and presentation elements:

ALC_CMC.3.1C The TOE shall be labelled with its unique reference.

ALC_CMC.3.2C The CM documentation shall describe the method used to uniquely

identify the configuration items.

ALC_CMC.3.3C The CM system shall uniquely identify all configuration items.

ALC_CMC.3.4C The CM system shall provide measures such that only authorised

changes are made to the configuration items.

ALC_CMC.3.5C The CM documentation shall include a CM plan.

ALC_CMC.3.6C The CM plan shall describe how the CM system is used for the

development of the TOE.

ALC_CMC.3.7C The evidence shall demonstrate that all configuration items are being

maintained under the CM system.

ALC_CMC.3.8C The evidence shall demonstrate that the CM system is being operated

in accordance with the CM plan.

Evaluator action elements:

ALC_CMC.3.1E The evaluator shall confirm that the information provided meets all

requirements for content and presentation of evidence.

6.2.4.2 ALC_CMS.3 Implementation representation CM coverage

Dependencies: No dependencies.

Developer action elements:

ALC_CMS.3.1D The developer shall provide a configuration list for the TOE.

Content and presentation elements:

ALC_CMS.3.1C The configuration list shall include the following: the TOE itself; the

evaluation evidence required by the SARs; the parts that comprise the

TOE; and the implementation representation.

ALC_CMS.3.2C The configuration list shall uniquely identify the configuration items.

ALC_CMS.3.3C For each TSF relevant configuration item, the configuration list shall

indicate the developer of the item.

Evaluator action elements:

ALC_CMS.3.1E The evaluator shall confirm that the information provided meets all requirements for content and presentation of evidence.

6.2.4.3 ALC_DEL.1 Delivery procedures

Dependencies: No dependencies.

Developer action elements:

ALC_DEL.1.1D The developer shall document and provide procedures for delivery of

the TOE or parts of it to the consumer.

ALC_DEL.1.2D The developer shall use the delivery procedures.

Content and presentation elements:

ALC_DEL.1.1C The delivery documentation shall describe all procedures that are

necessary to maintain security when distributing versions of the TOE

to the consumer.

Evaluator action elements:

ALC_DEL.1.1E The evaluator shall confirm that the information provided meets all

requirements for content and presentation of evidence.

6.2.4.4 ALC_DVS.1 Identification of security measures

Dependencies: No dependencies.

Developer action elements:

ALC_DVS.1.1D The developer shall produce and provide development security

documentation.

Content and presentation elements:

ALC DVS.1.1C The development security documentation shall describe all the

physical, procedural, personnel, and other security measures that are necessary to protect the confidentiality and integrity of the TOE

design and implementation in its development environment.

Evaluator action elements:

ALC DVS.1.1E The evaluator shall confirm that the information provided meets all

requirements for content and presentation of evidence.

ALC_DVS.1.2E The evaluator shall confirm that the security measures are being

applied.

6.2.4.5 ALC_FLR.2 Flaw reporting procedures

Dependencies: No dependencies.

Developer action elements:

ALC_FLR.2.1D The developer shall document and provide flaw remediation

procedures addressed to TOE developers.

ALC_FLR.2.2D The developer shall establish a procedure for accepting and acting

upon all reports of security flaws and requests for corrections to those

flaws.

ALC FLR.2.3D The developer shall provide flaw remediation guidance addressed to

TOE users.

1	
ALC_FLR.2.1C	The flaw remediation procedures documentation shall describe the procedures used to track all reported security flaws in each release of the TOE.
ALC_FLR.2.2C	The flaw remediation procedures shall require that a description of the nature and effect of each security flaw be provided, as well as the status of finding a correction to that flaw.
ALC_FLR.2.3C	The flaw remediation procedures shall require that corrective actions be identified for each of the security flaws.
ALC_FLR.2.4C	The flaw remediation procedures documentation shall describe the methods used to provide flaw information, corrections and guidance on corrective actions to TOE users.
ALC_FLR.2.5C	The flaw remediation procedures shall describe a means by which the developer receives from TOE users reports and enquiries of suspected security flaws in the TOE.
ALC_FLR.2.6C	The procedures for processing reported security flaws shall ensure that any reported flaws are remediated and the remediation procedures issued to TOE users.
ALC_FLR.2.7C	The procedures for processing reported security flaws shall provide safeguards that any corrections to these security flaws do not introduce any new flaws.
ALC_FLR.2.8C	The flaw remediation guidance shall describe a means by which TOE users report to the developer any suspected security flaws in the TOE.

Evaluator action elements:

ALC_FLR.2.1E The evaluator shall confirm that the information provided meets all requirements for content and presentation of evidence.

6.2.4.6 ALC_LCD.1 Developer defined life-cycle model

Dependencies: No dependencies.

Developer action elements:

ALC_LCD.1.1D The developer shall establish a life-cycle model to be used in the development and maintenance of the TOE.

ALC_LCD.1.2D The developer shall provide life-cycle definition documentation.

Content and presentation elements:

ALC_LCD.1.1C The life-cycle definition documentation shall describe the model used to develop and maintain the TOE.

ALC_LCD.1.2C The life-cycle model shall provide for the necessary control over the development and maintenance of the TOE.

Evaluator action elements:

ALC_LCD.1.1E The evaluator shall confirm that the information provided meets all requirements for content and presentation of evidence.

6.2.5 Class ATE: Tests

6.2.5.1 ATE_COV.2 Analysis of coverage

Dependencies: ADV_FSP.2 Security-enforcing functional specification

ATE_FUN.1 Functional testing

Developer action elements:

ATE COV.2.1D The developer shall provide an analysis of the test coverage.

Content and presentation elements:

ATE_COV.2.1C The analysis of the test coverage shall demonstrate the

correspondence between the tests in the test documentation and the

TSFIs in the functional specification.

ATE_COV.2.2C The analysis of the test coverage shall demonstrate that all TSFIs in

the functional specification have been tested.

Evaluator action elements:

ATE COV.2.1E The evaluator shall confirm that the information provided meets all

requirements for content and presentation of evidence.

6.2.5.2 ATE_DPT.1 Testing: basic design

Dependencies: ADV_ARC.1 Security architecture description

ADV_TDS.2 Architectural design ATE_FUN.1 Functional testing

Developer action elements:

ATE_DPT.1.1D The developer shall provide the analysis of the depth of testing.

Content and presentation elements:

ATE_DPT.1.1C The analysis of the depth of testing shall demonstrate the

correspondence between the tests in the test documentation and the

TSF subsystems in the TOE design.

ATE_DPT.1.2C The analysis of the depth of testing shall demonstrate that all TSF

subsystems in the TOE design have been tested.

Evaluator action elements:

ATE_DPT.1.1E The evaluator shall confirm that the information provided meets all

requirements for content and presentation of evidence.

6.2.5.3 ATE_FUN.1 Functional testing

Dependencies: ATE_COV.1 Evidence of coverage

Developer action elements:

ATE_FUN.1.1D The developer shall test the TSF and document the results.

ATE_FUN.1.2D The developer shall provide test documentation.

Content and presentation elements:

ATE_FUN.1.1C The test documentation shall consist of test plans, expected test

results, and actual test results.

ATE_FUN.1.2C The test plans shall identify the tests to be performed and describe the

scenarios for performing each test. These scenarios shall include any

ordering dependencies on the results of other tests.

ATE_FUN.1.3C The expected test results shall show the anticipated outputs from a

successful execution of the tests.

ATE_FUN.1.4C The actual test results shall be consistent with the expected test

results.

Evaluator action elements:

ATE_FUN.1.1E The evaluator shall confirm that the information provided meets all

requirements for content and presentation of evidence.

6.2.5.4 ATE_IND.2 Independent testing - sample

Dependencies: ADV_FSP.2 Security-enforcing functional specification

AGD_OPE.1 Operational user guidance

AGD_PRE.1 Preparative procedures

ATE_COV.1 Evidence of coverage

ATE_FUN.1 Functional testing

Developer action elements:

ATE_IND.2.1D The developer shall provide the TOE for testing.

Content and presentation elements:

ATE_IND.2.1C The TOE shall be suitable for testing.

ATE_IND.2.2C The developer shall provide an equivalent set of resources to those

that were used in the developer's functional testing of the TSF.

Evaluator action elements:

ATE_IND.2.1E The evaluator shall confirm that the information provided meets all

requirements for content and presentation of evidence.

ATE_IND.2.2E The evaluator shall execute a sample of tests in the test

documentation to verify the developer test results.

ATE_IND.2.3E The evaluator shall test a subset of the TSF to confirm that the TSF

operates as specified.

6.2.6 Class AVA: Vulnerability assessment

6.2.6.1 AVA_VAN.2 Vulnerability analysis

Dependencies: ADV_ARC.1 Security architecture description

ADV FSP.2 Security-enforcing functional specification

ADV_TDS.1 Basic design

AGD_OPE.1 Operational user guidance

AGD_PRE.1 Preparative procedures.

Developer action elements:

AVA_VAN.2.1D The developer shall provide the TOE for testing.

Content and presentation elements:

AVA VAN.2.1C The TOE shall be suitable for testing.

Evaluator action elements:

AVA_VAN.2.1E The evaluator shall confirm that the information provided meets all

requirements for content and presentation of evidence.

AVA_VAN.2.2E The evaluator shall perform a search of public domain sources to

identify potential vulnerabilities in the TOE.

AVA_VAN.2.3E The evaluator shall perform an independent vulnerability analysis of

the TOE using the guidance documentation, functional specification, TOE design and security architecture description to identify potential

vulnerabilities in the TOE.

AVA_VAN.2.4E The evaluator shall conduct penetration testing, based on the

identified potential vulnerabilities, to determine that the TOE is resistant to attacks performed by an attacker possessing Basic attack

potential.

6.3 Security Requirements Rationale

This section demonstrates that the security requirements are satisfied with the security objectives for the TOE.

6.3.1 Security Functional Requirements' Rationale

The security functional requirements' rationale shall demonstrate the following:

- Each security objective is addressed based on at least one security functional requirement.
- Each security functional requirement addresses at least one security objective.

Table 42: Completeness of security functional requirements

							TOI	E Secu	rity Fu	ınctioı	1						
	O.DOC.NO_DIS	O.DOC.NO_ALT	O.FUNC.NO_ALT	O.PROT.NO_ALT	O.CONF.NO_DIS	O.CONF.NO_ALT	O.USER.AUTHORIZED	O.INTERFACE.MANAGED	O.SOFTWARE.VERIFIED	O.AUDIT.LOGGED	O.AUDIT_STORAGE.PROTECTED	O.AUDIT_ACCESS.AUTHORIZED	O.DATA.ENCRYPTED	O.DATA.OVERWRITTEN	O.FAX_DATA.FORMAT	O.INFO.FLOW_CONTROLED	O.TIME_STAMP_RELIABLE
FAU_GEN.1										✓							
FAU_GEN.2										✓							

EALL CAD 1						1										
FAU_SAR.1											√					
FAU_SAR.2									,		✓					
FAU_SEL.1									✓							
FAU_STG.1										√						
FAU_STG.4										✓						
FCS_CKM.1(1)	✓											✓				
FCS_CKM.1(2)	✓	✓	✓	✓	✓	✓										
FCS_CKM.4(1)	✓											✓				
FCS_CKM.4(2)	✓	✓	✓	✓	✓	✓										
FCS_COP.1(1)	✓											✓				
FCS_COP.1(2)	✓	✓	✓	✓	✓	✓										
FDP_ACC.1(1)	✓	✓	✓													
FDP_ACC.1(2)							✓									
FDP_ACF.1(1)	\	✓	✓													
FDP_ACF.1(2)							✓									
FDP_ETC.1	✓															
FDP_IFC.1(1)															✓	
FDP_IFC.1(2)															✓	
FDP_IFC.1(3)														✓		
FDP_IFC.1(4)															✓	
FDP_IFF.1(1)															✓	
FDP_IFF.1(2)															✓	
FDP_IFF.1(3)														✓		
FDP_IFF.1(4)															✓	
FDP_RIP.1	✓												✓			
FIA_AFL.1							✓									
FIA_ATD.1							✓									
FIA_UAU.2							✓	✓								
FIA_UAU.7							✓									
FIA_UID.2	✓	✓	✓	✓	✓	✓	✓	✓	✓							
FIA_USB.1							✓									
FMT_MOF.1								1								
FMT_MSA.1	✓	✓	✓				✓									
FMT_MSA.3(1)															✓	
FMT_MSA.3(2)	✓	√	√				✓								✓	
FMT_MTD.1				√	✓	√										
FMT_SMF.1	√	√	√	✓	✓	√										
FMT_SMR.1	√	√	√	✓	✓	√	✓									
FPT_FDI_EXP.1								1								
FPT_STM.1									✓							√
111_01111.1						<u> </u>	<u> </u>									<u>[]</u>

FPT_TST.1									✓				
FTA_SSL.3							✓	✓					
FTP_ITC.1	✓	✓	✓	✓	✓	✓							

Table 43: Security Requirements Rationale

Objectives	Description	SFRs	Purpose
O.DOC.NO_DIS O.DOC.NO_ALT	Protection of User Data from unauthorized disclosure or	FDP_ACC.1(1)	Enforces protection by establishing an access control policy.
O.FUNC.NO_ALT	alteration	FDP_ACF.1(1)	Supports the access control policy by providing an access control function.
		FIA_UID.2	Supports access control and security roles by requiring user identification.
		FMT_MSA.1	Supports access control function by enforcing control of security attributes.
		FMT_MSA.3(2)	Supports access control and information flow control function by enforcing control of security attribute defaults.
		FMT_SMF.1	Supports control of security attributes by requiring functions to control attributes.
		FMT_SMR.1	Supports control of security attributes by requiring security roles.
		FTP_ITC.1	Enforces protection by requiring the use of trusted channels for communication of data over Shared-medium Interfaces.
O.DOC.NO_DIS	Protection of User Document Data from unauthorized disclosure	FCS_CKM.1(1)	Supports encryption of the data to to protect the data transmitted via network by generating cryptographic keys.
		FCS_CKM.4(1)	Supports encryption of the data to protect the data transmitted via network by destructing cryptographic keys.
		FCS_COP.1(1)	Supports encryption of the data to protect the data transmitted via network by performing a cryptographic operation.
		FDP_ETC.1	Supports access control policy by exporting the user data without the user data's associated security attributes.
		FDP_RIP.1	Enforces protection by making residual data unavailable.
O.PROT.NO_ALT O.CONF.NO_DIS	Protection of TSF Data from Unauthorized disclosure or alteration	FIA_UID.2	Supports access control and security roles by requiring user identification.

Objectives	Description	SFRs	Purpose
O.CONF.NO_ALT		FMT_MTD.1	Enforces protection by restricting access.
		FMT_SMF.1	Supports control of security attributes by requiring functions to control attributes.
		FMT_SMR.1	Supports control of security attributes by requiring security roles.
		FTP_ITC.1	Enforces protection by requiring the use of trusted channels for communication of data over Shared-medium Interfaces
O.USER. AUTHORIZED	Authorization of Normal Users and Administrators to use the TOE	FDP_ACC.1(2)	Enforces authorization by establishing an access control policy.
		FDP_ACF.1(2)	Supports the access control policy by providing an access control function.
		FIA_AFL.1	Supports authentication by handling authentication failure.
		FIA_ATD.1	Supports authorization by associating security attributes with users.
		FIA_UAU.2	Enforces authorization by requiring user authentication.
		FIA_UAU.7	Supports authorization by protecting authentication feedback.
		FIA_UID.2	Enforces authorization by requiring user identification.
		FIA_USB.1	Enforces authorization by distinguishing subject security attributes associated with user roles.
		FMT_MSA.1	Supports access control function by enforcing control of security attributes.
		FMT_MSA.3(2)	Supports access control and information flow control function by enforcing control of security attribute defaults.
		FMT_SMR.1	Supports authorization by requiring security roles.
		FTA_SSL.3	Enforces authorization by terminating inactive sessions.
O.INTERFACE. MANAGED	Management of external interfaces	FIA_UAU.2	Enforces management of external interfaces by requiring user authentication.
		FIA_UID.2	Enforces management of external interfaces by requiring user identification.
		FMT_MOF.1	Enforces management of security functions behavior by restricting the ability to

Objectives	Description	SFRs	Purpose
			U.ADMINISTRATOR.
		FTA_SSL.3	Enforces management of external interfaces by terminating inactive sessions.
		FPT_FDI_EXP.1	Enforces management of external interfaces by requiring (as needed) administrator control of data transmission from external Interfaces to Shared-medium Interfaces.
O.SOFTWARE. VERIFIED	Verification of software integrity	FPT_TST.1	Enforces verification of software by requiring self-tests.
O.AUDIT.LOGGED	Logging and authorized access to audit events	FAU_GEN.1	Enforces audit policies by requiring logging of relevant events.
		FAU_GEN.2	Enforces audit policies by requiring logging of information associated with audited events.
		FAU_SEL.1	Supports audit policies by providing the ability to select the set of events to be audited.
		FIA_UID.2	Supports audit policies by associating a user's identity with events.
		FPT_STM.1	Supports audit policies by requiring time stamps associated with events.
O.AUDIT_STORAG E.PROTECTED	Protected audit trail storage and prevention of audit data loss	FAU_STG.1	Enforces protection of audit trail storage by preventing unauthorized modifications to the stored audit records in the audit trail.
		FAU_STG.4	Enforces prevention of audit data loss by overwriting the oldest stored audit records.
O.AUDIT_ACCESS. AUTHORIZED	Access control of audit records only by authorized persons	FAU_SAR.1	Enforces the audit review function by providing authorized U.ADMINISTRATOR with the ability to read all of audit information from the audit records.
		FAU_SAR.2	Enforces restriction of the audit review function by prohibiting all users read access to the audit records, except those users that have been granted access specifically.
O.DATA. ENCRYPTED	Encryption of the data to be stored into the HDD	FCS_CKM.1(1)	Supports encryption of the data to be stored on the HDD by generating cryptographic keys.
		FCS_CKM.4(1)	Supports encryption of the data to be stored on the HDD by destructing cryptographic keys.
		FCS_COP.1(1)	Supports encryption of the data to be stored on the HDD by

Objectives	Description	SFRs	Purpose
			performing a cryptographic operation.
O.DATA. OVERWRITTEN	Image overwrite to protect the used document data in the HDD	FDP_RIP.1	Enforces protection by making residual data unavailable.
O.FAX_DATA.FOR MAT	Block incoming fax data if received fax data does not	FDP_IFC.1(3)	Enforces protection by establishing a FAX data control policy.
	qualify fax image standard.	FDP_IFF.1(3)	Supports FAX data control policy by providing information flow control function.
O.INFO.FLOW_CO NTROLED	Control inflowing information data that are not	FDP_IFC.1(1)	Enforces protection by establishing a MAC filtering rule policy.
	allowed from external network.	FDP_IFC.1(2)	Enforces protection by establishing an IP filtering rule policy.
		FDP_IFC.1(4)	Enforces protection by establishing a Protocol/Port information flow control policy.
		FDP_IFF.1(1)	Supports the MAC filtering rule policy by providing an information flow control function.
		FDP_IFF.1(2)	Supports the IP filtering rule policy by providing an information flow control function.
		FDP_IFF.1(4)	Supports the Protocol/Port information flow control policy by providing an information flow control function.
		FMT_MSA.3(1)	Supports the access control and information flow control function by enforcing control of security attribute defaults.
		FMT_MSA.3(2)	Supports access control and information flow control function by enforcing control of security attribute defaults.
O.TIME_STAMP.R ELIABLE	Providing reliable time- stamps for accurate audit logs about the TOE	FPT_STM.1	Supports reliable time-stamps for accurate audit logs about the TOE

6.3.2 Security Assurance Requirements Rationale

Security assurance requirements of this security target conform to IEEE Std 2600.1-2009 Version 1.0 (CCEVS-VR-VID10340-2009, June 12, 2009) as known as U.S. Government Protection Profile for Hardcopy Devices in Basic Robustness Environments [PP].

This Security Target has been developed for Hardcopy Devices used in restrictive commercial information processing environments that require a relatively high level of document security, operational accountability, and information assurance. The TOE environment will be exposed to only a low level of risk because it is assumed that the TOE will be located in a restricted or monitored environment that provides almost constant protection from unauthorized and unmanaged access to the TOE and its data interfaces. Agents cannot physically access any non-volatile storage without disassembling the TOE, except for removable non-volatile storage devices, where protection of User

and TSF Data are provided when such devices are removed from the TOE environment. Agents have limited or no means of infiltrating the TOE with code to effect a change, and the TOE self-verifies its executable code to detect unintentional malfunctions. As such, the Evaluation Assurance Level 3 is appropriate.

EAL 3 is augmented with ALC_FLR.2, Flaw reporting procedures. ALC_FLR.2 ensures that instructions and procedures for the reporting and remediation of identified security flaws are in place, and their inclusion is expected by the consumers of this TOE.

6.4 Dependency Rationale

6.4.1 SFR Dependencies

FIA_AFL.1 and FIA_UAU.7 have a dependency relationship with FIA_UAU.1, but they are satisfied by FIA_UAU.2 that has a hierarchical relationship with FIA_UAU.1.

FIA_GEN.2, FIA_UAU.2 and FMT_SMR.1 have a dependency relationship with FIA_UID.1, but they are satisfied by FIA_UID.2 that has a hierarchical relationship with FIA_UID.1.

Table 44: Dependencies on the TOE Security Functional Components

No.	Functional Component ID	Dependencies	Reference
1	FAU_GEN.1	FPT_STM.1	
2	FAU_GEN.2	FAU_GEN.1, FIA_UID.1	Hierarchically by FIA_UID.2
3	FAU_SAR.1	FAU_GEN.1	
4	FAU_SAR.2	FAU_SAR.1	
5	FAU_SEL.1	FAU_GEN.1, FMT_MTD.1	
6	FAU_STG.1	FAU_GEN.1	
7	FAU_STG.4	FAU_STG.1	
8	FCS_CKM.1(1)(2)	[FCS_CKM.2 or FCS_COP.1] FCS_CKM.4	
9	FCS_CKM.4(1)(2)	[FDP_ITC.1, or FDP_ITC.2, or FCS_CKM.1]	
10	FCS_COP.1(1)(2)	[FDP_ITC.1, or FDP_ITC.2, or FCS_CKM.1]	

		FCS_CKM.4	
11	EDD ACC 1	EDD ACE 1	
12	FDP_ACC.1	FDP_ACF.1	
12	FDP_ACF.1	FDP_ACC.1, FMT_MSA.3	
13	FDP_ETC.1	[FDP_ACC.1, or FDP_IFC.1]	
14	FDP_IFC.1	FDP_IFF.1	
15	FDP_IFF.1	FDP_IFC.1, FMT_MSA.3	
16	FDP_RIP.1	-	
17	FIA_AFL.1	FIA_UAU.1	Hierarchically by FIA_UAU.2
18	FIA_ATD.1	-	
19	FIA_UAU.2	FIA_UID.1	Hierarchically by FIA_UID.2
20	FIA_UAU.7	FIA_UAU.1	Hierarchically by FIA_UAU.2
21	FIA_UID.2	-	
22	FIA_USB.1	FIA_ATD.1	
23	FMT_MOF.1	FMT_SMR.1, FMT_SMF.1	
24	FMT_MSA.1	[FDP_ACC.1 or FDP_IFC.1], FMT_SMR.1, FMT_SMF.1	
25	FMT_MSA.3	FMT_MSA.1 FMT_SMR.1	
26	FMT_MTD.1	FMT_SMR.1, FMT_SMF.1	
27	FMT_SMF.1	-	
28	FMT_SMR.1	FIA_UID.1	Hierarchically by FIA_UID.2
29	FPT_FDI_EXP.1	FMT_SMF.1, FMT_SMR.1	
30	FPT_STM.1	-	
31	FPT_TST.1	-	
32	FTA_SSL.3	-	

33 FI	DP_ACC.1 or FDP_IFC.1], MT_MSA.3
-------	-------------------------------------

6.4.2 SAR Dependencies

The dependency of each assurance package (EAL3) provided by the CC is already satisfied.

ALC_FLR.2 added to the assurance package (EAL3) has no dependency relationship with others, so it is satisfied.

7 TOE Summary Specification

7.1 TOE Security Functions

This section presents the security functions performed by the TOE to satisfy the identified SFRs in Section 6.1

- Identification & Authentication (TSF_FIA)
- Network Access Control (TSF NAC)
- Security Management (TSF_FMT)
- Security Audit (TSF_FAU)
- Image Overwrite (TSF_IOW)
- Data Encryption (TSF_NVE)
- Fax Data Control (TSF_FLW)
- Self Testing (TSF_STE)
- Secure Communication (TSF_SCO)

7.1.1 Identification & Authentication (TSF_FIA)

Relevant SFR: FIA_AFL.1, FIA_ATD.1, FIA_UAU.2, FIA_UAU.7, FIA_UID.2, FIA_USB.1, FMT_SMR.1, FTA_SSL.3, FDP_ACC.1(1)(2), FDP_ACF.1(1)(2), FDP_ETC.1

The TOE can restrict U.USER from accessing the machine or application. U. ADMINISTRATOR can also give specific permission for U.USER to only use certain features of the machine.

U.USER should be identified and authenticated by entering as ID and Password to access the TOE's management functions.

In the authentication process, only ambiguous feedback, like a user's password displayed as * or •, are provided to protect users from dictionary attack and leakage of user information.

- U. ADMINISTRATOR can choose the authentication method for user authentication.
- -Basic authentication: Activate basic authentication. U.USER is asked to login when options available only to U. ADMINISTRATOR are selected.
- -Device authentication: Activate device authentication. Device authentication requests U.USER to login before using all device applications. U.USER cannot use any application without logging in.
- U. ADMINISTRATOR can choose the login identification method.
- -Local authentication is performed internally by the TOE (for U.USER).
- -Remote authentication is performed externally by authentication servers (SMB, Kerberos, LDAP server) in the operational environment of the TOE (only for U.NORMAL).
- U. ADMINISTRATOR can configure the Log in Restriction & Log out Policy.

U.ADMINISTRATOR can set the limit number of consecutive invalid authentication attempts from between 1 to 99 (default value: 3). When the number of consecutive invalid authentication attempts has exceeded the limit number set by U.ADMINISTRATOR within 3 minutes (default value: can be set to 1-59 minutes), the account will be locked for 3 minutes (default value; can be set to 1-59 minute(s)). If U.USER is idle for 5 minutes (default value: can be set to 1-120 minutes), the mutual session will be terminated automatically.

U.USER password should be at least 9-characters long (default value; can be set to 9-63 characters long) and at least 1 number,1 special character, and 1 alphabetical character.

U.ADMINISTRATOR can make periodical password expiration compulsory. If password expiration period is enabled, the default period value is 90 days and can be set to 1-180 day(s).

The TOE supports the role management and user profile to manage U.USER.

-Role Management: U.ADMINISTRATOR can give permissions to U.USER to only use certain features of the machine and can give different rights to different U.USERs by using role management.

-User profile: The TSF shall store user information on the machine's hard drive. U.ADMINISTRATOR can use this feature to manage the users using the machine. U.ADMINISTRATOR can also group the users and manage them as a group. U.ADMINISTRATOR can add up to 1,000 entries. The U.USER identified by user ID and password is allowed to modify his/her password. U.USER is allowed to view all of U.USER's own profile information. When it comes to the role, U.USER is allowed to see only the role to which he/she belongs.

TOE enforces the Custom Access Control & TOE Function Access Control based on the user role assigned to User group ID by U.ADMINISTRATOR when U.NORMAL performs read/delete/modify operations on the data owned by U.NORMAL or when U.NORMAL accesses print/scan/copy/fax/document storage retrieval functions offered by the MFP.

-Custom Access Control rule

U.NORMAL is able to perform operations (modify & delete) on the objects (D.DOC & D.FUNC) owned by his/her own when doing print/scan/fax-in/fax-out job, and U.NORMAL is able to perform operations (read) on the objects (D.DOC) owned by his/her own when doing a document storage and retrieval job. However, there is no access control restriction associated with a copy job. Additionally, the image data (.jpg, .bmp, .tiff, etc.) generated at the result of the fax/scan/document storage and retrieval job could be exported to a external server (SMB Server, FTP Server, Webdav Server, Mail Server) without security attributes associated with the user data.

-TOE Function Access Control

U.NORMAL is able to access and execute the printing/scanning/copying/faxing/document storage and retrieval functions explicitly authorized by U.ADMINISTRATOR to use the function.

User authentication is requested before accessing store print or the secure box.

This authentication needs to configure the password from the print driver, and it is used for loading a stored file using the control panel.

- Secure box

U.USER can save PC-printed, faxed, scanned, or copied documents in the box and print the saved documents later, and if U.USER wants the box to be a secured box, check the Secured Box and enter the password to be used for accessing the box.

- Store print & Confidential print

Confidential print is used for printing confidential documents. U.USER needs to enter a password to print it. Store print also only allows the U.USER who stored the file to access the file with the password by setting the secret property.

7.1.2 Network Access Control (TSF NAC)

Relevant SFR: FDP_IFC.1(1)(2)(4), FDP_IFF.1(1)(2)(4)

The MFP system including the TOE has a network interface card (network card) connected to an external network. The MFP system can send/receive data and MFP configuration information and, thus, is able to configure MFP settings.

There are two methods to control access to the MFP from outside of the TOE through a network;

- Protocol/Port control:
- 1) Network protocols: Raw TCP/IP Printing, LPR/LPD, HTTP, SLP, UPnP, mDNS, WINS, SNMPv1/v2, SetIP

IPv6, HTTPS, DDNS, WSD, SNMPv3 Protocol, SNTP Protocol

2) Port number: Logical channel in the range of 1 to 65535

A standard communication protocol and a port performs as a logical network channel. These services start up simultaneously as the system's network card boots. Among these services, the service that uses upper protocol utilizes a predefined "Well-known port".

The TOE only allows access from authorized ports, connection using authorized protocol services by configuring the port number, and enabling/disabling network services accessing the MFP system. Only U.ADMINISTRATOR can configure these functions, and these configurations are altered on each reboot of network card, and thus MFP system information and electronic image data are protected from unauthorized reading and falsification.

All packets are denied if there is no Protocol/Port information flow control rule allowed (enabled) by U.ADMINISTRATOR except for Raw TCP/IP Printing, LPR/LPD, HTTP, SLP, UPnP, mDNS, WINS, SNMPv1/v2, SetIP.

- IP and Mac Filtering:

U.ADMINISTRATOR can manage filtering rules for IPv4/IPv6 address and MAC address.

U.ADMINISTRATOR can register specific IP/MAC filtering rules.

All packets are allowed if there is no IP and MAC filtering rule registered by U.ADMINISTRATOR

1) IP filtering

All packets are only allowed as IP filtering rule registered by U.ADMINISTRATOR

U.ADMINISTRATOR can register priority to perform a filtering and services to accept.

(Services to accept: Raw TCP/IP Printing, LPR/LPD, HTTP, IPP, SNMP / Priority: 1~9)

2) MAC filtering

All packets via MAC addresses registered by U.ADMINISTRATOR are not allowed

7.1.3 Security Management (TSF_FMT)

Relevant SFR: FMT_MOF.1, FMT_MSA.1, FMT_MTD.1, FMT_SMF.1, FMT_SMR.1

The TOE accomplishes security management for the security function, TSF data, and security attribute. Only U.ADMINISTRATOR can manage the security functions after identification and authentication.

The TSF shall restrict the ability to determine the behavior of, and disable/enable the functions accessible to U.ADMINISTRATOR.

Table 45: Management of Security Functions Behavior

Committy Franction	Selection Operation				
Security Function	determine the behavior of	disable	enable		
System Reboot			0		
Authentication Mode	0		0		
Log in Identification	0	0	0		
Log in Restriction	0	0	0		
Log out Policy	0	0	0		
Log Configuration		0	0		
Secure HTTP		0	0		
IP/MAC Filtering	0	0	0		
Image Overwrite	0	0	0		
Data Encryption			0		
Self Testing		O	Ô		

The TSF shall restrict the ability to query, modify, delete, and add the security attributes accessible to U.ADMINISTRATOR.

Table 46: Management of Security Attributes

Security Attributes		Selection Operation				
Security Attributes	query	modify	delete	[add]		
MAC Address	0	0	0	0		
IPv4 or IPv6 Address	0	0	0	0		
Protocol (to deny)	0	0				
Port	0	0				
User group ID	0	0	0	0		

The TSF shall restrict the ability to query, modify, delete, and add the TSF data to the authorized identified roles.

Table 47: Management of TSF data

TSF data	Selection Operation	the authorized identified	
151 data	Selection Operation	roles	

	query	modify	delete	[add]	
Password of Secured Box		0	0	0	
Kerberos Server Configuration	0	0	0	0	
SMB Server Configuration	0	0	0	0	
LDAP Server Configuration	0	0	0	0	
FTP Server Configuration	0	0			
Webdav Server Configuration	0	0			
SMTP Server Configuration	0	0			
Address Box	0	0	0	0	
Log in Identification	0	0			
Log in Restriction	0	0			
Log out Policy	0	\circ			
User Role (Authority)	0	\circ	\circ	\circ	U.ADMINISTRATOR
External User Role	0	0	0	0	C.ADMINISTRATION
User Profile (Id, Password, PIN Code,	0	\circ	\circ	\bigcirc	
Group)		Ü			
Group Profile (Name, Role)	0	0	0	0	
Audit Log Data	0				
Network Protocol and Port Configuration	0	0			
Digital Certificate	0	0	0	0	
IPv4/6 filtering Address	0	\circ	\circ	\circ	
Mac filtering Address	0	0	\circ	\circ	
Image Overwrite configuration	0	0			
Encryption Key data			\circ	\circ	
Application Management	0	\circ	\circ	\circ	
Password(U.NORMAL)					U.NORMAL

There are two types of Users: U.NORMAL and U.ADMINISTRATOR:

U.ADMINISTRATOR has been specifically granted the authority to perform security management of the TOE and U.NORMAL is authorized to perform User Document Data processing functions (Copy, Scan, Fax, Print, Document Box) of the TOE and to modify his/her own password.

U.NORMAL has five roles: ADMIN, GENERAL USER, GUEST, LIMITED RESOURCE USER, RESTRICTED INFOR USER.

Each role type has different rights predefined. U.NORMAL has no permission to access the security management of the TOE as a general rule, but in case that U.ADMINISTRATOR gives the permission of admin role to U.NORMAL, then the U.NORMAL is also allowed to access the security management.

7.1.4 Security Audit (TSF_FAU)

Relevant SFR: FAU_GEN.1 FAU_GEN.2, FAU_SAR.1, FAU_SAR.2, FAU_SEL.1, FAU_STG.1, FAU_STG.4, FPT_STM.1

The TSF provides an internal capability to generate an audit record of the security audit event (job log, security event log, operation log) and audit data includes the following information (type of event, date and time of the event, success or failure, log out, access and delete, enabled and disabled).

U.ADMINISTRATOR only has the capability to manage this function and to read all of the audit data (job log, security event log, operation log) from the audit records.

The TSF can select the set of events to be audited from the set of all auditable events based on the event type.

The TSF protects the stored audit records in the audit trail from unauthorized deletion. Additionally, the TSF provides a capability to export audit log data from the TOE.

The TOE can store up to 15,000 for all log events.

(The maximum number for each log event: job log: 10,000; security event log/operation log: 5,000) When each log events exceeds the maximum number, the TOE deletes the oldest stored audit records.

In case of job log TOE deletes the half of the log if it exceeds 5% of the maximum number (10000). In case of security event /operation log TOE deletes the exceeded number of the log if it exceeds 5% of the maximum number (5000).

Time & Date values used in security audit only can be changed by U.ADMINISTRATOR manually or SNTP server which is protected by trust channel.

After that, a new audit log is generated.

Table 48: Security Audit Event

Relevant SFR	Auditable Events	Additional Information
FDP_ACF.1(1)(2)	Job completion	-Type of job
FIA_UAU.2	Both successful and unsuccessful use of the authentication mechanism	-
FIA_UID.2	Both successful and unsuccessful use of the identification mechanism	-
FTA_SSL.3	Termination of an interactive session by the session termination mechanism	-
FMT_MTD.1	Log data access	-
FMT_MOF.1	Modification of the setting of the audit log generation function items	-
FPT_TST.1	Execution of the TSF self tests and the results of the tests	-

7.1.5 Image Overwrite (TSF_IOW)

Relevant SFR: FDP_RIP.1

The TOE provides Image Overwrite functions that delete the stored file from the hard disk drive. The Image Overwrite function consists of Automatic Image Overwrite and Manual Image Overwrite. The TOE implements an Automatic Image Overwrite to overwrite temporary files created during the copying, printing, faxing and scanning (scan-to-email, scan-to-FTP, scan-to-SMB, or scan-to-WebDAV task processes). Also, users can delete their own files stored in the TOE. The image overwrite security function can also be invoked manually only by U.ADMINISTRATOR (Manual Image Overwrite) through the LUI. Once invoked, the Manual Image Overwrite cancels all print and scan jobs, halts the printer interface (network), overwrites the contents of the reserved section on the hard disk according to the procedures set by U.ADMINISTRATOR, which are DoD 5200.28-M, Australian ACSI 33, and German standard (VSITR) standard, and Custom, and then the main

controller reboots. If there are any problems during overwriting, the Manual Image Overwrite job automatically restarts to overwrite the remaining area.

The options for U.ADMINISTRATOR to configure the Image Overwrite are as follows:.

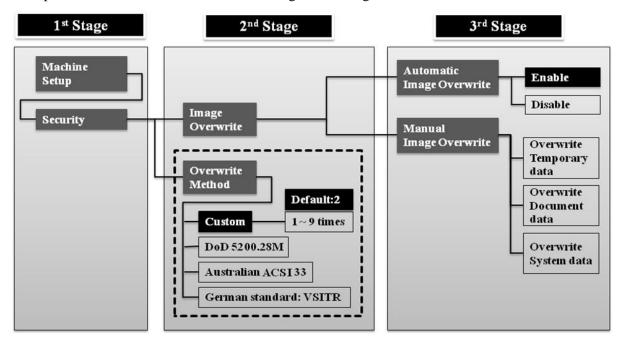


Figure 4: The process of Image Overwrite

Manual Image Overwrite will remove all data in the partitions selected. The user shall select more than one area to be overwritten from options below:

Table 49: The options for Image Overwrite

options	Data stored	Partition
Overwrite Temporary data	Temp data, Job data including delayed jobs, Pending jobs	HDD_DOC_SPOOL DOC_DOC_SWAP DOC_DOC_PRINT
Overwrite Document data	Box data, Secure Jobs	HDD_DOC
Overwrite System data	User profile, Address book, Device settings, complete job queue	HDD_SYS

U.ADMINISTRATOR shall select the algorithm to overwrite the area

- Custom: 1~9 times (default: 3)
- DoD 5200.28M (3 times)
- Australian ACSI 33 (5 times)
- German standard: VSITR (7 times)

Automatic Image Overwrite will remove temporary area used for job operation after job completion. U.ADMINISTRATOR shall select enable/disable.

7.1.6 Data Encryption (TSF_NVE)

Relevant SFR: FCS FCS_CKM.1(1), FCS_CKM.4(1), FCS_COP.1(1)

The TOE provides an encryption function during the data storage procedure and decryption function in the process of accessing stored data from the hard disk drive.

The TOE generates cryptographic keys (private key, public key, secure key) when the TOE is initialized at the first setout. Private and public keys are used for encrypting and decrypting the secure key stored in the EEPROM, and the secure key (256 bits) is used for encrypting and decrypting user data and TSF data stored in the HDD.

The access to this key is not allowed to any U.USER including U.ADMINISTRATOR.

The TSF destroys cryptographic keys in accordance with overwriting a used cryptographic key with a newly generated cryptographic key when the used cryptographic key is broken.

- Encryption and Decryption:

Before storing temporary data, document data, and system data on the HDD of the MFP, the TOE encrypts the data using the AES 256 algorithm and cryptographic key.

When accessing stored data, the TOE decrypts the data using the same algorithm and key.

Therefore, the TOE protects data from unauthorized reading even if the HDD is stolen.

7.1.7 Fax Data Control (TSF_FLW)

Relevant SFR: FDP_IFC.1(3), FDP_IFF.1(3), FPT_FDI_EXP.1

In the TOE, the memory areas for the fax board and for the network port on the main controller board are separated. If the received fax data includes malicious content, it may threaten the TOE asset such as the TOE itself or internal network components. To prevent this kind of threat, the TOE inspects whether the received fax image is standardized with MMR, MR, or MH of T.4 specifications or not before forwarding the received fax image to e-mail or SMB/FTP/WebDAV. When the data is considered to be safe, the memory copy continues from the fax memory area to the network memory area. The fax data in network memory is transmitted using SMTP, SMB, FTP, WebDAV servers through the internal network. When non-standardized format data are discovered, the TOE destroys the fax image. Fax security functions follow the Information Flow policy.

The information flow policy is as follows:

Direct access to a received fax image from the fax modem to the user PC through the internal network is not possible. Communication can be made only through the TOE.

The fax image received from the fax line is inspected first. When the data is determined to be safe, the memory copy continues from the fax memory area to the network memory area.

When a fax board is not installed, the information flow does not exist and does not need the protection.

- The fax modem controller in the TOE is physically separated from the MFP controller, and fax function is logically separated from MFP functions.
- The fax interface only answers to the predefined fax protocol and never answers to any other protocol.

• The fax modem controller provides only a standardized fax image format of MMR, MR, or MH of T.4 specification. Therefore, the TOE does not answer to non-standardized format data.

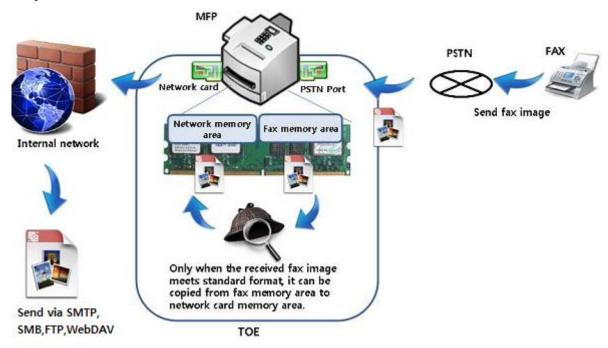


Figure 5: Information Flow Summary

The TOE restricts forwarding of data to external interfaces. Direct forwarding of data from one external interface to another one requires explicit allowance by an authorized administrative role.

7.1.8 Self Testing (TSF_STE)

Relevant SFR: FPT_TST.1

The TOE performs a suite of self tests during initial start-up.

U.ADMINISTRATOR can enable the self tests for TSF function, TSF data, or TSF code.

Self testing executes the TSF function to verify the correct operation of all of the TSF functions

The TOE extracts the encryption Key data and compares saved encryption key data with SHA256 hash data of encryption Key data to verify the integrity of TSF data (Encryption Key data).

Additionally, the TOE executes the SHA256 hash algorithm with executable codes for all of the TSF functions. It also compares the resulting hash data with saved data to verify the integrity

If the compared result is the same, integrity verification is successful.

When the TOE executes the self testing, the TOE generates audit log data for self testing as below.

U.ADMINISTRATOR is authorized to view the audit log.

Table 50: Audit Event for TST

Relevant SFR	Auditable Events	Additional Information
--------------	------------------	------------------------

Function	-Success and failure -Date and time of the event
----------	--------------------------------------------------

7.1.9 Secure Communication (TSF_SCO)

Relevant SFR: FCS_CKM.1(2), FCS_CKM.4(2), FCS_COP.1(2), FTP_ITC.1

The TOE also provides secure communication between the TOE and the other trusted IT product by IPSEC.

IPSEC provides securing Internet Protocol communications by authenticating and encrypting each IP packet of a communication session.

IPSEC support ESP to provide confidentiality, origin authentication, integrity and IKE for key exchange. IPSEC supports 3DES, AES for encryption, SHA-1 for integrity and DH-Group for key agreement.

The IPSEC will be initialized in the process of booting on MFP. The external network using IPSEC will be only allowed to communicate with MFP.