# KCOS e-Passport Version 3.0 S3FT9KS/KT/KF Certification Report

Certification No.: KECS-ISIS-0489-2014

2014. 2. 7



History of Creation and Revision				
No. Date	Revised	Description		
	Date	Pages	Description	
			Certification report for KCOS e-Passport Version 3.0	
00	2014.02.07	-	S3FT9KS/KT/KF	
			- First documentation	

Certification Report Page 2

This document is the certification report for KCOS e-Passport Version 3.0 S3FT9KS/KT/KF of KOMSCO.

#### The Certification Body

IT Security Certification Center

The Evaluation Facility

Telecommunications Technology Association (TTA)

Certification Report

# **Table of Contents**

1.	Exec	utive Summary	5				
2.	Ident	Identification7					
3.	Security Policy9						
4.	Assu	mptions and Clarification of Scope	10				
5.	Arch	itectural Information	11				
6.	Docu	mentation	13				
7.	TOE	Testing	13				
8.	Evalu	uated Configuration	14				
9.	Resu	Its of the Evaluation	15				
	9.1	Security Target Evaluation (ASE)	15				
	9.2	Life Cycle Support Evaluation (ALC)	16				
	9.3	Guidance Documents Evaluation (AGD)	17				
	9.4	Development Evaluation (ADV)	18				
	9.5	Test Evaluation (ATE)	19				
	9.6	Vulnerability Assessment (AVA)	19				
	9.7	Evaluation Result Summary	20				
10.	Reco	mmendations	21				
11.	Secu	rity Target	22				
12.	Acronyms and Glossary2						
13.	Bibliography 28						

# 1. Executive Summary

This report describes the certification result drawn by the certification body on the results of the EAL5+ evaluation of KCOS e-Passport Version 3.0 S3FT9KS/KT/KF with reference to the Common Criteria for Information Technology Security Evaluation ("CC" hereinafter) [1]. It describes the evaluation result and its soundness and conformity.

The Target of Evaluation (TOE) is the composite product which is consisting of the certified contactless integrated circuit chip (IC chip) and embedded software (IC chip operating system(COS), the application of machine readable travel documents (MRTD application) and ISO compliant Driving License (IDL application)).

The TOE provides Basic Access Control (BAC), Supplemental Access Control (SAC), Active Authentication (AA), and Extended Access Control (EAC) defined in the ICAO's Machine Readable Travel Documents, DOC 9303 Part 1 Volume 2, 6<sup>th</sup> edition, August 2006 [5], the BSI's Advanced Security Mechanisms Machine Readable Travel Documents – Extended Access Control V1.11, February 2008 [6] and the ICAO MACHINE READABLE TRAVEL DOCUMENTS, TECHNICAL REPORT, Supplemental Access Control for Machine Readable Travel Documents, Version 1.01, November 2010 [12]. Also, the TOE provides Basic Access Protection (BAP), Active Authentication (AA), and Extended Access Protection (EAP) defined in the ISO/IEC 18013 Information technology — Personal identification — ISO-compliant driving license [22].

The TOE KCOS e-Passport Version 3.0 S3FT9KS/KT/KF is composed of the following components:

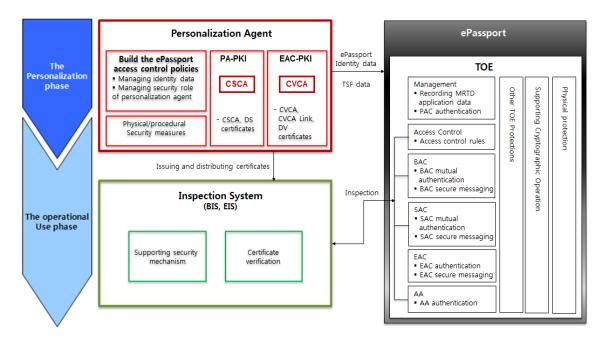
- IC chip S3FT9KF/S3FT9KT/S3FT9KS revision 1 provided by Samsung Electronics, see ANSSI-CC-2013/47, and
- Embedded software KCOS e-Passport Version 3.0 provided by KOMSCO.

The evaluation of the TOE has been carried out by Telecommunications Technology Association (TTA) and completed on January 13, 2014. This report grounds on the evaluation technical report (ETR) TTA had submitted [7] and the Security Target (ST) [8][9].

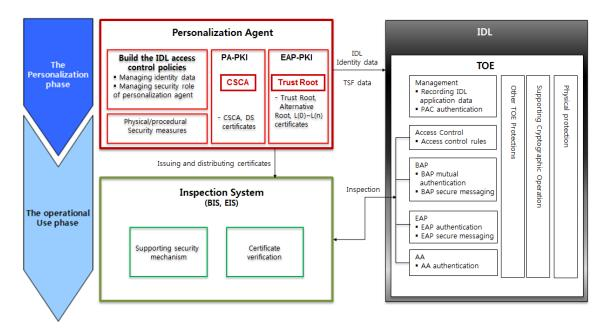
The ST is based on the certified Protection Profile (PP) ePassport Protection Profile V2.1, June 10, 2010, KECS-PP-0163a-2009 [10]. All Security Assurance Requirements (SARs) in the ST are based only upon assurance component in CC Part 3, and the TOE satisfies the SARs of Evaluation Assurance Level EAL5 augmented by

ADV\_IMP.2, ALC\_DVS.2, AVA\_VAN.5. Therefore the ST and the resulting TOE is CC Part 3 conformant. The Security Functional Requirements (SFRs) are based upon both functional components in CC Part 2 and a newly defined component in the Extended Component Definition chapter of the ST, and the TOE satisfies the SFRs in the ST. Therefore the ST and the resulting TOE is CC Part 2 extended.

[Figure 1] and [Figure 2] shows the operational environment of the TOE in the Personalization and Operational Use phase. The TOE implements security features of both MRTD and IDL application, but the Personalization Agency shall issue one of them in accordance with the intended usage.



[Figure 1] Operational environment of the TOE (ePassport)



[Figure 2] Operational environment of the TOE (IDL)

**Certification Validity**: The certificate is not an endorsement of the IT product by the government of Republic of Korea or by any other organization that recognizes or gives effect to this certificate, and no warranty of the IT product by the government of Republic of Korea or by any other organization recognizes or gives effect to the certificate, is either expressed or implied.

#### 2. Identification

The TOE is composite product consisting of the following components and related guidance documents.

Туре	Identifier	Release	Delivery Form
HW/SW	Samsung S3FT9KF/S3FT9KT/	Revision 1	IC Chip Module
	S3FT9KS 16-bit RISC		(Note: The SW is
	Microcontroller for Smart Card with		contained in FLASH
	optional secure RSA/ECC Library		memory)
	including specific IC Dedicated		
	Software		
	Secure RSA/ECC Library	V3.2	

Туре	Identifier	Release	Delivery Form
	TRNG Library	V1	
SW	KCOS e-Passport Version 3.0	Release 4	
DOC	Operational User Guidance : EPS-	V1.3	Softcopy or Hardcopy
	04-QT-OPE-1.3		
	Preparative Procedures Guidance :	V1.3	
	EPS-04-QT-PRE-1.3		

[Table 1] TOE identification

TOE is Composite product that should be considered in the Composite Product life cycle. Composite product integrator performs Composite product integration (FLASH code download into the IC chip), preparation and shipping to the personalization for the Composite product (Composite Product Integration). After Composite Product Integration, the ePassport and IDL manufacturer (i.e., inlay and e-Cover, and Card manufacturer) embeds the TOE into the passport booklet and IDL card. Then, the Personalization Agency performs personalization and testing stage where the User Data and TSF Data are loaded into the IC's memory.

The Personalization Agency can only access the TOE using the securely delivered personalization key set. The personalization key set and the Guidance documents are securely delivered (through PGP or directly from the SW developer to the Personalization Agency).

Though the certified IC chip which is a component of the TOE provides Contact interfaces and Contactless interfaces (Type A/Type B), the Contact interfaces are not used by the TOE. Thus, the TOE provides Contactless interfaces only. Also, the certified IC chip provides Deterministic Random Number Generator (DRNG), Digital True Random Number Generator (DTRNG), and True Random Number Generator (TRNG), DRNG and DTRNG are not used by the TOE. Thus, TRNG is only used by the TOE.

For details on the IC chips, the IC dedicated software and the crypto libraries, see the documentation under ANSSI-CC-2013/47 [11].

[Table 2] summarizes additional information for scheme, developer, sponsor, evaluation facility, certification body, etc..

Scheme	Korea Evaluation and Certification Guidelines for IT Security
	(August 8, 2013)
	Korea Evaluation and Certification Scheme for IT Security
	(November 1, 2012)
TOE	KCOS e-Passport Version 3.0 S3FT9KS/KT/KF
	- K3.0.04.00.SS.141C.01(S3FT9KS)
	- K3.0.04.00.SS.141D.01(S3FT9KT)
	- K3.0.04.00.SS.140F.01(S3FT9KF)
	<ul> <li>K3.0 : KCOS e-Passport Version 3.0</li> </ul>
	<ul> <li>04 : Release number (4<sup>th</sup> Download)</li> </ul>
	00 : Patch version
	<ul> <li>SS.141C.01 : IC chip identifier (Samsung S3FT9KS</li> </ul>
	Revision 1)
	- FLASH images : kcos30_ks.flash-1.3, kcos30_kt.flash-1.3,
	kcos30_kf.flash-1.3
Common Criteria	Common Criteria for Information Technology Security
	Evaluation, Version 3.1 Revision 4, CCMB-2012-09-001 ~
	CCMB-2012-09-003, September 2012
EAL	EAL5+
	(augmented by ADV_IMP.2, ALC_DVS.2, AVA_VAN.5)
Developer	KOMSCO
Sponsor	KOMSCO
Evaluation Facility	Telecommunications Technology Association (TTA)
Completion Date of	January 13, 2014
Evaluation	
Certification Body	IT Security Certification Center

[Table 2] Additional identification information

# 3. Security Policy

The ST [8][9] for the TOE claims demonstrable conformance to the ePassport PP [10], and the TOE complies security policies defined in the ePassport PP [10] by security objectives and security requirements based on the ICAO document [5], EAC

specification [6], SAC specification [12], and IDL specification [22]. Thus the TOE provides security features BAC and EAC (EAC-CA, TAC-TA) defined in the ePassport PP [10], SAC defined in the SAC specification [12], BAP and EAP (EAP-CA, EAP-TA) defined in IDL specification [22], and AA.

Additionally, the TOE provides security features for Personalization Agent to protect initialization data and application data (during pre-personalization and personalization phase):

- Personalization Agent authentication, ensures only authorized entity can access to the TOE during pre-personalization and personalization phase
- Secure messaging, ensures transmitted data to be protected from unauthorized disclosure and modification during pre-personalization and personalization phase.

Furthermore, the TOE is composite product based on the certified IC chips, the TOE utilizes and therefore provides some security features covered by the IC chip certification such as Security sensors/detectors, Active Shields against physical attacks, Synthesizable glue logic, Dedicated hardware mechanisms against side-channel attacks, Secure DES and AES Symmetric Cryptography support, Secure coprocessor for RSA and ECC Asymmetric Cryptographic Support, and a True Random Number Generator (TRNG), that meet the "standard" level of ANSSI requirements and AIS31. For more details refer to the Security Target Lite for the IC chip [13].

# 4. Assumptions and Clarification of Scope

The following assumptions describe the security aspects of the operational environment in which the TOE will be used or is intended to be used (for the detailed and precise definition of the assumption refer to the ST [8][9], chapter 3.3):

- The Inspection System verifies the Security Object of Document (SOD) after verifying validity of the certificate chain for PA in order to verify for forgery and corruption of the ePassport and IDL identity data recorded in the TOE. For this, the DS certificate and CRL shall be verified periodically. The Inspection System shall securely hold the digital signature generation key that corresponds to the IS certificate and shall provide the TOE with the CVCA link certificate, the DV certificate and the IS certificate in the EAC-TA, and the Alternative Root certificate, L(n)~L(0) certificate in the EAP-TA.
- The ePassport Inspection System shall implement security mechanisms of PA,

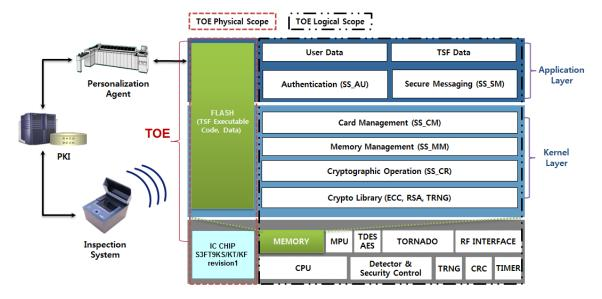
AA, SAC, BAC and EAC in accordance with the ICAO document [5], EAC specification [6] and SAC specification [12] on the basis of the verifying policy of the ePassport for the ePassport holder. The IDL Inspection System shall implement security mechanisms of PA, AA, BAP and EAP in accordance with the IPD specification [22]. Also, after session termination, the Inspection System shall securely destroy all information, such as the BAC/SAC/BAP session key, the EAC/EAP session key and session information, etc., used in communication with the TOE.

 The seed for BAC authentication key takes the sufficient MRZ entropy to ensure the secure BAC authentication key. And the seed for BAP authentication key takes the sufficient entropy to ensure the secure BAP authentication key.

Furthermore, some aspects of threats and organisational security policies are not covered by the TOE itself, thus these aspects are addressed by the TOE environment: ePassport/IDL Manufacturing Security, Procedures for ePassport/IDL Holder Confirmation, Interoperability for ePassport/IDL, etc. Details can be found in the ST [8][9], chapter 3.1, 3.2 and 4.3.

#### 5. Architectural Information

[Figure 3] shows the physical scope of the TOE. The TOE is the composite product which is consisting of the certified contactless IC chip and the embedded software (i.e., COS, MRTD and IDL application).



[Figure 3] Scope of the TOE

- IC chip provides security features such as Security sensors/detectors, Active Shields against physical attacks, Synthesizable glue logic, Dedicated hardware mechanisms against side-channel attacks, Secure DES and AES Symmetric Cryptography support, Secure coprocessor for RSA and ECC Asymmetric Cryptographic Support, and a True Random Number Generator (TRNG).
- COS, which processes commands and manages files in accordance with ISO/IEC 7816-4, 8, and 9 [20], executes MRTD and IDL application, and provides functions for management of application data. The COS is contained in FLASH memory.
- MRTD application provides BAC, SAC, AA, and EAC in accordance with the ICAO document [5], EAC Specification [6] and SAC specification [12]. IDL application provides BAP, AA, and EAP in accordance with the IDL specification [22]. They also provide additional security mechanisms for personalization agent such as authentication and personalization of ePassport and IDL. The applications are contained in FLASH memory.
- The application data is consisting of User Data such as ePassport and IDL identity data, and TSF Data such as BAC and BAP session keys. The application data is contained in FLASH memory.

For the detailed description is referred to the ST [8][9].

#### 6. Documentation

The following documentation is evaluated and provided with the TOE by the developer to the customer.

Identifier	Release	Date
KCOS e-Passport Version 3.0 S3FT9KS/KT/KF	V1.3	JAN 6, 2014
Operational User Guidance V1.3(EPS-04-QT-OPE-1.3)		
Inspection		
KCOS e-Passport Version 3.0 S3FT9KS/KT/KF	V1.3	JAN 6, 2014
Preparative Procedures Guidance V1.3(EPS-04-QT-PRE-		
1.3)		

[Table 3] Documentation

#### 7. TOE Testing

The developer's testing was performed on the final TOE, consisting of the platform, COS, and application.

Tests for the TOE are:

- Standard and Security Mechanisms Test
  - Layer 6~7 MRTD Application Protocol & Data Test (Security and Command Test, Logical Data Structure Tests, etc.), which tests MRTD application in accordance with Standard Test Specifications (the ICAO Technical Report RF Protocol and Application Test Standard, BSI TR-03105, BSI TR-03110, etc.), and
  - Layer 6~7 IDL Application Protocol & Data Test (Security and Command Test, Logical Data Structure Tests, etc.), which tests IDL application in accordance with Standard Test Specifications (ISO/IEC 18013, etc.)
- Operational Mode Test: Additional features test which are not defined in the ICAO document [5], EAC specification [6], SAC specification [12], and IDL specification [22] such as pre-personalization, personalization and inspection, Positive and Negative Test for APDUs in each TOE life cycle, life cycle state change, and residual information removal, etc.
- Other Test: Layer 3~4 RF Protocol Activation and Transmission Test (anti-

collision test, etc.)

The developer tested all the TSF and analyzed testing results in accordance with the assurance component ATE\_COV.2. This means that the developer tested all the TSFI defined for each life cycle state of the TOE, and demonstrated that the TSFI behaves as described in the functional specification.

The developer tested both subsystems (including their interactions) and modules (including their interfaces), and analyzed testing results in accordance with the assurance component ATE DPT.3.

The developer correctly performed and documented the tests in accordance with the assurance component ATE\_FUN.1.

The evaluator performed all the developer's tests listed in this report chapter 7, and conducted independent testing based upon test cases devised by the evaluator. The TOE and test configuration are identical to the developer's tests. The tests cover preparative procedures in accordance with the guidance. Some tests were performed by design and source code analysis to verify fulfillment of the requirements of the underlying platform to the COS and Application. The implementation of the requirements of the platform's ETR and guidance as well as of the MRTD and IDL security mechanisms was verified by the evaluators.

Also, the evaluator conducted vulnerability analysis and penetration testing based upon test cases devised by the evaluator resulting from the independent, methodical search for potential vulnerabilities. These test cases cover testing APDU commands, bypassability, fault injection attacks, and so on. No exploitable vulnerabilities by attackers possessing high attack potential were found from penetration testing.

The evaluator confirmed that all the actual testing results correspond to the expected testing results. The evaluator testing effort, the testing approach, configuration, depth, and results are summarized in the ETR [7].

# 8. Evaluated Configuration

The TOE is KCOS e-Passport Version 3.0 S3FT9KS/KT/KF. The TOE is composite product consisting of the following components:

 IC chips: Samsung S3FT9KF/S3FT9KT/ S3FT9KS 16-bit RISC Microcontroller for Smart Card with optional secure RSA/ECC Library including specific IC Dedicated Software (ANSSI-CC-2013/47)

Embedded software: KCOS e-Passport Version 3.0

The TOE is identified by the name, version and release number. The TOE identification information is provided by the command-response APDU following:

- Command APDU: 80F4000035
- Part of Response APDU: 4B 30 04 00 140F 4250 01 9000 or 4B 30 04 00
   141D 4250 01 9000 or 4B 30 04 00 141C 4250 01 9000
  - 4B: K (KCOS)
  - 30 : TOE Version (Version 3.0)
  - 04 : Release number (4<sup>th</sup> Download)
  - 00 : Patch version
  - 140F: IC chip identifier (S3FT9KF: 140F, S3FT9KT: 141D, S3FT9KS: 141C)
  - 4250 : IC Manufacturer (Samsung)
  - 01 : IC Chip Version (revision 1)
  - 9000 : Response APDU Status Word

And the guidance documents listed in this report chapter 6, [Table 3] were evaluated with the TOE.

#### Results of the Evaluation

The evaluation facility provided the evaluation result in the ETR [7] which references Work Package Reports for each assurance requirement and Observation Reports.

The evaluation result was based on the CC [1] and CEM [2], and CCRA supporting documents for the Smartcard and similar device [15], [16], [17], [18], [23], [24]. Also the evaluation facility utilized German scheme's Evaluation Methodology for CC Assurance Class for EAL5+ and EAL6 [14] under confirmation of the CB.

As a result of the evaluation, the verdict PASS is assigned to all assurance components of EAL5 augmented by ADV\_IMP.2, ALC\_DVS.2 and AVA\_VAN.5.

# 9.1 Security Target Evaluation (ASE)

The ST Introduction correctly identifies the ST and the TOE, and describes the TOE in a narrative way at three levels of abstraction (TOE reference, TOE overview and TOE description), and these three descriptions are consistent with each other. Therefore the verdict PASS is assigned to ASE\_INT.1.

The Conformance Claim properly describes how the ST and the TOE conform to the CC and how the ST conforms to PPs and packages. Therefore the verdict PASS is assigned to ASE\_CCL.1.

The Security Problem Definition clearly defines the security problem intended to be addressed by the TOE and its operational environment. Therefore the verdict PASS is assigned to ASE\_SPD.1.

The Security Objectives adequately and completely address the security problem definition and the division of this problem between the TOE and its operational environment is clearly defined. Therefore the verdict PASS is assigned to ASE OBJ.2.

The Extended Components Definition has been clearly and unambiguously defined, and it is necessary. Therefore the verdict PASS is assigned to ASE\_ECD.1.

The Security Requirements is defined clearly and unambiguously, and it is internally consistent and the SFRs meet the security objectives of the TOE. Therefore the verdict PASS is assigned to ASE\_REQ.2.

The TOE Summary Specification addresses all SFRs, and it is consistent with other narrative descriptions of the TOE. Therefore the verdict PASS is assigned to ASE TSS.1.

Also, the evaluator confirmed that the ST of the composite TOE does not contradict the ST of the IC chip in accordance with the CCRA supporting document Composite Product Evaluation [15].

Thus, the ST is sound and internally consistent, and suitable to be used as the basis for the TOE evaluation.

The verdict PASS is assigned to the assurance class ASE.

#### 9.2 Life Cycle Support Evaluation (ALC)

The developer has used a documented model of the TOE life-cycle. Therefore the verdict PASS is assigned to ALC LCD.1.

The developer has used well-defined development tools (e.g. programming languages or computer-aided design (CAD) systems) that yield consistent and predictable results, and implementation standards have been applied. Therefore the verdict PASS is assigned to ALC\_TAT.2.

The developer has clearly identified the TOE and its associated configuration items, and the ability to modify these items is properly controlled by automated tools, thus making the CM system less susceptible to human error or negligence. Therefore the

verdict PASS is assigned to ALC\_CMC.4.

The configuration list includes the TOE, the parts that comprise the TOE, the TOE implementation representation, security flaws, development tools and related information, and the evaluation evidence. These configuration items are controlled in accordance with CM capabilities. Therefore the verdict PASS is assigned to ALC\_CMS.5.

The developer's security controls on the development environment are adequate to provide the confidentiality and integrity of the TOE design and implementation that is necessary to ensure that secure operation of the TOE is not compromised. Additionally, sufficiency of the measures as applied is intended be justified. Therefore the verdict PASS is assigned to ALC\_DVS.2.

The delivery documentation describes all procedures used to maintain security of the TOE when distributing the TOE to the user. Therefore the verdict PASS is assigned to ALC DEL.1.

Also, the evaluator confirmed that the correct version of the embedded software is installed onto/into the correct version of the underlying IC chip, and the delivery procedures of IC chip and embedded software developers are compatible with the acceptance procedure of the composite product integrator in accordance with the CCRA supporting document Composite Product Evaluation [15].

Thus, the security procedures that the developer uses during the development and maintenance of the TOE are adequate. These procedures include the life-cycle model used by the developer, the configuration management, the security measures used throughout TOE development, the tools used by the developer throughout the life-cycle of the TOE, the handling of security flaws, and the delivery activity.

The verdict PASS is assigned to the assurance class ALC.

#### 9.3 Guidance Documents Evaluation (AGD)

The procedures and steps for the secure preparation of the TOE have been documented and result in a secure configuration. Therefore the verdict PASS is assigned to AGD\_PRE.1.

The operational user guidance describes for each user role the security functionality and interfaces provided by the TSF, provides instructions and guidelines for the secure use of the TOE, addresses secure procedures for all modes of operation, facilitates prevention and detection of insecure TOE states, or it is misleading or unreasonable. Therefore the verdict PASS is assigned to AGD\_OPE.1.

Thus, the guidance documents are adequately describing the user can handle the TOE in a secure manner. The guidance documents take into account the various types of users (e.g. those who accept, install, administrate or operate the TOE) whose incorrect actions could adversely affect the security of the TOE or of their own data.

The verdict PASS is assigned to the assurance class AGD.

#### 9.4 Development Evaluation (ADV)

The TOE design provides a description of the TOE in terms of subsystems sufficient to determine the TSF boundary, and provides a description of the TSF internals in terms of modules. It provides a detailed description of the SFR-enforcing and SFR-supporting modules and enough information about the SFR-non-interfering modules for the evaluator to determine that the SFRs are completely and accurately implemented; as such, the TOE design provides an explanation of the implementation representation. Therefore the verdict PASS is assigned to ADV\_TDS.4.

The developer has completely described all of the TSFI in a manner such that the evaluator was able to determine whether the TSFI are completely and accurately described, and appears to implement the security functional requirements of the ST. Therefore the verdict PASS is assigned to ADV\_FSP.5.

The TSF is structured such that it cannot be tampered with or bypassed, and TSFs that provide security domains isolate those domains from each other. Therefore the verdict PASS is assigned to ADV\_ARC.1. Also, the evaluator confirmed that the requirements in accordance with the CCRA supporting document ADV\_ARC Evaluation [23], [24].

The implementation representation is sufficient to satisfy the functional requirements of the ST and is a correct realisation of the low-level design. Therefore the verdict PASS is assigned to ADV\_IMP.2.

The TSF internal is well-structured such that the likelihood of flaws is reduced and that maintenance can be more readily performed without the introduction of flaws. Therefore the verdict PASS is assigned to ADV INT.2.

Also, the evaluator confirmed that the requirements on the embedded software, imposed by the IC chip, are fulfilled in the composite product in accordance with the CCRA supporting document Composite Product Evaluation [15].

Thus, the design documentation is adequate to understand how the TSF meets the SFRs and how the implementation of these SFRs cannot be tampered with or bypassed. Design documentation consists of a functional specification (which describes the interfaces of the TSF), a TOE design description (which describes the

architecture of the TSF in terms of how it works in order to perform the functions related to the SFRs being claimed), an implementation description (a source code level description), and TSF internals description (which describes evidence of the structure of the design and implementation of the TSF). In addition, there is a security architecture description (which describes the architectural properties of the TSF to explain how its security enforcement cannot be compromised or bypassed).

The verdict PASS is assigned to the assurance class ADV.

#### 9.5 Test Evaluation (ATE)

The developer has tested all of the TSFIs, and that the developer's test coverage evidence shows correspondence between the tests identified in the test documentation and the TSFIs described in the functional specification. Therefore the verdict PASS is assigned to ATE\_COV.2.

The developer has tested all the TSF subsystems and modules against the TOE design and the security architecture description. Therefore the verdict PASS is assigned to ATE DPT.3.

The developer correctly performed and documented the tests in the test documentation. Therefore the verdict PASS is assigned to ATE\_FUN.1.

By independently testing a subset of the TSF, the evaluator confirmed that the TOE behaves as specified in the design documentation, and had confidence in the developer's test results by performing all of the developer's tests. Therefore the verdict PASS is assigned to ATE\_IND.2.

Also, the evaluator confirmed that composite product as a whole exhibits the properties necessary to satisfy the functional requirements of its ST in accordance with the CCRA supporting document Composite Product Evaluation [15].

Thus, the TOE behaves as described in the ST and as specified in the evaluation evidence (described in the ADV class).

The verdict PASS is assigned to the assurance class ATE.

# 9.6 Vulnerability Assessment (AVA)

By penetrating testing, the evaluator confirmed that there are no exploitable vulnerabilities by attackers possessing High attack potential in the operational environment of the TOE. Therefore the verdict PASS is assigned to AVA\_VAN.5.

Also, the evaluator confirmed that there is no exploitability of flaws or weakness in the

composite TOE as a whole in the intended environment in accordance with the CCRA supporting document Composite Product Evaluation [15], [16], [17], [18].

Thus, potential vulnerabilities identified, during the evaluation of the development and anticipated operation of the TOE or by other methods (e.g. by flaw hypotheses or quantitative or statistical analysis of the security behaviour of the underlying security mechanisms), don't allow attackers possessing High attack potential to violate the SFRs.

The verdict PASS is assigned to the assurance class AVA.

#### 9.7 Evaluation Result Summary

		Evaluator	Verdict		
Assurance Class	Assurance Component	Action Elements	Evaluator Action Elements	Assurance Component	Assurance Class
ASE	ASE_INT.1	ASE_INT.1.1E	PASS	PASS	PASS
		ASE_INT.1.2E	PASS		
	ASE_CCL.1	ASE_CCL.1.1E	PASS	PASS	
	ASE_SPD.1	ASE_SPD.1.1E	PASS	PASS	
	ASE_OBJ.2	ASE_OBJ.2.1E	PASS	PASS	
	ASE_ECD.1	ASE_ECD.1.1E	PASS	PASS	
		ASE_ECD.1.2E	PASS		
	ASE_REQ.2	ASE_REQ.2.1E	PASS	PASS	
	ASE_TSS.1	ASE_TSS.1.1E	PASS	PASS	
		ASE_TSS.1.2E	PASS		
ALC	ALC_LCD.1	ALC_LCD.1.1E	PASS	PASS	PASS
	ALC_TAT.2	ALC_TAT.2.1E	PASS	PASS	
	ALC_CMS.5	ALC_CMS.5.1E	PASS	PASS	
	ALC_CMC.4	ALC_CMC.4.1E	PASS	PASS	
	ALC_DVS.2	ALC_DVS.2.1E	PASS	PASS	
		ALC_DVS.2.2E	PASS		
	ALC_DEL.1	ALC_DEL.1.1E	PASS	PASS	
AGD	AGD_PRE.1	AGD_PRE.1.1E	PASS	PASS	PASS
		AGD_PRE.1.2E	PASS	PASS	
	AGD_OPE.1	AGD_OPE.1.1E	PASS	PASS	

		Fuelveter		Verdict	
Assurance Class	Assurance Component	Evaluator Action Elements	Evaluator Action Elements	Assurance Component	Assurance Class
ADV	ADV_TDS.4	ADV_TDS.4.1E	PASS	PASS	PASS
		ADV_TDS.4.2E	PASS	PASS	
	ADV_FSP.5	ADV_FSP.5.1E	PASS	PASS	
		ADV_FSP.5.2E	PASS		
	ADV_ARC.1	ADV_ARC.1.1E	PASS	PASS	
	ADV_IMP.2	ADV_IMP.2.1E	PASS	PASS	
	ADV_INT.2	ADV_INT.2.1E	PASS	PASS	
		ADV_INT.2.2E	PASS		
ATE	ATE_COV.2	ATE_COV.2.1E	PASS	PASS	PASS
	ATE_DPT.3	ATE_DPT.3.1E	PASS	PASS	
	ATE_FUN.1	ATE_FUN.1.1E	PASS	PASS	
	ATE_IND.2	ATE_IND.2.1E	PASS	PASS	
		ATE_IND.2.2E	PASS		
		ATE_IND.2.3E	PASS		
AVA	AVA_VAN.5	AVA_VAN.5.1E	PASS	PASS	PASS
		AVA_VAN.5.2E	PASS		
		AVA_VAN.5.3E	PASS		
		AVA_VAN.5.4E	PASS		

[Table 4] Evaluation Result Summary

#### 10. Recommendations

The TOE security functionality can be ensured only in the evaluated TOE operational environment with the evaluated TOE configuration, thus the TOE shall be operated by complying with the followings:

 The Guidance documents listed in this report chapter 6, contain necessary information about the usage of the TOE and all security recommendations have to be considered. All aspects of Assumptions, Threats and Organizational Security Policies in the ST [8][9] not covered by the TOE itself need to be

- fulfilled by the operational environment of the TOE.
- When secure messaging is not applied during personalization phase in accordance with the policy of the Personalization Agent, it is strongly recommended that the physical, procedural and personal security measures are in place in order to ensure confidentiality and integrity of the transmitted data during personalization phase.

For the MRTD application,

- The TOE can be configured in a way that it deactivates EAC by excluding DG3 and DG4 from the ePassport. Though it depends on the policy of the Personalization Agents whether they activate EAC or not, it is strongly recommended that the Personalization Agent activates EAC by including DG3 and DG4 because the evaluated TOE configuration includes EAC.
- It has to be ensured that MRZ data which are used to derive BAC authentication keys provides sufficient entropy to withstand related attacks.
- The TOE supports both SAC and BAC to ensure global interoperability. Thus, the Inspection System SHOULD use SAC instead of BAC.

For the IDL application,

- Though it depends on the policy of the Personalization Agents whether they
  activate EAP or not, it is strongly recommended that the Personalization Agent
  activates both BAP and EAP because the evaluated TOE configuration
  includes all of them.
- Access to biometric data of the IDL optional data, EAP authority is required.
  Access to other data of the IDL optional data, BAP or EAP authority is required
  according to the policy of the Personalization Agent (IS can be confirmed the
  authority of DG, through the reading EF.COM).
- It has to be ensured that data which are used to derive BAP authentication keys provides sufficient entropy to withstand related attacks.

# 11. Security Target

KCOS e-Passport Version 3.0 S3FT9KS/KT/KF Security Target V1.3, JAN 6, 2014 [8] is included in this report by reference. For the purpose of publication, it is provided as sanitized version [9] according to the CCRA supporting document ST sanitising for publication [19].

#### 12. Acronyms and Glossary

APDU Application Protocol Data Unit

CC Common Criteria

DG Data Group

EAL Evaluation Assurance Level

ICAO International Civil Aviation Organization

IDL ISO compliant Driving License

IS Inspection System

BIS BAC/SAC supporting Inspection System

EIS EAC supporting Inspection System

MRTD Machine Readable Travel Document

MRZ Machine Readable Zone

PP Protection Profile

SAR Security Assurance Requirement
SFR Security Functional Requirement

ST Security Target

TOE Target of Evaluation

TSF TOE Security Functionality

AA The security mechanism with which the MRTD chip

(Active Authentication) demonstrates its genuine to the IS by signing random

number transmitted from the IS and the IS verifies genuine of the MRTD chip through verification with the

signed values

BAC The security mechanism that implements the symmetric

(Basic Access Control) key-based entity authentication protocol for mutual

authentication of the MRTD chip and the IS (BIS) and the symmetric key-based key distribution protocol to generate the session keys necessary in establishing the

secure messaging for the MRTD chip and the IS

SAC The security mechanism is supplementary to BAC. The

(Supplemental Access SAC performs mutual authentication for the MRTD chip

and the IS (BIS) to access control of personal data of the

ePassport holder and establishes the secure messaging

Control)

for the MRTD chip and the IS

**BAP** 

(Basic Access Protection)

The security mechanism that implements the symmetric key-based entity authentication protocol for mutual authentication of the IDL chip and the IS (BIS) and the symmetric key-based key distribution protocol to generate the session keys necessary in establishing the secure messaging for the IDL chip and the IS

CSCA

(Country Signing Certification Authority)

The root CA that generates and issues the CSCA certificate and the DV certificate by securely generating the digital signature key in the PA-PKI to support the PA security mechanisms

CSCA Certificate

The certificate to demonstrate validity of the digital signature verification key for the digital signature generation key of the PA-PKI root CA by signature on the digital signature verification key with digital signature generation key of the PA-PKI root CA

CVCA
(Country Verifying
Certification Authority)

The root CA that generates and issues the CVCA certificate, the CVCA link certificate and the DV certificate by securely generating digital signature key in the EAC-PKI to support the EAC security mechanisms

**CVCA Certificate** 

The certificate that includes digital signature value by the EAC-PKI root CA with digital signature generation key of the EAC-PKI root CA on the digital signature verification key in order to demonstrate validity of the CVCA link certificate and the DV certificate

**CVCA Link Certificate** 

The certificate that includes digital signature value that the EAC-PKI root CA with the digital signature generation key that corresponds to the previous CVCA certificate after generating a new CVCA certificate before expiring the valid date of the CVCA certificate

Trust Root Certificate

The certificate that includes digital signature value by the EAP-PKI root CA with digital signature generation key of the EAP-PKI root CA on the digital signature verification key in order to demonstrate validity of the Alternative Root link certificate and the L(n)~L(0) certificate

Alternative Root Certificate

The certificate that includes digital signature value that

the EAP-PKI root CA with the digital signature generation key that corresponds to the previous Trust Root certificate after generating a new Trust Root certificate before expiring the valid date of the Trust Root certificate

DS(Document Signer)
Certificate

The certificate of the Personalization agent signed with the digital signature generation key of the PA-PKI root CA used by the IS to verify the SOD of the PA security mechanism

DV (Document Verifier) DV Certificate The CA(Certification Authority) that generates and issues the IS certificate

signature ( demonstrate

The certificate that includes digital signature value on the digital signature verification key of the IS with the digital signature generation key of the DV in order to demonstrate validity of the digital signature verification key of the IS

EAC (Extended Access Control)

The security mechanisms consisted with the EAC-CA for chip authentication and the EAC-TA for the IS authentication in order to enable only the EAC supporting Inspection System (EIS) to read the biometric data of the ePassport holder for access control to the biometric data of the ePassport holder stored in the MRTD chip

EAC-CA (EAC-chip Authentication)

The security mechanism to implement the Ephemeral-Static DH key distribution protocol (PKCS#3, ANSI X.42, etc.) to enable the MRTD chip authentication by the EIS through key checking for the EAC chip authentication public key and private key of the MRTD chip and temporary public key and private key of the EIS The security mechanism that the EIS transmits values digital signature with the digital signature generation key of its own to the temporary public key used in the EAC-CA and the MRTD chip by using the IS certificate. verifies the digital signature. This security mechanism implements challenge-response authentication protocol

based on digital signature through which the MRTD chip

EAC-TA (EAC-terminal Authentication) authenticates the EIS.

EAP (Extended Access

Protection)

The security mechanisms consisted with the EAP-CA for chip authentication and the EAP-TA for the IS authentication in order to enable only the EAP supporting Inspection System (EIS) to read the optional data of the IDL holder for access control to the optional data of the IDL holder stored in the IC chip

EAP-CA

(EAP-chip Authentication)

The security mechanism implement the to Ephemeral-Static DH key distribution protocol to enable the IC chip authentication by the EIS through key checking for the EAP chip authentication public key and private key of the IC chip and temporary public key and private key of the EIS

EAP-TA (EAP-terminal Authentication) The security mechanism that the EIS transmits values digital signature with the digital signature generation key of its own to the temporary public key used in the EAP-CA and the IC chip by using the IS certificate, verifies the digital signature. This security mechanism implements challenge-response authentication protocol based on digital signature through which the IC chip authenticates the EIS.

ePassport

The passport embedded the contactless IC chip in which identity and other data of the ePassport holder stored in accordance with the International Civil Aviation Organization (ICAO) and the International Standard Organization (ISO)

ePassport identity data

Including personal data of the ePassport holder and biometric data of the ePassport holder

IDL identity data

Including personal data of the IDL holder and biometric data of the IDL holder

IS

As an information system that implements optical MRZ reading function and the security mechanisms (PA, BAC,

EAC and AA, etc.) to support the ePassport inspection, the IS consists with a terminal that establishes the RF communication with the MRTD chip and the system that transmits commands to the MRTD chip through this

(Inspection System)

	terminal and processes responses for the commands
IS Certificate	Certificate used by the MRTD chip to verify the digital
	signature transmitted by the IS in the EAC-TA. The DV
	performs a digital signature on the digital signature
	verification key of the EIS with the digital signature
	generation key
L(n)~L(0) Certificate	Certificate used by the IDL chip to verify the digital
	signature transmitted by the IS in the EAP-TA
LDS	Logical data structure defined in the ICAO document in
(Logical Data Structure)	order to store the user data in the MRTD chip
MRTD	Machine Readable Travel Document, e.g. passport, visa
	or official document of identity accepted for travel
	purposes
IDL	ISO compliant Driving License, driving license card
	issued in conformance with ISO/IEC 18013, which may
	used for both domestic and international use
MRTD Application	Program for loaded in the MRTD chip that is
	programmed by the LDS of the ICAO document and
	provides security mechanisms of BAC, PA and EAC, etc.
IDL Application	Program for loaded in the IDL chip that is programmed
	by the LDS of the ISO document and provides security
	mechanisms of BAP, PA and EAP, etc.
MRTD Chip	The contactless IC chip that includes the MRTD
	application and the IC chip operating system necessary
	in operation of the MRTD application and that supports
	communications protocol by ISO/IEC 14443
IDL Chip	The IC chip that includes the IDL application and the IC
	chip operating system necessary in operation of the
	IDL application
PA	The security mechanism to demonstrate that identity
(Passive Authentication)	data recorded in the ePassport has not been forgery and
	corruption as the IS with the DS certificate verifies the
	digital signature in the SOD and hash value of user data
	in accordance with read-right of the ePassport access
	control policy
Personalization agent	The agent receives the ePassport identity data from the
-	•

Reception organization and generates the SOD by digital signature on the data. After recording them in the MRTD chip, the personalization agent generates TSF data and stores it in the secure memory of the MRTD chip. The agent also operates PA-PKI and/ or EAC-PKI

SOD

(Document Security Object)

The SOD refers to the ePassport identity data and the ePassport authentication data recorded in the Personalization phase by the Personalization agent that is signed by the Personalization agent with the digital signature generation key. The SOD is an object implemented with signed data type of 'RFC 3369 cryptographic message syntax, 2002.8' and encoded with DER method

# 13. Bibliography

The certification body has used following documents to produce this report.

- [1] Common Criteria for Information Technology Security Evaluation, Version 3.1 Revision 4, CCMB-2012-09-001 ~ CCMB-2012-09-003, September 2012
  - Part 1: Introduction and general model
  - Part 2: Security functional components
  - Part 3: Security assurance components
- [2] Common Methodology for Information Technology Security Evaluation, Version 3.1 Revision 4, CCMB-2012-09-004, September 2012
- [3] Korea Evaluation and Certification Guidelines for IT Security (August 8, 2013)
- [4] Korea Evaluation and Certification Scheme for IT Security (November 1, 2012)
- [5] Doc9303 "Machine Readable Travel Documents" Part1 "Machine Readable Passports" Volume 2 "Specification for Electronically Enabled Passports with Biometric Identification Capability" Sixth Edition, International Civil Aviation Organization(ICAO), August 2006
- [6] Technical Guideline Advanced Security Mechanisms for Machine Readable Travel Documents-Extended Access Control(EAC), Version1.11, TR-03110, Bundesamtfür Sicherheitinder Informationstechnik(BSI), February 2008
- [7] TTA-CCE-13-008 KCOS e-Passport Version 3.0 S3FT9KS/KT/KF Evaluation

- Technical Report V1.3, January 21, 2014
- [8] KCOS e-Passport Version 3.0 S3FT9KS/KT/KF Security Target V1.3, January 6, 2014 (Confidential Version)
- [9] KCOS e-Passport Version 3.0 S3FT9KS/KT/KF Security Target Lite V1.0, January 24, 2014 (Sanitized Version)
- [10] ePassport Protection Profile V2.1, June 10, 2010, KECS-PP-0163a-2009
- [11] Certification Report ANSSI-CC-2013/47 Samsung S3FT9KF/S3FT9KT/ S3FT9KS 16-bit RISC Microcontroller for Smart Card, Revision 1 with optional secure RSA/ECC Library including specific IC Dedicated Software, July 11, 2013, ANSSI
- [12] ICAO MACHINE READABLE TRAVEL DOCUMENTS, TECHNICAL REPORT, Supplemental Access Control for Machine Readable Travel Documents, Version 1.01, November 2010
- [13] Security Target Lite of Samsung S3FT9KF/S3FT9KT/ S3FT9KS 16-bit RISC Microcontroller for Smart Card with optional secure RSA and ECC Library including specific IC Dedicated Software Version 2.2, June 26, 2013
- [14] Application Notes and Interpretation of the Scheme (AIS), AIS 34, Version 3, BSI, March 9, 2009
- [15] Composite product evaluation for Smartcards and similar devices Version 1.2 CCDB-2012-04-01, April 2012
- [16] Application of Attack Potential to Smartcards Version 2.9, CCDB-2013-05-002, May 2013
- [17] The Application of CC to Integrated Circuits Version 3.0 Revision 1, CCDB-2009-03-002, March 2009
- [18] Requirements to perform Integrated Circuit Evaluations, Version 1.1, CCDB-2013-05-001, May 2013
- [19] ST sanitising for publication, CCDB-2006-04-004, April 2006
- [20] ISO/IEC 7816 Identification cards Integrated circuit(s) cards with contacts
- [21] ISO/IEC 14443 Identification cards Contactless ICCs Proximity cards
- [22] ISO/IEC 18013 Information technology Personal identification ISO-compliant driving license, Part 1: Physical characteristics and basic data set(2005), Part 2: Machine-readable technologies(2008)/Cor1(2011), Part 3: Access control, authentication and integrity validation(2009)/Cor1(2011)/Amd1(2012)/Cor2(2013)
- [23] Security Architecture requirements (ADV\_ARC) for smart cards and similar devices, CCDB-2012-04-003, April 2012

