# Magic SSO V4.5 Security Target

v1.3

# < Revision History >

Version	Date	Content / Author	
v1.0	2024-03-04	First Issue / Dream Security Co.,Ltd. ID Security Technology Lab	
v1.1	2024-05-10	Correct Error / Dream Security Co.,Ltd. ID Security Technology Lab	
v1.2	2024-06-24	EOR-01 Reflections / Dream Security Co.,Ltd. ID Security	
		Technology Lab	
v1.3	2024-07-19	Update / Dream Security Co.,Ltd. ID Security Technology Lab	

# < Table of Contents >

1	Security Target introduction	6
	1.1 Security Target Reference	6
	1.2 TOE Reference	6
	1.3 TOE overview	7
	1.3.1 Single Sign On overview	7
	1.3.2 TOE Type and scope	7
	1.3.3 TOE usage and major security features	7
	1.3.4 Non-TOE and TOE operational environment	10
	1.4 TOE description	13
	1.4.1 Physical scope of the TOE	13
	1.4.2 Logical scope of the TOE	14
	1.5 Terms and definitions	
	1.6 Conventions	
2	Conformance claim	
	2.1 CC, PP and security requirements package conformance	
	2.2 Conformance claim rationale	
	2.3 Conformance way with the protection profile	
3	Security objectives	
	3.1 Security objectives for the operational environment	
4	Extended components definition	
	4.1 Cryptographic support (FCS)	
	4.1.1 Random Bit Generation	
	4.1.1.1 FCS_RGB.1 Random bit generation	
	4.2 Identification & authentication (FIA)	
	4.2.1 TOE Internal mutual authentication	
	4.2.1.1 FIA_IMA.1 TOE Internal mutual authentication	
	4.2.2 Specification of Secrets	
	4.2.2.1 FIA_SOS.3 Destruction of Secrets	
	4.3 Security Management (FMT)	
	4.3.1 ID and password	
	4.3.1.1 FMT_PWD.1 Management of ID password	
	4.4 Production of the TSF (FPT)	
	4.4.1 Protection of stored TSF data	
	4.4.1.1 FPT_PST.1 Basic protection of stored TSF data	
5	Security requirements	
	5.1 Security functional requirements	
	5.1.1 Security audit (FAU)	41

5.1.1.1	FAU_ARP.1 Security alarms	41
5.1.1.2	FAU_GEN.1 Audit data generation	42
5.1.1.3	FAU_SAA.1 Potential violation analysis	44
5.1.1.4	FAU_SAR.1 Audit review	44
5.1.1.5	FAU_SAR.3 Selectable audit review	45
5.1.1.6	FAU_STG.3 Action in case of possible audit data loss	45
5.1.1.7	FAU_STG.4 Prevention of audit data loss	45
5.1.2 Crypt	tographic support (FCS)	46
5.1.2.1	FCS_CKM.1 Cryptographic key generation	46
5.1.2.2	FCS_CKM.2 Cryptographic key distribution	46
5.1.2.3	FCS_CKM.4 Cryptographic key destruction	47
5.1.2.4	FCS_COP.1 Cryptographic operation	47
5.1.2.5	FCS_RBG.1 Random bit generation (extended)	49
5.1.3 Ident	ification and authentication (FIA)	50
5.1.3.1	FIA_AFL.1(1) Authentication failure handling (administrator)	50
5.1.3.2	FIA_AFL.1(2) Authentication failure handling (end user)	50
5.1.3.3	FIA_IMA.1 TOE internal mutual authentication (extended)	50
5.1.3.4	FIA_SOS.1 Verification of secrets	51
5.1.3.5	FIA_SOS.2 Generation of secrets	51
5.1.3.6	FIA_SOS.3 Destruction of secrets (extended)	52
5.1.3.7	FIA_UAU.2 User authentication before any action	52
5.1.3.8	FIA_UAU.4(1) Single-use authentication mechanism (administrator)	52
5.1.3.9	FIA_UAU.4(2) Single-use authentication mechanism (end user)	52
5.1.3.10	FIA_UAU.7 Protected authentication feedback	53
5.1.3.11	FIA_UID.2 User identification before any action	53
5.1.4 Secu	rity management (FMT)	54
5.1.4.1	FMT_MOF.1 Management of security functions behavior	54
5.1.4.2	FMT_MTD.1 Management of TSF data	54
5.1.4.3	FMT_PWD.1 Management of ID and password (extended)	55
5.1.4.4	FMT_SMF.1 Specification of management functions	55
5.1.4.5	FMT_SMR.1 Security roles	56
5.1.5 Prote	ction of the TSF (FPT)	57
5.1.5.1	FPT_ITT.1 Basic internal TSF data transfer protection	57
5.1.5.2	FPT_PST.1 Basic protection of stored TSF data (extended)	57
5.1.5.3	FPT_RCV.1 Manual Recovery	57
5.1.5.4	FPT_TST.1 TSF testing	57
5.1.6 TOE a	access (FTA)	59
5.1.6.1	FTA_MCS.2 Per user attribute limitation on multiple concurrent sessions	59

	5.1.6.2	FTA_SSL.3 Termination of a session by TSF	59
	5.1.6.3	FTA_TSE.1 TOE session establishment	
	5.2 Security a	assurance requirements	60
	5.2.1 Secu	rity Target evaluation	60
	5.2.1.1	ASE_INT.1 Security Target evaluation	60
	5.2.1.2	ASE_CCL.1 Conformance claims	61
	5.2.1.3	ASE_OBJ.1 Security objectives for the operational environment	62
	5.2.1.4	ASE_ECD.1 Extended components definition	62
	5.2.1.5	ASE_REQ.1 Stated security requirements	63
	5.2.1.6	ASE_TSS.1 TOE summary specification	64
	5.2.2 Deve	elopment	64
	5.2.2.1	ADV_FSP.1 Security-enforcing functional specification	64
	5.2.3 Guid	lance documents	65
	5.2.3.1	AGD_OPE.1 Operational user guidance	65
	5.2.3.2	AGD_PRE.1 Preparative procedures	
	5.2.4 Life-	cycle support	
	5.2.4.1	ALC_CMC.1 Labelling of the TOE	
	5.2.4.2	ALC_CMS.1 TOE CM coverage	
	5.2.5 Tests	5	
	5.2.5.1	ATE_FUN.1 Functional testing	
	5.2.5.2	ATE_IND.1 Independent testing: conformance	
	5.2.6 Vuln	erability assessment	
	5.2.6.1	AVA_VAN.1 Vulnerability survey	
		requirements rationale	
	5.3.1 Depe	endency of the SFRs	70
	5.3.2 Depe	endency rationale of security assurance requirements	72
6		specification	
		audit	
	,	aphic support	
	6.3 Identifica	tion and authentication	
	-	management	
	6.5 Protection	n of the TSF	
	6.6 TOE acce	SS	

# **1** Security Target introduction

Classification	Contents
Title	Magic SSO V4.5 Security Target
Version	v1.3
Developer	Dream Security Co.,Ltd. ID Security Technology Lab
Date	2024-07-19
Evaluation Criteria	Common Criteria for Information Technology Security Evaluation
Common Criteria version	CC V3.1 r5
Evaluation Assurance Level	EAL1+(ATE_FUN.1)
Keywords	Single Sign On, SSO

# 1.1 Security Target Reference

# 1.2 TOE Reference

Classification		Contents
TOE Identification		Magic SSO V4.5
Detailed Version	n	v4.5.0.1
SSO Server		Magic SSO V4.5 Server v4.5.0.1 : magicsso-server-4.5.0.1.tar
Component	SSO Agent	Magic SSO V4.5 Agent v4.5.0.1 : magicsso-agent-4.5.0.1.tar
Guidance's		Magic SSO V4.5 Operational Guidance v1.3 : Magic_SSO_V4.5-OPE-v1.3.pdf Magic SSO V4.5 Installation Guide v1.3 : Magic_SSO_V4.5-PRE-v1.3.pdf
Developer		Dream Security Co.,Ltd. ID Security Technology Lab

## 1.3 TOE overview

#### **1.3.1** Single Sign On overview

Magic SSO V4.5 (hereinafter referred to as 'TOE') is used to enable the user to access various business systems and use the service through a single user login without additional login action. The TOE performs user identification and authentication, authentication token(hereinafter referred to as "token") issue and validity verification according to the user authentication policy.

## **1.3.2 TOE Type and scope**

TOE is provided as software. The TOE is composed of the server that processes user login, manages the authentication token, and sets the policy(hereinafter referred to as 'SSO Server') and the agent that is installed in each business system performs the function of authentication token issue and verification(hereinafter referred to as 'SSO Agent').

The TOE uses the following validated cryptographic modules whose safety and implementation conformity are verified through KCMVP (Korea Cryptographic Module Validation Program).

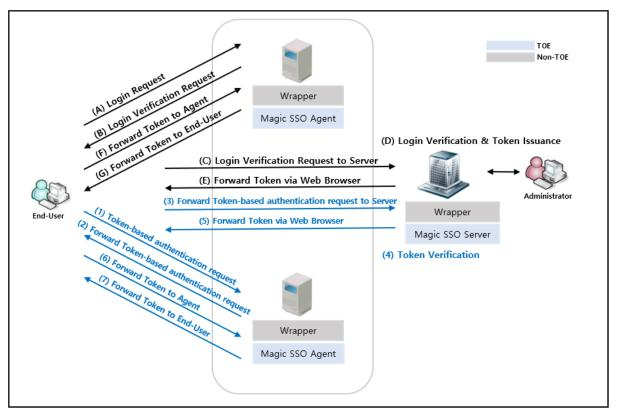
Encryption module name Validation number		Developer	Validation date
MagicJCrypto V3.0.0 CM-200-2026.12		Dream Security Co.,Ltd.	2021-12-31

# **1.3.3 TOE usage and major security features**

The TOE performs user identification and authentication functions through a DBMS that stores general user information, enabling the provision of services to various business systems with a single login (Single Sign-On) without requiring additional login actions.

The TOE provides TSF protection functions such as a security audit function that records and manages major events as audit data when running security functions and management functions, data protection within TSF-controlled storage, and TSF self-testing. In addition, processing authentication failures, identification and authentication functions such as mutual authentication between TOE components, cryptographic support functions such as encryption key management and cryptographic operation for issuing authentication tokens, security management functions for managing security functions and environment settings, and TOE access functions for managing access sessions of authorized administrators. Additionally, the authentication token provides confidentiality and integrity, and the TOE execution code provides integrity.

The end user identification and authentication procedures of the TOE are shown in [Figure 1]. The detailed procedures are divided into the initial authentication phase using the end user ID and password and the authentication token-based authentication phase that accesses the business system using the authentication token issued during the initial authentication procedure.



[Figure 1] End user identification and authentication procedure

Firstly, the initial authentication phase is as follows. The end user accesses the business system and enters the ID, password and the SSO Agent receives a login verification request to the SSO Server, which in turn checks the authorized user status. Upon receiving the login verification request, the SSO Server issues an authentication token if the login verification result is valid after performing login verification using end user information stored in the DBMS. The issued token is passed to the SSO Agent. If the authentication token is verified and valid, The SSO Agent transfers an issued token to the user.

Second, authentication token-based authentication steps are as follows. The authentication tokenbased authentication phase is performed only when has been normally issued in the initial authentication phase. The end user sends an authentication token-based authentication request to the SSO Agent installed in the business system, receiving the authentication request, the SSO Agent sends an authentication token verification request to the SSO Server. The SSO Server that receives the authentication token verification request performs the stored authentication token verification and delivers the authentication token to the SSO Agent when the verification result is valid. The SSO Agent that receives the authentication token verifies the authentication token and passes it to the end user if it is valid.

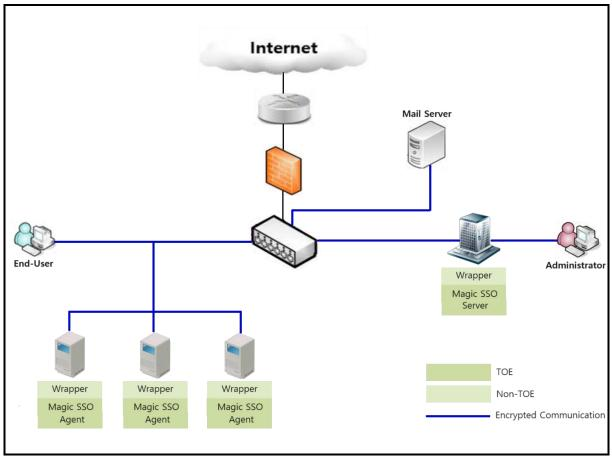
Authentication phase	Example of operation procedure		
	(A) Login request $\rightarrow$ (B) Login verification request $\rightarrow$ (C) Login verification		
Initial	request to server $\rightarrow$ (D) Login verification & Token issuance $\rightarrow$ (E) Forward		
authentication	Token via web browser $\rightarrow$ (F) Forward Token to agent $\rightarrow$ (G) Forward Token to		
	end-user		
	(1) Token-based authentication request $\rightarrow$ (2) Forward Token-based		
Token-based	authentication request $\rightarrow$ (3) Forward Token-based authentication request to		
authentication	server $\rightarrow$ (4) Token verification $\rightarrow$ (5) Forward Token via web browser $\rightarrow$ (6)		
	Forward Token to agent $\rightarrow$ (7) Forward Token to end-user		

In addition, the subject that issue, store, and verify authentication tokens are as follows.

- Authentication token issuance subject: SSO Server
- Authentication token storage location: SSO Server, SSO Agent, user PC (web browser)
- Authentication token verification subject: SSO Server

#### 1.3.4 Non-TOE and TOE operational environment

Figure 2 shows the TOE operational environment. TOE operational environment and consists of an SSO Server and an SSO Agent. SSO Server provides login verification, authentication token issue and management, and policy setting. SSO Server is mounted on Web Application Server and operates as a single web application. The SSO Agent performs normal user login verification requests, authentication token issuance, and verification request functions to the SSO Server and verifies the authentication token received from the SSO Server. SSO Agent is installed in each business system web application server in the form of library file API. Wrapper is used for compatibility with various business systems and Wrapper is excluded from the scope of the TOE.



[Figure 2] TOE operational environment

An administrator PC operational environment on which Chrome web browser that supports HTTPS (Hypertext Transfer Protocol over Secure Socket Layer) is required for an administrator to access the SSO Server and perform security management functions such as SSO Server configuration, status check and audit log search.

#### ■ DBMS(Oracle)

SSO Server and Oracle, a relational database management system, are interlinked for the purpose of the management of authentication and policy information.

#### Mail Server

A mail server is used as an external entity necessary for the operation of the TOE. The mail server is utilized to notify an authorized administrator via email in case of failed administrator authentication or possible audit data loss.

Any hardware in which the TOE is installed is non-TOE. The requirements for non-TOE hardware/software that is mandatory for the operation of the product but does not fall under the scope of the TOE are as follows. Since the SSO Server and SSO Agent are Java-based web applications, they require Java and Web Application Server (WAS) among the software items.

TOE	Classification	ltem	Minimum Specification
SSO Server H/W CPU		CPU	Intel Dual Core 2 GHz or higher
		Memory	8 GB or more
		HDD	Space required for installation of TOE
			: 100 GB or more
		NIC	Ethernet 100/1000 Mbps * 1 Port or more
	S/W	OS	Ubuntu 20.04 (Kernel 5.15.0) 64 bit
		Java	OpenJDK 1.8.0_412
		WAS	Apache Tomcat 9.0.91
		DBMS	Oracle 11g(11.2.0.2.0)
SSO Agent H/W CPU Memory		CPU	Intel Dual Core 2 GHz or higher
		Memory	8 GB or more
		HDD	Space required for installation of TOE
			: 100 GB or more
		NIC	Ethernet 100/1000 Mbps * 1 Port or more
	S/W	OS	Ubuntu 20.04 (Kernel 5.15.0) 64 bit
		Java	OpenJDK 1.8.0_412
		WAS	Apache Tomcat 9.0.91

The requirements for the administrator PC operating environment connecting to the SSO Server are as follows.

	Classification	ltem	Minimum Specification
Admin PC	S/W	Browser	Chrome 126.0

The 3<sup>rd</sup>-party software used in the operating environment required for TOE operation is as follows.

3 <sup>rd</sup> -party Software	Usage		
OpenJDK 1.8.0_412	Since the TOE is a Java-based web application, it requires a Java		
	Development Kit (JDK).		
Apache Tomcat 9.0.91	The SSO Server Web Application Server (WAS) for security		
	management and UI provision, and the SSO Agent requires Web		
	Application Server (WAS) for business system integration.		
Oracle 11g(11.2.0.2.0)	The SSO Server requires a DBMS to manage the storage of		
	authentication, policy setting information, and audit data.		

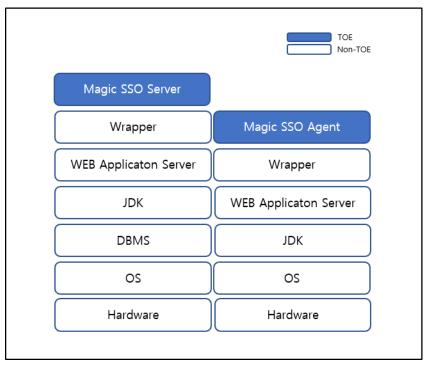
# 1.4 TOE description

This chapter describes the physical scope and the logical scope of the TOE.

# 1.4.1 Physical scope of the TOE

The TOE consists of SSO Server, SSO Agent, an operational guidance (Magic SSO V4.5 Operational Guidance v1.3, Magic\_SSO\_V4.5-OPE-v1.3.pdf) and an installation guide (Magic V4.5 Installation Guide v1.3, Magic\_SSO\_V4.5-PRE-v1.3.pdf).

The SSO Server is Magic SSO V4.5 Server v4.5.0.1 that verifies end user login, manages authentication tokens and establishes policies. The SSO Agent is Magic SSO V4.5 Agent v4.5.0.1 that performs the function of requesting the verification of end user login to the SSO Server and requesting authentication token issuance. Any hardware and software in which the TOE is installed shall not fall under the scope of the TOE.

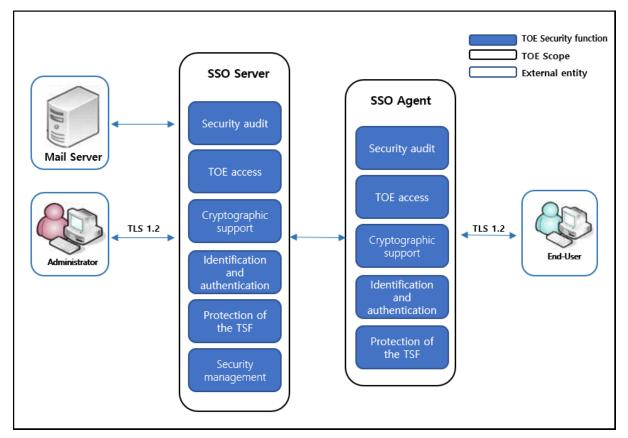


[Figure 3] Physical scope of the TOE

Magic SSO V4.5 product includes SSO Server and SSO Agent, which are the software developed by Dream Security Co.,Ltd., together with the operational guidance and the installation guide procedure documents.

Classification	Туре	Distribution type
SSO Server	S/W to install in management	Magic SSO V4.5 Server v4.5.0.1
	server (CD distribution)	: magicsso-server-4.5.0.1.tar
SSO Agent	S/W to install in business system	Magic SSO V4.5 Agent v4.5.0.1
	(CD distribution)	: magicsso-agent-4.5.0.1.tar
Guideline	Operational Guidance, Installation	Magic SSO V4.5 Operational Guidance v1.3
	Guide	: Magic_SSO_V4.5-OPE-v1.3.pdf
	(CD distribution)	Magic SSO V4.5 Installation Guide v1.3
		: Magic_SSO_V4.5-PRE-v1.3.pdf

# 1.4.2 Logical scope of the TOE



[Figure 4] Logical scope of the TOE

#### 1) SSO Server

#### Security audit

The SSO Server generates audit data on security-relevant events to trace the responsibility for behaviors related to the security. Audit data generated by the SSO Server record the date and time of an event, the type of an event, subject identity and an outcome (success or failure) of an

event. All the audit data are stored in DBMS.

An authorized administrator can review the audit data through the administrator screen and can search the audit data according to the date and time of an event, the type of an event and an outcome of an event. In addition to the super administrator, monitoring administrators authorized for audit viewing can view the audit data.

In case the audit data storage reaches a certain threshold defined by the administrator, a warning email will be sent to the administrator. Also, in case the audit storage is full, audited events are ignored and a warning message is sent to the administrator via email.

In addition, the following potential violations are analyzed, and a warning message is sent to the administrator via email.

- Authentication failure event: authentication attempts made by an end user/administrator fail consecutively for a specific number of times defined by the administrator
- Audit event on integrity violation
- Event on failed self-test of the validated cryptographic module

#### TOE Access

The TOE performs per user attribute limitation on concurrent sessions, management of TSFinitiated sessions and TOE session establishment to manage access by the end users and administrators. The maximum number of concurrent sessions of management access by an administrator that belong to the same administrator is limited to one. Also, the concurrent establishment of management access session and local access session that belong to the same administrator is prohibited.

The TOE blocks new access if an administrator makes management access in one terminal and then tries to log in with the same account or the same privilege in a different terminal. An access session by an administrator/end user is terminated after a specified period of end user inactivity (default value: 10 minutes). As to management access by an administrator, any access by IPs, other than access IPs configurable by an administrator (default value: 2 IPs), is denied.

#### **Cryptographic Support**

The TOE manages the security functions for generation, distribution and destruction of cryptographic key necessary for cryptographic operation, cryptographic operation and random number generation. For an algorithm applied here, MagicJCrypto V3.0.0, which is a validated cryptographic module, is used.

The SSO Server uses a random bit generator (HASH\_DRBG(SHA-256)) in generating a symmetric key necessary for encrypting authentication information sent to the SSO Agent and encrypting/decrypting authentication tokens.

The SSO Server performs encryption/decryption by using a symmetric key encryption algorithm (SEED/CBC 128 bits) in encrypting authentication information sent to the SSO Agent and encrypting/decrypting authentication tokens.

The SSO Server destroys a symmetric key that was used for encrypting authentication information sent to the SSO Agent and encrypting/decrypting authentication tokens by overwriting it with '0' (0x30).

The SSO Server, when sending a cryptographic key for authentication information sent to the SSO Agent, uses a public key algorithm (RSAES (SHA-256)) to encrypt with a SSO Agent public key and distribute it.

The SSO Server uses a digital signature algorithm (RSA-PSS (SHA-256)) in generating digital signature of authentication information sent to the SSO Agent and verifying digital signature of authentication information received by the SSO Agent.

A random bit generator (HASH\_DRBG (SHA-256)) is used for generating necessary random bits in generating symmetric key and password salts.

A message authentication code algorithm (HMAC (SHA-256)) is used for the integrity verification of the TOE module.

#### ■ Identification and Authentication

The TOE identifies an administrator based on ID during identification and authentication attempts and performs administrator authentication before any behavior. The information provided through the GUI for identification/authentication of an administrator is ID and password, based on which an administrator is identified/authenticated.

In case administrator authentication attempts fail consecutively for a specified number of times defined by an administrator (default value: 5 times), the authentication function becomes inactivated and access is denied for a specified period for authentication delay defined by an administrator (default value: 5 minutes). Passwords for authentication are masked with \* and only the cause information of authentication failure is provided. Thus, in case of failed identification and authentication, feedback on reasons for the failure is not provided.

An administrator password shall be generated in accordance with the password rules. Once identification and authentication are completed, the administrator can manage the security functions.

If identification and authentication of an end user are initially completed, an authentication token is generated with single-use login authentication information on the authenticated user and time stamps. Afterwards, upon authentication request based on the authentication token of the end user, the integrity verification that compares the end user's authentication token with the authentication token hash managed on the SSO Server is conducted. Also, the token verification in the validity verification that compares the authentication token expirations is performed.

For the destruction of the authentication token, the authentication token managed on the SSO Server is overwritten with "0" value and then destroyed.

Upon login request from an end user and upon token-based authentication request, duplication check is performed to compare Request ID in the authentication request information with Request ID managed on the SSO Server to prevent the reuse.

TOE internal mutual authentication is performed through the protocol implemented by Dream Security Co.,Ltd..

#### Protection of the TSF

The TOE offers the confidentiality and the integrity for the communication of inter-TOE components by performing cryptographic communication through the cryptographic module.

For the protection of the TSF data, the information on end user/administrator's authentication, TOE integrity verification, SSO Server and SSO Agent and so forth is encrypted, stored and managed in the DBMS. Authentication tokens are loaded in SSO Server sessions in an end user's browser and are destroyed immediately after the use.

The SSO Server runs self-tests during the initial start-up and periodically during normal operation to check the process status to ensure that it is in a safe condition and the security function works normally. It also performs integrity monitoring of TSF data and TSF executable codes subject to the integrity verification.

#### Security Management

The SSO Server provides the function that enables an authorized administrator to manage security

roles, policies, end user information and audit information through the security management interface.

An authorized administrator can change an administrator's or an end user's password through the security management interface and verifies the validity of the password values in accordance with the password policy when creating or changing an end user's or an authorized administrator's password.

When an authorized administrator accesses the security management interface for the first time, it shall be enforced that the administrator changes the password. An audit administrator shall change the password upon access after the password is reset by an authorized administrator.

- Security Role Management: The function of the administrator role management is provided. The administrator role is classified into super administrator and monitoring administrator. A super administrator is authorized for policy management, end user information management and audit information management while a monitoring administrator is authorized for the monitoring of the TOE and audit information viewing.

- Security Policy Management: It provides authentication policy management functions. Set general user authentication policies such as password validity setting, duplicate login prevention setting, and session inactivity time setting. Set the storage capacity threshold and self-module verification cycle of audit information. Set the mail information of the mail server address and mail notification information.

- End User Information Management: It provides the function of handling unlocking of an end user account that has been locked.

- Audit Information Management: It provides the function of viewing audit information based on a search period, types of audit events and outcomes.

#### 2) SSO Agent

#### Security Audit

The SSO Agent generates audit data on security-relevant events to trace the responsibility for behaviors related to the security. Audit data generated by the SSO Server record the date and time of an event, the type of an event, subject identity and an outcome (success or failure) of an event. All the audit data are transmitted to the SSO Server.

#### TOE Access

Following identification and authentication of an end user, a session is terminated after a specified period of inactivity (default value: 10 minutes). Afterwards, identification and authentication are performed through re-authentication.

#### **Cryptographic Support**

The TOE manages the security functions for generation, distribution and destruction of cryptographic key necessary for cryptographic operation, cryptographic operation and random number generation. For an algorithm applied here, MagicJCrypto V3.0.0, which is a validated cryptographic module, is used.

The SSO Agent uses a random bit generator (HASH\_DRBG(SHA-256)) in generating a symmetric key necessary for encrypting authentication information sent to the SSO Server and encrypting/decrypting authentication tokens.

The SSO Agent performs encryption/decryption by using a symmetric key encryption algorithm (SEED/CBC 128 bits) in encrypting authentication information sent to the SSO Server.

The SSO Agent destroys a symmetric key that was used for encrypting authentication information sent to the SSO Server tokens by overwriting it with '0' (0x30).

The SSO Agent, when sending a cryptographic key for authentication information sent to the SSO Server, uses a public key algorithm (RSAES (SHA-256)) to encrypt with a SSO Server public key and distribute it.

The SSO Agent uses a digital signature algorithm (RSA-PSS (SHA-256)) in generating digital signature of authentication information sent to the SSO Server and verifying digital signature of authentication information received by the SSO Server.

A random bit generator (HASH\_DRBG (SHA-256)) is used for generating necessary random bits in generating a symmetric key.

A message authentication code algorithm (HMAC (SHA-256)) is used for the integrity verification of the TOE module.

#### ■ Identification and Authentication

The TOE identifies an end user based on ID during the initial identification and authentication attempts and performs end user authentication before any behavior. The information provided through GUI for identification/authentication of an end user is ID and password, based on which

an end user is identified/authenticated.

In case end user authentication attempts fail consecutively for a specified number of times defined by an administrator (default value: 5 times), the authentication function becomes inactivated and access is denied until the administrator unlocks the end user account. Passwords for authentication are masked with \* and only the cause information of authentication failure is provided. Thus, in case of failed identification and authentication, feedback on reasons for the failure is not provided.

If identification and authentication of an end user are initially completed, identification and authentication through an authentication token are performed upon token-based request.

For the destruction of the authentication token, the authentication token managed on the SSO Server is overwritten with "0" value and then destroyed.

Upon login request from an end user and upon token-based authentication request, duplication check is performed to compare Request ID in the authentication request information with Request ID managed on the SSO Server to prevent the reuse.

TOE internal mutual authentication is performed through the protocol implemented by Dream Security Co.,Ltd.

#### Protection of the TSF

The TOE offers the confidentiality and the integrity for the communication of inter-TOE components by performing cryptographic communication through the cryptographic module.

For the protection of the TSF data, the information on end user/administrator's authentication, TOE integrity verification, SSO Server and SSO Agent and so forth is encrypted, stored and managed in the DBMS. Authentication tokens are loaded in SSO Server sessions in an end user's browser and are destroyed immediately after the use.

The SSO Agent runs self-tests during the initial start-up and periodically during normal operation to check the process status to ensure that it is in a safe condition and the security function works normally. It also performs integrity monitoring of TSF data and TSF executable codes subject to the integrity verification.

# 1.5 Terms and definitions

#### **Application Programming Interface (API)**

A set of software libraries that exist between the application layer and the platform system layer and facilitate the development of applications that run on the platform

#### Approved cryptographic algorithm

A cryptographic algorithm selected by Korean Cryptographic Module Validation Authority for block cipher, secure hash algorithm, message authentication code, random bit generation, key agreement, public key cipher, digital signatures cryptographic algorithms considering safety, reliability and interoperability

#### Approved mode of operation

The mode of cryptographic module using approved cryptographic algorithm

#### Assets

Entities that the owner of the TOE presumably places value upon

#### Assignment

The specification of an identified parameter in a component (of the CC) or requirement

#### Attack potential

Measure of the effort to be expended in attacking a TOE expressed as an attacker's expertise, resources and motivation

#### Augmentation

Addition of one or more requirement(s) to a package

#### Authentication Data

Information used to verify a user's claimed identity

#### Authentication token

Authentication data that authorized end-users use to access the business system

#### **Authorized Administrator**

Authorized user to securely operate and manage the TOE

#### Authorized User

The TOE user who may, in accordance with the SFRs, perform an operation

21 / 86

#### **Business System**

An application server that authorized end-users access through 'SSO'

#### Class

Set of CC families that share a common focus

#### Client

Application program that can access the services of SSO Server or SSO Agent through network

#### Component

Smallest selectable set of elements on which requirements may be based

#### **Critical Security Parameters (CSP)**

Information related to security that can erode the security of the encryption module if exposed or changed (e.g., verification data such as secret key/private key, password, or Personal Identification Number)

#### Database Management System (DBMS)

A software system composed to configure and apply the database.

#### Decryption

The act that restoring the ciphertext into the plaintext using the decryption key

#### Dependency

Relationship between components such that if a requirement based on the depending component is included in a PP, ST or package, a requirement based on the component that is depended upon must normally also be included in the PP, ST or package

#### Element

Indivisible statement of a security need

#### Encryption

The act that converting the plaintext into the ciphertext using the encryption key

#### Endpoint

Where TOE components such as agents and clients are installed and operated without further sub-interworking entities

#### End-user

Users of the TOE who want to use the business system, not the administrators of the TOE

#### **Evaluation Assurance Level (EAL)**

Set of assurance requirements drawn from CC Part 3, representing a point on the CC predefined assurance scale, that form an assurance package

#### **External Entity**

Human or IT entity possibly interacting with the TOE from outside of the TOE boundary

#### Family

Set of components that share a similar goal but differ in emphasis or rigor

#### Identity

Representation uniquely identifying entities (e.g. user, process or disk) within the context of the TOE

#### Iteration

Use of the same component to express two or more distinct requirements

#### Korea Cryptographic Module Validation Program (KCMVP)

A system to validate the security and implementation conformance of cryptographic modules used for protection of important but not classified information among the data communicated through the information and communication network of the government and public institutions

#### Local access

Connection established between administrator and TOE via console port

#### **Management** access

The access to the TOE by using the HTTPS, SSH, TLS, etc to manage the TOE by administrator, remotely

#### Management Console

Applications that provide administrators with graphical interfaces (GUI), command-based interfaces (CLI), and so on to provide system management and settings

#### Manual recovery

Recovery via an update server, etc. run by the user or by user intervention

#### **Monitoring administrator**

As An authorized user who operates and manages the TOE securely, Only the audit log can be viewed among the security management functions

#### Object

Passive entity in the TOE containing or receiving information and on which subjects perform operations

#### **Operation(on a component of the CC)**

Modification or repetition of a component. Allowed operations on components are assignment, iteration, refinement and selection

#### **Operation(on a subject)**

Specific type of action performed by a subject on an object

#### Private Key

A cryptographic key which is used in an asymmetric cryptographic algorithm and is uniquely associated with an entity (the subject using the private key), not to be disclosed

#### **Protection Profile (PP)**

Implementation-independent statement of security needs for a TOE type

#### **Public Key**

A cryptographic key which is used in an asymmetric cryptographic algorithm and is associated with a unique entity (the subject using the public key), it can be disclosed

#### Public Key(asymmetric) cryptographic algorithm

A cryptographic algorithm that uses a pair of public and private key

#### Public Security Parameters (PSP)

security related public information whose modification can compromise the security of a cryptographic module

#### Random bit generator (RBG)

A device or algorithm that outputs a binary sequence that is statistically independent and is not biased. The RBG used for cryptographic application generally generates 0- and 1-bit string, and

the sequence can be combined into a random bit block. The RBG is classified into the deterministic and non-deterministic type. The deterministic type RBG is composed of an algorithm that generates bit strings from the initial value called a "seed key," and the non-deterministic type RBG produces output that depends on the unpredictable physical source

#### Refinement

Addition of details to a component

#### Role

Predefined set of rules on permissible interactions between a user and the TOE

#### Secret Key

The cryptographic key which is used in symmetric cryptographic algorithm and is associated with one or more entity, it is not allowed to release

#### Secure Sockets Layer (SSL)

This is a security protocol proposed by Netscape to ensure confidentiality, integrity and security over a computer network

#### **Security Policy Document**

Document uploaded to the list of the validated cryptographic module with the module's name and specifying the summary for the cryptographic algorithms and operational environments of the TOE

#### Security Target (ST)

Implementation-dependent statement of security needs for a specific identified TOE

#### Selection

Specification of one or more items from a list in a component

#### Self-test

Pre-operational or conditional test executed by the cryptographic module

#### Sensitive Security Parameters (SSP)

Critical security parameters (CSP) and public security parameters (PSP)

#### Subject

Active entity in the TOE that performs operations on objects

#### Super administrator

As an authorized user who operates and manages the TOE securely, it can perform all security management functions

#### Symmetric cryptographic technique

Encryption scheme that uses the same secret key in mode of encryption and decryption, also known as secret key cryptographic technique

#### Target of Evaluation (TOE)

Set of software, firmware and/or hardware possibly accompanied by guidance

**Threat Agent** Entity that can adversely act on assets

#### TOE Security Functionality (TSF)

Combined functionality of all hardware, software, and firmware of a TOE that must be relied upon for the correct enforcement of the SFRs

#### Transport Layer Security (TLS)

This is a cryptographic protocol between a SSL-based server and a client and is described in RFC 2246

#### TSF Data

Data for the operation of the TOE upon which the enforcement of the SFR relies

#### User

Refer to "External entity", authorized administrator and authorized end-user in the TOE

#### Validated Cryptographic Module

A cryptographic module that is validated and given a validation number by validation authority

#### Wrapper

Interfaces for interconnection between the TOE and various types of business systems or authentication systems

# 1.6 Conventions

The notation, formatting and conventions used in this PP are consistent with the Common Criteria for Information Technology Security Evaluation.

The CC allows several operations to be performed for functional requirements: iteration, assignment, selection and refinement. Each operation is used in this PP.

#### Iteration

Iteration is used when a component is repeated with varying operations. The result of iteration is marked with an iteration number in parenthesis following the component identifier, i.e., denoted as (iteration No.).

#### Assignment

This is used to assign specific values to unspecified parameters (e.g., password length). The result of assignment is indicated in square brackets like [ assignment value ].

#### Selection

This is used to select one or more options provided by the CC in stating a requirement. The result of selection is shown as *underlined and italicized*.

#### Refinement

This is used to add details and thus further restrict a requirement. The result of refinement is shown in **bold text**.

# 2 Conformance claim

# 2.1 CC, PP and security requirements package conformance

The Common Criteria and the Protection Profile, and the security requirements package that this ST and the TOE conform to are as follows:

Classification	Compliance	
СС	Common Criteria for Information Technology Security Evaluation,	
	Version 3.1, Revision 5	
	- Common Criteria for Information Technology Security Evaluation.	
	Part 1: Introduction and General Model, Version 3.1, Revision 5	
	(CCMB-2017-04-001, April 2017)	
	- Common Criteria for Information Technology Security Evaluation.	
	Part 2: Security Functional Components, Version 3.1, Revision 5	
	(CCMB-2017-04-002, April 2017)	
	- Common Criteria for Information Technology Security Evaluation.	
	Part 3: Security Assurance Components, Version 3.1, Revision 5	
	(CCMB-2017-04-003, April 2017)	
CC Part2	Extended : FCS_RBG.1, FIA_IMA.1, FIA_SOS.3, FMT_PWD.1, FPT_PST.1	
CC Part3	Conformant	
PP	National Protection Profile for Single Sign On V3.0 (2023-04-27)	
Security requirements	Augmented : EAL1 augmented (ATE_FUN.1)	
package		

# 2.2 Conformance claim rationale

This ST strictly conforms to the "National Protection Profile for Single Sign-On V3.0" adopting the TOE type, security objectives and security requirements in the same way as the PP.

Classificatio	РР	ST	Rationale
n			
ТОЕ Туре	Single sign on	Single sign on	Same as PP
Operational	OE.Physical	OE.Physical	Same as PP
environment	control	control	
	OE.Trusted admin	OE.Trusted admin	Same as PP
	OE.Log backup	OE.Log backup	Same as PP

			1
	OE.Operation	OE.Operation	Same as PP
	system	system	
	reinforcement	reinforcement	
	OE.Secure	OE.Secure	Same as PP
	development	development	
	-	OE.Time stamp	More restrictive than the PP
			- Although the PP does not include
			security problem definitions and
			security requirements regarding time
			stamps used in audit records, this ST
			additionally identifies the assumptions
			that secure time stamps received from
			the TOE operational environment are
			used. Therefore, it is more restrictive
			than the PP
	-	OE.DBMS	More restrictive than the PP
			- Although the PP does not include
			security problem definitions and
			security requirements regarding the
			DBMS where audit data are recorded,
			this ST additionally identifies the
			assumptions that the DBMS safely
			stores and protects audit data
			generated in the TOE. Therefore, it is
			more restrictive than the PP
	_	OE.Management	More restrictive than the PP
		Access	- Although the PP does not include
			security problem definitions and
			security requirements regarding
			authorized administrator TOE access,
			this ST additionally identifies
			assumption that authorized
			administrator TOE access is securely
			managed, which is more restrictive than PP
<u> </u>			
Security	FAU_ARP.1	FAU_ARP.1	Same as PP
functional	FAU_GEN.1	FAU_GEN.1	Same as PP
requirements	FAU_SAA.1	FAU_SAA.1	Same as PP

FAU_SAR.1	FAU_SAR.1	Same as PP
FAU_SAR.3	FAU_SAR.3	Same as PP
FAU_STG.3	FAU_STG.3	Same as PP
FAU_STG.4	FAU_STG.4	Same as PP
FCS_CKM.1	FCS_CKM.1	Same as PP
FCS_CKM.2	FCS_CKM.2	Same as PP
FCS_CKM.4	FCS_CKM.4	Same as PP
FCS_COP.1	FCS_COP.1	Same as PP
FCS_RBG.1	FCS_RBG.1	Same as PP
FIA_AFL.1	FIA_AFL.1(1)	Authentication failure handling in the
		PP is divided into that of an
		administrator and that of an end user
	FIA_AFL.1(2)	to perform the iteration operation.
		Since the users of the TOE consist of
		the administrators and the end users,
		this ST conforms to the security
		requirements equivalent to those in the
		РР
FIA_IMA.1	FIA_IMA.1	Same as PP
FIA_SOS.1	FIA_SOS.1	Same as PP
FIA_SOS.2	FIA_SOS.2	Same as PP
FIA_SOS.3	FIA_SOS.3	Same as PP
FIA_UAU.2	FIA_UAU.2	Same as PP
FIA_UAU.4	FIA_UAU.4(1)	Same as PP
	FIA_UAU.4(2)	Same as PP
FIA_UAU.7	FIA_UAU.7	Same as PP
FIA_UID.2	FIA_UID.2	Same as PP
FMT_MOF.1	FMT_MOF.1	Same as PP
FMT_MTD.1	FMT_MTD.1	Same as PP
FMT_PWD.1	FMT_PWD.1	Same as PP
FMT_SMF.1	FMT_SMF.1	Same as PP
FMT_SMR.1	FMT_SMR.1	Same as PP
FPT_ITT.1	FPT_ITT.1	Same as PP
FPT_PST.1	FPT_PST.1	Same as PP
FPT_RCV.1	FPT_RCV.1	Same as PP
FPT_TST.1	FPT_TST.1	Same as PP
FTA_MCS.2	FTA_MCS.2	Same as PP

	FTA_SSL.3	FTA_SSL.3	Same as PP
	FTA_TSE.1(1)	FTA_TSE.1	Same as PP
Warranty	ADV_FSP.1	ADV_FSP.1	Same as PP
requirements	AGD_OPE.1	AGD_OPE.1	Same as PP
	AGD_PRE.1	AGD_PRE.1	Same as PP
	ALC_CMC.1	ALC_CMC.1	Same as PP
	ALC_CMS.1	ALC_CMS.1	Same as PP
	ASE_CCL.1	ASE_CCL.1	Same as PP
	ASE_ECD.1	ASE_ECD.1	Same as PP
	ASE_INT.1	ASE_INT.1	Same as PP
	ASE_OBJ.1	ASE_OBJ.1	Same as PP
	ASE_REQ.1	ASE_REQ.1	Same as PP
	ASE_TSS.1	ASE_TSS.1	Same as PP
	ATE_FUN.1	ATE_FUN.1	Same as PP
	ATE_IND.1	ATE_IND.1	Same as PP
	AVA_VAN.1	AVA_VAN.1	Same as PP

# 2.3 Conformance way with the protection profile

This security target adheres to "strict protection profile conformance".

# 3 Security objectives

# 3.1 Security objectives for the operational environment

The followings are the security objectives handled by technical and procedural method supported from operational environment to provide the TOE security functionality accurately.

#### OE. PHYSICAL\_CONTROL

The place where SSO Agent and SSO Server among the TOE components are installed and operated shall be equipped with access control and protection facilities so that only authorized administrator can access.

#### OE. TRUSTED\_ADMIN

The authorized administrator of the TOE shall be non-malicious users, have appropriately trained for the TOE management functions and accurately fulfill the duties in accordance with administrator guidance.

#### OE. LOG\_BACKUP

The authorized administrator shall periodically check a spare space of audit data storage in case of the audit data loss and carries out the audit data backup (external log server or separate storage device, etc.) to prevent audit data loss.

#### OE. OPERATION\_SYSTEM\_REINF ORCEMENT

The authorized administrator of the TOE shall ensure the reliability and security of the operating system by performing the reinforcement on the latest vulnerabilities of the operating system in which the TOE is installed and operated.

#### OE. SECURE\_DEVELOPMENT

The developer who uses the TOE to interoperate with the user identification and authentication function in the operational environment of the business system shall ensure that the security functions of the TOE are securely applied in accordance with the requirements of the manual provided with the TOE.

#### OE.TIME\_STAMP

The TOE shall receive reliable time stamps from the operating environment and accurately record audit data related to the operation of the TOE.

#### OE.DBMS

The TOE shall receive reliable DBMS from the operational environment, store audit data related to the operation of the TOE and protect the audit data from unauthorized deletion or modification.

#### **OE.Management Access**

The confidentiality and integrity of data transmitted for communication between the web browser of the manager's PC and the web server, which is the operating environment of the management server, must be guaranteed.

# 4 Extended components definition

# 4.1 Cryptographic support (FCS)

## 4.1.1 Random Bit Generation

Family Behavior

This family defines requirements for the TSF to provide the capability that generates random bits required for TOE cryptographic operation.

Component leveling

FCS_RBG Random bit generation		1
-------------------------------	--	---

FCS\_RBG.1 random bit generation, requires TSF to provide the capability that generates random bits required for TOE cryptographic operation.

Management: FCS\_RBG.1 There are no management activities foreseen

Audit: FCS\_RBG.1 There are no auditable events foreseen

#### 4.1.1.1 FCS\_RGB.1 Random bit generation

- Hierarchical to No other components
- Dependencies No dependencies
- FCS\_RBG.1.1 The TSF shall generate random bits required to generate an cryptographic key using the specified random bit generator that meets the following [assignment: *list of standards*].

# 4.2 Identification & authentication (FIA)

#### 4.2.1 TOE Internal mutual authentication

Family Behavior

This family defines requirements for mechanisms that enforce defined quality metrics on provided secrets and generate secrets to satisfy the defined metric

Component leveling



FIA\_IMA.1 TOE Internal mutual authentication requires that the TSF provides mutual authentication function between TOE components in the process of user identification and authentication

Management: FIA\_IMA.1 There are no management activities foreseen

Audit: FIA\_IMA.1

The following actions are recommended to record if FAU\_GEN Security audit data generation is included in the PP/ST:

a) Minimum: Success and failure of mutual authentication

#### 4.2.1.1 FIA\_IMA.1 TOE Internal mutual authentication

Hierarchical toNo other componentsDependenciesNo dependencies

FIA\_IMA.1 The TSF shall perform mutual authentication between [assignment: *different parts of TOE*] using the [assignment: authentication protocol] that meets the following [assignment: *list of standards*]

# 4.2.2 Specification of Secrets

Family Behavior

This family defines requirements for mechanisms that enforce defined quality metrics on provided secrets and generate secrets to satisfy the defined metric

Component leveling



The specification of secrets family in CC Part 2 is composed of 2 components. It is now composed of three components, since this PP adds one more component as below

 ${}$  % The description on two components included in CC Part 2 is omitted

FIA\_SOS.3 Destruction of secrets requires, that the secret information be destroyed according to the specified destruction method, which can be based on the assigned standard

Management: FIA\_SOS.3 There are no management activities foreseen

Audit: FIA\_SOS.3

The following actions are recommended to record if FAU\_GEN Security audit data generation is included in the PP/ST:

a) Minimum : Success and failure of the activity

#### 4.2.2.1 FIA\_SOS.3 Destruction of Secrets

- Hierarchical toNo other componentsDependenciesFIA\_SOS.2 TSF Generation of secrets
- FIA\_SOS.3.1 The TSF shall destroy secrets in accordance with a specified secrets destruction method [assignment: *secret destruction method*] that meets the following: [assignment: *list of standards*]

# 4.3 Security Management (FMT)

#### 4.3.1 ID and password

Family Behavior

This family defines the capability that is required to control ID and password management used in the TOE, and set or modify ID and/or password by authorized users

Component leveling

FMT_PWD ID and password	]	1	
-------------------------	---	---	--

FMT\_PWD.1 ID and password management, requires that the TSF provides the management function of ID and password

Management: FMT\_PWD.1

The following actions could be considered for the management functions in FMT: a) Management of ID and password configuration rules

Audit: FMT\_PWD.1

The following actions are recommended to record if FAU\_GEN Security audit data generation is included in the PP/ST:

a) Minimum: All changes of the password

## 4.3.1.1 FMT\_PWD.1 Management of ID password

- Hierarchical to
   No other components

   Dependencies
   FMT\_SMF.1 Specification of management functions

   FMT\_SMR.1 Security roles
- FMT\_PWD.1.1 The TSF shall restrict the ability to manage the password of [assignment: *list of functions*] to [assignment: *the authorized identified roles*]
  1. [assignment: *password combination rules and/or length*]
  2. [assignment: *other management such as management of special characters unusable for password, etc.*]
- FMT\_PWD.1.2 The TSF shall restrict the ability to manage the ID of [assignment: list of functions] to [assignment: the authorized identified roles]
  - 1. [assignment: ID combination rules and/or length]
  - 2. [assignment: other management such as management of special characters

unusable for ID, etc.]

FMT\_PWD.1.3 The TSF shall provide the capability for [selection, choose one of: *setting ID and password when installing, setting password when installing, changing the ID and password when the authorized administrator accesses for the first time, changing the password when the authorized administrator accesses for the first time, time*]

## 4.4 Production of the TSF (FPT)

## 4.4.1 Protection of stored TSF data

Family Behavior

This family defines rules to protect TSF data stored within containers controlled by the TSF from the unauthorized modification or disclosure.

Component leveling



FPT\_PST.1 Basic protection of stored TSF data, requires the protection of TSF data stored in containers controlled by the TSF

Management: FPT\_PST.1 There are no management activities foreseen

Audit: FPT\_PST.1

There are no auditable events foreseen

## 4.4.1.1 FPT\_PST.1 Basic protection of stored TSF data

- Hierarchical to No other components
- Dependencies No dependencies
- FPT\_PST.1.1The TSF shall protect [assignment: *TSF data*] stored in containers controlled by<br/>the TSF from the unauthorized [selection: *disclosure, modification*]

## 5 Security requirements

In this section specify security functional requirements and assurance requirements that must be satisfied by the TOE.

## 5.1 Security functional requirements

The security functional requirements defined in this ST are derived from the relevant security functional components in CC Part 2 to satisfy the security objectives identified in Chapter 3. [Table 1] below summarizes the security functional components used in this ST.

Security functional class	Security functional component		
Security audit	FAU_ARP.1	Security alarms	
(FAU)	FAU_GEN.1	Audit data generation	
	FAU_SAA.1	Potential violation analysis	
	FAU_SAR.1	Audit review	
	FAU_SAR.3	Selectable audit review	
	FAU_STG.3	Action in case of possible audit data loss	
	FAU_STG.4	Prevention of audit data loss	
Cryptographic support	FCS_CKM.1	Cryptographic key generation	
(FCS)	FCS_CKM.2	Cryptographic key distribution	
	FCS_CKM.4	Cryptographic key destruction	
	FCS_COP.1	Cryptographic operation	
	FCS_RBG.1(extended)	Random bit generation	
Identification and	FIA_AFL.1(1)	Authentication failure handling(administrator)	
authentication	FIA_AFL.1(2)	Authentication failure handling(end-user)	
(FIA)	FIA_IMA.1(extended)	TOE Internal mutual authentication	
	FIA_SOS.1	Verification of secrets	
	FIA_SOS.2	TSF Generation of secrets	
	FIA_SOS.3(extended)	Destruction of secrets	
	FIA_UAU.2	Authenticated the user before all behavior	
	FIA_UAU.4(1)	Single-use authentication mechanisms(administrator)	
	FIA_UAU.4(2)	Single-use authentication mechanisms(End-user)	
	FIA_UAU.7	Protected authentication feedback	
	FIA_UID.2	Identification the user before all behavior	
Security management	FMT_MOF.1	Management of security functions behavior	
(FMT)	FMT_MTD.1	Management of TSF data	
	FMT_PWD.1(extended)	Management of ID and password	

#### [Table 1] Security functional requirements

	FMT_SMF.1	Specification of management functions
	FMT_SMR.1	Security roles
Protection of the TSF	FPT_ITT.1	Basic internal TSF data transfer protection
(FPT)	FPT_PST.1(extended)	Basic protection of stored TSF data
	FPT_RCV.1	Manual Recovery
	FPT_TST.1	TSF testing
TOE access		Per user attribute limitation on multiple concurrent
(FTA)	FTA_MCS.2	sessions
	FTA_SSL.3	Locking or termination of interactive session
	FTA_TSE.1	TOE session establishment

## 5.1.1 Security audit (FAU)

## 5.1.1.1 FAU\_ARP.1 Security alarms

Hierarchical toNo other componentsDependenciesFAU\_SAA.1 Potential violation analysis

**FAU\_ARP.1.1** The TSF shall take [ refer to "actions" in [Table 2] list of actions against security violations ] upon detection of a potential security violation.

Security functional component	Security violation	Action
FIA_AFL.1(1)	- In case administrator authentication attempts fail	- Inactivate the authentication
	consecutively for a defined number of times	function for a defined period
	(default value: 5 times)	(default value: 5 minutes)
		- Send a warning message email
		to the authorized administrator
FIA_AFL.1(2)	- In case end user authentication attempts fail	- Inactivate the authentication
	consecutively for a defined number of times	function until the authorized
	(default value: 5 times)	administrator unlock the account
FPT_TST.1	Self-test when TSF is driven	
	- In case a self-test of the validated cryptographic	- Inactivate the authentication
	module fails	function until the authorized
		administrator unlock the account
	- In case the integrity verification fails	- Send a warning message email
		to the authorized administrator
	- In case the process validation fails	- Send a warning message email
		to the authorized administrator
	Periodic self-examination	

## [Table 2] List of actions against security violations

	- In case a self-test of the validated cryptographic	- Send a warning message email
	module fails	to the authorized administrator
	- In case the integrity verification fails	- Send a warning message email
		to the authorized administrator
	- In case the process validation fails	- Send a warning message email
		to the authorized administrator
	Self-test by administrator	
	- In case a self-test of the validated cryptographic	- Send a warning message email
	module fails	to the authorized administrator
	- In case the integrity verification fails	- Send a warning message email
		to the authorized administrator
	- In case the process validation fails	- Send a warning message email
		to the authorized administrator
FAU_STG.3	- In case the audit trail exceeds the threshold	- Send a warning message email
	(default value: 90%)	to the authorized administrator
FAU_STG.4	- In case the audit trail is full	- Ignore an audited event
		- Send a warning message email
		to the authorized administrator

## 5.1.1.2 FAU\_GEN.1 Audit data generation

Hierarchical to	No other components
Dependencies	FPT_STM.1 Reliable time stamps
FAU_GEN.1.1	The TSF shall be able to generate an audit record of the following auditable events:
	a) Start-up and shutdown of the audit functions;
	b) All auditable events for the not specified level of audit; and
	c) [ Refer to the "auditable events" in [Table 3] Audit events ]
FAU_GEN.1.2	The TSF shall record within each audit record at least the following information:
	a) Date and time of the event, type of event, subject identity (if applicable), and
	the outcome (success or failure) of the event; and
	b) For each audit event type, based on the auditable event definitions of the
	functional components included in the PP/ST [ Refer to the contents of
	"additional audit information" in [Table 3] Audit events ]

## [Table 3] Auditable events

Security functional Auditable event Additional audit			
	Security functional	Auditable event	Additional audit

component		information
FAU_ARP.1	Actions taken due to potential security violations	
	Enabling and disabling of any of the analysis	
FAU_SAA.1	mechanisms, Automated responses performed by the	
	tool	
FAU_STG.3	Actions taken due to exceeding of a threshold	
FAU_STG.4	Actions taken due to the audit storage failure	
FCS_CKM.1	Success and failure of the activity	
	Success and failure of the activity	
FCS_CKM.2	(applied only to the distribution of a key related to	
	encryption/decryption of TSF data)	
	Success and failure of the activity	
FCS_CKM.4	(applied only to the destruction of a key related to	
	encryption/decryption of TSF data)	
	Success and failure of cryptographic operation, and	
	the type of cryptographic operation (applied only to	
FCS_COP.1	items related to issuance, storage, verification and	
	deletion of authentication token)	
	The reaching of the threshold for the unsuccessful	
	authentication attempts and the actions taken and the	
FIA_AFL.1(1)	subsequent, if appropriate, restoration to the normal	
	state	
	The reaching of the threshold for the unsuccessful	
	authentication attempts and the actions taken and the	
FIA_AFL.1(2)	subsequent, if appropriate, restoration to the normal	
	state	
FIA_SOS.2	Rejection by the TSF of any tested secret	
FIA SOS 2(autondad)	Success and failure of the activity (applied only to	
FIA_SOS.3(extended)	destruction of SSO authentication token)	
FIA_UAU.2	All use of the user authentication mechanism	
FIA_UAU.4(1)	Single-use authentication mechanism(Admin)	
FIA_UAU.4(2)	Single-use authentication mechanism(end user)	
FIA_UID.2	All use of the user identification mechanism	
	All modifications in the behavior of the functions	
FMT_MOF.1	in the TSF	
FMT_MTD.1	All modifications to the values of TSF data	Modified values of TSF
		data
FMT_PWD.1(extended)	All changes of the password	
FMT_SMF.1	Use of management functions	
FMT_SMR.1	Modifications to the user group of rules divided	
FPT_TST.1	Execution of the TSF self-tests and the results of the	The validated
	tests	cryptographic module

		self-test failure data,
		Modified TSF data or
		execution code
		in case of integrity
		violation, The process
		validation failure data
	Denial of a new session based on the limitation of	
FTA_MCS.2	multiple concurrent sessions	
FTA_SSL.3	Locking or termination of interactive sessions	
	Denial of a session establishment due to the session	
FTA_TSE.1	establishment mechanism	
	All attempts at establishment of a user session	

#### 5.1.1.3 FAU\_SAA.1 Potential violation analysis

Hierarchical to No other components

Dependencies FAU\_GEN.1 Audit data generation

- **FAU\_SAA.1.1** The TSF shall be able to apply a set of rules in monitoring the audited events and based upon these rules indicate a potential violation of the enforcement of the SFRs.
- **FAU\_SAA.1.2** The TSF shall enforce the following rules for monitoring audited events:
  - a) Accumulation or combination of [Failed authentication attempt threshold reach audit event in FIA\_AFL.1(1), Failed authentication attempt threshold reach audit event in FIA\_AFL.1(2), Self-test failure event of the validated cryptographic module, Integrity verification failure event, Process verification failure event in FPT\_TST.1, Audit trail capacity exceeding the threshold among auditable events in FAU\_STG.3, Full audit trail event among auditable events in FAU\_STG.4 ] known to indicate a potential security violation;
  - b) [ None ]

## 5.1.1.4 FAU\_SAR.1 Audit review

Hierarchical to No other components

Dependencies FAU\_GEN.1 Audit data generation

**FAU\_SAR.1.1** The TSF shall provide the [ authorized administrator ] with the capability to read [ all the audit data ] from the audit records.

**FAU\_SAR.1.2** The TSF shall provide the audit records in a manner suitable for the **authorized administrator** to interpret the information.

### 5.1.1.5 FAU\_SAR.3 Selectable audit review

Hierarchical to No other components Dependencies FAU\_SAR.1 Audit review

**FAU\_SAR.3.1** The TSF shall provide the ability to apply [ sorting in the descending order based on the time and date of events ] of audit data based on [ the time and date of an event AND event type AND event outcome ].

## 5.1.1.6 FAU\_STG.3 Action in case of possible audit data loss

Hierarchical to No other components

Dependencies FAU\_STG.1 Protected audit trail storage

**FAU\_STG.3.1** The TSF shall [Notification to the authorized administrator, [N/A]] if the audit trail exceeds [ the percentage of the used storage more than the total audit trail storage (50-90% range that can be defined by the authorized administrator, default value of exceeding the threshold: 90%) ].

## 5.1.1.7 FAU\_STG.4 Prevention of audit data loss

Hierarchical to No other components

Dependencies FAU\_STG.1 Protected audit trail storage

**FAU\_STG.4.1** The TSF shall *ignore audited events* and [ send a warning email to the authorized administrator ] if the audit trail is full.

## 5.1.2 Cryptographic support (FCS)

## 5.1.2.1 FCS\_CKM.1 Cryptographic key generation

Hierarchical to No other components

- Dependencies [FCS\_CKM.2 Cryptographic key distribution or FCS\_COP.1 Cryptographic operation] FCS\_CKM.4 Cryptographic key destruction
- **FCS\_CKM.1.1** The TSF shall generate cryptographic keys in accordance with a specified cryptographic key generation algorithm ["Cryptographic algorithm" in [Table 4] List of cryptographic key generation standards ] and specified cryptographic key size ["Cryptographic key size" in [Table 4] List of cryptographic key generation standards ] that meet the following ["Reference standard" in [Table 4] List of cryptographic key generation standards ].

Usage	Cryptographic	Cryptographic key	Reference	
	algorithm	size	standard	
KEK (Key Encrypt Key)	PBKDF2 (SHA-256)	128 bit	TTAK.KO-12.0334	
DEK (Data Encrypt Key)	HASH_DRBG (SHA-256)	128 bit	ISO/IEC 18031	
Authentication token		128 bit		
encrypting/decrypting key	HASH_DRBG (SHA-256)	120 DIL	ISO/IEC 18031	
Transmission information		128 bit		
encrypting/decrypting key	HASH_DRBG (SHA-256)	120 DIL	ISO/IEC 18031	
Server Certificate Public / Private Key	DCA	Dublic key 2040 bit		
Pair for Cryptography	RSA	Public key 2048 bit	ISO/IEC 18033-2	
Server Certificate Public / Private key	DCA	Dublic kov 2049 bit		
pair for Signing	RSA	Public key 2048 bit	ISO/IEC 18033-2	

[Table 4] List of cryptographic key generation standards

## 5.1.2.2 FCS\_CKM.2 Cryptographic key distribution

Hierarchical to No other components

- Dependencies [FDP\_ITC.1 Import of user data without security attributes or
  - FDP\_ITC.2 Import of user data with security attributes or FCS\_CKM.1 Cryptographic key generation]
  - FCS\_CKM.4 Cryptographic key destruction
- **FCS\_CKM.2.1** The TSF shall distribute cryptographic keys in accordance with a specified cryptographic key distribution method [ "Cryptographic key distribution method" in [Table 5] List of cryptographic key distribution standards ] that meets the following [ "Reference standard" in [Table 5] List of cryptographic key distribution

standards ].

## [Table 5] List of cryptographic key distribution standards

Usage	Cryptographic algorithm	Cryptographic key size	Reference standard	
Public key cryptography	RSAES (SHA-256)	Public key 2048 bits	ISO/IEC 18033-2	
Cryptographic key distribution method				
- Distribution by encrypting an encryption key for the information transmitted between the SSO				
Server and the SSO Agent with the public key of the other server				

## 5.1.2.3 FCS\_CKM.4 Cryptographic key destruction

Hierarchical to No other components

- Dependencies [FDP\_ITC.1 Import of user data without security attributes or FDP\_ITC.2 Import of user data with security attributes or FCS\_CKM.1 Cryptographic key generation]
- **FCS\_CKM.4.1** The TSF shall destroy cryptographic keys in accordance with a specified cryptographic key destruction method [ "Method" in [Table 6] List of cryptographic key destruction ] that meets the following [ "Usage" in [Table 6] List of cryptographic key destruction ].

Usage	Method	Cryptographic key size	Reference standard
Cryptographic key destruction	Overwriting with '0' (0x30)	-	-
암호키 파기 기능			

## [Table 6] List of cryptographic key destruction

- Destruction of a symmetric key used for KEK (Key Encrypt Key)

- Destruction of a symmetric key used for DEK (Data Encrypt Key)

- Destruction of a symmetric key used for encryption of authentication tokens

- Destruction of a symmetric key used for encryption of the information transmitted between the SSO Server and the SSO Agent

## 5.1.2.4 FCS\_COP.1 Cryptographic operation

Hierarchical to No other components

Dependencies [FDP\_ITC.1 Import of user data without security attributes or

FDP\_ITC.2 Import of user data with security attributes or

FCS\_CKM.1 Cryptographic key generation]

FCS\_CKM.4 Cryptographic key destruction

**FCS\_COP.1.1** The TSF shall perform [ "Function of cryptographic operation" in [Table 7] List of cryptographic operation standards ] in accordance with a specified cryptographic algorithm [ "Cryptographic algorithm" in [Table 7] List of cryptographic operation standards ] and cryptographic key sizes [ "Cryptographic key size" in [Table 7] List of cryptographic operation standards ] that meet the following [ "Reference standard" in [Table 7] List of cryptographic operation standards ].

Usage	Cryptographic algorithm	Cryptographic key size	Reference standard	
KEK Generation, Message		256 bits	ISO/IEC 9797-2	
authentication code	HMAC (SHA-256)			
Function of cryptographic operation				

[Table 7] List of cryptographic operation standards

- Generation of a symmetric key used for KEK (Key Encrypt Key)

- Integrity verification of the TOE

Usage	Cryptographic algorithm	Cryptographic key size	Reference standard	
Hash	SHA-256	-	ISO/IEC 10118-3	
Function of cryptographic operation				

- Integrity verification of authentication tokens

- Integrity verification of TSF data
- Encryption of administrator and end user passwords

Usage	Cryptographic algorithm	Cryptographic key size	Reference standard
Block cipher (symmetric	SEED/CBC	128 bits	TTAS.KO-12.0004/R1
key cryptography)			<u> </u>

Function of cryptographic operation

- Encryption/decryption of DEK (Data Encrypt Key)
- Encryption/decryption of TSF data
- Encryption/decryption of authentication tokens
- Encryption/decryption of the information transmitted between the SSO Server and the SSO Agent

Usage	Cryptographic algorithm	Cryptographic key size	Reference standard
Public key cryptography         RSAES (SHA-256)		Public key 2048 bits	ISO/IEC 18033-2
Eulection of cryptographic operation			

Function of cryptographic operation

- Encryption of a symmetric key used for encryption of authentication tokens

- Encryption of a symmetric key used for encryption of the information transmitted between the SSO sever and the SSO Agent

Usage	Cryptographic algorithm	Cryptographic key size	Reference standard
Digital signature	RSA-PSS (SHA-256)	Public key 2048 bits	ISO/IEC 14888-2

Function of cryptographic operation

- Digital signature/verification of the information transmitted between the SSO Server and the SSO Agent

#### 5.1.2.5 FCS\_RBG.1 Random bit generation (extended)

Hierarchical to No other components Dependencies No dependencies

**FCS\_RBG.1.1** The TSF shall generate random bits required to generate a cryptographic key using the specified random bit generator that meets the following [ "Reference standard" in [Table 8] List of random bit generation standards ].

Usage	Cryptographic algorithm	Cryptographic key size	Reference standard
Random bit generation	HASH_DRBG (SHA-256)	-	ISO/IEC 18031

#### [Table 8] List of random bit generation standards

## 5.1.3 Identification and authentication (FIA)

### 5.1.3.1 FIA\_AFL.1(1) Authentication failure handling (administrator)

Hierarchical to No other components

Dependencies FIA\_UAU.1 Timing of authentication

- **FIA\_AFL.1.1** The TSF shall detect when <u>[5], a positive number within [1 to 5] that can be</u> <u>configured by the administrator</u> unsuccessful authentication attempts occur related to [ authentication attempt in the TOE by the authorized administrator ].
- **FIA\_AFL.1.2** When the defined number of unsuccessful authentication attempts has been <u>met</u>, the TSF shall [ inactivate the relevant administrator's authentication function for the period configurable by the authorized administrator (positive integer number between 5 and 10, default value: 5 minutes), send a warning email to the authorized administrator ].

## 5.1.3.2 FIA\_AFL.1(2) Authentication failure handling (end user)

Hierarchical to No other components

Dependencies FIA\_UAU.1 Timing of authentication

- **FIA\_AFL.1.1** The TSF shall detect when <u>[5], a positive number within [1 to 5] that can be</u> <u>configured by the administrator</u> unsuccessful authentication attempts occur related to [ authentication attempt in the TOE by the end user ].
- **FIA\_AFL.1.2** When the defined number of unsuccessful authentication attempts has been <u>met</u>, the TSF shall [ inactivate the authentication function of the relevant end user so that the user cannot log in any longer until the administrator unlocks ].

## 5.1.3.3 FIA\_IMA.1 TOE internal mutual authentication (extended)

Hierarchical to No other components Dependencies No dependencies

**FIA\_IMA.1.1** The TSF shall perform mutual authentication through [ the authentication protocol implemented by Dream Security Co.,Ltd. (digital signature using the validated cryptographic module, verification) ] that meets [ None ] between [ the SSO Server and the SSO Agent ].

## 5.1.3.4 FIA\_SOS.1 Verification of secrets

Hierarchical to No other components

Dependencies No dependencies

**FIA\_SOS.1.1** The TSF shall provide a mechanism to verify that secrets meet [ [Table 9] Password security criteria ].

	Criteria
valid	9 ~ 16 digits length
valid	English alphabet lowercase letters, English alphabet uppercase letters, numbers, special
lssues	characters(!, @, #, \$, %, ^, *, +, =, -) Include at least one each
	Do not set the same password as the user account (ID)
prohibited	Do not enter consecutive repetitions of the same characters and numbers
item	Prohibiting sequential input of consecutive letters or numbers on the keyboard
	Do not reuse the previously used password

#### [Table 9] Password security criteria

#### 5.1.3.5 FIA\_SOS.2 Generation of secrets

Hierarchical to No other components Dependencies No dependencies

**FIA\_SOS.2.1** The TSF shall provide a mechanism to generate **an authentication token** that meets [ the acceptable standard defined below ].

[

- a) Subject that generates an authentication token: SSO Server
- b) Authentication token components:

User ID, user name, authentication time (time stamp), Validity of certification, previous login IP, previous login time, current login IP, current login time, Log in check cycle, session inactivity period, password failure allowed, password expiration date, password expiration warning, password change number of days, Login Type, integrity value

c) Cryptographic algorithm of an authentication token:

Refer to the algorithm in [Table 7] List of cryptographic operation standards

d) Integrity algorithm of an authentication token:

Refer to the algorithm in [Table 9] List of cryptographic operation standards

]

**FIA\_SOS.2.2** The TSF shall be able to enforce the use of TSF-generated **authentication tokens** for [ Single Sign On of end user ].

## 5.1.3.6 FIA\_SOS.3 Destruction of secrets (extended)

- Hierarchical to No other components
- Dependencies FIA\_SOS.2 Generation of secrets
- **FIA\_SOS.3.1** The TSF shall destroy **authentication tokens** in accordance with a specified **authentication token** destruction method [ overwrite 3 times with "0" value ] that meets the following [ None ].

#### 5.1.3.7 FIA\_UAU.2 User authentication before any action

Hierarchical to FIA\_UAU.1 Timing of authentication Dependencies FIA\_UID.1 Timing of identification

**FIA\_UAU.2.1** The TSF shall require the user to be successfully authenticated before allowing any other TSF-mediated actions on behalf of the user.

#### 5.1.3.8 FIA\_UAU.4(1) Single-use authentication mechanism (administrator)

Hierarchical to No other components Dependencies No dependencies

**FIA\_UAU.4.1** The TSF shall prevent reuse of authentication data related to [ password-based authentication mechanism ].

#### 5.1.3.9 FIA\_UAU.4(2) Single-use authentication mechanism (end user)

Hierarchical to No other components Dependencies No dependencies

**FIA\_UAU.4.1** The TSF shall prevent reuse of authentication data related to [ password-based authentication mechanism, authentication token-based authentication mechanism].

## 5.1.3.10 FIA\_UAU.7 Protected authentication feedback

Hierarchical to No other components

Dependencies FIA\_UAU.1 Timing of authentication

- **FIA\_UAU.7.1** The TSF shall provide only [ the following list of feedback ] to the user while the authentication is in progress.
  - [
- a) Passwords being entered are masked (character " $\bullet$ ")
- b) In case of failed authentication, feedback on the reason for the failure is not provided but feedback is provided with the statement, "authentication failed"
- ]

## 5.1.3.11 FIA\_UID.2 User identification before any action

Hierarchical to FIA\_UID.1 Identification

- Dependencies No dependencies
- **FIA\_UID.2.1** The TSF shall require each user to be successfully identified before allowing any other TSF-mediated actions on behalf of that user.

## 5.1.4 Security management (FMT)

## 5.1.4.1 FMT\_MOF.1 Management of security functions behavior

Hierarchical to No other components

Dependencies FMT\_SMF.1 Specification of management functions FMT\_SMR.1 Security roles

FMT\_MOF.1.1 The TSF shall restrict the ability to conduct <u>management actions</u> of the functions in [ "List of functions" in [Table 10] List of security functions behavior ] to the [ authorized administrator ].

List of functions	Management behavior	Authorized administrator
Audit information viewing	Determine heheviere	Super administrator,
Audit information viewing	Determine behaviors	monitoring administrator
Module verification in real time	Determine, modify behaviors	Super administrator
Audit information setting	Determine, modify behaviors	Super administrator
Mail notification setting	Determine, modify behaviors	Super administrator
Agent management	Determine, modify behaviors	Super administrator
User management	Determine, modify behaviors	Super administrator
User policy establishment	Determine, modify behaviors	Super administrator
User unlocking	Determine, modify behaviors	Super administrator
Administrator management	Determine, modify behaviors	Super administrator
Administrator policy establishment	Determine, modify behaviors	Super administrator
		Super administrator,
Administrator password change	Determine, modify behaviors	monitoring administrator
	Determine hehevier-	Super administrator,
Version information viewing	Determine behaviors	monitoring administrator

#### [Table 10] List of security functions behavior

## 5.1.4.2 FMT\_MTD.1 Management of TSF data

- Hierarchical to No other components Dependencies FMT\_SMF.1 Specification of management functions FMT\_SMR.1 Security roles
- **FMT\_MTD.1.1** The TSF shall restrict the ability to <u>manage</u> ["List of data" in [Table 11] List of TSF data] to [ the authorized administrator ].

[Table	11]	List o	f TSF	data
--------	-----	--------	-------	------

List of data	Management	Authorized administrator
Audit information	Query	Super administrator,

		monitoring administrator
Audit storage capacity threshold	Query, modify	Super administrator
Cycle of integrity verification of cryptographic module and SSO module	Query, modify	Super administrator
Mail server information	Query, modify	Super administrator
Mail sending information	Query, modify	Super administrator
Agent information	Query, modify	Super administrator
User information	Query, modify	Super administrator
User policy information	Query, modify	Super administrator
Administrator information	Query, modify	Super administrator
Administrator policy establishment	Query, modify	Super administrator

#### 5.1.4.3 FMT\_PWD.1 Management of ID and password (extended)

- Hierarchical to No other components
- Dependencies FMT\_SMF.1 Specification of management functions FMT\_SMR.1 Security roles
- **FMT\_PWD.1.1** The TSF shall restrict the ability to manage [ None ] to the [ authorized administrator ].
  - 1. [ None ]
  - 2. [ None ]
- **FMT\_PWD.1.2** The TSF shall restrict the ability to manage ID of [ None ] to the [ authorized administrator ].
  - 1. [ None ]
  - 2. [ None ]
- **FMT\_PWD.1.3** The TSF shall provide the capability for <u>changing the password when the</u> <u>authorized administrator accesses for the for the first time</u>.

## 5.1.4.4 FMT\_SMF.1 Specification of management functions

- Hierarchical to No other components
- Dependencies No dependencies
- **FMT\_SMF.1.1** The TSF shall be capable of performing the following management functions: [ list of management functions to be provided by the TSF ]

[ a) List of security functions specified in FMT\_MOF.1 b) List of TSF data management specified in FMT\_MTD.1 c) List of functions specified in FMT\_PWD.1 ]

## 5.1.4.5 FMT\_SMR.1 Security roles

Hierarchical to No other components Dependencies FIA\_UID.1 Timing of identification FMT\_SMR.1.1 The TSF shall maintain the roles [ the following authorized roles ]. [ a) Roles of super administrator Audit information viewing Module verification in real time Audit information setting Mail notification setting User unlocking User policy establishment Administrator management Administrator policy establishment Administrator password change Version information b) Roles of monitoring administrator Audit information viewing Administrator password change Version information ]

FMT\_SMR.1.2 The TSF shall be able to associate users with roles defined in FMT\_SMR.1.1.

## 5.1.5 Protection of the TSF (FPT)

#### 5.1.5.1 FPT\_ITT.1 Basic internal TSF data transfer protection

Hierarchical to No other components

- Dependencies No dependencies
- **FPT\_ITT.1.1** The TSF shall protect TSF data from <u>disclosure, modification</u> when it is transmitted between separate parts of the TOE.

#### 5.1.5.2 FPT\_PST.1 Basic protection of stored TSF data (extended)

Hierarchical to No other components

Dependencies No dependencies

# **FPT\_PST.1.1** The TSF shall protect [ the following TSF data ] stored in the containers controlled by the TSF from unauthorized <u>disclosure, modification</u>.

[

- a) Administrator and end user password
- b) Authentication token
- c) Cryptographic key
- d) DBMS account information
- e) Server certificate password
- f) Policy establishment information
- g) Configuration information
- ]

## 5.1.5.3 FPT\_RCV.1 Manual Recovery

Hierarchical to No other components

Dependencies AGD\_OPE.1 User Operation Manual

**FPT\_RCV.1.1** [ Agent's settings, executable file modification ], the TSF must be in a management mode that provides the function to return the TOE to a safe state.

## 5.1.5.4 FPT\_TST.1 TSF testing

Hierarchical to No other components Dependencies No dependencies

- **FPT\_TST.1.1** The TSF shall run a suite of self-tests <u>during initial start-up</u>, <u>periodically during</u> <u>normal operation</u>, <u>upon request of authorized administrators</u> to demonstrate the correct operation of the <u>TSF</u>.
- **FPT\_TST.1.2** The TSF shall provide **authorized administrators** with the capability to verify the integrity of <u>TSF data</u>.
- **FPT\_TST.1.3** The TSF shall provide **authorized administrators** with the capability to verify the integrity of <u>TSF</u>.

## 5.1.6 TOE access (FTA)

#### 5.1.6.1 FTA\_MCS.2 Per user attribute limitation on multiple concurrent sessions

Hierarchical to FTA\_MCS.1 Basic limitation on multiple concurrent sessions Dependencies FIA\_UID.1 Timing of identification

- **FTA\_MCS.2.1** The TSF shall restrict the maximum number of concurrent sessions that belong to the same user according to the rules [Limit the maximum number of concurrent sessions for the same user and users with the same privileges to 1, [Unlimited number of concurrent sessions for monitoring administrators with the same privileges] ].
- FTA\_MCS.2.2 The TSF shall enforce, by default, a limit of [1] session per user.

## 5.1.6.2 FTA\_SSL.3 Termination of a session by TSF

Hierarchical to No other components Dependencies No dependencies

**FTA\_SSL.3.1** The TSF shall terminate an interactive session after [ the period of user inactivity (administrator configurable positive integer between 3 and 10, default value: 10 minutes) ].

#### 5.1.6.3 FTA\_TSE.1 TOE session establishment

Hierarchical to No other components Dependencies No dependencies

**FTA\_TSE.1.1** The TSF shall be able to deny **administrator's management access session** establishment based on [ access IP, [*whether to activate the management access session of the same account and administrator account with the same privilege*]].

## 5.2 Security assurance requirements

Security assurance requirements of this ST are composed of assurance components in CC Part 3 and the evaluation assurance level is EAL1+. [Table 12] below summarizes assurance components.

Assurance class	Assurance component		
Security Target evaluation	ASE_INT.1	ST introduction	
	ASE_CCL.1	Conformance claims	
	ASE_OBJ.1	Security objectives for the operational environment	
	ASE_ECD.1	Extended components definition	
	ASE_REQ.1	Stated security requirements	
	ASE_TSS.1	TOE summary specification	
Development	ADV_FSP.1	Basic functional specification	
Guidance documents	AGD_OPE.1	Operational user guidance	
	AGD_PRE.1	Preparative procedures	
Life-cycle support	ALC_CMC.1	Labelling of the TOE	
	ALC_CMS.1	TOE configuration management coverage	
Tests	ATE_FUN.1	Functional testing	
	ATE_IND.1	Independent testing: conformance	
Vulnerability assessment	AVA_VAN.1	Vulnerability survey	

[Table 12] Assurance requirements

## 5.2.1 Security Target evaluation

#### 5.2.1.1 ASE\_INT.1 Security Target evaluation

Dependencies: No dependencies

Developer action elements

**ASE\_INT.1.1D** The developer shall provide a ST introduction.

- **ASE\_INT.1.1C** The ST introduction shall contain a ST reference, a TOE reference, a TOE overview and a TOE description.
- **ASE\_INT.1.2C** The ST reference shall uniquely identify the ST.
- **ASE\_INT.1.3C** The TOE reference shall uniquely identify the TOE.
- **ASE\_INT.1.4C** The TOE overview shall summarize the usage and major security features of the TOE.
- **ASE\_INT.1.5C** The TOE overview shall identify the TOE type.

- **ASE\_INT.1.6C** The TOE overview shall identify any non-TOE hardware/software/firmware required by the TOE.
- **ASE\_INT.1.7C** The TOE description shall describe the physical scope of the TOE.
- **ASE\_INT.1.8C** The TOE description shall describe the logical scope of the TOE.

Evaluator action elements

- **ASE\_INT.1.1E** The evaluator shall confirm that the information provided meets all requirements for content and presentation of evidence.
- **ASE\_INT.1.2E** The evaluator shall confirm that the TOE reference, the TOE overview and the TOE description are consistent with each other.

#### 5.2.1.2 ASE\_CCL.1 Conformance claims

Dependencies: ASE\_INT.1 ST introduction ASE\_ECD.1 Extended components definition ASE\_REQ.1 Stated security requirements

Developer action elements

- **ASE\_CCL.1.1D** The developer shall provide a conformance claim.
- **ASE\_CCL.1.2D** The developer shall provide a conformance claim rationale.

- **ASE\_CCL.1.1C** The conformance claim shall contain a CC conformance claim that identifies the version of the CC to which the ST and the TOE claim conformance.
- **ASE\_CCL.1.2C** The CC conformance claim shall describe the conformance of the ST to CC Part 2 as either CC Part 2 conformant or CC Part 2 extended.
- **ASE\_CCL.1.3C** The CC conformance claim shall describe the conformance of the ST to CC Part 3 as either CC Part 3 conformant or CC Part 3 extended.
- **ASE\_CCL.1.4C** The CC conformance claim shall be consistent with the extended components definition.
- **ASE\_CCL.1.5C** The conformance claim shall identify all PPs and security requirement packages to which the ST claims conformance.
- **ASE\_CCL.1.6C** The conformance claim shall describe any conformance of the ST to a package as either package-conformant or package-augmented.
- ASE\_CCL.1.7C The conformance claim rationale shall demonstrate that the TOE type is

consistent with the TOE type in the PPs for which conformance is being claimed.

- **ASE\_CCL.1.8C** The conformance claim rationale shall demonstrate that the statement of the security problem definition is consistent with the statement of the security problem definition in the PPs for which conformance is being claimed.
- **ASE\_CCL.1.9C** The conformance claim rationale shall demonstrate that the statement of security objectives is consistent with the statement of security objectives in the PPs for which conformance is being claimed.
- **ASE\_CCL.1.10C** The conformance claim rationale shall demonstrate that the statement of security requirements is consistent with the statement of security requirements in the PPs for which conformance is being claimed.

Evaluator action elements

**ASE\_CCL.1.1E** The evaluator shall confirm that the information provided meets all requirements for content and presentation of evidence.

#### 5.2.1.3 ASE\_OBJ.1 Security objectives for the operational environment

Dependencies: No dependencies

Developer action elements

**ASE\_OBJ.1D** The developer shall provide a statement of security objectives.

Content and presentation elements

**ASE\_OBJ.1C** The statement of security objectives shall describe the security objectives for the operational environment.

Evaluator action elements

**ASE\_OBJ.1E** The evaluator shall confirm that the information provided meets all requirements for content and presentation evidence.

#### 5.2.1.4 ASE\_ECD.1 Extended components definition

Dependencies: No dependencies

Developer action elements

- **ASE\_ECD.1.1D** The developer shall provide a statement of security requirements.
- **ASE\_ECD.1.2D** The developer shall provide an extended components definition.

- **ASE\_ECD.1.1C** The statement of security requirements shall identify all extended security requirements.
- **ASE\_ECD.1.2C** The extended components definition shall define an extended component for each extended security requirement.
- **ASE\_ECD.1.3C** The extended components definition shall describe how each extended component is related to the existing CC components, families, and classes.
- **ASE\_ECD.1.4C** The extended components definition shall use the existing CC components, families, classes, and methodology as a model for presentation.
- **ASE\_ECD.1.5C** The extended components shall consist of measurable and objective elements such that conformance or nonconformance to these elements can be demonstrated.

Evaluator action elements

- **ASE\_ECD.1.1E** The evaluator shall confirm that the information provided meets all requirements for content and presentation of evidence.
- **ASE\_ECD.1.2E** The evaluator shall confirm that no extended component can be clearly expressed using existing components.

#### 5.2.1.5 ASE\_REQ.1 Stated security requirements

종속관계: ASE\_ECD.1 Extended components definition

Developer action elements

- **ASE\_REQ.1.1D** The developer shall provide a statement of security requirements.
- **ASE\_REQ.1.2D** The developer shall provide a security requirements rationale.

- **ASE\_REQ.1.1C** The statement of security requirements shall describe the SFRs and the SARs.
- **ASE\_REQ.1.2C** All subjects, objects, operations, security attributes, external entities and other terms that are used in the SFRs and the SARs shall be defined.
- **ASE\_REQ.1.3C** The statement of security requirements shall identify all operations on the security requirements.
- **ASE\_REQ.1.4C** All operations shall be performed correctly.
- **ASE\_REQ.1.5C** Each dependency of the security requirements shall either be satisfied, or the security requirements rationale shall justify the dependency not being satisfied.

**ASE\_REQ.1.6C** The statement of security requirements shall be internally consistent.

Evaluator action elements

**ASE\_REQ.1.1E** The evaluator shall confirm that the information provided meets all requirements for content and presentation of evidence.

#### 5.2.1.6 ASE\_TSS.1 TOE summary specification

Dependencies: ASE\_INT.1 ST introduction

ASE\_REQ.1 Stated security requirements

ADV\_FSP.1 Basic functional specification

Developer action elements

**ASE\_TSS.1.1D** The developer shall provide a TOE summary specification.

Content and presentation elements

**ASE\_TSS.1.1C** The TOE summary specification shall describe how the TOE meets each SFR.

Evaluator action elements

- **ASE\_TSS.1.1E** The evaluator shall confirm that the information provided meets all requirements for content and presentation of evidence.
- **ASE\_TSS.1.2E** The evaluator shall confirm that the TOE summary specification is consistent with the TOE overview and the TOE description.

#### 5.2.2 Development

#### 5.2.2.1 ADV\_FSP.1 Security-enforcing functional specification

Dependencies: No dependencies

Developer action elements

- ADV\_FSP.1.1D The developer shall provide a functional specification.
- **ADV\_FSP.1.2D** The developer shall provide a tracing from the functional specification to the SFRs.

- **ADV\_FSP.1.1C** The functional specification shall describe the purpose and method of use for each SFR-enforcing and SFR-supporting TSFI.
- **ADV\_FSP.1.2C** The functional specification shall identify all parameters associated with each SFR-enforcing and SFR-supporting TSFI.

- **ADV\_FSP.1.3C** The functional specification shall provide rationale for the implicit categorization of interfaces as SFR-non-interfering.
- **ADV\_FSP.1.4C** The tracing shall demonstrate that the SFRs trace to TSFIs in the functional specification.

Evaluator action elements

- **ADV\_FSP.2.1E** The evaluator shall confirm that the information provided meets all requirements for content and presentation of evidence.
- **ADV\_FSP.2.2E** The evaluator shall determine that the functional specification is an accurate and complete instantiation of the SFRs.

#### 5.2.3 Guidance documents

#### 5.2.3.1 AGD\_OPE.1 Operational user guidance

Dependencies: ADV\_FSP.1 Basic functional specification

Developer action elements

**AGD\_OPE.1.1D** The developer shall provide operational user guidance.

- **AGD\_OPE.1.1C** The operational user guidance shall describe, for each user role, the useraccessible functions and privileges that should be controlled in a secure processing environment, including appropriate warnings
- **AGD\_OPE.1.2C** The operational user guidance shall describe, for each user role, how to use the available interfaces provided by the TOE in a secure manner.
- **AGD\_OPE.1.3C** The operational user guidance shall describe, for each user role, the available functions and interfaces, particularly all security parameters under the control of the user, indicating secure values as appropriate.
- **AGD\_OPE.1.4C** The operational user guidance shall, for each user role, clearly present each type of security-relevant event relative to the user-accessible functions that need to be performed, including changing the security characteristics of entities under the control of the TSF.
- **AGD\_OPE.1.5C** The operational user guidance shall identify all possible modes of operation of the TOE (including operation following failure or operational error), their consequences and implications for maintaining secure operation.
- AGD\_OPE.1.6C The operational user guidance shall, for each user role, describe the security

measures to be followed to fulfil the security objectives for the operational environment as described in the ST.

**AGD\_OPE.1.7C** The operational user guidance shall be clear and reasonable.

Evaluator action elements

**AGD\_OPE.1.1E** The evaluator shall confirm that the information provided meets all requirements for content and presentation of evidence.

#### 5.2.3.2 AGD\_PRE.1 Preparative procedures

Dependencies: No dependencies

Developer action elements

**AGD\_PRE.1.1D** The developer shall provide the TOE including its preparative procedures.

Content and presentation elements

- **AGD\_PRE.1.1C** The preparative procedures shall describe all the steps necessary for secure acceptance of the delivered TOE in accordance with the developer's delivery procedures.
- **AGD\_PRE.1.2C** The preparative procedures shall describe all the steps necessary for secure installation of the TOE and for the secure preparation of the operational environment in accordance with the security objectives for the operational environment as described in the ST.

Evaluator action elements

- **AGD\_PRE.1.1E** The evaluator shall confirm that the information provided meets all requirements for content and presentation of evidence.
- **AGD\_PRE.1.2E** The evaluator shall apply the preparative procedures to confirm that the TOE can be prepared securely for operation.

#### 5.2.4 Life-cycle support

#### 5.2.4.1 ALC\_CMC.1 Labelling of the TOE

Dependencies: ALC\_CMS.1 TOE CM coverage

Developer action elements

ALC\_CMC.1.1D The developer shall provide the TOE and a reference for the TOE.

ALC\_CMC.1.1C The TOE shall be labelled with its unique reference.

Evaluator action elements

**ALC\_CMC.1.1E** The evaluator shall confirm that the information provided meets all requirements for content and presentation of evidence.

#### 5.2.4.2 ALC\_CMS.1 TOE CM coverage

Dependencies: No dependencies

Developer action elements

**ALC\_CMS.1.1D** The developer shall provide a configuration list for the TOE.

Content and presentation elements

- **ALC\_CMS.1.1C** The configuration list shall include the followings: the TOE itself; and the evaluation evidence required by the SARs.
- ALC\_CMS.1.2C The configuration list shall uniquely identify the configuration items.

Evaluator action elements

**ALC\_CMS.1.1E** The evaluator shall confirm that the information provided meets all requirements for content and presentation of evidence.

#### 5.2.5 Tests

#### 5.2.5.1 ATE\_FUN.1 Functional testing

Dependencies: ATE\_COV.1 Evidence of coverage

Developer action elements

- **ATE\_FUN.1.1D** The developer shall test the TSF and document the results.
- **ATE\_FUN.1.2D** The developer shall provide test documentation.

- **ATE\_FUN.1.1C** The test documentation shall consist of test plans, expected test results and actual test results.
- **ATE\_FUN.1.2C** The test plans shall identify the tests to be performed and describe the scenarios for performing each test. These scenarios shall include any ordering dependencies on the results of other tests.
- ATE\_FUN.1.3C The expected test results shall show the anticipated outputs from a successful

execution of the tests.

**ATE\_FUN.1.4C** The actual test results shall be consistent with the expected test results.

Evaluator action elements

**ATE\_FUN.1.1E** The evaluator shall confirm that the information provided meets all requirements for content and presentation of evidence.

#### 5.2.5.2 ATE\_IND.1 Independent testing: conformance

Dependencies: ADV\_FSP.1 Basic functional specification AGD\_OPE.1 Operational user guidance AGD\_PRE.1 Preparative procedures

Developer action elements

**ATE\_IND.1.1D** The developer shall provide the TOE for testing.

Content and presentation elements

**ATE\_IND.1.1C** The TOE shall be suitable for testing.

Evaluator action elements

- **ATE\_IND.1.1E** The evaluator shall confirm that the information provided meets all requirements for content and presentation of evidence.
- **ATE\_IND.1.2E** The evaluator shall test a subset of the TSF to confirm that the TSF operates as specified.

#### 5.2.6 Vulnerability assessment

#### 5.2.6.1 AVA\_VAN.1 Vulnerability survey

Dependencies: ADV\_FSP.1 Basic functional specification AGD\_OPE.1 Operational user guidance AGD\_PRE.1 Preparative procedures

Developer action elements

**AVA\_VAN.1.1D** The developer shall provide the TOE for testing.

Content and presentation elements

AVA\_VAN.1.1C The TOE shall be suitable for testing.

Evaluator action elements

AVA\_VAN.1.1E The evaluator shall confirm that the information provided meets all

requirements for content and preparation of evidence.

- **AVA\_VAN.1.2E** The evaluator shall perform a search of public domain sources to identify potential vulnerabilities in the TOE.
- **AVA\_VAN.1.3E** The evaluator shall conduct penetration testing, based on the identified potential vulnerabilities, to determine that the TOE is resistant to attacks performed by an attacker processing Basic attack potential.

## 5.3 Security requirements rationale

Security requirements rationale demonstrates that the SFRs described are suitable to satisfy the security objectives and consequently, appropriate to address the security problem.

## 5.3.1 Dependency of the SFRs

The following table shows dependency of security functional requirements.

	Security		
No.	functional	dependency	Reference standard
	requirements		
1	FAU_ARP.1	FAU_SAA.1	3
2	FAU_GEN.1	FPT_STM.1	OE.Time Stamp
3	FAU_SAA.1	FAU_GEN.1	2
4	FAU_SAR.1	FAU_GEN.1	2
5	FAU_SAR.3	FAU_SAR.1	4
6	FAU_STG.3	FAU_STG.1	OE.DBMS
7	FAU_STG.4	FAU_STG.1	OE.DBMS
0	FCS_CKM.1	FCS_CKM.2 or FCS_COP.1	9, 11
8		FCS_CKM.4	10
9	FCS_CKM.2	FDP_ITC.1 or FDP_ITC.2 or FCS_CKM.1	8
9		FCS_CKM.4	10
10	FCS_CKM.4	FDP_ITC.1 or FDP_ITC.2 or FCS_CKM.1	8
11	FCS_COP.1	FDP_ITC.1 or FDP_ITC.2 or FCS_CKM.1	8
11		FCS_CKM.4	10
12	FCS_RBG.1	-	-
13	FIA_AFL.1(1)	FIA_UAU.1	19
14	FIA_AFL.1(2)	FIA_UAU.1	19
15	FIA_IMA.1	-	-
16	FIA_SOS.1	-	-
17	FIA_SOS.2	-	-
18	FIA_SOS.3	FIA_SOS.2	17
19	FIA_UAU.2	FIA_UID.1	23
20	FIA_UAU.4(1)	-	-
21	FIA_UAU.4(2)	-	-
22	FIA_UAU.7	FIA_UAU.1	19
23	FIA_UID.2	-	-
24	FMT_MOF.1	FMT_SMF.1	27

[Table 13] Dependency rationale

		FMT_SMR.1	28
25	FMT_MTD.1	FMT_SMF.1	27
		FMT_SMR.1	28
26	FMT_PWD.1	FMT_SMF.1	27
26		FMT_SMR.1	28
27	FMT_SMF.1	-	-
28	FMT_SMR.1	FIA_UID.1	23
29	FPT_ITT.1	-	-
30	FPT_PST.1	-	-
31	FPT_RCV.1	AGD_OPE.1	-
32	FPT_TST.1	-	-
33	FTA_MCS.2	FIA_UID.1	23
34	FTA_SSL.3	-	-
35	FTA_TSE.1	-	-

FAU\_GEN.1 has a dependency on FPT\_STM.1. However, the TOE uses reliable time stamps provided in the TOE operational environment and accurately records audit data related to the operation of the TOE. Thus, the dependency of FAU\_GEN.1 is satisfied by OE. Time Stamp, which is the security objective for the operational environment, on behalf of FPT\_STM.1.

FAU\_STG.3 and FAU\_STG.4 have a dependency on FAU\_STG.1. However, the TOE uses reliable DBMS provided in the TOE operational environment to store audit data related to the operation of the TOE and ensures that audit data are protected from unauthorized deletion or modification. Thus, the dependency of FAU\_STG.3 and FAU\_STG.4 is satisfied by OE.DBMS, which is the security objective for the operational environment, on behalf of FAU\_STG.1.

FIA\_AFL.1(1) has a dependency on FIA\_UAU.1, which is satisfied by FIA\_UAU.2 hierarchical to FIA\_UAU.1.

FIA\_AFL.1(2) has a dependency on FIA\_UAU.1, which is satisfied by FIA\_UAU.2 hierarchical to FIA\_UAU.1.

FIA\_UAU.2 has a dependency on FIA\_UID.1, which is satisfied by FIA\_UID.2 hierarchical to FIA\_UID.1.

FIA\_UAU.7 has a dependency on FIA\_UAU.1, which is satisfied by FIA\_UAU.2 hierarchical to FIA\_UAU.1.

FMT\_SMR.1 has a dependency on FIA\_UID.1, which is satisfied by FIA\_UID.2 hierarchical to FIA\_UID.1.

FTA\_MCS.2 has a dependency on FIA\_UID.1, which is satisfied by FIA\_UID.2 hierarchical to FIA\_UID.1.

FTA\_SSL.3 has a dependency on AGD\_OPE.1.

## 5.3.2 Dependency rationale of security assurance requirements

As the dependency of EAL1 assurance package provided in the CC is already satisfied, the rationale is omitted herein.

The augmented SAR ATE\_FUN.1 has a dependency on ATE\_COV.1. ATE\_FUN.1 has been augmented to ensure that the developer performs tests on test items correctly and documents them in the test documentation. However, ATE\_COV.1 is not included in this ST since it is deemed not necessarily required to include ATE\_COV.1 that presents the consistency between test items and TSFI.

# 6 TOE summary specification

This chapter summarizes security functionality required by the TOE.

The table below is the list of security functions specified in the TOE summary specification.

Security functional		
class		Security functional component
Security audit	FAU_ARP.1	Security alarms
(FAU)	FAU_GEN.1	Audit data generation
	FAU_SAA.1	Potential violation analysis
	FAU_SAR.1	Audit review
	FAU_SAR.3	Selectable audit review
	FAU_STG.3	Action in case of possible audit data loss
	FAU_STG.4	Prevention of audit data loss
Cryptographic support	FCS_CKM.1	Cryptographic key generation
(FCS)	FCS_CKM.2	Cryptographic key distribution
	FCS_CKM.4	Cryptographic key destruction
	FCS_COP.1	Cryptographic operation
	FCS_RBG.1(extended)	Random bit generation
Identification and	FIA_AFL.1(1)	Authentication failure handling(administrator)
authentication	FIA_AFL.1(2)	Authentication failure handling(end-user)
(FIA)	FIA_IMA.1(extended)	TOE Internal mutual authentication
	FIA_SOS.1	Verification of secrets
	FIA_SOS.2	TSF Generation of secrets
	FIA_SOS.3(extended)	Destruction of secrets
	FIA_UAU.2	Authenticated the user before all behavior
	FIA_UAU.4(1)	Single-use authentication mechanisms(administrator)
	FIA_UAU.4(2)	Single-use authentication mechanisms(End-user)
	FIA_UAU.7	Protected authentication feedback
	FIA_UID.2	Identification the user before all behavior
Security management	FMT_MOF.1	Management of security functions behavior
(FMT)	FMT_MTD.1	Management of TSF data
	FMT_PWD.1(extended)	Management of ID and password
	FMT_SMF.1	Specification of management functions
	FMT_SMR.1	Security roles
Protection of the TSF	FPT_ITT.1	Basic internal TSF data transfer protection
(FPT)	FPT_PST.1(extended)	Basic protection of stored TSF data
	FPT_RCV.1	Manual Recovery

[Table 14] Security functional requirements

	FPT_TST.1	TSF testing
TOE access (FTA)	FTA_MCS.2	Per user attribute limitation on multiple concurrent sessions
	FTA_SSL.3	Locking or termination of interactive session
	FTA_TSE.1	TOE session establishment

## 6.1 Security audit

All the audit data generated during the operation of the TOE are collected by and stored in the SSO Server.

As to auditable events of the TOE, audit data are generated regarding the start-up and the termination of the audit function, and "auditable events" and "additional audit information" in [Table 15] Auditable events.

Security functional component	Auditable event	Additional audit information
FAU_ARP.1	Actions taken due to potential security violations	
	Enabling and disabling of any of the analysis	
FAU_SAA.1	mechanisms, Automated responses performed by the	
	tool	
FAU_STG.3	Actions taken due to exceeding of a threshold	
FAU_STG.4	Actions taken due to the audit storage failure	
FCS_CKM.1	Success and failure of the activity	
	Success and failure of the activity	
FCS_CKM.2	(applied only to the distribution of a key related to	
	encryption/decryption of TSF data)	
	Success and failure of the activity	
FCS_CKM.4	(applied only to the destruction of a key related to	
	encryption/decryption of TSF data)	
	Success and failure of cryptographic operation, and	
FCS_COP.1	the type of cryptographic operation (applied only to	
1C5_COF.1	items related to issuance, storage, verification and	
	deletion of authentication token)	
	The reaching of the threshold for the unsuccessful	
FIA_AFL.1(1)	authentication attempts and the actions taken and the	
	subsequent, if appropriate, restoration to the normal	
	state	
FIA_AFL.1(2)	The reaching of the threshold for the unsuccessful	

#### [Table 15] Auditable events

		1
	authentication attempts and the actions taken and the	
	subsequent, if appropriate, restoration to the normal	
	state	
FIA_SOS.2	Rejection by the TSF of any tested secret	
FIA_SOS.3(extended)	Success and failure of the activity (applied only to	
FIA_303.3(extended)	destruction of SSO authentication token)	
FIA_UAU.2	All use of the user authentication mechanism	
FIA_UAU.4(1)	Single-use authentication mechanism(Admin)	
FIA_UAU.4(2)	Single-use authentication mechanism(end user)	
FIA_UID.2	All use of the user identification mechanism	
	All modifications in the behavior of the functions	
FMT_MOF.1	in the TSF	
		Modified values of TSF
FMT_MTD.1	All modifications to the values of TSF data	data
FMT_PWD.1(extended)	All changes of the password	
FMT_SMF.1	Use of management functions	
FMT_SMR.1	Modifications to the user group of rules divided	
		The validated
		cryptographic module
		self-test failure data,
EDT TCT1	Execution of the TSF self-tests and the results of the	Modified TSF data or
FPT_TST.1	tests	execution code
		in case of integrity
		violation, The process
		validation failure data
	Denial of a new session based on the limitation of	
FTA_MCS.2	multiple concurrent sessions	
FTA_SSL.3	Locking or termination of interactive sessions	
	Denial of a session establishment due to the session	
FTA_TSE.1	establishment mechanism	
	All attempts at establishment of a user session	

Audit data generated by the TOE record the date and time of an event, the type of an event, subject identity, an outcome (success or failure) of an event and further details.

The authorized administrator can review the audit data through the Web UI (Audit Information > Audit information View menu) and search the audit data according to the date and time of an event, the type of an event and an outcome of an event. Search results of the audit data are sorted and displayed in the descending order based on the time and date of events. The function of modifying/deleting the audit data is not provided.

If the storage where the audit data are stored exceeds the threshold defined by the administrator (define an integer number between 50 and 90, default value: 90, unit: %), a warning message is sent to the administrator via email. Also, if the audit data storage is full, the audited event data are ignored and a warning message is sent to the administrator via email.

Furthermore, a "security violation" in [Table 16] Actions against security violations below is detected and an "action" in [Table 16] Actions against security violations below is performed.

Security		
functional	Security violation	Action
component		
FIA_AFL.1(1)	- In case administrator authentication attempts fail	- Inactivate the authentication
	consecutively for a defined number of times	function for a defined period
	(default value: 5 times)	(default value: 5 minutes)
		- Send a warning message email
		to the authorized administrator
FIA_AFL.1(2)	- In case end user authentication attempts fail	- Inactivate the authentication
	consecutively for a defined number of times	function until the authorized
	(default value: 5 times)	administrator unlock the account
FPT_TST.1	Self-test when TSF is driven	
	- In case a self-test of the validated cryptographic	- Inactivate the authentication
	module fails	function until the authorized
		administrator unlock the account
	- In case the integrity verification fails	- Send a warning message email
		to the authorized administrator
	- In case the process validation fails	- Send a warning message email
		to the authorized administrator
	Periodic self-examination	
	- In case a self-test of the validated cryptographic	- Send a warning message email
	module fails	to the authorized administrator
	- In case the integrity verification fails	- Send a warning message email
		to the authorized administrator
	- In case the process validation fails	- Send a warning message email
		to the authorized administrator
	Self-test by administrator	
	- In case a self-test of the validated cryptographic	- Send a warning message email
	module fails	to the authorized administrator
	- In case the integrity verification fails	- Send a warning message email
		to the authorized administrator

[Table 16] Actions against security violations

	- In case the process validation fails	- Send a warning message email
		to the authorized administrator
FAU_STG.3	- In case the audit trail exceeds the threshold	- Send a warning message email
	(default value: 90%)	to the authorized administrator
FAU_STG.4	- In case the audit trail is full	- Ignore an audited event
		- Send a warning message email
		to the authorized administrator

#### Relevant SFR : FAU\_ARP.1, FAU\_GEN.1, FAU\_SAA.1, FAU\_SAR.1, FAU\_SAR.3, FAU\_STG.3, FAU\_STG.4

## 6.2 Cryptographic support

The TOE uses [Table 17] TOE use a validated cryptographic module. The TOE generates/distributes cryptographic keys and performs cryptographic operations in accordance with a cryptographic algorithm and a cryptographic key size specified in [Table 18] List of Cryptographic Algorithm Standards. In addition, it generates random bits required to generate a cryptographic key using a specified random bit generator that meets [Table 18] List of TOE cryptographic algorithm standards.

[Table 17] TOE use a validated cryptographic module

Encryption module name	Validation number	Developer	Validation date
MagicJCrypto V3.0.0	CM-200-2026.12	Dream Security Co.,Ltd.	2021-12-31

Classification	Cryptographic algorithm	Encryption key length	Reference standard
Random bit generation	HASH_DRBG (SHA-256)	-	ISO/IEC 18031
Secure hash algorithm	SHA-256	-	ISO/IEC 10118-3
Message authentication		256 bit	ISO/IEC 9797-2
code	HMAC (SHA-256)		
Symmetric Key Cipher	SEED/CBC	128 bit	TTAS.KO-12.0004/R1
Public key cipher	RSAES (SHA-256)	Public key 2048 bit	ISO/IEC 18033-2
Digital signatures	RSA-PSS (SHA-256)	Public key 2048 bit	ISO/IEC 14888-2

[Table 18] TOE List of Cryptographic Algorithms Standards

The TOE generates a cryptographic key when performing "the function of cryptographic key generation" in the following [Table 19] List of Cryptographic Key Generation Standards and generates a cryptographic key in accordance with "cryptographic algorithm" and "cryptographic key size" specified in [Table 19] List of cryptographic key generation standards.

Usage	Cryptographic algorithm	Cryptographic key size	Reference standard
KEK (Key Encrypt Key)	PBKDF2 (SHA-256)	128 bit	ТТАК.КО-12.0334
DEK (Data Encrypt Key)	HASH_DRBG (SHA-256)	128 bit	ISO/IEC 18031
Authentication token		128 bit	150/150 19021
encrypting/decrypting key	HASH_DRBG (SHA-256)	128 DIL	ISO/IEC 18031
Transmission information	HASH_DRBG (SHA-256)	128 bit	ISO/IEC 18031
encrypting/decrypting key		120 DIL	130/1EC 10031
Server Certificate Public / Private Key	RSA	Public key 2048 bit	ISO/IEC 18033-2
Pair for Cryptography	КЗА	Public key 2046 Dit	130/IEC 18033-2
Server Certificate Public / Private key	RSA	Public key 2048 bit	ISO/IEC 18033-2
pair for Signing		FUDIC KEY 2040 DI	130/1EC 10033-2

[Table 19] List of Cryptographic Key Generation Standards

The TOE generates random bits in accordance with the "reference standard" in the following [Table 20] List of random bit generation standards, and generates random bits required to generate a cryptographic key.

[Table 20] Random Bit Generation Standard List

Usage	Cryptographic algorithm	Cryptographic key size	Reference standard
Random bit generation	HASH_DRBG (SHA-256)	-	ISO/IEC 18031

The TOE distributes a cryptographic key when performing "the function of cryptographic key distribution" in the following [Table 21] List of cryptographic key distribution standards and distributes a cryptographic key in accordance with the "reference standard" specified in [Table 21] List of cryptographic key distribution standards.

[Table 21] List of cryptographic key distribution standards

Usage	Cryptographic algorithm	Cryptographic key size	Reference standard	
Public key cryptography	RSAES (SHA-256)	Public key 2048 bits	ISO/IEC 18033-2	
Cryptographic key distribution method				
- Distribution by encrypting an encryption key for the information transmitted between the SSO				
Server and the SSO Agent with the public key of the other server				

The TOE destroys a cryptographic key when performing "the function of cryptographic key

destruction" in the following [Table 22] List of cryptographic key destruction standards and destroys a cryptographic key in accordance with the "reference standard" specified in [Table 22] List of cryptographic key destruction standards

Usage	Method	Cryptographic key size	Reference standard	
Cryptographic key destruction	Overwrite 3 times with '0' (0x30)	-	-	
Function of cryptographic key destruction				

[Table 22] List of cryptographic key destruction standards

- Destruction of a symmetric key used for KEK (Key Encrypt Key) (upon the termination of the TOE)

- Destruction of a symmetric key used for DEK (Data Encrypt Key) (upon the termination of the TOE)

- Destruction of a symmetric key used for encryption of authentication tokens (upon end user logout)

- Destruction of a symmetric key used for encryption of the information transmitted between the SSO Server and the SSO Agent (upon the completion of the encrypted transmission, upon the completion of the decryption after the reception)

The TOE performs cryptographic operations for a symmetric key when performing "the function of cryptographic operation" in the following [Table 23] List of cryptographic operation standards for symmetric key, and performs cryptographic operations for a symmetric key in accordance with "cryptographic algorithm" and "cryptographic key size" specified in [Table 23] List of cryptographic operation standards for symmetric key.

[Table 23] List of cryptographic operation standards

Usage	Cryptographic algorithm	Cryptographic key size	Reference standard
KEK Generation, Message authentication code	HMAC (SHA-256)	256 bits	ISO/IEC 9797-2
Function of cryptographic	c operation		
- Generation of a symn - Integrity verification o	netric key used for KEK (Key E of the TOE	ncrypt Key)	
		Cryptographic key	
Usage	Cryptographic algorithm	size	Reference standard
Usage Hash	Cryptographic algorithm SHA-256		Reference standard ISO/IEC 10118-3
	SHA-256		
Hash Function of cryptographic	SHA-256		
Hash Function of cryptographic	SHA-256 c operation of authentication tokens		
Hash Function of cryptographic - Integrity verification of - Integrity verification of	SHA-256 c operation of authentication tokens	size	

Block cipher (symmetric	SEED/CBC	128 bits	TTAS.KO-12.0004/R1
key cryptography)	52207 000		
Function of cryptographic	operation		
- Encryption/decryption	of DEK (Data Encrypt Key)		
- Encryption/decryption	of TSF data		
- Encryption/decryption	of authentication tokens		
- Encryption/decryption	of the information transmitte	ed between the SSO Serve	er and the SSO Agent
Usage	Cryptographic algorithm	Cryptographic key size	Reference standard
Public key cryptography	RSAES (SHA-256)	Public key 2048 bits	ISO/IEC 18033-2
Function of cryptographic	operation		
- Encryption of a symm	etric key used for encryption	of authentication tokens	
- Encryption of a symr	metric key used for encryptic	on of the information tra	nsmitted between the
SSO sever and the SSO	Agent		
Usage	Cryptographic algorithm	Cryptographic key size	Reference standard
Digital signature	RSA-PSS (SHA-256)	Public key 2048 bits	ISO/IEC 14888-2
Function of cryptographic operation			
- Digital signature/verification of the information transmitted between the SSO Server and the SSO			
Agent			

Relevant SFR : FCS\_CKM.1, FCS\_CKM.2, FCS\_CKM.4, FCS\_COP.1, FCS\_RBG.1

## 6.3 Identification and authentication

The TOE performs mutual authentication for the mutual authentication between the SSO Server and the SSO Agent by using a server certificate as specified in [Table 24] Mutual authentication mechanism.

[Table 24] Mutual authenticati	on mechanism
--------------------------------	--------------

Classification	Cryptographic algorithm	Cryptographic key size	Reference standard	
Digital signature/verification	RSA-PSS (SHA-256)	Public key 2048 bits	ISO/IEC 14888-2	
Mutual authentication mechanism				
- When transmitting authentication request information from the SSO Agent to the SSO Server				
a) The SSO Agent generates a digital signature with the private key of the SSO Agent				
b) The SSO Server verifies the digital signature with the public key of the SSO Agent				

- When transmitting authentication information from the SSO Server to the SSO Agent

a) The SSO Server generates a digital signature with the private key of the SSO Server

b) The SSO Agent verifies the digital signature with the public key of the SSO Server

In TOE, user identification and authentication are performed at once. Information provided through the screen GUI for user identification/authentication is an ID and password, and user identification/authentication is performed using this information. Any action that a user can perform before being identified/authenticated is mutual authentication between the SSO Server and the SSO Agent.

After the last successful authentication of the administrator, if authentication attempts fail consecutively for a specified number of times defined by the administrator (default value: 5 times), the TOE inactivates the authentication function and access is denied for a specified period for authentication delay defined by the administrator (default value: 5 minutes). Then, a warning email is sent to the authorized administrator.

After the last successful authentication of the end user, if authentication attempts fail consecutively for a specified number of times defined by the administrator (default value: 5 times), the TOE inactivates the authentication function and access is denied until the administrator unlocks the account.

TOE provides a mechanism in which password information satisfies the password security criteria in [Table 25] when the administrator creates/changing the password and changes the password of the general user.

	Criteria
valid	9 ~ 16 digits length
	English alphabet lowercase letters, English alphabet uppercase letters, numbers, special
lssues	characters(!, @, #, \$, %, ^, *, +, =, -) Include at least one each
	Do not set the same password as the user account (ID)
prohibited	Do not enter consecutive repetitions of the same characters and numbers
item	Prohibiting sequential input of consecutive letters or numbers on the keyboard
	Do not reuse the previously used password

[Table 25] Password security criteria

After the end user is successfully identified/authenticated, the TOE provides a mechanism to generate an authentication token that meets the following standard. When generating an authentication token, server time information that indicates the uniqueness is encrypted.

- Subject that generates an authentication token: SSO Server
- Authentication token components: User ID, user name, authentication time (time stamp),

Validity of certification, previous login IP, previous login

time, current login IP, current login time, Log in check cycle, session inactivity period, password failure allowed, password expiration date, password expiration warning, password change number of days, Login Type, integrity value

- Cryptographic algorithm of an authentication token: Refer to the algorithm in [Table 23] List of cryptographic operation standards

- Integrity algorithm of an authentication token: Refer to the algorithm in [Table 23] List of cryptographic operation standards

The TOE uses a validated cryptographic module whose security and implementation conformance have been confirmed by the Korea Cryptographic Module Validation Program (KCMVP).

- Cryptographic module name : MagicJCrypto V3.0.0
- Verification Number : CM-200-2026.12
- Verification date : 2021-12-31

The TOE destroys an authentication token loaded in the memory upon the termination of the end user session. It destroys an authentication token by overwrite 3 times it with "0".

The TOE prevents the reuse of authentication data related to the access session information of the authorized administrator, as well as the reuse of authentication data related to the information on the access session and authentication token generation of the end user.

The TOE provides the following feedback while the administrator/end user authentication is in progress.

- Secrets (passwords) being entered are masked (character "•")
- In case of failed authentication, feedback on the reason for the failure is not provided but feedback is provided with the statement, "authentication failed"

## Relevant SFR : FIA\_AFL.1(1), FIA\_AFL.1(2), FIA\_IMA.1, FIA\_SOS.1, FIA\_SOS.2, FIA\_SOS.3, FIA\_UAU.2, FIA\_UAU.4(1), FIA\_UAU.4(2), FIA\_UAU.7, FIA\_UID.2

## 6.4 Security management

The TOE provides the authorized administrator with the following [Table 26] List of security functions behavior and [Table 27] List of TSF data. The authorized super administrator can manage

all security functions and the TOE restricts the management function of the authorized monitoring administrator to the monitoring of audit information.

List of functions	Management behavior	Authorized administrator
Audit information viewing	Determine behaviors	Super administrator,
Audit information viewing	Determine behaviors	monitoring administrator
Module verification in real time	Determine, modify behaviors	Super administrator
Audit information setting	Determine, modify behaviors	Super administrator
Mail notification setting	Determine, modify behaviors	Super administrator
Agent management	Determine, modify behaviors	Super administrator
User management	Determine, modify behaviors	Super administrator
User policy establishment	Determine, modify behaviors	Super administrator
User unlocking	Determine, modify behaviors	Super administrator
Administrator management	Determine, modify behaviors	Super administrator
Administrator policy establishment	Determine, modify behaviors	Super administrator
		Super administrator,
Administrator password change	Determine, modify behaviors	monitoring administrator
	Determine heleniere	Super administrator,
Version information viewing	Determine behaviors	monitoring administrator

[Table 26] List of security functions behavior

#### [Table 27] List of TSF data

List of data	Management	Authorized administrator	
Audit information	Quany	Super administrator,	
	Query	monitoring administrator	
Audit storage capacity threshold	Query, modify	Super administrator	
Cycle of integrity verification of	Quary modify	Cupor administrator	
cryptographic module and SSO module	Query, modify	Super administrator	
Mail server information	Query, modify	Super administrator	
Mail sending information	Query, modify	Super administrator	
Agent information	Query, modify	Super administrator	
User information	Query, modify	Super administrator	
User policy information	Query, modify	Super administrator	
Administrator information	Query, modify	Super administrator	
Administrator policy establishment	Query, modify	Super administrator	

The TOE provides the function of password change when the authorized administrator accesses for the first time, and the password rules are shown in [Table 25] Password security criteria. Only the authorized administrator is authorized to generate and change IDs and passwords of the administrator and end users.

Relevant SFR : FMT\_MOF.1, FMT\_MTD.1, FMT\_PWD.1, FMT\_SMF.1, FMT\_SMR.1

## 6.5 Protection of the TSF

The cryptographic communication of the TOE in transmitting data between the SSO Server and the SSO Agent is as follows:

- a) A symmetric key for data encryption is generated (algorithm: SEED/CBC/128) and the data are encrypted.
- b) The generated symmetric key is encrypted with the counterpart's public key (algorithm: RSAES (SHA-256)) and transmitted together with the encrypted data.
- c) The counterpart uses the private key to decrypt the encrypted symmetric key (algorithm: RSAES (SHA-256)) and decrypts the transmitted data with the symmetric key (algorithm: SEED/CBC/128).

The TSF data stored in the TOE are encrypted with "cryptographic key" and "cryptographic algorithm" in the following [Table 28] TSF data protection method, thereby being protected from unauthorized disclosure and modification. A derived key used in the TOE is derived by the password-based key derivation method. The derivation method generates a key by using the password-based key derivation function 2 (PBKDF2) defined in PKCS#5.

Component	Encryption Target	Encryption Key	Encryption algorithm	Storage location
SSO Server	Master Key (DEK)	Derived Key (KEK)	SEED/CBC/128	File
	Certification Private Key Password	Master Key (DEK)	SEED/CBC/128	File
	DBMS Account Information	Master Key (DEK)	SEED/CBC/128	File
	Administrator Password	-	SHA-256	DBMS
	End-user Password	-	SHA-256	DBMS
	Authentication Token	Generated Encryption Key	SEED/CBC/128	Memory
	Certification Information	Generated Encryption Key	SEED/CBC/128	Memory
	Policy Setting Information	Master Key (DEK)	SEED/CBC/128	DBMS
	Preferences Information	Master Key (DEK)	SEED/CBC/128	File
	Transmission Information Encryption Symmetric Key	Public Key	RSAES(SHA-256)	Memory
	Authentication Token	Public Key	RSAES(SHA-256)	Memory

[Table 28] How to protect TSF data

	Encryption Symmetric Key			
SSO Agent	Master Key (DEK)	Derived Key (KEK)	SEED/CBC/128	File
	Certification Private Key Password	Master Key (DEK)	SEED/CBC/128	File
	Authentication Token	Generated Encryption Key	SEED/CBC/128	Memory
	Certification Request	Generated Encryption Key	SEED/CBC/128	Memory
	Preferences Information	Master Key (DEK)	SEED/CBC/128	File
	Transmission Information Encryption Symmetric Key	Public Key	RSAES(SHA-256)	Memory
	Authentication Token Encryption Symmetric Key	Public Key	RSAES(SHA-256)	Memory

The SSO Server is periodically (Choose what time every hour, what time every day, and what day of every month. Default value: 8 o'clock every day) and provides a self-test function upon request of the administrator. Since TOE is installed and operated on the Web Application Server, the self-test is judged by the presence or absence of a process in the Web Application Server. If the self-test fails, a warning message email is sent to the administrator.

The SSO Server provides integrity verification function at the time of start-up, periodically (Choose what time every hour, what time every day, and what day of every month. Default value: 8 o'clock every day) during regular operation, and upon request of the administrator, the integrity verification targets include a password module, a TOE execution code, and a TOE configuration file. Integrity verification is performed by the TSF integrity test method in [Table 29] TSF Integrity Testing Method below, and a warning message email is sent to the administrator when integrity verification fails.

The SSO Agent provides the self-test function when started, periodically (Choose what time every hour, what time every day, and what day of every month. Default value: 8 o'clock every day) during regular operation, and upon request of the administrator. Since TOE is installed and operated on the Web Application Server, the self-test is judged by the presence or absence of a process in the Web Application Server. If the self-test fails, a warning message email is sent to the administrator. In addition, if the self-test fails, the administrator can manually recover using the file backed up when installing the TSF.

The SSO agent provides integrity verification function at start-up, periodically (Choose what time every hour, what time every day, and what day of every month. Default value: 8 o'clock every day) during regular operation, upon request of the administrator, and integrity verification targets

include a password module, a TOE execution code, and a TOE configuration file. Integrity verification is performed by the TSF integrity test method in [Table 29] TSF Integrity Testing Method below, and a warning message email is sent to the administrator when integrity verification fails.

Component	Integrity Verification Target	Test algorithm	Reference standard
SSO Server	Validated cryptographic modules	Self-test	-
	Executable code	HMAC (SHA-256)	ISO/IEC 9797-2
	Configuration file	HMAC (SHA-256)	ISO/IEC 9797-2
SSO Agent	Validated cryptographic modules	Self-test	-
	Executable code	HMAC (SHA-256)	ISO/IEC 9797-2
	Configuration file	HMAC (SHA-256)	ISO/IEC 9797-2

[Table 29] TSF Integrity Testing Method

Relevant SFR : FPT\_ITT.1, FPT\_PST.1, FPT\_RCV.1, FPT\_TST.1

#### 6.6 TOE access

The TOE limits the maximum number of simultaneous sessions for users with the same authority to 1, and blocks new access if the user or login again with the same authority on another terminal after access from one terminal.

The TOE prohibits simultaneous session connection between a management access session and a local access session for the same administrator. Administrator management access denies access other than the administrator-configurable access IP (a positive number between 2 and 99, default value: 2).

The administrator's access session ends after the administrator inactivity period (a positive number between 3 and 10 that can be configured by the administrator, default value: 10 minutes).

The access session of the end user ends after the user inactivity period (a positive number between 3 and 10 that can be configured by the administrator, default value: 10 minutes).

Relevant SFR : FTA\_MCS.2, FTA\_SSL.3, FTA\_TSE.1