



Certification Report

Koji Nishigaki, Chairman Information-technology Promotion Agency, Japan

Target of Evaluation

igor of Hvaraanon	
Application date/ID	2008-09-09 (ITC-8237)
Certification No.	C0217
Sponsor	Konica Minolta Business Technologies, Inc.
Name of TOE	Japanese: bizhub C652 / bizhub C552 / ineo+ 652 /
	ineo+ 552 / VarioLink 6522c / VarioLink
	5522c Zentai Seigyo Software
	English : bizhub C652 / bizhub C552 / ineo+ 652 /
	ineo+ 552 / VarioLink 6522c / VarioLink
	5522c Control Software
Version of TOE	A0P00Y0-0100-GM0-02
PP Conformance	None
Conformed Claim	EAL3
Developer	Konica Minolta Business Technologies, Inc.
Evaluation Facility	Mizuho Information & Research Institute, Inc.
·	Center for Evaluation of Information Security

This is to report that the evaluation result for the above TOE is certified as follows. 2009-06-29

Takumi Yamasato, Technical Manager Information Security Certification Office IT Security Center

Evaluation Criteria, etc.: This TOE is evaluated in accordance with the following criteria prescribed in the "IT Security Evaluation and Certification Scheme".

- Common Criteria for Information Technology Security Evaluation Version 3.1 Revision 2
- Common Methodology for Information Technology Security Evaluation Version 3.1 Revision 2

Evaluation Result: Pass

"Japanese: bizhub C652 / bizhub C552 / ineo+ 652 / ineo+ 552 / VarioLink 6522c / VarioLink 5522c Zentai Seigyo Software, English: bizhub C652 / bizhub C552 / ineo+ 652 / ineo+ 552 / VarioLink 6522c / VarioLink 5522c Control Software,

Version: A0P00Y0-0100-GM0-02" has been evaluated in accordance with the provision of the "IT Security Certification Procedure" by Information-technology Promotion Agency, Japan, and has met the specified assurance requirements.

Notice:

This document is the English translation version of the Certification Report published by the Certification Body of Japan Information Technology Security Evaluation and Certification Scheme.

Table of Contents

1. Executive Summary	1
1.1 Introduction	1
1.1.1 EAL	1
1.1.2 PP Conformance	1
1.2 Evaluated Product	1
1.2.1 Name of Product	1
1.2.2 Product Overview	1
1.2.3 Scope of TOE and Security Functions	2
1.3 Conduct of Evaluation	7
1.4 Certification	8
2. Summary of TOE	8
2.1 Security Problem and assumptions	8
2.1.1 Threat	8
2.1.2 Organisational Security Policy	11
2.1.3 Assumptions for Operational Environment	11
2.1.4 Documents Attached to Product	12
2.1.5 Configuration Requirements	12
2.2 Security Objectives	12
3. Conduct and Results of Evaluation by Evaluation Facility	17
3.1 Evaluation Methods	17
3.2 Overview of Evaluation Conducted	17
3.3 Product Testing	17
3.3.1 Developer Testing	17
3.3.2 Evaluator Independent Testing	20
3.3.3 Evaluator Penetration Testing	22
3.4 Evaluation Result	25
3.4.1 Evaluation Result	25
3.4.2 Evaluator comments/Recommendation	25
4. Conduct of Certification	26
5. Conclusion	27
5.1 Certification Result	27
5.2 Recommendations	27
6. Glossary	28
7. Bibliography	31

1. Executive Summary

1.1 Introduction

This Certification Report describes the content of certification result in relation to IT Security Evaluation of "Japanese: bizhub C652 / bizhub C552 / ineo+ 652 / ineo+ 552 / VarioLink 6522c / VarioLink 5522c Zentai Seigyo Software, English: bizhub C652 / bizhub C552 / ineo+ 652 / ineo+ 552 / VarioLink 6522c / VarioLink 5522c Control Software, Version: A0P00Y0-0100-GM0-02" (hereinafter referred to as "the TOE") conducted by Mizuho Information & Research Institute, Inc Center for Evaluation of Information Security (hereinafter referred to as "Evaluation Facility"), and it reports to the sponsor, Konica Minolta Business Technologies, Inc and provides information to the users and system operators who are interested in this TOE.

The reader of the Certification Report is advised to read the corresponding ST. The operational conditions, details of usage assumptions, corresponding security objectives, security functional and assurance requirements needed for its enforcement, their summary of security specifications and rationale of sufficiency are specifically described in ST.

This certification report assumes "general consumer" to be a reader. Note that the Certification Report presents the certification result based on assurance requirements conformed to the TOE, and does not certify individual IT product itself.

1.1.1 EAL

Evaluation Assurance Level of TOE defined by this ST is EAL3 conformance.

1.1.2 PP Conformance

There is no PP to be conformed.

1.2 Evaluated Product

1.2.1 Name of Product

The target product by this Certificate is as follows;

Name of Product: Japanese: bizhub C652 / bizhub C552 / ineo+ 652 / ineo+ 552

/ VarioLink 6522c / VarioLink 5522c

English : bizhub C652 / bizhub C552 / ineo+ 652 / ineo+ 552

/ VarioLink 6522c / VarioLink 5522c

Version: Identifiable as above stated.

Developer: Konica Minolta Business Technologies, Inc.

1.2.2 Product Overview

bizhub C652, bizhub C552, ineo+ 652, ineo+ 552, VarioLink 6522c, VarioLink 5522c, which this TOE is installed, are digital multi-function products provided by Konica Minolta Business Technologies, Inc., composed by selecting and combining copy, print, scan and FAX functions. (Hereinafter all the products are referred to as "MFP".) TOE is the "bizhub C652 / bizhub C552 / ineo+ 652 / ineo+ 552 / VarioLink 6522c / VarioLink 5522c Zentai Seigyo Software" that controls the entire operation of MFP,

including the operation control processing and the image data management triggered by the panel of the main body of MFP or through the network. TOE supports the protection function from exposure of the highly confidential documents stored in the MFP. Moreover, for the danger of illegally bringing out HDD, which stores image data in MFP, TOE can encrypt all the data written in HDD including image data using ASIC (Application Specific Integrated Circuit). Besides, TOE has a deletion method compliant with various overwrite deletion standards. It deletes all the data of HDD completely.

1.2.3 Scope of TOE and Security Functions

1.2.3.1 Roles related TOE

The roles related to this TOE are defines as follows.

(1) User

An MFP user who is registered into MFP. In general, the employee in the office is assumed.

(2) Administrator

An MFP user who manages the operations of MFP. Manages MFP's mechanical operations and users. In general, it is assumed that the person selected from the employees in the office plays this role.

(3) Service engineer

A user who manages the maintenance of MFP. Performs the repair and adjustment of MFP. (In general, the person-in-charge of the sales companies that performs the maintenance service of MFP in cooperation with Konica Minolta Business Technologies, Inc. is assumed.)

- (4) Responsible person of the organization that uses the MFP A responsible person of the organization that manages the office where the MFP is installed. Assigns an administrator who manages the operation of MFP.
- (5) Responsible person of the organization that manages the maintenance of the MFP A responsible person of the organization (In general, the sales companies that performs the maintenance service of MFP) that manages the maintenance of MFP. Assigns service engineers who manage the maintenance for MFP.

Besides this, though not a user of TOE, those who go in and out the office are assumed as accessible person to TOE.

1.2.3.2 Scope of TOE and Overview of Operation

TOE is the MFP control software and is installed in the flash memory on the MFP controller in the main body of MFP. It is loaded and run on the RAM when main power is switched ON. The relation between TOE and MFP is shown in Figure 1-1.

In Figure 1-1, FAX unit and Fiery controller marked as * are optional parts of MFP. The optional part of FAX unit is installed, but Fiery controller is not installed for the environment of TOE operation.

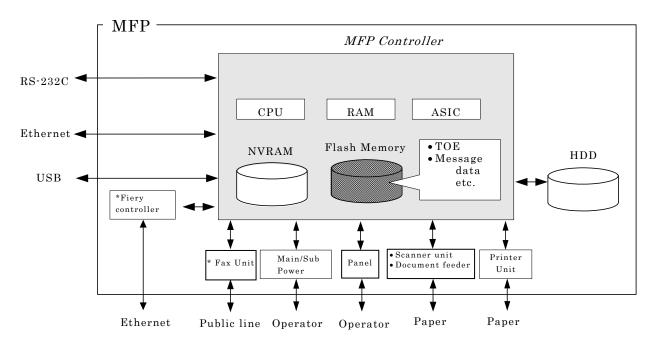


Figure 1-1 Hardware composition relevant to TOE

The components related to TOE are shown as follows.

(1)Flash memory

A storage medium that stores the object code of the "MFP Control Software" which is the TOE. Additionally, stores the message data expressed in each country's language to display the response to access through the panel and network.

(2)NVRAM

A nonvolatile memory. This memory medium stores various settings that MFP needs for the processing of TOE.

(3)ASIC

An integrated circuit for specific applications which implements an encryption function for enciphering the data written in HDD.

(4)HDD

A hard disk drive of 250GB in capacity. This is used not only for storing image data as files but also as an area to save image data and destination data temporarily during extension conversion and so on.

(5)Main/sub power supply

Power switches for activating MFP

(6)Panel

An exclusive control device for the operation of the MFP, equipped with a touch panel of a liquid crystal monitor, ten-key, start key, stop key, screen switch key, etc.

(7)Scan unit/ automatic manuscript feeder

A device that scans images and photos from paper and converts them into digital data

(8) Printer unit

A device that actually prints the image data which were converted for printing when receives a print request by the MFP controller

(9)Ethernet

Supports 10BASE-T, 100BASE-TX, and Gigabit Ethernet

(10)USB

Print from a USB memory, update of TOE, and so on can be performed through this interface. This is also usable as an interface of the USB keyboard (option) to complement key entry from the panel and an authentication device (option) supporting IC cards and the like can be connected, too.

(11)RS-232C

Serial connection using D-sub 9 pins connectors is usable. The maintenance function is usable through this interface in the case of failure. It is also possible to use the remote diagnostic function (described later) by connecting with the public line via a modem.

(12) FAX Unit (*Option)

A device used for communications for FAX-data transmission and remote diagnostic (described later) via the public line. Is not pre-installed in MFP as a standard function according to the circumstances in sales, but sold as an optional part.

(13) Fiery controller (*Option)

An image controller connected with the MFP controller via video bus.

Users of TOE (users, administrators, service engineers) use a variety of functions of TOE from the panel and a client PC via the network. The Overview of TOE functions are shown as follows.

(1)Basic Function

In MFP, a series of functions for the office work concerning the image such as copy, print, scan, and fax exists as basic functions, and TOE performs the core control in the operation of these functions. It converts the raw data acquired from the external device of the MFP controller into the image files, and registers them in RAM and HDD. (For print image files from client PCs, multiple types of conversion are applied.) These image files are converted into data to be printed or sent, and transmitted to the device outside of the MFP controller concerned.

Operations of copy, print, scan, and fax are managed by the unit of job, so that operation priority can be changed by giving directions from the panel, finishing of print jobs can be changed, and such operations can be aborted.

(2)User Box Function

A directory called "user box" can be created as an area to store image files in HDD. Three types of user box are usable; the first is the personal user box which a user possesses, the second is the public user box which is shared by registered users who made a certain number of groups, and the third is the group box which is shared by the users belonging to same account. As for the personal user box, the operation is limited only for the user who owns it, the public user box performs access control by sharing a password set to the user box among users, and group box limits operations only for the users of the account that are permitted to use it. TOE processes the following operation requests to a user box or image files in the user box that is transmitted from the panel or the network unit through a network from a client PC.

(3)User Authentication Function

TOE can limit the user who uses MFP. For access through the panel or the network, TOE identifies and authenticates that the user is permitted to use the MFP by applying the user password and user ID. When the identification and authentication succeeds, TOE permits the user the use of the basic function and the user box function etc.

The following are supported in the method of the user authentication.

[Machine authentication]

A method to authenticate user at MFP by registering a user ID and a user password into HDD on the MFP controller.

[External server authentication]

A method to authenticate user at MFP by using the user ID and the user password that are registered on the user information management server which is connected with the intra-office LAN without managing the user ID and user password on the MFP side.

In this evaluation, machine authentication and external server authentication using Active Directory are the targets for evaluation.

(4) Account Authentication Function

TOE can manage the MFP users by grouping them into Account unit. The methods of Account Authentication are as follows.

[Method synchronized with User Authentication]

Set an Account ID on a user beforehand, and the user with the account ID of the user's account when he/she is authenticated.

[Method not synchronized with User Authentication]

Associate a user with his/her account ID when the user is authenticated by the account password set for each account ID.

(5)Administrator Function

TOE provides the functions such as the management of user boxes, management of user information at the time of MFP authentication and management of various settings of the network, image quality, etc in the administrator mode that only authenticated administrator can manipulate.

(6)Service Engineer Function

TOE provides a management function of administrator and a maintenance function, such as adjusting the device for Scan/Print etc, within the service mode that only a service engineer can operate.

(7) Encryption Key Generation Function

Performs encryption/decryption by ASIC when writing data in HDD or reading data from HDD. (TOE does not process the encryption and description itself.)

The operational setup of this function is performed by the administrator function. When it operates, TOE generates the encryption key by the encryption passphrase that was entered on the panel.

(8)Remote Diagnostic Function

MFP's equipment information such as operating state and the number of printed sheets is managed by making use of connection such as E-mail, and a modem connection through a FAX public line portal or the RS-232C protocol to communicate with the support center of MFP produced by Konica Minolta Business Technologies, Inc. In addition, if necessary, appropriate service (shipment of additional toner

packages, account claim, dispatch of the service engineers due to the failure diagnosis, etc.) are provided.

When enhanced security function (described later) is set valid, the setting function in the function concerned becomes invalid.

(9) Updating Function of TOE

TOE facilitated with the function to update itself. As for the update means, there are a method that exists as one of items of remote diagnostic function, a method that downloads from FTP server through Ethernet (TOE update function via Internet), and a method that performs the connection of the memory medium such as USB memory.

When enhanced security function (described later) is set valid, this updating function of TOE through Ethernet including the request from the remote diagnostic function becomes invalid.

(10)Encryption Communication Function

TOE can encrypt the data transmitted from client PC to MFP, and the data received by download from MFP by using SSL/TLS. The operational setup of this function is performed by the administrator function.

(11)S/MIME certificate automatic registration Function

It is the function to register the certificate for S/MIME (conforms to ITU-T X.509) with each transmission address automatically. When a certificate is attached in received e-mail, MFP recognizes user ID according to the information of E-mail header, and registers the certificate as certificate of the same user ID.

(12)Enhanced Security Function

Various setting functions related to the behavior of the security function for the Administrator function and the Service engineer function can be set collectively to the secure values by the operation settings of the "Enhanced Security Function". Each value set is prohibited changing itself into the vulnerable one individually. As the function that does not have a setting function of the operation individually, there is the reset function of the network setting and the update function of TOE through the network, but the use of these functions is prohibited.

1.2.3.3 Security Functions of TOE

The protected assets are the following image files which are produced as MFP is generally used.

- Secure Print File

An image file registered by Secure Print.

ID & Print File

An image file stored as ID & print file when print data is registered by using ID & print function

- User Box file

An image file stored in the personal user box, public user box and group user box.

Furthermore, when the stored data have physically gone away from the jurisdiction of a user, such as the use of MFP ended by the lease return or being disposed, or the case of a theft of HDD, the user has concerns about leak possibility of every remaining data in HDD and NVRAM. Therefore, in this case, the following data files become protected assets.

- Secure Print File
- ID & Print File
- User Box File
- On-memory Image File Image file of job in the wait state on memory.
- Stored Image File Stored image files other than secure print file, ID & print file and user box file.
- HDD remaining Image File

 The file which remains in the HDD data area that is not deleted only by general deletion operation (deletion of a file maintenance area).
- Image-related File Temporary data file generated in print image file processing.
- Transmission Address Data File File including E-mail address and telephone numbers that become the destination to transmit an image.

TOE has the following security functions to protect the above mentioned protected assets.

Firstly, TOE provides the identification authentication function to confirm that the user is permitted and the access control function to limit the access to protected assets for each user, in order to prevent the illegal operation to secure print file, ID & print file and user box file of the protected assets.

Secondly, TOE provides encryption function of data written in HDD by using all area overwrite deletion function of HDD, initialization function of settings for NVRAM and encryption function by ASIC outside the TOE in order to prevent the leakage of information from HDD and NVRAM where the protected assets are stored in MFP.

Thirdly, TOE provides trusted channel function used for the communication to correct destination and the encrypting and transmitting function of image file sent from MFP to client PC by using S/MIME in order to protect securely the image file transmitted between TOE and client PC used by user or administrator.

Fourthly, TOE provides the identification and authentication function to confirm users are an administrator or a service engineer and management function to limit the access such as the change of setting files for each user in order to prevent the illegal operation against the various set files that decide operations of MFP and TOE.

1.3 Conduct of Evaluation

Based on the IT Security Evaluation/Certification Program operated by the Certification Body, TOE functionality and its assurance requirements are being evaluated by evaluation facility in accordance with those publicized documents such as "IT Security Evaluation and Certification Scheme"[2], "IT Security Certification Procedure"[3] and "Evaluation Facility Approval Procedure"[4].

Scope of the evaluation is as follow;

- Security design of the TOE shall be adequate;
- Security functions of the TOE shall be satisfied with security functional requirements described in the security design;
- This TOE shall be developed in accordance with the basic security design;
- Above mentioned three items shall be evaluated in accordance with the CC Part 3 and CEM.

More specific, the evaluation facility examined "bizhub C652 / bizhub C552 / ineo+ 652 /ineo+ 552/VarioLink 6522c/VarioLink 5522c Control Software A0P00Y0-0100-GM0-02 Security Target" as the basis design of security functions for the TOE (hereinafter referred to as "the ST")[1], the evaluation deliverables in relation to development of the TOE and the development, manufacturing and shipping sites of the TOE. The evaluation facility evaluated if the TOE is satisfied both Annex A of CC Part 1 (either of [5] or [8]) and Functional Requirements of CC Part 2 (either of [6] or [9]) and also evaluated if the development, manufacturing and shipping environments for the TOE is also satisfied with Assurance Requirements of CC Part 3 (either of [7] or [10]) as its rationale. Such evaluation procedure and its result are presented in "bizhub C652 / bizhub C552 / ineo+ 652 / ineo+ 552 / VarioLink 6522c / VarioLink 5522c Zentai Seigyo Software Evaluation Technical Report" (hereinafter referred to as "the Evaluation Technical Report") [13]. Further, evaluation methodology shall comply with the CEM (either of [11] or [12]).

1.4 Certification

The Certification Body verifies the Evaluation Technical Report and Observation Report prepared by the evaluation facility and evaluation evidence materials, and confirmed that the TOE evaluation is conducted in accordance with the prescribed procedure. Certification review is also prepared for those concerns found in the certification process. Evaluation is completed with the Evaluation Technical Report dated 2009-06 submitted by the evaluation facility and those problems pointed out by the Certification Body are fully resolved and confirmed that the TOE evaluation is appropriately conducted in accordance with CC and CEM. The Certification Body prepared this Certification Report based on the Evaluation Technical Report submitted by the evaluation facility and concluded fully certification activities.

2. Summary of TOE

2.1 Security Problem and assumptions

Problems should be solved by TOE and necessary assumptions are as follows;

2.1.1 Threat

This TOE assumes such threats presented in Table 2-1 and provides functions for countermeasure to them.

Table 2-1 Assumed Threats

Identifier	Threat
T.DISCARD-MFP	When leased MFPs are returned or discarded
(Lease-return and disposal of	MFPs are collected, secure print files, user
MFP)	box files, ID & print files, on-memory image
	files, stored image files, HDD-remaining
	image files, image-related file, transmission
	address data files, and various passwords
	which were set up can leak by the person
	with malicious intent when he/she analyzes
	the HDD or NVRAM in the MFP.
T.BRING-OUT-STORAGE	- Secure print files, user box files, ID & print
(An unauthorized bring out of	files, on-memory image files, stored image
HDD)	files, HDD-remaining image files,
	image-related files, transmission address
	data files, and various passwords which
	were set up can leak by a malicious person
	or a user illegally when he/she brings out
	the files to analyze the HDD in a MFP.
	- A person or a user with malicious intent
	illegally replaces the HDD in MFP. In the replaced HDD, newly created files such as
	secure print files, user box files, ID & print
	files, on-memory image files, stored image
	files, HDD-remaining image files,
	image-related files, transmission address
	data files and various passwords which
	were set up are accumulated. A person or a
	user with malicious intent takes out to
	analyze the replaced HDD, so that such
	image files will leak.
T.ACCESS-PRIVATE-BOX	Exposure of the user box file when a person
(Unauthorized access to the	or a user with malicious intent accesses the
personal user box which used a	user box where other user owns, and
user function)	downloads, prints and transmits the user
	box file (E-mail transmission, FTP
	transmission, FAX transmission, SMB
MAGGREE DIDITE DOV	transmission and WebDAV transmission).
T.ACCESS-PUBLIC-BOX	Exposure of the user box file when a person
(Unauthorized access to public box which used a user function)	or a user with malicious intent accesses the
which used a user function)	public user box which is not permitted to use, and downloads, prints, transmits
	use, and downloads, prints, transmits (E-mail transmission, FTP transmission,
	FAX transmission, SMB transmission and
	WebDAV transmission) and removes and
	copies to the other user box the user box file.
T.ACCESS-GROUP-BOX	Exposure of the user box file when a person
(Unauthorized access to the group	or a user with malicious intent accesses the
user box which used a user	group user box which the account where a
function)	user does not belong to owns, and downloads,
	prints, transmits (E-mail transmission, FTP
	transmission, FAX transmission, SMB
	transmission and WebDAV transmission)
	and removes and copies to the other user box
	and to prob to the other wood box

Identifier	Threat
	the user box file.
T.ACCESS-SECURE-PRINT (Unauthorized access to the secure print file or ID & print file by utilizing the user function)	 Secure print files are exposed by those malicious including users when he/she prints ones to which access is not allowed. ID & print files are exposed by those malicious including users when he/she prints ones which were registered by other users.
T.UNEXPECTED-TRANSMISSION (Transmission to unintended address)	- Malicious person or user changes the network settings that are related to the transmission of a user box files. Even an addressee is set precisely, a user box file is transmitted (the E-mail transmission or the FTP transmission) to the entity which a user does not intend to, so that the user box file is exposed.
	<pre><the are="" box="" file="" network="" related="" settings="" to="" transmission="" user="" which=""></the></pre>
	 Malicious person or user changes the network settings which set in MFP to identify MFP itself where TOE installed, by setting to the value of the entity such as another unauthorized MFP from the value of MFP (NetBIOS name, AppleTalk printer name, IP address etc) that TOE is originally installed, so that secure print files or ID & print files are exposed. Malicious person or user changes the TSI receiving settings. A user box file is stored to the entity which a user does not intend to, so that a user box file is exposed. Malicious person or user changes the PC-FAX operation settings. By changing the setting of the storing for the public user box to store to common area for all users, a user box file is stored to the entity which a user does not intend to, so that a user box file is exposed.
	*This threat exists only in the case that the operation setting of PC-FAX is meant to work as the operation setting for box storing.
T.ACCESS-SETTING (An unauthorized change of a function setting condition related to security)	The possibility of leaking user box files, secure print files, or ID & print files rises because those malicious including users change the settings related to the enhanced security function.
T.BACKUP-RESTORE (Unauthorized use of Backup	User box files, secure print files, or ID & print files can leak by those malicious

Identifier	Threat
function and restoration function)	including users using the backup function and the restoration function illegally. Also highly confidential data such as passwords can be exposed, so that settings might be falsified.

2.1.2 Organizational Security Policy

Organizational security policy required in use of the TOE is presented in Table 2-2.

Table 2-2 Organizational Security Policy

Identifier	Organizational Security Policy
P.COMMUNICATION-DATA (secure communication of image file)	Highly confidential image file (secure print files, user box files, and ID & print files) which transmitted or received between IT equipment must be communicated via a trusted pass to the correct destination, or encrypted when the organization or the user expects to be protected.

The term "between IT equipment" here indicates between client PC and MFP that the user uses.

2.1.3 Assumptions for Operational Environment

Assumptions required in environment using this TOE presents in the Table 2-3. The effective performance of the TOE security functions are not assured unless these preconditions are satisfied.

Table 2-3 Assumptions in Use of the TOE

Identifier	Assumptions
A.ADMIN (Personnel conditions to be an administrator)	Administrators, in the role given to them, will not carry out a malicious act during the series of permitted operations given to them.
A.SERVICE (Personnel conditions to be a service engineer) A.NETWORK (Network connection conditions for MFP)	Service engineers, in the role given to them, will not carry out a malicious act during the series of permitted operations given to them. The intra-office LAN where the MFP with the TOE will be installed is not intercepted. When the intra-office LAN where the MFP with the TOE will be installed is connected to an external network, access from the external network to the MFP is not allowed.
A.SECRET (Operating condition about secret information) A.SETTING	Each password and encryption passphrase does not leak from each user in the use of TOE. MFP with the TOE is used after enabling the

(Operational setting condition	enhanced security function.
enhanced security function)	

2.1.4 Documents Attached to Product

The identification of documents attached to the TOE is listed below. TOE users are required full understanding of following documents and compliance with descriptions.

- <Documents for administrator and user>
- bizhub C652 / bizhub C552 User's Guide [Security Functions] (Ver.1.01) (Japanese)
- bizhub C652 / bizhub C552 User's Guide [Security Operations] (Ver.1.01) (English)
- ineo+ 652 / ineo+ 552 User's Guide [Security Operations] (Ver.1.01) (English)
- VarioLink 6522c / VarioLink 5522c User's Guide [Security Operations] (Ver.1.01) (English)
- <Documents for service engineer>
- bizhub C652 / bizhub C552 SERVICE MANUAL [SECURITY FUNCTION] (Ver.1.02) (Japanese)
- bizhub C652 / bizhub C552 / ineo+ 652 / ineo+ 552 / VarioLink 6522c / VarioLink 5522cSERVICE MANUAL [SECURITY FUNCTION] (Ver.1.02) (English)

2.1.5 Configuration Requirements

The TOE is "software". This evaluation targets at the behavior on the following hardware and software. However the reliability of hardware and software described in the configuration is outside the scope of this evaluation.

- The configuration of bizhub C652, bizhub C552, ineo+ 652, ineo+ 552, VarioLink 6522c, VarioLink 5522c, digital MFP provided by Konica Minolta Business Technologies, Inc, equipped with FAX unit which is option.
- If the external server authentication method is selected as for the user identification and authentication, Active Directory, the directory service provided by Windows Server 2000 (or later), is needed to consolidate the user's information under the Windows platform network environment as the external authentication server.

2.2 Security Objectives

TOE counters threats described in 2.1.1 as follows by implemented security functions and fulfills the organisational security policies in 2.1.2.

(1) Security function to counter the threat [T.DISCARD-MFP (Lease return and

disposal of MFP)]

This threat assumes the possibility of leaking information from MFP collected from the user.

TOE provides the function to overwrite data for the deletion of all area of HDD and initializes the settings like passwords that is set in NVRAM (referred as "All area overwrite deletion function"), so it prevents the leakage of the protected assets and the security settings in HDD and NVRAM connected to leased MFPs that were returned or discarded MFPs

(2) Security function to counter the threat [T.BRING-OUT-STORAGE (Unauthorized bring-out of HDD)]

This threat assumes the possibility that the data in HDD leaks by being stolen from the operational environment under MFP used or by installing the unauthorized HDD and bringing out with the data accumulated in it.

This TOE provides the generation function of encryption key to encrypt the data written in the HDD (referred as "encryption key generation function") and supporting function with the ASIC (referred as "ASIC operation support function") by using the encryption function of ASIC outside of TOE, so that the encrypted data is stored in HDD and it makes it difficult to decode the data even if the information is read out from HDD.

(3)Security function to counter the threat [T.ACCESS-PRIVATE-BOX (Unauthorized access to personal user box which used a user function)]

This threat assumes the possibility that an unauthorized operation is done by using the user function for the personal user box which each user uses to store the image file.

When you use various functions of MFP with this TOE, the change in settings of users and personal user boxes is limited only to administrator and the permitted users, and the operation of personal user box is restricted only to the normal users, and it prevents unauthorized operation by using user functions by maintaining functions such as the identification and authentication function of users and administrators (referred as "user function" and "administrator function"), the access control function for personal user box (referred as "user box function") and the function that limits the changes in settings of users and personal user box to administrators and users (referred as "administrator function", "user function" and "user box function").

Furthermore, this TOE provides the function to get the authentication information from the user information management server of Active Directory (referred as "External server authentication operation support function"), which is out of this TOE, in the user identification authentication function.

(4)Security function to counter the threat [T.ACCESS-PUBLIC-BOX (Unauthorized access to public user box which used a user function)]

This threat assumes the possibility that an unauthorized operation is done by using the user function for the public user box which each user shares to store the image file. When you use various functions of MFP with this TOE, the change in settings of public user box and the users is limited only to administrators and the permitted users, and the operation of public user box is restricted only to the normal users, and it prevents unauthorized operation by using user functions, by maintaining functions such as the identification and authentication function of users and administrators (referred as "user function" and "administrator function"), the authentication function on the access of public user box, access control function for public user box, the function that limits the changes in settings of public user box to administrators and permitted users (referred as "user box function") and the functions that limits the changes in settings of users to administrators and users (referred as "administrator function" and "user function").

Furthermore, this TOE provides the function to get the authentication information from the user information management server of Active Directory (referred as "External server authentication operation support function"), which is out of this TOE, in the user identification authentication function.

(5) Security function to counter the treat [T.ACCESS-GROUP-BOX (Unauthorized access to a group user box which used a user function)]

This threat assumes the possibility that an unauthorized operation is performed by using the user function for the group user box that is a storage area of image file used by user who is permitted the use of the account, or the user box file in it.

When you use various functions of MFP with this TOE, the change in settings of group user box and the users is limited only to administrators and the permitted users, and the operation of group user box is restricted only to the normal users, and it prevents unauthorized operation by using user functions, by maintaining functions such as the identification and authentication function of users and administrators (referred as "user function" and "administrator function"), the access control function for group user box, the function that limits the changes in settings of group user box to administrators and users (referred as "user box function") and the functions that limits the changes in settings of users to administrators and users (referred as "administrator function" and "user function").

Furthermore, this TOE provides the function to get the authentication information from the user information management server of Active Directory (referred as "External server authentication operation support function"), which is out of this TOE, in the user identification authentication function.

(6)Security function to counter the threat [T.ACCESS-SECURE-PRINT (Unauthorized access to the secure print file or ID & print file using the user function)]

This threat assumes the possibility that an unauthorized operation is done to the secure print and ID & print using user function.

When you use various functions of MFP with this TOE, the changes in settings of secure print are limited to administrators and the changes of user settings are limited only to administrators and the permitted users, and the operation of secure print and ID & print files are restricted only to the normal users, and it prevents unauthorized operation by using user functions, by maintaining functions such as the identification and authentication function of users and administrators (referred as "user function" and "administrator function"), the authentication function with secure print password and identification and authentication function of user registered ID & print file, access control function for secure print and ID & print

files, the function that limits the changes in settings of secure print and ID & print files to administrators (referred as "secure print function") and the functions that limits the changes in settings of users to administrators and permitted users (referred as "administrator function" and "user function").

Furthermore, this TOE provides the function to get the authentication information from the user information management server of Active Directory (referred as "External server authentication operation support function"), which is out of this TOE, in the user identification authentication function.

(7)Security function to counter the threat [T.UNEXPECTED-TRANSMISSION (Transmission to unintended address)]

This threat assumes the possibility of sending the information to the address that isn't intended, when the network setting related to the transmission or the network setting related to MFP address, PC-FAX operational setting or TSI receiving setting is illegally changed.

This TOE provides the identification and authentication function of administrator and functions to limit the changes of settings such as network installation, PC-FAX operation setting and TSI receiving setting only to administrator (referred as "administrator function"), so that the change of network installation, PC-FAX operation setting and TSI receiving setting is restricted only to administrator, and it prevents the possibility of transmission to the address that isn't intended.

(8) Security function to counter the threat [T.ACCESS-SETTING (Unauthorized change of function setting condition related to security)]

This threat assumes the possibility of developing consequentially into the leakage of the user box files and the secure print files by having been changed the specific function setting which relates to security.

This TOE provides the identification and authentication function of administrator (referred as "administrator function" and "SNMP manager function"), the identification and authentication function of service engineer (referred as "service mode function"), and restricting function for setting the specific function related to security only to administrator and service engineer (referred as "administrator function", "SNMP manager function" and "service mode function"), so that the change of the specific function related to security only to administrator and service engineer, and as a result, it prevents the possibility of leakage of the user box file or the secure print file.

(9)Security function to counter the threat [T.BACKUP-RESTORE (Unauthorized use of back-up function and restoration function)]

This threat assumes a possibility that user box files, secure print files, and ID & print files may leak since the back-up function or the restoration function is illegally used. Moreover, this assumes that confidential data such as the passwords might leak or various settings are falsified, so that user box files, secure print files, or ID & print files may leak.

This TOE provides the identification and authentication function of administrator and restricting function for the use of back-up function and restore function only to administrator (referred as "administrator function"), so that the use of back-up function and restore function is restricted only to administrator, and as a result, it prevents the possibility of leakage of user box files, secure print files, ID & print

files and confidential data such as passwords.

(10)Security function to satisfy the organizational security policy [P.COMMUNICATION-DATA (secure communication of image file)]

This organizational security policy prescribes carrying out processing via trusted pass to a correct destination or encrypting to ensure the confidentiality about the image file which flows on a network in the case of the organization or the user expect to be protected. As this corresponds as one's request, there is no need to provide secure communication function for all communication. At least one secure communication method between MFP and client PC needs to be provided when transmitting the secure print file, ID & print file or the user box file.

This TOE provides the functions such as the function to support the trusted channel to correct destination in the transmission of images such as from MFP to client PC or from client PC to MFP, for the user box file, the secure print file, and ID & print file (referred as "trusted channel function"), the encryption key generation function to transmit the user box file including the confidential image data by S/MIME, the encryption function of user box file, the encryption function of encrypted key for S/MIME transmission (referred as "S/MIME encryption processing function"), the identification and authentication function of administrator, and the function to limit the change in settings related to the trusted channel and S/MIME only to administrator (referred as "administrator function"), so that it realizes to transmit to correct destination by transmitting image data confidentially in the network and restricting the change of settings only to the administrator.

3. Conduct and Results of Evaluation by Evaluation Facility

3.1 Evaluation Methods

Evaluation was conducted by using the evaluation methods prescribed in CEM in accordance with the assurance requirements in CC Part 3. Details for evaluation activities are reported in the Evaluation Technical Report. It described the description of overview of the TOE, and the contents and verdict evaluated by each work unit prescribed in CEM.

3.2 Overview of Evaluation Conducted

The history of evaluation conducted was present in the Evaluation Technical Report as follows;

Evaluation has started on 2008-09 and concluded by completion the Evaluation Technical Report dated 2009-06. The evaluation facility received a full set of evaluation deliverables necessary for evaluation provided by developer, and examined the evidences in relation to a series of evaluation conducted. Additionally, the evaluation facility directly visited the development and manufacturing sites on 2009-03 and examined procedural status conducted in relation to each work unit for configuration management, delivery and operation and lifecycle by investigating records and staff hearing. Further, the evaluation facility executed sampling check of conducted testing by developer and evaluator testing by using developer testing environment at developer site on 2009-03.

Concerns found in evaluation activities for each work unit were all issued as Observation Report and were reported to developer. These concerns were reviewed by developer and all problems were solved eventually.

As for concerns indicated during evaluation process by the Certification Body, the certification review was sent to the evaluation facility. These were reflected to evaluation after investigation conducted by the evaluation facility and the developer.

3.3 Product Testing

The evaluator confirmed the validity of the test that the developer had executed. The evaluator executed reappearance tests, additional tests and penetration tests based on vulnerability assessments judged to be necessary from the evidence shown by the process of the evaluation and results by the verification of the developer testing.

3.3.1 Developer Testing

The evaluator evaluated the integrity of developer testing that the developer executed and the test documentation of actual test results

The overview of evaluated tests performed by the developer is shown as follows;

1) Developer Test Environment

Test configuration performed by the developer is showed in the Figure 3-1.

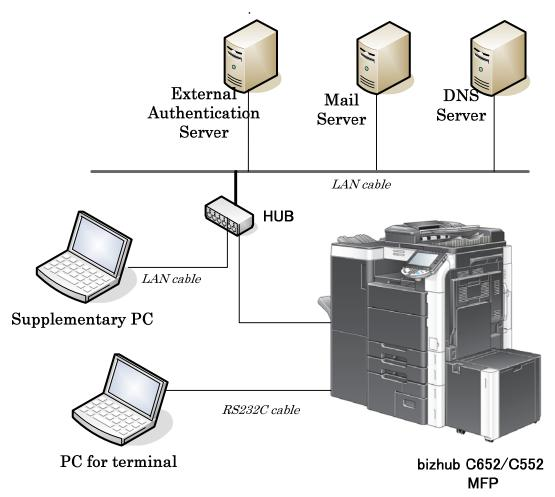


Figure 3-1 Configuration of Developer Testing

The developer testing is executed the same TOE test environment as TOE configuration identified in ST.

2) Outlining of Developer Testing

The tests performed by the developer are as follows;

a. Test outline

Outlining of the testing performed by the developer is as follows;

<Testing Approach>

Test was done to execute security functions through external interface when the functions have the external interfaces that developer can use, and was done to get and analyze the executed results of security functions through dump tool or capturing tool of transmitted data when functions do not have the external interfaces that developer can use.

<Tools and others used at Testing>
The tools and others are shown in Table 3-1.

Table 3-1 Tools and others used in developer testing

Name of hardware	Outline and Purpose of use
and software	
Opposed FAX	Opposed FAX machine to send FAX to the MFP in FAX communication.
Pseudo-exchange	Device for FAX communication. Using this pseudo-exchange, MFP can connect with the opposed machine in FAX communication.
KONICA MINOLTA C652 Series PCL/XPS Ver. 1.1.5.0	Exclusive printer driver software included in the bundled CD of bizhub C652.
Internet Explorer Ver. 6.0.2800.1106	General purpose browser software. Used to execute PSWC in the supplementary PC. Also used as SSL/TLS confirmation tool.
Fiddler Ver. 1.2.2.0	Monitor and analyzing tool for Web access of http and etc Used to test HTTPS protocol between MFP and supplementary PC.
Open API test tool Ver. 7.2.0.5	Exclusive test tool for the Open API evaluation. Most of the tests for Open API are to confirm the functions at the communication level by this tool.
SocketDebugger Ver. 1.12	Used as the test tool for TCP-Socket.
WireShark Ver. 0.99.5	Tool for monitoring and analyzing of the communication on the LAN. Used to get communication log.
Mozilla Thunderbird Ver. 1.5.0.10	General purpose mailer software. Used as the confirmation tool of S/MIME mail on the supplementary PC.
Open SSL Ver. 0.9.7f22Mar2005	Encryption tool software for SSL and hash function.
MG-SOFT MIB Browser Professional SNMPv3 Edition Ver. 10.0.0.4044	MIB exclusive browser software. Used for tests related to SNMP.
Tera Term Pro Ver. 4.29	Terminal software executed in the terminal PC. Used to connect with MFP and to operate the terminal software installed in the MFP to monitor the state of TOE.
Disk dump editor Ver. 1.33	Tool software to display the contents in the HDD.
Stirling Ver. 1.31	Used as binary editor to confirm the contents of the encryption key and decode S/MIME message and to edit the print file.
FFFTP Ver. 1.92a Microsoft Office	Used as FTP client software. Used to confirm the contents of export file.
Excel 2003 11.8105.8107 SP2	court to continue the convents of expert file.
MIME Base64 Encode/Decode v1.0	Tool used to confirm Encode/Decode of S/MIME message.
Pagescope Data	Device management tool for administrator of plural

Name of hardware	Outline and Purpose of use
and software	
Administrator (PSDA) with Device Set-Up and Utilities Ver. 1.0.2000.20061	MFPs. (Activation of the following 2 plug-in software is possible.)
HDD Backup Utility Ver.1.3.010000.11400	HDD Backup Utility is the utility to backup and restore the recorded media installed in the MFP on the network
Pagescope Data Administrator (PSDA) Ver. 4.1.0000.09041	Tool to register the address information of E-mail, Fax or etc. in the MFP and to restrict the use by user. Used as the Open API Interface confirmation tool.
Pagescope Box Operator (PSDBO) Ver. 3.2.00000	Tool to acquire and print the image document stored in the HDD. Used as the TCP Socket Interface confirmation tool.
sslproxy Ver. 2.0	Proxy software in the supplementary PC operating between MFP main body and the browser software of the supplementary PC. By communicating with main body through SSL and with browser software through non-SSL, it makes Fiddler and Socket Debugger possible to monitor avoiding SSL encryption by sslproxy.
Blank Jumbo Dog Ver. 4.1.3	Simple server software for intranet. Used as the Web and mailer server function at the S/MIME tests.

b. Scope of Testing Performed

Testing is performed about 221 items by the developer.

The coverage analysis is conducted and examined to testing satisfactorily all of the security functions described in the functional specification and the external interface. Then, the depth analysis is conducted and examined to testing satisfactorily all the subsystems described in the high-level design and the subsystem interfaces.

c. Result

The evaluator confirmed consistencies between the expected test results and the actual test results provided by the developer. The Evaluator confirmed the developer testing approach performed and legitimacy of items performed, and confirmed consistencies between the testing approach described in the test plan and the actual test results.

3.3.2 Evaluator Independent Testing

Evaluator executed the independent testing to reconfirm that Security functions are certainly implemented from the evidence shown by the process of the evaluation. Outlining of the independent testing performed by the developer is as follow;

1) Evaluator Independent Test Environment

Test configuration performed by the evaluator shall be the same configuration with

developer testing.

Test configuration performed by the evaluator shall be the same configuration with TOE configuration identified in ST.

2) Outlining of Evaluator Independent Testing

Independent testing performed by the evaluator is as follows;

a. In terms of Evaluator Independent Testing

Evaluator devised the independent testing from the developer testing and the provided documentation in terms of followings.

< Viewpoints of Test>

- (1)Based on the situation of developer test, test as many security functions as possible.
- (2) Test targets are all probabilistic and permutable mechanism.
- (3) Test the behavior depending on the differences of password input methods to TSFI for the test of the probabilistic and permutable mechanism.
- (4) Based on the strictness of the developer test, test the necessary variations.
- (5)Based on the complexity of interfaces, test the necessary variations.
- (6) For the interfaces with innovative and unusual character, test the necessary variations.

b. Outlining of Evaluator Independent Testing

Outlining of evaluator independent testing performed by the evaluator is as follows;

<Testing Approach>

Test was done to execute security functions through external interface when the functions have the external interfaces that evaluator can use, and was done to get and analyze the executed results of security functions through dump tool or capturing tool of transmitted data when functions do not have the external interfaces that evaluator can use.

<Tools and others used at Testing>

The tools and others are the same as used ones at the developer test.

<Test viewpoints and testing outline>

Test outline for each independent test viewpoint is shown in Table 3-2.

Table 3-2 Viewpoints of Independent Test and Overview of Testing

Viewpoints of	Overview of Testing
Independent Test	
(1) Viewpoint	Tests were performed that were judged to be necessary
	in addition to developer tests.
(2) Viewpoint	Tests were performed with changing the number of
	letters and the types of letters by paying attention to
	the probabilistic and permutable mechanism at
	identification and authentication or etc. by the
	administrator.

(3) Viewpoint	Tests were performed with considering the operated
	interfaces to confirm the behavior depending on the
	difference of password input method.
(4) Viewpoint	Tests were judged to be needed and performed in
	addition to the developer tests to confirm the WebDAV
	server password modification function.
(5) Viewpoint	Tests were performed with considering the complexity
	of various user boxes combination to confirm the
	action at changing the types of user boxes.
(6) Viewpoint	Tests were performed with judging the functions being
	innovative and unusual character to confirm the
	action of ASIC operation support function.

c. Result

Evaluator independent testing conducted is completes correctly and could confirm the behavior of the TOE. The evaluator also confirmed that all the test results are consistent with the behavior.

3.3.3 Evaluator Penetration Testing

Evaluator devised and conducted the necessary penetration testing about the possibility of exploitable concern at assumed environment of use and attack level. Outlining of Evaluator penetration testing is as follows;

1) Outlining of Evaluator Penetration Testing

Outlining of penetration testing performed by the evaluator is as follows;

a. Vulnerability of concern

Evaluator searched the potential vulnerability from information which is within the public domain and provided evidence to identify the following vulnerability that requires penetration testing.

<Vulnerability requiring the penetration tests>

- (1)Possibility to be activated the unexpected service.
- (2) Possibility to be detected the public vulnerability by the vulnerability checking tool.
- (3)Possibility to affect the behavior of the TOE through the variation of input data
- (4) Possibility of the easy speculation of session information.
- (5) Possibility to affect the security functions by the power ON/OFF.
- (6) Possibility of the inappropriate exclusive access control.
- (7) Possibility to affect the security functions through the setting status of encryption passphrase.

b. Scope of Test Performed

Evaluator conducted the following penetration testing to determine the exploitable potential vulnerability.

<Testing Environment>

Figure 3-2 shows the penetration test configuration used by evaluator.

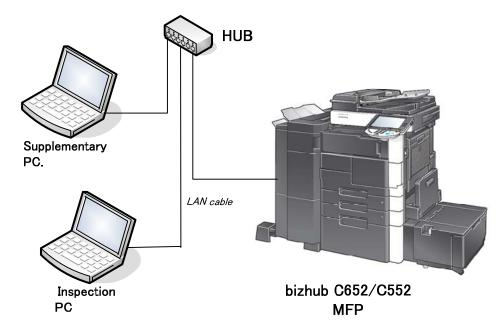


Figure 3-2 Configuration of Penetration Testing

<Testing Approach>

Tests were done to use the following methods; method to check by the visual observation of the behavior after stimulating TOE with operating from the operational panel, method to check by the visual observation of the behavior after accessing TOE through network with operating the supplementary PC, method to check by the test tool of the behavior after tampering parameters by using test tool, method to scan the publicly known vulnerability by the vulnerability checking tool with operating the inspection PC.

<Tools and others used at Testing>
The tools etc. used at tests are shown in Table 3-3

Table 3-3 Tools and others used at Penetration Testing

Test	Details
Configuration	
Environment	
Inspection object	- TOE installed in bizhub 652/C552
(TOE)	(A0P00Y0-0100-GM0-02)
	- Network configuration
	Penetration Tests were done by connecting each MFP
	with hub or cross-cable.
Supplementary	- PC with network terminal operated on Windows XP
PC	SP2.
	- Using the tools shown in table 3-1.
	(Fiddler, OpenAPI test tool, SocketDebugger etc.)
	- Access the MFP by using PSWC (abbreviation of
	"PageScope Web Connection"), Https, TCPSocket,
	OpenAPI, SNMP etc. and it can setup the network
	etc. Furthermore possible to use TamperIE.
Inspection PC	- Inspection PC is a PC with network terminal
	operated on Windows XP SP2, and is connected to
	MFP with cross-cable to perform penetration tests.
	- Explanation of test tools.
	(1)snmpwalk Version 3.6.1

MIB information acquiring tool
(2)openSSL Version 0.9.8d
encryption tool of SSL and hash function
(3)Nesuss 3.2.1 build 2G299_Q
Security scanner to inspect the vulnerability
existing on the System
(4)TamperIE 1.0.1.13
Web proxy tool to tamper the transmitted data
from general Web browser such as Internet
Explorer to arbitrary data.
(5)sslproxy Version 2.0
SSL proxy server software
(6)Fiddler 2.2.0.7
Web debugger to monitor HTTP operation
(7)Wireshark 1.06
Packet analyzer software
(8)Nikto Version 2.03
CGI and publicly known vulnerability inspection
tool

<Concerned vulnerabilities and Test outline>

The concerned vulnerabilities and the corresponding tests outline are shown in Table 3-4.

Table 3-4 Concerned vulnerabilities and Overview of Testing

Concerned	Overview of Testing
vulnerabilities	
(1) Vulnerability	Tests were performed to confirm possibility of abusing by using the tool such as Nessus and behavior inspection.
(2) Vulnerability	Tests were performed to confirm possibility of abusing by using the tool such as Nessus and result analysis.
(3) Vulnerability	Tests were performed to confirm that there is no influence on the security behavior (domain separation, by-pass, interference and etc.) by transmitting of edited parameters through network.
(4) Vulnerability	Tests were performed to confirm that the mechanism for holding session has a unique identification.
(5) Vulnerability	Tests were performed to confirm that the forced power ON/OFF does not affect the security function of initialization process, screen display and etc.
(6) Vulnerability	Tests were performed to confirm the exclusive control being done by the access from operational panel and network simultaneously.
(7) Vulnerability	Tests were performed to confirm that the setting state of encryption passphrase does not affect the behavior of the security function.

c. Result

In the conducted evaluator penetration testing, the exploitable vulnerability that attackers who have the assumed attack potential could not be found.

3.4 Evaluation Result

3.4.1 Evaluation Result

The evaluator had the conclusion that the TOE satisfies all work units prescribed in CEM by submitting the Evaluation Technical Report.

3.4.2 Evaluator comments/Recommendations

Especially, none comments.

4. Conduct of Certification

The certification body conducted the following certification based on each materials submitted by evaluation facility during evaluation process.

- 1. Contents pointed out in the Observation Report shall be adequate.
- 2. Contents pointed out in the Observation Report shall properly be reflected.
- 3. Evidential materials submitted were sampled, its contents were examined, and related work units shall be evaluated as presented in the Evaluation Technical Report.
- 4. Rationale of evaluation verdict by the evaluator presented in the Evaluation Technical Report shall be adequate.
- 5. The Evaluator's evaluation methodology presented in the Evaluation Technical Report shall conform to the CEM.

Concerns found in certification process were prepared as certification review and were sent to evaluation facility.

The Certification Body confirmed such concerns pointed out in Observation Report and certification review were solved in the ST and the Evaluation Technical Report and issued this certification report.

5. Conclusion

5.1 Certification Result

The Certification Body verified the Evaluation Technical Report, the Observation Report and the related evaluation evidential materials submitted and confirmed that all evaluator action elements required in CC Part 3 are conducted appropriately to the TOE. The Certification Body determined the TOE is satisfied the assurance requirements of EAL3 prescribed in CC Part 3.

5.2 Recommendations

- If the external server authentication method is selected as for the user authentication function, the external server authentication method using Active Directory is required and TOE accepts the identification and authentication information managed with Active Directory that is outside of TOE with assuming that it is correct and, operates.
- If Fiery controller which is option is installed, it cannot activate the enhanced security function.
- If FAX unit which is option is not installed, security functions related to FAX transmissions are not usable, but it does not affect the operation of other security functions.

6. Glossary

The abbreviations relating to CC used in this report are listed below.

CC: Common Criteria for Information Technology Security

Evaluation

CEM: Common Methodology for Information Technology Security

Evaluation

EAL: Evaluation Assurance Level

PP: Protection Profile

ST: Security Target

TOE: Target of Evaluation

TSF: TOE Security Functions

The abbreviations relating to TOE used in this report are listed below.

API: Application Programming Interface

DNS: Domain Name System

FTP: File Transfer Protocol

HDD: Hard Disk Drive

HTTPS: HyperText Transfer Protocol Security

MFP: Multiple Function Peripheral

MIB: Management Information Base

NVRAM: Non-Volatile Random Access Memory

RAM: Random Access memory

SMB: Server Message Block

SMTP: Simple Mail Transfer Protocol

SNMP: Simple Network Management Protocol

SSL/TLS: Secure Socket Layer/Transport Layer Security

S/MIME: Secure Multipurpose Internet Mail Extensions

TSI: Transmitting Subscriber Identification

USB: Universal Serial Bus

WebDAV: Web-based Distributed Authoring and Versioning

The definition of terms used in this report is listed below.

Administrator mode:

State possible for administrator to conduct the permitted operation to the MFP.

DNS: Protocol to manage the relationship of the domain name and IP address in the internet.

Encryption passphrase:

Original information to generate the encryption key to encrypt and decrypt on the encryption kit.

External network:

Access restricted Network from TOE connected office LAN by firewall or other.

Flash Memory: Memory device that performs the high speed and high integration of EEPROM and carries the batch deletion mechanism.

FTP: File Transfer Protocol used at TCP/IP network.

HTTPS: Protocol adding with the encryption function of SSL to hold a secure communication between Web server and client PC.

MIB: Various setting information that the various devices managed using SNMP opened publicly.

NVRAM: Random access memory that has a non-volatile and memory keeping character at the power OFF.

Office LAN: Network connected TOE and being secured by using switching hub and eavesdropping detection device in the office environment, also being securely connected to the external network through firewall.

PageScopeWebConnection:

Tool installed in the MFP to confirm and set the MFP state by using browser.

PC-FAX operation:

Operation to process sorting the received image data into storage user boxes based on the information specified at the FAX receiving.

Secure Print: Printing method that restricts by the password authentication. Specify the password by the printer driver and printing by MFP is allowed only when that password is authenticated..

Secure Print file:

Image file registered by secure print.

Secure Print password:

Password to confirm whether permitted user or not before the operation to the secure print file.

Service Mode: State possible for service engineer to conduct the permitted

operation to the MFP.

SMB: Protocol to realize the sharing of files and printers on Windows.

S/MIME: Standard of e-mail encryption method. Transmitting the

encrypted message using RSA public key cryptosystem and needs electric certificate published from certification organization.

SMTP: Protocol to transfer e-mail in TCP/IP.

SNMP: Protocol to manage various devices through network.

SNMP password:

Generic term of password (Privacy password, Authentication password) to confirm the user at the use of SNMP v3 in TOE.

SSL/TLS: Protocol to transmit encrypted data through the Internet

TSI reception: Function to designate the storing user box for each sender.

User Box file: Image file stored in the user box, public box and group box.

WebDAV: Protocol to manage files on the Web server with expanded

specification of HTTP1.1.

7. Bibliography

- [1] bizhub C652 / bizhub C552 / ineo+ 652 / ineo+ 552 / VarioLink 6522c / VarioLink 5522c Control Software A0P00Y0-0100GM0-02 Security Target Version 1.07 (April 17, 2009) Konica Minolta Business Technologies, Inc.
- [2] IT Security Evaluation and Certification Scheme, May 2007, Information-technology Promotion Agency, Japan CCS-01
- [3] IT Security Certification Procedure, May 2007, Information-technology Promotion Agency, Japan CCM-02
- [4] Evaluation Facility Approval Procedure, May 2007, Information-technology Promotion Agency, Japan CCM-03
- [5] Common Criteria for Information Technology Security Evaluation Part 1: Introduction and general model Version 3.1 Revision 1, September 2006, CCMB-2006-09-001
- [6] Common Criteria for Information Technology Security Evaluation Part 2: Security functional requirements Version 3.1 Revision 2, September 2007, CCMB-2007-09-002
- [7] Common Criteria for Information Technology Security Evaluation Part 3: Security assurance requirements Version 3.1 Revision 2, September 2007, CCMB-2007-09-003
- [8] Common Criteria for Information Technology Security Evaluation Part 1: Introduction and general model Version 3.1 Revision 1, September 2006, CCMB-2006-09-001 (Translation Version 1.2, March 2007)
- [9] Common Criteria for Information Technology Security Evaluation Part 2: Security functional requirements Version 3.1 Revision 2, September 2007, CCMB-2007-09-002 (Translation Version 2.0, March 2008)
- [10] Common Criteria for Information Technology Security Evaluation Part 3: Security assurance requirements Version 3.1 Revision 2, September 2007, CCMB-2007-09-003 (Translation Version 2.0, March 2008)
- [11] Common Methodology for Information Technology Security Evaluation: Evaluation Methodology Version 3.1 Revision 2, September 2007, CCMB-2007-09-004
- [12] Common Methodology for Information Technology Security Evaluation: Evaluation Methodology Version 3.1 Revision 2, September 2007, CCMB-2007-09-004 (Translation Version 2.0, March 2008)
- [13] bizhub C652 / bizhub C552 / ineo+ 652 / ineo+ 552 / VarioLink 6522c / VarioLink 5522c Control Software Evaluation Technical Report Version 3, June 16, 2009, Mizuho Information & Research Institute, Inc Center for Evaluation of Information Security.