Xerox WorkCentre 7120 Security Target

Version 1.0.8

This document is a translation of the evaluated and certified security target written in Japanese.



- Table of Contents -

1. ST INTRODUCTION	
1.1. ST Reference	1
1.2. TOE Reference	1
1.3. TOE Overview	1
1.3.1. TOE Type and Major Security Features	1
1.3.1.1. TOE Type	1
1.3.1.2. Function Types	
1.3.1.3. Usage and Major Security Features of TOE	
1.3.2. Environment Assumptions	5
1.3.3. Required Non-TOE Hardware and Software	6
1.4. TOE Description	7
1.4.1. User Assumptions	7
1.4.2. Logical Scope and Boundary	8
1.4.2.1. Basic Functions	8
1.4.2.2. Security Functions	10
1.4.2.3. Settings for the Secure Operation	14
1.4.3. Physical Scope and Boundary	16
1.4.4. Guidance	17
2. CONFORMANCE CLAIMS	18
2.1. CC Conformance Claims	18
2.2. PP Claims, Package Claims	18
2.2.1. PP Claims	
2.2.2. Package Claims	
2.2.3. Conformance Rationale	18
3. SECURITY PROBLEM DEFINITION	19
3.1 Threats	19
3.1.1. Assets Protected by TOE	
3.1.2. Threats	
3.2. Organizational Security Policies	
3.3. Assumptions	
•	
4. SECURITY OBJECTIVES	
4.1. Security Objectives for the TOE	
4.2. Security Objectives for the Environment	
4.3. Security Objectives Rationale	24
5. EXTENDED COMPONENTS DEFINITION	28
5.1. Extended Components	28

6. SEC	CURITY REQUIREMENTS	29
6.1.	Security Functional Requirements	34
6.1.1.	Class FAU: Security audit	34
6.1.2.	Class FCS: Cryptographic support	38
6.1.3.	Class FDP: User data protection	39
6.1.4.	Class FIA: Identification and authentication	44
6.1.5.	Class FMT: Security management	49
6.1.6.	Class FPT: Protection of the TSF	55
6.1.7.	Class FTP: Trusted path/channels	55
6.2.	Security Assurance Requirements	57
6.3.	Security Requirement Rationale	58
6.3.1.	Security Functional Requirements Rationale	58
6.3.2.	Dependencies of Security Functional Requirements	63
6.3.3.	Security Assurance Requirements Rationale	65
7. TO	E SUMMARY SPECIFICATION	67
7.1.	Security Functions	67
7.1.1.	Hard Disk Data Overwrite (TSF_IOW)	68
7.1.2.	Hard Disk Data Encryption (TSF_CIPHER)	69
7.1.3.	User Authentication (TSF_USER_AUTH)	69
7.1.4.	System Administrator's Security Management (TSF_FMT)	74
7.1.5.	Customer Engineer Operation Restriction (TSF_CE_LIMIT)	76
7.1.6.	Security Audit Log (TSF_FAU)	77
7.1.7.	Internal Network Data Protection (TSF_NET_PROT)	79
7.1.8.	FAX Flow Security (TSF_FAX_FLOW)	81
8. AC	RONYMS AND TERMINOLOGY	82
8.1.	Acronyms	82
	Terminology	
0 P F	FERENCES	86

- List of Figures and Tables -

Figure 1: Intended Operational Environment	5
Figure 2: MFD Units and TOE Logical Scope	8
Figure 3: Authentication Flow for Private Print and Mailbox	11
Figure 4: MFD Units and TOE Physical Scope	16
Figure 5: Assets under and not under Protection	20
Table 1: Function Types and Functions provided by the TOE	
Table 2: User Role Assumptions	7
Table 3: TOE Basic Functions	9
Table 4: Categories of TOE Setting Data	20
Table 5: Threats Addressed by the TOE	21
Table 6: Organizational Security Policy	22
Table 7: Assumptions	22
Table 8: Security Objectives for the TOE	23
Table 9: Security Objectives for the Environment	24
Table 10: Correspondences between Security Objectives and Assumptions / Threats /	
Organizational Security Policies	24
Table 11: Security Objectives Rationale for Security Problem	25
Table 12: Auditable Events of TOE and Individually Defined Auditable Events	34
Table 13: Operations between Subjects and Objects Covered by MFD Access Control SFP	40
Table 14: Rules for Access Control	41
Table 15: Rules for Explicit Access Authorization	42
Table 16: Subjects, Information, and Operations to cause the information flow	43
Table 17: List of Security Functions	49
Table 18: Security Attributes and Authorized Roles	50
Table 19: Operation of TSF Data	52
Table 20: Security Management Functions Provided by TSF	53
Table 21: EAL3 Assurance Requirements	57
Table 22: Correspondences between Security Functional Requirements and Security Object	tives
	58
Table 23: Security Objectives to SFR Rationale	59
Table 24: Dependencies of Functional Security Requirements	63
Table 25: Correspondences between Security Functional Requirements and TOE Security	
Functions	67
Table 26: Management of security attributes	71
Table 27: Access Control	72
Table 28: Details of Security Audit Log Data	77

1. ST INTRODUCTION

This chapter describes ST Reference, TOE Reference, TOE Overview, and TOE Description.

1.1. ST Reference

This section provides information needed to identify this ST.

ST Title:	Xerox WorkCentre 7120 Security Target
ST Version:	V 1.0.8
Publication Date:	May 13, 2010
Author:	Fuji Xerox Co., Ltd.

1.2. TOE Reference

This section provides information needed to identify this TOE.

The TOE of Xerox WorkCentre 7120 is identical and identified as the following TOE name and ROM versions:

TOE Identification:	Xerox WorkCentre 7120	
Vancion	•Controller ROM	Ver. 1.201.6
Version:	•IOT ROM •ADF ROM	Ver. 4.21.0 Ver. 7.06.50
Manufacturer:	Fuji Xerox Co., Ltd.	

1.3. TOE Overview

1.3.1. TOE Type and Major Security Features

1.3.1.1. TOE Type

This TOE, categorized as an IT product is the Xerox WorkCentre 7120 (hereinafter referred to as "MFD") which has copy, print, and scan functions.

The TOE is the product which controls the whole MFD and protects the data that is transmitted over the encryption communication protocols. These protocols protect the security of the TOE setting data, the security audit log data and the document data on the internal network between TOE and the remote.

The TOE also protects from unauthorized disclosure, the security audit log data, the document data and the used document data in the internal HDD.

1.3.1.2. Function Types

Table 1 shows the Function types and Functions provided by the TOE.

Table 1: Function Types and Functions provided by the TOE

Function types	Functions provided by the TOE
	- Control Panel
	- CWIS
	- Copy
	- Print
Basic Function	- Scan
	- Network Scan
	- FAX
	- Direct FAX (w/ local authentication only)
	- Internet FAX
	- Hard Disk Data Overwrite
	- Hard Disk Data Encryption System
	- User Authentication
Security Function	- Administrator's Security Management
Security Function	- Customer Engineer Operation Restriction
	- Security Audit Log
	- Internal Network Data Protection
	- FAX Flow Security

- The Data Security Kit, an option, must be used to obtain the security features of the TOE.
- Optional Fax board(out of TOE) is required to use a function of FAX, Direct FAX, Internet FAX, FAX Flow Security.
- To use print, scan, and Direct FAX functions, the following items shall be installed to the external client for general user and that for system administrator: print driver, scan driver, Network Scan Utility, and FAX driver.
- There are two types of user authentication, Local Authentication and Remote Authentication, and the TOE operates with either authentication type depending on the setting.
 In this ST, different operations between these two authentication types are specified. Unless specified, the same operation is applied for both authentication types.

1.3.1.3. Usage and Major Security Features of TOE

The TOE is mainly used to perform the following functions:

- Copy function and Control Panel function are to read the original data from IIT and print it out from IOT according to the general user's instruction from the control panel. When more than one copy is ordered for one original, the data read from IIT is first stored into the MFD internal HDD. Then, the stored data is read out from the HDD as needed so that the required number of copies can be made.
- Print function is to decompose and print out the print data transmitted by a general user client.
- CWIS (CentreWare Internet Service) is to retrieve the document data scanned by MFD from Mailbox.

It also enables a system administrator to refer to and rewrite TOE setting data via Web browser.

- Scan function and Control Panel function are to read the original data from IIT and store it into Mailbox within the MFD internal HDD, according to the general user's instruction from the control panel.
 - The stored document data can be retrieved via standard Web browser by CWIS or Network Scan Utility (with local authentication only).
- Network Scan function and Control Panel function are to read the original data from IIT and transmit the document data to FTP server, SMB server, or Mail server, according to the information set in the MFD. This function is operated according to the general user's instruction from the control panel.
- FAX function and Control Panel function are to send and receive FAX data. According to the general user's instruction from the control panel to send a FAX, the original data is read from IIT and then sent to the destination via public telephone line. The document data is received from the sender's machine via public telephone line and then printed out from the recipient's IOT.
- The Internet FAX function and Control Panel function are to send and receive FAX data via the Internet, not public telephone line.
- The Direct FAX function and Control Panel function are to send data from a user client to the destination via public telephone line. The data is first sent to MFD as a print job and then to the destination without being printed out (with local authentication only).

The TOE provides the following security features:

- (1) Hard Disk Data Overwrite
 - To completely delete the used document data in the internal HDD, the data is overwritten with new data after any function of copy, print, scan, etc. is completed.
- (2) Hard Disk Data Encryption
 - The document data and the security audit log data are encrypted before being stored into the internal HDD when operating any function of copy, print, scan, etc. or configuring various security function settings.
- (3) User Authentication
 - Access to the TOE functions is restricted to the authorized user and this function identifies and authenticates users. A user needs to enter his/her ID and password from the print driver, Network Scan Utility (with local authentication only), or CWIS of the general user client, or MFD control panel.
- (4) System Administrator's Security Management
 This function allows only the system administrator identified and authorized from the
 control panel or system administrator client to refer to and change the TOE security function
 settings.
- (5) Customer Engineer Operation Restriction
 A system administrator can inhibit CE from referring/changing to the TOE security function settings.
- (6) Security Audit Log The important events of TOE such as device failure, configuration change, and user

operation are traced and recorded based on when and who operated what function.

(7) Internal Network Data Protection

This function protects the communication data on the internal network such as document data, security audit log data, and TOE setting data. (The following general encryption communication- protocols are supported: SSL/TLS, IPSec, SNMP v3, and S/MIME.)

(8) FAX Flow Security

This function prevents unauthorized access to the TOE or the internal network via FAX board from public telephone line.

1.3.2. Environment Assumptions

This TOE is assumed to be used as an IT product at general office and to be linked to public telephone line, user clients, and the internal network protected from threats on the external network by firewall etc.

Figure 1 shows the intended environment for TOE operation.

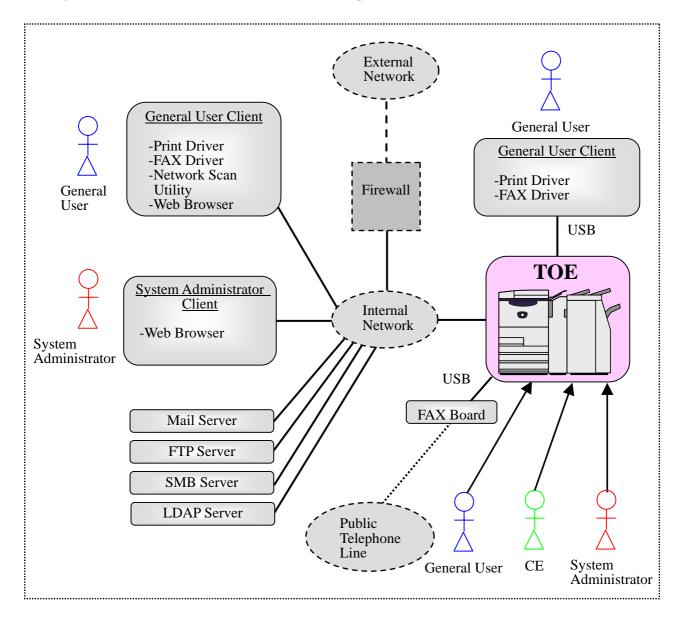


Figure 1: Intended Operational Environment

1.3.3. Required Non-TOE Hardware and Software

In the operational environment shown in Figure 1, the TOE (MFD) and the following non-TOE hardware/software exist.

(1) General user client:

The hardware is a general-purpose PC. When a client is linked to the MFD via the internal network and the print driver, Network Scan Utility, and FAX driver are installed to the client, the general user can request the MFD to print, FAX, and retrieve the document data.

The user can also request the MFD to retrieve the scanned document data via Web browser.

Additionally, the user can change the settings which he/she registered to the MFD: Mailbox name, password, access control, and automatic deletion of document.

When the client is linked to the MFD directly via USB and print/FAX driver is installed to the client, the user can request the MFD to print/FAX the document data.

(2) System administrator client:

The hardware is a general-purpose PC. A system administrator can refer to and change TOE setting data via Web browser.

(3) Mail server:

The hardware/OS is a general-purpose PC or server. The MFD sends/receives document data to/from Mail server via mail protocol.

(4) FTP server:

The hardware/OS is a general-purpose PC or server. The MFD sends document data to FTP server via FTP.

(5) SMB server:

The hardware/OS is a general-purpose PC or server. The MFD sends document data to SMB server via SMB.

(6) LDAP Server

The hardware/OS is a general-purpose PC or server. The MFD acquires identity authentication information from LDAP server via LDAP.

(7) FAX board:

The FAX board is connected to external public telephone line and supports G3 protocols. The FAX board is connected to the MFD via USB interface to enable FAX communication.

The OS's of general user client (1) and system administrator client (2) are assumed to be Windows XP, Windows Vista, and Windows 7.

1.4. TOE Description

This section describes user assumptions and logical/physical scope of this TOE.

1.4.1. User Assumptions

Table 2 specifies the roles of TOE users assumed in this ST.

Table 2: User Role Assumptions

User	Role Description
Administrator of the	An administrator or responsible official of the organization which
organization	owns and uses TOE.
General user	A user of TOE functions such as copy, print and FAX.
System administrator (Key operator + System Administrator Privilege [SA])	A user who is authorized to manage the device using the system administrator mode. A system administrator can refer to and rewrite the TOE setting for device operation and that for security functions via TOE control panel, and Web browser.
Customer engineer (CE)	A user who can configure the TOE operational settings using the interface for CE.

1.4.2. Logical Scope and Boundary

The logical scope of this TOE consists of each function of the programs.

Figure 2 shows the logical architecture of the MFD.

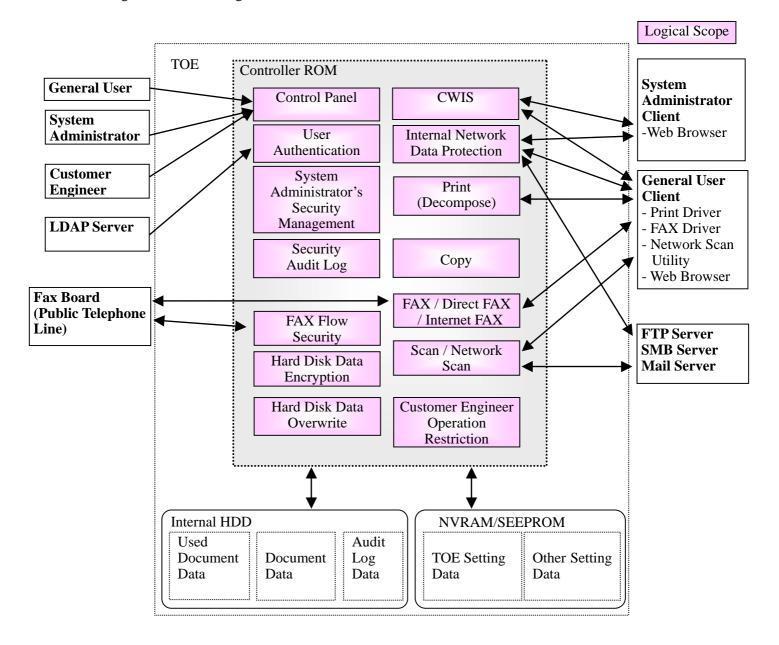


Figure 2: MFD Units and TOE Logical Scope

1.4.2.1. Basic Functions

The TOE provides the functions of control panel, copy, print, scan, network scan, FAX, Internet FAX, Direct FAX (with local authentication only), and CWIS to general user.

Table 3: TOE Basic Functions

Function	Description
Control Panel	Control panel function is a user interface function for general user, CE, and
Function	system administrator to operate MFD functions.
Copy Function	Copy function is to read the original data from IIT and print it out from
	IOT according to the general user's instruction from the control panel
	When more than one copy is ordered for one original, the data read from
	IIT is first stored into the MFD internal HDD. Then, the stored data is read
	out from the HDD as needed so that the required number of copies can be
	made.
Print Function	Print function is to print out the data according to the instruction from a
	general user client. The print data created via print driver is sent to the
	MFD to be analyzed, decomposed, and printed out from IOT.
	The print function is of two types: the normal print in which the data is
	printed out from IOT directly after decomposed and the Store Print in
	which the bitmap data is temporarily stored in the internal HDD and then
	printed out from IOT according to the general user's instruction from the
	control panel.
Scan Function,	Scan function is to read the original data from IIT and then store it into the
Network Scan	internal HDD according to the general user's instruction from the control
Function	panel.
	A general user can retrieve the stored document data from a general user
	client via CWIS or Network Scan Utility (with local authentication only).
	Network scan function is to read the original data from IIT and
	automatically transmit it to a general user client, FTP server, Mail server, or
	SMB server according to the information set in the MFD. A general user
	can request this function from the control panel.
FAX Function	FAX function is to send and receive FAX data. According to the general
	user's instruction from the control panel to send a FAX, the original data is
	read from IIT and sent to the destination via public telephone line. The
	document data is received from the sender's machine via public telephone
	line and printed out from the recipient's IOT.
Direct FAX (with	Direct FAX (with local authentication only) function is to directly FAX
local authentication	document data to the destination. According to the instruction from a
only) Function,	general user client to send a FAX, the print data created via FAX driver is
Internet FAX	sent to the MFD, analyzed, and decomposed. Then, the data is converted to
Function	the format for FAX sending and sent to the destination via public telephone
	line.
	Internet FAX function is to send and receive FAX data as in the normal
	FAX function. According to the general user's instruction from the control
	panel to send a FAX, the original data is read from IIT and sent to the

	destination via the Internet. The document data is received from the
	sender's machine via the Internet and printed out from the recipient's IOT.
CWIS Function	CWIS is to retrieve, from the internal HDD, the scanned document data
	and the received FAX data according to the instruction from Web browser
	of a general user client.
	CWIS also enables System Administrator's Security Management by
	which a system administrator can access and rewrite TOE setting data. For
	this, a system administrator must be authenticated by his/her ID and
	password entered from Web browser of a system administrator client.

1.4.2.2. Security Functions

The security functions provided by the TOE are the following.

(1) Hard Disk Data Overwrite

To completely delete the used document data in the internal HDD, the data is overwritten with new data after each job (copy, print, scan, Network Scan, FAX, Internet FAX, or Direct FAX) is completed. Without this function, the used document data remains and only its management data is deleted.

Additionally, Scheduled Image Overwrite function is provided to delete the stored data at the specific time scheduled by a system administrator.

(2) Hard Disk Data Encryption

Some data such as the security audit log data and the document data in Mail Box remain in the internal HDD even if the machine is powered off. To solve this problem, the document data and security audit log data are encrypted before being stored into the internal HDD when operating any function of copy, print, scan, network scan, FAX, Internet FAX, and Direct FAX (with local authentication only), or configuring various security function settings.

(3) User Authentication

Access to the MFD functions is restricted to the authorized user. A user needs to enter his/her ID and password from MFD control panel, print driver, Network Scan Utility (with local authentication only), or CWIS of the user client.

Only the authenticated user can use the following functions:

- a) Functions controlled by the MFD control panel:
- Copy, FAX (send), Internet FAX (send), scan, network scan, Mailbox, and print (This print function requires user ID and password preset from print driver. A user must be authenticated from the control panel for print job.)
- b) Functions controlled by Network Scan Utility (with local authentication only) of user client: Function to retrieve document data from Mailbox
- c) Functions controlled by CWIS:

Display of device condition, display of job status and its log, function to retrieve document data

from Mailbox, and print function by file designation

Among the above functions which require user authentication, some particularly act as security functions. The following are the security functions which prevent the unauthorized reading of document data in the internal HDD by an attacker who is impersonating a legitimate user:

- The print function (Private Print function) and the Mailbox function, which require user authentication from the control panel,
- The function to retrieve document data from Mailbox which requires user authentication from CWIS or Network Scan Utility (with local authentication only); Mailbox function, and the Store Print function by file designation from CWIS; Private Print function.

Figure 3 shows the authentication flow of the above functions.

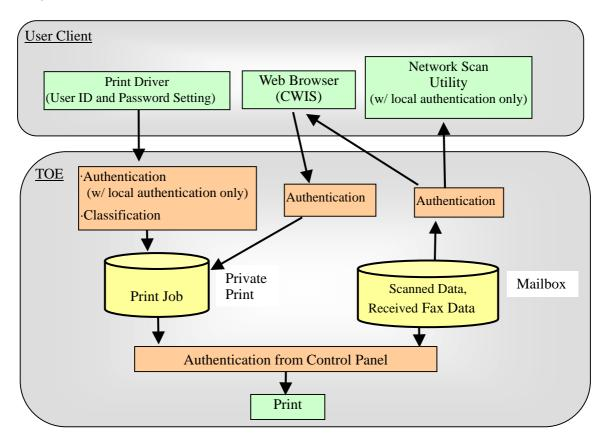


Figure 3: Authentication Flow for Private Print and Mailbox

• Private Print Function(Store Print Function)

To enable this function with local authentication set to the MFD, the user needs to configure the MFD to "store an authenticated job to Private Print area" and also needs to preset his/her ID and password from print driver of a user client. When a user sends a print request from print driver, the MFD compares the user ID and password against those preset in the MFD. Only when the user is authenticated, the print data is decomposed into bitmap data. Then, the data is classified according to the user ID and temporarily stored in the corresponding Private Print area within the

internal HDD. (*Private Print area means the storage area of data for Private Print.)

To enable this function with remote authentication set to the MFD, the user needs to configure the MFD to "store to Private Print area" and also needs to preset his/her ID and password from printer driver of a user client. When a user sends a print request from print driver, the MFD decomposes the print data into bitmap data and classifies the data according to the user ID, then temporarily stores it in the internal HDD.

The user can also enable this function by entering his/her ID and password from CWIS for authentication and by sending a print request with designating the files within a user client. To refer to the stored print data, a user needs to enter his/her ID and password from the control panel. Then, the data on the waiting list corresponding to the user ID is displayed. The user can request print or deletion of the data on the list

Mailbox Function

The scanned data and received FAX data can be stored into Mailbox from IIT and FAX board which are not shown in Figure 3.

To store the scanned data into Mailbox, a user needs to enter his/her ID and password from the control panel. Then, the document data can be scanned from IIT and stored into the internal HDD according to the user's instruction from the control panel.

To store the received FAX data into Mailbox, user authentication is not required. Among the received FAX data transmitted over public telephone line, the following data are automatically classified and stored into each corresponding Mailbox: the received FAX data whose corresponding Mailbox is specified by the sender, the received FAX data from a particular sender (the data is classified according to the sender's telephone number), and the received FAX data from an unknown sender.

To refer to, retrieve, print, or delete the stored data in the Personal Mailbox corresponding to the each registered user's ID, user authentication is required; the MFD compares the user ID and password preset in the device against those entered by a user from the control panel, CWIS, or Network Scan Utility (with local authentication only).

(4) System Administrator's Security Management

To accord a privilege to a specific user, this TOE allows only the authenticated system administrator to access the System Administrator mode which enables him/her to refer to and set the following security functions from the control panel:

- · Refer to and set Hard Disk Data Overwrite;
- · Refer to and set Hard Disk Data Encryption;
- Set the cryptographic seed key for Hard Disk Data Encryption;
- Refer to and set use the password entered from MFD control panel in user authentication;
- Set the ID and password of key operator (only a key operator is privileged);
- Refer to and set the ID of SA / general user and set the password (with local authentication only);
- · Refer to and set the set of access denial due to system administrator's authentication failures;

- Refer to and set the limit of user password length (for general user and SA) (with local authentication only);
- Refer to and set the SSL/TLS communication;
- · Refer to and set the IPSec communication;
- Refer to and set the S/MIME communication;
- · Refer to and set the Scheduled Image Overwrite;
- · Refer to and set the User Authentication;
- · Refer to and set the Store Print:
- · Refer to and set the date and time;

Additionally, this TOE allows only the system administrator, who is authenticated from the system administrator client via Web browser using CWIS, to refer to and set the following security functions via CWIS:

- Set the ID the password of key operator (only a key operator is privileged);
- Refer to and set the ID of SA / general user and set the password (with local authentication only);
- · Refer to the setting of access denial due to system administrator's authentication failures;
- Refer to and set the limit of user password length (for general user and SA) (with local authentication only);
- · Refer to and set Audit Log;
- Refer to and set the SSL/TLS communication;
- · Refer to and set the IPSec communication;
- Refer to and set the SNMPv3 communication;
- Refer to and set the SNMPv3 authentication password.
- Refer to and set the S/MIME communication;
- Create/upload/download an X.509 certificate;
- Refer to and set the Scheduled Image Overwrite;
- Refer to and set the User Authentication;

(5) Customer Engineer Operation Restriction

This TOE allows only the authenticated system administrator to refer to or enable/disable the Customer Engineer Operation Restriction setting from the control panel and CWIS. For this, CE cannot refer to or change the setting of each function described in (4) System Administrator's Security Management.

(6) Security Audit Log

The important events of TOE such as device failure, configuration change, and user operation are traced and recorded based on when and who operated what function. Only a system administrator can supervise or analyze the log data by downloading it in the form of tab-delimited text file via Web browser using CWIS. To download the log data, SSL/TLS communication needs to be enabled.

(7) Internal Network Data Protection

The communication data on the internal network such as document data, security audit log data, and TOE setting data are protected by the following general encryption communication-protocols:

- SSL/TLS
- · IPSec
- · SNMP v3
- S/MIME

(8) FAX Flow Security

A FAX board is an option and is connected to TOE controller board via USB interface. An attacker cannot access the TOE or the internal network from public telephone line via the FAX board.

1.4.2.3. Settings for the Secure Operation

System administrator shall set the following to enable security functions in 1.4.2.2.

- Overwrite Hard Disk
 Set to [1 Overwrite] or [3 Overwrites].
- · Data Encryption

Set to [Enabled].

Hard Disk Data Encryption Key

Enter a [12 characters]

· Passcode Entry from Control Panel

Set to [Enabled].

· Maximum Login Attempts

Default [5] Times.

· User Passcode Minimum Length

Set to [9] characters.

· SSL/TLS

Set to [Enabled]

· IPSec

Set to [Enabled]

· S/MIME

Set to [Enabled]

· Scheduled Image Overwrite;

Set to [Enabled]

· Authentication

Set to [Local Accounts] or [Remote Accounts]

· Store Print

Set to [Save As Private Charge Print] for [Job Login Success]; with local authentication

Set to [Save As Private Charge Print] ;with remote authentication

• Direct FAX

Set to [Disabled]; with remote authentication only

• WebDAV

Set to [Disabled]; with remote authentication only

· Audit Log

Set to [Enabled]

· SNMPv3

Set to [Enabled]

• SNMP v1/v2c

Set to [Disabled]

· SMB

Set to [Disabled] for [NetBEUI]

• Service Rep. Restricted Operation

Set to [Enabled]

1.4.3. Physical Scope and Boundary

The physical scope of this TOE is the MFD.

Figure 4 shows configuration of each unit and TOE physical scope.

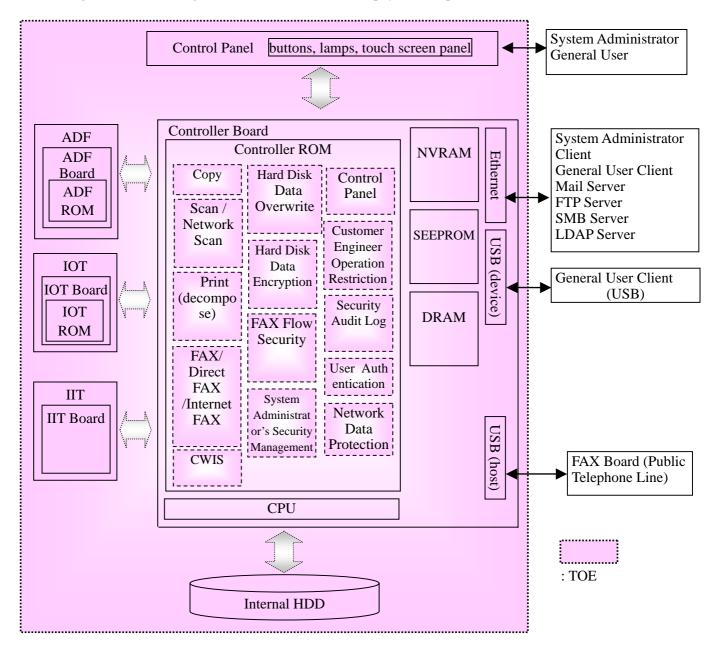


Figure 4: MFD Units and TOE Physical Scope

The MFD consists of the PWB units of controller board and control panel, IIT, IOT, and ADF. The controller board is connected to the control panel via the internal interfaces which transmit control data, to the IIT board and IOT board via the internal interfaces which transmit document data and control data, and to the FAX board via USB interface.

The controller board is a PWB which controls MFD functions of copy, print, scan, and FAX. The

board has a network interface (Ethernet) and local interfaces (USB) and is connected to the IIT board and IOT board.

The control panel is a panel on which buttons, lamps, and a touch screen panel are mounted to enable MFD functions of copy, scan, and FAX.

The IIT (Image Input Terminal) is a device to scan an original and send its data to the controller board for copy, print, scan, and FAX functions.

The IOT (Image Output Terminal) is a device to output image data which was sent from the controller board.

The ADF(Auto Document Feeder) is a device to transfer original documents to IIT.

1.4.4. Guidance

The following are the guidance documents for this TOE.

Xerox WorkCentre 7120 System Administrator Guide

Xerox WorkCentre 7120 User Guide

Xerox WorkCentre 7120 Security Function Supplementary Guide

2. CONFORMANCE CLAIMS

2.1. CC Conformance Claims

This ST and TOE conform to the following evaluation standards for information security (CC):

- Part 1: Introduction and general model, Version 3.1 Revision 1 Japanese Version 1.2, dated March 2007
- Part 2: Security functional components, Version 3.1 Revision 2 Japanese Version 2.0, dated March 2008
- Part 3: Security assurance components, Version 3.1 Revision 2 Japanese Version 2.0, dated March 2008

The security functional requirements of this ST conform to CC Part 2.

The security assurance requirements of this ST conform to CC Part 3.

2.2. PP Claims, Package Claims

2.2.1. PP Claims

There is no applicable Protection Profile.

2.2.2. Package Claims

This ST conforms to EAL3.

2.2.3. Conformance Rationale

There is no applicable PP rationale since this ST does not conform to PP.

3. SECURITY PROBLEM DEFINITION

This chapter describes the threats, organizational security policies, and the assumptions for the use of this TOE.

3.1. Threats

3.1.1. Assets Protected by TOE

This TOE protects the following assets (Figure 5):

(1) Right to use MFD functions

The general user's right to use each function of TOE is assumed as an asset to be protected.

(2) Document data stored for job processing

When a general user uses MFD functions of copy, print, FAX, and scan, the document data is temporarily stored in the internal HDD for image processing, transmission, and Store Print. The user can retrieve the stored document data in the MFD from a general user client by CWIS function and Network Scan Utility (with local authentication only). The stored data includes general user's confidential information and is assumed as an asset to be protected.

(3) Used document data

When a general user uses MFD functions of copy, print, FAX, and scan, the document data is temporarily stored in the internal HDD for image processing, transmission, and Store Print. When the jobs are completed or canceled, only the management information is deleted but the data itself remains. The residual data includes general user's confidential information and is assumed as an asset to be protected.

(4) Security audit log data

In the function of Security Audit Log, the important events such as device failure, configuration change and user operation are recorded based on when and who operated what function. For preventive maintenance and response to the events and detection of unauthorized access, only a system administrator can retrieve the log data stored in MFD by CWIS function. The log data is assumed as an asset to be protected.

(5) TOE setting data

A system administrator can set TOE security functions from the MFD control panel or system administrator client by the function of System Administrator's Security Management. The setting data stored in the TOE (see Table 4) can be a threat to other assets if used without authorization and is assumed as an asset to be protected.

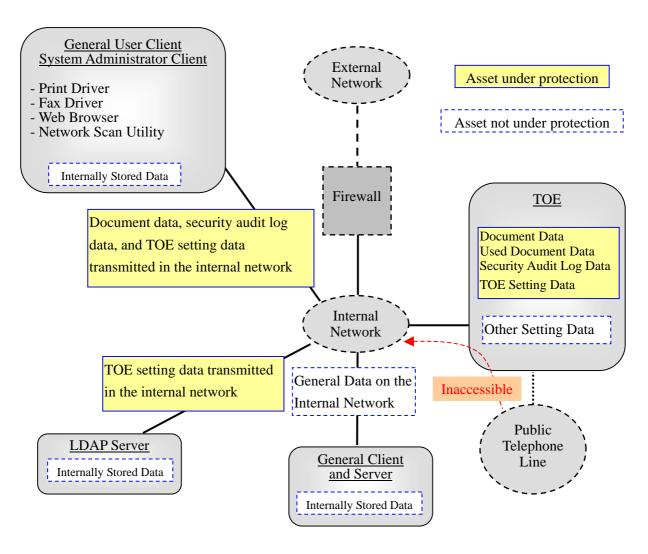


Figure 5: Assets under and not under Protection

Note) The data stored in a general client and server within the internal network and the general data on the internal network are not assumed as assets to be protected. This is because TOE functions prevent the access to the internal network from public telephone line and it cannot be a threat.

Table 4 categorizes the TOE setting data recorded on NVRAM and SEEPROM of the controller board.

Table 4: Categories of TOE Setting Data

Categories of TOE Setting Data (Note)	
Data on Hard Disk Data Overwrite	
Data on Hard Disk Data Encryption	
Data on use of password entered from MFD control panel in user authentication	
Data on minimum password length of user password	
Data on ID and password of system administrator	
Data on access denial due to authentication failures of system administrator	

Categories of TOE Setting Data (Note)
Data on Customer Engineer Operation Restriction
Data on Internal Network Data Protection
Data on Security Audit Log
Data on Mailbox
Data on User Authentication
Data on Store print
Data on date and time

Note: The setting data other than TOE setting data are also stored on NVRAM and SEEPROM. Those setting data, however, are not assumed as assets to be protected because they do not engage in TOE security functions.

3.1.2. Threats

Table 5 identifies the threats addressed by the TOE. An attacker is considered to have public knowledge of how the TOE operates and low-level attack capability.

Table 5: Threats Addressed by the TOE

Threat (Identifier)	Description
T.RECOVER	An attacker may remove the internal HDD and connect it to commercial
	tools so that he/she can read out and leak the document data, used
	document data, security audit log data from the HDD without
	authorization.
	An attacker may access, read, or alter, from control panel or system
T.CONFDATA	administrator client, the TOE setting data which only a system
	administrator is allowed to access.
T.DATA_SEC	An attacker may read document data and security audit log data from
	control panel or Web browser without authorization.
T.COMM_TAP	An attacker may intercept or alter document data, security audit log
	data, and TOE setting data on the internal network.
T.CONSUME	An attacker may access TOE and use TOE functions without
	authorization.

3.2. Organizational Security Policies

Table 6 below describes the organizational security policy the TOE must comply with.

Table 6: Organizational Security Policy

Organizational Policy (Identifier)	Description
P.FAX_OPT	At the behest of the U.S. agency, it must be ensured that the internal network cannot be accessed via public telephone line.

3.3. Assumptions

Table 7 shows the assumptions for the operation and use of this TOE.

Table 7: Assumptions

Assumption (Identifier)	Description
Personnel Confidence	
A.ADMIN	A system administrator shall have the necessary knowledge of TOE security functions to perform the given role of managing the TOE and shall not operate the TOE with malicious intent.
Protection Mode	
A.SECMODE	A system administrator shall configure and set the TOE properly according to the security policy of organization and the product guidance document to manage the TOE and its external environment.

4. SECURITY OBJECTIVES

This chapter describes the security objectives for the TOE and for the environment and the rationale.

4.1. Security Objectives for the TOE

Table 8 defines the security objectives to be accomplished by the TOE.

Table 8: Security Objectives for the TOE

Security	Description	
Objectives(Identifier)		
O A LIDITE	The TOE must provide Security Audit Log and its log data which are	
O.AUDITS	necessary to monitor unauthorized access.	
	The TOE must encrypt the document data, used document data, and	
O.CIPHER	security audit log data to be stored into the HDD so that they cannot be	
	analyzed even if retrieved.	
	The TOE must provide encryption communication function to protect the	
O.COMM SEC	document data, security audit log data, and TOE setting data on the	
O.COMINI_SEC	internal network between TOE and the remote from interception and	
	alteration.	
O.FAX_SEC	The TOE must prevent the unauthorized access to the internal network via	
U.FAX_SEC	FAX modem from public telephone line.	
	The TOE must inhibit a general user from accessing TOE setting data. The	
O.MANAGE	TOE allows only the authenticated system administrator to access the	
O.MANAGE	system administrator mode which enables him/her to configure the	
	security functions.	
O.RESIDUAL	The TOE must provide overwrite function to prevent the used document	
O.KESIDUAL	data in the internal HDD from being reproduced or recovered.	
	The TOE must provide the function to identify TOE user and allow only	
O.USER	the legitimate user to retrieve, and delete the document data and to change	
	the password.	
O.RESTRICT	The TOE must inhibit an unauthorized user from using the TOE.	

4.2. Security Objectives for the Environment

Table 9 defines the security objectives for the TOE environment.

Table 9: Security Objectives for the Environment

Security	Description	
Objectives(Identifier)	Description	
	A system administrator who is assigned by an organization administrator	
OE ADMIN	as an appropriate and reliable person for this TOE management, and who	
OE.ADMIN	receives necessary training to manage the TOE and performs the TOE	
	management according to the guidance.	
	A system administrator shall configure and set the TOE properly according	
	to the security policy of organization and the product guidance document	
OE.SEC	to manage the TOE and its external environment.	
	Also, a system administrator shall manage the external IT environment	
	according to the security policy of organization and the product guidance	
	document.	

4.3. Security Objectives Rationale

The security objectives are established to correspond to the assumptions specified in Security Problem Definition, to counter the threats, or to realize the organizational security policies. Table 10 shows the correspondences between the security objectives and the assumptions / threats / organizational security policies. Moreover, Table 11 shows that each defined security problem is covered by the security objectives.

<u>Table 10: Correspondences between Security Objectives and Assumptions / Threats / Organizational Security Policies</u>

Security Problems								
Security Objectives	A.ADMIN	A.SECMODE	T.RECOVER	T.CONFDATA	T.COMM_TAP	T.DATA_SEC	T.CONSUME	P.FAX_OPT
O.AUDITS				✓		✓		
O.CIPHER			✓					
O.COMM_SEC					✓			
O.FAX_SEC								✓
O.MANAGE				✓		✓		
O.RESIDUAL			✓					
O.USER				✓		✓		

Security Problems								
Security Objectives	A.ADMIN	A.SECMODE	T.RECOVER	T.CONFDATA	T.COMM_TAP	T.DATA_SEC	T.CONSUME	P.FAX_OPT
O.RESTRICT							✓	
OE.ADMIN	✓							
OE.SEC		√	√	√	✓	√		

Table 11: Security Objectives Rationale for Security Problem

Security Problem	Security Objectives Rationale
	By satisfying the following objective, A.ADMIN can be realized:
	By OE.ADMIN, a system administrator is assigned by an organization
A.ADMIN	administrator as an appropriate and reliable person for this TOE
	management, and receives necessary training to manage the TOE and
	performs the TOE management according to the guidance.
	By satisfying the following objectives, A.SECMODE can be realized:
	By OE.SEC, a system administrator shall configure and set the TOE
	properly according to the security policy of organization and the
	product guidance document to manage the TOE and its external
A.SECMODE	environment.
	Also, a system administrator shall manage the external IT environment
	according to the security policy of organization and the product
	guidance document.
	By satisfying the following objective, T.RECOVER can be countered:
	By OE.SEC, it is necessary to enable the TOE security functions (i.e.
	Hard Disk Data Overwrite and Hard Disk Data Encryption) and disable
	the reading-out of the document data and security audit log data in the
	internal HDD as well as the recovery of the used document data. To be
	specific, this threat can be countered by the following security
T D E COVED	objectives: O.CIPHER and O.RESIDUAL.
T.RECOVER	By O.CIPHER, the document data and security audit log data in the
	internal HDD are encrypted to disable the reference and reading-out of
	the document data, used document data, and security audit log data.
	By O.RESIDUAL, the used document data is overwritten and deleted
	to disable the recovery and reproduction of the used document data
	stored in the internal HDD.

Security Problem	Security Objectives Rationale
	By satisfying the following objective, T.CONFDATA can be
	countered:
	By OE.SEC, it is necessary to enable the security functions (i.e. User
	Authentication with Password, System Administrator Password,
	Access Denial due to System Administrator's Authentication Failures,
	Customer Engineer Operation Restriction, and Audit Log) and permits
	only the authenticated system administrator to change the TOE setting
	data. Also, it is necessary to manage the external IT environment
	according to the security policy of organization and the product
T.CONFDATA	guidance document.
	To be specific, this threat can be countered by the following security
	objectives, O.MANAGE, O.USER, and O.AUDITS:
	By O.MANAGE, only the authenticated system administrator is
	allowed to enable/disable the TOE security functions and to refer to /
	update the TOE setting data.
	By O.USER, only the legitimate user is allowed to change the
	password.
	By O.AUDITS, the audit log function necessary to monitor
	unauthorized access and the security audit log data are provided.
TCONCLIME	By satisfying the following objective, T.CONSUME can be countered.
T.CONSUME	By O.RESTRICT, the access to the TOE can be controlled.
	By satisfying the following objectives, T.COMM_TAP can be
	countered.
	By OE.SEC, the document data, security audit log data, and TOE
	setting data on the internal network can be protected from interception.
T.COMM_TAP	By O.COMM_SEC, the client/server authentication function of
1.COMM_TAI	encryption communication protocol allows only the legitimate user to
	send/receive the communication data. Encrypting communication data
	with encryption function also disables the interception and alteration of
	the internal network data (incl. document data, security audit log data,
	and TOE setting data).
	By satisfying the following objectives, T.DATA_SEC can be countered.
T.DATA_SEC	By OE.SEC, it is necessary to enable the following passwords, user
	authentication function, and security audit log function: User Password,
	System Administrator Password, Local Authentication, Security Audit
	Log. Then, only the authenticated user is allowed to access the security
	audit log data and document data. Also, it is necessary to manage the
	external IT environment according to the security policy of
	organization and the product guidance document.
	By O.USER, only the authenticated user is allowed to read out the

Security Problem	Security Objectives Rationale	
	document data and security audit log data stored in the internal HDD.	
	By O.MANAGE, only the authenticated system administrator is	
	allowed to configure the TOE security functions.	
	By O.AUDITS, the audit log function necessary to monitor	
	unauthorized access and the security audit log data are provided.	
	By satisfying the following objectives, P.FAX_OPT can be observed.	
	By O.FAX_SEC, the access to the internal network via public	
P.FAX_OPT	telephone line is disabled. This realizes P.FAX_OPT.	
	Since the data received from public telephone line is not sent to the	
	internal network, the internal network cannot be accessed.	

5. EXTENDED COMPONENTS DEFINITION

5.1. Extended Components

This ST conforms to CC Part 2 and CC Part 3, and there are no extended components which shall be defined.

6. SECURITY REQUIREMENTS

This chapter describes the security functional requirements, security assurance requirements, and security requirement rational.

The terms and phrases used in this chapter are defined below.

- Subject

Term/phrase	Definition
Key Operator Process	Operation at using Mailbox and Store Print with the
	user authentication of key operator succeeded.
SA Process	Operation at using Mailbox and Store Print with the
	user authentication of SA succeeded.
General User Process	Operation at using Mailbox and Store Print with the
	user authentication of general user succeeded.
Receiving information from	To receive the document data from the sender's
public telephone line	machine via public telephone line, as receiving FAX
	data.
Sending information to public	To send the document data to the destination via public
telephone line	telephone line according to the general user's
	instruction from the control panel or client PC, as
	sending FAX data.
Sending information to the	To send the Network Scan data or the data received by
internal network-	internet FAX to the destination, a client PC, within the
	internal network.
Receiving information from the	To receive the print data or the Direct FAX (with local
internal network.	authentication only) /Internet FAX data from the
	sender, a client PC, within the internal network.

- Object

Term/phrase	Definition
Mailbox	A logical box created in the MFD internal HDD.
	Mailbox can store the scanned document data or the
	document data received via Fax, categorizing by users
	and senders. Mailbox is categorized into Personal
	Mailbox and Shared Mailbox.
Personal Mailbox	The Mailbox privately used by a general user. Each
	user can create his/her own Personal Mailbox.
Shared Mailbox	The Mailbox shared by any general user. Key operator
	can create the Shared Mailbox.
Store Print	A print function in which bitmap data (decomposed
	print data) is temporarily stored in the MFD internal

	HDD and then printed out according to the
	authenticated general user's instruction from the
	control panel.
Used document data stored in the	The remaining data in the MFD internal HDD even
internal HDD	after deletion. The document data is first stored into the
	internal HDD, used, and then only its file is deleted.
Document data	Document data means all the image data transmitted
	across the MFD when any of copy, print, scan or FAX
	functions is operated by a general user.
Security Audit Log	The chronologically recorded data of important events
	of TOE. The events such as device failure,
	configuration change, and user operation are recorded
	based on when and who caused what event and its
	result.

- Operation

Term/phrase	Definition
Delivery	MFD receives the data from public telephone line for
	FAX function.
Modify of behavior	To change the settings of the following information:
	- User Authentication(Local, Remote)
	- Store Print(Save or Deletion of login failure job))
	- Internal Network Data Protection(Certificate and
	encryption type)
	- Hard Disk Data Overwrite(number of overwrite, data
	of overwrite, schedule of image overwrite)
Modify	Changes of TSF data and security attributes.

- Data

Term/phrase	Definition
Data on public telephone line	The data which flows on public telephone line for FAX
	communication.

- Security attributes

Term/phrase	Definition
General User Role	Indicates the authority required for general user to use
	TOE.
SA Role	Indicates the authority required for SA to use TOE.
Key Operator Role	Indicates the authority required for key operator to use
	TOE.
General User identity	User ID and password used to authenticate and identify

	general user.
SA identity	User ID and password used to authenticate and identify
	SA.
Key Operator identity	User ID and password used to authenticate and identify
	key operator.
Owner identity of Personal	Data on each Mailbox, incl. permitted user, box name,
Mailbox (Personal, Shared)	password, conditions for deleting documents, etc.
Owner identity of Store Print area	Data on Private Print, incl. user ID, password,
	measures to be taken at authentication failure, etc.

- Entity outside TOE

Term/phrase	Definition
System Administrator	This term covers both key operator and SA.
Key Operator	An authorized user who manages MFD maintenance
	and makes TOE security function settings.
System Administrator Privilege	The user(s) who manage MFD maintenance and
(SA)	configure TOE security functions. SA can be
	created/registered by key operator or the other SA who
	is already registered.
General User	Any person who uses copy, scan, FAX, and print
	functions of MFD.

- Other terminology

Term/phrase	Definition
The Fuji Xerox's standard	The Fuji Xerox's standard algorithm to generate a
method, FXOSENC	cryptographic key. This is used when MFD is booted.
AES	The FIPS-standard encryption algorithm used for
	encryption/decryption of Hard Disk data.
Access denial due to	When the defined number of unsuccessful
authentication failure of system	authentication attempts with system administrator ID
administrator ID	has been met, the control panel does not accept any
	operation except power cycle, and the web browser
	does not accept authentication operation until the MFD
	main unit is powered off/on.
Data on use of password entered	The data on whether to enable/disable the use of
from MFD control panel in user	password to be entered from MFD control panel in user
authentication	authentication. Included in the TOE setting data.
Data on ID of key operator	ID data for key operator authentication. Included in the
	TOE setting data.
Data on password of key operator	Password data for key operator authentication.
	Included in the TOE setting data.

Data on ID of SA	ID data for SA authentication. Included in the TOE
	setting data.
Data on password of SA	Password data for SA authentication. Included in the
	TOE setting data.
Data on ID of General User	ID data for general user authentication. Included in the
	TOE setting data.
Data on password of General User	Password data for general user authentication. Included
	in the TOE setting data.
Data on access denial due to	The data on whether to enable/disable access denial
authentication failures of system	due to authentication failure of system administrator
administrator	ID. It also incorporates the data on the allowable
	number of the failures before access denial. Included in
	the TOE setting data.
Data on Security Audit Log	The data on whether to enable/disable the function to
	trace/ record the important events of TOE such as
	device failure, configuration change, and user
	operation, based on when and who operated what
	function.
Data on User Authentication	The data on whether to enable/disable the
	authentication function using the data on user
	authentication for using copy, scan, FAX, and print
	functions of MFD. It also incorporates the data on the
	setting.
Data on Internal Network Data	The data on whether to enable/disable the general
Protection	encryption communication protocols to protect the
	communication data on the internal network such as
	document data, security audit log data, and TOE setting
	data. It also incorporates the data on the setting.
Data on Customer Engineer	The data on whether to enable/disable Customer
Operation Restriction-	Engineer Operation Restriction. Included in the TOE
	setting data.
Data on Hard Disk Data	The data on whether to enable/disable the functions
Encryption	related to Hard Disk Data Encryption. It also
	incorporates the data on the encryption seed key.
	Included in the TOE setting data.

Data and Hand Diala Data	The date of the decrease 11 / 12 - 11 - 4 - 6 - 6 - 6 - 6
Data on Hard Disk Data	The data on whether to enable/disable the functions
Overwrite	related to Hard Disk Data Overwrite. It also
	incorporates the data on the number of pass (overwrite
	procedure).
	The data on whether to enable/disable the functions
	related to scheduled image overwrite. It also
	incorporates the data on the deletion Time/Date.
	Included in the TOE setting data.
Data on date and time	The horologe information to manage log. Included in
	the TOE setting data.
Public telephone line	The line/network on which the data flows for FAX
	communication.
System Administrator mode	An operation mode that enables a system administrator
	to refer to and rewrite TOE setting for device operation
	and that for security functions according to the
	operational environment. This mode is distinguished
	from the operation mode that enables a general user to
	use the MFD functions.
Certificate	Defined in the X.509 which is recommended by ITU-T.
	The data for user authentication (name, identification
	name, organization where he/she belongs to, etc.),
	public key, expiry date, serial number, signature, etc.
Print Driver	Software to convert the data on a general user client
	into print data written in page description language
	(PDL), a readable format for MFD. Used on the user
	client.
FAX Driver	Software for Direct FAX (with local authentication
	only) function, which enables a general user to fax data
	to the destination directly from a general user client
	through MFD. The user can send the FAX data just as
	printing.
Network Scan Utility	Software for a general user client to retrieve the
	document data stored in Mailbox of MFD.
	I .

6.1. Security Functional Requirements

Security functional requirements which the TOE offers are described below. The security functional requirements are based on the class and component which are specified by the [CC part 2].

6.1.1. Class FAU: Security audit

(1) FAU_GEN.1 Audit data generation Hierarchical to: No other components.

Dependencies: FPT STM.1 Reliable time stamps

FAU_GEN.1.1 The TSF shall be able to generate an audit record of the following auditable events:

- a) Start-up and shutdown of the audit functions;
- b) All auditable events for the [selection, choose one of: minimum, basic, detailed, not specified] level of audit; and
- c) [assignment: other specifically defined auditable events].

[selection, choose one of: minimum, basic, detailed, not specified]

- not specified

[assignment: other specifically defined auditable events]

- the actions to be audited (defined by CC) and the corresponding auditable events (events to be recorded as execution log) of TOE.

Showing Table 12

Table 12: Auditable Events of TOE and Individually Defined Auditable Events

Functional	Actions to be audited (defined by CC)	Auditable events of
Requirements		TOE
FAU_GEN.1	None	-
FAU_SAR.1	a) Basic: Reading of information from the audit	Basic: Successful
	records.	download of audit log
		data.
FAU_SAR.2	a) Basic: Unsuccessful attempts to read information	Basic: Unsuccessful
	from the audit records.	download of audit log
		data.
FAU_STG.1	None	-
FAU_STG.4	a) Basic: Actions taken due to the audit storage	None
	failure.	
FCS_CKM.1	a) Minimal: Success and failure of the activity.	None
	b) Basic: The object attribute(s), and object value(s)	
	excluding any sensitive information (e.g. secret or	
	private keys).	

ECC. COD 1	a) Minimal, Cuasass and failure, and the time of	None
FCS_COP.1	a) Minimal: Success and failure, and the type of	None
	cryptographic operation.	
	b) Basic: Any applicable cryptographic mode(s) of	
EDD AGG 1	operation, subject attributes and object attributes.	
FDP_ACC.1	None	
FDP_ACF.1	a) Minimal: Successful requests to perform an	Basic: Creation/deletion
	operation on an object covered by the SFP.	of Mailbox.
	b) Basic: All requests to perform an operation on an	User name, job
	object covered by the SFP.	information, and
	c) Detailed: The specific security attributes used in	success/failure
	making an access check.	regarding access to
		Mailbox and execution
		of Store Print.
FDP_IFC.1	None	-
FDP_IFF.1	a) Minimal: Decisions to permit requested	None
	information flows.	
	b) Basic: All decisions on requests for information	
	flow.	
	c) Detailed: The specific security attributes used in	
	making an information flow enforcement decision.	
	d) Detailed: Some specific subsets of the	
	information that has flowed based upon policy	
	goals (e.g. auditing of downgraded material).	
FDP_RIP.1	None	-
FIA_AFL.1	a) Minimal: the reaching of the threshold for the	<minimal></minimal>
	unsuccessful authentication attempts and the actions	Continuous
	(e.g. disabling of a terminal) taken and the	authentication failures.
	subsequent, if appropriate, restoration to the normal	
	state (e.g. re-enabling of a terminal).	
FIA_ATD.1	None	-
FIA_UAU.2	a) Minimal: Unsuccessful use of the authentication	<minimal></minimal>
	mechanism;	Continuous
	b) Basic: All use of the authentication mechanism.	authentication failures.
FIA_UAU.7	None	-
FIA_UID.2	a) Minimal: Unsuccessful use of the user	<minimal></minimal>
	identification mechanism, including the user	Continuous
	identity provided;	authentication failures.
	b) Basic: All use of the user identification	·
	mechanism, including the user identity provided.	
FIA_USB.1	a) Minimal: Unsuccessful binding of user security	<minimal></minimal>
_ ·	attributes to a subject (e.g. creation of a subject).	Continuous
<u> </u>		

	b) Basic: Success and failure of binding of user security attributes to a subject (e.g. success or failure to create a subject).	authentication failures.
FMT_MOF.1	a) Basic: All modifications in the behavior of the functions in the TSF.	<basic> Changes in security function configuration.</basic>
FMT_MSA.1	a) Basic: All modifications of the values of security attributes.	<basic> Creation/deletion of Mailbox. User name, job information, and success/failure regarding access to Mailbox and execution of Store Print.</basic>
FMT_MSA.3	a) Basic: Modifications of the default setting of permissive or restrictive rules.b) Basic: All modifications of the initial values of security attributes.	<individually auditable="" defined="" events=""> Successful/unsuccessful authentication of system administrator.</individually>
FMT_MTD.1.	a) Basic: All modifications to the values of TSF data.	<individually auditable="" defined="" events=""> Changes in security function configuration.</individually>
FMT_SMF.1	a) Minimal: Use of the management functions.	<individually auditable="" defined="" events=""> Successful/unsuccessful authentication of system administrator.</individually>
FMT_SMR.1	a) Minimal: modifications to the group of users that are part of a role;b) Detailed: every use of the rights of a role.	<pre><individually auditable="" defined="" events=""> Successful/unsuccessful authentication of system administrator.</individually></pre>
FPT_STM.1	a) Minimal: changes to the time;b) Detailed: providing a timestamp.	<pre><minimal> Changes in time setting.</minimal></pre>
FTP_TRP.1	a) Minimal: Failures of the trusted path functions.b) Minimal: Identification of the user associated with all trusted path failures, if available.c) Basic: All attempted uses of the trusted path functions.	<individually auditable="" defined="" events=""> Creation/deletion of certificates.</individually>

d) Basic: Identification of the user associated with all trusted path invocations, if available.

FAU_GEN.1.2 The TSF shall record within each audit record at least the following information:

- a) Date and time of the event, type of event, subject identity (if applicable), and the outcome (success or failure) of the event; and
- b) For each audit event type, based on the auditable event definitions of the functional components included in the PP/ST, [assignment: other audit relevant information].

[assignment: other audit relevant information].

- none

(2) FAU_SAR.1: Audit review

Hierarchical to: No other components.

Dependencies: FAU_GEN.1 Audit data generation

FAU_SAR.1.1 The TSF shall provide [assignment: authorized users] with the capability

to read [assignment: list of audit information] from the audit records.

FAU_SAR.1.2 The TSF shall provide the audit records in a manner suitable for the user

to interpret the information.

[assignment: authorized users]

- system administrator

[assignment: list of audit information]

- all log information

FAU_SAR.1.2 The TSF shall provide the audit records in a manner suitable for the user

to interpret the information.

(3) FAU_SAR.2 Restricted audit review

Hierarchical to: No other components.

Dependencies: FAU_SAR.1 Audit review

FAU_SAR.2.1 The TSF shall prohibit all users read access to the audit records, except

those users that have been granted explicit read-access.

(4) FAU_STG.1 Protected audit trail storage

Hierarchical to: No other components.

Dependencies: FAU_GEN.1 Audit data generation

FAU_STG.1.1 The TSF shall protect the stored audit records in the audit trail from

unauthorized deletion.

FAU_STG.1.2 The TSF shall be able to [selection, choose one of: prevent, detect]

unauthorized modifications to the stored audit records in the audit trail.

[selection, choose one of: prevent, detect]

- prevent

(5) FAU_STG.4 Prevention of audit data loss

Hierarchical to: FAU_STG.3 Action in case of possible audit data loss

Dependencies: FAU_STG.1 Protected audit trail storage

FAU_STG.4.1 The TSF shall [selection, choose one of: "ignore audited events",

"prevent audited events, except those taken by the authorized user with

special rights", "overwrite the oldest stored audit records"] and

[assignment: other actions to be taken in case of audit storage failure] if

the audit trail is full.

[selection, choose one of: "ignore audited events", "prevent audited events, except those taken by the authorized user with special rights",

"overwrite the oldest stored audit records"]

- overwrite the oldest stored audit records

[assignment: other actions to be taken in case of audit storage failure]

- no other actions to be taken

6.1.2. Class FCS: Cryptographic support

(1) FCS_CKM.1 Cryptographic key generation

Hierarchical to: No other components

Dependencies: [FCS_CKM.2 Cryptographic key distribution, or

FCS_COP.1 Cryptographic operation]

FCS_CKM.4 Cryptographic key destruction

FCS_CKM.1.1 TSF shall generate cryptographic keys in accordance with a specified

cryptographic key generation algorithm [assignment: cryptographic key generation algorithm] and specified cryptographic key sizes [assignment: cryptographic key sizes] that meet the following: [assignment: list of

standards].

[assignment: list of standards]

- none

[assignment: cryptographic key generation algorithm]

- the Fuji Xerox's standard method, FXOSENC

[assignment: cryptographic key sizes]

- 128bits

(2) FCS_COP.1 Cryptographic operation

Hierarchical to: No other components

Dependencies: [FDP_ITC.1 Import of user data without security attributes, or

FDP_ITC.2 Import of user data with security attributes, or

FCS_CKM.1 Cryptographic key generation] FCS_CKM.4 Cryptographic key destruction

FCS_COP.1.1 The TSF shall perform [assignment: list of cryptographic operations] in

accordance with a specified cryptographic algorithm [assignment: cryptographic algorithm] and cryptographic key sizes [assignment: cryptographic key sizes] that meet the following: [assignment: list of

standards].

[assignment: list of standards]

- FIPS PUB 197

[assignment: cryptographic algorithm]

- AES

[assignment: cryptographic key sizes]

- 128bits

[assignment: list of cryptographic operations]

- encryption of the document data and security audit log data to be stored in the internal HDD and decryption of the document data and

security audit log data retrieved from the internal HDD.

6.1.3. Class FDP: User data protection

(1) FDP_ACC.1 Subset access control

Hierarchical to: No other components.

Dependencies: FDP_ACF.1 Security attribute based access control

FDP_ACC.1.1 The TSF shall enforce the [assignment: access control SFP] on

[assignment: list of subjects, objects, and operations among subjects and

objects covered by the SFP].

[assignment: access control SFP]

- MFD access control SFP [assignment: list of subjects, objects, and operations among subjects and objects covered by the SFP].

- subjects, objects, and operations between subjects and objects listed in Table 13

Table 13: Operations between Subjects and Objects Covered by MFD Access Control SFP

Subject	Object	Operation
Key operator process	Mailbox	Creation of Personal Mailbox
		Deletion of Personal Mailbox
		Creation of Shared Mailbox
		Deletion of Shared Mailbox
		Deletion of all document data
		Retrieval of all document data
	Store Print	Deletion of all document data
		Retrieval of all document data
SA process	Mailbox	Creation of Personal Mailbox
		Deletion of Personal Mailbox
		Deletion of all document data
		Retrieval of all document data
	Store Print	Deletion of all document data
		Retrieval of all document data
General user process	Mailbox	Creation of Personal Mailbox
		Deletion of Personal Mailbox
		Deletion of all document data
		Retrieval of all document data
	Store Print	Deletion of document data
		Retrieval of document data

(2) FDP_ACF.1 Security attribute based access control

Hierarchical to: No other components.

Dependencies: FDP_ACC.1 Subset access control

FMT_MSA.3 Static attribute initialization

FDP_ACF.1.1 The TSF shall enforce the [assignment: access control SFP] to objects

based on the following: [assignment: list of subjects and objects controlled under the indicated SFP, and for each, the SFP-relevant

security attributes, or named groups of SFP-relevant security attributes].

[assignment: access control SFP]

- MFD access control SFP

[assignment: list of subjects and objects controlled under the indicated SFP, and for each, the SFP-relevant security attributes, or named groups of SFP-relevant security attributes].

- general user identity corresponding to the general user process, SA identity corresponding to the SA process, Key operator identity corresponding to the Key operator process,
- owner identity corresponding to each Mailbox, owner identity corresponding to each Store Print area

FDP_ACF.1.2

The TSF shall enforce the following rules to determine if an operation among controlled subjects and controlled objects is allowed: [assignment: rules governing access among controlled subjects and controlled objects using controlled operations on controlled objects].

[assignment: rules governing access among controlled subjects and controlled objects using controlled operations on controlled objects]. - the rules, shown in Table 14, for controlling the access of the

controlled subjects to the controlled objects for the controlled operations

Table 14: Rules for Access Control

Rules for Mailbox Operation in the General User Process and SA Process

- Creation of Personal Mailbox

In the general user process and SA process to create Personal Mailbox, the Personal Mailbox in which general user identity and SA identity are set as its owner is created.

- Deletion of Personal Mailbox
 - When the general user identity and SA identity of the general user process and SA process match the owner identity of Personal Mailbox, deletion of the corresponding Personal Mailbox is allowed.
- Retrieval and deletion of document data in Personal Mailbox

 When the general user identity and SA identity of the general user process and SA process match the owner identity of Mailbox, retrieval and deletion of the document data inside are allowed.
- Retrieval, and deletion of document data in Shared Mailbox Retrieval and deletion of document data in Shared Mailbox are allowed.

Rules for Store Print Operation in the General User Process and SA Process

- Deletion and retrieval of document data

When the general user identity and SA identity of the general user process and SA process match the owner identity of Store Print area, retrieval and deletion of the document data inside are allowed. When the document data is deleted, the

corresponding Store Print area is also deleted.

Mailbox Operation in the Key Operator Process

- Creation and Deletion of Shared Mailbox
In the key operator process, creation and deletion of Shared Mailbox are allowed.

FDP_ACF.1.3 The TSF shall explicitly authorize access of subjects to objects based on the following additional rules: [assignment: rules, based on security attributes, that explicitly authorize access of subjects to objects].

[assignment: rules, based on security attributes, that explicitly authorise access of subjects to objects].

- the rules, shown in Table 15 for explicitly authorizing access of the subject to an object based on security attributes.

Table 15: Rules for Explicit Access Authorization

Rule for Mailbox Operation in the Key Operator Process

- In the key operator process, deletion of Personal and Shared Mailbox, deletion and retrieval of the document data inside are allowed.

Rule for Store Print Operation in the Key Operator Process and SA Process

- In the key operator process and SA process, all operations regarding Store Print (i.e. storage, deletion, and retrieval of the document data inside) are allowed.

FDP_ACF.1.4 The TSF shall explicitly deny access of subjects to objects based on the [assignment: rules, based on security attributes, that explicitly deny access of subjects to objects].

[assignment: rules, based on security attributes, that explicitly deny access of subjects to objects].

- no rules to explicitly deny the access

(3) FDP IFC.1 Subset information flow control

Hierarchical to: No other components

Dependencies: FDP_IFF.1 Simple security attributes

FDP_IFC.1.1 The TSF shall enforce the [assignment: information flow control SFP] on [assignment: list of subjects, information, and operations that cause controlled information to flow to and from controlled subjects covered by the SFP].

[assignment: list of subjects, information, and operations that cause controlled information to flow to and from controlled subjects covered

by the SFP]

- subjects, information, and operations to cause the information flow, listed in Table 16.

Table 16: Subjects, Information, and Operations to cause the information flow

Subject	Information	Operation
Receiving information from	Data on public	Delivery
public telephone line	telephone line	
Sending information to the		
internal network		

[assignment: information flow control SFP]

- FAX information flow control SFP

(4) FDP_IFF.1 Simple security attributes

Hierarchical to: No other components

Dependencies: FDP_IFC.1 Subset information flow control

FMT_MSA.3 Static attribute initialization

FDP_IFF.1.1

The TSF shall enforce the [assignment: information flow control SFP] based on the following types of subject and information security attributes: [assignment: list of subjects and information controlled under the indicated SFP, and for each, the security attributes].

[assignment: information flow control SFP]

- FAX information flow control SFP

[assignment: list of subjects and information controlled under the indicated SFP, and for each, the security attributes]

- none. (Sending information to public telephone line, receiving information from the internal network, and the corresponding data on the public telephone line are not controlled under the FAX information flow control SFP).

FDP_IFF.1.2

The TSF shall permit an information flow between a controlled subject and controlled information via a controlled operation if the following rules hold: [assignment: for each operation, the security attribute-based relationship that must hold between subject and information security attributes].

[assignment: for each operation, the security attribute-based relationship that must hold between subject and information security attributes]

- the data received from public telephone line must not be sent to the internal network at any case

FDP_IFF.1.3 The TSF shall enforce the [assignment: additional information flow

control SFP rules].

[assignment: additional information flow control SFP rules]

- none.

FDP_IFF.1.4 The TSF shall explicitly authorize an information flow based on the

following rules: [assignment: rules, based on security attributes, that

explicitly authorize information flows].

[assignment: rules, based on security attributes, that explicitly authorize

information flows]

- none.

FDP_IFF.1.5 The TSF shall explicitly deny an information flow based on the

following rules: [assignment: rules, based on security attributes, that

explicitly deny information flows].

[assignment: rules, based on security attributes, that explicitly deny

information flows].

- none.

(5) FDP_RIP.1 Subset residual information protection

Hierarchical to: No other components

Dependencies: No dependencies

FDP_RIP.1.1 The TSF shall ensure that any previous information content of a resource

is made unavailable upon the [selection: allocation of the resource to, deallocation of the resource from] the following objects: [assignment:

list of objects].

[assignment: list of objects]

- used document data stored in the internal HDD

[selection: allocation of the resource to, deallocation of the resource

from]

- deallocation of the resource from

6.1.4. Class FIA: Identification and authentication

(1) FIA_AFL.1(1) Authentication failure handling

Hierarchical to: No other components

Dependencies: FIA_UAU.1 Timing of authentication

FIA_AFL.1.1(1) The TSF shall detect when [selection: [assignment: positive integer

number], an administrator configurable positive integer within

[assignment: range of acceptable values]] unsuccessful authentication attempts occur related to [assignment: list of authentication events].

[assignment: list of authentication events]

- key operator authentication

[selection: [assignment: positive integer number] , an administrator configurable positive integer within [assignment: range of acceptable values]

- [assignment: positive integer number][assignment: positive integer number]

- 5

FIA_AFL.1.2 (1) When the defined number of unsuccessful authentication attempts has

been [selection: met, surpassed], the TSF shall [assignment: list of

actions].

[selection: met, surpassed]

- met

[assignment: list of actions]

- never allow the control panel to accept any operation except power cycle. Web browser is also inhibited from accepting authentication

operation until the main unit is cycled.

(2) FIA_AFL.1(2) Authentication failure handling

Hierarchical to: No other components

Dependencies: FIA_UAU.1 Timing of authentication

FIA_AFL.1.1(2) The TSF shall detect when [selection: [assignment: positive integer

number], an administrator configurable positive integer within

[assignment: range of acceptable values]] unsuccessful authentication attempts occur related to [assignment: list of authentication events].

[assignment: list of authentication events]

- SA authentication (with local authentication)

[selection: [assignment: positive integer number] , an administrator configurable positive integer within [assignment: range of acceptable

values]

- [assignment: positive integer number][assignment: positive integer number]

- 5

FIA_AFL.1.2 (2)

When the defined number of unsuccessful authentication attempts has been [selection: met, surpassed], the TSF shall [assignment: list of actions].

[selection: met, surpassed]

- met

[assignment: list of actions]

- never allow the control panel to accept any operation except power cycle. Web browser is also inhibited from accepting authentication operation until the main unit is cycled.

(3) FIA AFL.1 (3)

Authentication failure handling

Hierarchical to:

No other components

Dependencies:

FIA_UAU.1 Timing of authentication

FIA_AFL.1.1 (3)

The TSF shall detect when [selection: [assignment: positive integer number], an administrator configurable positive integer within [assignment: range of acceptable values]] unsuccessful authentication attempts occur related to [assignment: list of authentication events].

[assignment: list of authentication events]

- general user authentication

[selection: [assignment: positive integer number] , an administrator configurable positive integer within [assignment: range of acceptable values]

- [assignment: positive integer number] [assignment: positive integer number]

- 1

FIA_AFL.1.2 (3)

When the defined number of unsuccessful authentication attempts has been [selection: met, surpassed], the TSF shall [assignment: list of actions].

[selection: met, surpassed]

- met

[assignment: list of actions]

- have the control panel to display the message of "authentication was failed" and to require reentry of the user information. The TSF shall also

have Web browser, and Network Scan Utility (with local authentication only) to reenter the user information

(4) FIA_AFL.1 (4) Authentication failure handling

Hierarchical to: No other components

Dependencies: FIA_UAU.1 Timing of authentication

FIA_AFL.1.1 (4) The TSF shall detect when [selection: [assignment: positive integer

number], an administrator configurable positive integer within

[assignment: range of acceptable values]] unsuccessful authentication attempts occur related to [assignment: list of authentication events].

[assignment: list of authentication events]

- SA authentication (with remote authentication)

[selection: [assignment: positive integer number] , an administrator configurable positive integer within [assignment: range of acceptable values]

- [assignment: positive integer number] [assignment: positive integer number]

- 1

FIA AFL.1.2 (4) When the

When the defined number of unsuccessful authentication attempts has been [selection: met, surpassed], the TSF shall [assignment: list of actions].

[selection: met, surpassed]

- met

[assignment: list of actions]

- have the control panel to display the message of "authentication was failed" and to require reentry of the user information. The TSF shall also have Web browser to reenter the user information

(5) FIA_ATD.1 User attribute definition

Hierarchical to: No other components.

Dependencies: No dependencies.

FIA_ATD.1.1 The TSF shall maintain the following list of security attributes belonging to individual users: [assignment: list of security attributes].

[assignment: list of security attributes].

- Key Operator Role

- SA Role

- General User Role

(6) FIA_UAU.2 User authentication before any action Hierarchical to: FIA_UAU.1 Timing of authentication

Dependencies: FIA_UID.1 Timing of identification

FIA_UAU.2.1 The TSF shall require each user to be successfully authenticated before

allowing any other TSF-mediated actions on behalf of that user.

(7) FIA_UAU.7 Protected authentication feedback

Hierarchical to: No other components

Dependencies: FIA_UAU.1 Timing of authentication

FIA_UAU.7.1 The TSF shall provide only [assignment: list of feedback] to the user

while the authentication is in progress.

[assignment: list of feedback]

- display of asterisks ("*") to hide the entered password characters

(8) FIA_UID.2 User identification before any action

Hierarchical to: FIA_UID.1 Timing of identification

Dependencies: No dependencies

FIA_UID.2.1 The TSF shall require each user to be successfully identified before

allowing any other TSF-mediated actions on behalf of that user.

(9) FIA_USB.1 User-subject binding Hierarchical to: No other components.

Dependencies: FIA_ATD.1 User attribute definition

FIA_USB.1.1 The TSF shall associate the following user security attributes with

subjects acting on the behalf of that user: [assignment: list of user

security attributes].

[assignment: list of user security attributes].

- Key Operator Role

- SA Role

- General User Role

FIA_USB.1.2 The TSF shall enforce the following rules on the initial association of

user security attributes with subjects acting on the behalf of users:

[assignment: rules for the initial association of attributes].

[assignment: rules for the initial association of attributes].

- none

FIA_USB.1.3

The TSF shall enforce the following rules governing changes to the user security attributes associated with subjects acting on the behalf of users: [assignment: rules for the changing of attributes].

[assignment: rules for the changing of attributes].

- none

6.1.5. Class FMT: Security management

(1) FMT_MOF.1 Management of security functions behavior

Hierarchical to: No other components

Dependencies: FMT_SMR.1 Security roles

FMT_SMF.1 Specification of Management Functions

FMT_MOF.1.1

The TSF shall restrict the ability to [selection: determine the behavior of, disable, enable, modify the behavior of] the functions [assignment: list of functions] to [assignment: the authorized identified roles].

[selection: determine the behavior of, disable, enable, modify the behavior of]

- enable, disable, or modify the behavior of

[assignment: list of functions] - for security listed in Table 17

[assignment: the authorized identified roles]

- the roles listed in Table 17

Table 17: List of Security Functions

Security Functions	enable, disable,	Role
	or modify the	
	behavior of	
Use of password entered from MFD control	enable, disable	Key operator, SA
panel in user authentication		
Access denial due to authentication failure	enable, disable	Key operator, SA
of system administrator ID		
User Authentication	enable, disable,	Key operator, SA
	modify	
Security Audit Log	enable, disable	Key operator, SA
Store Print	enable, disable,	Kay anaratar SA
Store 1 rtitt	modify	Key operator, SA

Internal Network Data Protection	enable, disable, modify	Key operator, SA
Customer Engineer Operation Restriction	enable, disable	Key operator, SA
Hard Disk Data Encryption	enable, disable	Key operator, SA
Hard Disk Data Overwrite	enable, disable, modify	Key operator, SA

(2) FMT_MSA.1 Management of security attributes

Hierarchical to: No other components.

Dependencies: [FDP_ACC.1 Subset access control, or

FDP_IFC.1 Subset information flow control]

FMT_SMR.1 Security roles

FMT_SMF.1 Specification of Management Functions

FMT_MSA.1.1 The TSF shall enforce the [assignment: access control SFP(s),

information flow control SFP(s)] to restrict the ability to [selection: change default, query, modify, delete, [assignment: other operations]] the security attributes [assignment: list of security attributes] to [assignment: $\frac{1}{2}$] to [assignment: $\frac{1}{2}$]

the authorized identified roles].

[assignment: access control SFP(s), information flow control SFP(s)]

- MFD access control SFP to

[selection: change default, query, modify, delete, [assignment: other operations]]

- query, modify, delete,[assignment: other operations]

[assignment: other operations]

- create

[assignment: list of security attributes]

 $\hbox{-}\textit{user identity}, \textit{Mailbox owner identity}, \textit{and Store Print owner identity}$

 $[assignment: the \ authorized \ identified \ roles].$

- the operations and roles listed in Table 18

Table 18: Security Attributes and Authorized Roles

Security Attribute	query, delete, modify,	Role
	create	
Key operator identity	modify	Key operator
SA identity (with local authentication	query, modify delete,	Key operator, SA
only)	create	
General user identity (with local	query, modify delete,	Key operator, SA
authentication only)	create	

Mailbox owner identity	query, delete, create	General user , SA
(Personal Mailbox)		
All Mailbox owner identity	query, delete, create	Key operator
(All of Personal Mailbox)		
Mailbox owner identity	query, delete, create	Key operator
(Shared Mailbox)		
Store Print owner identity	query, delete	Key operator,
		SA , General user
All Store Print owner identity	query, delete	Key operator, SA

(3) FMT MSA.3 Static attribute initialization

Hierarchical to: No other components.

Dependencies: FMT_MSA.1 Management of security attributes

FMT_SMR.1 Security roles

FMT_MSA.3.1 The TSF shall enforce the [assignment: access control SFP, information

flow control SFP] to provide [selection, choose one of: restrictive, permissive, [assignment: other property]] default values for security

attributes that are used to enforce the SFP.

[assignment: access control SFP, information flow control SFP]

- MFD access control SFP

[selection, choose one of: restrictive, permissive, [assignment: other property]]

- choose one of: permissive, [assignment: other property]

[assignment: other property]]

-none

FMT_MSA.3.2 The TSF shall allow the [assignment: the authorized identified roles] to

specify alternative initial values to override the default values when an

object or information is created.

[assignment: the authorized identified roles]

- none

(4) FMT_MTD.1 Management of TSF data

Hierarchical to: No other components

Dependencies: FMT_SMR.1 Security roles

FMT_SMF.1 Specification of Management Functions

FMT_MTD.1.1 The TSF shall restrict the ability to [selection: change default, query,

modify, delete, clear, [assignment: other operations]] the [assignment: list of TSF data] to [assignment: the authorized identified roles].

[selection: change default, query, modify, delete, clear, [assignment: other operations]]

- query, modify, delete, [assignment: other operations]

[assignment: other operations]

- create

[assignment: list of TSF data] - TSF data listed in Table 19

[assignment: the authorized identified roles]. - the operations and roles listed in Table 19

Table 19: Operation of TSF Data

TSF Data	query, modify, delete, create	Role
Data on key operator ID	modify	Key operator
Data on key operator Password	modify	Key operator
Data on SA ID (with local	query, modify , delete,	Key operator, SA
authentication only)	create	
Data on SA Password (with local	modify	Key operator, SA
authentication only)		
Data on General user ID (with local	query, modify, delete,	Key operator, SA
authentication only)	create	
Data on General user Password (with	modify	Key operator,
local authentication only)		SA ,General user
Data on User Authentication	query, modify	Key operator, SA
Data on use of password entered from	query, modify	Key operator, SA
MFD control panel in user		
authentication		
Data on minimum password length of		V C A
user password (with local	query, modify	Key operator, SA
authentication only)		
Data on store print	query, modify	Key operator, SA
Data on Access denial due to	query, modify	Key operator, SA
authentication failure of system		
administrator		
Data on Security Audit Log	query, modify	Key operator, SA
Data on Internal Network Data	query, modify, delete	Key operator, SA
Protection		

Data on Customer Engineer Operation	query, modify	Key operator, SA
Restriction		
Data on Hard Disk Data Encryption	query, modify	Key operator, SA
Data on Hard Disk Data Overwrite	query, modify	Key operator, SA
Data on date and time	query, modify	Key operator, SA

(5) FMT_SMF.1 Specification of Management Functions

Hierarchical to: No other components

Dependencies: No dependencies

FMT_SMF.1.1 The TSF shall be capable of performing the following management

functions: [assignment: list of management functions to be provided by

the TSF].

[assignment: list of management functions to be provided by the TSF]

- Security Management Functions listed in Table 20

Table 20: Security Management Functions Provided by TSF

Functional requirements	Management items defined by CC	Management functions of TOE
FAU_GEN.1	There are no management activities	Management of data on
	foreseen.	Security Audit Log
FAU_SAR.1	a) maintenance (deletion, modification, addition) of the group of users with read access right to the audit records.	Management of data on key operator (ID and password) Management of data on SA (ID and password) (with local authentication only)
FAU_SAR.2	None	-
FAU_STG.1	None	-
FAU_STG.4	a) maintenance (deletion, modification,	None
	addition) of actions to be taken in case of	Reason: The control
	audit storage failure.	parameter of audit log is fixed and is not managed.
FCS_CKM.1	None	-
FCS_COP.1	None	Management of data on Hard Disk Data Encryption
FDP_ACC.1	None	-
FDP_ACF.1	a) Managing the attributes used to make	Management of data on store
	explicit access or denial based decisions.	print
FDP_IFC.1	None	-
FDP_IFF.1	a) Managing the attributes used to make	None
	explicit access based decisions.	Reason: Access is restricted and does not need to be managed.
FDP_RIP.1	a) The choice of when to perform residual	Management of data on
	information protection (i.e. upon allocation or deallocation) could be made	Hard Disk Data Overwrite

	configurable within the TOE.	
FIA_AFL.1	a) Management of the threshold for unsuccessful authentication attempts;b) Management of actions to be taken in the event of an authentication failure.	Management of allowable number of system administrator's authentication failures Management of Denial of machine operation
FIA_ATD.1	a) if so indicated in the assignment, the authorized administrator might be able to define additional security attributes for users.	None Reason: there are no additional security attributes and is not managed.
FIA_UAU.2	a) Management of the authentication data by an administrator;b) Management of the authentication data by the user associated with this data.	Management of Data on use of password entered from MFD control panel in user authentication Management of data on key operator (ID and password) Management of data on SA (ID and password) (with local authentication only) Management of Data on user authentication
FIA_UAU.7	None	-
FIA_UID.2	a) The management of the user identities.	Management of data on key operator (ID) Management of data on SA (ID) (with local authentication only) Management of Data on user authentication
FIA_USB.1	a) an authorized administrator can define default subject security attributes.b) an authorized administrator can change subject security attributes.	None Reason: action and security attributes is fixed and is not managed.
FMT_MOF.1	a) Managing the group of roles that can interact with the functions in the TSF;	Management of data on Customer Engineer Operation Restriction
FMT_MSA.1	a) managing the group of roles that can interact with the security attributes;b) management of rules by which security attributes inherit specified values.	None Reason: The role group is fixed and is not managed.
FMT_MSA.3	a) managing the group of roles that can specify initial values;b) managing the permissive or restrictive setting of default values for a given access control SFP;c) management of rules by which security attributes inherit specified values.	None Reason: The role group is only a system administrator and is not managed.

FMT_MTD.1.	a) Managing the group of roles that can interact with the TSF data.	Management of data on Customer Engineer Operation Restriction
FMT_SMF.1	None	-
FMT_SMR.1	a) Managing the group of users that are part of a role.	None Reason: The role group is fixed and is not managed
FPT_STM.1	a) management of the time.	Management of time and data.
FTP_TRP.1	a) Configuring the actions that require trusted path, if supported.	Management of Internal Network Data Protection.

(6) FMT_SMR.1 Security roles

Hierarchical to: No other components

Dependencies: FIA_UID.1 Timing of identification

FMT_SMR.1.1 The TSF shall maintain the roles [assignment: the authorized identified

roles].

[assignment: the authorized identified roles]

- key operator, SA, general user

FMT_SMR.1.2 The TSF shall be able to associate users with roles.

6.1.6. Class FPT: Protection of the TSF

(1) FPT_STM.1 Reliable time stamps
Hierarchical to: No other components.

Dependencies: No dependencies.

FPT_STM.1.1 The TSF shall be able to provide reliable time stamps.

6.1.7. Class FTP: Trusted path/channels

(1) FTP_TRP.1 Trusted path

Hierarchical to: No other components.

Dependencies: No dependencies.

FTP_TRP.1.1 The TSF shall provide a communication path between itself and

[selection: remote, local] users that is logically distinct from other communication paths and provides assured identification of its end points and protection of the communicated data from [selection: modification, disclosure, [assignment: other types of integrity or

confidentiality violation]].

[selection: remote, local]

- remote

[selection: modification, disclosure, [assignment: other types of integrity or confidentiality violation]].

- modification, disclosure, [assignment: other types of integrity or confidentiality violation].

[assignment: other types of integrity or confidentiality violation]

none

FTP_TRP.1.2 The TSF shall permit [selection: the TSF, local users, remote users] to initiate communication via the trusted path.

[selection: the TSF, local users, remote users]

- remote users

FTP_TRP.1.3 The TSF shall require the use of the trusted path for [selection: initial user authentication, [assignment: other services for which trusted path is required]].

[selection: initial user authentication, [assignment: other services for which trusted path is required]].

- TOE communication service via Web, communication service for print driver, communication service for FAX driver, communication service for network utility, communication service for other services which require trusted path

6.2. Security Assurance Requirements

The requirements for the TOE security assurance are described in Table 21.

The evaluation assurance level of TOE is EAL3. All the requirement components for assurance have quoted directly the component of EAL3 specified by [the CC part 3].

Table 21: EAL3 Assurance Requirements

Assurance Requirements	Assurance Component Name		
Class ADV: Develo	pment		
ADV_ARC.1	Security architecture description		
ADV_FSP.3	Functional specification with complete summary		
ADV_TDS.2	Architectural design		
Class AGD:	Guidance documents		
AGD_OPE.1	Operational user guidance		
AGD_PRE.1	Preparative procedures		
Class ALC: Life-cycl	e support		
ALC_CMC.3	Authorization controls		
ALC_CMS.3	Implementation representation CM coverage		
ALC_DEL.1	Delivery procedures		
ALC_DVS.1	Identification of security measures		
ALC_LCD.1	Developer defined life-cycle model		
Class ASE: Security Target evaluation			
ASE_CCL.1	Conformance claims		
ASE_ECD.1	Extended components definition		
ASE_INT.1	ST introduction		
ASE_OBJ.2	Security objectives		
ASE_REQ.2	Derived security requirements		
ASE_SPD.1	Security problem definition		
ASE_TSS.1	TOE summary specification		
Class ATE: Tests			
ATE_COV.2	Analysis of coverage		
ATE_DPT.1	Testing: basic design		
ATE_FUN.1	Functional testing		
ATE_IND.2	Independent testing - sample		
Class AVA: Vulnerability assessment			
AVA_VAN.2	Vulnerability analysis		

6.3. Security Requirement Rationale

6.3.1. Security Functional Requirements Rationale

Table 22 lists the correspondences between security functional requirements and security objectives. As shown in this table, each security objective supports at least one TOE security functional requirement. Table 23 shows the rationale demonstrating that each security objective is assured by TOE security functional requirements.

Table 22: Correspondences between Security Functional Requirements and Security Objectives

Security Objectives Security Functional Requirements	O.AUDITS	O.CIPHER	O.COMM_SEC	O.FAX_SEC	O.MANAGE	O.RESIDUAL	O.RESTRICT	O.USER
FAU_GEN.1	√							
FAU_SAR.1	✓							
FAU_SAR.2	✓							
FAU_STG.1	✓							
FAU_STG.4	✓							
FCS_CKM.1		√						
FCS_COP.1		✓						
FDP_ACC.1								✓
FDP_ACF.1								✓
FDP_IFC.1				✓				
FDP_IFF.1				✓				
FDP_RIP.1						✓		
FIA_AFL.1 (1)					✓		✓	✓
FIA_AFL.1 (2)					✓		✓	✓
FIA_AFL.1 (3)							✓	✓
FIA_AFL.1 (4)							✓	✓
FIA_ATD.1								✓
FIA_UAU.2					✓		✓	✓
FIA_UAU.7					✓		✓	✓
FIA_UID.2					✓		✓	✓
FIA_USB.1								✓
FMT_MOF.1					✓			
FMT_MSA.1								✓
FMT_MSA.3								✓
FMT_MTD.1					✓			✓

Security Objectives Security Functional	O.AUDITS	O.CIPHER	O.COMM_SEC	O.FAX_SEC	O.MANAGE	O.RESIDUAL	O.RESTRICT	O.USER
Requirements								
FMT_SMF.1					✓			
FMT_SMR.1					✓			✓
FPT_STM.1	✓							
FTP_TRP.1			✓					

Table 23: Security Objectives to SFR Rationale

Security Objectives	Security Functional Requirements Rationale
O.AUDITS	O. AUDITS is an objective that provides Security Audit Log and its log data. By satisfying the following security objectives, O.AUDITS can be realized. By FAU_GEN.1, the security audit log data is generated for the auditable events: (However, audit is unnecessary for the following functional requirements for each reason.) - FAU_STG.4: The total number of audit log data events is fixed. The data are stored and updated automatically. - FCS_CKM.1, FSC_COP.1: An encryption failure is monitored as job status. - FDP_IFF.1: The flow is fixed. No event is to be monitored. By FAU_SAR.1, the authorized system administrator can read the security audit log data from an audit log file. By FAU_SAR.2, only the authorized system administrator can access the audit log.
O.AUDITS	security audit log data from an audit log file. By FAU_SAR.2, only the authorized system administrator can access the

Security Objectives	Security Functional Requirements Rationale
	O. CIPHER is an objective that encrypts the used document data in the
	internal HDD so that they cannot be analyzed even if retrieved.
	By satisfying the following security objectives, O.CIPHER can be
	realized.
O.CIPHER	By FCS_CKM.1, the cryptographic key is generated in accordance with
O.CIFTIEK	the specified cryptographic key size (128 bits).
	By FCS_COP.1, the document data and security audit log data to be
	stored into the internal HDD is encrypted and then decrypted when the
	data is read, in accordance with the determined cryptographic algorithm
	and cryptographic key size.
	O.COMM_SEC is an objective that protects the document data, security
	audit log data, and TOE setting data on the internal network from
	interception and alteration.
	By satisfying the following security objectives, O.COMM_SEC can be
	realized:
O.COMM_SEC	By FTP_TRP.1, a highly reliable communication path is provided
	through communication data encryption protocol so that the document
	data, security audit log data, and TOE setting data on the internal
	network between TOE and the remote can be protected from threats.
	Thus, the functional requirements related to this objective are surely
	conducted.
	O.FAX_SEC is an objective that prevents the unauthorized access to the
	internal network via public telephone line.
O EAV SEC	By satisfying the following security objectives, O.FAX_SEC can be realized:
O.FAX_SEC	By FDP_IFC.1 and FDP_IFF.1, the internal network to which the TOE is
	connected is prevented from being accessed via public telephone line
	from the communication path of TOE FAX modem.
	O. MANAGE is an objective that allows only an authenticated system
	administrator to access the system administrator mode for security
	function setting and inhibits a general user from accessing the TOE
	setting data. By satisfying the following security objectives,
	O.MANAGE can be realized:
	By FIA_AFL.1 (1), successive attacks are prevented because the power
O.MANAGE	needs to be cycled when the number of key operator authentication
	failures reaches the defined number of times.
1	By FIA_AFL.1(2), successive attacks are prevented because the power
	needs to be cycled when the number of SA authentication failures (at
	local authentication) reaches the defined number of times.
	By FIA_UAU.2 and FIA_UID2, user authentication is performed to

Security Objectives	Security Functional Requirements Rationale
	identify a proper system administrator or individual.
	By FIA_UAU.7, illicit leakage of the authentication information
	(password) is prevented because the authentication feedback is protected.
	By FMT_MOF.1, the person who enables/disables TOE security
	functions and makes functional settings is limited to system
	administrator.
	By FMT_MTD.1, the person who can make settings of TOE security
	functions is limited to system administrator. Thus, only system
	administrators can query and modify TSF data.
	By FMT_SMF.1, TOE security management functions are provided for
	system administrator.
	By FMT_SMR.1 (1), the role related to the security is limited to system
	administrator by maintaining the role of system administrator as a user
	who has special authority.
	Thus, the functional requirements related to this objective are surely
	conducted.
	O.RESIDUAL is an objective that disables the reproduction and recovery
	of the used document data in the internal HDD.
O.RESIDUAL	By satisfying the following security objective, O.RESIDUAL can be
O.RESIDUAL	realized:
	By FDP_RIP.1, the previous information of the used document data
	stored in the internal HDD is made unavailable.
	O.RESTRICT is an objective that offers the function to inhibit an
	unauthorized person from using the TOE.
	By satisfying the following security objectives, O.RESTRICT can be
	realized:
	By FIA_AFL.1 (1), successive attacks are prevented because the power
	needs to be cycled when the number of key operator authentication
	failures reaches the defined number of times.
	By FIA_AFL.1(2), successive attacks are prevented because the power
O.RESTRICT	needs to be cycled when the number of SA authentication failures (at
O.RESTRICT	local authentication) reaches the defined number of times.
	By FIA_AFL.1 (3), when general user authentication fails, "incorrect
	password" message is displayed, requesting password re-entry.
	By FIA_AFL.1 (4), when SA authentication fails (at remote
	authentication), "incorrect password" message is displayed, requesting
	password re-entry.
	By FIA_UIA.2 and FIA_UID.2, user authentication is performed to
	identify a proper general user and system administrator.
	By FIA_UAU.7, illicit leakage of the authentication information

Security Objectives	Security Functional Requirements Rationale
	(password) is prevented because the authentication feedback is protected.
	Thus, the functional requirements related to this objective are surely
	conducted.
	O.USER is an objective that identifies the TOE user and allows only the
	authorized user to store, retrieve, and delete the document data and to
	change password.
	By satisfying the following security objectives, O.USER can be realized:
	By FDP_ACC.1 and FDP_ACF.1, user authentication is performed. Only
	authorized user is allowed to operate the objects.
	By FIA_AFL.1 (1), successive attacks are prevented because the power
	needs to be cycled when the number of key operator authentication
	failures reaches the defined number of times.
	By FIA_AFL.1(2), successive attacks are prevented because the power
	needs to be cycled when the number of SA authentication failures (at
	local authentication) reaches the defined number of times.
	By FIA_AFL.1 (3), when general user authentication fails, "incorrect
	password" message is displayed, requesting password re-entry.
	By FIA_AFL.1 (4), when SA authentication fails (at remote
	authentication), "incorrect password" message is displayed, requesting
	password re-entry.
O Harb	By FIA_ATD.1 and FIA_USB.1, each role of key operator, SA, and
O.USER	general user is maintained and only the authorized users are associated
	with the subjects.
	By FIA_UAU.2 and FIA_UID.2, user authentication is performed to
	identify a proper general user and system administrator.
	By FIA_UAU.7, illicit leakage of the authentication information
	(password) is prevented because the authentication feedback is protected.
	By FMT_MSA.1, the query, deletion, and creation of security attributes
	are managed.
	By FMT_MSA.3, the suitable default values are managed.
	By FMT_MTD.1, the setting of password for key operator is limited to
	key operator, that for SA is limited to key operator and SA, and that for
	general user is limited to system administrator and the general user
	(when it is his/her own).
	By FMT_SMR.1, the role of general user and system administrator is
	maintained and associated with the general user and system
	administrator.
	Thus, the functional requirements related to this objective are surely
	conducted.

6.3.2. Dependencies of Security Functional Requirements

Table 24 describes the functional requirements that are depended on by security functional requirements and those that are not and the reason why it is not problematic even if dependencies are not satisfied.

Table 24: Dependencies of Functional Security Requirements

Functional Requirement	Depo	endencies of Functional Requirements
Description ditension	Requirement that	Requirement that is not dependent on
Requirement and its name	is dependent on	and its rationale
FAU_GEN.1	EDT CTM 1	
Audit data generation	FPT_STM.1	-
FAU_SAR.1	EALL CENT	
Audit review	FAU_GEN.1	-
FAU_SAR.2	FAU_SAR.1	
Restricted audit review	TAU_SAK.1	-
FAU_STG.1		
Protected audit trail	FAU_GEN.1	-
storage		
FAU_STG.4		
Prevention of audit data	FAU_STG.1	-
loss		
		FCS_CKM.4:
		A cryptographic key is generated when MFD is
FCS_CKM.1		booted, and stored on DRAM (volatile memory).
Cryptographic key	FCS_COP.1	A cryptographic key does not need to be
generation		destructed because this key is lost when the MFD
		main unit is powered off.
		Therefore, the dependency on FCS_CKM.4 does
		not need to be satisfied.
		FCS_CKM.4:
EGG GOD 1		A cryptographic key is generated when MFD is
FCS_COP.1	FCS_CKM.1	booted, and stored on DRAM (volatile memory).
Cryptographic operation		A cryptographic key does not need to be
		destructed because this key is lost when the MFD
FDP_ACC.1		main unit is powered off.
Subset access control	FDP_ACF.1	-
FDP_ACF.1		
Security attribute based	FDP_ACC.1	_
access control	FMT_MSA.3	
FDP_IFC.1	FDP_IFF.1	_
1 1 1 1 0.1	1 1 1 1 1 1 1 1	_

Functional Requirement	Dep	endencies of Functional Requirements		
Doguiroment and its name	Requirement that	Requirement that is not dependent on		
Requirement and its name	is dependent on	and its rationale		
Subset information flow				
control				
		FMT_MSA.3:		
FDP_IFF.1	FDP_IFC.1	A static attribute initialization is not required		
Simple security attributes		because FAX information flow has no security		
		attribute.		
FDP_RIP.1				
Subset residual		None		
information protection				
		FIA_UAU.1:		
FIA_AFL.1(1)		The dependency on FIA_ UAU.1 is satisfied		
Authentication failure	FIA_UAU.2	because FIA_UAU.2 is the functional security		
handling		requirement that is an upper hierarchy of FIA_		
		UAU.1.		
		FIA_UAU.1:		
FIA_AFL.1(2)		The dependency on FIA_ UAU.1 is satisfied		
Authentication failure	FIA_UAU.2	because FIA_UAU.2 is the functional security		
handling		requirement that is an upper hierarchy of FIA_		
		UAU.1.		
		FIA_UAU.1:		
FIA_AFL.1(3)		The dependency on FIA_ UAU.1 is satisfied		
Authentication failure	FIA_UAU.2	because FIA_UAU.2 is the functional security		
handling		requirement that is an upper hierarchy of FIA_		
		UAU.1.		
		FIA_UAU.1:		
FIA_AFL.1(4)		The dependency on FIA_ UAU.1 is satisfied		
Authentication failure	FIA_UAU.2	because FIA_UAU.2 is the functional security		
handling		requirement that is an upper hierarchy of FIA_		
		UAU.1.		
FIA_ATD.1		None		
User attribute definition				
		FIA_UID.1:		
FIA_UAU.2		The dependency on FIA_UID.1 is satisfied		
User authentication before	FIA_UID.2	because FIA_UID.2 is the functional security		
any action		requirement that is an upper hierarchy of		
		FIA_UID.1.		
FIA_UAU.7	FIA_UID.2	FIA_UAU.1:		
Protected authentication		The dependency on FIA_ UAU.1 is satisfied		

Functional Requirement	Dependencies of Functional Requirements						
Dequirement and its name	Requirement that	Requirement that is not dependent on					
Requirement and its name	is dependent on	and its rationale					
feedback		because FIA_UAU.2 is the functional security					
		requirement that is an upper hierarchy of FIA_					
		UAU.1.					
FIA_UID.2							
User identification before	None						
any action							
FIA_USB.1	ELA ATD 1						
User-subject binding	FIA_ATD.1	-					
FMT_MOF.1	EMT CME 1						
Management of security	FMT_SMF.1 FMT_SMR.1	-					
functions behavior	FWI1_SWIK.1						
FMT_MSA.1	FDP_ACC.1						
Management of security	FMT_SMF.1	-					
attributes	FMT_SMR.1						
FMT_MSA.3	FMT_MSA.1						
Static attribute	FMT_SMR.1	-					
initialization	TWII_SWIK.I						
FMT_MTD.1	FMT_SMF.1						
Management of TSF data	FMT_SMR.1	-					
FMT_SMF.1							
Specification of	None						
management functions							
		FIA_UID.1:					
FMT_SMR.1		The dependency on FIA_UID.1 is satisfied					
Security roles	FIA_UID.2	because FIA_UID.2 is the functional security					
Security 10105		requirement that is an upper hierarchy of					
		FIA_UID.1.					
FPT_STM.1	None						
Reliable time stamp	None						
FTP_TRP.1	None						
Trusted Path		TORC					

6.3.3. Security Assurance Requirements Rationale

This TOE is for a MFD, a commercial product. The threats are assumed to be caused by a low-level attacker and to include: attack or interception/alteration of data on internal network via a MFD external interface from control panel, Web browser of system administrator's client; and reading-out of information by removing the internal HDD and connecting it to a commercial tool.

To counter these threats, this TOE is required to provide the security functions which assure security.

The evaluation assurance level of TOE is EAL3 which includes the following analyses:

Analysis of the security measures of TOE at development phase

(Performing/analyzing systematic tests and evaluating the management of the development environment and the developed products.)

Analysis of whether the sufficient guidance information is included so that the security functions can be used safely. Therefore, EAL 3 is the reasonable evaluation level for this TOE.

7. TOE SUMMARY SPECIFICATION

This chapter describes the summary specifications of the security functions provided by this TOE.

7.1. Security Functions

Table 25 shows the correspondences between security functional requirements and TOE security functions.

The security functions described in this section satisfy the TOE security functional requirements that are specified in section 6.1 of this ST.

Table 25: Correspondences between Security Functional Requirements and TOE Security Functions

Security Functions Security Functional	TSF_IOW	TSF_CIPHER	TSF_USER_AUTH	TSF_FMT	TSF_CE_LIMIT	TSF_FAU	TSF_NET_PROT	TSF_FAX_FLOW
Requirements	T	T	Ţ	Ţ	T		T	T
FAU_GEN.1						✓		
FAU_SAR.1						✓		
FAU_SAR.2						✓		
FAU_STG.1						✓		
FAU_STG.4						✓		
FCS_CKM.1		✓						
FCS_COP.1		✓						
FDP_ACC.1			✓					
FDP_ACF.1			✓					
FDP_IFC.1								✓
FDP_IFF.1								✓
FDP_RIP.1	✓							
FIA_AFL.1 (1)			✓					
FIA_AFL.1 (2)			✓					
FIA_AFL.1 (3)			✓					
FIA_AFL.1 (4)			✓					
FIA_ATD.1			✓					
FIA_UAU.2			✓					
FIA_UAU.7			✓					
FIA_UID.2			✓					
FIA_USB.1			✓					
FMT_MOF.1				✓	✓			

Security Functions								
Security Functional Requirements	TSF_IOW	TSF_CIPHER	TSF_USER_AUTH	TSF_FMT	TSF_CE_LIMIT	TSF_FAU	TSF_NET_PROT	TSF_FAX_FLOW
FMT_MSA.1			✓	✓				
FMT_MSA.3				✓				
FMT_MTD.1			✓	✓	✓			
FMT_SMF.1				✓	✓			
FMT_SMR.1			✓	✓	✓			
FPT_STM.1		·	·			√		
FTP_TRP.1							✓	

The summary of each TOE security function and the corresponding security functional requirements are described below.

7.1.1. Hard Disk Data Overwrite (TSF_IOW)

According to Hard Disk Data Overwrite setting which is configured by a system administrator with the system administrator mode, the used document data in the internal HDD is deleted by either one-or three-pass overwrite procedure on the document data area when each job of copy, print, scan, Network Scan, FAX, Internet FAX, or Direct FAX (with local authentication only) is completed. This is because whether to prioritize efficiency or security depends on the usage environment of the MFD.

When efficiency is prioritized, one pass overwrite procedure is applied. When security is prioritized, three pass overwrite procedure is applied. Three pass overwrite has lower processing speed than one pass but can provide more solid overwrite function. Therefore, three pass is an appropriate number of times to overwrite.

Additionally, Scheduled Image Overwrite function is provided to delete the stored data at the specific time scheduled by a system administrator.

(1) FDP_RIP.1 Subset Residual Information Protection

To control the overwrite function conducted after each job, two options are available: one pass (zero) overwrite procedure and three pass (random number / random number / zero) overwrite procedure.

List of the used document data which is to be overwritten and deleted is on the internal HDD. When the existence of the used document data is found in this list at the time of booting the TOE, the overwrite function is performed.

7.1.2. Hard Disk Data Encryption (TSF_CIPHER)

According to Hard Disk Data Encryption setting which is configured by a system administrator with the system administrator mode, the document data and security audit log data are encrypted before stored into the internal HDD when operating any function of copy, print, scan, etc. or configuring various security function settings.

(1) FCS_CKM.1 Cryptographic key generation

TOE uses the "hard disk data encryption seed key" configured by a system administrator and generates a 128-bit encryption key at the time of booting through FXOSENC algorithm, which is Fuji Xerox's standard method and a secure algorithm with sufficient complexity. (When the "hard disk data encryption seed key" is the same, the same cryptographic key is generated.)

(2) FCS_COP.1 Cryptographic operation

Before storing the document data and security audit log data into the internal HDD, TOE encrypts the data using the 128-bit cryptographic key generated at the time of booting (FCS_CKM.1) and the AES algorithm based on FIPS PUBS 197. When reading out the stored data, the TOE decrypts the data also using the 128-bit cryptographic key generated at the time of booting and the AES algorithm.

7.1.3. User Authentication (TSF_USER_AUTH)

Access to the MFD functions is restricted to the authorized user. A user needs to enter his/her ID and password from the print driver / Network Scan Utility (with local authentication only) / CWIS of the user client, or MFD control panel.

Authentication is performed using the user information registered in MFD or remote server. There are the following two types depending on how user information is registered.

a) Local Authentication

In local authentication, authentication is managed by using the user information registered in the TOE.

The print data directly sent from a user client is authenticated by comparing the authentication information preset by the driver on client side and the authentication information registered in the TOE, and then it can be received by the TOE.

b) Remote Authentication

Authentication is performed by remote authentication server. User information is not registered in the TOE. In remote authentication, authentication is performed by using the user information managed by remote authentication server (LDAP server).

Only the authenticated user can use the following functions:

• Functions controlled by the MFD control panel

Copy, FAX (send), Internet FAX (send), scan, network scan, Mailbox operation, and print (This print function requires the user ID and password preset from print driver. A user must be authenticated from the control panel for print job.)

- Functions controlled by Network Scan Utility (with local authentication only) of user client Function to retrieve document data from Mailbox.
- Functions controlled by CWIS
 Display of device condition, display of job status and its log, function to retrieve document data from Mailbox, and print function by file designation

In addition, access to and setting change of the TOE security functions are restricted to the authorized system administrator. A system administrator needs to enter his/her ID and password from MFD control panel or system administrator client.

(1) FIA_AFL.1 (1) Authentication failure handling

The function to handle the authentication failures is provided for the key operator authentication which is performed before accessing the system administrator mode. When the number of unsuccessful authentication attempts with system administrator ID reaches 5 times, the control panel does not accept any operation except power cycle, and the web browser does not accept authentication operation until the MFD main unit is powered off/on.

(2) FIA_AFL.1 (2) Authentication failure handling

时に which is performed before accessing the system administrator mode. When the number of unsuccessful authentication attempts with system administrator ID reaches 5 times, the control panel does not accept any operation except power cycle, and the web browser do not accept authentication operation until the MFD main unit is powered off/on.

(3) FIA_AFL.1 (3) Authentication failure handling

The function to handle the authentication failures is provided for the general user authentication which is performed before using the MFD functions. When the entered password does not match the one set by a legitimate user, the message saying "authentication was failed" is displayed, requesting re-entry of the user information.

Re-entry of user information is also required at Web browser, Network Scan Utility (with local authentication only)

(4) FIA_AFL.1 (4) Authentication failure handling

The function to handle the authentication failures is provided for the SA authentication at remote authentication which is performed before using the MFD functions. When the entered password does not match the one set by a legitimate user, the message saying "authentication was failed" is displayed, requesting re-entry of the user information.

Re-entry of user information is also required at Web browser.

(5) FIA_ATD.1 User attribute definition

The function to define and retain the roles of key operator, SA, and general user.

(6) FIA_UAU.2 User authentication before any action

TOE requests a user to enter his/her password before permitting him/her to operate the CWIS function via the control panel, or Web browser of a user client. The entered password is verified against the data registered in the TOE setting.

This authentication and the identification (FIA_UID.2) are simultaneously performed, and the operation is allowed only when both of the identification and authentication succeed.

(7) FIA_UAU.7 Protected authentication feedback

TOE offers the function to display the same number of asterisks (`*`) as the entered-password characters on the control panel, or Web browser in order to hide the password at the time of user authentication.

(8) FIA_UID.2 User identification before any action

TOE requests a user to enter his/her ID before permitting him/her to operate the CWIS function via the control panel, or Web browser of a user client. The entered user ID is verified against the data registered in the TOE setting.

This identification and the authentication (FIA_UAU.2) are simultaneously performed, and the operation is allowed only when both of the identification and authentication succeed.

(9) FIA_USB.1 User-subject binding

With the authenticated ID, TOE associates the roles of key operator, SA, and general user with the subjects.

(10) FMT_MSA.1 Management of security attributes

With the user authentication function, TOE permits the authenticated user to operate the identities related to each Mailbox and Store Print as shown in Table 26.

Security Attribute query, modify ,delete, Role create Key operator identity modify Key operator, SA identity (with local query, modify ,delete, Key operator, SA authentication only) create General user identity (with query, Modify ,delete, Key operator, SA local authentication only) create Mailbox owner identity query, delete, create General user, SA (Personal Mailbox)

Table 26: Management of security attributes

All Mailbox owner identity	query, delete, create	Key operator
(All of Personal Mailbox)		
Mailbox owner identity	query, delete, create	Key operator
(Shared Mailbox)		
Store Print owner identity	query, delete	Key operator, SA,
		General user
All Store Print owner	query, delete	Key operator, SA
identity		

(11) FMT_MTD.1 Management of TSF data

The TOE provides the user interface for setting password only to the authenticated legitimate user.

The setting of password for key operator is limited to key operator, that for SA (with local authentication only) is limited to key operator and SA, and that for general user (with local authentication only) is limited to system administrator and the general user (when it is his/her own).

(12) FMT_SMR.1 Security role

TOE maintains the roles of system administrator and general user and associates these roles to the legitimate users.

(13) FDP_ACC.1 Subset access control

FDP_ACF.1 Security attribute based access control

With the user authentication function, TOE permits the authenticated user to operate Mailbox and Store Print (Private Print) as shown in Table 27.

Table 27: Access Control

	Personal Mailbox	Shared Mailbox	Store Print
Creation of Mailbox	Available for general	Available for key	-
	user, SA and key	operator	
	operator		
Deletion of Mailbox	Available for	Available for key	-
	registered general	operator	
	user ,SA and key		
	operator		
Retrieval and	Available for	Available for general	Available for general
Deletion of document	registered general	user, SA and key	user, SA and key
data	user ,SA and key	operator	operator
	operator		

Retrieval and	Available for key	Available for key	Available for SA and
Deletion of all	operator	operator	key operator
document data			

User authentication is performed before accessing Mailbox or Store Print.

a) Private Print Function

To enable this function with local authentication set to the MFD, the user needs to configure the MFD to "store an authenticated job to Private Print area" and also needs to preset his/her ID and password from print driver of a user client. When a user sends a print request from print driver, the MFD compares the user ID and password against those preset in the MFD. Only when the user is authenticated, the print data is decomposed into bitmap data. Then, the data is classified according to the user ID and temporarily stored in the corresponding Private Print area within the internal HDD. (*Private Print area means the storage area of data for Private Print.)

To enable this function with remote authentication set to the MFD, the user needs to configure the MFD to "store to Private Print area" and also needs to preset his/her ID and password from printer driver of a user client. When a user sends a print request from print driver, the MFD decomposes the print data into bitmap data and classifies the data according to the user ID, then temporarily stores it in the internal HDD.

To refer to the stored print data, a user needs to enter his/her ID and password from the control panel. Then, the data on the waiting list corresponding to the user ID is displayed. The user can request print or deletion of the data on the list.

b) Mailbox Function

The scanned data and received FAX data can be stored into Mailbox from IIT and FAX board which are not shown in Figure 3.

To store the scanned data into Mailbox, a user needs to enter his/her ID and password from the control panel. Then, the document data can be scanned from IIT and stored into the internal HDD according to the user's instruction from the control panel.

To store the received FAX data into Mailbox, user authentication is not required. Among the received FAX data transmitted over public telephone line, the following data are automatically classified and stored into each corresponding Mailbox: the received FAX data whose corresponding Mailbox is specified by the sender, the received FAX data from a particular sender (the data is classified according to the sender's telephone number), and the received FAX data from an unknown sender.

To refer to, retrieve, print, or delete the stored data in the Personal Mailbox corresponding to each registered user ID, user authentication is required; the MFD compares the user ID and password preset in the MFD against those entered by a general user from the control panel, CWIS, or Network Scan Utility (with local authentication only).

•Mailbox Operation by a General User / SA

- Creation of Personal Mailbox

When a general user / SA operates to create Personal Mailbox, the Personal Mailbox in which general user identity / SA identity is set as its owner is created.

- Deletion of Personal Mailbox

When the general user identity / SA identity matches the owner identity of Personal Mailbox, deletion of the corresponding Personal Mailbox is allowed.

- Storage, retrieval, and deletion of document data in Personal Mailbox When the general user identity / SA identity matches the owner identity of Personal Mailbox, storage, retrieval, and deletion of the document data inside are allowed.
- Storage, retrieval, and deletion of document data in Shared Mailbox
 Storage, retrieval, and deletion of document data in Shared Mailbox are allowed.
- Store Print Operation by a General User / SA
- Storage of document data

When a general user / SA operates to store document data, the Store Print area in which general user identity / SA identity is set as its owner is created. The document data is then stored inside.

- Deletion and retrieval of document data

When the general user identity / SA identity matches the owner identity of Store Print area, retrieval and deletion of the document data inside are allowed. When the document data is deleted, the corresponding Store Print area is also deleted.

- Mailbox Operation by the Key Operator
- Creation and deletion of Shared Mailbox, creation and deletion of Personal Mailbox Creation and deletion of Shared Mailbox are allowed.

For all Mailboxes, the key operator's operations to delete Mailbox, and to store, retrieve, and delete the document data inside are allowed.

•Store Print Operation by the Key Operator / SA

For all the Store Print areas, the key operator's / SA's operations to retrieve and delete the document data inside are allowed.

7.1.4. System Administrator's Security Management (TSF_FMT)

To accord a privilege to a specific user, this function allows only the authorized system administrator to access the system administrator mode which enables him/her to refer to and configure the settings of the following TOE security functions from the control panel or system administrator client.

(1) FMT_MOF.1 Management of security functions behavior

FMT_MTD.1 Management of TSF data

FMT_SMF.1 Specification of management functions

TOE provides a user interface which allows only the authenticated system administrator to refer to / change the TOE setting data related to the following TOE security functions and to make

setting whether to enable/disable each function.

With these functions, the required security management functions are provided.

The settings of the following TOE security functions can be referred to and changed from the control panel.

- Refer to the setting of Hard Disk Data Overwrite, enable/disable it, and set the number of pass (overwrite procedure);
- Refer to the setting of Hard Disk Data Encryption and enable/disable it;
- Set the cryptographic seed key for Hard Disk Data Encryption;
- Refer to the setting on the use of password entered from MFD control panel in user authentication, and enable/disable it;
- Refer to the setting of access denial due to authentication failure of system administrator identification, enable/disable it, and set the allowable number of the failures before access denial;
- Change the key operator ID and password (only a key operator is privileged);
- Refer to the setting of ID of SA and general user and change the ID and password (with local authentication only);
- Refer to the setting of access denial due to authentication failure of system administrator, enable/disable it, and set the allowable number of failures;
- Refer to and set the minimum password length (for general user and SA) (with local authentication only);
- Refer to the setting of SSL/TLS communication of Internal Network Data Protection, enable/disable it, and configure the details;
- Refer to the setting of IPSec communication of Internal Network Data Protection, enable/disable it, and configure the details;
- Refer to the setting of S/MIME communication of Internal Network Data Protection, enable/disable it, and configure the details;
- Refer to the setting of scheduled image overwrite, enable/disable it, and configure the deletion Time/Date;
- Refer to the setting of User Authentication and enable/disable Local Authentication and configure the details;;
- · Refer to the setting of Store print and set the store/print;
- · Refer to and set date and time;

With CWIS function, the settings of the following TOE security functions can be referred to and changed from a system administrator client via Web browser.

- Change the key operator ID and password (only a key operator is privileged);
- Refer to the setting of ID of SA and general user and change the ID and password (with local authentication only);
- Refer to the setting of access denial due to authentication failures of system administrator, enable/disable it, and set the allowable number of the failures before access denial;
- · Refer to and set the minimum password length (for general user and SA) (with local

authentication only);

- Refer to the setting of Security Audit Log and enable/disable it,
 (When Security Audit Log is enabled, security audit log data can be downloaded in the form of tab-delimited text to a system administrator client.);
- Refer to the setting of SSL/TLS communication of Internal Network Data Protection, enable/disable it, and configure the details;
- Refer to the setting of IPSec communication of Internal Network Data Protection, enable/disable it, and configure the details;
- Refer to the setting of SNMP v3 communication of Internal Network Data Protection, enable/disable it, and configure the details;
- Set the authentication password for SNMPv3 communication;
- Refer to the setting of S/MIME communication of Internal Network Data Protection, enable/disable it, and configure the details;
- Download/upload and create an X.509 certificate;
- Refer to the setting of scheduled image overwrite, enable/disable it, and configure the deletion Time/Date;
- Refer to the setting of User Authentication and enable/disable Local Authentication and configure the details;;
- (2) FMT_MSA.1 Management of security attributes

TOE restricts the operation of the general user identifier only to a system administrator.

(3) FMT_MSA.3 Static attribute initialization TOE provides the suitable default value.

(4) FMT_SMR.1 Security roles

The system administrator's role is maintained and the role is associated with a system administrator.

7.1.5. Customer Engineer Operation Restriction (TSF_CE_LIMIT)

A system administrator can restrict CE's operation in the system administrator mode to inhibit CE from referring to / changing the settings related to System Administrator's Security Management (TSF_FMT). This function can prevent setting change by an attacker who is impersonating CE.

(1) FMT_MOF.1 Management of security functions behavior

FMT_MTD.1 Management of TSF data

FMT_SMF.1 Specification of management functions

TOE provides a user interface which allows only the authenticated system administrator to refer to / change (enable/disable) the TOE settings related to Customer Engineer Operation Restriction from the control panel and CWIS.

With these functions, the required security management functions are provided.

(2) FMT_SMR.1 Security roles

The system administrator's role is maintained and the role is associated with a system administrator.

7.1.6. Security Audit Log (TSF_FAU)

According to Security Audit Log setting which is configured by a system administrator using the system administrator mode, the important events of TOE such as device failure, configuration change, and user operation are traced and recorded based on when and who operated what function. All of the TOE users are the targets of this audit log.

(1) FAU_GEN.1 Audit data generation

It is assured that the defined auditable event is recorded in the audit log. Table 28 shows the details of the audit log data.

Table 28: Details of Security Audit Log Data

The auditable events are recorded with the following fixed size entries:

- Log ID: consecutive numbers as an audit log identifier (1 60000)
- Date: date data (yyyy/mm/dd, mm/dd/yyyy, or dd/mm/yyyy)
- Time: time data (hh:mm:ss)
- Logged Events: event name (arbitrary characters of up to 32 digits)
- User Name: user name (arbitrary characters of up to 32 digits)
- Description: description on events (arbitrary characters of up to 32 digits, see below for details)
- Status: status or result of event processing (arbitrary characters of up to 32 digits, see below for details)
- Optionally Logged Items: additional information recorded to audit log (except common record items)

Logged Events	Description	Status	
Change in Device Sta	Change in Device Status		
	Started normally(cold boot)		
	Started normally (warm boot)] -	
System Status	Shutdown requested		
	User operation (Local)	Start/End	
	Scheduled Image Overwriting started	Successful/Failed	
	Scheduled Image Overwriting finished	Successful/Failed	
User Authentication			
Login/Logout	Login	Successful, Failed(Invalid	
	Logout	UserID), Failed(Invalid	
	Logout	Password), Failed	

Logged Events	Description	Status
	Locked System Administrator	-
	Authentication	(Number of authentication
	Detected continuous Authentication Fail	failures recorded)
Change in Audit Polic	y	
Audit Policy	Audit Log	Enable/Disable
Job Status		
	Print	
	Copy	Completed, Completed
	Scan	with Warnings, Canceled
Job Status	Fax	by User, Canceled by
	Mailbox	Shutdown, Aborted,
	Print Reports	Unknown
	Job Flow Service	
Change in Device Sett	ings	
	Adjust Time	
	Create Mailbox	Successful/Failed
Device Settings	Delete Mailbox	
	Switch Authentication Mode	Successful
	Change Security Setting	(Setting items recorded)
Access to Data Stored	in Device	
	Import Certificate	
Device Data	Delete Certificate	
	Add Address Entry	Successful/Failed
	Delete Address Entry	Successiui/1 alleu
	Edit Address Entry	
	Export Audit Log	

(2) FAU_SAR.1 Audit review

It is assured that all the information recorded in the audit log can be read.

Security audit log data can be downloaded in the form of tab-delimited text by pressing the button "store as a text file." To download security audit log data, SSL/TLS communication needs to be enabled before using Web browser.

(3) FAU_SAR.2 Restricted audit review

The person who reads the audit log is limited to the authenticated system administrator. A system administrator can access the audit log only via Web browser and the access from the control panel is inhibited. Therefore, a system administrator needs to log in from Web browser to access the audit log.

(4) FAU_STG.1 Protected audit trail storage

There is no function to delete the audit log, and the audit log data is protected from untrusted alteration and modification.

(5) FAU STG.4 Prevention of audit data loss

When audit trail file is full, the oldest stored audit record is overwritten with the new data so that the new data is not lost but surely recorded.

Auditable events are stored with time stamps into NVRAM. When the number of stored events reaches 50, the 50 logs on NVRAM is stored into one file ("audit log file") within the internal HDD. Up to 15,000 events can be stored. When the number of recorded events exceeds 15,000, the oldest audit log file is overwritten and a new audit event is stored.

(6) FPT_STM.1 Reliable time stamps

The time stamp of TOE's clock function is issued when the defined auditable event is recorded in the audit log file.

By TSF_FMT, only a system administrator is enabled to change the clock setting.

7.1.7. Internal Network Data Protection (TSF NET PROT)

Internal Network Data Protection is provided with the following four protocols which are configured by a system administrator using the system administrator mode:

(1) FTP_TRP.1 Trusted Path

The document data, security audit log data, and TOE setting data are protected by the encryption communication protocol that ensures secure data communication between TOE and the remote (communication service via Web, communication service for print driver, communication service for fax driver, communication service for network utility, communication service for other services which require trusted path). This trusted path is logically distinct from other communication paths and provides assured identification of its endpoints and protection of the communication data from modification or disclosure.

a) SSL/TLS

According to the SSL/TLS communication which is configured by a system administrator using the system administrator mode, SSL/TLS ensuring secure data transmission is supported. This protects the security of document data, security audit log data, and TOE setting data on the internal network.

By supporting SSL/TLS, TOE can act as SSL/TLS server or SSL/TLS client. Moreover, SSL/TLS can protect data transmission between TOE and the remote from interception and alteration. Protection from interception is realized by encrypting transmission data with the following cryptographic keys. A cryptographic key is generated at the time of booting a session and lost at the time of ending the session or powering off the MFD main unit.

Cryptographic key generated as SSLv3/TLSv1 at every session Specifically, one of the cryptographic suites below is adopted:

Cryptographic Suites of SSL/TLS	Cryptographic Method and	Hash Method
	Size of Secret Key	
SSL_RSA_WITH_RC4_128_SHA	RC4 / 128 bits	SHA-1
SSL_RSA_WITH_3DES_EDE_CBC_SHA	3-Key Triple-DES / 168 bits	SHA-1
TLS_RSA_WITH_AES_128_CBC_SHA	AES / 128 bits	SHA-1
TLS_RSA_WITH_AES_256_CBC_SHA	AES / 256 bits	SHA-1

Protection from the alteration is realized by HMAC (Hashed Message Authentication Code - IETF RFC 2104) of SSL/TLS.

When SSL/TLS communication is enabled on the Web client, requests from the client must be received via HTTPS. The SSL/TLS communication needs to be enabled before IPSec, SNMPv3, or S/MIME is enabled or before security audit log data is downloaded by a system administrator.

b) IPSec

According to the IPSec communication which is configured by a system administrator using the system administrator mode, IPSec ensuring secure data transmission is supported. This protects the security of document data, security audit log data, and TOE setting data on the internal network.

IPSec establishes the security association to determine the parameters (*e.g.* private key and cryptographic algorithm) to be used in the IPSec communication between TOE and the remote. After the association is established, all transmission data among the specified IP addresses is encrypted by the transport mode of IPSec until the TOE is powered off or reset. A cryptographic key is generated at the time of booting a session and lost at the time of ending the session or powering off the MFD main unit.

Cryptographic key generated as IPSec (ESP: Encapsulating Security Payload) at every session Specifically, one of the following combinations between secret-key cryptographic method and hash method is adopted:

Cryptographic Method and Size	Hash Method
of Secret Key	
AES / 128 bits	SHA-1
3-Key Triple-DES /168 bits	SHA-1

c) SNMPv3

According to the SNMP v3 communication which is configured by a system administrator using the system administrator mode, SNMP v3 is supported. This is one of the security solutions for the network management protocol, SNMP. As defined in IETF RFC3414, SNMP v3 is used for

not only data encryption but also authentication of each SNMP message.

To enable this function, both authentication password and privacy password need to be set up in both TOE and the remote server. Length of both passwords must be 8 characters or more.

Authentication of SNMP v3 uses SHA-1 hash function; encryption of the protocol uses

CBC-DES. A cryptographic key is generated at the time of booting a session and lost at the time of ending the session or powering off the MFD main unit.

Cryptographic key generated as SNMP v3 at every session:

Cryptographic Method and Size	Hash Method
of Secret Key	
DES / 56 bits	SHA-1

d) S/MIME

According to the S/MIME communication which is configured by a system administrator using the system administrator mode, S/MIME ensuring secure mail communication is supported. This protects the security of document data on the internal and external networks.

By S/MIME encrypting mail function, the document data being transmitted to/from the outside by e-mail is protected from interception. By S/MIME signature mail function, the document data is protected from interception and alteration.

A cryptographic key is generated at the time of starting mail encryption and lost at the time of completion of the encryption or powering off the MFD main unit.

Cryptographic key generated as S/MIME for every mail

Specifically, one of the following combinations between secret-key cryptographic method and hash method is adopted:

Cryptographic Method and Size	Hash Method
of Secret Key	
RC2 / 128 bits	SHA-1
3-Key Triple-DES / 168 bits	SHA-1

7.1.8. FAX Flow Security (TSF_FAX_FLOW)

This function inhibits unauthorized access to the TOE via the FAX board, which is connected to the controller board via USB interface, at any case. The data on public telephone line is not delivered to the internal network.

(1) FDP_IFC.1 Subset information flow control

FDP_IFF.1 Simple security attributes

The data on public telephone line is not delivered to the internal network.

8. ACRONYMS AND TERMINOLOGY

8.1. Acronyms

The following acronyms are used in this ST:

Acronym	Definition
ADF	Auto Document Feeder
CC	Common Criteria
CE	Customer Engineer / Customer Service Engineer
CWIS	Centre Ware Internet Service
DC	Digital Copier
DRAM	Dynamic Random Access Memory
EAL	Evaluation Assurance Level
FIPS PUB	Federal Information Processing Standard publication
IIT	Image Input Terminal
IOT	Image Output Terminal
IT	Information Technology
IP	Internet Protocol
MFD	Multi Function Device
NVRAM	Non Volatile Random Access Memory
PDL	Page Description Language
PP	Protection Profile
SAR	Security Assurance Requirement
SEEPROM	Serial Electronically Erasable and Programmable Read Only Memory
SFP	Security Function Policy
SFR	Security Functional Requirement
SMTP	Simple Mail Transfer Protocol
SOF	Strength of Function
ST	Security Target
TOE	Target of Evaluation
TSF	TOE Security Function

8.2. Terminology

The following terms are used in this ST:

Term	Definition
Ligan	Any entity outside TOE who interacts with the TOE: i.e. general user,
User	system administrator, and CE.
System Administrator	A user authorized by key operator to manage MFD maintenance and
Privilege (SA)	configure TOE security functions.
System Administrator	An authorized user who manages MFD maintenance and configures TOE
System Administrator	security functions. This term covers both key operator and SA.
Customer Engineer	Customer service engineer, an engineer who maintains and repairs MFD.
(CE)	Customer service engineer, an engineer who maintains and repairs wit D.
Attacker	A malicious user of TOE
Control Panel	A panel of MFD on which buttons, lamps, and a touch screen panel are
Control 1 and	mounted to operate the MFD
General User Client	A client for general user.
System Administrator	A client for system administrator. An administrator can refer to and rewrite
Client	TOE setting data of MFD via Web browser.
CentreWare Internet	A service to retrieve the document data scanned by MFD from Mailbox.
Service	It also enables a system administrator to refer to and rewrite TOE setting
(CWIS)	data via Web browser.
	An operation mode that enables a system administrator to refer to and
System Administrator	rewrite TOE setting for device operation and that for security functions
Mode	according to the operational environment. This mode is distinguished from
	the operation mode that enables a general user to use the MFD functions.
	Software for Direct FAX (with local authentication only) function, which
FAX Driver	enables a general user to FAX data to the destination directly from a
TAX BIIVEI	general user client through MFD. The user can send the FAX data just as
	printing
Network Scan Utility	Software for a general user client to retrieve the document data stored in
(with local	Mailbox of MFD.
authentication only)	Name of the B.
	Software to convert the data on a general user client into print data written
Print Driver	in page description language (PDL), a readable format for MFD. Used on
	the user client.
Print Data	The data written in PDL, a readable format for MFD, which is to be
	converted into bitmap data by TOE decompose function.
Control Data	The data that is transmitted by command and response interactions. This is
Control Data	one type of data transmitted between MFD hardware units.
Bitmap Data	The decomposed data of the data read by copy function and the print data
	transmitted from a user client to MFD. Bitmap data is stored into the

Term	Definition
	internal HDD after being compressed in the unique process.
Decompose Function	A function to analyze and convert the print data written in PDL into
	bitmap data.
Dagampaga	To analyze and convert the data written in PDL into bitmap data by
Decompose	decompose function.
Print Function	A function to decompose and print out the print data transmitted by a user
Finit Function	client.
Original	Texts, images and photos to be read from IIT in copy function.
	Document data means all the image data transmitted across the MFD when
	any of copy, print, scan or FAX functions is operated by a general user.
	The document data includes:
	- Bitmap data read from IIT and printed out from IOT (copy function),
	Print data sent by general user client and its decomposed bitmap data
Document Data	(print function),
	- Bitmap data read from IIT and then stored into the internal HDD (scan
	function),
	- Bitmap data read from IIT and sent to the FAX destination and the
	bitmap data faxed from the sender's machine and printed out from the
	recipient's IOT (FAX function).
	The remaining data in the MFD internal HDD even after deletion. The
Used Document Data	document data is first stored into the internal HDD, used, and then only its
	file is deleted.
Security Audit Log	The chronologically recorded data of important events of TOE. The events
Data	such as device failure, configuration change, and user operation are
	recorded based on when and who caused what event and its result.
Internally Stored Data	The data which is stored in a general user client or in the general client and
	server, but does not include data regarding TOE functions.
General Data	The data on the internal network. The general data does not include data
	regarding TOE functions.
	The data which is created by TOE or for TOE and may affect TOE
	operations. Specifically, it includes the information regarding the functions
TOE Setting Data	of Hard Disk Data Overwrite, Hard Disk Data Encryption, System
	Administrator's Security Management, Customer Engineer Operation
	Restriction, Use of password entered from MFD control panel in user
	authentication, ID and password of system administrator, access denial
	due to authentication failure of system administrator, Internal Network
0 100	Data Protection, Security Audit Log, Mailbox, and User Authentication.
General Client and	Client and server which do not directly engage in TOE operations
Server	
Deletion from the	Deletion from the internal HDD means deletion of the management

Term	Definition
Internal Hard Disk	information. When deletion of document data from the internal HDD is
Drive (HDD)	requested, only the management information corresponding to the data is
	deleted. Therefore, user cannot access the document data which was
	logically deleted. However, the document data itself is not deleted but
	remains as the used document data until new data is written in the same
	storage area.
Overwrite	To write over the area of the document data stored in the internal HDD
	when deleting the data.
Cryptographic Seed Key	The 12 alphanumeric characters to be entered by a user. When data in the
	internal HDD can be encrypted, a cryptographic key is generated based on
	the cryptographic seed key.
Cryptographic Key	The 128-bit data which is automatically generated based on the
	cryptographic seed key. Before the data is stored into the internal HDD, it
	is encrypted with the cryptographic key.
Network	A general term to indicate both external and internal networks.
External Network	The network which cannot be managed by the organization that manages
	TOE. This does not include the internal network.
	Channels between MFD and highly reliable remote server / client PC. The
Internal Network	channels are located in the network of the organization, the owner of TOE,
	and are protected from the security risks coming from the external
	network.
User Authentication	A function to limit the accessible TOE functions by identifying the user
	before he/she uses each TOE function.
	There are two modes, Local Authentication and Remote Authentication,
	and either mode is used for operation.
Local Authentication	A mode to manage user authentication of TOE using the user information
	registered in the MFD.
Remote	A mode to manage user authentication of TOE using the user information
Authentication	registered in the remote authentication server.

9. REFERENCES

The following documentation was used to prepare this ST.

Short Name	Document Title
[CC Part 1]	Common Criteria for Information Technology Security Evaluation - Version 3.1
	Part 1: Introduction and general model, dated September 2006, CCMB-2006-09-001
	(Japanese version 1.2, dated March 2007,
	translated by Information-Technology Promotion Agency, Japan)
[CC Part 2]	Common Criteria for Information Technology Security Evaluation - Version 3.1
	Part 2: Security functional components, dated September 2007, CCMB-2007-09-002
	(Japanese version 2.0, dated March 2008,
	translated by Information-Technology Promotion Agency, Japan)
[CC Part 3]	Common Criteria for Information Technology Security Evaluation - Version 3.1
	Part 3: Security assurance components, dated September 2007, CCMB-2007-09-003
	(Japanese version 2.0, dated March 2008,
	translated by Information-Technology Promotion Agency, Japan)
[CEM]	Common Methodology for Information Technology Security Evaluation - Version 3.1
	Evaluation Methodology, dated September 2007, CCMB-2007-09-004
	(Japanese version 2.0, dated March 2008,
	translated by Information-Technology Promotion Agency, Japan)