

KONICA MINOLTA bizhub C4050i/bizhub C3350i with FK-517, DEVELOP ineo+ 4050i/ineo+ 3350i with FK-517

Security Target

This document is a translation of the evaluated and certified security target written in Japanese.

Version: 2.00

Issued on: February 27, 2020

Created by: KONICA MINOLTA, INC

— 【 Contents 】—————

1.	ST Introduction	6
	1.1. ST Reference	6
	1.2. TOE Reference	6
	1.3. TOE Overview	6
	1.3.1. TOE Type	6
	1.3.2. Usage of the TOE	6
	1.3.3. Necessary Hardware/Software for the TOE	8
	1.3.4. TOE's Main Security Functions	9
	1.4. TOE Description	9
	1.4.1. Physical Scope of the TOE	9
	1.4.2. Guidance	11
	1.4.3. TOE's each part and identification	11
	1.4.4. Logical Scope for the TOE	12
	1.4.5. Glossary	15
	1.4.6. User Box	18
2.	Conformance Claims	19
	2.1. CC Conformance Claims	19
	2.2. PP Claim	19
	2.3. PP Conformance Rationale	19
3.	Security Problem Definition	20
	3.1. Users	20
	3.2 . Assets	20
	3.2.1. User Data	20
	3.2.2 . TSF Data	20
	3.3. Threat Definitions	21
	3.4. Organizational Security Policy Definitions	
	3.5. Assumption Definitions	22
4.	Security Objectives	23
	4.1. Definitions of Security Objectives for the Operational Environment	
5.	Extended Components Definition	23
	5.1. FAU_STG_EXT Extended: External Audit Trail Storage	
	5.2. FCS_CKM_EXT Extended: Cryptographic Key Management	24
	5.3. FCS_RBG_EXT Extended: Cryptographic Operation (Random Bit Generation)	
	5.4. FIA_PMG_EXT Extended: Password Management	
	5.5. FPT_SKP_EXT Extended: Protection of TSF Data	26
	5.6. FPT_TST_EXT.1 Extended: TSF testing	
	5.7. FPT_TUD_EXT Extended: Trusted Update	27
	5.8. FDP_FXS_EXT Extended: Fax Separation	
	5.9. FCS_IPSEC_EXT Extended: IPsec selected	
	5.10. FIA_PSK_EXT Extended: Pre-Shared Key Composition	31
6.	Security Requirements	
	6.1. Security Functional Requirements	
	6.1.1. Mandatory Requirements	
	6.1.2. Conditionally Mandatory Requirements	52

6.1.3. Selection-based Requirements	53
6.2. Security Assurance Requirements	
6.3. Security Requirements Rationale	
6.3.1. The dependencies of security requirements	57
7. TOE Summary specification	61
7.1. Random Bit Generation	61
7.2. Identification and Authentication Function	61
7.3. Access Control Function	65
7.4. Security Management Function	74
7.5. Trusted Operation Function: Update function	75
7.6. Trusted Operation Function: Self-test function	
7.7. Trusted Communication Function	77
7.8. Audit Function	80
7.9. FAX Separation Function	87

- 【 List of Figures 】 ———————————————————————————————————	
Figure 1-1 TOE's use environment	7
Figure 1-2 Physical scope of the TOE	
Figure 1-3 Logical scope of the TOE	
- 【 List of Tables 】 —————	
List of Tables 1	
Table 1-1 Guidance which compose TOE	11
Table 1-2 Delivery format and method of MFP hardware, FAX kit, firmware	
Table 1-3 Delivery format and method of Guidance	12
Table 1-4 Glossary	
Table 1-5 System User Box	18
Table 1-6 Function user box	18
Table 3-1 User Categories	20
Table 3-2 Asset categories	20
Table 3-3 User Data types	20
Table 3-4 TSF Data types	20
Table 3-5 Threats	21
Table 3-6 Organizational Security Policies	
Table 3-7 Assumptions	22
Table 4-1 Security Objectives for the Operational Environment	23
Table 6-1 Auditable Events	33
Table 6-2 D.USER.DOC Access Control SFP	
Table 6-3 D.USER.JOB Access Control SFP	41
Table 6-4 Supplement of Table 6-2 and Table 6-3	42
Table 6-5 Management of Object Security Attribute	
Table 6-6 Management of Subject Security Attribute	
Table 6-7 Characteristics Static Attribute Initialization	
Table 6-8 Management of TSF Data	
Table 6-9 list of management functions	
Table 6-10 TOE Security Assurance Requirements	
Table 6-11 The dependencies of security requirements	
Table 7-1 Authentication method	
Table 7-2 Relationship between Identification and Authentication Function and Interface	
Table 7-3 Processing when authentication failed	
Table 7-4 Terminate of interactive session	_
Table 7-5 Relationship between Job function and owner	
Table 7-6 TSF interface for D.USER.DOC Access Control SFP (Print)	
Table 7-7 TSF interface for D.USER.DOC Access Control SFP (Scan)	
Table 7-8 TSF interface for D.USER.DOC Access Control SFP (Copy)	
Table 7-9 TSF interface for D.USER.DOC Access Control SFP (Fax send)	
Table 7-10 TSF interface for D.USER.DOC Access Control SFP (Fax receive)	
Table 7-11 TSF interface for D.USER.DOC Access Control SFP (Storage/retrieval)	
Table 7-12 TSF interface for D.USER.JOB Access Control SFP (Print)	
Table 7-13 TSF interface for D.USER.JOB Access Control SFP (Scan)	/

Table 7-14	TSF interface for D.USER.JOB Access Control SFP (Copy)	71
Table 7-15	TSF interface for D.USER.JOB Access Control SFP (Fax send)	72
Table 7-16	TSF interface for D.USER.JOB Access Control SFP (Fax receive)	73
Table 7-17	TSF interface for D.USER.JOB Access Control SFP (Storage/retrieval)	73
Table 7-18	Management function of Security function behavior	75
Table 7-19	Self-test	76
Table 7-20	Relationship between Key and Storage destination	77
Table 7-21	Destruction of keys	78
Table 7-22	Trusted path available to administrator (FTP_TRP.1(a))	78
Table 7-23	Trusted path available to normal user(FTP_TRP.1(b))	78
Table 7-24	Protocol used in the communications	79
Table 7-25	Event and Audit log	80
Table 7-26	Supplement of Interface	85
Table 7-27	Audit Log Data speciation	86

1. ST Introduction

1.1. ST Reference

• ST Title : KONICA MINOLTA bizhub C4050i/bizhub C3350i with FK-517,

DEVELOP ineo+ 4050i/ineo+ 3350i with FK-517 Security Target

• ST Version : 2.00

· Created on : February 27, 2020

• Created by : KONICA MINOLTA, INC.

1.2. TOE Reference

• TOE Name : KONICA MINOLTA bizhub C4050i/bizhub C3350i with FK-517,

DEVELOP ineo+ 4050i/ineo+ 3350i with FK-517

• Version : G00-45

The physical components of the TOE are the MFP body and the FAX kit. "KONICA MINOLTA bizhub C4050i/bizhub C3350i with FK-517" is equipped with FAX kit (product name FK-517, corresponding identification information AA1K) on the MFP body (KONICA MINOLTA bizhub C4050i, KONICA MINOLTA bizhub C3350i, and its version (G00-45)). "DEVELOP ineo+4050i/ineo+3350i with FK-517" is equipped with FAX kit (product name FK-517, corresponding identification information AA1K) on the MFP body (DEVELOP ineo+4050i, DEVELOP ineo+3350i and its version (G00-45)).

1.3. TOE Overview

1.3.1. TOE Type

The TOE is the multi-function printer (MFP) used in the network environment (LAN) and has the function to accumulate documents in addition to copy, scan, print and FAX functions.

1.3.2. Usage of the TOE

TOE's use environment is shown below, and the usage for the TOE is described. The hardware and software necessary for using the TOE, which are not the TOE, is described in 1.3.3.

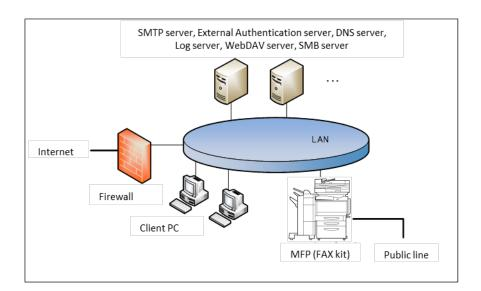


Figure 1-1 TOE's use environment

The TOE is used by connection LAN and public line, as shown in Figure 1-1. The User can operate the TOE by communication through the LAN or the operation panel with which the TOE is equipped.

(1) TOE (MFP)

TOE is connected to the intra-office LAN and the public line and performs the following function.

- · Electronic documents' RX
- Fax RX

The User can perform the following from the operation panel.

- MFP's various settings
- · Paper documents' Copy, Fax TX, Accumulation as electronic documents, Network TX
- · Accumulated documents' Print, Fax TX, Network TX, Deletion

(2) FAX kit

A device that is necessary for use Fax function. Set to TOE.

(3) LAN

Network used for the TOE setup environment

(4) Public line

Telephone line for transmitting the external fax

(5) Firewall

Device for protecting against the network attacks to intra-office LAN from the internet

(6) Client PC

By connecting to the LAN, this works as the client of the TOE. The user can access TOE from the client PC and operate the following by installing the printer driver in the client PC.

· Accumulation. Print of electronic documents

Also, the user can access TOE from the client PC and operate the following by installing the Web browser in the client PC.

- · MFP's various settings
- · Accumulation, Print of electronic documents
- · Accumulated documents' Network TX, Download, Deletion

(7) SMTP server

Server used for sending the electronic documents stored in the TOE and scanned data.

(8) External Authentication server

Server to identify and authenticate TOE users. This is used only when external server authentication method is used. Kerberos authentication is used in the external server authentication method.

(9) DNS server

Server for converting domain name to IP address

(10) Log server

Server to be destination of audit log TX function. The user can specify a WebDAV server as a destination for files recorded audit logs.

(11) WebDAV server

Server used for stored the electronic documents stored in the TOE and scanned data that are sent from TOE.

(12) SMB server

Server used for stored the electronic documents stored in the TOE and scanned data that are sent from TOE.

1.3.3. Necessary Hardware/Software for the TOE

As the hardware and software necessary for using the TOE, the configuration that was used for the TOE evaluation is as follows.

Hardware/Software	Used version for evaluation
Client PC (Web Brower)	Microsoft Internet Explorer 11
Distribution	KONICA MINOLTA C4050iSeries
Printer Driver	PCL/PS
External Authentication Server	Active Directory installed in Microsoft Windows Server 2012
External Authentication Server	R2 Standard
DNS Server	Active Directory installed in Microsoft Windows Server 2012
DNS Server	R2 Standard
SMTP Server Black Jumbo Dog Ver. 5.9.5	
Log Server	IIS 8.0 accompanying Microsoft Windows Server 2012 R2

Hardware/Software	Used version for evaluation	
	Standard	
W.I.D.W.G.	IIS 8.0 accompanying Microsoft Windows Server 2012 R2	
WebDAV Server	Standard	
SMB Server	File sharing by Microsoft Windows Server 2012 R2 Standard	

1.3.4. TOE's Main Security Functions

The TOE is connected to the LAN and a public line and provides the function for users to print, scan, copy, fax and store and retrieve documents and to communicate with the network. Also, in order to protect user documents and security-related data, the following security functions are provided.

Identification and authentication function to specify users, Access control function to restrict access to documents and various operations of TOE in accordance with the authority given to users, Security management function to restrict to users with administrator authority to set security functions, Audit function to record security-related events and send them to the log server, Trusted communication function to protect communication between TOE and external IT devices by IPsec, Encryption function to use for encrypting communication data in the trusted communication function, FAX separation function to ensure separation between PSTN and LAN, and Trusted operation function to prevent updating by illegal FW and detect unauthorized falsification FW during operation.

1.4. TOE Description

This paragraph explains the overview of the physical scope and logical scope of the TOE.

1.4.1. Physical Scope of the TOE

The TOE, as shown in Figure 1-2, is the MFP composed of main/sub power, operation panel, scanner unit, MFP controller unit, printer unit and FAX kit.

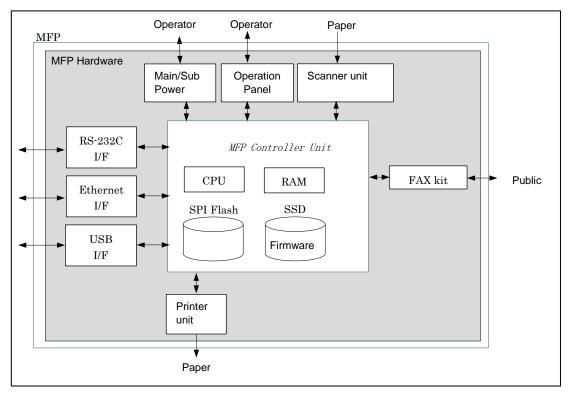


Figure 1-2 Physical scope of the TOE

(1) Main/sub power supply

Power switches for activating MFP.

(2) Operation Panel

An exclusive control device for the operation of MFP, equipped with a touch panel of a liquid crystal monitor.

(3) Scanner unit

A device that scans images and photos from paper and converts them into digital data.

(4) MFP Controller unit

A device that controls MFP.

(5) CPU

Central processing unit.

(6) RAM

A volatile memory used as the working area.

(7) SPI Flash

A nonvolatile memory that stores TSF data that decides MFP action. (Field-nonreplaceable)

(8) SSD

Field-nonreplaceable storage medium of 250GB. Stores the message data expressed in each country's language to display the response to access through the firmware, operation

panel and network, and various settings that the MFP needs. Additionally, electronical file is stored as a file.

(9) Firmware

Software that controls MFP operations.

(10)Printer unit

A device to print the image data which were converted for printing when receiving a print request from the MFP controller.

(11)RS-232C I/F

Interface which is usable for serial connection using D-sub 9-pin connectors. The maintenance function can be used through this interface at the time of a breakdown.

(12) Ethernet I/F

Interface which supports 10BASE-T, 100BASE-TX, and Gigabit Ethernet.

(13)USB I/F

Used for rewriting the firmware according to the guidance.

(14)FAX kit

A device that is used for communications for FAX-data transmission via the public line.

1.4.2. Guidance

The following show the list of guidance which compose this TOE.

Table 1-1 Guidance which compose TOE

Type	Guidance Name	Ver.	Language
FULL	bizhub C4050i User's Guide		Japanese
	bizhub C4050i/C3350i User's Guide	1.00	English
	ineo+ 4050i/3350i User's Guide		English
Security	bizhub C4050i User's Guide Security Functions		Japanese
Functions	bizhub C4050i/C3350i User's Guide [Security Operations]		English
	ineo+ 4050i/3350i User's Guide [Security Operations]	1.02	English

1.4.3. TOE's each part and identification

TOE is delivered in unit of MFP hardware, FAX kit, firmware and guidance.

Table 1-2 Delivery format and method of MFP hardware, FAX kit, firmware

Delivery unit	Identification	Format	Delivery method
MFP hardware	bizhub C4050i	hardware	Delivered by original box.
(Any of the right)	bizhub C3350i		
	ineo+ 4050i		

Delivery unit	Identification	Format	Delivery method
	ineo+ 3350i		
FAX kit	FK-517	hardware	Delivered by original box.
Firmware	A93E0Y0-F000-G00-45	file (exe)	Customer engineer (CE)
		(with digital	bring.
		signature)	

Table 1-3 Delivery format and method of Guidance

Guidance	Format	Delivery method	other
FULL	file (exe)	CE brings the exe file.	Delivery the guidance
	(with digital	Can get html file by executing the exe file.	corresponding to the MFP
Security	signature)	CE brings the exe file.	hardware. (FULL and
Functions		Can get pdf file by executing the exe file.	Security functions).
			The language
			(Japanese/English) is upon
			user's request.

1.4.4. Logical Scope for the TOE

TOE security functions and the basic functions are described below.

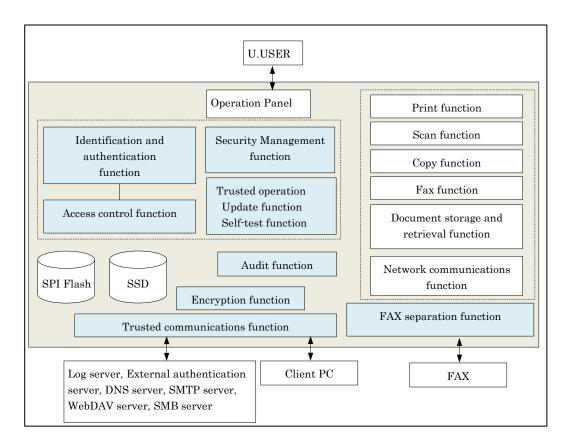


Figure 1-3 Logical scope of the TOE

1.4.4.1. Basic functions

TOE basic functions are described below.

(1) Print function

This function stores temporarily the print data received via LAN by using a printer driver of client PC or WC in the ID & Print user box or the password encrypted PDF user box and prints.

(2) Scan function

This function scans a paper document by user's operation from operation panel and generates a document file and sends (E-mail, WebDAV, SMB).

(3) Copy function

This function scans a paper document by user's operation from operation panel and copies a scanned image.

(4) FAX function

This function sends and receives documents through Public switched telephone network (PSTN) by using standard facsimile protocol.

TOE can accumulate documents and perform Fax TX the accumulated documents. The documents accumulated in the TOE that can perform Fax TX are Fax TX document. Also, Fax RX documents are accumulated in TOE and can print, delete, send (FAX, E-mail, WebDAV, SMB) and download.

· Fax TX function

Function to send a paper document and Fax TX document to the external fax device from the telephone line. The paper document is scanned by the operation on the panel and performs Fax TX. Fax TX document performs Fax TX by the operation on the panel.

· Fax RX function

Function to receive documents through the telephone line from the external fax.

(5) Document strange and retrieval function

This function stores electronic documents in Personal user box, Memory RX user box and Password Encrypted PDF used box or retrieve the stored electronic documents.

This function can store the electronic documents by scanning a paper document from operation panel, can store the document from the printer driver or WC of a client PC and can store the Fax document by Fax RX function. Stored electronic documents can retrieve from the operation panel and WC.

(6) Network communications function

This function sends and receives documents via local area network (LAN).

1.4.4.2. Security Functions

TOE security functions are described below.

(1) Identification and authentication function

This function verifies a person who intends to use the TOE is the authorized user using identification and authentication information obtained from the user, and to permit the use of the TOE only to a person who is determined to be an authorized user. There are two types of Authentication Method: MFP authentication method that TOE itself identifies and authenticates, and External server authentication method using external authentication server. This function includes the following functions.

- Function to stop the authentication when the number of continuous authentication failures reaches to the setting value.
- Function to display the input password in dummy characters at login.
- Function to register only password that satisfy the condition of minimum character of password, set by administrator for protecting the password quality.
- Function to terminate that session when no operation is performed for a certain period of time (the time set by the administrator) by the user who is identified and authenticated.
- Function to permit the access, only when requesting the password input and verifying the input password and confirm that it is correct password, when accessing the Memory RX user box (except FAX RX).

(2) Access control function

This function restricts the access to the assets in the TOE only to the permitted users.

(3) Encryption function

This function prevents (encrypts) from accessing to the data assets during the communication through LAN. Encryption keys are stored in RAM (volatile memory) and SSD.

(4) Trusted communications function

This function ensures that the communication is performed between known terminations. When communicating with the client PC, SMTP server, external authentication server, DNS server, Log server, WebDAV server and SMB server, this verifies the rightfulness of the connections and protects by encrypting the assets on the network using the Encryption function.

(5) Security management function

This function ensures that the ability to compose the security settings of TOE can be used only by the user with authorized administrator roles.

(6) Audit function

This function records logs of the events related to the TOE use and security with data and time information as a log file and provides it in the auditable form.

The log file is sent to log server by using the trusted communication function and can be viewed by the log server.

(7) Trusted operation function

This function verifies the authenticity of firmware to be updated and confirm that it is the correct one before starting the TOE firmware update, and self-test.

(8) FAX separation function

This function prevents the TOE's fax I/F to be used for creating a network bridge between the PSTN that TOE is connected and the network.

1.4.5. Glossary

The meanings of terms used in this ST are defined.

Table 1-4 Glossarv

Designation	Definition
Electronic document	Document data that digitized information such as characters and figures.
Paper document	Paper documents with information such as characters and figures.
WC	Web Connection.
	Function/Interface to operate TOE through Web browser.
Role	Role of U.USER.
	There are U. NORMAL and U.ADMIN.
	Moreover, U. ADMIN is divided into U. BUILTIN_ADMIN and
	U.USER_ADMIN.
SMB TX	Function which transmits to a computer and a public folder of
	server by converting scanned data, and electronic document saved
	in the TOE, to the available file on the computer.
U. BUILTIN_ADMIN	Role of U.USER.
(Built-in administrator)	Role given only to the administrator implemented in the TOE
	beforehand (built-in administrator).
U.USER_ADMIN	Role of U.USER.
(User administrator)	Role given by the U.ADMIN.
	Able to operate as this role by being succeed at the login from the
	interface for U.USER_ADMIN.
	Same as U. BUILTIN_ADMIN, exceeding the availability of
	addition and deletion of the role, and the handling at the time of
	failure.
WebDAV TX	Function which uploads to WebDAV server by converting scanned
	data, and the electric document saved in the TOE, to the available
	file on the computer.
	Also, used for when sending the log to log server.
Customer Engineer	Role of bringing the firmware and supporting the installation of
	TOE.
System Auto Reset	Function which logs out automatically when there is not access for a
	period of set time during logging-in.
System Auto Reset Time	Setup time by administrator. It logs out automatically after these
	time passes. Operation from the panel is an object.
Job	Document processing task which is sent to hard copy device. Single
	processing task can process more than one document.

Designation	Definition
Enhanced security settings	Function to set setting which is related to the behavior of the
	security function, collectively to the secure values and maintain it.
	When this function is activated, the use of the update function of the
	TOE through the network, maintenance function (use RS-232C I/F),
	and the initializing function of the network setting are prohibited,
	or alert screen is displayed when it is used. The alert screen is
	displayed when the setting value is changed. Then, Enhanced
	security settings become invalid if the setting value is changed (only
	administrator can do).
Session Auto terminate function	Function to terminate session automatically.
	Terminate the session automatically when no operation is
	performed for a certain period of time on each of operation panel
	and WC.
Print job input function	Function that the TOE receives the User ID, the login password and
	the print data which are sent from client PC. Only when the
	identification and authentication of User ID and login password
	succeeded, the print data are received.
User box	Directory to store documents.
	Stored documents include the accumulated documents, and
	documents included in the executing job.
	User who can save documents and operate, is different according to
	a user box.
User box password Password set for Memory RX user box	
User ID	Identification that is given to a user. The TOE specified a user by
(User ID)	that identification.
	At the external server authentication, this is composed of User ID +
	External server ID. On the interface such as operation panel, it is
	displayed as "User Name".
Temporary suspension and	Temporary suspension: to temporarily suspend the login of the
Release of User ID	considered User ID.
	Release: to release the temporary suspension.
User management function	Function to perform registration / deletion of user and addition /
	deletion / change of the access authority. Addition / deletion of role
	(U.USER_ADMIN)
	* Access authority: Authority to access the information related to
	documents and document process.
Management function of User	Function which sets authentication methods. (MFP
Authentication	authentication/External server authentication)
User authentication function	Function to authenticate TOE users.
	There are two types. MFP authentication (Internally
	authentication) and External server authentication (Externally
	authentication).
	U. BUILTIN_ADMIN is authenticated only by MFP authentication.
Login	To identify and authenticate on the TOE by user ID and login
	password.

Designation	Definition
Login Password	Password for logging in the TOE
(LOGIN PASSWORD)	
External sever authentication	Setting data related to the external authentication server.
setting data	(Including domain name which external server belongs to)
Audit log management function	Function as follows.
	· Set the accumulated amount of audit log
	・Set the TX date and time of audit log 監査ログの送信日時の設定
	· Send audit log
	· Delete audit log
Audit log function	Function to obtain audit logs.
Operation prohibition release	Time until a lock is released, when the number of continuous
time of Administrator	authentication failure is reached to the settings and the
authentication	$authentication\ of\ U.\ BUILTIN_ADMINISTRATOR\ is\ locked.$
Trusted Channel Management	Function to perform Trust Channel function, and to manage
Function	cryptographic method
Trusted communication function	Function to protect transmitting data via LAN by encryption.
Time information	Information of time. When any event occurred, the time information
	is recorded on audit log.
Auto logout time	Times set by administrator. Automatically logs out after the setting
	time. Web Connection is an object.
Accumulated document	Documents for storing and retrieving
ID & Print function	Function to save the document which has user name and password
(AUTH PRINT)	which is sent from PC on the network as the directed print
	document.
Authentication Failure Frequency	Threshold that administrator sets. Authentication function is
Threshold	locked when number of continuous authentication failure reached
	this threshold.

1.4.6. User Box

This paragraph describes the user box that the TOE provides. The TOE provides the following types of User box. (This is categorized base on the characteristic of user box, but this does not necessarily match to the display on the operation panel. Also, Bulletin Board User Box, etc., exists other than this, but except the types of user box described here, cannot be used.)

Table 1-5 System User Box

User box Type	Description
Memory RX user box	User box using for Fax function and Document storage and retrieval
	function.
	U. ADMIN preforms Memory RX setting.
	Password is set by U.ADMIN. The following operations are available on
	the documents stored in this user box.
	U. ADMIN
	· Delete
	U. NORMAL who knows the password.
	· Print
	· Change document name
	· Download
	· Preview
	· Delete
Password Encrypted	User box that stores the encrypted PDF (PDF file that requires inputting
PDF user box	password when it opened.) By specifying the document and inputting the
	password, the document can be printed.
	Used for Print function and Document storage and retrieval function.
ID & Print user box	User box that stores documents by ID & Print function.
	The ID & Print function is the print function that user sends print data
	including credentials from the printer driver or WC of the client PC and
	the TOE temporarily stores it in the ID & Print user box and then, user
	prints by logging in from the operation panel.

Table 1-6 Function user box

User box Type		
Personal user box	User box using for Fax function and Document storage and retrieval	
	function.	
	U. ADMIN and the owner of the corresponding user box (user logging in	
	by User ID that match to the corresponding user box's Box User ID) can	
	operate.	
	The following operations are available on the documents stored in this	
	user box.	
	U. ADMIN	
	• Delete	
	· Change of owner of the document in the corresponding user box by	
	changing the user box owner.	

User box Type	
	Owner of the user box
	· Modify
	· Print
	• Fax TX
	· Delete
	· Copy/Move to the same user box by the owner
	• E-mail TX
	· WebDAV TX
	· SMB TX
	· Download
	· Preview
	· Change of owner of the document in the corresponding user box by
	changing the user box owner

2. Conformance Claims

2.1. CC Conformance Claims

This ST conforms to the following Common Criteria (hereinafter referred to as "CC").

CC version : Version 3.1 Release 5

CC conformance : CC Part 2 (CCMB-2017-04-002) extended, CC Part 3

(CCMB-2017-04-003) conformant

2.2. PP Claim

This ST conforms to the following PP.

PP Name : Protection Profile for Hardcopy Devices

PP Version : 1.0 dated September 10, 2015

Errata : Protection Profile for Hardcopy Devices – v1.0 Errata #1, June 2017

2.3. PP Conformance Rationale

This satisfies the following conditions required by PP and is "Exact Conformance" as required by PP. Therefore, the TOE type is consistent with PP

· Required Uses

Printing, Scanning, Copying, Network communications, Administration

 $\bullet \ Conditionally \ Mandatory \ Uses$

PSTN faxing, Storage and retrieval

· Optional Uses

None

3. Security Problem Definition

3.1. Users

The user roles in the TOE are as follows.

Table 3-1 User Categories

	Designation		Definition
Ţ	U.USER		Any identified and authenticated User.
(Authorized user)			
	U. NORMAL		A User who has been identified and authenticated
	(Normal User)		and does not have an administrative role
	U. ADMIN	U. BUILTIN_ADMIN	A User who has been identified and authenticated
	(Administrator)	(built-in	and has an administrative role
		administrator)	
		U.USER_ADMIN	
		(User administrator)	

^{*}Refer to 1.4.5 Glossary about U. BUILTIN_ADMIN and U.USER_ADMIN

3.2. Assets

The assets in the TOE are as follows.

Table 3-2 Asset categories

Designation	Asset category	Definition
D.USER	User Data	Data created by and for Users that do not affect the operation of the TSF
D.TSF	TSF Data	Data created by and for the TOE that might affect the operation of the TSF

3.2.1. User Data

User Data is composed from the following two types.

Table 3-3 User Data types

V1		
Designation	User Data type	Definition
D.USER.DOC	User Document	Information contained in a User's Document, in electronic or
	Data	hardcopy form
D.USER.JOB	User Job Data	Information related to a User's Document or Document Processing
		Job

3.2.2. TSF Data

TSF Data is composed from the following two types.

Table 3-4 TSF Data types

Designation User Data type	Definition
----------------------------	------------

Designation	User Data type	Definition
D.TSF.PROT	Protected TSF	TSF Data for which alteration by a User who is neither the data
	Data	owner nor in an Administrator role might affect the security of the
		TOE, but for which disclosure is acceptable
D.TSF.CONF	Confidential TSF	TSF Data for which either disclosure or alteration by a User who is
	Data	neither the data owner nor in an Administrator role might affect the
		security of the TOE

3.3. Threat Definitions

Threats are defined by a threat agent that performs an action resulting in an outcome that has the potential to violate TOE security policies.

Table 3-5 Threats

Designation	Definition
T. UNAUTHORIZED_ACCESS	An attacker may access (read, modify, or delete) User
	Document Data or change (modify or delete) User Job Data in
	the TOE through one of the TOE's interfaces.
T.TSF_COMPROMISE	An attacker may gain Unauthorized Access to TSF Data in
	the TOE through one of the TOE's interfaces.
T.TSF_FAILURE	A malfunction of the TSF may cause loss of security if the
	TOE is permitted to operate.
T. UNAUTHORIZED_UPDATE	An attacker may cause the installation of unauthorized
	software on the TOE.
T.NET_COMPROMISE	An attacker may access data in transit or otherwise
	compromise the security of the TOE by monitoring or
	manipulating network communication.

3.4. Organizational Security Policy Definitions

OSPs that TOE realizes is as follows.

Table 3-6 Organizational Security Policies

Designation	Definition
P. AUTHORIZATION	Users must be authorized before performing Document
	Processing and administrative functions.
P. AUDIT	Security-relevant activities must be audited, and the log of
	such actions must be protected and transmitted to an
	External IT Entity.
P. COMMS_PROTECTION	The TOE must be able to identify itself to other devices on the
	LAN.
P.FAX_FLOW	If the TOE provides a PSTN fax function, it will ensure
	separation between the PSTN fax line and the LAN.

3.5. Assumption Definitions

Assumptions are conditions that must be satisfied in order to the Security Objectives and functional requirements to be effective.

Table 3-7 Assumptions

Designation	Definition
A. PHYSICAL	Physical security, commensurate with the value of the TOE
	and the data it stores or processes, is assumed to be provided
	by the environment.
A. NETWORK	The Operational Environment is assumed to protect the TOE
	from direct, public access to its LAN interface.
A. TRUSTED_ADMIN	TOE Administrators are trusted to administer the TOE
	according to site security policies.
A. TRAINED_USERS	Authorized Users are trained to use the TOE according to site
	security policies.

4. Security Objectives

4.1. Definitions of Security Objectives for the Operational Environment

Table 4-1 Security Objectives for the Operational Environment

Designation	Definition
OE. PHYSICAL_PROTECTION	The Operational Environment shall provide physical
	security, commensurate with the value of the TOE and the
	data it stores or processes.
OE. NETWORK_PROTECTION	The Operational Environment shall provide network security
	to protect the TOE from direct, public access to its LAN
	interface.
OE. ADMIN_TRUST	The TOE Owner shall establish trust that Administrators
	will not use their privileges for malicious purposes.
OE.USER_TRAINING	The TOE Owner shall ensure that Users are aware of site
	security policies and have the competence to follow them.
OE. ADMIN_TRAINING	The TOE Owner shall ensure that Administrators are aware
	of site security policies and have the competence to use
	manufacturer's guidance to correctly configure the TOE and
	protect passwords and keys accordingly.

5. Extended Components Definition

This ST defines the following extended components. These are a part of extended components defined by PP(Protection Profile for Hardcopy Devices 1.0 dated September 10, 2015, Protection Profile for Hardcopy Devices – v1.0 Errata #1, June 2017).

5.1. FAU_STG_EXT Extended: External Audit Trail Storage

Family Behavior:

This family defines requirements for the TSF to ensure that secure transmission of audit data from TOE to an External IT Entity.

Component leveling:



FAU_STG_EXT.1 External Audit Trail Storage requires the TSF to use a trusted channel implementing a secure protocol.

Management:

The following actions could be considered for the management functions in FMT:

• The TSF shall have the ability to configure the cryptographic functionality.

Audit:

The following actions should be auditable if FAU_GEN Security Audit Data Generation is included in the PP/ST:

· There are no auditable events foreseen.

FAU_STG_EXT.1 Extended: Protected Audit Trail Storage

Hierarchical to: No other components.

Dependencies: FAU_GEN.1 Audit data generation,

FTP_ITC.1 Inter-TSF trusted channel

FAU_STG_EXT.1.1 The TSF shall be able to transmit the generated audit data to an External IT Entity using a trusted channel according to FTP_ITC.1.

Rationale:

The TSF is required that the transmission of generated audit data to an External IT Entity which relies on a non-TOE audit server for storage and review of audit records. The storage of these audit records and the ability to allow the administrator to review these audit records is provided by the Operational Environment in that case. The Common Criteria does not provide a suitable SFR for the transmission of audit data to an External IT Entity.

This extended component protects the audit records, and it is therefore placed in the FAU class with a single component.

5.2. FCS_CKM_EXT Extended: Cryptographic Key Management

Family Behavior:

This family addresses the management aspects of cryptographic keys. Especially, this extended component is intended for cryptographic key destruction.

Component leveling:

FCS_CKM_EXT.4: Extended: Cryptographic Key Material 4

FCS_CKM_EXT.4 Cryptographic Key Material Destruction ensures not only keys but also key materials that are no longer needed are destroyed by using an approved method.

Management:

The following actions could be considered for the management functions in FMT:

· There are no management actions foreseen.

Audit:

The following actions should be auditable if FAU_GEN Security Audit Data Generation is included in the PP/ST:

· There are no auditable events foreseen.

FCS_CKM_EXT.4 Extended: Cryptographic Key Material Destruction

Hierarchical to: No other components.

Dependencies: [FCS_CKM.1(a) Cryptographic Key Generation (for asymmetric keys), or

FCS_CKM.1(b) Cryptographic key generation (Symmetric Keys)],

FCS_CKM.4 Cryptographic key destruction

FCS_CKM_EXT.4.1 The TSF shall destroy all plaintext secret and private cryptographic keys and cryptographic critical security parameters when no longer needed.

Rationale:

Cryptographic Key Material Destruction is to ensure the keys and key materials that are no longer needed are destroyed by using an approved method, and the Common Criteria does not provide a suitable SFR for the Cryptographic Key Material Destruction.

This extended component protects the cryptographic key and key materials against exposure, and it is therefore placed in the FCS class with a single component.

5.3. FCS_RBG_EXT

Extended: Cryptographic Operation (Random Bit Generation)

Family Behavior:

This family defines requirements for random bit generation to ensure that it is performed in accordance with selected standards and seeded by an entropy source.

Component leveling:



FCS_RBG_EXT.1 Random Bit Generation requires random bit generation to be performed in accordance with selected standards and seeded by an entropy source.

Management:

The following actions could be considered for the management functions in FMT:

· There are no management actions foreseen.

Audit:

The following actions should be auditable if FAU_GEN Security Audit Data Generation is included in the PP/ST:

· There are no auditable events foreseen.

FCS_RBG_EXT.1 Extended: Random Bit Generation

Hierarchical to: No other components.

Dependencies: No dependencies.

FCS_RBG_EXT.1.1 The TSF shall perform all deterministic random bit generation services in accordance with [selection: ISO/IEC 18031:2011, NIST SP 800-90A] using [selection: Hash DRBG (any), HMAC DRBG (any), CTR DRBG (AES)].

FCS_RBG_EXT.1.2 The deterministic RBG shall be seeded by an entropy source that accumulates entropy from [selection: [assignment: number of software-based sources] software-based noise source(s), [assignment: number of hardware-based sources] hardware-based noise source(s)] with a minimum of [selection: 128 bits, 256 bits] of entropy at least equal to the greatest security strength, according to ISO/IEC 18031:2011 Table C.1 "Security strength table for hash functions", of the keys and hashes that it will generate.

Rationale:

Random bits/number will be used by the SFRs for key generation and destruction, and the Common Criteria does not provide a suitable SFR for the random bit generation.

This extended component ensures the strength of encryption keys, and it is therefore placed in the FCS class with a single component.

5.4. FIA_PMG_EXT

Extended: Password Management

Family Behavior:

This family defines requirements for the attributes of passwords used by administrative users to ensure that strong passwords and passphrases can be chosen and maintained.

Component leveling:

FIA_PMG _EXT.1 Extended: Password Management 1

FIA_PMG_EXT.1 Password management requires the TSF to support passwords with varying composition requirements, minimum lengths, maximum lifetime, and similarity constraints.

Management:

The following actions could be considered for the management functions in FMT:

· There are no management actions foreseen.

Audit:

The following actions should be auditable if FAU_GEN Security Audit Data Generation is included in the PP/ST:

· There are no auditable events foreseen.

FIA_PMG_EXT.1 Extended: Password management

Hierarchical to: No other components.

Dependencies: No dependencies.

FIA_PMG_EXT.1.1 The TSF shall provide the following password management capabilities for User passwords:

- Minimum password length shall be settable by an Administrator and have the capability to require passwords of 15 characters or greater.

Rationale:

Password Management is to ensure the strong authentication between the endpoints of communication, and the Common Criteria does not provide a suitable SFR for the Password Management.

This extended component protects the TOE by means of password management, and it is therefore placed in the FIA class with a single component.

5.5. FPT_SKP_EXT Extended: Protection of TSF Data

Family Behavior:

This family addresses the requirements for managing and protecting the TSF data, such as cryptographic keys. This is a new family modelled as the FPT Class.

Component leveling:

FPT_SKP_EXT.1 Extended: Protection of TSF Data 1

FPT_SKP_EXT.1 Protection of TSF Data (for reading all symmetric keys), requires preventing symmetric keys from being read by any user or subject. It is the only component of this family.

Management:

The following actions could be considered for the management functions in FMT:

• There are no management actions foreseen.

Audit:

The following actions should be auditable if FAU_GEN Security Audit Data Generation is included in the PP/ST:

There are no auditable events foreseen.

FPT_SKP_EXT.1 Extended: Protection of TSF Data

Hierarchical to: No other components.

Dependencies: No dependencies.

FPT_SKP_EXT.1.1 The TSF shall prevent reading of all pre-shared keys, symmetric keys, and private keys.

Rationale:

Protection of TSF Data is to ensure the pre-shared keys, symmetric keys and private keys are protected securely, and the Common Criteria does not provide a suitable SFR for the protection of such TSF data.

This extended component protects the TOE by means of strong authentication using Pre-shared Key, and it is therefore placed in the FPT class with a single component.

5.6. FPT_TST_EXT.1 Extended: TSF testing

Family Behavior:

This family addresses the requirements for self-testing the TSF for selected correct operation.

Component leveling:

FPT_TST_EXT.1 Extended: TSF testing 1

FPT_TST_EXT.1 TSF testing requires a suite of self-testing to be run during initial start-up in order to demonstrate correct operation of the TSF.

Management:

The following actions could be considered for the management functions in FMT:

• There are no management actions foreseen.

Audit:

The following actions should be auditable if FAU_GEN Security Audit Data Generation is included in the PP/ST:

· There are no auditable events foreseen.

FPT_TST_EXT.1 Extended: TSF testingHierarchical to: No other components.Dependencies: No dependencies.

FPT_TST_EXT.1.1 The TSF shall run a suite of self-tests during initial start-up (and power on) to demonstrate the correct operation of the TSF

Rationale:

TSF testing is to ensure the TSF can be operated correctly, and the Common Criteria does not provide a suitable SFR for the TSF testing. In particular, there is no SFR defined for TSF testing.

This extended component protects the TOE, and it is therefore placed in the FPT class with a single component.

5.7. FPT_TUD_EXT Extended: Trusted Update

Family Behavior:

This family defines requirements for the TSF to ensure that only administrators can update the TOE firmware/software, and that such firmware/software is authentic.

Component leveling:

FPT TUD EXT.1 Extended: Trusted Update

FPT_TUD_EXT.1 Trusted Update, ensures authenticity and access control for updates.

Management:

The following actions could be considered for the management functions in FMT:

• There are no management actions foreseen.

Audit:

The following actions should be auditable if FAU_GEN Security Audit Data Generation is included in the PP/ST:

· There are no auditable events foreseen.

FPT TUD EXT.1 Trusted Update

Hierarchical to: No other components.

Dependencies: [FCS_COP.1(b) Cryptographic Operation (for signature

generation/verification),

FCS_COP.1(c) Cryptographic operation (Hash Algorithm)].

FPT_TUD_EXT.1.1 The TSF shall provide authorized administrators the ability to query the current version of the TOE firmware/software.

FPT_TUD_EXT.1.2 The TSF shall provide authorized administrators the ability to initiate updates to TOE firmware/software.

FPT_TUD_EXT.1.3 The TSF shall provide a means to verify firmware/software updates to the TOE using a digital signature mechanism and [selection: *published hash, no other functions*] prior to installing those updates.

Rationale:

Firmware/software is a form of TSF Data, and the Common Criteria does not provide a suitable SFR for the management of firmware/software. In particular, there is no SFR defined for importing TSF Data.

This extended component protects the TOE, and it is therefore placed in the FPT class with a single component.

5.8. FDP_FXS_EXT Extended: Fax Separation

Family Behavior:

This family addresses the requirements for separation between Fax PSTN line and the LAN to which TOE is connected.

Component leveling:



FDP_FXS_EXT.1 Fax Separation, requires the fax interface cannot be used to create a network bridge between a PSTN and a LAN to which TOE is connected.

Management:

The following actions could be considered for the management functions in FMT:

• There are no management actions foreseen.

Audit:

The following actions should be auditable if FAU_GEN Security Audit Data Generation is included in the PP/ST:

· There are no auditable events foreseen.

FDP_FXS_EXT.1 Extended: Fax separation

Hierarchical to: No other components.

Dependencies: No dependencies.

FDP_FXS_EXT.1.1 The TSF shall prohibit communication via the fax interface, except transmitting or receiving User Data using fax protocols.

Rationale:

Fax Separation is to protect a LAN against attack from PSTN line, and the Common Criteria does not provide a suitable SFR for the Protection of TSF or User Data.

This extended component protects the TSF Data or User Data, and it is therefore placed in the FDP class with a single component.

5.9. FCS IPSEC EXT Extended: IPsec selected

Family Behavior:

This family addresses requirements for protecting communications using IPsec.

Component leveling:

FCS_IPSEC_EXT.1 Extended: IPsec selected 1

FCS_IPSEC_EXT.1 IPsec requires that IPsec be implemented as specified.

Management:

The following actions could be considered for the management functions in FMT:

· There are no management actions foreseen.

Audit:

The following actions should be auditable if FAU_GEN Security Audit Data Generation is included in the PP/ST:

· Failure to establish an IPsec SA

FCS IPSEC EXT.1 Extended: IPsec selected

Hierarchical to: No other components.

Dependencies: FIA_PSK_EXT.1 Extended: Pre-Shared Key Composition

FCS_CKM.1(a) Cryptographic Key Generation (for asymmetric keys)

FCS_COP.1(a) Cryptographic Operation (Symmetric

encryption/decryption)

FCS_COP.1(b) Cryptographic Operation (for signature

generation/verification)

FCS_COP.1(c) Cryptographic Operation (Hash Algorithm)

FCS_COP.1(g) Cryptographic Operation (for keyed-hash message

authentication)

FCS_RBG_EXT.1 Extended: Cryptographic Operation (Random Bit

Generation)

FCS_IPSEC_EXT.1.1 The TSF shall implement the IPsec architecture as specified in RFC 4301.

FCS_IPSEC_EXT.1.2 The TSF shall implement [selection: tunnel mode, transport mode].

FCS_IPSEC_EXT.1.3 The TSF shall have a nominal, final entry in the SPD that matches anything that is otherwise unmatched and discards it.

FCS_IPSEC_EXT.1.4 The TSF shall implement the IPsec protocol ESP as defined by RFC 4303 using [selection: the cryptographic algorithms AES-CBC-128 (as specified by RFC 3602) together with a Secure Hash Algorithm (SHA)-based HMAC, AES-CBC-256 (as specified by RFC

3602) together with a Secure Hash Algorithm (SHA)-based HMAC, AES-GCM-128 as specified in RFC 4106, AES-GCM-256 as specified in RFC 4106.

FCS_IPSEC_EXT.1.5 The TSF shall implement the protocol: [selection: *IKEv1*, using Main Mode for Phase 1 exchanges, as defined in RFCs 2407, 2408, 2409, RFC 4109, [selection: no other RFCs for extended sequence numbers, RFC 4304 for extended sequence numbers], and [selection: no other RFCs for hash functions, RFC 4868 for hash functions]; *IKEv2* as defined in RFCs 5996 [selection: with no support for NAT traversal, with mandatory support for NAT traversal as specified in section 2.23], and [selection: no other RFCs for hash functions, RFC 4868 for hash functions]].

FCS_IPSEC_EXT.1.6 The TSF shall ensure the encrypted payload in the [selection: IKEv1, IKEv2] protocol uses the cryptographic algorithms AES-CBC-128, AES-CBC-256 as specified in RFC 3602 and [selection: AES-GCM-128, AES-GCM-256 as specified in RFC 5282, no other algorithm].

FCS_IPSEC_EXT.1.7 The TSF shall ensure that IKEv1 Phase 1 exchanges use only main mode.

FCS_IPSEC_EXT.1.8 The TSF shall ensure that [selection: IKEv2 SA lifetimes can be established based on [selection: number of packets/number of bytes; length of time, where the time values can be limited to: 24 hours for Phase 1 SAs and 8 hours for Phase 2 SAs]; IKEv1 SA lifetimes can be established based on [selection: number of packets/number of bytes; length of time, where the time values can be limited to: 24 hours for Phase 1 SAs and 8 hours for Phase 2 SAs]].

FCS_IPSEC_EXT.1.9 The TSF shall ensure that all IKE protocols implement DH Groups 14 (2048-bit MODP), and [selection: 24 (2048-bit MODP with 256-bit POS), 19 (256-bit Random ECP), 20 (384-bit Random ECP, 5 (1536-bit MODP)), [assignment: other DH groups that are implemented by the TOE], no other DH groups].

FCS_IPSEC_EXT.1.10 The TSF shall ensure that all IKE protocols perform Peer Authentication using the [selection: RSA, ECDSA] algorithm and Pre-shared Keys

Rationale:

IPsec is one of the secure communication protocols, and the Common Criteria does not provide a suitable SFR for the communication protocols using cryptographic algorithms.

This extended component protects the communication data using cryptographic algorithms, and it is therefore placed in the FCS class with a single component.

5.10. FIA_PSK_EXT

Extended: Pre-Shared Key Composition

Family Behavior:

This family defines requirements for the TSF to ensure the ability to use pre-shared keys for IPsec.

Component leveling:

FIA_PSK_EXT.1 Extended: Pre-Shared Key Composition 1

FIA_PSK_EXT.1 Pre-Shared Key Composition, ensures authenticity and access control for updates.

Management:

The following actions could be considered for the management functions in FMT:

• There are no management actions foreseen.

Audit:

The following actions should be auditable if FAU_GEN Security Audit Data Generation is included in the PP/ST:

· There are no auditable events foreseen.

FIA_PSK_EXT.1 Extended: Pre-Shared Key Composition

Hierarchical to: No other components.

Dependencies: FCS_RBG_EXT.1 Extended: Cryptographic Operation (Random Bit

Generation).

FIA_PSK_EXT.1.1 The TSF shall be able to use pre-shared keys for IPsec.

FIA_PSK_EXT.1.2 The TSF shall be able to accept text-based pre-shared keys that are:

- 22 characters in length and [selection: [assignment: other supported lengths], no other lengths];
- composed of any combination of upper and lower case letters, numbers, and special characters (that include: "!", "@", "#", "\$", "%", "%", "&", "*", "(", and ")").

FIA_PSK_EXT.1.3 The TSF shall condition the text-based pre-shared keys by using [selection: SHA-1, SHA-256, SHA-512, [assignment: method of conditioning text string]] and be able to [selection: use no other pre-shared keys; accept bit-based pre-shared keys; generate bit-based pre-shared keys using the random bit generator specified in FCS_RBG_EXT.1].

Rationale:

Pre-shared Key Composition is to ensure the strong authentication between the endpoints of communications, and the Common Criteria does not provide a suitable SFR for the Pre-shared Key Composition.

This extended component protects the TOE by means of strong authentication, and it is therefore placed in the FIA class with a single component.

6. Security Requirements

6.1. Security Functional Requirements

In this chapter, the TOE security functional requirements for achieving the security objectives specified in Chapter 4.1 are described. This quoted from the security functional requirements specified in the CC Part 2. The security functional requirements which are not specified in the CC Part 2 are quoted from the extended security functional requirements specified in the PP (Protection Profile for Hardcopy Devices 1.0 dated September 10, 2015, Protection Profile for Hardcopy Devices – v1.0 Errata #1, June 2017).

<Method of specifying security functional requirement "Operation">

"Bold" indicates parts of an SFR completed or refined in [PP] and are related to the original SFR definition or extended component definition in Common Criteria Part 2.

"Italic" indicates parts that is necessary to select and/or complete in ST and it is selected and/or completed in [ST].

"Bold" and "Italic" indicate parts of an SFR completed or refined in [PP] and are related to the original SFR definition or extended component definition in Common Criteria Part 2. These are also selected and/or completed in the ST.

SFR component with a character in the parentheses such as (a), (b) etc. means that it is used repeatedly. Extended components are identified by adding "_EXT" to the SFR identification.

6.1.1. Mandatory Requirements

6.1.1.1. Class FAU: Security Audit

FAU_GEN.1	Audit data generation					
(for O. AUDIT)	(for O. AUDIT)					
	Hierarchical to	:	No other components.			
	Dependencies	:	FPT_STM.1 Reliable time stamps			
FAU_GEN.1.1	The TSF shall be able to generate an audit record of the following auditable events:					
	a) Start-up and shutdown of the audit functions;					
	b) All auditable events for the not specified level of audit; and					
	c) All auditable events specified in Table 6-1,[assignment: other specifically defined					
	auditable events].					
	[assignment: other specifically defined auditable events]					
	None					
FAU_GEN.1.2	The TSF shall record within each audit record at least the following information:					

- a) Date and time of the event, type of event, subject identity (if applicable), and the outcome (success or failure) of the event; and
- b) For each audit event type, based on the auditable event definitions of the functional components included in the PP/ST, additional information specified in Table 6-1, [assignment: other audit relevant information].

Table 6-1 Auditable Events

Auditable event	Relevant SFR	Additional information
Job completion	FDP_ACF.1	Type of job
Unsuccessful User authentication	FIA_UAU.1	None
Unsuccessful User identification	FIA_UID.1	None
Use of management functions	FMT_SMF.1	None
Modification to the group of Users	FMT_SMR.1	None
that are part of a role		
Changes to the time	FPT_STM.1	None
Failure to establish session	FTP_ITC.1,	Reason for failure
	FTP_TRP.1(a),	
	FTP_TRP.1(b)	

[assignment: other audit relevant information]

None

FAU_GEN.2	User identity association			
(for O. AUDIT)				
	Hierarchical to : No other components.			
	Dependencies	:	FAU_GEN.1 Audit data generation	
			FIA_UID.1 Timing of identification	
FAU_GEN.2.1	For audit events resulting from actions of identified users, the TSF shall be able to			
	associate each auditable event with the identity of the user that caused the event.			

FAU_STG_EXT.1	Extended: External Audit Trail Storage		
(for O. AUDIT)			
	Hierarchical to	:	No other components.
	Dependencies	:	FAU_GEN.1 Audit data generation,
			FTP_ITC.1 Inter-TSF trusted channel.
FAU_STG_EXT.1.1	The TSF shall be able to transmit the generated audit data to an External IT Entity		
	using a trusted channel according to FTP_ITC.1.		

6.1.1.2. Class FCS: Cryptographic Support

FCS_CKM.1(a) Cryptographic Key Generation (for asymmetric keys)						
(for O. COMMS_PROTECTION)						

	Hierarchical to	:	No other components.	
	Dependencies	:	[FCS_CKM.2 Cryptographic key distribution, or	
			FCS_COP.1(b) Cryptographic Operation (for signature	
			generation/verification)]	
			FCS_COP.1(i) Cryptographic operation (Key Transport)]	
			FCS_CKM_EXT.4 Extended: Cryptographic Key Material	
			Destruction	
FCS_CKM.1.1(a)			shall generate asymmetric cryptographic keys used for key	
	establishment in a	cco:	rdance with [selection:	
	· NIST Specia	l Pı	ublication 800-56A, "Recommendation for Pair-Wise Key	
	Establishme	ent.	Schemes Using Discrete Logarithm Cryptography" for finite	
		-	establishment schemes;	
	_		ablication 800-56A, "Recommendation for Pair-Wise Key	
			Schemes Using Discrete Logarithm Cryptography" for elliptic	
			establishment schemes and implementing "NIST curves" P-256,	
			tion: P-521, no other curves] (as defined in FIPS PUB 186-4,	
	"Digital Sign	atu.	re Standard")	
	· NIST Specia.	l Pu	ablication 800-56B, "Recommendation for Pair-Wise Key	
	_		Schemes Using Integer Factorization Cryptography" for	
			establishment schemes	
	and specified cry	ptog	graphic key sizes equivalent to, or greater than, a symmetric key	
	strength of 112 bit	s.		
	[selection:			
	· NIST Specia.	l Pu	ablication 800-56A, "Recommendation for Pair-Wise Key	
	Establishment Schemes Using Discrete Logarithm Cryptography" for finite			
	field-based key establishment schemes;			
	· NIST Specia.	l Pu	ablication 800-56A, "Recommendation for Pair-Wise Key	
	Establishmer	nt S	Schemes Using Discrete Logarithm Cryptography" for elliptic	
			establishment schemes and implementing "NIST curves" P-256,	
			tion: P-521, no other curves] (as defined in FIPS PUB 186-4,	
	"Digital Sign	atu	re Standard")	
	· NIST Specia.	l Pu	ablication 800-56B, "Recommendation for Pair-Wise Key	
	_		Schemes Using Integer Factorization Cryptography" for	
			establishment schemes	
]	•		
	NIST Special	Pub	olication 800-56A, "Recommendation for Pair-Wise Key	
	Establishment S	che	mes Using Discrete Logarithm Cryptography" for elliptic	
	curve-based key	esta	ablishment schemes and implementing "NIST curves" P-256,	
	P-384 and [selection	on:	P-521, no other curves] (as defined in FIPS PUB 186-4, "Digital	
	Signature Standar	rd")		
	NIST Special	Pub	lication 800-56B, "Recommendation for Pair-Wise Key	
	Establishment Sc	hen	nes Using Integer Factorization Cryptography" for RSA-based	
	key establishment	sch	hemes	
	•			

FCS_CKM.1(b)	Cryptographic I	Key	Generation (Symmetric Keys)
(for O. COMMS_P	PROTECTION, O.	ST	ORAGE_ENCRYPTION)
	Hierarchical to	:	No other components.
	Dependencies	:	[FCS_CKM.2 Cryptographic key distribution, or
			FCS_COP.1(a) Cryptographic Operation (Symmetric
			encryption/decryption)
			FCS_COP.1(d) Cryptographic Operation (AES Data
			Encryption/Decryption)
			FCS_COP.1(e) Cryptographic Operation (Key Wrapping)
			FCS_COP.1(f) Cryptographic operation (Key Encryption)]
			FCS_COP.1(g) Cryptographic Operation (for keyed-hash
			message authentication)
			FCS_COP.1(h) Cryptographic Operation (for keyed-hash
			message authentication)]
			FCS_CKM_EXT.4 Extended: Cryptographic Key Material
			Destruction
			FCS_RBG_EXT.1 Extended: Cryptographic Operation
			(Random Bit Generation)
FCS_CKM.1.1(b)	Refinement: The TSF shall generate symmetric cryptographic keys using a Random		
	Bit Generator as specified in FCS_RBG_EXT.1 and specified cryptographic key sizes		
	[selection: 128 bit, 256 bit] that meet the following: No Standard.		
	[selection: 128 bit, 256 bit]		
	128 bit, 256 bit		

FCS_CKM_EXT.4	Extended: Cryptographic Key Material Destruction			
(for O. COMMS_PROTECTION, O. STORAGE_ENCRYPTION, O. PURGE_DATA)				
	Hierarchical to	:	No other components.	
	Dependencies	:	[FCS_CKM.1(a) Cryptographic Key Generation (for asymmetric keys), or FCS_CKM.1(b) Cryptographic key generation (Symmetric Keys)], FCS_CKM.4 Cryptographic key destruction	
FCS_CKM_EXT.4.1	The TSF shall destroy all plaintext secret and private cryptographic keys and			
	cryptographic critical security parameters when no longer needed.			

FCS_CKM.4	Cryptographic key destruction				
(for O. COMMS_PRO	(for O. COMMS_PROTECTION, O. STORAGE_ENCRYPTION, O. PURGE_DATA)				
	Hierarchical to	:	No other components.		
	Dependencies	:	[FCS_CKM.1(a) Cryptographic Key Generation (for		
			asymmetric keys), or		
			FCS_CKM.1(b) Cryptographic key generation (Symmetric		
			Keys)],		

FCS_CKM.4.1

Refinement: The TSF shall destroy cryptographic keys in

accordance with a specified cryptographic key destruction method [selection:

For volatile memory, the destruction shall be executed by [selection: powering off a device, [assignment: other mechanism that ensures keys are destroyed]].

For nonvolatile storage, the destruction shall be executed by a [selection: single, three or more times] overwrite of key data storage location consisting of [selection: a pseudo random pattern using the TSF's RBG (as specified in FCS_RBG_EXT.1), a static pattern], followed by a [selection: read-verify, none]. If read-verification of the overwritten data fails, the process shall be repeated again;

] that meets the following: [selection: NIST SP800-88, no standard].

selection:

For volatile memory, the destruction shall be executed by [selection: powering off a device, [assignment: other mechanism that ensures keys are destroyed]].

For nonvolatile storage, the destruction shall be executed by a [selection: single, three or more times] overwrite of key data storage location consisting of [selection: a pseudo random pattern using the TSF's RBG (as specified in FCS_RBG_EXT.1), a static pattern], followed by a [selection: read-verify, none]. If read-verification of the overwritten data fails, the process shall be repeated again;

For volatile memory, the destruction shall be executed by [selection: powering off a device, [assignment: other mechanism that ensures keys are destroyed]].

For nonvolatile storage, the destruction shall be executed by a [selection: single, three or more times] overwrite of key data storage location consisting of [selection: a pseudo random pattern using the TSF's RBG (as specified in FCS_RBG_EXT.1), a static

pattern], followed by a [selection: read-verify, none]. If read-verification of the overwritten data fails, the process shall be repeated again;

[selection: powering off a device, [assignment: other mechanism that ensures keys are destroyed]]

powering off a device

[assignment: other mechanism that ensures keys are destroyed] メモリの解放 Free of memory

[selection: single, three or more times]

single

[selection: a pseudo random pattern using the TSF's RBG (as specified in FCS_RBG_EXT.1), a static pattern]

a static pattern

[selection: read-verify, none]

none

[selection: NIST SP800-88, no standard]

no standard

FCS_COP.1(a)	Cryptographic Operation (Symmetric encryption/decryption)			
(for O.COMMS_PROTECTION)				
	Hierarchical to	:	No other components.	

	Dependencies	:	[FDP_ITC.1 Import of user data without security attributes, or	
			FDP_ITC.2 Import of user data with security attributes, or	
			FCS_CKM.1(b) Cryptographic key generation (Symmetric	
			Keys)]	
			FCS_CKM_EXT.4 Extended: Cryptographic Key Material	
			Destruction	
FCS_COP.1.1(a)	Refinement: The TSF shall perform encryption and decryption in accordance with a			
	specified cryptographic algorithm AES operating in [assignment: one or more modes]			
	and cryptographic key sizes 128-bits and 256-bits that meets the following:			
	• FIPS PUB 197, "Advanced Encryption Standard (AES)"			
	· [Selection: NIST SP 800-38A, NIST SP 800-38B, NIST SP 800-38C, NIST SP			
	800-38D			
	[assignment: one or more modes]			
	CBC			
	[Selection: NIST SP 800-38A, NIST SP 800-38B, NIST SP 800-38C, NIST SP 800-38D]			
	NIST SP 800-38A			

FCS_COP.1(b)	Cryptographic Operation (for signature generation/verification)					
(for O.UPDATE_	TE_VERIFICATION, O.COMMS_PROTECTION)					
	Hierarchical to :		No other components.			
	Dependencies	:	[FDP_ITC.1 Import of user data without security attributes, or			
			FDP_ITC.2 Import of user data with security attributes, or			
			FCS_CKM.1 Cryptographic key generation			
			FCS_CKM.1(a) Cryptographic Key Generation (for asymmetric			
			keys)]			
			FCS_CKM_EXT.4 Extended: Cryptographic Key Material			
			Destruction			
FCS_COP.1.1(b)	Refinement: The	TSF	shall perform cryptographic signature services in			
	accordance with a [selection:					
	· Digital Signature Algorithm (DSA) with key sizes (modulus) of					
	[assignment:2048 bits or greater],					
	· RSA Digital Signature Algorithm (rDSA) with key sizes (modulus) of [assignment: 2048 bits or greater], or					
	• Elliptic Curve Digital Signature Algorithm (ECDSA) with key sizes					
	[assignment: 256 bits or greater]] that meets the following [selection:					
	Case: Dig	ital	Signature Algorithm			
	• FIPS P	UB.	186-4, "Digital Signature Standard"			
	Case: RSA Digital Signature Algorithm					
	• FIPS PUB 186-4, "Digital Signature Standard"					
	Case: Elliptic Curve Digital Signature Algorithm					
	• FIPS PUB 186-4, "Digital Signature Standard"					
	• The TSF shall implement "NIST curves" P-256, P384 and [selection: P521,					
	no other o	urv	es] (as defined in FIPS PUB 186-4, "Digital Signature			
	Standard	").				

]

[selection:

- · Digital Signature Algorithm (DSA) with key sizes (modulus) of [assignment:2048 bits or greater],
- · RSA Digital Signature Algorithm (rDSA) with key sizes (modulus) of [assignment: 2048 bits or greater], or
- Elliptic Curve Digital Signature Algorithm (ECDSA) with key sizes of [assignment: 256 bits or greater]]

RSA Digital Signature Algorithm (rDSA) with key sizes (modulus) of [assignment: 2048 bits or greater]

[assignment: 2048 bits or greater] 2048 bits, 3072bits

[selection:

Case: Digital Signature Algorithm

• FIPS PUB 186-4, "Digital Signature Standard"

Case: RSA Digital Signature Algorithm

• FIPS PUB 186-4, "Digital Signature Standard"

Case: Elliptic Curve Digital Signature Algorithm

- FIPS PUB 186-4, "Digital Signature Standard"
- The TSF shall implement "NIST curves" P-256, P384 and [selection: P521, no other curves] (as defined in FIPS PUB 186-4, "Digital Signature Standard").

]

FIPS PUB 186-4, "Digital Signature Standard"

FCS_RBG_EXT.1	Extended: Cryptographic Operation (Random Bit Generation)				
(for O.STORAGE_ENCRYPTION and O.COMMS_PROTECTION)					
	Hierarchical to :	: No other components.			
	Dependencies :	: No dependencies.			
FCS_RBG_EXT.1.1	The TSF shall perfor	rm all deterministic random bit generation services in			
	accordance with [sele	ection: ISO/IEC 18031:2011, NIST SP 800-90A] using [selection:			
	Hash_DRBG (any), H	Hash_DRBG (any), HMAC_DRBG (any), CTR_DRBG (AES)].			
	[selection: ISO/IEC 18031:2011, NIST SP 800-90A]				
	NIST SP 800-90A				
	[selection: Hash_DRBG (any), HMAC_DRBG (any), CTR_DRBG (AES)]				
	CTR_DRBG (AES)				
FCS_RBG_EXT.1.2	The deterministic RBG shall be seeded by at least one entropy source that				
	accumulates entropy from [selection: [assignment: number of software-based				
	sources] software-bas	sed noise source(s), [assignment: number of hardware-based			

sources] hardware-based noise source(s)] with a minimum of [selection: 128 bits, 256 bits] of entropy at least equal to the greatest security strength, according to ISO/IEC 18031:2011 Table C.1 "Security Strength Table for Hash Functions", of the keys and hashes that it will generate.

[selection: [assignment: number of software-based sources] software-based noise source(s), [assignment: number of hardware-based sources] hardware-based noise source(s)]

[assignment: number of software-based sources] software-based noise source(s)

[assignment: number of software-based sources]
one software-based source

[selection: 128 bits, 256 bits]
256 bits

6.1.1.3. Class FDP: User Data Protection

FDP_ACC.1	Subset access control			
(for O.ACCESS_0	· O.ACCESS_CONTROL and O.USER_AUTHORIZATION)			
	Hierarchical to	:	No other components.	
	Dependencies	:	FDP_ACF.1 Security attribute based access control	
FDP_ACC.1.1	Refinement: The TS	Refinement: The TSF shall enforce the User Data Access Control SFP on subjects,		
	objects, and operations among subjects and objects specified in Table 6-2			
	D.USER.DOC Acces	ss (Control SFP and Table 6-3 D.USER.JOB Access Control SFP.	

FDP_ACF.1	Security attribute based access control			
(for O.ACCESS_0	(for O.ACCESS_CONTROL and O.USER_AUTHORIZATION)			
	Hierarchical to	:	No other components.	
	Dependencies	:	FDP_ACC.1 Subset access control	
			FMT_MSA.3 Static attribute initialization	
FDP_ACF.1.1	Refinement: The T	SF	shall enforce the User Data Access Control SFP to objects based	
	on the following: si	ubje	ects, objects, and attributes specified in Table 6-2 D.USER.DOC	
	Access Control SF	P ar	nd Table 6-3 D.USER.JOB Access Control SFP.	
FDP_ACF.1.2	Refinement: The T	SF	shall enforce the following rules to determine if an operation	
	among controlled s	among controlled subjects and controlled objects is allowed: <i>rules governing access</i>		
	among controlled subjects and controlled objects using controlled operations on			
	controlled objects	controlled objects specified in Table 6-2 D.USER.DOC Access Control SFP and Table		
	6-3 D.USER.JOB Access Control SFP.			
FDP_ACF.1.3	Refinement: The T	SF	shall explicitly authorise access of subjects to objects based on	
	the following addit	iona	al rules: [assignment: rules that do not conflict with the User	
	Data Access Contr	ol S	SFP, based on security attributes, that explicitly authorise access	
	of subjects to object	of subjects to objects].		
	[assignment: rules	[assignment: rules that do not conflict with the User Data Access Control SFP, based		
	on security attribu	on security attributes, that explicitly authorise access of subjects to objects]		
	None			
FDP_ACF.1.4	Refinement: The T	SF	shall explicitly deny access of subjects to objects based on the	

following additional rules: [assignment: rules that do not conflict with the User Data Access Control SFP, based on security attributes, that explicitly deny access of subjects to objects].

[assignment: rules that do not conflict with the User Data Access Control SFP, based on security attributes, that explicitly deny access of subjects to objects]

None

Table 6-2 D.USER.DOC Access Control SFP

		"Create"	"Read"	"Modify"	"Delete"
	Operation :	Submit a document to be printed	View image or Release printed output	Modify stored document	Delete stored document
Print	Job owner	(note 1)	permitted	permitted	permitted
	U.ADMIN	denied	denied	denied	permitted
	U.NORMAL	denied	denied	denied	denied
	Unauthenticated	(condition 1)	denied	denied	denied
	Operation :	Submit a document for scanning	View scanned image	Modify stored image	Delete stored image
Scan	Job owner	(note 2)	denied	permitted	permitted
	U.ADMIN	denied	denied	denied	permitted
	U.NORMAL	denied	denied	denied	denied
	Unauthenticated	denied	denied	denied	denied
	Operation :	Submit a document for copying	View scanned image or Release printed copy	Modify stored image	Delete stored image
Сору	T 1	(, a)	output	* 1	* 1
	Job owner	(note 2)	permitted	permitted	permitted
	U.ADMIN	denied	denied	denied	permitted
	U.NORMAL	denied	denied	denied	denied
	Unauthenticated	denied	denied	denied	denied
	Operation :	Submit a document to send as a fax	View scanned image	Modify stored image	Delete stored image
Fax send	Job owner	(note 2)	denied	permitted	permitted
	U.ADMIN	denied	denied	denied	permitted
	U.NORMAL	denied	denied	denied	denied
	Unauthenticated	denied	denied	denied	denied
Fax receive	Operation:	Receive a fax and store it	View fax image or Release printed fax output	Modify image of received fax	Delete image of received fax
1000176	Fax owner	(note 3)	permitted	permitted	(注 1)
	U.ADMIN	(note 4)	denied	denied	(注 1)
	U.NORMAL	(note 4)	denied	denied	denied
	Unauthenticated	(condition 1)	denied	denied	denied
Storage/	Operation :	Store document	Retrieve stored document	Modify stored document	Delete stored document
retrieval	Job owner	(note 1)	permitted	permitted	permitted
Tenleval	U.ADMIN	permitted	denied	denied	permitted
	U.NORMAL	permitted	denied	denied	denied
	Unauthenticated	(condition 1)	denied	denied	denied

Table 6-3 D.USER.JOB Access Control SFP

		"Create"	"Read"	"Modify"	"Delete"
	Operation :	Create print	View print	Modify print	Cancel print
		job	queue / log	job	job
Print	Job owner	(note 1)	permitted	denied	permitted
Print	U.ADMIN	denied	permitted	denied	permitted
	U.NORMAL	denied	permitted	denied	denied
	Unauthenticated	denied	permitted	denied	denied
	Operation :	Create scan	View scan	Modify scan	Cancel scan job
		job	status / log	job	
Scan	Job owner	(note 2)	permitted	denied	permitted
Scali	U.ADMIN	denied	permitted	denied	permitted
	U.NORMAL	denied	permitted	denied	denied
	Unauthenticated	denied	permitted	denied	denied
	Operation :	Create copy	View copy	Modify copy	Cancel copy job
		job	status / log	job	
Сору	Job owner	(note 2)	permitted	denied	permitted
Сору	U.ADMIN	denied	permitted	denied	permitted
	U.NORMAL	denied	permitted	denied	denied
	Unauthenticated	denied	permitted	denied	denied
	Operation:	Create fax	View fax job	Modify fax	Cancel fax send
		send job	queue / log	send job	job
Fax send	Job owner	(note 2)	permitted	denied	permitted
rax senu	U.ADMIN	denied	permitted	denied	permitted
	U.NORMAL	denied	permitted	denied	denied
	Unauthenticated	denied	permitted	denied	denied
	Operation:	Create fax	View fax	Modify fax	Cancel fax
		receive job	receive status	receive job	receive job
Fax			/log		
receive	Fax owner	(note 3)	permitted	denied	permitted
1000110	U.ADMIN	(note 4)	permitted	denied	permitted
	U.NORMAL	(note 4)	permitted	denied	denied
	Unauthenticated	(condition 1)	permitted	denied	denied
	Operation :	Create storage	View storage /	Modify	Cancel storage
		/ retrieval job	retrieval log	storage /	/retrieval job
Storage /				retrieval job	
retrieval	Job owner	(note 1)	permitted	denied	permitted
- 0 1 - 20 , al	U.ADMIN	permitted	permitted	denied	permitted
	U.NORMAL	permitted	permitted	denied	denied
	Unauthenticated	(condition 1)	permitted	denied	denied

Condition 1: Jobs submitted by unauthenticated users must contain a credential that the TOE can use to identify the Job Owner.

Note 1: Job Owner is identified by a credential or assigned to an authorized User as part of the process of submitting a print or storage Job.

- Note 2: Job Owner is assigned to an authorized User as part of the process of initiating a scan, copy, fax send, or retrieval Job.
- Note 3: Job Owner of received faxes is assigned by default or configuration. Minimally, ownership of received faxes is assigned to a specific user or U.ADMIN role.
- Note 4: PSTN faxes are received from outside of the TOE, they are not initiated by Users of the TOE.

Table 6-4 Supplement of Table 6-2 and Table 6-3

Item	Description			
Note 1	A fax received document is saved as a stored document in the Memory RX			
	user box or the specified user box (Personal user box).			
	U.ADMIN is possible for canceling a job being received, and by canceling i			
	documents before saving (documents being received) are also deleted.			
	U.ADMIN or the Fax owner who executed the print job are allowed to			
	cancel the print job of the fax received document.			
	Fax owner and U.ADMIN can delete fax received documents.			

6.1.1.4. Class FIA: Identification and Authentication

FIA_AFL.1	Authentication failure handling					
(for O.USER_I&	(for O.USER_I&A)					
	Hierarchical to	:	No other components.			
	Dependencies	:	FIA_UAU.1 Timing of authentication			
FIA_AFL.1.1	The TSF shall o	letec	t when [selection: [assignment: positive integer number], an			
	administrator c	onfig	gurable positive integer within [assignment: range of			
	acceptable valu	es]]	unsuccessful authentication attempts occur related to			
	[assignment: lis	st of	authentication events].			
	[selection: [assi	gnm	ent: positive integer number], an administrator configurable			
	positive integer	witl	nin [assignment: range of acceptable values]]			
	an administrate	or co	nfigurable positive integer within[assignment: range of acceptable			
	values]					
	[assignment: range of acceptable values]					
	1~3					
	[assignment: list of authentication events]					
	Authentication of login password in MFP authentication					
	Authentication of user box password					
FIA_AFL.1.2	When the defin	ed n	umber of unsuccessful authentication attempts has been			
	[selection: met,	surp	passed], the TSF shall [assignment: list of actions].			
	[selection: met, s	urpas	ssed			
	met, surpassed					
	[assignment: list	of ac	tions]			
	Suspend authent	icatio	on by login password			
	Suspend authent	icatio	on by user box password			
	< Operation for r	ecove	ering the normal condition>			
	Authentication of	f U.B	CUILTIN_ADMIN: Perform the boot process of the TOE. (Release			

process is performed after time set in the release time setting of
operation prohibition for Administrator authentication passed by
the boot process.)
Other (include U.USER_ADMIN): Execute the delete function of authentication failure
frequency by U.ADMIN, who is not in the authentication stopped state.

FIA_ATD.1	User attribute definition				
(for O.USER_AU	(for O.USER_AUTHORIZATION)				
	Hierarchical to : No other components.				
	Dependencies	Dependencies : No dependencies			
FIA_ATD.1.1	The TSF shall maintain the following list of security attributes belonging to individual				
	users: [assignment: list of security attributes].				
	[assignment: list of security attributes].				
	User ID				
	Role				
	Access authority				

FIA_PMG_EXT.1	Extended: Password Management				
(for O.USER_I&A)	(for O.USER_I&A)				
	Hierarchical to	:	No other components.		
	Dependencies	:	No dependencies		
FIA_PMG_EXT.1.1	The TSF shall pr	ovi	de the following password management capabilities for User		
	passwords:				
	· Passwords	sh	all be able to be composed of any combination of upper and		
	lower case letters, numbers, and the following special characters: [selection:				
	"!", "@", "#", "\$", "%", "^", "&", "*", "(", ")", [assignment: other characters]];				
	• Minimum password length shall be settable by an Administrator, and have				
	the capability to require passwords of 15 characters or greater;				
	[selection: "!", "@", "#", "\$", "%", "^", "&", "*", "(", ")", [assignment: other				
	characters]]				
	"!", "@", "#", "\$", "%", "^", "&", "*", "(", ")"				
	[assignment: other characters]				
	"-", "\pi", "[", "[", "]", ":", ",", ",", ",", ",", "=", "~", "[", "\", "\", "\", "\", "\", "\", "\				
	space				

FIA_UAU.1	Timing of authentication		
(for O.USER_I&A)			
	Hierarchical to	Hierarchical to : No other components.	
	Dependencies	:	FIA_UID.1 Timing of identification
FIA_UAU.1.1	Refinement: The TSF shall allow [assignment: list of TSF mediated actions that do not		
	conflict with the User Data Access Control SFP, and do not provide access to		
	D.TSF.CONF, and do not change any TSF data on behalf of the user to be performed		

	before the user is authenticated.			
	[assignment: list of TSF mediated actions that do not conflict with the User Data Access			
	Control SFP, and do not provide access to D.TSF.CONF, and do not change any TSF			
	data			
	Confirm the suspended state of user's use in MFP authentication			
	Receive Fax			
	Set the TOE status confirmation and display, etc.			
	Inquire of the Firmware version from the operation panel			
FIA_UAU.1.2	The TSF shall require each user to be successfully authenticated before allowing any			
	other TSF-mediated actions on behalf of that user.			

FIA_UAU.7	Protected authentication feedback			
(for O.USER_I&A)				
	Hierarchical to	:	No other components.	
	Dependencies	:	FIA_UAU.1 Timing of authentication	
FIA_UAU.7.1	The TSF shall provide only [assignment: <i>list of feedback</i>] to the user while the authentication is in progress.			
	[assignment: list of feedback]			
	Display "*" or "●" every character data input.			

FIA_UID.1	Timing of identification		
(for O.USER_I&	A and O.ADMIN_ROL	ES)	
	Hierarchical to	:	No other components.
	Dependencies	••	No dependencies
FIA_UID.1.1	Refinement: The TSF sh	all a	allow [assignment: list of TSF-mediated actions that do not
	conflict with the User D	ata 1	Access Control SFP, and do not provide access to
	D.TSF.CONF, and do not change any TSF data on behalf of the user to be performed		
	before the user is identified.		
	$[assignment: \textit{list of TSF-mediated actions that do not conflict with the User \textit{Data Access}}]$		
	Control SFP, and do not provide access to D.TSF.CONF, and do not change any TSF data		
	Confirm the suspended state of user's use in MFP authentication		
	Receive Fax		
	Set the TOE status confirmation and display, etc.		
	Inquire of the Firmware version from the operation panel		
FIA_UID.1.2	The TSF shall require each user to be successfully identified before allowing any other		
	TSF-mediated actions or	n bel	half of that user.

FIA_USB.1	User-subject binding		
(for O.USER_I&	(for O.USER_I&A)		
	Hierarchical to : No other components.		No other components.
	Dependencies : FIA_ATD.1 User attribute definition		
FIA_USB.1.1	The TSF shall associate the following user security attributes with subjects acting on the		

	behalf of that user: [assignment: list of user security attributes].					
	[assignment: list of user security attributes].					
	User ID					
	Role					
	Access authority					
FIA_USB.1.2	The TSF shall enforce the following rules on the initial association of user security					
	attributes with subjects acting on the behalf of users: [assignment: rules for the initial					
	association of attributes].					
	[assignment: rules for the initial association of attributes]					
	None					
FIA_USB.1.3	The TSF shall enforce the following rules governing changes to the user security					
	attributes associated with subjects acting on the behalf of users: [assignment: rules for					
	the changing of attributes].					
	[assignment: rules for the changing of attributes]					
	None					

6.1.1.5. Class FMT: Security Management

FMT_MOF.1	Management of security functions behaviour				
(for O.ADMIN_	(for O.ADMIN_ROLES)				
	Hierarchical to	:	No other components.		
	Dependencies	:	FMT_SMR.1 Security roles		
			FMT_SMF.1 Specification of Management Functions		
FMT_MOF.1.1	Refinement: The TSF s	hall 1	restrict the ability to [selection: determine the		
	behaviour of, disable, enable, modify the behaviour of the functions [assignment:				
	list of functions] to U.ADMIN .				
	[selection: determine the behaviour of, disable, enable, modify the behaviour of]				
	modify the behaviour of				
	[assignment: list of fun	[assignment: list of functions]			
	- Enhanced Security Se	tting			
	- User Authentication f	uncti	on		
	- Audit Log function				
	- Trusted Channel func	tion			

FMT_MSA.1	Management of security attributes		
(for O.ACCESS_CONTROL and O.USER_AUTHORIZATION)			
	Hierarchical to	:	No other components.
	Dependencies	:	[FDP_ACC.1 Subset access control, or
		FDP_IFC.1 Subset information flow control]	
		FMT_SMR.1 Security roles	
			FMT_SMF.1 Specification of Management Functions
FMT_MSA.1.1	Refinement: The TSF shall enforce the User Data Access Control SFP to restrict the		
	ability to [selection: change_default, query, modify, delete, [assignment: other		

operations] the security attributes [assignment: list of security attributes] to
[assignment: the authorised identified roles].
[selection: change_default, query, modify, delete, [assignment: other operations]]
Refer to Table 6-5, Table 6-6
[assignment: list of security attributes]
Refer to Table 6-5, Table 6-6
[assignment: the authorized identified roles]
Refer to Table 6-5, Table 6-6

Table 6-5 Management of Object Security Attribute

Object Security	Authorized Identified	Operations
Attribute	Roles	
User ID of Personal	Owner of the	Modify
user box	corresponding user box	Create
	U.ADMIN	

Table 6-6 Management of Subject Security Attribute

Subject Security	Authorized Identified	Operations
Attribute	Roles	
User ID	U.ADMIN	Create
		Delete
		Suspend temporarily / Release of temporary
		suspension
Role	U.ADMIN	Delete
(U.USER_ADMIN)		Add
Access authority	U.ADMIN	Delete
		Add

FMT_MSA.3	Static attribute initialisation				
(for O.ACCESS_	(for O.ACCESS_CONTROL and O.USER_AUTHORIZATION)				
	Hierarchical t : No other components.		No other components.		
	Dependencies:	:	FMT_MSA.1 Management of security attributes		
			FMT_SMR.1 Security roles		
FMT_MSA.3.1	Refinement: The	Refinement: The TSF shall enforce the User Data Access Control SFP to provide			
	[selection, choose	[selection, choose one of: restrictive, permissive, [assignment: other property]] default			
	values for security attributes that are used to enforce the SFP.				
	[selection, choose	[selection, choose one of: restrictive, permissive, [assignment: other property]]			
	[assignment: other property]				
	refer to Table 6-7				
FMT_MSA.3.2	Refinement: The TSF shall allow the [selection: <i>U.ADMIN</i> , no role] to specify alternative				
	initial values to override the default values when an object or information is created.				
	[selection: U.ADMIN, no role]				
	no role				

Table 6-7 Characteristics Static Attribute Initialization

Object		Attribute	Default values for Object Security
			Attribute
Print	D.USER.DOC	Job owner	identified by a credential or assigned to
			an authorized User as part of the process
			of submitting a print Job
Scan	D.USER.DOC	Job owner	authorized User as part of the process of
			initiating a scan job
Сору	D.USER.DOC	Job owner	authorized User as part of the process of
			initiating a copy job
Fax send	D.USER.DOC	Job owner	authorized User as part of the process of
			initiating a fax send job
Fax receive	D.USER.DOC	Fax owner	U.NORMAL who knows the password of
			the corresponding user box, when the
			destination of the object is the Memory
			RX user box. Owner of the corresponding
			user box when it is the Personal user box.
Storage / retrieval	D.USER.DOC	Job owner	U.NORMAL who knows the password of
			the corresponding user box, when the
			destination of the object is the Memory
			RX user box. Owner of the corresponding
			user box when it is the Personal user box.
Print	D.USER.Job	Job owner	identified by a credential or assigned to
			an authorized User as part of the process
			of submitting a print Job
Scan	D.USER.Job	Job owner	authorized User as part of the process of
			initiating a scan job
Сору	D.USER.Job	Job owner	authorized User as part of the process of
			initiating a copy job
Fax send	D.USER.Job	Job owner	authorized User as part of the process of
			initiating a fax send job
Fax receive	D.USER.Job	Fax owner	U.NORMAL who knows the password of
			the corresponding user box, when the
			destination of the object is the Memory
			RX user box. Owner of the corresponding
			user box when it is the Personal user box.
Storage / retrieval	D.USER.Job	Job owner	authorized User as part of the process of
			initiating a storage job

FMT_MTD.1	Management of TSF data		
(for O.ACCESS C	(for O.ACCESS CONTROL)		
	Hierarchical to	:	No other components.
	Dependencies:	:	FMT_SMR.1 Security roles
			FMT_SMF.1 Specification of Management Functions
FMT MTD.1.1	Refinement: The TSF shall restrict the ability to perform the specified operations on		

the specified TSF Data to the roles specified in Table 6-8.

Table 6-8 Management of TSF Data

Data	Operation	Authorised role(s)
[assignment: list of TSF Data	[selection: change default, query,	U.ADMIN, the owning
owned by a U.NORMAL or	modify, delete, clear, [assignment:	U.NORMAL.
associated with Documents or jobs	other operations]]	
owned by a U.NORMAL	-	
Login password of U.NORMAL	[assignment: other operations]	U.ADMIN
	register	
	modify	U.ADMIN, the owning
		U.NORMAL
User box password	[assignment: other operations]	U.ADMIN
	register	
	modify	
[assignment: list of TSF Data	[selection: change default, query,	U.ADMIN
not owned by a U.NORMAL	modify, delete, clear, [assignment:	
	other operations]]	
Login password of	modify	U.BUILTIN_ADMIN
U.BUILTIN_ADMIN		
Time Information	modify	U.ADMIN
System auto reset time	modify	
Auto logout time	modify	
Authentication Failure Frequency	modify	
Threshold		
Number of Authentication Failure	clear	
(except U.BUILTIN_ADMIN)		
Password rule	modify	
External server authentication	modify	
setting data	[assignment: other operations]	
	register	
Release time of operation	modify	
$prohibition\ for\ Administrator$		
authentication		
Network settings	modify	
	[assignment: other operations]	
	register	
[assignment: list of software,	[selection: change default, query,	U.ADMIN
firmware, and related	modify, delete, clear, [assignment:	
configuration data	other operations]]	
TOE software/ firmware update	modify	U.ADMIN
data (software/firmware to be		
updated, configuration data		
related to update)		

FMT_SMF.1	Specification of Management Functions						
(for O.USER_AUTHORIZATION, O.ACCESS_CONTROL, and O.ADMIN_ROLES)							
	Hierarchical to	:	No other components.				
	Dependencies:	:	No dependencies				
FMT_SMF.1.1	The TSF shall be capable of performing the following management functions:						
	[assignment: list of management functions provided by the TSF].						
	[assignment: list of management functions provided by the TSF]						
	refer to Table 6-9						

Table 6-9 list of management functions

management functions

Management function of Enhanced Security Setting by U.ADMIN

User management function by U.ADMIN

Management function of User Authentication function by U.ADMIN

Registration and Modification function of External server authentication setting data by U.ADMIN

Trusted Channel management function by U.ADMIN

Registration and Modification function of Network by U.ADMIN

Modification function of date and time information by U.ADMIN

Audit log management function by U.ADMIN

Modification function of system auto reset time by U.ADMIN

Modification function of auto logout time by U.ADMIN

Modification function of release time of operation prohibition of administrator authentication by U.ADMIN

Modification function of Password policy by U.ADMIN

Modification function of Authentication failure frequency threshold by U.ADMIN

Clear function of Authentication failure frequency (except U.BUILTIN_ADMIN) by U.ADMIN

User box management function by U.NORMAL

User box management function by U.ADMIN

Modification function of one's own login password by U.NORMAL

Modification function of one's own login password by U.BUILTIN_ADMIN

FMT_SMR.1	Security roles						
(for O.ACCESS_CONTROL, O.USER_AUTHORIZATION, and O.ADMIN_ROLES)							
	Hierarchical to	Hierarchical to : No other components.					
	Dependencies:	ncies: : FIA_UID.1 Timing of identification					
FMT_SMR.1.1	Refinement: The TSF shall maintain the roles U.ADMIN, U.NORMAL.						
FMT_SMR.1.2	The TSF shall be able to associate users with roles.						

6.1.1.6. Class FPT: Protection of the TSF

FPT_SKP_EXT.1	Extended: Protection of TSF Data	
---------------	----------------------------------	--

(for O.COMMS_PROTECTION)			
	Hierarchical to	:	No other components.
	Dependencies:	:	No dependencies
FPT_SKP_EXT.1.1	The TSF shall prevent reading of all pre-shared keys, symmetric keys, and private		
	keys.		

FPT_STM.1	Reliable time stamps			
(for O.AUDIT)				
	Hierarchical to	:	No other components.	
	Dependencies:	:	No dependencies	
FPT_STM.1.1	TSF shall be able to provide reliable time stamps.			

FPT_TST_EXT.1	Extended: TSF testing			
(for O.TSF_SELF_TEST)				
	Hierarchical to	Hierarchical to : No other components.		
	Dependencies:	:	No dependencies	
FPT_TST_EXT.1.1	The TSF shall run a suite of self-tests during initial start-up (and power on) to			
	demonstrate the correct operation of the TSF.			

FPT_TUD_EXT.1	Extended: Trusted Update			
(for O.UPDATE_V	(for O.UPDATE_VERIFICATION)			
	Hierarchical to	:	No other components.	
	Dependencies:	:	FCS_COP.1(b) Cryptographic Operation (for signature	
			generation/verification),	
			FCS_COP.1(c) Cryptographic operation (Hash Algorithm)	
FPT_TUD_EXT.1.1	The TSF shall prov	ride	authorized administrators the ability to query the current	
	version of the TOE firmware/software.			
FPT_TUD_EXT.1.2	The TSF shall provide authorized administrators the ability to initiate updates to			
	TOE firmware/software.			
FPT_TUD_EXT.1.3	The TSF shall provide a means to verify firmware/software updates to the TOE using			
	a digital signature mechanism and [selection: published hash, no other functions]			
	prior to installing those updates.			
	[selection: published hash, no other functions]			
	no other functions			

6.1.1.7. Class FTA: TOE Access

FTA_SSL.3	TSF-initiated termination			
(for O.USER_I&A)			
	Hierarchical to	:	No other components.	
	Dependencies:	:	No dependencies	

FTA_SSL.3.1	The TSF shall terminate an interactive session after a [assignment: time						
	interval of user inactivity].						
	[assignment: time interval of user inactivity]						
	- Time determined by the System auto reset time in case of operation panel						
	- Time determined by auto logout time in case of WC						
	· No interactive session in case of printer driver or fax						

6.1.1.8. Class FTP: Trusted Path/Cannels

FTP_ITC.1	Inter-TSF trusted channel			
(for O.COMMS_P	PROTECTION, O.AUDIT)			
	Hierarchical to	:	No other components.	
	Dependencies:	:	[FCS_IPSEC_EXT.1 Extended: IPsec selected, or	
			FCS_TLS_EXT.1 Extended: TLS selected, or	
			FCS_SSH_EXT.1 Extended: SSH selected, or	
			FCS_HTTPS_EXT.1 Extended: HTTPS selected].	
FTP_ITC.1.1	Refinement: The	TSF	shall use [selection: IPsec, SSH, TLS, TLS/HTTPS] to provide a	
	trusted communi	catio	n channel between itself and authorized IT entities supporting	
	the following cap	abilit	ies: [selection: authentication server, [assignment: other	
	capabilities] that	t is lo	gically distinct from other communication channels and provides	
	assured identifica	ation	of its end points and protection of the channel data from	
	disclosure and de	tectio	on of modification of the channel data.	
	[selection: IPsec,	SSH,	, TLS, TLS/HTTPS	
	IPsec			
	[selection: authentication server, [assignment: other capabilities]]			
	authentication server, [assignment: other capabilities]			
	[assignment: other	er cap	pabilities]	
	SMTP server			
	DNS server			
	SMB server	SMB server		
	Log server			
	WebDAV server			
FTP_ITC.1.2	Refinement: The	TSF	shall permit the TSF, or the authorized IT entities, to initiate	
	communication v	ia the	e trusted channel	
FTP_ITC.1.3	Refinement: The	TSF	shall initiate communication via the trusted channel for	
	[assignment: <i>list</i>	of se	rvices for which the TSF is able to initiate communications].	
	[assignment: <i>list</i>	of se	rvices for which the TSF is able to initiate communications].	
	External server a	uthe	ntication	
	Communication v	vith i	the SMTP server	
	Communication v	with t	the DNS server	
	Communication v	vith i	the SMB server	
	Communication v	with t	the Log server	
	Communication 1	vith i	the WebDAV server	

FTP_TRP.1(a)	Trusted path (for Administrators)			
(for O.COMMS_PF	(for O.COMMS_PROTECTION)			
	Hierarchical to	:	No other components.	
	Dependencies:	:	[FCS_IPSEC_EXT.1 Extended: IPsec selected, or	
			FCS_TLS_EXT.1 Extended: TLS selected, or	
			FCS_SSH_EXT.1 Extended: SSH selected, or	
			FCS_HTTPS_EXT.1 Extended: HTTPS selected].	
FTP_TRP.1.1(a)	Refinement: The TSF shall use [selection, choose at least one of: IPsec, SSH, TLS,			
	TLS/HTTPS to provide a trusted communication path between itself and remote			
	administrators that is logically distinct from other communication paths and provides			
	assured identification of its end points and protection of the communicated data from			
	disclosure and detection of modification of the communicated data.			
	[selection, choose at least one of: IPsec, SSH, TLS, TLS/HTTPS]			
	IPsec .			
FTP_TRP.1.2(a)	Refinement: The TSF shall permit remote administrators to initiate communication			
	via the trusted path			
FTP_TRP.1.3(a)	Refinement: The TSF shall require the use of the trusted path for initial			
	administrator authentication and all remote administration actions.			

FTP_TRP.1(b)	Trusted path (for Non-administrators)		
(for O.COMMS_PR	ROTECTION)		
	Hierarchical to	:	No other components.
	Dependencies:	:	[FCS_IPSEC_EXT.1 Extended: IPsec selected, or
			FCS_TLS_EXT.1 Extended: TLS selected, or
			FCS_SSH_EXT.1 Extended: SSH selected, or
			FCS_HTTPS_EXT.1 Extended: HTTPS selected].
FTP_TRP.1.1(b)	Refinement: The TSF shall use [selection, choose at least one of: IPsec, SSH, TLS,		
	TLS/HTTPS to provide a trusted communication path between itself and remote		
	users that is logically distinct from other communication paths and provides assured		
	identification of its end points and protection of the communicated data from		
	disclosure and detection of modification of the communicated data.		
	[selection, choose at least one of: IPsec, SSH, TLS, TLS/HTTPS]		
	IPsec		
FTP_TRP.1.2(b)	Refinement: The TSF shall permit [selection: the TSF, remote users] to initiate		
	communication via the trusted path		
	[selection: the TSF, remote users]		
	remote users		
FTP_TRP.1.3(b)	Refinement: The TSF shall require the use of the trusted path for initial user		
	authentication and all remote user actions.		

6.1.2. Conditionally Mandatory Requirements

6.1.2.1. PSTN Fax-Network Separation

FDP_FXS_EXT.1	Extended: Fax separation		
(for O.FAX_NET_S	EPARATION)		
	Hierarchical to : No other components.		
	Dependencies:	:	No dependencies
FDP_FXS_EXT.1.1	The TSF shall prohibit communication via the fax interface, except transmitting or		
	receiving User Data using fax protocols.		

6.1.3. Selection-based Requirements


6.1.3.1. Protected Communications

FCS_IPSEC_EXT.1	Extended: IPsec sel	ected		
(selected in FTP_ITC.1	(selected in FTP_ITC.1.1, FTP_TRP.1.1)			
	Hierarchical :	No other components.		
	Dependencies :	FIA_PSK_EXT.1 Extended: Pre-Shared Key Composition FCS_CKM.1(a) Cryptographic Key Generation (for asymmetric keys) FCS_COP.1(a) Cryptographic Operation (Symmetric encryption/decryption) FCS_COP.1(b) Cryptographic Operation (for signature generation/verification) FCS_COP.1(c) Cryptographic Operation (Hash Algorithm) FCS_COP.1(g) Cryptographic Operation (for keyed-hash message authentication) FCS_RBG_EXT.1 Extended: Cryptographic Operation (Random Bit Generation)		
FCS_IPSEC_EXT.1.1	The TSF shall imp	plement the IPsec architecture as specified in RFC 4301.		
FCS_IPSEC_EXT.1.2	The TSF shall imp	The TSF shall implement [selection: tunnel mode, transport mode].		
	[selection: tunnel transport mode	mode, transport mode]		
FCS_IPSEC_EXT.1.3	The TSF shall have a nominal, final entry in the SPD that matches anything that is otherwise unmatched, and discards it.			
FCS_IPSEC_EXT.1.4	The TSF shall implement the IPsec protocol ESP as defined by RFC 4303 using [selection: the cryptographic algorithms AES-CBC-128 (as specified by RFC 3602) together with a Secure Hash Algorithm (SHA)-based HMAC, AES-CBC-256 (as specified by RFC 3602) together with a Secure Hash Algorithm (SHA)-based HMAC, AES-GCM-128 as specified in RFC 4106, AES-GCM-256 as specified in RFC 4106]. [selection: the cryptographic algorithms AES-CBC-128 (as specified by RFC 3602) together with a Secure Hash Algorithm (SHA)-based HMAC, AES-CBC-256 (as specified by RFC 3602) together with a Secure Hash Algorithm (SHA)-based HMAC, AES-GCM-128 as specified in RFC 4106, AES-GCM-256 as specified in RFC 4106]			

	the cryptographic algorithms AES-CBC-128 (as specified by RFC 3602) together
	with a Secure Hash Algorithm (SHA)-based HMAC
	AES-CBC-256 (as specified by RFC 3602) together with a Secure Hash Algorithm
	(SHA)-based HMAC
FCS_IPSEC_EXT.1.5	The TSF shall implement the protocol: [selection: IKEv1, using Main Mode for
1 00_11 02 0_2111110	Phase 1 exchanges, as defined in RFCs 2407, 2408, 2409, RFC 4109, [selection: no
	other RFCs for extended sequence numbers, RFC 4304 for extended sequence
	numbers], and [selection: no other RFCs for hash functions, RFC 4868 for hash
	functions]; IKEv2 as defined in RFCs 5996 (with mandatory support for NAT
	traversal as specified in section 2.23), 4307 [selection: with no support for NAT
	traversal, with mandatory support for NAT traversal as specified in section 2.23],
	and [selection: no other RFCs for hash functions, RFC 4868 for hash functions]].
	[selection: IKEv1, using Main Mode for Phase 1 exchanges, as defined in RFCs
	2407, 2408, 2409, RFC 4109, [selection: no other RFCs for extended sequence
	numbers, RFC 4304 for extended sequence numbers], and [selection: no other
	RFCs for hash functions, RFC 4868 for hash functions]; IKEv2 as defined in RFCs
	5996 (with mandatory support for NAT traversal as specified in section 2.23),
	4307 [selection: with no support for NAT traversal, with mandatory support for
	NAT traversal as specified in section 2.23], and [selection: no other RFCs for hash
	functions, RFC 4868 for hash functions]]
	IKEv1, using Main Mode for Phase 1 exchanges, as defined in RFCs 2407, 2408,
	2409, RFC 4109, [selection: no other RFCs for extended sequence numbers, RFC
	4304 for extended sequence numbers], [selection: no other RFCs for hash
	functions, RFC 4868 for hash functions
	[selection: no other RFCs for extended sequence numbers, RFC 4304 for extended
	sequence numbers]
	RFC 4304 for extended sequence numbers
	[selection: no other RFCs for hash functions, RFC 4868 for hash functions]
	RFC 4868 for hash functions
FCS_IPSEC_EXT.1.6	The TSF shall ensure the encrypted payload in the [selection: IKEv1, IKEv2]
	protocol uses the cryptographic algorithms AES-CBC-128, AES-CBC-256 as
	specified in RFC 3602 and [selection: AES-GCM-128, AES-GCM-256 as specified
	in RFC 5282, no other algorithm].
	[selection: IKEv1, IKEv2]
	IKEv1
	[selection: AES-GCM-128, AES-GCM-256 as specified in RFC 5282, no other
	algorithm]
	no other algorithm
FCS_IPSEC_EXT.1.7	The TSF shall ensure that IKEv1 Phase 1 exchanges use only main mode.
FCS_IPSEC_EXT.1.8	The TSF shall ensure that [selection: IKEv2 SA lifetimes can be established based
	on [selection: number of packets/number of bytes; length of time, where the time
	values can be limited to: 24 hours for Phase 1 SAs and 8 hours for Phase 2 SAs];
	IKEv1 SA lifetimes can be established based on [selection: number of
	packets/number of bytes; length of time, where the time values can be limited to:
	24 hours for Phase 1 SAs and 8 hours for Phase 2 SAs]].
	[selection: IKEv2 SA lifetimes can be established based on [selection: number of
	packets/number of bytes; length of time, where the time values can be limited to:

	24 hours for Phase 1 SAs and 8 hours for Phase 2 SAs]; IKEv1 SA lifetimes can be						
	established based on [selection: number of packets/number of bytes; length of						
	time, where the time values can be limited to: 24 hours for Phase 1 SAs and 8						
	hours for Phase 2 SAs]]						
	IKEv1 SA lifetimes can be established based on [selection: number of						
	packets/number of bytes; length of time, where the time values can be limited to:						
	24 hours for Phase 1 SAs and 8 hours for Phase 2 SAs						
	[selection: number of packets/number of bytes; length of time, where the time						
	values can be limited to: 24 hours for Phase 1 SAs and 8 hours for Phase 2 SAs]						
	length of time, where the time values can be limited to: 24 hours for Phase 1 SAs						
	and 8 hours for Phase 2 SAs						
FCS_IPSEC_EXT.1.9	The TSF shall ensure that all IKE protocols implement DH Groups 14 (2048-bit						
	MODP), and [selection: 24 (2048-bit MODP with 256-bit POS), 19 (256-bit						
	Random ECP), 20 (384-bit Random ECP, 5 (1536-bit MODP)), [assignment: other						
	DH groups that are implemented by the TOE], no other DH groups].						
	[selection: 24 (2048-bit MODP with 256-bit POS), 19 (256-bit Random ECP), 20						
	(384-bit Random ECP), 5 (1536-bit MODP), [assignment: other DH groups that						
	are implemented by the TOE], no other DH groups]						
	no other DH groups						
FCS_IPSEC_EXT.1.10	The TSF shall ensure that all IKE protocols perform Peer Authentication using						
	the [selection: RSA, ECDSA] algorithm and Pre-shared Keys.						
	[selection: RSA, ECDSA]						
	RSA						

FCS_COP.1(g)	Cryptographic Operation (for keyed-hash message authentication)				
(selected with FCS_	_IPSEC_EXT.1.4)				
	Hierarchical to	chical to : No other components.			
	Dependencies:	:	[FDP_ITC.1 Import of user data without security attributes, or		
			FDP_ITC.2 Import of user data with security attributes, or		
			FCS_CKM.1(b) Cryptographic key generation (Symmetric Keys)]		
			FCS_CKM_EXT.4 Extended: Cryptographic Key Material		
			Destruction		
FCS_COP.1.1(g)	Refinement: The TSF shall perform keyed-hash message authentication in accordance				
	with a specified cryptographic algorithm HMAC -[selection: <i>SHA-1, SHA-224, SHA-256,</i>				
	SHA-384, SHA-512, key size [assignment: key size (in bits) used in HMAC], and				
	message digest sizes [selection: 160, 224, 256, 384, 512] bits that meet the following:				
	"FIPS PUB 198-1, "The Keyed-Hash Message Authentication Code, and FIPS PUB				
	180-3, "Secure Hash Standard."				
	[selection: SHA-1	[selection: SHA-1, SHA-224, SHA-256, SHA-384, SHA-512]			
	SHA-1				
	SHA-256				
	SHA-384				
	SHA-512	SHA-512			
	[assignment: key	siz	e (in bits) used in HMAC]		
	160~512bits				



FIA_PSK_EXT.1	Extended: Pre-Sha	rec	l Key Composition	
(selected with FCS	_IPSEC_EXT.1.4)			
	Hierarchical to	:	No other components.	
	Dependencies:	:	FCS_RBG_EXT.1 Extended: Cryptographic Operation	
			(Random Bit Generation)	
FIA_PSK_EXT.1.1	The TSF shall be abl	e to	o use pre-shared keys for IPsec.	
FIA_PSK_EXT.1.2	The TSF shall be abl	e to	accept text-based pre-shared keys that are:	
	22 characters in leng	th:	and [selection: [assignment: other supported lengths], no	
	other lengths];			
	composed of any com	bin	ation of upper and lower case letters, numbers, and special	
	characters (that incl	ude	: "!", "@", "#", "\$", "%", "^", "&", "*", "(", and ")").	
	[selection: [assignme	nt:	other supported lengths], no other lengths]	
	[assignment: other s	ирр	ported lengths	
	[assignment: other s	ирр	ported lengths	
	2~128 characters			
FIA_PSK_EXT.1.3	The TSF shall condition the text-based pre-shared keys by using [selection: SHA-1,			
	SHA-256, SHA-512, [assignment: method of conditioning text string]] and be able to			
	[selection: use no other pre-shared keys; accept bit-based pre-shared keys; generate			
	bit-based pre-shared keys using the random bit generator specified in			
	FCS_RBG_EXT.1].			
	[selection: SHA-1, SHA-256, SHA-512, [assignment: method of conditioning text			
	string]]			
	SHA-1			
	SHA-256			
	SHA-512	SHA-512		
	[assignment: method of conditioning text string]			
	[assignment: method of conditioning text string]			
	SHA-384			
			pre-shared keys; accept bit-based pre-shared keys; generate	
	_	ke.	ys using the random bit generator specified in	
	FCS_RBG_EXT.1]			
	use no other pre-sha	red	keys	

6.1.3.2. Trusted Update

FCS_COP.1(c)	Cryptographic operation (Hash Algorithm)			
(selected in FPT_TUD_EXT.1.3, or with FCS_SNI_EXT.1.1)			CS_SNI_EXT.1.1)	
	Hierarchical to	:	No other components.	

	Dependencies:	:	No dependencies.	
FCS_COP.1.1(c)	Refinement: The TSI	Fsh	nall perform cryptographic hashing services in accordance	
	with [selection: SHA-1, SHA-256, SHA-384, SHA-512] that meet the following:			
	[ISO/IEC 10118-3:2004].			
	[selection: SHA-1, SHA-256, SHA-384, SHA-512]			
	SHA-1, SHA-256, SHA-384, SHA-512			

6.2. Security Assurance Requirements

The TOE security assurance requirements specified in Table 6-10 provides evaluative activities required to address the threats identified in 3.3 of this ST.

Table 6-10 TOE Security Assurance Requirements

Assurance Class	Assurance	Assurance Components Description
	Components	
Security Target Evaluation	ASE_CCL.1	Conformance claims
	ASE_ECD.1	Extended components definition
	ASE_INT.1	ST introduction
	ASE_OBJ.1	Security objectives for the operational environment
	ASE_REQ.1	Stated security requirements
	ASE_SPD.1	Security Problem Definition
	ASE_TSS.1	TOE Summary Specification
Development	ADV_FSP.1	Basic functional specification
Guidance Documents	AGD_OPE.1	Operational user guidance
	AGD_PRE.1	Preparative procedures
Life-cycle support	ALC_CMC.1	Labelling of the TOE
	ALC_CMS.1	TOE CM coverage
Tests	ATE_IND.1	Independent testing – Conformance
Vulnerability assessment	AVA_VAN.1	Vulnerability survey

6.3. Security Requirements Rationale

6.3.1. The dependencies of security requirements

The dependencies among TOE security functional requirements are shown in the following table.

Table 6-11 The dependencies of security requirements

		<u> </u>	
Functional	Dependencies	ST-satisfied	Requirements that do not satisfy
requirements		dependencies	dependencies
FAU_GEN.1	FPT_STM.1	FPT_STM.1	N/A
FAU_GEN.2	FAU_GEN.1	FAU_GEN.1	N/A
	FIA_UID.1	FIA_UID.1	N/A
FAU_STG_EXT.1	FAU_GEN.1	FAU_GEN.1	N/A
	FTP_ITC.1	FTP_ITC.1	N/A

Functional requirements	Dependencies	ST-satisfied dependencies	Requirements that do not satisfy dependencies
FCS_CKM.1(a)	FCS_COP.1(b)	FCS_COP.1(b)	N/A
100_01111.1(a)	FCS_COP.1(i)	100_001.1(0)	17/11
	FCS_CKM_EXT.4	FCS_CKM_EXT.4	N/A
FCS_CKM.1(b)	FCS_COP.1(a)	FCS_COP.1(a)	N/A
1 00_011111(0)	FCS_COP.1(d)	FCS_COP.1(g)	
	FCS_COP.1(e)		
	FCS_COP.1(f)		
	FCS_COP.1(g)		
	FCS_COP.1(h)		
	FCS_CKM_EXT.4	FCS_CKM_EXT.4	N/A
	FCS_RBG_EXT.1	FCS_RBG_EXT.1	N/A
FCS_CKM.4	FCS_CKM.1(a)	FCS_CKM.1(a)	N/A
	or	FCS_CKM.1(b)	
	FCS_CKM.1(b)		
FCS_CKM_EXT.4	FCS_CKM.1(a)	FCS_CKM.1(a)	N/A
	or	FCS_CKM.1(b)	
	FCS_CKM.1(b)		
	FCS_CKM.4	FCS_CKM.4	N/A
FCS_COP.1(a)	FCS_CKM.1(b)	FCS_CKM.1(b)	N/A
	FCS_CKM_EXT.4	FCS_CKM_EXT.4	N/A
FCS_COP.1(b)	FCS_CKM.1(a)	FCS_CKM.1(a)	When Trusted communication
			function (FCS_IPSEC_EXT.1). In
			the case of Update function
	FCS_CKM_EXT.4	FCS_CKM_EXT.4	. (FPT_TUD_EXT.1),
	FOS_CIMI_EXT.4	FOS_CIMI_EXT.4	FCS_CKM.1(a) and
			FCS_CKM_EXT.4 are not
			satisfied, but no problem since key
			generation is not performed.
FCS_COP.1(c)	No dependencies	No dependencies	N/A
FCS_COP.1(g)	FCS_CKM.1(b)	FCS_CKM.1(b)	N/A
	FCS_CKM_EXT.4	FCS_CKM_EXT.4	N/A
FCS_IPSEC_EXT.1	FIA_PSK_EXT.1	FIA_PSK_EXT.1	N/A
	FCS_CKM.1(a)	FCS_CKM.1(a)	N/A
	FCS_COP.1(a)	FCS_COP.1(a)	N/A
	FCS_COP.1(b)	FCS_COP.1(b)	N/A
	FCS_COP.1(c)	FCS_COP.1(c)	N/A
	FCS_COP.1(g)	FCS_COP.1(g)	N/A
ngg ppg pym.	FCS_RBG_EXT.1	FCS_RBG_EXT.1	N/A
FCS_RBG_EXT.1	No dependencies	No dependencies	N/A
FDP_ACC.1	FDP_ACF.1	FDP_ACF.1	N/A
FDP_ACF.1	FDP_ACC.1	FDP_ACC.1	N/A
DDD DVG DVC	FMT_MSA.3	FMT_MSA.3	N/A
FDP_FXS_EXT.1	No dependencies	No dependencies	N/A
FIA_AFL.1	FIA_UAU.1	FIA_UAU.1	N/A

Functional	Dependencies	ST-satisfied	Requirements that do not satisfy
requirements		dependencies	dependencies
FIA_ATD.1	No dependencies	No dependencies	N/A
FIA_PMG_EXT.1	No dependencies	No dependencies	N/A
FIA_PSK_EXT.1	FCS_RBG_EXT.1	_	Because bit-based pre-shared key
			generation using random bit
			generator is not selected.
FIA_UAU.1	FIA_UID.1	FIA_UID.1	N/A
FIA_UAU.7	FIA_UAU.1	FIA_UAU.1	N/A
FIA_UID.1	No dependencies	No dependencies	N/A
FIA_USB.1	FIA_ATD.1	FIA_ATD.1	N/A
FMT_MOF.1	FMT_SMR.1	FMT_SMR.1	N/A
	FMT_SMF.1	FMT_SMF.1	N/A
FMT_MSA.1	FDP_ACC.1	FDP_ACC.1	N/A
	FMT_SMR.1	FMT_SMR.1	N/A
	FMT_SMF.1	FMT_SMF.1	N/A
FMT_MSA.3	FMT_MSA.1	FMT_MSA.1	N/A
	FMT_SMR.1	FMT_SMR.1	N/A
FMT_MTD.1	FMT_SMR.1	FMT_SMR.1	N/A
	FMT_SMF.1	FMT_SMF.1	N/A
FMT_SMF.1	No dependencies	No dependencies	N/A
FMT_SMR.1	FIA_UID.1	FIA_UID.1	N/A
FPT_SKP_EXT.1	No dependencies	No dependencies	N/A
FPT_STM.1	No dependencies	No dependencies	N/A
FPT_TST_EXT.1	No dependencies	No dependencies	N/A
FPT_TUD_EXT.1	FCS_COP.1(b)	FCS_COP.1(b)	N/A
	FCS_COP.1(c)	FCS_COP.1(c)	N/A
FTA_SSL.3	No dependencies	No dependencies	N/A
FTP_ITC.1	FCS_IPSEC_EXT.1	FCS_IPSEC_EXT.1	N/A
	or		
	FCS_TLS_EXT.1		
	or		
	FCS_SSH_EXT.1		
	or		
	FCS_HTTPS_EXT.1		
FTP_TRP.1(a)	FCS_IPSEC_EXT.1	FCS_IPSEC_EXT.1	N/A
	or		
	FCS_TLS_EXT.1		
	or		
	FCS_SSH_EXT.1		
	or		
	FCS_HTTPS_EXT.1		
FTP_TRP.1(b)	FCS_IPSEC_EXT.1	FCS_IPSEC_EXT.1	N/A
	or		
	FCS_TLS_EXT.1		
	or		

Functional	Dependencies	ST-satisfied	Requirements that do not satisfy
requirements		dependencies	dependencies
	FCS_SSH_EXT.1		
	or		
	FCS_HTTPS_EXT.1		

7. TOE Summary specification

7.1. Random Bit Generation

Corresponding functional requirements: FCS_RBG_EXT.1

The TOE implements CTR DRBG (AES-256) compliant with NIST SP 800-90A, and also RBG as a noise source by acquiring a timer value that varies due to the effects of CPU cache and branch prediction errors. Above CTR DRBG uses Derivation Function and Reseed, but Prediction Resistance function does not work.

The TOE uses this RBG to generate random numbers and uses to generate cryptographic keys (key lengths 256 bit and 128 bit) of the trusted communication function. When the TOE generates a random number, the necessary size entropy value is obtained and used if the CTR DRBG requires a seed material (Entropy Input and None). This entropy value satisfies the minimum amount of entropy required for Instatiate and Reseed shown in 10.2.1 of NIST SP800-90A (256 bits same as the security strength in the case of TOE) and includes sufficient entropy.

7.2. Identification and Authentication Function

Corresponding functional requirements: FTA_SSL.3, FIA_AFL.1, FIA_PMG_EXT.1, FIA_UAU.1, FIA_UAU.7, FIA_UID.1, FIA_USB.1, FIA_ATD.1

The TOE verifies that the person who intends to use the TOE is an authorized user by using the identification and authentication information obtained from the user, and permits the use of the TOE only to the person who is determined as the authorized user.

To operate the TOE, specify a role of U.BUILTIN_ADMIN, U.USER_ADMIN or U.NORMAL, identifies and authenticates each specified role, and if the identification and authentication is succeeded, User ID, role and access control are combined as the interactive session.

When performing the print job from the printer driver, not specifies a role, but identifies and authenticates with the credential that is input with a print data, and if it is succeeded, the print data is accepted, only when the access control, which is specified from User ID that obtained from credential, satisfies the condition. In that case, the role of U.NORMAL is combined. Input of Print Job does not generate an interactive session, but generates print data added User ID as an attribute.

When accessing the Memory RX user box (except FAX RX), request the input of the password, verify the entered password, and permit the access only when the correct password is entered.

This password can be registered and changed by U.ADMIN as described in 7.4 Security Management Function.

(1) Authentication method

Identification and authentication have the MFP authentication method that the TOE itself identifies and authenticates, and the external server authentication method that uses external authentication server. When it is external server authentication method, it sends the input user ID to the external authentication server, and decrypts the returned

credential by user key generated from input user password. If the decryption is succeeded, authentication is successful, and the authentication is failed if the decryption failed.

Table 7-1 Authentication method

Authentication method	Possible operation Before success of identification and authentication	SFR
MFP Authentication External Server Authentication	Confirmation of suspension state of User use in MFP Authentication. FAX RX Confirmation of TOE state and Setting of display, etc. Inquiry of firmware version from the operation panel.	FIA_UID.1 FIA_UAU.1

^{*} The setting of authentication method is performed by U.ADMIN. Both MFP authentication and External sever authentication are activated at the same time. When both of them are activated, U.ADMIN set which methods are used. User who U.ADMIN sets both authentication method available, selects by oneself at the time of authentication.

(2) Interface

The relationship between the identification and authentication function and the interface is as follows.

Table 7-2 Relationship between Identification and Authentication Function and Interface

Interface	Operations		
Operation panel	Operation that require	Other than the following operations.	
	Identification and	[I/F] Login operation on the authentication screen.	
	Authentication		
	Operation that do not	Confirmation of suspension state of User use in MFP	
	require Identification and	Authentication.	
	Authentication.	FAX RX	
		• Table 7-12 Read (Show the Job display)	
		· Table 7-13 Read (Show the Job display)	
		• Table 7-14 Read (Show the Job display)	
		· Table 7-15 Read (Show the Job display)	
		• Table 7-16 Read (Show the Job display)	
		· Table 7-17 Read (Show the Job display)	
		Confirmation of TOE state and Setting of display. etc.	
		Inquiry of firmware version from the operation panel.	
	Operation that require	Access to the Memory RX user box	
	authentication after	[I/F] Select the Memory RX on the functional selection screen	
	Identification and		
	Authentication (login).		
WC	Operation that require	Other than the following operations.	
	Identification and	[I/F] Login operation on the authentication screen	
	Authentication		
	Operation that do not	None	
	require Identification and		

Interface		Operations
	Authentication.	
Printer Driver	Operation that requires	Input the Pint job
	Identification and	· Table 7-6 Create
	authentication	Store the documents in user box.
		· Table 7-11 Create
		[I/F] Performs the print or the save in user box from the PC that
		the printer driver is installed.
	Operation that do not	None
	require Identification and	
	Authentication.	
Fax RX	Operation that requires	None
	Identification and	
	authentication	
	Operation that do not	Permitted by Access Control SFP
	require Identification and	• Table 7-10 Create (Fax RX from external FAX machine)
	Authentication.	

(3) Protocol in the External server authentication

The protocols used in the external server authentication are as follows.

TCP/IP (Kerberos V5)

(4) Processing when authentication failed in the MFP authentication

TOE performs the following processing when the authentication failed in the MFP authentication.

Table 7-3 Processing when authentication failed

Target	Processing	SFR
Authentication	Authentication is suspended when number of continuous authentication	FIA_AFL.1
failure by login	failure reached the value (1 to 3)that U.ADMIN set. The number of	
password	authentication failure of U.NORMAL and that of U.USER_ADMIN is	
	totaled. If the user A tries to log in as U.NORMAL and failed (once), and	
	successively the user A tries to log in as U.USER_ADMIN and failed (once),	
	the number of authentication failure of user A is two times.	
	Authentication is also suspended even if the number of continuous	
	authentication failure exceeds the setting value because of the change of	
	setting value by U.ADMIN.	
	When the authentication of U.BUILTIN_ADMIN is suspended, it is released	
	by performing boot process of the TOE and passing the time set in the release	
	time setting of operation prohibition for administrator authentication from	
	boot process. In other cases, it is released by performing deletion function of	
	number of authentication failure by U.ADMIN, who is not in the	
	authentication stopped state	

Target	Processing	SFR
Authentication	Authentication is suspended when number of continuous authentication	
failure by user box	failure reached the value (1 to 3) that U.ADMIN set. It is released by	
password	performing deletion function of number of authentication failure by	
	U.ADMIN, who is not in the authentication stopped state.	

(5) Action allowed before Identification and Authentication

The action permitted before Identification and Authentication are as follows.

- · Confirmation of suspension state of User use in MFP Authentication.
- FAX RX
- · Confirmation of TOE state and Setting of display, etc.
- · Inquiry of firmware version from the operation panel.

(6) Feedback

In the authentication processing of interactive session (Login from the operation panel, Login from the WC and access to the Memory user box other than FAX RX), it displays "*" or "•" for every one character of input password.

(7) Available characters and the length of minimum password as the user password and the use box password

(8) Termination of session

The session if terminated if the operation of identified and authenticated user does not last for a certain time (in the time set by the administrator).

Target Session termination Others Operation panel When the time determined by System auto reset time is set in the system auto reset time has elapsed factory and administrator can change since the process of final operation it. was completed. Factory setting: 1 minute Settable time: 1 to 9 minutes WC When the time determined by auto Auto logout time is set in the factory logout time has elapsed since the and administrator can change it. process of final operation was -Administrator mode completed. Factory setting: 10 minutes Settable time: Select from 1,2,3,4,5,6,7,8,9,10,20,30,40,50,60 minutes.

- User mode

Factory setting: 60 minutes

Table 7-4 Terminate of interactive session

Target	Session termination	Others
		Settable time: Select from 1,2,3,4,5,6,7,8,9,10,20,30,40,50,60 minutes

7.3. Access Control Function

Corresponding functional requirements: FDP_ACC.1, FDP_ACF.1

TSF controls access to user data and user data operations. Performs the access control to the job owner based on Tables 6-2 and 6-3 for the operation of user data by specify the owner in the rules shown in Table 7-5 and allowing the access to user data only to the identified and authenticated administrator (U.ADMIN) and owner of the user data.

The TSF interfaces for D.USER.DOC Access Control SFP are shown in Table 7-6 through Table 7-11, and the TSF interfaces for D.USER.JOB Access Control SFP are shown in Table 7-12 through Table 7-17.

The submit of job is permitted based on the access authority combined with FIA_USB.1.

For unapproved operations, the interface is hidden or deactivated. Or an operation request is rejected by displaying a message indicating that operation cannot be performed due to a lack of authority.

Table 7-5 Relationship between Job function and owner

Job function	Job owner/Fax owner
Print	The print job submit is performed from the client PC using the printer driver or the WC
	interface, but it is necessary to send print data and credentials (User ID/password) to the
	TOE.
	TOE treats authorized User with credentials sent in print job submit as Job owner.
Scan	The scan job submit is performed on the operation panel.
	The operator performs identification and authentication on the operation panel, and after it is
	succeeded, submits the scan job. Therefore, the authorized User that submits this scan job
	becomes the Job owner.
Copy	The submit of a copy job is performed on the operation panel.
	The operator performs identification and authentication on the operation panel, and after it is
	succeeded, submits the copy job. Therefore, the authorized User that submitted this copy job
	becomes the Job owner.
Fax send	The submit of the fax TX job is performed on the operation panel.
	The operator performs identification and authentication on the operation panel and submits
	the fax TX job after it is succeeded. Accordingly, the authorized User that submits this Fax TX
	job becomes the Job owner.
Fax receive	The Fax RX document is stored in Memory RX user box or personal user box.
	The relationship between use box and fax owner is described in the Storage/Retrieval section
	The owner (= fax owner) of the print job for the fax RX document is the person who performs
	the print.
Storage /	Documents are stored in Memory RX user box, password encrypted PDF user box, and

Job function	Job owner/Fax owner		
retrieval	personal user box.		
	Memory RX user	Storage of document is performed by a Storage job generated from fax	
	box	RX. Storing is performed as a credential of the user box information,	
		and the owner of the saved document is U.NORMAL, which knows the	
		user box password.	
		The print output of the document saved by fax RX and fax RX is	
		controlled according to D.USER.JOB Access Control SFP (Fax receive)	
		as owner = Fax owner.	
	Personal user box	Storage of document is accomplished by: a Storage job generated from	
		F-coded fax RX; sending documents from the client PC; saving by	
		scanning on the operation panel; and manipulating (moving documents	
		between personal user boxes, copying) from the operation panel and the	
		client PC. In either case, by specifying the user box to which the	
		document is to be saved, the owner information of the specified user box	
		is saved as a credential. The owner of the saved document is the owner	
		of the user box in which the document is to be stored.	
		The print output of the document stored by fax RX and fax RX is	
		controlled according to D.USER.JOB Access Control SFP (Fax receive)	
		as owner = Fax owner.	
	Password	The document is saved by saving the password encrypted PDF (by	
	Encrypted PDF	performing a direct print from the WC of the client PC). The owner of	
	user box	the saved document is U.NORMAL who instructed to print or save the	
		document.	

Table 7-6 TSF interface for D.USER.DOC Access Control SFP (Print)

Operation		Interface
Create	Submit a document to	Select the document from the client PC and print it with the printer
	be printed	driver.
		Select the document from the WC of the client PC and perform a direct
		print.
		Select the password encrypted PDF document from the WC of the client
		PC and perform a direct print by specifying print.
Read	Viewimage	On the operation panel, select the document saved by Create operation
	View image	from the ID & Print user box and display the document preview.
		On the operation panel, select the document temporarily saved by
	Release printed output	Create operation from the ID & Print user box and perform printing.
		Temporarily saved document is deleted with the completion of printing.
		On the operation panel, select the document temporarily saved by
		Create operation from the password encrypted PDF user box and
		perform printing (inputting password is required.).
		Temporarily saved document is deleted with the completion of printing.
Modify	Modify stored document	On the operation panel, select the document saved by Create operation
	mouny stored document	from the ID & Print user box and perform the print settings.
Delete	Delete stored document	On the operation panel, select the document saved by Create operation
	Defete stored document	from the ID & Print user box and perform the deletion

On the operation panel, select the document saved by Create operation
from the password encrypted PDF user box and perform the deletion
Deleted in conjunction with deletion of the job (performed from the
operation panel, the WC of the client PC).

Table 7-7 TSF interface for D.USER.DOC Access Control SFP (Scan)

Operation		Interface
Create	Submit a document for	Set the original on the scanner unit and perform the transmission by
	scanning	specifying the destination (excluding the fax destination) from the
		scan/fax menu screen of the operation panel.
Read	View scanned image	None
Modify	Modify stored image	Perform the application setting in Create operation.
Delete	Delete stoned in a me	Deleted in conjunction with deletion of the job (performed from the
	Delete stored image	operation panel, the WC of the client PC).

Table 7-8 TSF interface for D.USER.DOC Access Control SFP (Copy)

Operation		Interface
Create	Submit a document for	Set the original on the scanner unit and copy it from the copy menu
	copying	screen on the operation panel.
Read	View scanned image	None
	Release printed copy output	Perform Create operation
Modify	Modify stored image	Perform the application setting in Create operation
Delete	Delete stored image	Deleted in conjunction with deletion of the job (performed from the
		operation panel, the WC of the client PC).

Table 7-9 TSF interface for D.USER.DOC Access Control SFP (Fax send)

Operation		Interface
Create	Submit a document to	Set the original on the scanner unit and select the Fax destination from
	send as a fax	the scan/fax menu on the operation panel to perform the transmission.
Read	View scanned image	None
Modify	Modify stored image	Perform the application setting in Create operation
Delete	Delete stored image	Deleted in conjunction with deletion of the job (performed from the
		operation panel, the WC of the client PC).

Table 7-10 TSF interface for D.USER.DOC Access Control SFP (Fax receive)

Operation 作		Interface
Create	Receive a fax and store	Fax TX from the external fax machine is performed. (Saved in the
	it	Memory RX user box)
		Fax TX from the external fax machine is performed by specifying
		F-code. (Saved in the specified personal user box)
Read	View fax image	On the operation panel, select the document saved by Create
		operation from the Memory RX user box and display the document
		preview
		On the WC of the client PC, select the document saved by Create

	Operation 作	Interface
		operation from the Memory RX user box and display the document
		preview
		On the operation panel, select the document saved by Create
		operation from the Personal user box and display the document
		preview
		On the WC of the client PC, select the document saved by Create
		operation from the Personal user box and display the document preview
	Release printed fax	On the operation panel, select the document saved by Create
	output	operation from the Memory RX user box and perform the printing.
		The document is deleted by the completion of printing.
		On the operation panel, select the document saved by Create
		operation from the Personal user box and perform the printing.
		The document is deleted by the completion of printing.
Modify	Modify image of	Perform the application setting in Read operation (printing) in the
	received fax	personal user box.
		On the operation panel, select and modify the document saved by
		Create operation from the personal box.
		Select and modify documents saved by Create operation from the
		personal user box by the WC of the client PC.
Delete	Delete image of received	On the operation panel, select the document saved by Create
	fax	operation from the Memory RX user box and delete it.
		On the WC of the client PC, select the document saved by Create
		operation from the Memory RX user box and delete it.
		On the operation panel, select the document saved by Create
		operation from the Personal user box and delete it.
		On the WC of the client PC, select the document saved by Create
		operation from the Personal user box and delete it
		Deleted in conjunction with deletion of the job (performed from the
		operation panel, the WC of the client PC).
		Deleted in conjunction with deletion of the personal user box
		(performed from the operation panel, the WC of the client PC)

Table 7-11 TSF interface for D.USER.DOC Access Control SFP (Storage/retrieval)

	Tubio (II The Intelligence of Biochamber of Indeed Control of I (Contrago Tellino)		
Operation		Interface	
Create	Store	Perform the save in user box from the printer driver of the client PC.	
	document	Perform the direct print by specifying the save in user box from the printer driver	
		of the client PC.	
		Perform the direct print of password encrypted PDF by specifying the save in user	
		box from the printer driver of the client PC.	
		Set the original on the scanner unit and select a personal user box from the user	

O	peration	Interface
		box menu screen of the operation panel to save in the user box
		Perform Fax TX from the external fax machine.
		Perform FAX TX from the external fax machine by specifying the F-code.
Read	Retrieve	On the operation panel, select the document from the Personal user box and
	stored	display the document preview
	document	On the operation panel, select the document from the Personal user box and
		perform the printing
		On the operation panel, select the document from the Personal user box and
		perform the transmission by specifying the destination (except fax destination)
		On the operation panel, select the document from the Personal user box and
		perform the transmission by specifying the fax destination
		On the operation panel, select the document from the Personal user box and move
		the document by specifying the destination user box.
		On the operation panel, select the document from the Personal user box and copy
		the document by specifying the copy destination.
		On the WC of the client PC, select the document from the Personal user box and
		display the document preview
		On the WC of the client PC, select the document from personal user box and
		perform the transmission by specifying the destination (except Fax destination).
		On the WC of the client PC, select the document from the personal user box and
		perform the download.
		On the WC of the client PC, select the document from the personal user box and
		perform the document move by specifying the destination user box.
		On the WC of the client PC, select the document from the personal user box and
		perform the document copy by specifying the copy destination user box
		On the WC of the client PC, select the document saved by the Create operation
		from the Memory RX user box and perform the download.
		On the operation panel, select the document temporarily saved by Create
		operation from the password encrypted PDF user box and perform the saving. (Password entry is required.)
		Delete the temporarily saved documents with the completion of storage.
Modify	Modify stored	Select the document from the personal user box on the operation panel and
Wiodily	document	modify.
	docament	Perform application setting in Read operation (send, print).
		From the WC of the client PC, select the document from the personal user box and
		modify
		On the operation panel, select the document from the Memory RX user box and
		modify.
Delete	Delete stored	On the operation panel, select the document saved by Create operation from the
	document	Memory user box and perform deletion.
		On the WC of the client PC, select the document saved by the Create operation
		from the Memory RX user box and perform deletion
		On the operation panel, select the document saved by Create operation from the
		personal user box and perform deletion.
		L

Operation	Interface
	On the WC of the client PC, Select the document saved by Create operation from the personal user box and perform deletion
	On the operation panel, select the document saved by Create operation from the password encrypted PDF user box and perform deletion.
	Deleted in conjunction with deletion of the personal user box (performed from the operation panel, the WC of the client PC)

Table 7-12 TSF interface for D.USER.JOB Access Control SFP (Print)

Ope	eration	Interface Interface
Create	Create	After selecting the document from the client PC and performing the printing with
	print job	the printer driver, select the document temporarily saved in the ID & Print user box
		on the operation panel and perform the print.
		This temporarily saved document is also deleted with completion of printing.
		After selecting the document from the WC of the client PC and performing the direct
		printing, select the document temporarily saved in the ID & Print user box on the
		operation panel and perform the print.
		This temporarily saved document is also deleted with completion of printing.
		After selecting the password encrypted PDF document from the WC of the client PC
		and performing the direct printing, select the document temporarily saved in the
		Password encrypted PDF user box on the operation panel and perform the print.
		(Inputting password is required.)
		This temporarily saved document is also deleted with completion of printing.
Read	View print	The job display is displayed on the operation panel. (except the jobs for receiving of
	queue / log	password encrypted PDF)
		Displays job display after user login in WC.
		(except the jobs for receiving of password encrypted PDF)
		Displays the job display after the administrator is logged in on the operation panel.
		(except the jobs for receiving of password encrypted PDF)
		Displays job display after administrator is logged in with the WC.
		(except the jobs for receiving of password encrypted PDF)
Modify	Modify	None
	print job	
Delete	Cancel	After user login on the operation panel, delete the job created by the Create
	print job	operation from the job display.
		In the case of ID & Print user boxes, the documents included in the job
		(D.USER.DOC) will also be deleted
		After user login on the WC, delete the job created by the Create operation from the
		job display.
		In the case of ID & Print user boxes, the documents included in the job
		(D.USER.DOC) will also be deleted
		After Administrator login on the operation panel, delete the job created by the
		Create operation from the job display.
		In the case of ID & Print user boxes, the documents included in the job (D.USER.DOC) will also be deleted
		After Administrator login form the WC of the client PC, delete the job created by the

Operation		Interface
		Create operation from the job display.
		In the case of ID & Print user boxes, the documents included in the job
		(D.USER.DOC) will also be deleted

Table 7-13 TSF interface for D.USER.JOB Access Control SFP (Scan)

Operation		Interface
Create	Create	Set the original on the scanner unit and perform the transmission by specifying the
	scan job	destination (excluding the fax destination) from the scan/fax menu screen of the operation panel.
Read	View scan	The job display is displayed on the operation panel.
	status / log	The job display is displayed after user login on the WC.
		The job display is displayed after administrator login on the operation panel
		The job display is displayed after administrator login on the WC.
Modify	Modify scan job	None
Delete	Cancel	After the Create operation, during originals reading by scanner unit, the deletion of
	scan job	the suspending job is performed by performing the stop on the original reading
		screen of the operation panel or pressing the stop key.
		Documents included in the job (D.USER.DOC) will also be deleted.
		After user login on the operation panel, delete the job created by the Create
		operation from the job display.
		Documents included in the job (D.USER.DOC) will also be deleted.
		After user login with the WC, delete the job created by the Create operation from
		the job display.
		Documents included in the job (D.USER.DOC) will also be deleted.
		After the Create operation is performed, after the administrator is logged in on the
		operation panel, the job created by the Create operation is deleted from the job
		display.
		Documents included in the job (D.USER.DOC) will also be removed.
		After the Create operation is performed, after the administrator is logged in on the
		WC of the client PC, the job created by the Create operation is deleted from the job
		display.
		Documents included in the job (D.USER.DOC) will also be removed.

Table 7-14 TSF interface for D.USER.JOB Access Control SFP (Copy)

	Table 111 181 micriade for B. C. Bline C. B. T. Copy				
Operation		Interface			
Create	Create	Set the original on the scanner unit and copy it from the copy menu screen on the			
	copy job	operation panel.			
Read	View copy	Displays job display on the operation panel.			
	status / log	Displays job display after user login in WC			
		Displays job display after the administrator is logged in on the operation panel.			
		Displays job display after the administrator is logged in from the WC.			
Modify	Modify	None			
	copy job				
Delete	Cancel	After the Create operation, during originals reading by scanner unit, the deletion of			

Operation		Interface
co	opy job	the suspending job is performed by performing the stop on the original reading
		screen of the operation panel or pressing the stop key.
		Documents included in the job (D.USER.DOC) will also be deleted.
		After user login on the operation panel, delete the job created by the Create
		operation from the job display.
		Documents included in the job (D.USER.DOC) will also be deleted.
		After user login with the WC, delete the job created by the Create operation from
		the job display.
		Documents included in the job (D.USER.DOC) will also be deleted
		After the Create operation is performed, after the administrator is logged in on the
		operation panel, the job created by the Create operation is deleted from the job
		display.
		Documents included in the job (D.USER.DOC) will also be removed.
		After the Create operation is performed, after the administrator is logged in on the
		WC of the client PC, the job created by the Create operation is deleted from the job
		display.
		Documents included in the job (D.USER.DOC) will also be removed.

Table 7-15 TSF interface for D.USER.JOB Access Control SFP (Fax send)

Operation		Interface
Create	Create fax	Set the original on the scanner unit and select the fax destination from the scan/fax
	send job	menu screen on the operation panel to perform the transmission.
Read	View fax	Displays job display on the operation panel.
	job queue /	Displays job display after user login in WC
	log	Displays job display after the administrator is logged in on the operation panel.
		Displays job display after the administrator is logged in from the WC.
Modify	Modify fax	None
	send job	
Delete	Cancel fax	After the Create operation, during originals reading by scanner unit, the deletion of
	send job	the suspending job is performed by performing the stop on the original reading
		screen of the operation panel or pressing the stop key.
		Documents included in the job (D.USER.DOC) will also be deleted.
		After user login on the operation panel, delete the job created by the Create
		operation from the job display.
		Documents included in the job (D.USER.DOC) will also be deleted.
		After user login with the WC, delete the job created by the Create operation from
		the job display.
		Documents included in the job (D.USER.DOC) will also be deleted
		After the Create operation is performed, after the administrator is logged in on the
		operation panel, the job created by the Create operation is deleted from the job
		display.
		Documents included in the job (D.USER.DOC) will also be removed.
		After the Create operation is performed, after the administrator is logged in on the
		WC of the client PC, the job created by the Create operation is deleted from the job
		display.

Operation		Interface
		Documents included in the job (D.USER.DOC) will also be removed.

Table 7-16 TSF interface for D.USER.JOB Access Control SFP (Fax receive)

Operation		Interface			
Create	Create fax	After Fax TX from an external fax machine, select the fax RX document from the			
	receive job	Memory user box on the operation panel of the TOE and perform the print.			
		After Fax TX from an external fax machine by specifying F-code, select the fax RX			
		document from the Personal user box on the operation panel of the TOE and			
		perform the print.			
Read	View fax	Displays job display on the operation panel.			
	receive	Displays job display after user login in WC			
	status / log	Displays job display after the administrator is logged in on the operation panel.			
		Displays job display after the administrator is logged in from the WC.			
Modify	Modify fax	None			
	receive job				
Delete	Cancel fax	After Administrator login on the operation panel, delete the job created by the			
	receive job	Create operation from the job display.			
		After Administrator login on the WC of the client PC, delete the job created by the			
		Create operation from the job display.			
		After user login on the operation panel, delete the job created by the Create			
		operation from the job display.			
		After user login on the WC, delete the job created by the Create operation from the			
		job display			

Table 7-17 TSF interface for D.USER.JOB Access Control SFP (Storage/retrieval)

Op	eration	Interface			
Create	Create	Perform the save in user box from the printer driver of the client PC.			
	storage job	Perform the direct print by specifying the save in user box from the printer driver of			
		the client PC			
		Set the original on the scanner unit and select a personal user box from the user box			
		menu screen of the operation panel to save in the user box			
		Perform the direct print of password encrypted PDF from the WC of the client PC by			
		specifying the save in user box			
		Perform Fax TX from the external fax machine			
		Perform FAX TX from the external fax machine by specifying the F-code.			
	Create	On the operation panel, select a document from the personal user box and print,			
	retrieval	send, fax TX, move, and copy the document. (Excluding printing of FAX RX			
	job	documents, which is a Create fax receive job in Table 7-16 and is subject to access			
		control by D.USER.JOB Access Control SFP (Fax receive))			
		On the WC of the client PC, select a document from the personal user box and send,			
		download, move, and copy it.			
		On the WC of the client PC, select Fax RX Document from the Memory RX user box			
		and download it.			
		On the operation panel, select the temporarily saved document in Create operation			

Operation		Interface			
		from the password encrypted PDF user box and perform saving. (Password entry is required.) By the completion of storage, the temporarily saved document is also deleted			
Read	View storage/ret rieval log	Displays job display on the operation panel. (except receiving job of password encrypted PDF) Displays job display after user login in WC (except receiving job of password encrypted PDF) Displays job display after the administrator is logged in on the operation panel. (except receiving job of password encrypted PDF) Displays job display after the administrator is logged in from the WC. (except receiving job of password encrypted PDF)			
Modify	Modify storage/ret rieval job	None			
Delete	Cancel storage job	During originals reading by scanner unit, the deletion of the suspending job is performed by performing the stop on the original reading screen of the operation panel or pressing the stop key. Documents included in the job (D.USER.DOC) will also be deleted.			
	Cancel retrieval job	Perform Create retrieval job (Print from Personal user box), and then press the Stop key to delete the stopping job. Documents selected for printing (D.USER.DOC) are not deleted.			
	Cancel storage/ret rieval job	After user login on the operation panel, delete the job created by the Create operation from the job display. After user login in the WC, delete the job created by the Create operation from the			
		job display. After administrator login on the operation panel, delete the job created by the Create operation from the job display. After administrator login in the WC of the client PC, delete the job created by the Create operation from the job display.			

7.4. Security Management Function

 Corresponding functional requirements: FDP_ACF.1, FMT_MSA.1, FMT_MSA.3, FMT_MTD.1, FMT_SMR.1, FMT_MOF.1, FMT_SMF.1

The management functions are as follow.

TSF interface related to this case is conformed to FAU_GEN.1, FAU_GEN.2 (Interfaces to perform the management functions)

(1) User management function

U.ADMIN can register, delete, modify, temporally suspend, release of temporally suspend, add and delete of access authority, and add and delete of role (U.USER_ADMIN) of user from the operation panel or WC of client PC to TOE.

If the user is deleted, the document that is owned by the corresponding user is also

deleted.

(2) TSF data management function

As shown in table 6-8, the function to manage TSF data is provided.

(3) Maintenance of the role

TOE maintains the role of U.ADMIN and U.NORMAL that was combined at login.

(4) Security function's behavior management function

The TOE provides the following functions only to U.ADMIN.

Table 7-18 Management function of Security function behavior

Function	Interface			
	Operation	Client PC		
	panel	Printer Driver	WC	
Management function of Enhanced	0	×	0	
security function				
Management function of User	0	×	0	
authentication function				
Audit log management function	0	×	0	
Trusted channel management function	0	×	0	

(5) User Box Management Function

U.ADMIN can change the User ID of the personal user box. Also, owner of personal user box can change the User ID of the corresponding personal user box. The TOE specifies the owner of the user box by User ID, and so this change means a change of owner of the user box (and documents in the corresponding user box).

U.ADMIN or U.NORMAL who permitted by U.ADMIN can create personal user boxes.

U.ADMIN can delete personal user boxes. Also, owner of personal user box can delete the corresponding personal user box. By deleting the user box, the documents in the corresponding user box is also deleted.

U.ADMIN can register and change the password of Memory RX user box.

(6) Attribute of D.USER.DOC, and D.USER.Job

This allows the attributes (Job owner, Fax owner) to D.USER.DOC and D.USER. Job according to the Table 6-7 during their creation. The relationship between the attributes (Job owner, Fax owner) and the interface is described in table 7-5.

7.5. Trusted Operation Function: Update function

Corresponding functional requirements: FPT_TUD_EXT.1, FCS_COP.1(b), FCS_COP.1(c)

(1) Firmware version check function

Permitted administrators can confirm the firmware version in the following procedures.

- Login with the WC of the client PC and select Maintenance > ROM version.
- · Login on the operation panel and select Maintenance > ROM version.

(2) Firmware update function

Administrator can confirm firmware version on the administer screen after the identification and authentication on the operation panel or WC.

Also, administrator can perform the firmware update function on the administrator screen after installs the USB memory that the firmware data and digital signature data is stored and identifies and authenticate on the operation panel. Firmware data includes various firmware such as system controller and print controller and hash value information (used with self-test function described in 7.7.2) for each firmware that is calculated by SHA-256. Digital signature data is the data signed by RSA digital signature algorithm (key length 2048bit, signature scheme PKCS #1 Ver 1.5) described in FIPS PUB 186-4, "Digital Signature Standard" for the hash value of firmware data calculated by SHA-256.

When the administrator performs the update function, TOE verifies the digital signature of the firmware by using RSA public key (key length 2048bit, installed in TOE at the time of shipment) before starting the installation. If the signature verification fails, a waring is displayed on the operation panel and firmware rewriting process does not performed. If it's succeeded, the firmware and hash value of each firmware is installed. The procedure of digital signature verification is as follows.

- (1) Decrypt by the digital signature data with RSA public key (key length 2048bit) owned by TOE.
- (2) Calculate the hash value of the firmware data by SHA-256.

 Compare the value of (1) and (2). When the value is matched, the firmware is judged to be correct

7.6. Trusted Operation Function: Self-test function

Corresponding functional requirement: FPT_TST_EXT.1

The TOE performs the tests shown in the following table in this order when the power is turned on. When an error is detected, displays the warning on the operation panel, stops the operation and does not accept the operation.

This confirms the integrity of the firmware that executes TSF.

No. Object Test Controller firmware, other firmware Confirm that the hash value of each firmware calculated by SHA-256 matches the value recorded in the hash value information installed in TOE by the update function. 2 Library software (SHA, HMAC etc.) in the Power-up Self-test Library software (DRBG) in the firmware Set haveged as an entropy source and performs a 3 health test of the DRBG function (Known solution test of Instantiate, Generate, Reseed functions based on "11.3 Health Testing" of NIST

Table 7-19 Self-test

No.	Object	Test
		SP800-90A).

7.7. Trusted Communication Function

Corresponding functional requirements: FPT_SKP_EXT.1, FTP_ITC.1, FTP_TRP.1(a), FTP_TRP.1(b), FCS_CKM.1(a), FCS_CKM.1(b), FCS_CKM_EXT.4, FCS_CKM.4, FCS_COP.1(a), FCS_COP.1(b), FCS_COP.1(c), FCS_COP.1(g), FCS_RBG_EXT.1, FCS_IPSEC_EXT.1, FIA_PSK_EXT.1

TOE provides the following function only to the administrator.

(1) FPT_SKP_EXT.1

All pre-shared keys, symmetric keys, and private keys used in the TOE communication protection function are stored in RAM (volatile memory) and SSD. There are no interfaces to access these. There is also no interface for accessing the key stored in RAM (volatile memory).

Table 7-20 Relationship between Key and Storage destination

No.	Object		Destination
1	Pre-shared Pre-shared key set by U.ADMIN		SSD
	keys	Key generated by converting the	RAM
		pre-shared key set by U.ADMIN	
2	Symmetric keys	Shared secret key for IKE	RAM
		(generated in IKEv1 phase 1)	
		Shared secret key for IPsec	RAM
	(generated in IKEv1 Phase2)		
3	Private keys Private key of the IPsec		SSD
		certification	
	Private key used for key		RAM
	establishment on the IPsec		
		communication.	
		(generated in IKEv1 Phase1)	

(2) FCS_CKM.1(b), FCS_RBG_EXT.1, FCS_COP.1(a)

TOE performs communication encryption using 128-bit and 256-bit AES-CBC encryption algorithms. The encryption keys (128 bits and 256 bits) used are generated by using the 128-bit random number that is generated by the random generation function (FCS_RBG_EXT.1) of library software (DRBG) in the firmware.

See Section 7.1 for details of the entropy used by the random number generator at this time.

(3) FCS_CKM.4, FCS_CKM_EXT.4

The timing when the key is no longer needed and when the key is discarded is same.

Table 7-21 Destruction of keys

	Key	Timing of destruction	Method of destruction	
Pre-shared key	Pre-shared key set by U.ADMIN	When deleted and modified the pre-shared key by administrator (Trusted channel management function)	Overwritten and deleted by 0x00	
	Key generated by converting the pre-shared key set by U.ADMIN	Power OFF		
Symmetric		Power OFF	-	
key	Shared secret key for IKE	After IKE SA lifetime passed	Free of Memory	
	Shared secret key for IKE	When IP address is changed by the administrator	Free of Memory	
		Power OFF	-	
	Shared secret key for IPsec	After IKE SA lifetime passed	Free of Memory	
	Shared secret key for if sec	When IP address is changed by the administrator	Free of Memory	
Private key	Private key of the IPsec certification	When the certification is deleted by the administrator (Trusted channel management function)	Overwritten and deleted by 0x00	
	Private key used for key establishment on the IPsec communication.	Power OFF	-	

(4) FTP_TRP.1(a), FTP_TRP.1(b)

The TOE performs encrypted communication in communication with other trusted IT devices. The functions that are subject to encrypted communication is as follows.

Table 7-22 Trusted path available to administrator (FTP_TRP.1(a))

Recipient of communication	Details	Protocol
Client PC	Remote administrators establish an interactive session with TOE from the client PC for management, in which case communication is performed using the protocol shown in this table.	IPsec

Table 7-23 Trusted path available to normal user(FTP_TRP.1(b))

Table 1 20 Trabboa Patri avariable to Herman aber (1 11 _ 1101.1 (2))				
Recipient of	Description	Protocol		
communication				
Client PC	Client PC The authorised remote users input print jobs from			
the client PC to TOE and establish interactive				
sessions with TOE from the client PC to operate,				
in which case communication is performed using				
	the protocol shown in this table.			

(5) FTP_ITC.1

The TOE performs encrypted communication in communication with other trusted IT devices. The functions that are subject to encrypted communication is as follows.

Table 7-24 Protocol used in the communications

Recipient of communication	Protocol
External authentication server	IPsec
SMTP server	IPsec
DNS server	IPsec
WebDAV server	IPsec
SMB server	IPsec
Log server	IPsec

(6) FCS_CKM.1(a)

TSF can generate RSA keys as described in the rsakpg1-crt method of NIST SP800-56B, Revision 1 Section 6.3.1.3., and generate IPsec certificates (RSA). The private key of the generated IPsec certificate is stored in the SSD.

The generation of asymmetric keys used for key establishment in cryptographic communication is performed in the method that conforms to the Using the Approved Safe-Prime Groups described in Section 5.6.1.1.1 of NIST SP800-56A, Revision 3.

(7) FCS_IPSEC_EXT.1, FIA_PSK_EXT.1, FCS_COP.1(b), FCS_COP.1(c), FCS_COP.1(g)

In the IPsec protocol used by TOE, the following settings are available and no other settings are available. Multiple items are items that can be selected by the administrator. Only the administrator can set or change this item.

- IPsec Encapsulation Setting: Transport Mode
- Security Protocol: ESP
 - ➤ ESP encryption algorithm: AES-CBC-128, AES-CBC-256
 - ➤ ESP authentication algorithm: HMAC-SHA-1, HMAC-SHA-256, HMAC-SHA-384, HMAC-SHA-512
- Key Exchange Method: IKEv1
 - ➤ IKEv1 encryption algorithm: AES-CBC-128, AES-CBC-256
 - Negotiation mode: Main Mode
 - > SA lifetime
 - SA of Phase1: 600 86400 seconds
 - SA of Phase2: 600 28800 seconds
 - ➤ Diffie-Hellman Group: Group 14
 - > IKE Authentication Method: Digital signature(RSA), Pre-shared key of text

base

- RSA-2048 (signature generation, signature verification)
- RSA-3072 (signature verification)
- Authentication algorithm: SHA-256, SHA-384, SHA-512
- > Text-based Pre-shared key
 - Pre-shared key set by U.ADMIN: 2 128 characters (ASCII) or HEX value
 - Authentication algorithm: SHA-1, SHA-256, SHA-384, SHA-512

The TOE implements the IPsec Security Policy Database (SPD) and the following settings can be made by the administrator.

- IPsec Policy: Specify the conditions of IP packet and can select which of the protection, passage, and discard operations for IP packets that meet each of these conditions. As the conditions of IP packets, protocols such as TCP and UDP, ports, sender's IP addresses, and destination IP addresses can be set. IPsec policies can be set up to 10 groups of IP policy groups 1 to 10, and preferentially apply to the setting of the group with the lower number.
- Default Action: If the IPsec policy is not matched, you can select the action from the following. (Guidance instructs administrators to choose the discard on this setting.)
 - Discard: Discard IP packets that do not match the IPsec policy setting
 - Passing: Passing IP packets that do not match the IPsec policy setting

7.8. Audit Function

 Corresponding functional requirement: FPT_STM.1, FAU_GEN.1, FAU_GEN.2, FAU_STG_EXT.1

TOE provides the following functions.

(1) Audit log acquisition function

TOE records the event occurrence time (year / month / day / hour / minute / second), event type, subject identification information and event results.

Table 7-25 Event and Audit log

Interface		Event to be audited		ID(*1)	Result
Operation Panel	Security > Job Log Setting > Job Log Usage Setting > Enable Settings (Set obtaining the job log to ON. After that, it is begun with Power ON.)	Start the Audit log acquisition function	a	Admin ID	ОК
WC	Security > Job Log Setting > Job Log Usage Setting > Enable				

	Interface	Event to be audited		ID(*1)	Result
	Settings (Set obtaining the job log to ON. After that, it is begun with Power ON.)				
Operation Panel	Security > Job Log Setting > Job Log Usage Setting > Enable Settings (Turn off the power when the obtain of job log is set ON or turn off the obtain of the job log.)	End of Audit log		A.L.: ID	OV
WC	Security > Job Log Setting > Job Log Usage Setting > Enable Settings (Turn off the power when the obtain of job log is set ON or turn off the obtain of the job log.)	acquisition function		Admin ID	OK
Operation Panel	In the Admin. Mode, Login from Home > Utility > Administrator Setting In the User login, Log in from the initial screen with the following setting. Operation Rights = User				
WC	In the Admin. Mod, Log in from the initial screen with the following setting. User type = Administrator In the User login, Log in from the initial screen with the following setting User type = registered user Login with Administrative Rights = OFF	Perform of User Authentication	b c	Admin ID /User ID/ Non-registered ID	OK/NG
Printer	Perform print				
Driver	Perform save in User box				
Operation Panel	When authenticating by user box password, User Box > System User Box > Memory RX User Box			User ID	
WC	When authenticating by user box password,				

	Interface	Event to be audited		ID(*1)	Result
	User Box > System User Box > Memory RX User Box				
Operation Panel WC	Security > Enhanced Security Mode Security > Enhanced Security Mode	Management function of Enhanced security function by U.ADMIN		Admin ID	ОК
Operation Panel WC	User Authentication Setting > User Registration User Authentication Setting > User Registration	User Management function by U.ADMIN		Admin ID	OK/NG
Operation Panel WC	User Authentication/Account Track > General Setting User Authentication/Account Track > General Setting	Management function of User authentication function by U.ADMIN		Admin ID	ОК
Operation Panel	User Authentication/Account Track > External Server Setting User Authentication/Account	Registration and Modification function of External server authentication setting data by U.ADMIN		Admin ID	OK
WC	Track > External Server Setting Network > TCP/IP Setting >				
Operation Panel	IPsec (Register, modify and delete pre-shared key by this interface.)			A1 : ID	OWANG
WC	Network > TCP/IP Setting > IPsec (Registration, modification and deletion of pre-shared key is performed from this interface.)	Trusted Channel management function by U.ADMIN		Admin ID	OK/NG
WC	Security > PKI Setting > Device Certificate Setting > Device Certificate List (Registration and deletion of the certificate is performed from this interface.)			Admin ID	ОК
Operation Panel	Network	Registration and Modification function of Network setting by		Admin ID	OK/NG
WC Operation Panel	Network Security > Job Log Setting	U.ADMIN Audit Log management function by U.ADMIN		Admin ID	OK

	Interface	Event to be audited	ID(*1)	Result
WC	Security > Job Log Setting			
Operation Panel	System Setting > Reset Setting > System Auto Reset	Modification function of		011
WC	System Setting > Reset Setting > System Auto Reset	System auto reset time by U.ADMIN	Admin ID	OK
WC	Security > Auto Logout	Modification function of Auto logout time by U.ADMIN	Admin ID	OK
Operation Panel WC	Security > Security Details > Prohibit Functions When Auth. Error. Security > Security Details > Prohibit Functions When Auth. Error.	Modification function of Prohibited operation Release time of administrator authentication by U.ADMIN	Admin ID	ОК
Operation Panel WC	Security > Security Details > Password Rules Security > Security Details >	Modification faction of password rules by U.ADMIN	Admin ID	OK/NG
Operation Panel WC	Password Rules Security > Security Details > Prohibit Functions When Auth. Error. Security > Security Details > Prohibit Functions When Auth.	Modification function of No. of Authentication Failure threshold by U.ADMIN	Admin ID	ОК
Operation Panel WC	Error. Security > Security Details > Prohibit Functions When Auth. Error. Security > Security Details > Prohibit Functions When Auth.	Clear function of No. of Authentication Failure by U.ADMIN (except U.BUILTIN_ADMIN)	Admin ID	ОК
Operation Panel	Error. • User Login > Home > Utility>User box > User box list • User Login > User box > Personal	User box management function by U.NORMAL	User ID	OK/NG
WC	User Login > User box > User box list			
Operation Panel	Security > User Box Function Restriction	User box management function by U.ADMIN	Admin ID	OK/NG

	Interface	Event to be audited		ID(*1)	Result
	Admin. Mode > Home > Utility>User box > User box list				
WC	Security > User Box Function Restriction Admin. Mode > Home > Utility>User box > User box list				
Operation Panel WC	Information > Change User Password Information > Change User Password	Modification function of login password of oneself by U.NORMAL		User ID	OK/NG
Operation Panel	Security > Administrator Password Setting	Modification function of login password of owns elf by U.BUILTIN_ADMIN		Admin ID	OK
Refer to Table 7-6 - Table 7-17		Save of print job Print of print job Send of scan job Print of copy job Send of Fax TX job Receive of Fax RX job Print of Fax RX job Save of Saved job Save of Fax RX job Print of Saved job Send of Saved job Send of Saved job Download of Saved job Move of Saved job Copy of Saved job	е	User ID User ID User ID User ID User ID User ID System ID User ID	OK/NG
Operation Panel WC	Maintenance > Date/Time Setting Maintenance > Date/Time Setting	Modification function of Date/Time information by U.ADMIN	d f	User ID Admin ID	OK/NG OK
		Failure of Establishing IPsec session	g h	System ID	errNo (*2)

- (a) Start-up and shutdown of the audit functions
- (b) Unsuccessful User authentication
- (c) Unsuccessful User identification
- (d) Use of management functions
- (e) Job completion

- (f) Changes to the time
- (g) Failure to establish session
- (h) Failure to establish an IPsec SA
- (*1) Subject identification information. The ID of the event to be audited (subject identification information) that occurred before the identification and authentication records a fixed value that is an unregistered ID.
 - Fax RX does not perform identification and authentication, and so system ID (fixed value: system (MFP)) is recorded.
 - When IPsec session establishment fails, the system ID (fixed value: system (MFP)) is recorded.
- (*2) The predetermined error like "1414" (Failure of Secure communication (IPSec)) etc. is recorded.

Table 7-26 Supplement of Interface

Interface	Details			
	Operation	Login (U.BUILTIN_ADMIN) by inputting administrator password from Home > Utility > Administrator setting		
	Panel	Select the Administrator on the operation rights of the initial screen and		
		login by inputting User ID and password. (U.USER_ADMIN)		
Administrator mode		Select the Administrator on the user type of the initial screen and login		
		by inputting Administrator password. (U.BUILTIN_ADMIN)		
	WC	Select the registered user on the user type and administrator on the		
		administrator rights of the initial screen and login by inputting User ID		
		and password. (U.USER_ADMIN)		
	Operation	Select the user on the operation rights of the initial screen and login by		
	Panel	inputting User ID and password. (U.NORMAL)		
	WC	Select the registered user on the user type of the initial screen and login		
	WO	by inputting User ID and password (U.NORMAL).		
User login	Printer Driver	Perform the print by inputting User ID and password.		
		Perform the save in User box by inputting User ID and password		
		Input User ID and password on the following screen.		
		Basic > User Authentication / Account Track Setting > User		
		authentication > Registered user		
	Operation	Enter the password in the following screen.		
Authentication by	Panel	User box > System > Memory RX		
User box password	WC	Enter the password in the following screen.		
		User box > Open System user box > Memory RX user box		
Security	Operation Panel	Admin. Mode > Security		
	WC	Admin. Mode > Security		
User Authentication / Account Track	Operation Panel	Admin. Mode > User Authentication / Account Track		
	WC	Admin. Mode > User Authentication / Account Track		
TImon Andless Continue	Operation	Admin. Mode > User Authentication / Account Track > User		
User Authentication Setting	Panel	Authentication setting		
Dettillg	WC	Admin. Mode > User Authentication / Account Track > User		

Interface	Details		
		Authentication setting	
Network	Operation Panel	Admin. Mode > Network	
	WC	Admin. Mode > Network	
System Setting	Operation Panel	Admin. Mode > System setting	
	WC	Admin. Mode > System setting	
Information	Operation Panel	User login > Home > Utility > Information	
	WC	User login > Information	
Maintenance	Operation Panel	Admin. Mode > Maintenance	
	WC	Admin. Mode > Maintenance	

(2) Audit log storage function

The TOE temporarily saves log information as a log file in the local storage area of the TOE and converts it to XML data and sends it to the log server when the set date and time or the set log storage amount is reached or when the administrator performs audit log transmission. The date and time and accumulated amount are set by the administrator.

The log information is transmitted to the log server using the communication protection function. Log files temporarily saved in TOE are deleted after conversion to XML data or when an administrator performs audit log deletion. After transmission to the log server is completed, XML data is deleted when converting next log file to XML data. There is no function to refer or modify temporarily saved log files or XML data in TOE

When log information cannot be sent to the log server due to network failure, etc., and the local storage area in the TOE becomes full, the functions that can be performed are limited to the following functions.

- Terminating of the audit log acquisition function by turning off the power
- Starting of the audit log acquisition function by turning on the power
- User authentication (operation panel only, administrator authentication only)
- Audit Log Management Function (Sending and Deleting Audit Logs) by U.ADMIN

The limitation is released when U.ADMIN performs audit log transmission or audit log deletion and clears the full state of the local storage area.

Table 7-27 Audit Log Data speciation

Handling of audit log data	Overview	
Storage area of log information	Stored in the SSD	
Size hold log information	Log information is temporarily saved as a log file, converted to	
	XML data and send to the log server.	
	Log files can be saved up to 40MB and converted to XML data	
	for sending to the log server at the any of the following timing.	
	After it's converted, the corresponding log file is deleted.	
	- At the date and time or the accumulated amount set by	

Handling of audit log data	Overview
	administrator is reached.
	- When reached to 36MB
	- When an administrator performs the Audit log transmission.
	After sending the XML data to the log server, it is deleted when
	the next XML data is generated. If the transmission fails, a
	maximum of 76 MB (40MB log file, 36MB XML data) is stored
	in the TOE temporarily.

(3) Trusted Timestamp Function

TOE has a clock function and provides a function to change the time of TOE to U.ADMIN. Only U.ADMIN can change it with FMT_SMF.1. The TOE issues timestamp by clock function at audit log generation and records it as audit log.

7.9. FAX Separation Function

Corresponding functional requirement: FDP_FXS_EXT.1

TSF prohibits communications via fax I/F other than sending and receiving user data using fax protocols. This prevents the TOE fax I/F is used for creating the network bridge between PSTN that TOE is connected and the network.

Also, the TOE fax I/F is used only for the Fax TX and RX and cannot be used for any other purpose.

The fax modem function that TOE provides is only for Fax TX and RX and supports Super G3 protocol and G3 protocol.

···End···